Kylie Magar | Assistant Director, Communications 2023-24 Women's Basketball Game Notes E: kmagar@uark.edu | ArkansasRazorbacks.com

2023-24 SCHEDULE

202		-	
Date	Opponent	Time	TV/RESULT
Nov. 7	ULM	7 PM	W,81-76
Nov. 10	Murray State	10:30 AM	W, 82-79
Nov. 14	Little Rock	7 PM	W, 77-36
Nov. 17	at Arkansas State	7 PM	W, 82-67
Nov. 20	Central Arkansas	7 PM	W,81-67
Nov. 24	Wisconsin\$	1 PM	W, 65-62
Nov. 25	Marquette\$	4 PM	L, 74-58
Nov. 30	at No. 15 Florida State~	6 PM	W,71-58
Dec. 3	No. 2 UCLA	2 PM	L, 81-66
Dec. 7	Louisiana Tech	7 PM	W,100-60
Dec. 10	UAPB	1 PM	L, 74-70
Dec. 16	Samford!	12:30 PM	W,68-54
Dec. 20	Illinois#	10 AM	W, 60-59
Dec. 21	UIC#	10 AM	W, 66-58
Dec. 31	Incarnate Word	1 PM	W, 67-48
Jan. 4	at Kentucky*	6 PM	L, 73-63
Jan. 7	Georgia*	1 PM	W, 83-43
<u>Jan. 11</u>	Mississippi State*	8 PM	L, 66-63
<u>Jan. 14</u>	at Alabama*	2 PM	W, 77-59
Jan. 21	at LSU*	4 PM	L, 99-68
Jan. 25	Kentucky*	7 PM	W,88-61
Jan. 28	at Missouri*	2 PM	W, 67-58
Feb. 1	Alabama*	8 PM	L, 86-70
Feb. 4	Auburn*	5 PM	W, 74-72
Feb. 8	at Florida*	5 PM	L, 85-81
Feb. 12	at Tennessee*	6 PM	L, 81-55
Feb. 18	Missouri*	3 PM	W, 75-68
Feb. 22	at Texas A&M*	7 PM	L, 73-67
Feb. 25	Vanderbilt*	2 PM	L, 62-53
Feb. 29	South Carolina*	8 PM	L, 98-61
March 3	at Ole Miss*	3 PM	L, 87-43
March 7	(7) Auburn@	5 PM	L, 67-48
March 21	(3) at Tulsa~	6:30 PM	L, 80-62
*-SEC Contes			
\$ – Elevance	Health Women's Fort Myers Tip	 Off (Fort Myers 	, Fla.)

evance Health Women's Fort Myers Tip-Off (Fort Myers, Fla.)

~ - SEC/ACC Challenge (Tallahassee, Fla.)

- ! Played in Simmons Bank Arena (North Little Rock, Ark.)
- # West Palm Beach Classic (West Palm Beach, Fla.)
- @ SEC Tournament (Greenville, S.C.)
- ~ WBIT (Tulsa, Okla.)
- All Times CT

FOLLOW, WATCH & LISTEN



Razorback Sports Network from Learfield (Radio) Phil Elson – http://143.223.155.160/audio Fayetteville - KQSM-FM-92.1 /// KYNG-AM - 1590* Fort Smith - KFPW-AM-1230 /// KHGG-AM-1580







ARKANSAS WOMEN'S BASKETBALL FINAL 2023-24 GAME NOTES





Record Conference Record (SEC)	
AP Poll	
USA Today Coaches Poll	N/A
NET Ranking	No. 75
Head Coach	Mike Neighbors
HC Record at UofA (Yrs) HC Career Record (Yrs)	

Last Starting Five

	#43 MAKAYLA DANIELS Gr. G 5-8 Frederick, Md.										
5	PPG	RPG	APG	MPG							
	12.0	4.3	2.6	34.1							
10	sec: 13.3	4.3	2.6	35.5							
. D											

#2 SAMARA SPENCER
Ir C 5-7 Fort audordalo Ela

	JI. U	010-11101	i i Lauuei udie, Fid.				
	PPG	RPG	APG	MPG			
	13.9	4.6	3.5	34.6			
~	sec: 15.9	5.1	4.0	37.4			

#23 CARLY KEATS

	So	. G 5-8	Choctaw, Mi	SS.
	PPG	RPG	APG	MPG
	6.1	1.3	0.6	22.1
1	SEC: 8.8	1.4	0.7	29.5
4				

	Fr.	F 6-3 Fa	armington, A	Ark.
	PPG	RPG	APG	MPG
	2.5	2.5	0.2	11.6
	SEC: 2.2	2.7	0.2	10.1

			YAM DAU Bentonville,	
3	PPG	RPG	APG	MPG
	10.1	6.3	1.2	28.7
	sec: 11.3	6.3	1.6	30.2

SNAPSHOT:

Scored 14 points and added two rebounds and two assists in final collegiate game at Tulsa in WBIT No. 5 on all-time scoring list (1,859) & school record holder in games started & played (155) & minutes (4592) In SEC, third in minutes/gm & ninth in 3PT/gm (1.7)

- SEC Preseason Second Team selection
- Ended career w/ 100 double digit scoring games & 97 wins

SNAPSHOT:

Registered 12 points, seven rebounds, four assists, one steal and one block at Tulsa in WBIT

- Had double-double (31 points/14 rebounds) at Alabama Came up w/ game-winning assist vs. Illinois
- In SEC, second in minutes/gm, 11th in assists/gm & 19th in scoring, & second in minutes, eighth in assists, 10th in scoring & 11th in FT percentage in SEC games

SNAPSHOT:

Recorded four points, two rebounds and one assist in 28 minutes at Tulsa in the WBIT

- Started in 10 games with 29 appearances, missing four contests with a broken nose
- Logged 16 points in first career start vs. Geor-
- gia, in which she played all 40 minutes
- JUCO transfer, all-conference at Jones JC

SNAPSHOT:

■ Coming off career-high eight rebounds w/ one block at Tulsa in the WBIT

- In first career start vs. Auburn at the SEC Tournament, logged a career-high 13 points
- Shot 13-of-42 from 3-point and had 10 blocks this season
- Four-star, No. 61 ranked player ESPNW 100

SNAPSHOT:

■ Coming off career-high 22 points w/ nine rebounds & one block at Tulsa in the WBIT

- Earned near triple-double w/ a school record 10 blocks, 12 rebounds and eight points at Alabama
- Had game-winning layup vs. Illinois
- Third in blocks/gm (2.3) in SEC, No. 19 in NCAA, 13th in off. rebounds/gm (2.4) & 17th in rebounds/gm & first in blocks in SEC games (2.8) in league









2023-24 NOTES

NEIGHBORHOOD WATCH

Arkansas finished the season 18–15 for the program's sixth straight winning season, all under head coach **Mike Neighbors**, as well as 38th winning season in program history
 The Hogs qualified for its sixth straight postseason (if including 2020, in which the Hogs were a lock for the NCAA Tournament), also all in the **Neighbors** era. Those six straight appearances matched a school record with his mentor **Gary Blair** for most consecutive postseason berths
 The Hogs played in the inaugural WBIT as one of 25 at-large bids. Arkansas was matched up with No. 3 seed Tulsa, who shared the title for regular season American Athletic Conference

Champions

 ■ Arkansas was defeated 80–62 at Tulsa in the WBIT, while being limited to eight players for the fourth straight game, ending the season on a six–game losing skid
 ■ Taliah Scott led the Hogs in scoring with 22.10 points per game and was the only player in the SEC to have averaged 20.0+ points per game. She was tabbed to the SEC All–Freshman Team, marking the third straight year Coach Neighbors has had an All–Freshman Team selection, fourth everyling fourth overall

■ Saylor Poffenbarger was one of the top defensive rebounds in the country this season. She led the SEC in defensive rebounds/game (9.43) and was second in rebounds/game (11.23), which were second and seventh, respectively, in the country. She pulled down 337 total rebounds ■ Poffenbarger broke the school record for individual game rebounds with 23 against Florida State and the single-season defensive rebounding record with 283. She had four games with 104 beards this user, which is the only time an Advance player back had that mere 104. with 19+ boards this year, which is the only time an Arkansas player has had that many 19+

■ Samara Spencer paced the team with 115 assists. Her 365 career assists is No. 11 on the career list and her 1,368 points is No. 17 on the all-time scoring list going into her senior season

Maryam Dauda made a big jump in her redshirt sophomore season, showing incredible Maryam Dauda made a big jump in her redshirt sophomore season, showing incredible promise for her final two collegiate seasons, pacing the team 74 blocks, which was third in the league (2.24 per game) and top 20 in the NCAA. Her 2.75 blocks per game in SEC contests paced the SEC this season. She finished the season No. 3 on the individual season block list at Arkansas
 Dauda's 10 blocks vs. Alabama broke a 35-year single-game record at Arkansas (prior record held by Robyn Irwin in 1987) and is tied for the second most by a player in the NCAA this season. She also logged the first double-double through blocks and rebounds in school history at Alabama (12 rebounds and 10 blocks)
 Makayla Daniels left her positive mark on the Arkansas program and will always be remembered as one of the best to rep the Razorbacks. In her final season, she paced the Hogs with 53 steals and 57 made 3-pointers. She is the highest scoring point guard in school history with 1,846 points, which also makes her a top five scorer. Daniels holds the school record for

with 1,846 points, which also makes her a top five scorer. **Daniels** holds the school record for a program's most starts and games played with 155, as well as career minutes (4,592) **Daniels** was selected as an All–SEC Preseason Second Team choice, as voted by the league's

head coaches

The Hogs led the league in 3-pointers per game (8.73), which was 16th in the NCAA, 3-point attempts per game (29.36), a number that was fourth in the country, as well as turnovers per game (12.67), 22nd in the country

Arkansas broke the single-season program record for blocks with 172 total. The team's 5.21 blocks per game was fourth in the league and 14th in the NCAA

LAST TIME OUT

■ Limited to eight players for the fourth straight game, Arkansas fell at No. 3 seed Tulsa, 80– 62, in the first round of the inaugural WBIT in the Hogs' sixth straight postseason qualification ■ Maryam Dauda had a career day to cap off a great redshirt sophomore season with a career-high 22 points, nine rebounds, one assist, one block and one steal

Akayla Daniels, int allied 14 points, two rebounds and two assists in her final collegiate game. She registered her 100th career double-digit scoring game
Samara Spencer recorded 12 points, seven rebounds, four assists, one block and one

steal ■ Jenna Lawrence pulled down a career-high eight rebounds with one assist, one block and one steal in her second straight start

■ Karley Johnson recorded eight points off 3-of-5 shooting off the bench

SUNSHINE STATE SAM

South Florida product Samara Spencer made an impact for the Hogs from the moment

She stepped foot on campus
 One of the fastest on the court by easily beating her defenders to the rack, gets to the free throw line frequently and catches fire from beyond the arc

■ Registered her 26th double-digit scoring game of the season with 12 points, seven rebounds, four assists, one block and one steal at Tulsa in the WBIT

■ One of the best performances of her career came at Alabama, where she tallied her third career double-double, first of the season, behind a season-high 31 points and a career-high 14 rebounds

Surpassed 1,000 career points to become the 33rd member of the 1K club at Arkansas at No. 15 Florida State with 15 points

SEC statistical rankings: second in free throws made (128) and minutes/game (34.65), third in free throw attempts (173), ninth in field goal attempts (431), 11th in assists/game (3.48), 15th in assist/turnover ratio (1.21) and 19th in scoring (13.88)
 SEC statistical rankings: second in minutes/game (37.36), eighth in assist/turnover ratio (1.21)

(1.21)

NCAA statistical rankings: 44th in free throw attempts and 54th in free throw makes

BENCHMARK PERFORMANCES

10+ POINTS	19-20	20-21	21-22	22-23	23-24	тот
Samara Spencer	-	-	20	27	26	73
Makayla Daniels	12	19	19	27	23	100
Taliah Scott Maryam Dauda	-	-	-	4	<u>19</u> 17	<u>19</u> 21
Saylor Poffenbarger	-	-	-	13	14	27
Carly Keats	-	-	-	-	8	8
Jenna Lawrence	-	-	-	-	2	2
Karley Johnson	-	-	-	0	1	1
Sasha Goforth	-	12	21	-	0	33
Emrie Ellis	-	-	1	0	0	1
20+ POINTS	10-20	20-21	21-22	22-23	23-24	тот
Taliah Scott	- 20	- 20 21	-	-	13	13
Samara Spencer	-	-	3	8	6	17
Makayla Daniels	2	1	5	5	4	17
Saylor Poffenbarger	-	-	-	2	2	4
Maryam Dauda	-	-	-	0	1	
Sasha Goforth	-	2	1	-	0	3
30+ POINTS	19-20	20-21	21-22	22-23	23-24	тот
30+ POINTS Taliah Scott		- 20 21	-	-	3	3
Samara Spencer	-	-	0	1	1	2
Makayla Daniels	0	0	2	1	0	3
						TO -
5+ 3-POINTERS	19-20	20-21	21-22	22-23	<u>23-24</u>	TOT
Taliah Scott	-	0	1	0	3	4
Makayla Daniels Saylor Poffenbarger	-	-	-	0	1	<u> </u>
Samara Spencer	-	-	1	2	0	3
Sasha Goforth	-	1	0	-	0	1
50+ FG% (8 FGA)		20-21	21-22	22-23	23-24	TOT
Makayla Daniels	4	3	9	4	6	26
Maryam Dauda	-	-	- 8	0	<u>8</u> 5	8
Samara Spencer Saylor Poffenbarger Taliah Scott	-		0	8	5	<u>21</u> 10
Taliah Scott	-	-	-	-	3	3
Sasha Goforth	-	5	7	-	0	12
10+ REBOUNDS	19-20	20-21		22-23	23-24	тот
Savlor Poffenbarger	19-20			22-23 9	23-24	TOT
Savlor Poffenbarger	19-20 - -		21-22 -	22-23 9	23-24 18 5	TOT 27 5
Saylor Poffenbarger Maryam Dauda Samara Spencer	19-20 - - -	20-21 - -	21-22 - - 0	22-23 9	23-24 18 5 1	TOT 27 5
Saylor Poffenbarger Maryam Dauda Samara Spencer Sasha Goforth	-	20-21 - - 1	21-22 -	22-23 9 0 0 -	23-24 18 5 1 0	TOT 27 5
Saylor Poffenbarger Maryam Dauda Samara Spencer Sasha Goforth Makayla Daniels	19-20 - - - - 0	20-21 - -	21-22 - - 0	22-23 9	23-24 18 5 1	TOT 27 5
Saylor Poffenbarger Maryam Dauda Samara Spencer Sasha Goforth Makayla Daniels	- - - 0	20-21 - - 1 0	21-22 - - 0	22-23 9 0 0 -	23-24 18 5 1 0	TOT 27 5
Saylor Poffenbarger Maryam Dauda Samara Spencer Sasha Goforth	- - - 0	20-21 - - 1 0	21-22 - - 0 3 1	22-23 9 0 0 - 0	23-24 18 5 1 0 0	TOT 27 5 1 4 1
Saylor Poffenbarger Maryam Dauda Samara Spencer Sasha Goforth Makayla Daniels 20+ REBOUNDS Saylor Poffenbarger	- - - 0 19-20 -	20-21 - - - 1 0 20-21 -	21-22 - 0 3 1 21-22 -	22-23 9 0 - 0 22-23 -	23-24 18 5 1 0 0 23-24 2	TOT 27 5 1 4 1 TOT 2
Saylor Poffenbarger Maryam Dauda Samara Spencer Sasha Goforth Makayla Daniels 20+ REBOUNDS Saylor Poffenbarger 5+ ASSISTS	- - - 0 19-20 -	20-21 - - 1 0	21-22 - 0 3 1 21-22 - 21-22	22-23 9 0 - 0 22-23 - 22-23	23-24 18 5 1 0 0 23-24 2 23-24	TOT 27 5 1 4 1 TOT 2 TOT
Saylor Poffenbarger. Maryam Dauda Samara Spencer Sasha Goforth Makayla Daniels 20+ REBOUNDS Saylor Poffenbarger. 5+ ASSISTS Samara Spencer	- - - 0 19-20 - 19-20 -	20-21 - - 1 0 20-21 - 20-21 - 20-21	21-22 - 0 3 1 21-22 - 21-22 5	22-23 9 0 - 0 22-23 - 22-23 13	23-24 18 5 1 0 0 23-24 2 23-24 9	TOT 27 5 1 4 TOT 2 TOT 27 TOT 27
Saylor Poffenbarger Maryam Dauda Samara Spencer Sasha Goforth Makayla Daniels 20+ REBOUNDS Saylor Poffenbarger 5+ ASSISTS Samara Spencer Makayla Daniels	- - - 0 19-20 -	20-21 - - - 1 0 20-21 -	21-22 - 0 3 1 21-22 - 21-22	22-23 9 0 - 0 22-23 - 22-23 13 4	23-24 18 5 1 0 0 23-24 2 23-24 9 4	TOT 27 5 1 4 1 TOT 2 TOT
Saylor Poffenbarger Maryam Dauda Samara Spencer Sasha Goforth Makayla Daniels 20+ REBOUNDS Saylor Poffenbarger 5+ ASSISTS Samara Spencer Makayla Daniels Maryam Dauda Saylor Poffenbarger	- - - 0 19-20 - 19-20 -	20-21 - - 1 0 20-21 - 20-21 - 20-21	21-22 - 0 3 1 21-22 - 21-22 5	22-23 9 0 - 0 22-23 - 22-23 13	23-24 18 5 1 0 0 23-24 2 23-24 9	TOT 27 5 1 4 1 TOT 2 TOT 27 20
Saylor Poffenbarger Maryam Dauda Samara Spencer Sasha Goforth Makayla Daniels 20+ REBOUNDS Saylor Poffenbarger 5+ ASSISTS Samara Spencer Makayla Daniels	- - - 0 19-20 - 19-20 -	20-21 - - 1 0 20-21 - 20-21 - 20-21	21-22 - 0 3 1 21-22 - 21-22 5	22-23 9 0 - 0 22-23 - 22-23 13 4 0	23-24 18 5 1 0 0 23-24 9 23-24 9 4 1	TOT 27 5 1 1 TOT 2 TOT 27 20 1
Saylor Poffenbarger Maryam Dauda Samara Spencer Sasha Goforth Makayla Daniels 20+ REBOUNDS Saylor Poffenbarger 5+ ASSISTS Samara Spencer Makayla Daniels Maryam Dauda Saylor Poffenbarger Sasha Goforth	- - 0 19-20 - 19-20 - 3 - - - - - -	20-21 - - - - - - - 20-21 - 20-21 - - - - - - - - - - - - -	21-22 - 0 3 1 21-22 - 21-22 5 6 - - 0	22-23 9 0 0 22-23 13 4 0 6 -	23-24 18 5 1 0 0 23-24 2 23-24 9 4 1 0 0 0	TOT 27 5 1 4 1 TOT 27 TOT 27 20 1 6 6
Saylor Poffenbarger Maryam Dauda Sasha Goforth Makayla Daniels 20+ REBOUNDS Saylor Poffenbarger 5+ ASSISTS Samara Spencer Makayla Daniels Maryam Dauda Saylor Poffenbarger Sasha Goforth 3+ BLOCKS	- - 0 19-20 - 19-20 - 3 - - - - - -	20-21 - - 1 0 20-21 - 20-21 - 2 - -	21-22 - 0 3 1 21-22 - 21-22 5 6 - - 0	22-23 9 0 - 0 22-23 - 22-23 13 4 0	23-24 18 5 1 0 0 23-24 9 4 1 0 0 23-24	TOT 27 5 4 4 TOT TOT 27 20 1 6 1 TOT
Saylor Poffenbarger Maryam Dauda Samara Spencer Sasha Goforth Makayla Daniels 20+ REBOUNDS Saylor Poffenbarger 5+ ASSISTS Samara Spencer Makayla Daniels Maryam Dauda Saylor Poffenbarger Sasha Goforth 3+ BLOCKS Maryam Dauda	- - 0 19-20 - 19-20 - 3 - - - - - -	20-21 - - - - - - - 20-21 - 20-21 - - - - - - - - - - - - -	21-22 - 0 3 1 21-22 - 21-22 5 6 - - 0	22-23 9 0 0 2- 0 22-23 13 4 0 6 - - 22-23 1	23-24 18 5 1 0 0 23-24 9 23-24 1 0 0 23-24 1 1 0 1 1 1 1 1 0 1 1 0 1 1 0 1 1 0 1 1 1 1 1 1 1 1 1 1 1 1 1	TOT 27 5 1 4 TOT 27 TOT 20 20 1 6 6 1 TOT 12
Saylor Poffenbarger Maryam Dauda Sasha Goforth Makayla Daniels 20+ REBOUINDS Saylor Poffenbarger 5+ ASSISTS Samara Spencer Makayla Daniels Maryam Dauda Saylor Poffenbarger Sasha Goforth 3+ BLOCKS Maryam Dauda	- - 0 19-20 - 19-20 - 3 - - - - - -	20-21 - - 1 0 20-21 - 2 - 2 - - - - - - - - - - - - -	21-22 - 0 3 1 21-22 5 6 - 21-22 5 6 - 0 21-22 - 21-22 - - 0 21-22 - - - - - - - - - - - - -	22-23 9 0 0 22-23 13 4 0 6 -	23-24 18 5 1 0 0 23-24 9 4 1 0 0 23-24 9 4 1 0 0 23-24 9 4 1 0 0 23-24 1 1 23-24 9 4 1 1 1 1 1 1 1 1 1 1 1 1 1	TOT 27 5 1 4 TOT 7 20 1 6 6 1 TOT TOT 12 8
Saylor Poffenbarger Maryam Dauda Samara Spencer Sasha Goforth Makayla Daniels 20+ REBOUNDS Saylor Poffenbarger 5+ ASSISTS Samara Spencer Makayla Daniels Maryam Dauda Saylor Poffenbarger Sasha Goforth 3+ BLOCKS Maryam Dauda Saylor Poffenbarger Sasha Goforth	- - 0 19-20 - 19-20 - 3 - - - - - -	20-21 - - - - - - - 20-21 - 20-21 - - - - - - - - - - - - -	21-22 - 0 3 1 21-22 - 21-22 5 6 - - 0	22-23 9 0 0 2- 0 22-23 13 4 0 6 - - 22-23 1	23-24 18 5 1 0 0 23-24 9 23-24 1 0 0 23-24 1 1 0 1 1 1 1 1 0 1 1 0 1 1 0 1 1 0 1 1 1 1 1 1 1 1 1 1 1 1 1	TOT 27 5 1 4 TOT 27 TOT 20 20 1 6 6 1 TOT 12
Saylor Poffenbarger Maryam Dauda Samara Spencer Sasha Goforth Makayla Daniels 20+ REBOUNDS Saylor Poffenbarger 5+ ASSISTS Samara Spencer Makayla Daniels Maryam Dauda Saylor Poffenbarger Sasha Goforth 3+ BIOCKS Maryam Dauda Saylor Poffenbarger Sasha Goforth Emrie Ellis	- - - 0 - - - - - - - - - - - - - - - -	20-21 - - - - - - - - - 20-21 - - - - - - - - - - - - -	21-22 - 0 3 1 21-22 - 21-22 - 0 21-22 - 0 21-22 - 1 2 21-22 - - - - - - 1 2 - - - - - - - - - - - - -	22-23 9 0 - 22-23 - 22-23 13 4 0 - 22-23 13 - 22-23 13 - - 0	23-24 18 5 1 0 23-24 9 4 1 0 23-24 9 4 1 0 23-24 9 4 1 0 23-24 9 4 1 0 23-24 9 4 1 0 23-24 9 4 1 0 23-24 9 4 1 0 23-24 9 4 1 0 23-24 9 4 1 0 23-24 9 4 1 0 23-24 2 23-24 3 2 23-24 3 3 2 3 3 3 3 4 5 5 5 5 5 5 5 5	TOT 27 5 1 4 1 TOT 2 TOT 2 TOT 20 1 6 1 1 TOT 20 1 8 15 4
Saylor Poffenbarger Maryam Dauda Samara Spencer Sasha Golorth Makayla Daniels 20+ REBOUNDS Saylor Poffenbarger 5+ ASSISTS Samara Spencer Makayla Daniels Maryam Dauda Saylor Poffenbarger Sasha Goforth 3+ BLOCKS Maryam Dauda Saylor Poffenbarger Sasha Goforth Emrie Ellis	- - - 0 - - - - - - - - - - - - - - - -	20-21 - - 1 0 20-21 - 2 - 2 - - - - - - - - - - - - -	21-22 - 0 3 1 21-22 - 21-22 - 0 21-22 - 0 21-22 - 1 2 21-22 - - - - - - 1 2 - - - - - - - - - - - - -	22-23 9 0 0 22-23 13 4 0 6 - 22-23 1 3 - 0 0 2 2-23	23-24 18 5 1 0 0 23-24 2 23-24 9 4 1 0 0 23-24 1 0 0 23-24 1 0 0 23-24 3	TOT 27 5 1 4 TOT 2 TOT 27 20 1 6 1 12 8 15
Saylor Poffenbarger Maryam Dauda Samara Spencer Sasha Goforth Makayla Daniels 20+ REBOUNDS Saylor Poffenbarger 5+ ASSISTS Samara Spencer Makayla Daniels Maryam Dauda Saylor Poffenbarger Sasha Goforth 3+ BIOCKS Maryam Dauda Saylor Poffenbarger Sasha Goforth Emrie Ellis	- - - 0 - - - - - - - - - - - - - - - -	20-21 - - - - - - - - - 20-21 - - - - - - - - - - - - -	21-22 - 0 3 1 21-22 - 21-22 - 0 21-22 - 0 21-22 - 1 2 21-22 - - - - - - 1 2 - - - - - - - - - - - - -	22-23 9 0 - 22-23 - 22-23 13 4 0 - 22-23 13 - 22-23 13 - - 0	23-24 18 5 1 0 23-24 9 4 1 0 23-24 9 4 1 0 23-24 9 4 1 0 23-24 9 4 1 0 23-24 9 4 1 0 23-24 9 4 1 0 23-24 9 4 1 0 23-24 9 4 1 0 23-24 9 4 1 0 23-24 9 4 1 0 23-24 2 23-24 3 2 23-24 3 3 2 3 3 3 3 4 5 5 5 5 5 5 5 5	TOT 27 5 1 4 1 TOT 2 TOT 2 TOT 20 1 6 1 1 TOT 20 1 8 15 4
Saylor Poffenbarger Maryam Dauda Samara Spencer Sasha Golorth Makayla Daniels 20+ REBOUNDS Saylor Poffenbarger 5+ ASSISTS Samara Spencer Makayla Daniels Maryam Dauda Saylor Poffenbarger Sasha Goforth 3+ BLOCKS Maryam Dauda Saylor Poffenbarger Sasha Goforth Emrie Ellis 10+ BLOCKS Maryam Dauda	- - - 0 19-20 - - 3 - - - - - - - - - - - - - - - -	20-21 - - - - - - - - - - - - -	21-22 - - - - - - - - - - - - -	22-23 9 0 0 22-23 13 4 0 22-23 1 3 22-23 1 3 0 22-23 0 22-23 0	23-24 18 5 1 0 23-24 9 23-24 9 23-24 1 0 23-24 1 23-24 1 23-24 1 23-24 1 23-24 1 23-24 1 23-24 1 23-24 1 23-24 2 23-24 2 23-24 2 23-24 2 23-24 2 23-24 2 23-24 2 23-24 2 23-24 2 23-24 2 23-24 2 23-24 2 23-24 2 23-24 2 23-24 2 23-24 2 23-24 2 23-24 2 23-24 2 23-24 2 23-24 2 23-24 2 23-24 2 23-24 2 23-24 2 23-24 2 23-24 1 3 2 23-24 1 3 2 2 23-24 1 3 2 23-24 1 3 2 23-24 1 1 3 2 23-24 1 1 1 2 23-24 1 1 2 23-24 1 1 2 23-24 1 1 2 23-24 1 1 2 23-24 1 1 1 2 23-24 1 1 2 2 3 2 3 3 2 3 3 3 3 3 3 3 3	IOT 27 5 1 4 1 FOT 20 1 6 1 FOT 8 15 4 101
Saylor Poffenbarger Maryam Dauda Sasha Goforth Makayla Daniels 20+ REBOUNDS Saylor Poffenbarger 5+ ASSISTS Samara Spencer Makayla Daniels Maryam Dauda Saylor Poffenbarger Sasha Goforth 3+ BLOCKS Maryam Dauda Saylor Poffenbarger Sasha Goforth Emrie Ellis 10+ BLOCKS Maryam Dauda 3+ STEALS	- - - - - - - - - - - - - - - - - - -	20-21 - - - 20-21 - - 20-21 - - - - - - - - - - - - -	21-22 - - 0 3 1 21-22 5 6 - - 21-22 5 - - - - - - - - - - - - -	22-23 9 0 - 0 22-23 - 22-23 4 0 6 - 22-23 0 22-23 0 22-23	23-24 18 5 1 0 23-24 2 23-24 9 4 1 0 23-24 1 5 3 2 23-24 1 23-24 1 23-24 2 23-24 1 2 23-24 2 2 2 3 2 3 2 3 2 3 4 5 1 1 1 1 1 1 1 1	TOT 27 5 1 1 TOT 2 TOT 27 20 1 701 27 20 1 TOT 12 8 15 4 TOT 12 8 15 4 TOT 1 TOT
Saylor Poffenbarger Maryam Dauda Samara Spencer Sasha Goforth Makayla Daniels 20+ REBOUNDS Saylor Poffenbarger Samara Spencer Makayla Daniels Maryam Dauda Saylor Poffenbarger Sasha Goforth 3+ BLOCKS Maryam Dauda Saylor Poffenbarger Sasha Goforth Emrie Ellis 10+ BLOCKS Maryam Dauda 3+ STEALS Makayla Daniels	- - - 0 19-20 - - 3 - - - - - - - - - - - - - - - -	20-21 - - - - - - - - - - - - -	21-22 - - - - - - - - - - - - -	22-23 9 0 - - 0 22-23 13 4 0 - 22-23 1 3 - 22-23 0 22-23 0 22-23 10	23-24 18 5 1 0 23-24 9 23-24 9 23-24 1 0 23-24 1 23-24 1 23-24 1 23-24 1 23-24 1 23-24 2 23-24 2 23-24 2 23-24 2 23-24 2 23-24 2 23-24 2 23-24 2 23-24 2 23-24 2 23-24 2 23-24 2 23-24 2 23-24 2 23-24 2 23-24 2 23-24 2 23-24 2 23-24 2 23-24 2 23-24 2 23-24 2 23-24 2 23-24 1 23-24 1 23-24 1 23-24 1 23-24 1 23-24 1 23-24 1 23-24 1 23-24 1 23-24 1 23-24 1 23-24 1 23-24 1 23-24 1 23-24 1 23-24 1 23-24 1 23-24 1 23-24 1 23-24 1 23-24 1 23-24 1 23-24 1 23-24 1 23-24 1 23-24 1 23-24 1 23-24 1 23-24 1 23-24 1 23-24 1 23-24 1 23-24 1 23-24 1 1 23-24 1 1 1 1 1 1 1 1	IOT 27 5 1 4 1 TOT 20 1 6 1 101 1 102 1 103 1 104 1 105 4 107 1 107 1 107 1 107 1
Saylor Poffenbarger Maryam Dauda Sasha Goforth Makayla Daniels 20+ REBOUNDS Saylor Poffenbarger 5+ ASSISTS Samara Spencer Makayla Daniels Maryam Dauda Saylor Poffenbarger Sasha Goforth 3+ BLOCKS Maryam Dauda Saylor Poffenbarger Sasha Goforth Emrie Ellis 10+ BLOCKS Maryam Dauda 3+ STEALS Makayla Daniels Saylor Poffenbarger Saylor Poffenbarger Saylor Poffenbarger	- - - - - - - - - - - - - - - - - - -	20-21 - - - 20-21 - - 20-21 - - - - - - - - - - - - -	21-22 - - 0 3 1 21-22 5 6 - - 0 21-22 - - - 2 21-22 - - - - - - - - - - - - -	22-23 9 0 - 0 22-23 - 22-23 13 - 0 22-23 0 22-23 0 22-23 0 22-23 0	23-24 18 5 1 0 23-24 2 23-24 9 4 1 0 23-24 1 23-24 1 23-24 23-24 1 23-24 2 23-24 1 23-24 2 23-24 2 23-24 2 23-24 2 23-24 2 23-24 2 23-24 2 23-24 2 23-24 2 23-24 2 23-24 2 23-24 2 23-24 2 23-24 2 23-24 2 23-24 2 23-24 2 23-24 2 23-24 2 23-24 2 23-24 2 23-24 2 23-24 1 5 3 2 23-24 1 5 3 2 23-24 1 5 3 2 23-24 1 5 3 2 23-24 1 5 3 2 23-24 1 5 3 2 23-24 1 5 3 2 23-24 1 5 3 2 23-24 1 5 3 2 23-24 1 5 5 5 5 5 5 5 5	IOT 27 5 1 1 IOT 2 IOT 27 20 1 27 20 1 10T 27 20 1 10T 12 8 15 15 15 15 15 1 10T 27 20 1 10T 27 20 1 1 10T 27
Saylor Poffenbarger Maryam Dauda Samara Spencer Sasha Goforth Makayla Daniels 20+ REBOUNDS Saylor Poffenbarger Samara Spencer Makayla Daniels Maryam Dauda Saylor Poffenbarger Sasha Goforth 3+ BLOCKS Maryam Dauda Saylor Poffenbarger Sasha Goforth Emrie Ellis 10+ BLOCKS Maryam Dauda 3+ STEALS Makayla Daniels	- - - - - - - - - - - - - - - - - - -	20-21 - - - - - - - - - - - - -	21-22 - - - - - - - - - - - - -	22-23 9 0 - - 0 22-23 13 4 0 - 22-23 1 3 - 22-23 0 22-23 0 22-23 10	23-24 18 5 1 0 23-24 9 23-24 9 4 1 0 23-24 1 0 23-24 1 23-24 1 23-24 1 23-24 1 23-24 1 23-24 1 0 23-24 1 0 23-24 1 0 23-24 1 0 23-24 1 0 23-24 1 0 23-24 1 0 23-24 1 0 23-24 1 0 23-24 1 0 23-24 1 0 23-24 1 0 23-24 1 0 23-24 1 0 23-24 1 0 23-24 1 23-24 1 23-24 23-24 23-24 23-24 23-24 23-24 23-24 23-24 23-24 23-24 23-24 23-24 23-24 23-24 23-24 23-24 23-24 23-24 23-24 23-24 23-24 23-24 23-24 23-24 23-24 23-24 23-24 23-24 23-24 23-24 23-24 23-24 23-24 23-24 23-24 23-24 23-24 1 23-24 1 23-24 1 23-24 1 23-24 1 23-24 1 23-24 1 23-24 1 23-24 1 23-24 1 23-24 1 23-24 1 23-24 1 23-24 1 23-24 1 23-24 1 23-24 1 23-24 1 23-24 1 23-24 1 23-24 1 23-24 1 1 1 1 1 1 1 1	IOT 27 5 1 1 TOT 2 TOT 27 20 1 6 1 10T 27 20 1 10T 12 8 15 15 15 15 10 1 TOT 27 1 10T 27 10 3
Saylor Poffenbarger Maryam Dauda Samara Spencer Sasha Goforth Makayla Daniels 20+ REBOUNDS Saylor Poffenbarger 5+ ASSISTS Samara Spencer Makayla Daniels Maryam Dauda Saylor Poffenbarger Sasha Goforth 3+ BIOCKS Maryam Dauda Saylor Poffenbarger Sasha Goforth Emrie Ellis 10+ BIOCKS Maryam Dauda 3+ STEALS Makayla Daniels Saylor Poffenbarger Samara Spencer	- - - - - - - - - - - - - - - - - - -	20-21 - - - 20-21 - - 20-21 - - - - - - - - - - - - -	21-22 - - 0 3 1 21-22 5 6 - - 0 21-22 - - - 2 21-22 - - - - - - - - - - - - -	22-23 9 0 - - 0 22-23 13 4 0 - - 22-23 1 3 - 0 22-23 0 22-23 0 22-23 10 0 5	23-24 18 5 1 0 23-24 2 23-24 9 4 1 0 23-24 1 23-24 1 23-24 23-24 1 23-24 2 23-24 1 23-24 2 23-24 2 23-24 2 23-24 2 23-24 2 23-24 2 23-24 2 23-24 2 23-24 2 23-24 2 23-24 2 23-24 2 23-24 2 23-24 2 23-24 2 23-24 2 23-24 2 23-24 2 23-24 2 23-24 2 23-24 2 23-24 2 23-24 1 5 3 2 23-24 1 5 3 2 23-24 1 5 3 2 23-24 1 5 3 2 23-24 1 5 3 2 23-24 1 5 3 2 23-24 1 5 3 2 23-24 1 5 3 2 23-24 1 5 3 2 23-24 1 5 5 5 5 5 5 5 5	IOT 27 5 1 1 TOT 2 TOT 20 1 6 1 TOT 20 1 8 15 4 TOT 12 8 15 4 TOT 27 5 10
Saylor Poffenbarger Maryam Dauda Sasha Goforth Makayla Daniels 20+ REBOUINDS Saylor Poffenbarger 5+ ASSISTS Samara Spencer Makayla Daniels Maryam Dauda Sasha Goforth 3+ BLOCKS Maryam Dauda Saylor Poffenbarger Sasha Goforth Emrie Ellis 10+ BLOCKS Maryam Dauda 3+ STEALS Makayla Daniels Saylor Poffenbarger Saylor Poffenbarger	- - - - - - - - - - - - - - - - - - -	20-21 - - - 20-21 - - 20-21 - - - - - - - - - - - - -	21-22 - - - - - - - - - - - - -	22-23 9 0 22-23 13 4 0 22-23 13 - 22-23 0 22-23 0 22-23 0 22-23 0 22-23 0 22-23 0	23-24 18 5 1 0 23-24 2 23-24 9 4 1 0 23-24 1 23-24 1 23-24 1 23-24 1 23-24 1 23-24 1 23-24 1 23-24 1 23-24 1 23-24 1 23-24 1 23-24 1 23-24 1 23-24 1 23-24 23-24 23-24 23-24 23-24 23-24 3 23-24 3 23-24 3 23-24 3 23-24 3 23-24 3 23-24 3 23-24 3 23-24 3 23-24 3 23-24 3 3 3 3 3 3 3 3	TOT 27 5 1 1 TOT 2 TOT 27 20 1 6 1 10 77 20 1 6 1 10 12 8 15 15 15 1 TOT 27 5 10 3 4
Saylor Poffenbarger Maryam Dauda Samara Spencer Sasha Goforth Makayla Daniels 20+ REBOUNDS Saylor Poffenbarger 5+ ASSISTS Samara Spencer Makayla Daniels Maryam Dauda Saylor Poffenbarger Sasha Goforth 3+ BIOCKS Maryam Dauda Saylor Poffenbarger Sasha Goforth Emrie Ellis 10+ BLOCKS Maryam Dauda 3+ STEALS Makayla Daniels Saylor Poffenbarger Samara Spencer Maryam Dauda	- - - - - - - - - - - - - - - - - - -	20-21 - - - 20-21 - - 20-21 - - - - - - - - - - - - -	21-22 - - - - - - - - - - - - -	22-23 9 0 - - 2 2-23 13 4 0 - 2 2-23 10 22-23 10 22-23 10 0 5 0 - - 2 2 2-23	23-24 18 5 1 0 23-24 7 23-24 1 1 23-24 1 23-24 1 23-24 1 23-24 1 23-24 1 23-24 23-24 23-24 23-24 23-24 23-24 23-24 23-24 23-24 23-24 23-24 23-24 23-24 23-24 23-24 23-24 23-24 23-24 23-24 23-24 23-24 23-24 23-24 23-24 23-24 23-24 23-24 23-24 23-24 23-24 23-24 23-24 23-24 23-24 23-24 23-24 23-24 23-24 23-24 23-24 23-24 23-24 23-24 23-24 23-24 23-24 23-24 23-24 23-24 23-24 23-24 23-24 23-24 23-24 23-24 23-24 23-24 23-24 23-24 23-24 23-24 23-24 23-24 23-24 23-24 23-24 23-24 23-24 23-24 23-24 23-24 23-24 23-24 23-24 23-24 23-24 3 3 3 3 3 3 3 3	IOT 27 5 1 1 TOT 2 TOT 20 1 101 77 20 1 101 12 8 15 4 TOT 1 TOT 10 27 5 10 3 4 TOT 3 4 TOT
Saylor Poffenbarger Maryam Dauda Sasha Goforth Makayla Daniels 20+ REBOUINDS Saylor Poffenbarger 5+ ASSISTS Samara Spencer Makayla Daniels Maryam Dauda Sasha Goforth 3+ BLOCKS Maryam Dauda Saylor Poffenbarger Sasha Goforth Emrie Ellis 10+ BLOCKS Maryam Dauda 3+ STEALS Makayla Daniels Saylor Poffenbarger Sasha Goforth Emrie Ellis 10+ BLOCKS Maryam Dauda 3+ STEALS Makayla Daniels Saylor Poffenbarger Sasha Goforth Dav Blocks Maryam Dauda Saylor Poffenbarger Sasha Goforth Dav Blocks Maryam Dauda Sasha Goforth	- - - - - - - - - - - - - - - - - - -	20-21 - - - 20-21 - - 20-21 - - - - - - - - - - - - -	21-22 - - - - - - - - - - - - -	22-23 9 0 - - 0 22-23 - 22-23 4 0 - 22-23 0 22-23 0 22-23 10 0 22-23 0 - 22-23 4	23-24 18 5 1 0 23-24 9 4 1 0 23-24 1 23-24 1 23-24 1 23-24 1 23-24 1 23-24 1 23-24 1 23-24 1 23-24 1 23-24 1 23-24 1 23-24 1 23-24 1 23-24 1 23-24 1 23-24 1 23-24 1 23-24 1 23-24 1 23-24 1 23-24 23-24 23-24 23-24 23-24 23-24 23-24 23-24 23-24 23-24 23-24 23-24 23-24 23-24 23-24 23-24 23-24 23-24 23-24 23-24 23-24 23-24 23-24 23-24 23-24 23-24 23-24 23-24 23-24 23-24 23-24 23-24 23-24 23-24 23-24 23-24 23-24 23-24 23-24 23-24 23-24 23-24 23-24 23-24 23-24 23-24 23-24 23-24 3 3 3 3 3 3 3 3	IOT 27 5 1 1 TOT 2 TOT 27 20 1 10T 27 20 1 10T 12 8 15 16 17 10T 10T 1 TOT 27 5 10 3 4 TOT 3 4 TOT
Saylor Poffenbarger Maryam Dauda Sasha Goforth Makayla Daniels 20+ REBOUINDS Saylor Poffenbarger 5+ ASSISTS Samara Spencer Makayla Daniels Maryam Dauda Sasha Goforth 3+ BLOCKS Maryam Dauda Saylor Poffenbarger Sasha Goforth Emrie Ellis 10+ BLOCKS Maryam Dauda 3+ STEALS Makayla Daniels Saylor Poffenbarger Sasha Goforth Emrie Ellis 10+ BLOCKS Maryam Dauda 3+ STEALS Makayla Daniels Saylor Poffenbarger Sasha Goforth Dav Blocks Maryam Dauda Saylor Poffenbarger Sasha Goforth Dav Blocks Maryam Dauda Sasha Goforth	- - - - - - - - - - - - - - - - - - -	20-21 - - - 20-21 - - 20-21 - - - - - - - - - - - - -	21-22 - - - 21-22 - - - - - - - - - - - - -	22-23 9 0 - - 0 22-23 13 4 0 0 6 - - 0 22-23 10 22-23 0 22-23 0 22-23 0 22-23 0 22-23 10 0 5 0 5 0 0 2 2-23 13 4 0 0 - - - 0 2 2 - 2 3 0 0 - - - 0 - - - 0 - - - 0 - - - - 0 - - - - 0 - - - - - 0 - - - - 0 - - - - 0 - - - - - - 0 - - - - - 0 - - - - - 0 -	23-24 18 5 1 0 23-24 7 23-24 1 1 23-24 1 23-24 1 23-24 1 23-24 1 23-24 1 23-24 23-24 23-24 23-24 23-24 23-24 23-24 23-24 23-24 23-24 23-24 23-24 23-24 23-24 23-24 23-24 23-24 23-24 23-24 23-24 23-24 23-24 23-24 23-24 23-24 23-24 23-24 23-24 23-24 23-24 23-24 23-24 23-24 23-24 23-24 23-24 23-24 23-24 23-24 23-24 23-24 23-24 23-24 23-24 23-24 23-24 23-24 23-24 23-24 23-24 23-24 23-24 23-24 23-24 23-24 23-24 23-24 23-24 23-24 23-24 23-24 23-24 23-24 23-24 23-24 23-24 23-24 23-24 23-24 23-24 23-24 23-24 23-24 23-24 23-24 23-24 3 3 3 3 3 3 3 3	IOT 27 5 1 1 TOT 2 TOT 20 1 6 1 TOT 77 20 1 TOT 12 8 15 4 TOT 27 50 10 3 4 TOT 10 3
Saylor Poffenbarger Maryam Dauda Sasha Goforth Makayla Daniels 20+ REBOUINDS Saylor Poffenbarger 5+ ASSISTS Samara Spencer Makayla Daniels Maryam Dauda Saylor Poffenbarger Sasha Goforth 3+ BLOCKS Maryam Dauda 3+ STEALS Maryam Dauda 3+ STEALS Maryam Dauda 3+ STEALS Maryam Dauda 3+ STEALS Makayla Daniels Saylor Poffenbarger Sasha Goforth Dot BLOCKS Maryam Dauda 3+ STEALS Makayla Daniels Saylor Poffenbarger Sasha Goforth DOUBLE-DOUBLES Saylor Poffenbarger Maryam Dauda Sasha Goforth DOUBLE-DOUBLES Saylor Poffenbarger Maryam Dauda Saylor Poffenbarger Maryam Dauda Saylor Poffenbarger Maryam Dauda Saylor Poffenbarger Maryam Dauda Saylor Poffenbarger Maryam Dauda	- - - - - - - - - - - - - - - - - - -	20-21 - - - 20-21 - - 20-21 - - - - - - - - - - - - -	21-22 - - - - - - - - - - - - -	22-23 9 0 - - 0 22-23 13 4 0 0 - - 0 22-23 10 22-23 0 22-23 0 22-23 0 22-23 0 22-23 10 0 5 - - 0 2 2-23 1 - - - 0 2 - - - 0 - - - - 0 - - - - 0 - - - -	23-24 18 5 1 0 23-24 9 4 1 0 23-24 1 23-24 1 23-24 7 23-24 7 23-24 7 23-24 1 23-24 9 23-24 9 23-24 9 23-24 9 23-24 9 23-24 9 23-24 9 23-24 9 23-24 9 23-24 9 23-24 9 23-24 9 23-24 9 23-24 9 23-24 9 23-24 9 23-24 9 23-24 9 23-24 9 23-24 9 23-24 9 23-24 9 23-24 9 23-24 9 23-24 9 23-24 9 23-24 9 23-24 9 23-24 9 3 1 23-24 9 3 3 1 23-24 9 3 3 1 23-24 9 3 3 3 3 3 3 3 3	IOT 27 5 1 1 TOT 2 TOT 27 20 1 10T 27 20 1 10T 12 8 15 16 17 10T 10T 1 TOT 27 5 10 3 4 TOT 3 4 TOT
Saylor Poffenbarger Maryam Dauda Sasha Goforth Makayla Daniels 20+ REBOUINDS Saylor Poffenbarger 5+ ASSISTS Samara Spencer Makayla Daniels Maryam Dauda Sasha Goforth 3+ BLOCKS Maryam Dauda Saylor Poffenbarger Sasha Goforth Emrie Ellis 10+ BLOCKS Maryam Dauda 3+ STEALS Makayla Daniels Saylor Poffenbarger Sasha Goforth Emrie Ellis 10+ BLOCKS Maryam Dauda 3+ STEALS Makayla Daniels Saylor Poffenbarger Sasha Goforth Dav Blocks Maryam Dauda Saylor Poffenbarger Sasha Goforth Dav Blocks Maryam Dauda Sasha Goforth	- - - - - - - - - - - - - - - - - - -	20-21 20-21 20-21 2 20-21 2 2 2 2 2 2 2 2 2 2 2 2 2	21-22 - - - 21-22 - - - - - - - - - - - - -	22-23 9 0 - - 0 22-23 13 4 0 0 6 - - 0 22-23 10 22-23 0 22-23 0 22-23 0 22-23 0 22-23 10 0 5 0 5 0 0 2 2-23 13 4 0 0 - - - 0 2 2 - 2 3 0 - - - 0 - - - 0 - - - - 0 - - - - 0 - - - - - - - - - - - - - - - - - 0 -	23-24 18 5 1 0 23-24 9 4 1 0 23-24 1 23-24 1 23-24 7 23-24 1 23-24 7 23-24 1 23-24 1 23-24 1 23-24 1 23-24 1 23-24 1 23-24 1 23-24 1 23-24 1 23-24 1 23-24 1 23-24 1 23-24 1 23-24 1 23-24 1 23-24 1 23-24 23-24 23-24 23-24 23-24 23-24 23-24 23-24 23-24 23-24 23-24 23-24 23-24 23-24 23-24 23-24 23-24 23-24 23-24 23-24 23-24 23-24 23-24 23-24 23-24 23-24 23-24 23-24 23-24 23-24 23-24 23-24 23-24 23-24 23-24 23-24 23-24 23-24 23-24 23-24 23-24 3 3 3 3 3 3 3 3	IOT 27 5 1 1 1 TOT 27 20 1 TOT 27 20 1 10 27 20 1 101 12 8 15 16 17 18 10T 10T 10T 27 5 10 3 4 TOT 13 3

Stat Comparison					
UA		<u>OPPONENTS</u>			
69.5	Scoring				
68.8	Opp. Scoring				
.374	FG %				
.400	Def. FG%				
.297	3-pt. %				
8.7	3-pt./gm				
.721	FT%				
37.7	Reb./gm				
10.8	Assists/gm	14.0			
12.7	T0/gm				
+2.0	TO Margin				
6.2	Steals/gm				
5.2	Blocks/gm	3.3			



2023-24 SOUTHEASTERN CONFERENCE STANDINGS

CONFERENCE STANDINGS											\neg	2023	3-24 SEC Preseason	2023-24 SEC Preseason		
	CONFER				OVERA									Medi	ia Poll	Coaches' Poll
^South Carolina LSU	w-L 16-0 13-3	Pct. 1.000 .813	н 8-0 7-1	а 8-0 6-2	w-L 38-0 31-6	Pct. 1.000 .838	н 17-0 18-1		∾ 9-0 5-3	Streak W38 L1	vs. T10 6-0 2-3	vs. T25 11-0 2-4		1. 2. 3.	LSU South Carolina Tennessee	1. LSU 2. South Carolina 3. Tennessee
Ole Miss	12-4	.750	6-2	6-2	24-9	.727	11-4		5-1	L1	0-4	0-5		4.	Ole Miss	4. Ole Miss 5. Mississippi State
Alabama	10-6	.625	5-3	5-3	24-10	.706	15-3	6-5	3-2	L1	0-3	1-4		5.	Mississippi State	
Tennessee	10-6	.625	6-3	4-3	20-13	.610	11-4	5-6	4-3	L1	0-4	1-9		6. Arkansas7. Georgia8. Texas A&M	6. Texas A&M 7. Arkansas 8. Alabama	
Vanderbilt	9-7	.563	3-5	6-2	23-10	.697	12-5	8-3	3-2	L1	0-2	0-4				
Auburn	8-8	.500	6-2	2-6	20-12	.625	14-3	5-7	1-2	L2	1-3	1-3		9.	Alabama	9. Georgia 10. Florida
Mississippi State	8-8	.500	4-3	4-5	23-12	.657	13-5	7-6	3-1	L1	1-1	1-1		10.	Florida	
Texas A&M	6-10	.375	3-6	3-4	19-13	.594	12-5	5-6	2-2	L2	0-3	0-4		11. 12.	Missouri	11. Missouri 12. Auburn
Arkansas	6-10	.375	4-4	2-6	18-15	.545	10-6	4-7	4-2	L6	0-3	1-3		12. Auburn 13. Kentucky	13. Vanderbilt	
Florida	5-11	.313	4-4	1-7	16-16	.500	8-6	3-9	5-1	L2	0-2	0-3		14.	Vanderbilt	14. Kentucky
Kentucky	4-12	.250	3-5	1-7	12-20	.375	10-7	1-9	1-4	L1	0-5	0-7				
Georgia	3-13	.188	3-5	0-8	12-19	.387	8-7	1-9	3-2	L3	0-2	0-2				
Missouri	2-14	.125	1-7	1-7	11-19	.367	8-7	2-9	1-3	L12	0-3	1-4				

Led team in points (458), assists (115), free throw makes, free throw attempts and field goal attempts

Her 29 field goal attempts vs. Alabama was the most by a player in the SEC

Among active SEC players, fourth in career assists (365) and ninth in scoring (1,368), being one of 18 in the league to score 1K points in their SEC Sits No. 11 in the career assists and No. 17 in career points in Arkansas history

In a single season, seventh in free throws made and free throws attempted, eighth in minutes (1143), ninth in minutes/game and 17th in assists in school history

In her junior campaign, finished with 26 double-digit scoring games, six 20-point contests, one 30-piece and one double-double. Going into her senior year, she has 73 double-digit scoring contests, as well as 17 with 20+ points and two with 30+ point contests along with 26 5+ assists games
 Logged a career-high 32 points vs. Oral Roberts, shooting 10-of-17 from the field with a career-high six 3-pointers as a sophomore
 Named the 2022 SEC Freshman of the Year

RETURN OF THE MAK

Granted a fifth year of eligibility due to COVID-19, Makayla Daniels made the most of it, leaving as one of the best to play the game in Arkansas history

Scrappy player, creates for herself and teammates and an incredibly underrated defender who can hold a team's leading perimeter player to below their scoring average

In her final collegiate game, logged her 23rd double-digit scoring game of the season, 100th of her career, with 14 points, two rebounds and two assists at Tulsa in the WBIT

Logged a season-high 26 points at Florida, where she had a perfect 1.000 field goal percentage going into the fourth quarter. She finished shooting 8-of-12 from the field, 5-of-6 from 3-point and 5-of-5 from the line
 Named to Fort Myers Tip-Off All-Tournament Team, having logged a game-high 22 points off five 3-pointers with eight rebounds vs. Wisconsin, as

well as registered six assists vs. Marquette

SEC statistical rankings: third in minutes/game (34.08) and ninth in 3-pointers/game (1.73)

SEC games statistical rankings: third in minutes/game (35.53), seventh in 3-pointers/game (1.94), 14th in free throw percentage (.750) and 20th in scoring (13.31)

 Led team in steals (53), 3-pointers made (57) and 3-point field goal percentage (.348)
 Finished with second most steals (245), third most points (1,859) and assists (400) and 15th most rebounds (567) among active players in the SEC
 Among active NCAA players in their career, finished tied for 16th in games played, 21st in free throws made, 22nd in free throw attempts, 25th in steals and 46th in points

School record holder in career games played and started, both with 155, and minutes (4,592)

Daniels started in every game since her freshman year, being just one of 17 in the country to start in all games available for with 100+ starts
 Highest scoring point guard in school history and No. 5 on the all-time scoring list

Arkansas career records: holds games started, games played and minutes records, third in steals, fourth in free throws attempted (590) and 3-pointers attempted (683), fifth in free throws made (447), sixth in 3-pointers made (236), defensive rebounds (427) and field goal attempts (1,448) ninth in assists and 24th in rebounds

In a single season, sits and 24th in rebounds
 In a single season, sits No. 10 in minutes (1,124), No. 14 in minutes/game and No. 19 in steals
 The only player in school history to register 1,800 points, 500 rebounds, 300 assists and 200 steals in their career
 One of three SEC WBB players selected to participate in the NCAA Above the Rim Summit during the Final Four Weekend in Cleveland from April 5–7
 Named All–SEC Preseason Second Team twice in a row, including at the beginning of this 2023–24 season
 Finished with 23 double–digit scoring games, four 20+ points contests, as well as four 4+ assist games, seven 3+ steal contests this season. In her five-year career, finished with 100 double–digit scoring games, 17 20+ contests and three 30+ games, as well as logged 5+ assists in 19 games and had 27 3+ steal games
 Was No. 1.0. Sportscenter for her buzzer beater against Vanderbilt

Was No. 1 on Sportscenter for her buzzer beater against Vanderbilt

KEEPING IT 100

→ Makayla Daniels was one of 17 players in collegiate women's basketball to start in all games they have appeared in with a minimum 100 contests

 \rightarrow Finished with the fourth most starts among active players following the 2023–24 season

- 164 Kyla McMakin (St. Louis)
- 156 Jordan King (Marquette)
- 156 Courtney Whitson (Middle Tennessee)
- 155 Makayla Daniels (Arkansas) ■ 151 - Elizabeth Kitley (Virginia Tech)



- 146 Anna DeWolfe (Notre Dame)
- 143 Ivy Turner (EKU)
- 139 Caitlin Clark (Iowa)
- 136 Delaney Richason (Vermont)
- 136 Emma Utterback (Vermont)
- 136 Kenna Squier (NJIT)
- 133 Leilani McIntosh (Cal)
- 127 Sammi Mikonowicz (Toledo)
- 123 Abbey Hsu (Columbia)
- 119 Lauren Gustin (BYU)
- 118 - Amber Brown (St. Johns)
- 111 Kayla Padilla (USC)

NEVER A DAUDA

■ Maryam Dauda made a big jump and is primed for a bright future with the Hogs, starting in all 33 games at the post. She brings a great inside game and has the ability to knock down the 3-ball

Finished her redshirt sophomore season with a career-high 22 points, nine rebounds, one assist, one block and one steal at Tulsa in the WBIT

■ Logged a near triple-double behind eight points, 12 rebounds and 10 blocks, as well as five assists, two steals and zero fouls at Alabama. Her 10 blocks set a single-game school record, which was previously held by **Robyn Irwin**, in which she had nine in 1987

Was the first Hog in school history to have a double-double behind rebounds and blocks

■ Registered back-to-back double-doubles vs. Mississippi State (17 points & 13 rebounds) and at Alabama (10 blocks & 12 rebounds), the firsts of her career

Came up with a buzzer-beater layup vs. Illinois, the first buzzer beater of her career

Logged 17 double-digit scoring games, as well as 17 games with 6+ rebounds and 23 with 2+ blocks

SEC statistical rankings: third in blocks/ game (2.24), 13th in offensive rebounds/game (2.39) and 17th in rebounds/game (6.33) SEC games statistical rankings: first in blocks/

ame (2.75), ninth in offensive rebounds/game (2.75) and 15th in rebounds/game (6.31) ■ NCAA statistical rankings: 19th in total blocks (74) and 21st in blocks/game

Her 10 blocks was tied for the second most by an NCAA player in a game this year, most against a DI team, and most by an SEC player this séason

Among active SEC players, sits No. 9 in career blocks (96)

Led team in blocks, offensive rebounds (79) and field goal percentage (.455) In a single season, third in blocks, 15th in In a single season, third in blocks, 15th in

offensive rebounds and tied for 16th in rebounds (209)

■ A part of the SEC Basketball Leadership Council

As a redshirt freshman, appeared in 35 games off the bench, finishing second in offensive rebounds (45) and fourth in blocks (22) on the team

■ A top player out of high school as the No. 13 player in the country and a McDonald's All-Américan

POFFEN OFF

Saylor Poffenbarger is a big guard who can be placed at any of the five positions on the floor on offense and defense. She established herself as one of the best defensive rebounders in the country

■ Finished her Arkansas career with seven points, six rebounds, one assist and one steal in 23 minutes at Ole Miss, having to exit game early ■ Logged back-to-back 20-point games behind a double-double with 23 points and 11 rebounds against Alabama after matching a career-high 24 points off a career-high eight

WHAT'S HE SAYIN'?

Trying to figure out what Coach Neighbors is saying on the bench? Don't worry - he has a language all his own.

Coach Neighbors plays Positionless Basketball. Instead of having guards, forwards and centers, he has Rabbits, Rackers, Locks and Dragons.



Rabbits run the floor and look to score quickly with a layup.

Rackers bring the ball up the floor and are trying to get to the rack.

- Locks, generally good threepoint shooters, are trying to win the race to the corners.
- The Dragon is the last player down the court, dragging behind the others.

3–pointers at Missouri during her mother, **Amy** Fordham's, alumni weekend

■ She was one 3-pointer shy of tying the school record for most 3-pointers in a game, with her eight tying for second with **Amber Ramirez** (vs. Alabama on Feb. 28, 2021), **Lyndsay Harris** (vs. Georgia on Jan. 13, 2011) and **Wendi Willits** (vs. Oral Roberts on Nov. 28, 1996)

Broke the single season rebounding record ■ broke the single season rebounding record with 23 boards at No. 15 Florida State. The rebounding record was previously held by Shelly Wallace for 35 years, who had 22 rebounds vs. SMU on Feb. 13, 1988 ■ Logged 10+ boards in 19 games, 15+ boards in six games and 20+ boards in two games

in six games and 20+ boards in two games

SEC statistical rankings: first in defensive rebounds/game (9.43), second in rebounds/ game (11.23), third in 3-point attempts (164), eighth in 3-pointers/game (1.80), 11th in blocks/game (1.13) and 13th in minutes/game (31.60)

SEC games statistical rankings: first in defensive rebounds/game (8.47), sixth in rebounds/game (9.73) and 10th in 3-pointers/ game (1.93

NCAA statistical rankings: second in defensive rebounds/game, seventh in rebounds/game and

 Bath in total rebounds (337)
 Poffenbarger's 23 rebounds vs. Florida State was the most by an SEC player this season, which was fifth in the NCAA, while her 21 vs. ULM was tied for the second most in the league and 11th in the country. Her eight 3-pointers at Missouri was tied for the most by a player in an SEC game and second most in the league overall, as well as the 17th most in the nation

■ Among active SEC players, sits 12th in career rebounds (592)

■ Led team in rebounds, defensive rebounds (283) and double-doubles (9)

In the Arkansas record book, holds the school record for single-season defensive rebounds, as well as sits second in career defensive rebounds (508) and single-season rebounds and tied for

second in single-season double-doubles Named to All-SEC Freshman Team and earned five SEC Freshman of the Week awards, which tied

#SIDEBYSIDE

OUR RECORD WHEN...

Overall	
Home / Away / Neutral	10-6/4-7/5-2
SEC	
Home / Away	
White Uniforms	
White w/ Pink Uniforms	
Cardinal Uniforms	
Anthracite Uniforms	
Turquoise Uniforms	
Pink Uniforms	

LEADS/QUARTERS/HALFTIME/OT

Leading after the 1st quarter	
Leading after the 2nd quarter/Half	
Leading after the 3rd guarter	
Leading at the half, home	
Leading at the half, road/neutral	
Tied at the half, home	
Tied at the half, road/neutral	
Games decided by 5 points or fewer	
Games decided by 10 points or fewer .	
Leading with 5:00 left	
Leading with 2:00 left	
Overtime games	

OFFENSE

OTTEROE
Scoring less than 70 points
Scoring 70–79 points
Scoring 80–89 points
Scoring 90–99 points0–0
Scoring 100+ points
2 Players Or Less in Double Figures
3 Players in Double Figures
4 Players in Double Figures
5 Players in Double Figures
5+ Players in Double Figures
When shooting 50 percent or higher 1–0
When shooting less than 50 percent

REBOLINDING/TURNOVERS

REDOUTDING/ FORMOTERO	
When outrebounding opponent	12-0
When outrebounded	6-15
When rebounds are even	0-0
When grabbing 10+ offensive reb	11-3
When forcing 15+ turnovers	
When committing less than 15 turnovers	.12-10
When committing 15+ turnovers	6-5

<u>Top Scorers (Includes Ties)</u>

Scott.. ULM, MSU, LR, @A-State, UCA, MU, @FSU, UCLA, LA Tech, UAPB, UofI, UIC, UIW, AUB, @TENN

Spencer	
SAM, Uofl, @UK,	@Bama, @LSU, @TAMU, VANDY, AUB
Daniels	UW, UGA, UK, @UF, @Ole Miss, AUB
Dauda	MSU, MIZ, SC, @Ole Miss, @TU
Poffenbarger	UCA, @MIZ, Bama
Lawrence	AUB

Top Rebounders (Includes Ties)

Poffenbarger
ULM, MSU, LR, @A-State, MU, @FSU, UCLA, LA Tech,
UAPB, SAM, UofI, UIC, UIW, @UK, UGA, @Bama, @MIZ,
Bama, AUB, @UF, @TENN, MIZ, @TAMU, VANDY
Dauda UCA, UW, MSU, UK, @TU
Daniels
Spencer @Bama, UK
Lawrence
Team@Ole Miss

Months	
November	7-1
December	5-2
January	4-3
February	2-6
March.	0-3



a school record in 2022-23

■ Transferred from UConn midyear in the 2020-21 season and was the No. 30 ranked player in the 2021 class

FRESHMAN READY

Taliah Scott brought a lot of hype after an incredible high school/prep career ■ Shifty guard with great shooting ability,

can get to the free throw line and take charges Played 20 games, missing 13 due to injury and a serious family issue

■ Logged back-to-back 20-point games, including 23 points, two rebounds, two assists

■ Logged 13 20-point games, marking the first time since 2020-21 a Hog has recorded 10+20-point games in a season (**Chelsea Dungee** did it three consecutive seasons from 2018-21)

Named to West Palm Beach Classic All-Tournament Team after tying a game-high 17 points vs. Illinois and followed that up with another game-high 26 points while matching

a career-high six rebounds vs. UIC ■ Tabbed SEC Freshman of the Week five times in eight weeks of the season, which tied a program record with Saylor Poffenbarger and C'eira Ricketts

 Scott's 20 points against ULM marked a best for an Arkansas freshman in their debut ■ Only player in the SEC to average 20.0+

■ only player in the size to size the points per game ■ Her 14 3-point attempts vs. UAPB and at Tennessee (tied for most in SEC game) was tied for the second most by a player in the SEC. The 27 field goal attempts at Tennessee was also the second most by an SEC player this season. She was one of 10 players in the league to go 1.000 from the line in a game (with eight minimum attempts) after shooting 9-of-9 minimum attempts) after shooting 9-of-9 from the line at Arkansas State

■ Led team with scoring average (22.1), field goal makes (151), 3-point attempts (176), free throw percentage (.838) and minutes/game (36.4)

minutes/game (36.4) In Arkansas record book in a single season, finished third in scoring average, fourth in minutes/game, seventh in free throw percentage and 17th in 3-point attempts Five-star prospect and No. 11 ranked player, according to HoopGurlz Recruiting Rankings, along with being named a McDonald's All-American and Gatorade Florida Girls Basketball Player of the Year

SKEATS-SKEAT!!

■ Juco product **Carly Keats** went from being one of the first players off the bench to

a starter, earning nine starting nods Logged four points, two rebounds and one assist at Tulsa in the WBI1

■ Made her way back in the starting lineup vs. No. 1/1 South Carolina, finishing with 11 points, three rebounds and two steals

After missing four games with a broken nose, made her return vs. Missouri at home, having logged 11 points with two 3-pointers off the bench in 25 minutes

Delivered when her number was called vs. Georgia, earning her first career start and recording a career-high <u>16</u> points with two

■ Recorded eight double-digit scoring games and five with 3+ 3-pointers made, while scoring double digits in seven of 12 SEC contests to log 8.8 points per game in league games

Named an All-Region 23 Team at Jones

College, making 55 3-pointers for a 34.8 percentage and averaging 9.7 points, 3.7 rebounds and 3.5 assists per game ■ Big in Jones winning its seventh straight region crown to punch a ticket to the NJCAA DI Tournament and an Elite 8 appearance

REPPIN' HER HOME STATE Jenna Lawrence was a four-star prospect and No. 61 overall player in the 2023 HoopGurlz Recruiting Rankings

Coming off a career-high eight rebounds with one assist, one block and one steal in the start at Tulsa in the WBIT

In her first career start, registered a career-high 13 In her instructive start, registered a career initial spoints, five rebounds, one assist and one block in a career-high 35 minutes played vs. Auburn in the SEC Tournament
 Recorded six points and team-leading six rebounds in 21 minutes played off the bench vs. No. 1/1 South Carolina
 Played nearly nine minutes at Missouri, nailing down a 3-pointer at the buzzer at the end of the third quarter, which with three points

3-pointer at the buzzer at the end of the third quarter, which put the Hogs up for good. Finished game with three points, three rebounds, two steals and one block
Recorded her first career double-digit scoring game with 10 points off 3-of-4 shooting from the field vs. LA Tech
Logged 13 3-pointers in 42 attempts for a .310 mark
Led Farmington High School to a 4A girls state championship, being named the MVP after averaging 18.7 points and 7.1 rebounds per game as a senior

KJ WAS READY FOR THIS

Karley Johnson stepped up big time for the Hogs when the team really needed her Logged eight points off 3-of-5 shooting from the field,

2-of-3 from beyond the arc in 25 minutes off the bench at Tulsa in the WBI

Out for South Carolina and Ole Miss games due to concussion protocol

Had her breakout game vs. Kentucky when the Hogs had two starters out, registering a career-high 14 points and six rebounds in a career-high 36 minutes in the start vs. the Wildcats

■ Averaged 3.3 points and 1.8 rebounds per game in 19 games played and five starts. Played in all but three of the team's 16 SEC contests

Made her first appearance of the season against Little Rock, playing all 10 minutes in the fourth quarter

LaborDanielsSpencerScottPoffenbargSamfordDanielsSpencerScottPoffenbargIllinoisDanielsSpencerScottPoffenbargUICDanielsSpencerScottPoffenbargUICDanielsSpencerScottPoffenbargUIWDanielsSpencerScottPoffenbargdeorgiaDanielsSpencerScottPoffenbargdeorgiaDanielsKeatsSpencerPoffenbargdeorgiaDanielsKeatsSpencerPoffenbargdeorgiaDanielsKeatsSpencerPoffenbargat AlabamaDanielsKeatsSpencerPoffenbargat H10 LSUDanielsKeatsSpencerPoffenbargAlabamaDanielsKeatsSpencerPoffenbargAlabamaDanielsKeatsSpencerPoffenbargAlabamaDanielsSpencerScottPoffenbargAlabamaDanielsSpencerScottPoffenbargAlabamaDanielsSpencerScottPoffenbargAlabamaDanielsSpencerScottPoffenbargAlabamaDanielsSpencerScottPoffenbargAlabamaDanielsSpencerScottPoffenbargAlabamaDanielsSpencerScottPoffenbargAlabamaDanielsSpencerScottPoffenbargAlabamaDanielsSpencerScott <th>rger rger rger rger rger rger rger rger</th>	rger rger rger rger rger rger rger rger
--	--

Five different starting lineups is the most Coach Neighbors has had at Arkansas Daniels, Spencer, Scott, Poffenbarger, Dauda: 13–6 Daniels, Keats, Spencer, Poffenbarger, Dauda: 3–4 Daniels, Spencer, Keats, Johnson, Dauda: 1–0 Daniels, Spencer, Johnson, Poffenbarger, Dauda: 1–3 Daniels, Spencer, Keats, Lawrence, Dauda: 0–2

BY THE NUMBERS

1,859 Makayla Daniels finished No. 5 on the career all-time scoring list at Arkansas, ending her

collegiate career with 1,859 points. She also leaves Fayetteville as the highest scoring point guard in school history

1,368 Samara Spencer surpassed 1,000 points in her home state, logging 15 points at Florida State to become the

33rd member of the 1K club at Arkansas, sixth in the Mike Neighbors' era. She has 1,368 points, which is No. 17 in school history

> Prior to Arkansas' game vs. Kentucky, the most points Karley Johnson ever scored in a game was

six. Stepping up when her name was called, she scored a career-high 14 points in her first career start

14

Maryam Dauda broke a 35-year-old 10 school record in single-game blocks with 10 vs. Alabama. The previous record was nine by Robyn Irwin, who had nine on Dec. 19, 1987

The Hogs' appearance in the WBIT 6 marked the sixth straight postseason qualification for Arkansas and Mike Neighbors, which tied the school record with Coach Gary Blair in most consecutive postseason appearances

5 Dauda Dauda

Dauda Dauda Dauda Dauda

Dauda Dauda Dauda Dauda

Dauda Dauda



Played in 10 games as a freshman in 2022-23

LET'S GO 5S

Emrie Ellis continues to always be ready to take the court when her name is called, benefitting from playing a lot as a freshman

Ended the season with two points, three rebounds and one steal in 11 minutes off the bench at Tulsa in the WBIT

Missed eight total games this year dealing with Tommy John, a rare basketball injury in her elbow

■ Logged season-high three blocks at No. 15 Florida State and at Tennessee

 Her presence was huge at Arkansas State, where she knocked down back-to-back 3-pointers to finish with six points and one assist, while tallying a +20 efficiency in less than 13 minutes played

Last year as a sophomore, she played in 28 games, tacking on more valuable minutes in the latter part of the season ■ As a freshman, **Ellis** rejected five shots against UAPB, which was the most blocks in

a single game by a Hog freshman since 2014

No. 48 overall recruit in ASGR's 2021 recruiting rankings and named Ada News All– Area Co–Player of the Year in 2021

SPANISH SPECIAL

Arkansas WBB's seventh ever international player in Cristina Sanchez Cerqueira

is a member of the Spanish National Team Finished the season with one rebound in 1.5 minutes played off the bench at Tulsa in the WBIT

Registered one block and played four minutés at Tennessee

Played in seven SEC games and has in six of 20 game appearances

Represents her country 3x3 in ■ Incertes including just recently at the FIBA 3x3 World Cup in Debrecen, Hungary ■ With Segle XXI, played in 26 games, averaging 6.4 points, 5.4 rebounds and 1.3

steals per game last season

WHO IS READY FOR SOME BEA-BALL? All-American

soccer player Bea Franklin joined the Hogs (late November) after an incredible five-year collegiate career on the pitch

Signed with Chicago Red Stars in March and did not return to the team for the rest of the season

■ Played in three basketball games, most recently 2.5 minutes vs. Georgia

■ Franklin was a three-sport athlete at Seattle Prep, playing soccer, basketball and tennis

She led Seattle Prep to a 20-9 record in 2016-17, averaging 9.9 points, 4.6 rebounds, 4.1 assists and 1.5 steals per game that year. This was all happening while Mike Neighbors was the head coach at Washington

PHENOM PHOENIX

■ Fall signee Phoenix Stotijn enrolled early in January to Arkansas, and is a member of the Netherlands National Team

■ Did not play in the second half of the season, but has been a practice player ■ The 5-9 combo guard of the Netherlands

played for Triple Threat, logging 13.6 points, 3.6 rebounds and 1.5 steals per game in the team's eight games

Eighth ever international player at Arkansas

YEAH, TH BACKCOURT DEEP THAT'S А

■ Arkansas had one, if not the most, stacked backcourts in the country led by guards Makayla Daniels and Samara Spencer

Between Daniels and Spencer, the two averaged 25.9 points per game Daniels, Spencer, Taliah Scott

and **Carly Keats** accounted for 69 of the team's 100 points (69 percent) vs. LA Tech

■ In Arkansas' season opener vs. ULM, Daniels, Scott and Spencer combined for 62 of the team's 81 points (76 percent)

■ The dynamic duo of **Daniels** and **Spencer** combined for a career 256 games played, 3,227 points and 765 assists with the eight years of collegiate ball added up between the two

OVERCOMING ADVERSITY

Arkansas did not have a full healthy lineup all season

■ Taliah Scott - 13 games out: 6 with back injury and 7 with serious family issue ■ Emrie Ellis – 8 games out with elbow

iniur

Saylor Poffenbarger – 3 games: 1 with shin splints and limited in minutes, 2 in concussion protocol

Carly Keats - 4 games out with a broken nose

■ Karley Johnson - 2 games out in concussion protocol

Sasha Goforth – played first 7 games and stepped away from basketball again

Limited to eight players in the past four aames

CLEAN BASKETBALL

■ Arkansas committed the least turnovers per game in the SEC with 12.67, which is 22nd in the country

The Hogs played nearly 17 minutes before committing a turnover vs. Georgia

Arkansas had a season-low six turnovers committed at Texas A&M

DISCIPLINED BALL

Arkansas averaged 14.4 fouls per game, which was the third lowest average in the SEC and 42nd in the country

RAINING TREYS

■ The Hogs led the SEC in 3-pointers with 8.73 per game, which was 1.6th in the country Arkansas led the SEC and was fourth in the

country in 3-point attempts/game (29.36) Registered 10+ 3-pointers in 14 games

this season

Arkansas' season-high in 3-pointers made is 14, which the Hogs máde vs. Ľouisiana Tech and Georgia

The Hogs attempted a program record 47 3-pointers at No. 10/9 LSU

■ Arkansas finished second in 3-point attempts in a season (969) and fourth in most 3-pointers made in a season (288)

FINDING A HOME AT CHARITY STRIPE THE

The team was fourth in free throws made/ game (13.52), fifth in free throw percentage (72.1) and seventh in free throw attempts/ game (18.76) in the SEC ■ Arkansas went 20-of-20 from the free

throw line at Florida, marking the fifth time in school history the Hogs have been perfect from the line with 10+ free throw makes. The 20-for-20 performance is one of the best

#SIDEBYSIDE

showings for the Hogs in school history ■ The Hogs' 44 free throw attempts vs. ULM was the third most in a single game in school history. It is also tied for the 10th most in the country by a team this season

SHOT BLOCK RECORD!!!!

 The Hogs were No. 4 in blocks/game (5.2) in the SEC, which was 14th in the country
 Arkansas broke the school record in single-season blocks with 172. The previous record was held in tact since 2006-07

Maryam Dauda logged 74 blocks, which accounted for 43 percent of the team's total

REBOUND IT!

■ Arkansas was fourth in rebounds/game (27.9) in the SEC in defensive

■ Nationally, the Hogs finished 36th in defensive rebounds/game

■ The Hogs' 922 defensive rebounds was the third most in a single season in school history with the record being 1,033 (set in 2006-07)

CONSISTENCY NEIGHBORS' ERA IN THE

Head coach Mike Neighbors has led the program to consistency, now entering his seventh season at the helm

Guided his teams to six straight postseason berths (including 2020 season, where team would have been lock for NCAA Tournament)

With the postseason appearance the WBIT this season, Neighbors in matched the program record of six consecutive qualifications, postseason tying with his mentor Gary Blair

SIGNED, SEALED, DELIVERED Jada Bates announced signing with Arkansas on Tuesday, Nov. 21

Bates is 6–3 and chose Arkansas over 16 other D1 schools

She is one of the top small forwards in the state of Georgia, playing for McEachern High School. She logged 9.1 points, 4.4 rebounds and 1.3 blocks per game in her senior year

■ Izzy Higginbottom signed with the Hogs on March 20, finishing her collegiate career as a grad transfer. She was an All-Sun Belt First Team selection and one of 10 semifinalists for the Becky Hammon Mid-Major Player of the Year

■ Higginbottom averaged 22.2 points per game as a junior, which led the conference and was No. 8 in the country. She made 175 free throws, which was No. 2 in the country, with 192 free throw attempts for a 91.1 free throw percentage, which was ranked No. 6 in the NCAA

Started her career at Missouri

EUROPE TRIP

The Hogs went to Croatia and Greece this past summer, playing games and sightseeing Split and Dubrovnik in Croatia and Athens, Greece





HOMEGROWN HOGS

MARYAM DAUDA R-SO. | F | BENTONVILLE, ARKANSAS

SASHA GOFORTH R-JR. | G | FAYETTEVILLE, ARKANSAS

JENNA LAWRENCE FR. | F | FARMINGTON, ARKANSAS

LOREN LINDSEY SO. | G | FAYETTEVILLE, ARKANSAS

Four players on the roster are Arkansas natives and that starts from the top down with Mike Neighbors, who was born and raised in Greenwood, Arkansas and a UofA alum
 Maryam Dauda was a star at Bentonville HS, having left the school as the program record holder in scoring (1,401), rebounding (867) and blocks (339), She was No. 11 player in the country in the 2021 class and a McDonald's All-American
 Sasha Goforth is a Fayetteville HS product, rated as the No. 21 overall player in the 2020 class and named a McDonald's All-American
 Jenna Lawrence made her name known in NWA at Farmington HS, leading FHS to the 2023 4A state title and being named the MVP. She was the No. 61 ranked player in

the 2023 recruiting class

Loren Lindsey is another Fayetteville HS product, who was named to the All-Conference 6A West All-Defensive Team. She joined Arkansas as a walk-on



SE ANSAS

OKLAHOMIES

EMRIE ELLIS JR. | F | VANOSS, OKLAHOMA

KARLEY JOHNSON SO. | G | OKLAHOMA CITY, OKLAHOMA

Emrie Ellis is from a small town in Southeast Oklahoma and led Vanoss HS to the Class A State Final. She led the state in rebounds and blocks in 2018

Karley Johnson is an Oklahoma City product and made her name known at Mustang HS, where she led the Broncos to a No. 12 state ranking as a junior and was second in state in taking charges

MARYLAND MAGIC

MAKAYLA DANIELS GR. | G | FREDERICK, MARYLAND

SAYLOR POFFENBARGER **R-SO. | G | MIDDLETOWN, MARYLAND**

Makayla Daniels was the first ever Maryland signee at Arkansas
 Daniels was named Maryland Miss Basketball and left Frederick
 HS as the all-time leading scorer (boys and girls)
 Saylor Poffenbarger was also a Maryland Miss Basketball

winner and a two-time conference player of the year at Middletown HS. She was also the No. 30th ranked player in the 2021 class

SUNSHINE STATE STARS

TALIAH SCOTT FR. | G | ORANGE PARK, FLORIDA



 Taliah Scott is coming into Arkansas as a five-star, No. 11 ranked player in the country out of Orange Park, Florida. At St. Johns Country Day, she averaged 36.2 points per game as a senior and was named the Gatorade Florida Girls Basketball Player of the Year
 Samara Spencer led St. Thomas Aquinas to the state title during and spencer led St. Thomas Aquinas to the state title during and spencer led St. Thomas Aquinas to the state title during and spencer led St. Thomas Aquinas to the state title during and spencer led St. Thomas Aquinas to the state spencer led St. her senior season and was named the 2021 Broward County's 7A-6A Player of the Year



RKANSAS

RKANS/

SPAIN SPECIAL

CRISTINA SANCHEZ CERQUEIRA FR. | G | GRANADA, SPAIN

Sanchez Cerqueira Cristina is Arkanssas' seventh ever international player and represents her country by playing on the Spain National Team



MARYN ARCHER FR. | G | DERBY, KANSAS

■ Took Derby HS to the 6A Semifinals as a sophomore and paced the team in steals and assists during her junior year



THE SIP

CARLY KEATS SO. | G | CHOCTAW, MISSISSIPPI

■ Led Neshoba Central to an unblemished 33-0 record and a 5A State Championship in Mississippi as a senior and was an All-Region 3-5A selection

RECORD WATCH

CAREER POINTS

-		
1.	Bettye Fiscus (81–85)	2.073
2.	Shameka Christon (00–04)	1.951
3.	Chelsea Dungee (18–21)	1.903
4.	Jessica Jackson (14–17)	1.865
5.	Makavla Daniels (19-pres.)	1.859
6.	Delmonica DeHorney (87–91)	1.785
7.	Kimberly Wilson (93–97)	1.733
	, , , ,	
16.	Sytia Messer (95–99)	1.379
17.	Samara Spencer (21-pres.)	1.368

17.	Samara Spencer (21-pres.)	1.368
18.	Lyndsay Harris (09–12)	1.347
19.	Malica Monk (16–19)	1,320

CAREER REBOUNDS

1.	Shelly Wallace (85–89)	1.013
2.	Bettye Fiscus (81–85)	785
	,	
20.	Sarah Watkins (10–13)	604
21.	Sytia Messer (95–99)	603
22.	Savior Poffenbarger (22-pres.) 592
23.	Ervnn Barnum (19–23)	579
24.	Makavla Daniels (19-pres.	567
25.	Dana Cherry (99–03)	563
26.	Kiara Williams (16–20)	557
27.	Quistelle Williams (10–13)	548

CAREER DEFENSIVE REBOUNDS

(Since 05	-06)		_
1.	Jessica Jackson (14–17)	513	_ C.
2.	Saylor Poffenbarger (22-pres	.) 508	- 1
3.	C'eira Ricketts (09–12)	470	_ <u>L</u>
4.	Cali Berna (11–15)	460	
5.	Taylah Thomas (17–21)	452	
6.	Makayla Daniels (19-pres.)	427	4.
7.	Ashley Daniels (09–12)	422	

CAREER ASSISTS

1.	Amy Wright (98–02)	717
2.	Calli Berna (12–15)	667
3.	Amber Nicholas (88–92)	538
7.	Brittney Vaughn (04–08)	424
8.	Rochelle Vaughn (02–06)	421
9.	Makavla Daniels (19-pres.)	400
10.	Malica Monk (16–19)	369
11.	Samara Spencer (21-pres.)	365
12.	Donna Wilson (87–89)	332
	Kimberly Wilson (93–97)	332

CAREER FREE THROWS MADE

1.	Uneisea Dungee (18–21)	554
2.	Bettye Fiscus (81–85)	485
3.	Christy Smith (94–98)	461
4.	Delmonica DeHorney	451
5.	Makayla Daniels (19-pres.)	447
6.	Jessica Jackson (14–17)	389

CAREER FREE THROWS ATTEMPTED

1.	Chelsea Dungee (18–21)	68
2.	Delmonica DeHorney (87–91)	64
3.	Bettye Fiscus (81–85)	62
4.	Makavla Daniels (19-pres.)	59
5	Christy Smith (94–98)	55

CAREER 3-POINTERS MADE

1.	Wendi Willits (97–01)	316
2.	Lyndsay Harris (09–12)	283
3.	Kimberly Wilson (93–97)	267
	India Lewis (99–03)	267
5.	Amber Ramirez (19–22)	261
6.	Makavla Daniels (19-pres.)	236
7.	Jessica Jackson (14–17)	198

CAREER 3-POINTERS ATTEMPTED

1.	Lyndsay Harris (09–12)	858
2.	India Lewis (99–03)	787
3.	Wendi Willits (97–01)	771
4.	Makavla Daniels (19-pres.)	683
5.	Kimberly Wilson (93–97)	673
5. 6.		1 - 0

CAREER STEALS

2

5. 6. **7.** 8.

8 2 0

1.	C'eira Ricketts (09–12)	321
2.	Tracy Webb (83–87)	293
3.	Makavla Daniels (19-pres.)	245
4.	Christy Smith (94–98)	239
5.	Calli Berna (12–15)	223
6.	Amber Nicholas (88–92)	220

CAREER GAMES STARTED

l.	Makavla Daniels (19-pres.)	155
2.	C'eira Ricketts (09–12)	128
3.	Amy Wright (99–02)	125
4.	Malica Monk (16–19)	122

CAREER GAMES PLAYED

Makavla Daniels (19-pres.)	155
Sarah Watkins (09–13)	131
Amy Wright (98-02)	131
Wendi Willits (98-01)	131
	Sarah Watkins (09–13) Amy Wright (98–02)

CAREER MINUTES

Makavla Daniels (19-pres.)	4592
Cali Berna (11–15)	4239
C'eira Ricketts (09–12)	4231
Christy Smith (94–98)	3960

INDIVIDUAL SEASON FREE THROWS MADE

1.	Chelsea Dungee (18–19)	229
2.	Chelsea Dungee (20–21)	177
3.	Chelsea Dungee (19–20)	146
4.	Ervnn Barnum (22–23)	132
	Kelsev Brooks (14–15)	132
6.	Makayla Daniels (22-23)	129
7.	Samara Spencer (23-24)	128
8.	Shameka Christon (03–04)	126
9.	Malica Monk (17–18)	114
10.	Kristin Peoples (04–05)	113

NDIVIDLIAL SEASON FREE THROW ATTEM

. Chelsea Dungee (18–19) 275	
. Chelsea Dungee (20–21) 224	
. Chelsea Dungee (19–20) 189	
. Samara Spencer (22–23) 182	
Samara Spencer (23-24) 173	
. Makavla Daniels (22-23) 168	
Shameka Chrison (03–04) 166	
0. Kristin Peoples (04–05) 163	

INDIVIDUAL SEASON DEFENSIVE REBOUNDS

1.	Saylor Poffenbarger (23-24)	283
2.	Shelly Wallace (88–89)	270
3.	Shelly Wallace (87–88)	247
4	Saylor Poffenbarger (22-23)	225

INDIVIDUAL SEASON REBOUNDS

1.	Shelly Wallace (88–89)	381	
2.	Savlor Poffenbarger (23-24)	337	
3.	Shelly Wallace (87–88)	329	
4.	Lauren Ervin (06–07)	319	
4.	Savior Poffenbarger (22-23)	255	

INDIVIDUAL SEASON DOUBLE-DOUBLES

1.	Lauren Ervin (06–07)	14
2.	Savlor Poffenbarger (23-24)	9
	Lauren Ervin (07–08)	9
4.	Devin Cosper (17–18)	7
	Ashley Daniels (10–11)	7

INDIVIDUAL SEASON BLOCKS

1.	Delmonica DeHorney (89–90)	83
2.	Lauren Ervin (06–07)	76
3.	Maryam Dauda (23-24)	74
4.	Delmonica DeHorney (90–91)	70
5.	Sasha Goforth (21–22)	66
6.	Sarah Watkins (11–12)	63
7.	Sarah Watkins (10–11)	58
17.	Erynn Barnum (22–23)	38
18.	Shameka Christon (02–03)	35
19.	Savlor Poffenbarger (23-24)	34
20.	Jessica Jackson (15–16)	33
	Jessica Jackson (14–15)	33
	Avana Brereton (07–08)	33
	Whitney Jones (07–08)	33

TEAM 3-POINTERS MADE

1.	314 (32 games)	2019-20
2.	305 (37 games)	2022-23
3.	296 (37 games)	2018-19
4.	288 (33 games)	2023-24
5.	267 (28 games)	2020-21

TFAM 3-POINTERS ATTEMPTED

1.	1007 (37 games)	2022-23
2.	969 (33 games)	2023-24
3.	922 (37 games)	2018-19
4.	826 (31 games)	2017-18
5.	809 (32 games)	2021-22

TEAM DEFENSIVE REBOUNDS

1.	1033	2006-07
2.	933	2018-19
3.	922	2023-24
4.	888	2019-20
5.	879	2010-11

TEAM BLOCKS

1.	172 (33 games)	2023-24
2.	165 (31 games)	2006-07
3.	161 (37 games)	2022-23
4.	160 (32 games)	2021-22
5.	146 (37 games)	2018-19

TEAM FREE THROW PERCENTAGE

1.	.770 (565-734)	1994-95
2.	.754 (512-679)	2019-20
5.	.729 (579-794)	1997-98
6.	.722 (722-1000)	1981-82
7.	.721 (446-619)	2023-24
8	710 (435-613)	1996-97

2023-24 ROSTER @RAZORBACKWBB

NUMERICAL

NO.	NAME	POS	HT	CL	HOMETOWN/PREVIOUS SCHOOL
0	Taliah Scott	G	5-9	Fr.	Orange Park, Fla./St. Johns Country Day School
1	Phoenix Stotijn*	G	5-9	Fr.	Amsterdam, Netherlands
2	Samara Spencer	G	5-7	Jr.	Fort Lauderdale, Fla.⁄St. Thomas Aquinas
4	Saylor Poffenbarger	G	6-2	R-So.	Middletown, Md./Uconn
8	Bea Franklin	G	5-10	Gr.	Seattle, Wash./Seattle Prep
10	Cristina Sanchez Cerqueira	F	6-1	Fr.	Granada, Spain⁄Segle XXI
13	Sasha Goforth	G	6-1	R-Jr.	Fayetteville, Ark./Oregon State
20	Karley Johnson	G	5-9	So.	Oklahoma City, Okla.⁄Mustang
21	Loren Lindsey	G	5-11	So.	Fayetteville, Ark./Fayetteville
23	Carly Keats	G	5-8	So.	Choctaw, Miss./Jones College
30	Maryam Dauda	F	6-4	R-So.	Bentonville, Ark./Bentonville
34	Jenna Lawrence	F	6-3	Fr.	Farmington, Ark./Farmington
43	Makayla Daniels	G	5-8	Gr.	Frederick, Md./Frederick
44	Maryn Archer	G	5-7	Fr.	Derby, Kan.⁄Derby
55	Emrie Ellis	F	6-3	Jr.	Vanoss, Okla./Vanoss

COACHING STAFF

Title	Name	Year	Alma Mater
Head Coach	Mike Neighbors	7th Season	Arkansas, 1993
Associate Head Coach	Todd Schaefer	7th Season	Thomas More College, 1995
Assistant Coach	Pauline Love	7th Season	Southern Miss, 2010
Assistant Coach	Lacey Goldwire	5th Season	Oklahoma State, 2010
Director of Operations	Amber Shirey	36th Season	Arkansas, 1992
Dir. of Student–Athlete Devel.	Jayci Stone	2nd Season	Kansas State, 2008
Dir. of Video/Special Ast. to HC	Evan Johnston	1st Season	Arkansas, 2022

ELIGIBILITY Seniors (2) Makayla Daniels (5th)

Bea Franklin

Emrie Ellis Sasha Goforth Samara Spencer

POS

HT

CL

Juniors (3)

ALPHABETICAL NO. NAME

44	Maryn Archer	G	5-7	
43	Makayla Daniels	G	5-8	
30	Maryam Dauda	F	6-4	R٠
55	Emrie Ellis	F	6-3	
8	Bea Franklin	G	5-10	
13	Sasha Goforth	G	6-1	R
20	Karley Johnson	G	5-9	
23	Carly Keats	G	5-8	
34	Jenna Lawrence	F	6-3	
21	Loren Lindsey	G	5-11	
4	Saylor Poffenbarger	G	6-2	R٠
10	Cristina Sanchez Cerqueira	F	6-1	
0	Taliah Scott	G	5-9	
2	Samara Spencer	G	5-7	
1	Phoenix Stotijn*	G	5-9	

Maryam Dauda (RS) Karley Johnson Carly Keats Loren Lindsev Saylor Poffenbarger (RS) HOMETOWN/PREVIOUS SCHOOL

Sophomores (5)

Fr.	Derby, Kan.⁄Derby
Gr.	Frederick, Md./Frederick
R-So.	Bentonville, Ark./Bentonville
Jr.	Vanoss, Okla./Vanoss
Gr.	Seattle, Wash./Seattle Prep
R–Jr.	Fayetteville, Ark./Oregon State
So.	Oklahoma City, Okla./Mustang
So.	Choctaw, Miss./Jones College
Fr.	Farmington, Ark./Farmington
So.	Fayetteville, Ark./Fayetteville
R-So.	Middletown, Md./UConn
Fr.	Granada, Spain⁄Segle XXI
Fr.	Orange Park, Fla./St. Johns Country Day
Jr.	Fort Lauderdale, Fla./St. Thomas Aquinas
Fr.	Amsterdam, Netherlands

Freshmen (5)

Maryn Archer

Taliah Scott

Phoenix Stotijn

Jenna Lawrence

Cristina Sanchez Cerqueira

* Sitting out 2023-24

TWITTER

ONE,

@thetaliahscott @Phoenixstotijn @samaraaspencer @saylorpoff @beafranklin2000 @cristiinita7 @goforthsasha @karleyjohnsonOK @lorenbailey7766 @keatscarly @maryamdauda30 @jennalawrence34 @makayladaniels5 @marynarcher @ellisemrie

BY STATE ARKANSAS (4)

Maryam Dauda

Sasha Goforth

Loren Lindsey

FLORIDA (2) Taliah Scott

Samara Spencer

Jenna Lawrence

Bentonville Fayetteville Farmington Fayetteville

> Orange Park Fort Lauderdale

> > Frederick

Middletown

MARYLAND (2) Makayla Daniels Saylor Poffenbarger

OKLAHOMA (2) Emrie Ellis Karley Johnson

MISSISSIPPI (1)

NETHERLANDS (1)

Phoenix Stotiin

Carly Keats

Mustang

Vanoss

Derby

Choctaw

Seattle

Granada

KANSAS (1) Maryn Archer

WASHINGTON (1) Bea Franklin

SPAIN (1) Cristina Sanchez Cerqueira

Amsterdam

FA-NETIK

PRONUNCIATIONS

- Stow-Tyne 1
- 2 Suh-MARE-uh
- 4 barger like burger but bar
- 30 Mair-ee-um DOW-duh
- 44 Mair-en
- 55 em-REE



OFFENSE

Scored 110+	110, vs. Providence (11-16-98)
Scored 100+ points at home	100, vs. LA Tech (12-7-23)
Scored 100+ points on the road	108, at Ole Miss (2-16-20) 108, Baylor (3-6-91)
Scored 90–99 points	92, vs. Oral Roberts (12-4-22)
Scored 90+ points at home	92, vs. Oral Roberts (12-4-22)
Scored 90+ points on the road	93, at Little Rock (11–20–22)
Scored 80–89 points	81, at Florida (2–8–24)
Scored 80–89 points at home	88, vs. Kentucky (1-25-24)
Scored 80–89 points on the road	81, at Florida (2-8-23)
	53, vs. Vanderbilt (2-25-24)
Was held to 49-40	48, vs. Auburn (3-7-24)
Was held to 39–20––––––	34, at LSU, 2-7-19
Was held to 20 or less	N/A
Made 40+ field goals	40, vs. Central Arkansas (12–13–20)
Made 17+ three-point field goals	19, vs. Alabama (2-28-21)
Made 10+ three-point field goals	11, at Florida (2-8-24)
Did not make 3-pointer (since 1986)	0-10, at LSU, (2-7-19)
	30 (30-39), vs. No. 4 Baylor (12-6-20)
	25 (25–35), vs. Vanderbilt (1–16–23)
Shot 50–59 or better	55.4, vs. LA Tech (12-7-23)
	625 (30–48), vs. Little Rock (11–20–22)
	278 (20-72), at No. 10/9 LSU (1-21-24)
Held to less than 20 percent	.182 (10-55), vs. No. 6 Tennessee (1-8-12; L, 38-69)
Had 20 or more assists in a game	20, vs. LA Tech (3-16-23)

DEFENSE

Allowed 100 points	104, at No. 4 South Carolina (1-18-21)
Allowed 80-99 points	
Held opponent to 40-49 points	43, vs. Georgia (1-7-24)
Held opponent to 39-30	36, vs. Little Rock (11-14-23)
Held an SEC opponent under 50 points in 3 cons. games	47, vs. Auburn (1-29-15; W, 52-47),
Alabama (2-1-15; V	N, 53-42), No. 24/21 Georgia (2-9-15; W, 54-48)
Held opponent to 29 points or less	23, vs. Binghamton, 11-30-13
Held an opponent under 15 points in a half	
Held an opponent to 2 points in a quarter	2, vs. UCA (12-13-20)
Held opponent under 15 field goals	14, vs. Little Rock (11-14-23)
Held opponent to less than 30 percent shooting	26.6 (17–64), vs. Georgia (1–7–24)
Held opponent to less than 20 percent shooting	- 19.7 (13-66), vs. Northwestern State (12-15-19)
Held opponent under 15 percent from 3-point	
Opponent did not make a 3-pointer	
Had 70+ rebounds	
Had 60-69 rebounds	
Had 50–59 rebounds	
Had 10 or more blocked shots in a game	
Had 20 or more steals in a game	
Had 15 or more steals in a game	
Forced 25+ turnovers in a game	28, vs. Northern Arizona (11-24-22)

OTHER

Won an overtime game	61-52, vs. Missouri (3-3-22)
Lost an overtime game	76-73, vs. Ole Miss (1-29-23)
Won a double overtime game	73-72, vs. Florida (1-29-12)
Lost a double overtime game	N/A
Won a triple overtime game	91-80, Win in 30T, 2-10-13, at Alabama
Won at the buzzer	60-59, vs. Illinois (Maryam Dauda, 12-20-23)
Played consecutive OT games	1-24-16 at Auburn (lost); 1-28-16 vs. Florida (lost)
Won regular season tournament	Paradise Jam (St. Thomas, U.S. Virgin Islands, Nov. 24-26, 2022)
Defeated ranked team	71-58, at No. 15 Florida State (11-30-23)
Defeated a ranked team on the road	71-58, at No. 15 Florida State (11-30-23)
All-time SEC win streak	8 games (1-15-12: Auburn through 2-15-12: at Auburn)
All-time SEC home win streak	5 games (1-15-12: Auburn 2-9-12: South Carolina)
	5 games (1-14-21: Florida 2-28-21: Alabama)

A RAZORBACK PLAYER

Second 20, 24 points	22, Maryam Dauda, at Tulsa (3–21–24)
Scored 25-29 points	22, Maryani Dadud, at Tursa (3-21-24) 26, Makayla Daniels, at Florida (2-8-24)
	26, makayla balliels, at Fiolitia (2-6-24) 33, Taliah Scott, vs. Auburn (2-4-23)
	41, Chelsea Dungee vs. Auburn (2-10-19)
	Taliah Scott (13x 2023-24)
	Dungee(11x 2019–20) & Chelsea Dungee (20x 2018–19)
Double figures in 15 consecutive games (season)	Jessica Jackson, 11/11/16, LSU 1-8-17
	Chelsea Dungee, 26 games, (2018-19 & 2019-20)
	Chelsea Dungee, 31 games, (2019-20 & 2020-21)
	Amber Ramirez, 16 games (2021-22)
	vs. Missouri (2-18-24)
Dauda (1	8), Daniels (14), Spencer (14), Poffenbarger (13), Keats (11)
	vs. Kentucky (1–25–24)
	iels (22), Dauda (16), Johnson (14), Keats (14), Spencer (13)
	vs. Northwestern State (11-9-18)
	Monk 12, Doumbia 11, Dungee 11, Thomas 11, Williams 10)
Made 10+ field goals in a game	10, Taliah Scott, at Tennessee (2–12–24)
Attempted 20+ field goals in a game	21, Samara Spencer, vs. Vanderbilt (2-25-24)
Made 10 free throws in a game	10, Samara Spencer, vs. ULM (11-7-23)
Made 7 or more 3-pt FG in a game	8, Saylor Poffenbarger, at Missouri (1–28–24)
Attempted 10 or more 3-pt FG in a game	14, Taliah Scott, at Tennessee (2-12-24)
Had 10-14 rebounds	12, Saylor Poffenbarger, vs. Vanderbilt (2-25-24)
	17, Saylor Poffenbarger, vs. Georgia (1-7-24)
	enbarger, at No. 15 Florida State (11–30–23) (school record)
Had 10 offensive reb – Records go back to 05–06 –-	11. Melissa Wolff
	vs. New Orleans (1-30-15)
	12, Saylor Poffenbarger, vs. Vanderbilt (2-25-24)
	11, Samara Spencer, vs. LA Tech (3–16–23)
	Jailyn Mason (11 vs. HBU, 12-28-16 and 10 at Ole
-	No. 10/8 Kentucky, 2/7/13 and 11 at Alabama, 2/10/13)
	10, Maryam Dauda, at Alabama (1-14-24)
	- 10, Maryam Dauda, at Alabama (1–14–24) (school record)
	5, Makayla Daniels, vs. Georgia (1-7-24)
	nd 11 rebounds, Saylor Poffenbarger, vs. Missouri (2–18–24)
	Maryam Dauda, vs. Mississippi State & at Alabama (2024)
-	i State $(1/11/24)/12$ rbd & 10 blks at Alabama $(1/14/24)$
	Samara Spencer (31 pts/14 reb) &
	Maryam Dauda (12 rbd/10blks), at Alabama (1-14-24)
	Saylor Poffenbarger, 8, 2023-24
	(MSU @FSU, LA TECH, UAPB, UIC, UGA, BAMA, @UF)
	2006-07, Lauren Ervin (14)
Had a triple-double 12	4 pts, 13 rbds, 12 asts, C'eira Ricketts vs. Auburn (1–18–09)

MORE ABOUT MIKE

Hometown: Greenwood, Ark. (Greenwood HS) Family: Daughter Abby; Sons Alec, Bowen and Barrett; granddaughter Emzey Alma Mater: Arkansas, 1993

NEIGHBORS BY THE NUMBERS

- 236 Wins (236–133, 11 seasons)
- 16 Signed McDonalds' All–Americans
- 11 Years as a head coach
- 9 Postseason appearances
- 5 Players drafted in the WNBA (HC)
- 1 Final Four appearance

LEARN MORE

Sign up for Mike Neighbors' newsletter and listen to his podcasts at CoachNeighbors.com

NABES FAVES

TOP 10 MOVIES

1. A Few Good Men

- 2. The Hunt For Red October
- 3. The Silence Of The Lambs
- 4. Hoosiers
- 5. O Brother, Where Art Thou?
- 6. Moneyball
- 7. Top Gun
- 8. Zero Dark Thirty
- 9. The Lion King
- 10. Purple Rain

See the entire list here: http://imdb. to/2royaE0

TOP 10 SONGS

- 1. Sweet Child O' Mine (Guns N' Roses)
- 2. You Shook Me All Night Long (AC/DC)
- 3. Man In The Mirror (Michael Jackson)
- 4. Amarillo By Morning (George Strait)
- 5. Jessie's Girl (Rick Springfield)
- 6. Hysteria (Def Leppard)
- 7. Fishin' In The Dark (Nitty Gritty Dirt Band)
- 8. The Ballad of Curtis Loew (Lynyrd Skynyrd)
- 9. Wanted Dead Or Alive (Bon Jovi)
- 10.Let's Go Crazy (Prince)

TOP 10 TV SHOWS

- 1. West Wing (first three seasons)
- 2. Ted Lasso
- 3. The Wire
- 4. Breaking Bad
- 5. Seinfeld
- 6. The Newsroom
- 7. Prison Break
- 8. Arrested Development
- 9. Game of Thrones
- 10. The Goldbergs



MIKE NEIGHBORS

Seventh Season | Career Record: 236-133 (11) | Arkansas Record: 138-92 (7)

Arkansas women's basketball has been transformed into a nationally recognized program in just six short years thanks to head coach Mike Neighbors. During his time back home at his alma mater, Neighbors has guided his Hogs to the best six-year period of susfained success in program history with 120 wins and five postseason qualifications in that time. The proof of his success, and the success of his system, lies in the numbers - Neighbors has accumulated 218 wins during his 10 seasons as a head coach, the most of any Power 5 head coaches in 10 or fewer seasons, as well as one of only two NCAA Division I Head Coaches.

Entering his seventh season on the bench for Arkansas, the program is coming off its fifth consecutive winning season, four straight postseason appearance (would be five had the 2020 NCAA Tournament had not been cancelled due to the COVID-19 pandemic, as Arkansas was a lock to make the Big Dance) and third 20+ win season in the Neighbors' era.

win season in the Neighbors era. In 2022-23, the Hogs started out the season 13-0, which was tied for the second-best start in program history. Going into Mid-December, the Hogs were ranked as high at No. 17 in the AP Poll. The Hogs won another SEC Tournament game in comeback fashion versus Missouri to make it to the quarterfinals and hold the best winning percentage in the SEC Tournament among all coaches in Arkansas history with an 8-6 record. Continuing into postseason, Arkansas became the automatic bid out of the SEC to the Postseason WNIT, making it to the Great 8, while being able to host three of its four games at Bud Walton Arena. Neighbors led the Hogs to two All-SEC selections, including Second Team choice Ervnn Barnum, who was also on the Midseason Top 10 List for the Katrina McClain Award, as well as All-Freshman selection Saylor Poffenbarger, who broke a school record for five SEC Freshman of the Week accolades. The Hogs finished the season with 24 wins, which tied for the most in the Neighbors' era and matches the fourth most in the Sutheastern Conference.

Prior to Arkansas, Neighbors guided Washington to four seasons of unprecedented success, highlighted by the 2016 NCAA Final Four and two NCAA Sweet 16 appearances. Neighbors was an assistant for the Huskies prior to this promotion and also has had stops at Xavier, Tulsa, Colorado and Arkansas as an assistant.

A native of Greenwood, Arkansas, Neighbors received his associate degree at the University of Arkansas -Fort Smith and his bachelor's degree from the University of Arkansas in 1993. Neighbors is married to Jayci Stone. He has four children, a daughter, Abby and three sons, Alec, Bowen and Barrett, as well as a granddaughter, Emzey.

1994-98

1998-99

1999-01

2001-05

2005-06

2006-07

2007-11

TIMELINE

- → Bentonville HS Head Coach
- \rightarrow Cabot HS Head Coach
- \rightarrow Arkansas Director of Ops
- → Tulsa Univ. Assistant Coach
- → Univ. of Colorado Assistant Coach
- → Univ. of Arkansas Assistant Coach
- → Xavier Assistant Coach
- → Univ. of Washington Assistant Coach 2011-13
- → Univ. of Washington Head Coach 2013-17
- → Univ. of Arkansas Head Coach 2017-present

COACHING DEVELOPMENT

Coach	w/Nabes	Now
Adia Barnes	'14-15	HC Arizona
Adam Call	'14	AC George Washington
Morgan Valley	'16	AC UConn
Todd Schaefer	'16-Pres.	AHC Arkansas
Chelsea Dungee	'18-21	AC Troy
Evan Johnston	'18-22	Special Ast. to HC Arkansas

COACHING HISTORY

University of Washington

Year	Overall	Pac-12	Finish
2013-14	20-14 (.588)	10-8 (.556)	6
2014-15	23-10 (.697)	11-7 (.611)	5
2015-16	26-11 (.703)	11-7 (.611)	5
2016-17	29-6 (.829)	15-3 (.833)	T2
UW	98-41 (.705)	47-25 (.662)	

University of Arkansas

Year	Overall	SEC	Finish
2017-18	13-18 (.419)	3-13 (.188)	T11
2018-19	22-15 (.611)	6-10 (.375)	10
2019-20	24-8 (.750)	10-6 (.625)	T3
2020-21	19-9 (.679)	9-6 (.600)	T5
2021-22	18-14 (.563)	7-9 (.438)	T8
2022-23	24-13 (.649)	7-9 (.438)	8
2023-24	18-15 (.545)	6-10 (.375)	-
Ark	138-92 (.600)	48-63 (.432)	7 yrs
Totals	236-133 (.640) 96-88 (.522)	11 yrs

PLAYER DEVELOPMENT

YEAR	UNIVERSITY	PLAYER	ROUND	OVERA	LL TEAM NOTE
2021	Arkansas	Chelsea Dungee	1	5	Dallas Wings ! @
2021	Arkansas	Destiny Slocum	2	14	Las Vegas Aces ! @
2021	Arizona	Aari McDonald	1	3	Atlanta Dream @
2017	Washington	Kelsey Plum	1	1	San Antonio Stars ! @
					Las Vegas Aces
	Washington	Chantel Osahor	2	21	Chicago Sky ! @
2016	Washington	Talia Walton	3	29	Los Angeles Sparks ! @
2011	Xavier	Amber Harris	1	4	Minnesota Lynx !#
	Xavier	Ta'Shia Phillips	1	8	Atlanta Dream !#
	TAMU/UAFS	Tanisha Smith	2	22	Seattle Storm #
	Colorado	Brittany Spears	2	19	Phoenix Mercury *
2009	Arkansas	Shameka Christo	n 1	5	New York Liberty \$
2008	Arkansas	Lauren Ervin	3	37	Connecticut Sun !#
2006	Tulsa	Megan Moody	-	-	Houston Comets
					Free Agent #
2003	Tulsa	Allison Curtin	1	12	Houston Comets ! #
					Traded to Detroit Shock
	Arkansas	Dana Cherry	2	23	Charlotte Sting \$
*- Si	aned but di	d not coach			

- Signed but did not coach
- !- At the school when player was drafted
- @- Worked with player as a head coach
- #- Worked with player as an assistant coach
- \$– Worked with player as other (GA, etc)

NABES VS. ARKANSAS HISTORY

Category	NABES	All Others In Program History
Winning Record In SEC Play	2 Seasons	2 Seasons
SEC Tourney Finals	1	0
Top 5 Wins	2	2
Weeks Ranked in AP Top 25	39	63
Top 15 WBNA Draft Picks	2	1
McDonald's AAs Signed	8	1
WBCA AAs	1	1



MORE NABES FACTS

Movies: His expansive movie collection includes digital, disk and VHS copies. Did you know he used to work at BlockBuster? On a related note, he also collects books that have been turned into movies.

■ Baseballs autographed by movie stars: Ask him about this collection – talk about some good stories.

Lunch Boxes: Coach collects tin lunch boxes that he carried to school and has them displayed in his home. His first lunch box had KISS on it.

■ Hamilton: Nabes is a huge Hamilton fan, and routinely guotes the Broadway musical to players, fans and media alike.

Athens City Champion: Coach stumbled upon a dart tournament while on a trip to Athens, Georgia. He joined in and was one of the two-man winning team.

Ask him about shoes, music, movies, guitars, basketball nostalgia - just about anything!



#SIDEBYSIDE



	STR. IN BRATE
Martin C.1. Martin College	
	I. B INTERNO
	nechar City
	Series and
	Torrest No. 1
	Contraction of the second seco
	Contraction of the local division of the loc
	COMMA LIG
The second secon	
	444

		Section 1	
NEIGHBORS VERSU	s		Grambling State 2
Abilene Christian	2	0	Grand Canyon 1
Alabama	6	3	Hartford 1
Arizona State	2	6	Hawai'i 1
Arizona	6	0	Houston 2
Arkansas State	3	0	ldaho 1
Auburn	8	0	Illinois 1
Baylor	1	0	lowa State 0
Belmont	2	0	Jackson State 2
Boise State	1	0	Kansas O
BYU	1	0	Kansas State 2
California	5	4	Kent State 1
Central Arkansas	4	0	Kentucky 3
Central Florida	0	1	Lamar 1
<u>Charlotte</u>	1	0	Little Rock 5 Louisiana-Monroe 3 Louisiana Tech 2 LSU 3
Clemson	1	0	Louisiana-Monroe 3
Colorado State	1	0	Louisiana Tech 2
<u>Colorado</u>	9	0	LSU 3
<u>Connecticut</u>	1	1	Marquette O
<u>Creighton</u>	1	1	McNeese State 1
CSUN	1	0	Maryland 1
DePaul	0	1	Miami O
Eastern Washington	1	0	Mississippi State 3
Florida State	2	0	Missouri 14
Florida	4	4	Montana State 2
FGCU	1	0	Murray State 1
Fordham	1	0	Nebraska 1
Fresno State	2	0	New Mexico State 1
Furman	1	0	New Orleans 1
<u>Georgia</u>	2	7	Northern Arizona 1
12 - Social @R	270	rhad	kWRR



0

Notre Dame	0	1
Oklahoma	1	 2
Ole Miss	5	
Oral Roberts	5	4
Oregon State	1 5	6
Oregon	5	4
Pennsylvania	1	0
Pittsburgh	1	1
Portland	3	1
Prairie View A&M	1	1 1 0
Saint Mary's	0	1
Sam Houston	2	0
Samford	2	0
San Diego State	2	0
San Diego	3 1 2 2 2 1	0 0 0 0 0 0 0 0
Santa Clara	1	0
Savannah State	1	0
Seattle	4	0
SFA	1	0
SMU	2	0
South Carolina	1	11
South Dakota	2 1 2 3	0
<u>Stanford</u>	3	5
Stony Brook	1 0	0 2 0
Syracuse	0	2
Tarleton State	1	0
TCU	0	1
Tennessee	2	6
Tennessee Martin	1	0

Northwestern State 2

0

0

0

0

0

0

0

1 0

0

6 3

> 0 0

5 3

> 1 0

> 1

1

7 3

4

0

0

1

0 0

0

0 2 0

5 0

3 0

Tennessee State	1	0
Tennessee Tech	1	0
Texas A&M	4	9
Texas Tech	2	0
Troy	1	0 9 0 0
Tulsa	4	1
UAB	1	0
UAPB	1 3	1
UC Irvine	1 2	0
UC Riverside	2	1 0 1 0 3 0 0 0 0
UCLA	4	3
UIC	1	0
UIW	1	0
USC	6	0
USF	0 7	1
Utah		1 4 0
<u>UT-Arlington</u>	2	0
UTEP	0	2
Vanderbilt	4	4
Wake Forest	1	4 0 3 0 0
Washington State	5	3
Weber State	1	0
Wisconsin	4	0
Wright State	0	1
Yale	1	0
TOTALS	236	133



12 - Social @RazorbackWBB



2023-24 Arkansas Women's Basketball **Combined Team Statistics** All games

Page 1/1 as of Mar 22, 2024

ONE /

Game Records	Score by Periods										
Record	Overall	Home	Away	Neutral	Team	1st	2nd	3rd	4th	ОТ	тот
ALL GAMES	18-15	11-6	4-7	3-2		E14	557	659	562	0	2292
CONFERENCE	6-10	4-4	2-6	0-0	Arkansas	514				0	
NON-CONFERENCE	12-5	7-2	2-1	3-2	Opponents	547	534	582	608	0	2271

Tear	m Box Score																					
No	Player				Tota		3-Poir	nt	F-Thro	w		Rebo	ounds									
NO.	riayei	GP-GS	MIN	AVG	FG-FGA	FG%	3FG-3FGA	3FG%	FT-FTA	FT%	OFF	DEF	тот	AVG	PF	DQ	Α	то	BLK	STL	PTS	AVG
0	SCOTT, Taliah	20-19	728:40	36.4	151-371	.407	52-176	.295	88-105	.838	8	57	65	3.3	39	0	29	68	2	12	442	22.1
2	SPENCER, Samara	33-33	1143:26	34.6	145-431	.336	40-154	.260	128-173	.740	21	132	153	4.6	58	2	115	95	7	43	458	13.9
43	DANIELS, Makayla	33-33	1124:32	34.1	129-319	.404	57-164	.348	81-123	.659	40	102	142	4.3	86	0	86	56	8	53	396	12.0
4	POFFENBARGER, Saylor	30-30	947:57	31.6	108-304	.355	54-164	.329	35-52	.673	54	283	337	11.2	63	2	47	54	34	41	305	10.2
30	DAUDA, Maryam	33-33	946:41	28.7	121-266	.455	29-91	.319	62-82	.756	79	130	209	6.3	96	1	41	67	74	24	333	10.1
23	KEATS, Carly	29-10	640:39	22.1	64-203	.315	31-122	.254	18-23	.783	5	33	38	1.3	23	0	18	23	4	9	177	6.1
20	JOHNSON, Karley	19-5	338:54	17.8	19-53	.358	8-29	.276	17-30	.567	13	21	34	1.8	29	0	5	7	1	7	63	3.3
13	GOFORTH, Sasha	7-0	112:36	16.1	7-30	.233	0-10	.000	7-16	.438	8	11	19	2.7	6	0	2	6	13	6	21	3.0
34	LAWRENCE, Jenna	24-2	278:58	11.6	21-53	.396	13-42	.310	5-8	.625	15	46	61	2.5	25	0	5	10	10	7	60	2.5
55	ELLIS, Emrie	24-0	235:12	9.8	9-28	.321	4-13	.308	4-5	.800	10	24	34	1.4	33	0	5	8	16	2	26	1.1
10	SÁNCHEZ CERQUEIRA, Cristina	20-0	90:07	4.5	5-22	.227	0-4	.000	1-2	.500	6	14	20	1.0	15	0	2	6	3	0	11	0.6
21	LINDSEY, Loren	1-0	03:36	3.6	0-0	.000	0-0	.000	0-0	.000	0	0	0	0.0	0	0	1	0	0	0	0	0.0
8	FRANKLIN, Bea	3-0	08:42	2.9	0-1	.000	0-0	.000	0-0	.000	1	0	1	0.3	1	0	0	1	0	0	0	0.0
Теа	m										62	69	131					17				
Tot	al	33	6600		779-2081	.374	288-969	.297	446-619	.721	322	922	1244	37.7	474	5	356	418	172	204	2292	69.5
Орр	ponents	33	6600		858-2146	.400	211-656	.322	344-476	.723	402	1037	1439	43.6	597	9	462	485	109	209	2271	68.8

Team Statistics

	ARK	OPP	Date	Opponent		Score
Scoring	2292	2271	11/07/2023	ULM	W	81-76
Points per game	69.5	68.8	11/10/2023	Murray St.	W	82-79
Scoring margin	+0.6	-	11/14/2023	Little Rock	W	77-36
Field goals-att	779-2081	858-2146	11/17/2023	at Arkansas St.	W	82-67
Field goal pct	.374	.400	11/20/2023	Central Ark.	w	81-67
3 point fg-att	288-969	211-656	11/24/2023	vs Wisconsin	W	65-62
3-point FG pct	.297	.322	11/25/2023	vs Marquette	L	58-74
3-pt FG made per game	8.7	6.4	11/30/2023	at Florida St.	w	71-58
Free throws-att	446-619	344-476	12/03/2023	UCLA	L	66-81
Free throw pct	.721	.723	12/07/2023	Louisiana Tech	W	100-60
F-Throws made per game	13.5	10.4	12/10/2023	ArkPine Bluff	L	70-74
Rebounds	1244	1439	12/16/2023	Samford	W	68-54
Rebounds per game	37.7	43.6	12/20/2023	vs Illinois	W	60-59
Rebounding margin	-5.9	-	12/21/2023	vs UIC	W	66-58
Assists	356	462	12/31/2023	UIW	W	67-48
Assists per game	10.8	14.0	01/04/2024	at Kentucky	L	63-73
Turnovers	418	485	01/07/2024	Georgia	W	83-43
Turnovers per game	12.7	14.7	01/11/2024	Mississippi St.	L	63-66
Turnover margin	+2.0		01/14/2024	at Alabama	W	77-59
Assist/turnover ratio	0.9	1.0	01/21/2024	at LSU	L	68-99
Steals	204	209	01/25/2024	Kentucky	W	88-61
Steals per game	6.2	6.3	01/28/2024	at Missouri	W	67-58
Blocks	172	109	02/01/2024	Alabama	L	70-86
Blocks per game	5.2	3.3	02/04/2024	Auburn	W	74-72
Winning streak	0	5.5	02/08/2024	at Florida	L	81-85
Home win streak	0	-	02/12/2024	at Tennessee	L	55-81
Attendance	67783	47194	02/18/2024	Missouri	W	75-68
Home games-Avg/Game	17-3987	11-4290	02/22/2024	at Texas A&M	L	67-73
Neutral site-Avg/Game	11-2981	5-1767	02/25/2024	Vanderbilt	L	53-62
weutral site-Avg/Game	-	70/T-C	02/29/2024	South Carolina	L	61-98
			03/03/2024	at Ole Miss	L	43-87
			03/07/2024	vs Auburn	L	48-67
			03/21/2024	at Tulsa	L	62-80





NCAA

2023-24 Arkansas Women's Basketball **Combined Team Statistics** In Conference games

Page 1/1 as of Mar 03, 2024

#SIDEBYSIDE

Game Records	Score by Periods										
Record	Overall	Home	Away	Neutral	Team	1st	2nd	3rd	4th	ОТ	тот
ALL GAMES	6-10	4-4	2-6	0-0		253	249	327	259	0	1088
CONFERENCE	6-10	4-4	2-6	0-0	Arkansas			-		0	
NON-CONFERENCE	0-0	0-0	0-0	0-0	Opponents	299	255	305	312	0	1171

Tea	m Box Score																					
No	Player				Tota	l	3-Poir	nt	F-Thr	ow		Rebo	ounds	;								
NO.	Flayer	GP-GS	MIN	AVG	FG-FGA	FG%	3FG-3FGA	3FG%	FT-FTA	FT%	OFF	DEF	тот	AVG	PF	DQ	Α	то	BLK	STL	PTS	AVG
0	SCOTT, Taliah	5-4	187:30	37.5	35-99	.354	13-52	.250	14-15	.933	1	11	12	2.4	13	0	6	13	1	7	97	19.4
2	SPENCER, Samara	16-16	597:43	37.4	80-250	.320	17-79	.215	77-101	.762	14	68	82	5.1	34	1	64	53	3	23	254	15.9
43	DANIELS, Makayla	16-16	568:29	35.5	67-174	.385	31-89	.348	48-64	.750	21	48	69	4.3	39	0	41	23	6	22	213	13.3
30	DAUDA, Maryam	16-16	483:38	30.2	67-153	.438	17-59	.288	30-39	.769	44	57	101	6.3	49	1	26	40	44	16	181	11.3
4	POFFENBARGER, Saylor	15-15	479:53	32.0	53-149	.356	29-88	.330	12-17	.706	19	127	146	9.7	42	2	21	32	12	14	147	9.8
23	KEATS, Carly	12-8	354:26	29.5	40-111	.360	16-60	.267	10-13	.769	3	14	17	1.4	13	0	8	10	1	6	106	8.8
20	JOHNSON, Karley	13-5	260:48	20.1	15-39	.385	6-24	.250	15-22	.682	9	14	23	1.8	25	0	4	5	1	4	51	3.9
34	LAWRENCE, Jenna	12-0	121:03	10.1	9-22	.409	7-19	.368	1-2	.500	7	25	32	2.7	9	0	2	4	3	2	26	2.2
55	ELLIS, Emrie	14-0	118:37	8.5	3-14	.214	1-7	.143	2-2	1.000	7	8	15	1.1	17	0	2	4	9	1	9	0.6
10	SÁNCHEZ CERQUEIRA, Cristina	7-0	25:30	3.6	2-8	.250	0-3	.000	0-0	.000	1	3	4	0.6	4	0	0	2	2	0	4	0.6
8	FRANKLIN, Bea	1-0	02:23	2.4	0-0	.000	0-0	.000	0-0	.000	0	0	0	0.0	0	0	0	1	0	0	0	0.0
Теа	m										29	42	71					6				
Tot	al	16	3200		371-1019	.364	137-480	.285	209-275	.760	155	417	572	35.8	245	4	174	193	82	95	1088	68.0
Ор	oonents	16	3200		440-1041	.423	103-295	.349	188-264	.712	210	515	725	45.3	286	5	240	232	52	92	1171	73.2

Team Statistics

	ARK	OPP
Scoring	1088	1171
Points per game	68.0	73.2
Scoring margin	-5.2	-
Field goals-att	371-1019	440-1041
Field goal pct	.364	.423
3 point fg-att	137-480	103-295
3-point FG pct	.285	.349
3-pt FG made per game	8.6	6.4
Free throws-att	209-275	188-264
Free throw pct	.760	.712
F-Throws made per game	13.1	11.8
Rebounds	572	725
Rebounds per game	35.8	45.3
Rebounding margin	-9.6	-
Assists	174	240
Assists per game	10.9	15.0
Turnovers	193	232
Turnovers per game	12.1	14.5
Turnover margin	+2.4	-
Assist/turnover ratio	0.9	1.0
Steals	95	92
Steals per game	5.9	5.8
Blocks	82	52
Blocks per game	5.1	3.3
Winning streak	0	-
Home win streak	0	-
Attendance	31202	39939
Home games-Avg/Game	8-3900	8-4992
Neutral site-Avg/Game	-	0-0

Team Results				
Date	Opponent		Score	Att.
01/04/2024	at Kentucky	L	63-73	2998
01/07/2024	Georgia	W	83-43	3993
01/11/2024	Mississippi St.	L	63-66	2627
01/14/2024	at Alabama	W	77-59	2467
01/21/2024	at LSU	L	68-99	12873
01/25/2024	Kentucky	W	88-61	3719
01/28/2024	at Missouri	W	67-58	4968
02/01/2024	Alabama	L	70-86	2756
02/04/2024	Auburn	W	74-72	4450
02/08/2024	at Florida	L	81-85	1407
02/12/2024	at Tennessee	L	55-81	8161
02/18/2024	Missouri	W	75-68	5927
02/22/2024	at Texas A&M	L	67-73	3712
02/25/2024	Vanderbilt	L	53-62	3839
02/29/2024	South Carolina	L	61-98	3891
03/03/2024	at Ole Miss	L	43-87	3353





2023-24 Arkansas Women's Basketball Team High/Low Analysis All games

ONE /

Arkansas - Game Highs

POINTS 100 Louisiana Tech (12/07/2023) 88 Kentucky (01/25/2024) 88 88 Georgia (01/07/2024) 82 82 at Arkansas St. (11/17/2023) 82 82 Murray St. (11/10/2023) 82 83 Georgia (01/07/2024) 82 84 Murray St. (11/10/2023) 82 85 Kentucky (01/25/2024) 83 86 Louisiana Tech (12/07/2023) 83 87 79 at Florida St. (11/30/2023) 87 79 at SU (01/21/2024) 72 at Alabama (01/14/2024) 73 100 11/17/2023) 87 FG MADE (30-63) at Arkansas St. (11/17/2023) 87 FG MADE 14 Coursiana Tech (12/07/2023) 87 FG ATTEMPTS 14 Coursiana Tech (12/07/2023) 87 FG ATTEMPTS 47 at LSU (01/21/2024) 87 FG ATTEMPTS 47 at LSU (01/21/2024) 87 FG ATTEMPTS 47 at LSU (01/21/2024) </th
83 Georgia (01/07/2024) 82 at Arkansas St. (11/17/2023) 82 Murray St. (11/10/2023) 82 Murray St. (11/10/2023) 82 Kentucky (01/25/2024) 83 Kentucky (01/25/2024) 84 Louisiana Tech (12/07/2023) 85 Kentucky (01/25/2024) 86 Louisiana Tech (12/07/2023) 87 at LSU (01/21/2024) 72 at LSU (01/21/2024) 72 at Alabama (01/14/2024) 73 at Arkansas St. (11/17/2023) 80 FT FG MADE 14 80 Georgia (01/07/2024) 14 Louisiana Tech (12/07/2023) 80 FT FG ATTEMPTS 41 South Carolina (02/29/2024)
82 at Arkansas St. (11/17/2023) 82 Murray St. (11/10/2023) FIELD GOALS MADE 36 32 Kentucky (01/25/2024) 32 Kentucky (01/25/2024) FIELD GOAL ATTEMPTS 79 32 Kentucky (01/25/2024) 72 at Florida St. (11/30/2023) 72 at LSU (01/21/2024) 72 at LSU (01/21/2024) 72 at Alabama (01/14/2024) 73 at Alabama (01/14/2024) 74 (30-63) at Arkansas St. (11/17/2023) 8 PT FG MADE 14 Georgia (01/07/2024) 14 Louisiana Tech (12/07/2023) 8 PT FG ATTEMPTS 47 at LSU (01/21/2024) 38 PT FG ATTEMPTS 47 at LSU (01/21/2024) 41 South Carolina (02/29/2024) 41
B2 Murray St. (11/10/2023) FIELD GOALS MADE 36 Louisiana Tech (12/07/2023) 32 Kentucky (01/25/2024) 33 At Florida St. (11/30/2023) 4 Florida St. (11/30/2023) 4 St. (11/10/2024) 4 Cousiana Tech (12/07/2023) 4 Cousiana Tech (12/07/2023) 4 Cousiana Tech (12/07/2023) 5 (36-65) Louisiana Tech (12/07/2023) 6 Cousiana Tech (12/07/2023) Atrkansas St. (11/17/2023) 6 PT FG MADE 14 Georgia (01/07/2024) 5 47 At LSU (01/21/2024) 8 PT FG ATTEMPTS 47 At LSU (01/21/2024) 8 PT FG ATTEMPTS 47 At LSU (01/21/2024) 41 South Carolina (02/29/2024) At Florida St. (11/30/2023)
FIELD GOALS MADE 36 Louisiana Tech (12/07/2023) Kentucky (01/25/2024) FIELD GOAL ATTEMPTS 79 at Florida St. (11/30/2023) at LSU (01/21/2024) at Alabama (01/14/2024) FIELD GOAL PERCENTAGE .554 (36-65) .476 Louisiana Tech (12/07/2023) at Arkansas St. (11/17/2023) B PT FG MADE 14 Georgia (01/07/2024) Louisiana Tech (12/07/2023) B PT FG ATTEMPTS 47 at LSU (01/21/2024) AT LSU (01/21/2024) A T Jat Serria Character (12/07/2023) AT CHARACTER B PT FG ATTEMPTS 47 At LSU (01/21/2024) South Carolina (02/29/2024) At South Carolina (02/29/2024) At Florida St. (11/30/2023)
32 Kentucky (01/25/2024) FIELD GOAL ATTEMPTS 79 at Florida St. (11/30/2023) 72 at LSU (01/21/2024) at LSU (01/21/2024) 72 at Alabama (01/14/2024) FIELD GOAL PERCENTAGE .554 (36-65) Louisiana Tech (12/07/2023) at Arkansas St. (11/17/2023) B PT FG MADE 14 Georgia (01/07/2024) 14 Louisiana Tech (12/07/2023) 8 PT FG ATTEMPTS 47 at LSU (01/21/2024) 41 South Carolina (02/29/2024) 41 Florida St. (11/30/2023)
FIELD GOAL ATTEMPTS 79 at Florida St. (11/30/2023) 72 at LSU (01/21/2024) 72 at Alabama (01/14/2024) 72 at Alabama (01/14/2024) FIELD GOAL PERCENTAGE .554 .554 (36-65) .476 (30-63) .476 Georgia (01/07/2023) .476 Georgia (01/07/2024) Louisiana Tech (12/07/2023) .476 14 .476 Georgia (01/07/2024) Louisiana Tech (12/07/2023) .47 at LSU (01/21/2024) .47 at LSU (01/21/2024) .41 South Carolina (02/29/2024) .41 at Florida St. (11/30/2023)
72 at LSU (01/21/2024) 72 at Alabama (01/14/2024) FIELD GOAL PERCENTAGE .554 (36-65) .476 (30-63) at Arkansas St. (11/17/2023) B PT FG MADE 14 Georgia (01/07/2024) Louisiana Tech (12/07/2023) 14 B PT FG ATTEMPTS 47 at LSU (01/21/2024) South Carolina (02/29/2024) 41 South Carolina (02/29/2024) 41 B Florida St. (11/30/2023) 11/30/2023)
72 at Alabama (01/14/2024) FIELD GOAL PERCENTAGE .554 (36-65) Louisiana Tech (12/07/2023) 8 PT FG MADE 14 Georgia (01/07/2024) 14 Georgia (01/07/2024) Louisiana Tech (12/07/2023) 8 PT FG ATTEMPTS 47 at LSU (01/21/2024) 41 South Carolina (02/29/2024) at Florida St. (11/30/2023)
FIELD GOAL PERCENTAGE .554 (36-65) Louisiana Tech (12/07/2023) .476 (30-63) at Arkansas St. (11/17/2023) B PT FG MADE 14 Georgia (01/07/2024) Louisiana Tech (12/07/2023) Louisiana Tech (12/07/2024) B PT FG ATTEMPTS 47 at LSU (01/21/2024) South Carolina (02/29/2024) 41 South Carolina (02/29/2024) at Florida St. (11/30/2023) At LSU (01/2023) At LSU (01/2023)
.476 (30-63) at Arkansas St. (11/17/2023) B PT FG MADE 14 Georgia (01/07/2024) Louisiana Tech (12/07/2023) B PT FG ATTEMPTS 47 at LSU (01/21/2024) South Carolina (02/29/2024) at Florida St. (11/30/2023)
B PT FG MADE 14 Georgia (01/07/2024) Louisiana Tech (12/07/2023) B PT FG ATTEMPTS 47 at LSU (01/21/2024) 41 South Carolina (02/29/2024) at Florida St. (11/30/2023)
14 Louisiana Tech (12/07/2023) B PT FG ATTEMPTS 47 at LSU (01/21/2024) 41 South Carolina (02/29/2024) at Florida St. (11/30/2023)
B PT FG ATTEMPTS 47 at LSU (01/21/2024) 41 South Carolina (02/29/2024) at Florida St. (11/30/2023)
41 South Carolina (02/29/2024) 41 at Florida St. (11/30/2023)
41 at Florida St. (11/30/2023)
41 vs Wisconsin (N) (11/24/2023)
B PT FG PERCENTAGE .500 (14-28) Louisiana Tech (12/07/2023)
.462 (12-26) at Missouri (01/28/2024)
REE THROWS MADE 28 ULM (11/07/2023)
20 at Florida (02/08/2024)
20 Samford (12/16/2023)
20 Central Ark. (11/20/2023)
TREE THROW ATTEMPTS 44 ULM (11/07/2023)
29 Samford (12/16/2023)
REE THROW PERCENTAGE 1.000 (20-20) at Florida (02/08/2024)
1.000 (12-12) at Arkansas St. (11/17/2023)
REBOUNDS 57 ULM (11/07/2023)
52 at Alabama (01/14/2024)
ASSISTS 19 Louisiana Tech (12/07/2023)
18 Kentucky (01/25/2024)
STEALS 13 Louisiana Tech (12/07/2023)
12 Georgia (01/07/2024)
BLOCKED SHOTS 11 at Alabama (01/14/2024)
9 at Florida St. (11/30/2023)
TURNOVERS 18 at Kentucky (01/04/2024)
18 Murray St. (11/10/2023)
FOULS 20 at Kentucky (01/04/2024)
19 at Tulsa (03/21/2024)
19 at Tennessee (02/12/2024)



2023-24 Arkansas Women's Basketball Team High/Low Analysis All games

Page 3/4 as of Mar 25, 2024

Arkansas - Game Lows			
POINTS	43		at Ole Miss (03/03/2024)
	48		vs Auburn (N) (03/07/2024)
	53		Vanderbilt (02/25/2024)
	55		at Tennessee (02/12/2024)
	58		vs Marquette (N) (11/25/2023)
FIELD GOALS MADE	16		at Ole Miss (03/03/2024)
	17		vs Auburn (N) (03/07/2024)
	17		Vanderbilt (02/25/2024)
FIELD GOAL ATTEMPTS	49		at Missouri (01/28/2024)
	53		vs Auburn (N) (03/07/2024)
FIELD GOAL PERCENTAGE	.254	(16-63)	at Ole Miss (03/03/2024)
	.278	(20-72)	at LSU (01/21/2024)
3 PT FG MADE	3		at Ole Miss (03/03/2024)
	4		at Kentucky (01/04/2024)
	4		vs Illinois (N) (12/20/2023)
3 PT FG ATTEMPTS	19		at Ole Miss (03/03/2024)
	20		vs Auburn (N) (03/07/2024)
	20		Missouri (02/18/2024)
3 PT FG PERCENTAGE	.148	(4-27)	at Kentucky (01/04/2024)
	.158	(3-19)	at Ole Miss (03/03/2024)
FREE THROWS MADE	3		at Tennessee (02/12/2024)
	8		vs Auburn (N) (03/07/2024)
	8		at Ole Miss (03/03/2024)
	8		vs Illinois (N) (12/20/2023)
	8		at Florida St. (11/30/2023)
FREE THROW ATTEMPTS	5		at Tennessee (02/12/2024)
	11		at Ole Miss (03/03/2024)
	11		at Florida St. (11/30/2023)
FREE THROW PERCENTAGE	.471	(8-17)	vs Auburn (N) (03/07/2024)
	.500	(8-16)	vs Illinois (N) (12/20/2023)
REBOUNDS	21		South Carolina (02/29/2024)
	26		UCLA (12/03/2023)
ASSISTS	5		Vanderbilt (02/25/2024)
	5		ULM (11/07/2023)
STEALS	2		Auburn (02/04/2024)
	3		vs Auburn (N) (03/07/2024)
	3		vs Marquette (N) (11/25/2023)
BLOCKED SHOTS	1		Vanderbilt (02/25/2024)
	1		at Florida (02/08/2024)
TURNOVERS	6		at Texas A&M (02/22/2024)
	7		at LSU (01/21/2024)
FOULS	7		Little Rock (11/14/2023)
	10		Mississippi St. (01/11/2024)



2023-24 Arkansas Women's Basketball Category Leaders All games

Page 1/3 as of Mar 25, 2024

Poir	nts			
##	Player	G	Pts	Pts/G
2	Spencer, Samara	33	458	13.9
0	Scott, Taliah	20	442	22.1
43	Daniels, Makayla	33	396	12.0
30	Dauda, Maryam	33	333	10.1
4	Poffenbarger, Saylor	30	305	10.2
23	Keats, Carly	29	177	6.1
20	Johnson, Karley	19	63	3.3
34	Lawrence, Jenna	24	60	2.5
55	Ellis, Emrie	24	26	1.1
13	Goforth, Sasha	7	21	3.0
10	Sánchez Cerqueira, Cristina	20	11	0.6

Field Goal Percentage

##	Player	FG	Att	Pct
30	Dauda, Maryam	121	266	.455
0	Scott, Taliah	151	371	.407
43	Daniels, Makayla	129	319	.404
34	Lawrence, Jenna	21	53	.396
20	Johnson, Karley	19	53	.358
4	Poffenbarger, Saylor	108	304	.355
2	Spencer, Samara	145	431	.336
55	Ellis, Emrie	9	28	.321
23	Keats, Carly	64	203	.315
13	Goforth, Sasha	7	30	.233
10	Sánchez Cerqueira, Cristina	5	22	.227

3-Point FG Percentage

##	Player	3FG	Att	Pct
43	Daniels, Makayla	57	164	.348
4	Poffenbarger, Saylor	54	164	.329
30	Dauda, Maryam	29	91	.319
34	Lawrence, Jenna	13	42	.310
55	Ellis, Emrie	4	13	.308
0	Scott, Taliah	52	176	.295
20	Johnson, Karley	8	29	.276
2	Spencer, Samara	40	154	.260
23	Keats, Carly	31	122	.254

Sco	Scoring Average				
##	Player	G	Pts	Pts/G	
0	Scott, Taliah	20	442	22.1	
2	Spencer, Samara	33	458	13.9	
43	Daniels, Makayla	33	396	12.0	
4	Poffenbarger, Saylor	30	305	10.2	
30	Dauda, Maryam	33	333	10.1	
23	Keats, Carly	29	177	6.1	
20	Johnson, Karley	19	63	3.3	
13	Goforth, Sasha	7	21	3.0	
34	Lawrence, Jenna	24	60	2.5	
55	Ellis, Emrie	24	26	1.1	
10	Sánchez Cerqueira, Cristina	20	11	0.6	

Field Goal Attempts

##	Player	G	Att	Att/G
2	Spencer, Samara	33	431	13.1
0	Scott, Taliah	20	371	18.6
43	Daniels, Makayla	33	319	9.7
4	Poffenbarger, Saylor	30	304	10.1
30	Dauda, Maryam	33	266	8.1

Field Goals Made

##	Player	G	Made	Made/G
0	Scott, Taliah	20	151	7.6
2	Spencer, Samara	33	145	4.4
43	Daniels, Makayla	33	129	3.9
30	Dauda, Maryam	33	121	3.7
4	Poffenbarger, Saylor	30	108	3.6

3-Point FG Attempts

##	Player	G	Att	Att/G
0	Scott, Taliah	20	176	8.8
43	Daniels, Makayla	33	164	5.0
4	Poffenbarger, Saylor	30	164	5.5
2	Spencer, Samara	33	154	4.7
23	Keats, Carly	29	122	4.2

3-Point FG Made

##	Player	G	Made	Made/G
43	Daniels, Makayla	33	57	1.7
4	Poffenbarger, Saylor	30	54	1.8
0	Scott, Taliah	20	52	2.6
2	Spencer, Samara	33	40	1.2
23	Keats, Carly	29	31	1.1

2023-24 Arkansas Women's Basketball Category Leaders All games

Page 2/3 as of Mar 25, 2024

#SIDEBYSIDE

Free	Free Throw Percentage					
##	Player	Made	Att	Pct		
0	Scott, Taliah	88	105	.838		
55	Ellis, Emrie	4	5	.800		
23	Keats, Carly	18	23	.783		
30	Dauda, Maryam	62	82	.756		
2	Spencer, Samara	128	173	.740		
4	Poffenbarger, Saylor	35	52	.673		
43	Daniels, Makayla	81	123	.659		
34	Lawrence, Jenna	5	8	.625		
20	Johnson, Karley	17	30	.567		
10	Sánchez Cerqueira, Cristina	1	2	.500		
13	Goforth, Sasha	7	16	.438		

Rebounds

CAZ

##	Player	G	Reb	Reb/G
4	Poffenbarger, Saylor	30	337	11.2
30	Dauda, Maryam	33	209	6.3
2	Spencer, Samara	33	153	4.6
43	Daniels, Makayla	33	142	4.3
0	Scott. Taliah	20	65	3.3

Rebounds Average

##	Player	G	Reb	Reb/G
4	Poffenbarger, Saylor	30	337	11.2
30	Dauda, Maryam	33	209	6.3
2	Spencer, Samara	33	153	4.6
43	Daniels, Makayla	33	142	4.3
0	Scott, Taliah	20	65	3.3

Offensive Rebounds

##	Player	G	OReb	OReb/G
30	Dauda, Maryam	33	79	2.4
4	Poffenbarger, Saylor	30	54	1.8
43	Daniels, Makayla	33	40	1.2
2	Spencer, Samara	33	21	0.6
34	Lawrence, Jenna	24	15	0.6

Defensive Rebounds

##	Player	G	DReb	DReb/G
4	Poffenbarger, Saylor	30	283	9.4
2	Spencer, Samara	33	132	4.0
30	Dauda, Maryam	33	130	3.9
43	Daniels, Makayla	33	102	3.1
0	Scott, Taliah	20	57	2.9

Fouls

##	Player	G	PF	PF/G
30	Dauda, Maryam	33	96	2.9
43	Daniels, Makayla	33	86	2.6
4	Poffenbarger, Saylor	30	63	2.1
2	Spencer, Samara	33	58	1.8
0	Scott, Taliah	20	39	2.0

Foul Outs

##	Player	G	FO
2	Spencer, Samara	33	2
4	Poffenbarger, Saylor	30	2
30	Dauda, Maryam	33	1

##	Player		G At	t Att/G
2	Spencer, Samara	33	3 173	3 5.2
43	Daniels, Makayla	33	3 123	3.7
0	Scott, Taliah	20) 105	5.3
30	Dauda, Maryam	33	8 82	2 2.5
4	Poffenbarger, Saylor	30) 52	2 1.7
	e Throws Made			
##	Player	G	Made	Made/G
2	Spencer, Samara	33	128	3.9

2	Spencer, Samara	33	128	3.9
0	Scott, Taliah	20	88	4.4
43	Daniels, Makayla	33	81	2.5
30	Dauda, Maryam	33	62	1.9
4	Poffenbarger, Saylor	30	35	1.2

Assists

##	Player	G	Ast	Ast/G
2	Spencer, Samara	33	115	3.5
43	Daniels, Makayla	33	86	2.6
4	Poffenbarger, Saylor	30	47	1.6
30	Dauda, Maryam	33	41	1.2
0	Scott, Taliah	20	29	1.5

Steals

##	Player	G	Sti	Stl/G
43	Daniels, Makayla	33	53	1.6
2	Spencer, Samara	33	43	1.3
4	Poffenbarger, Saylor	30	41	1.4
30	Dauda, Maryam	33	24	0.7
0	Scott, Taliah	20	12	0.6

Blocked Shots

##	Player	G	Blk	Blk/G
30	Dauda, Maryam	33	74	2.2
4	Poffenbarger, Saylor	30	34	1.1
55	Ellis, Emrie	24	16	0.7
13	Goforth, Sasha	7	13	1.9
34	Lawrence, Jenna	24	10	0.4

Minutes

##	Player	G	Min	Min/G
2	Spencer, Samara	33	1143	34:39
43	Daniels, Makayla	33	1125	34:05
4	Poffenbarger, Saylor	30	948	31:36
30	Dauda, Maryam	33	947	28:41
0	Scott, Taliah	20	729	36:26

Turnovers

##	Player	G	то	TO/G
2	Spencer, Samara	33	95	2.9
0	Scott, Taliah	20	68	3.4
30	Dauda, Maryam	33	67	2.0
43	Daniels, Makayla	33	56	1.7
4	Poffenbarger, Saylor	30	54	1.8

NCAA



2023-24 Arkansas Women's Basketball Points-rebounds-assists All games

Page 1/2 as of Mar 25, 2024

				0	2	4	8	10	13	20	21	23	30	34
Opponent	Date	Score											DAUDA, MARY	
ULM	11/07/2023			29-6-1	16-8-2	7-21-1	DNP	0-2-0	4-7-0	DNP	DNP	4-0-0	4-7-0	DNP
Murray St.	11/10/2023	82-79	W	25-3-1	11-5-7	10-12-3	DNP	0-2-1	9-2-0	DNP	DNP	9-0-0	3-8-0	0-1-0
Little Rock	11/14/2023	77-36	W	18-3-0	6-2-5	12-8-1	DNP	1-2-0	2-4-0	1-2-0	0-0-1	14-4-0	15-7-0	3-3-1
at Arkansas St. Central Ark.	11/17/2023 11/20/2023	82-67 81-67	W	34-5-2 17-4-3	9-3-3 16-2-1	9-14-4 17-6-0	DNP DNP	DNP 0-0-1	2-2-1 4-2-1	DNP DNP	DNP DNP	3-1-1 0-2-0	11-9-2 14-8-1	DNP 0-1-0
vs Wisconsin	11/20/2023	65-62	W	18-5-1	13-6-2	4-10-2	DNP	DNP	0-0-0	DNP	DNP	4-2-0	4-11-3	DNP
vs Marquette	11/25/2023	58-74	L	21-3-0	8-2-3	13-7-2	DNP	2-1-0	0-2-0	0-2-0	DNP	9-0-0	2-4-1	0-0-0
at Florida St.	11/30/2023	71-58	W	24-4-2	15-1-6	13-23-2	DNP	DNP	DNP	DNP	DNP	3-1-0	6-6-0	DNP
UCLA	12/03/2023	66-81	L	23-2-1	2-2-1	12-7-0	DNP	0-1-0	DNP	DNP	DNP	2.1.1	14-2-2	0-0-0
Louisiana Tech	12/07/2023		W	29-2-1	20-8-6	12-11-2	0-1-0	0-2-0	DNP	0-2-1	DNP	8-2-1	9-3-0	10-1-0
ArkPine Bluff	12/10/2023	70-74	L	31-6-2	4-8-1	13-10-3	DNP	0-1-0	DNP	DNP	DNP	0-0-1	6-4-0	DNP
Samford	12/16/2023	68-54	W	9-0-2	20-5-4	2-13-1	DNP	2-1-0	DNP	DNP	DNP	7-0-0	11-9-0	3-5-0
vs Illinois	12/20/2023	60-59	W	17-1-1	17-4-1	8-19-2	DNP	0-0-0	DNP	DNP	DNP	2-0-0	9-4-0	2-2-0
vs UIC	12/21/2023		W	26-6-2	13-0-2	17-11-1	DNP	DNP	DNP	DNP	DNP	2-2-0	3-8-3	3-1-0
UIW	12/31/2023	67-48	W	24-3-4	9-3-2	9-19-2	0-0-0	2-3-0	DNP	2-0-0	DNP	0-1-1	13-5-1	0-2-0
at Kentucky	01/04/2024	63-73	L	11-3-0	25-7-3	9-15-1	DNP	0-0-0	DNP	0-0-0	DNP	10-1-0	4-3-1	0-2-0
Georgia	01/07/2024	83-43	W	DNP	15-6-4	15-17-4	0-0-0	0-1-0	DNP	5-1-0	DNP	16-1-2	8-11-1	0-0-0
Mississippi St.	01/11/2024		L	DNP	13-4-6	9-7-3	DNP	DNP	DNP	DNP	DNP	12-0-1	17-13-2	6-2-1
at Alabama at LSU	01/14/2024 01/21/2024		W	DNP	31-14-3 20-5-7	9-14-0	DNP	DNP 0-1-0	DNP	3-2-0	DNP	7-1-0	8-12-5 16-4-0	3-4-0
at LSU Kentucky	01/21/2024 01/25/2024	68-99 88-61	W	DNP	20-5-7	2-2-0 DNP	DNP	2-1-0	DNP	6-1-0 14-6-1	DNP	8-4-1 14-2-3	16-4-0 16-7-2	2-5-1
at Missouri	01/25/2024		W	DNP	13-7-4	24-9-2	DNP	2-1-0 DNP	DNP	14-6-1 7-3-0	DNP	0-1-0	7-4-2	2-5-1 3-3-0
Alabama	02/01/2024	70-86	W.	10-3-2	13-0-0	23-11-1	DNP	DNP	DNP	2-0-0	DNP	DNP	10-4-2	0-0-0
Auburn	02/01/2024	74-72	W	33-2-0	10-3-5	4-13-1	DNP	DNP	DNP	0-0-0	DNP	DNP	12-11-0	DNP
at Florida	02/04/2024	81-85	L	20-2-2	13-3-4	15-12-1	DNP	DNP	DNP	0-2-3	DNP	DNP	5-9-0	DNP
at Tennessee	02/12/2024	55-81	L	23-2-2	9-3-4	2-7-0	DNP	0-0-0	DNP	0-0-0	DNP	DNP	10-5-2	3-2-0
Missouri	02/12/2024	75-68	w	DNP	14-5-6	13-11-2	DNP	DNP	DNP	5-4-0	DNP	11-1-0	18-5-4	DNP
at Texas A&M	02/22/2024		L	DNP	24-3-2	7-9-2	DNP	DNP	DNP	2-1-0	DNP	2.1.1	17-6-2	DNP
Vanderbilt	02/25/2024		L	DNP	19-5-2	4-12-1	DNP	DNP	DNP	7-3-0	DNP	13-1-0	3-4-0	0-1-0
South Carolina	02/29/2024	61-98	L	DNP	11-1-3	4-1-2	DNP	0-0-0	DNP	DNP	DNP	11-3-0	19-1-0	6-6-0
at Ole Miss	03/03/2024	43-87	L	DNP	10-3-3	7-6-1	DNP	2-1-0	DNP	DNP	DNP	2-1-0	11-2-1	0-4-0
vs Auburn	03/07/2024		L	DNP	13-5-1	DNP	DNP	0-0-0	DNP	1-3-0	DNP	0-3-4	6-4-1	13-5-1
at Tulsa	03/21/2024	62-80	L	DNP	12-7-4	DNP	DNP	0-1-0	DNP	8-2-0	DNP	4-2-1	22-9-1	0-8-1
			-		43	55								
Opponent	Date		Scor	e i	DANIELS,MA	ELLIS.EMRI								
ULM	11/07	2023	81-7		17-2-1	DNP								
Murray St.	11/10		82-7		15-6-1	DNP								
Little Rock	11/14		77-3		3-5-3	2-4-0								
at Arkansas St.	11/17		82-6		8-4-2	6-0-1								
Central Ark.	11/20	2023	81-6	7 W	11-3-4	2-2-0								
vs Wisconsin	11/24	2023	65-6	2 W	22-8-3	0-1-0								
vs Marguette	11/25	2023	58-7	4 L	3-5-6	0-0-0								
at Florida St.	11/30		71-5		10-6-2	0-2-0								
UCLA	12/03		66-8		10-3-2	3-1-0								
Louisiana Tech	12/07		100-6		12-6-7	0-1-1								
ArkPine Bluff	12/10		70-7		16-4-4	DNP								
Samford	12/16	2023	68-5	4 W	14-3-2	DNP								
vs Illinois	12/20	2023	60-5	9 W	5-3-4	DNP								
vs UIC	12/21		66-5	8 W	2-2-0	DNP								
UIW	12/31		67-4		8-5-1	DNP								
at Kentucky	01/04		63-7		4-2-2	DNP								
Georgia	01/07		83-4		24-7-3	0-0-0								
Mississippi St.	01/11		63-6		6-6-1	0-1-0								
at the second	01/14	2024	77-5	9 W	16-3-0	DNP								
at Alabama		2024	68-9	9 L	13-6-3	0-1-0								
at Alabama at LSU			88-6		22-6-7	5-1-0								
at LSU			67-5			0-1-0								
at LSU Kentucky	01/25													
at LSU Kentucky at Missouri	01/25	2024			13-3-1									
at LSU Kentucky at Missouri Alabama	01/25 01/28 02/01	/2024 /2024	70-8	6 L	11-1-5	0-2-1								
at LSU Kentucky at Missouri Alabama	01/25	/2024 /2024		6 L										
at LSU Kentucky at Missouri Alabama Auburn	01/25 01/28 02/01	/2024 /2024 /2024	70-8	6 L 2 W	11-1-5	0-2-1								
at LSU Kentucky at Missouri Alabama Auburn at Florida	01/25 01/28 02/01 02/04 02/08	2024 2024 2024 2024 2024	70-8 74-7 81-8	6 L 2 W 5 L	11-1-5 15-6-2 26-3-3	0-2-1 0-0-0 2-2-0								
at LSU Kentucky at Missouri Alabama Auburn at Florida at Tennessee	01/25 01/28 02/01 02/04 02/08 02/12	2024 2024 2024 2024 2024 2024	70-8 74-7 81-8 55-8	6 L 2 W 5 L 1 L	11-1-5 15-6-2 26-3-3 8-6-1	0-2-1 0-0-0 2-2-0 0-0-0								
at LSU Kentucky at Missouri Alabama Auburn at Florida at Tennessee Missouri	01/25, 01/28, 02/01, 02/04, 02/08, 02/12, 02/18,	2024 2024 2024 2024 2024 2024 2024	70-8 74-7 81-8 55-8 75-6	6 L 2 W 5 L 1 L 8 W	11-1-5 15-6-2 26-3-3 8-6-1 14-6-2	0-2-1 0-0-0 2-2-0 0-0-0 0-1-0								
at LSU Kentucky at Missouri Alabama Auburn at Florida at Tennessee Missouri at Texas A&M	01/25, 01/28, 02/01, 02/04, 02/08, 02/12, 02/18, 02/22,	2024 2024 2024 2024 2024 2024 2024 2024	70-8 74-7 81-8 55-8 75-6 67-7	6 L 2 W 5 L 1 L 8 W 3 L	11-1-5 15-6-2 26-3-3 8-6-1 14-6-2 15-7-3	0-2-1 0-0-0 2-2-0 0-0-0 0-1-0 0-1-0								
at LSU Kentucky at Missouri Alabama Auburn at Florida at Tennessee Missouri at Texas A&M	01/25, 01/28, 02/01, 02/04, 02/08, 02/12, 02/18,	2024 2024 2024 2024 2024 2024 2024 2024	70-8 74-7 81-8 55-8 75-6	6 L 2 W 5 L 1 L 8 W 3 L	11-1-5 15-6-2 26-3-3 8-6-1 14-6-2	0-2-1 0-0-0 2-2-0 0-0-0 0-1-0								
at LSU Kentucky at Missouri Alabama Auburn at Florida at Tennessee Missouri	01/25, 01/28, 02/01, 02/04, 02/08, 02/12, 02/18, 02/22,	2024 2024 2024 2024 2024 2024 2024 2024	70-8 74-7 81-8 55-8 75-6 67-7	6 L 2 W 5 L 1 L 8 W 3 L 2 L	11-1-5 15-6-2 26-3-3 8-6-1 14-6-2 15-7-3	0-2-1 0-0-0 2-2-0 0-0-0 0-1-0 0-1-0								
at LSU Kentucky at Missouri Alabama Auburn at Florida at Tennessee Missouri at Texas A&M Vanderbilt	01/25, 01/28, 02/01, 02/04, 02/08, 02/12, 02/12, 02/18, 02/22, 02/25, 02/29,	2024 2024 2024 2024 2024 2024 2024 2024	70-8 74-7 81-8 55-8 75-6 67-7 53-6	6 L 2 W 5 L 1 L 8 W 3 L 2 L 8 L	11-1-5 15-6-2 26-3-3 8-6-1 14-6-2 15-7-3 5-1-2	0-2-1 0-0-0 2-2-0 0-0-0 0-1-0 0-0-0 2-2-0								
at LSU Kentucky at Missouri Alabama Auburn at Florida at Tennessee Missouri at Texas A&M Vanderbilt South Carolina at Ole Miss	01/25, 01/28, 02/01, 02/04, 02/08, 02/12, 02/12, 02/18, 02/22, 02/25, 02/29, 03/03,	2024 2024 2024 2024 2024 2024 2024 2024	70-8 74-7 81-8 55-8 75-6 67-7 53-6 61-9 43-8	6 L 2 W 5 L 1 L 8 W 3 L 2 L 8 L 7 L	11-1-5 15-6-2 26-3-3 8-6-1 14-6-2 15-7-3 5-1-2 10-4-3 11-2-3	0-2-1 0-0-0 2-2-0 0-0-0 0-1-0 0-0-0 2-2-0 0-3-1 0-1-0								
at LSU Kentucky at Missouri Alabama Auburn at Florida at Tennessee Missouri at Texas A&M Vanderbilt South Carolina	01/25, 01/28, 02/01, 02/04, 02/08, 02/12, 02/12, 02/18, 02/22, 02/25, 02/29,	2024 (2024 (2024 (2024 (2024 (2024 (2024 (2024 (2024 (2024 (2024 (2024	70-8 74-7 81-8 55-8 75-6 67-7 53-6 61-9	6 L 2 W 5 L 1 L 8 W 3 L 2 L 8 L 7 L 7 L	11-1-5 15-6-2 26-3-3 8-6-1 14-6-2 15-7-3 5-1-2 10-4-3	0-2-1 0-0-0 2-2-0 0-0-0 0-1-0 0-0-0 2-2-0 0-3-1								

201 3947 1 1 11253 010 201 0230 1 1 11253 253 202 0230-24 SPECIALTY STATS (ARKANSAS/OPPONENT)

	Result	Pts Off	Pts in	2nd	Fast			Lead				Best Ar				Opp Best	Ark	Орр
Opponent		TO	Paint	Chance	Break	Bench	Ties	Chng		k Largest		Run		Largest Le		Run	Led	Led
vs. ULM	W, 81-76	15 / 19	38 / 40	6/2	15 / 24	8/14	8	6	14	5:42	4th	9-0	5	6:05	1st	8-0	29:37	6:27
vs. Murray State	W, 82-79	12 / 30	44 / 28	4/9	20/14	18 / 43	4	3	24	7:22	3rd	11-0	5	2:02	1st	9-0	30:52	4:57
vs. Little Rock	W, 77-36	18 / 6	36 / 16	14 / 5	12 / 3	23/6	1	1	43	5:31	4th	15-0	2	9:30	1st	4-0	37:15	1:49
at Arkansas State	W, 82-67	13 / 11	28 / 26	16 / 14	10 / 2	11 / 8	4	11	21	0:02	3rd	10-0	6	3:49	1st	9-0	28:12	6:59
vs. Central Arkansas		20 / 12	24 /24	14 / 9	9/9	6/25	1	0	20	2:59	2nd	9-0	0	10:00	1st	12-0	38:57	0:00
vs. Wisconsin	W, 65-62	15 / 4	12 / 24	19 / 9	14 / 8	4 / 13	6	5	11	4:46	2nd	11-0	10	9:40	3rd	14-0	13:26	19:55
vs. Maquette	L, 74-58	12 / 18	14 / 36	6/9	16 / 15	11 / 10	0	0	0	10:00	1st	8-0	28	6:28	4th	10-0	0:00	39:15
at #15 Florida State	W, 71-58	14 / 7	20 / 24	7/5	9/7	3 / 11	3	7	23	8:36	4th	14-0	8	3:40	2nd	8-0	21:34	16:32
vs. #2 UCLA	L, 81-66	13 / 20	22 / 40	10 / 20	7 / 19	5/28	0	1	6	8:39	1st	15-0	30	0:35	3rd	15-0	3:31	35:59
vs. LA Tech	W, 100-60	13 / 8	42 / 28	12 / 1	17 / 9	18 / 25	0	0	44	6:44	4th	22-0	0	10:00	1st	7-0	7:25	0:00
vs. UAPB	L, 74-70	12 / 18	18 / 36	11 / 35	15 / 15	0/22	5	8	12	2:25	2nd	9-0	4	4:46	4th	7-0	23:20	10:32
vs. Samford	W, 68-54	16 / 19	28 / 12	12 / 4	7 / 10	12 / 0	4	2	17	0:31	4th	10-0	3	5:47	2nd	6-0	33:20	3:20
vs. Illinois	W, 60-59	5 / 11	26 / 32	10 / 13	2/5	4 / 11	5	12	7	8:31	1st	8-0	5	6:15	3rd	7-0	21:12	16:36
vs. UIC	W, 66-58	8 / 13	12 / 36	5/8	5 / 13	5/22	2	3	14	4:44	4th	11-0	3	7:24	1st	6-0	35:38	3:42
vs. UIW	W, 67-48	16 / 9	20 / 18	9 /11	9/5	4 / 20	0	4	21	1:31	4th	10-0	6	6:10	1st	7-0	36:44	3:02
at Kentucky	L, 73-63	10 / 12	28 / 46	5/8	0/4	10 / 22	6	7	4	6:48	1st	8-0	14	0:58	2nd	12-0	12:26	24:52
vs. Georgia	W, 83-43	21/8	24 / 12	17 / 12	19 / 9	5/14	0	0	44	6:06	4th	12-0	0	10:00	1st	5-0	39:03	0:00
vs. Mississippi State	L, 66-63	0/8	22 / 42	12 / 10	8/8	6/6	5	2	2	3:40	4th	11-0	15	2:41	2nd	13-0	0:41	36:17
at Alabama	W, 77-59	22/9	40 / 24	7/4	9 / 10	6 / 11	1	3	20	0:58	4th	15-0	11	3:27	1st	11-0	20:30	18:42
at #10 LSU	L, 99-68	6 / 14	16 / 36	10 / 16	11 / 11	9 / 15	0	0	0	10:00	1st	6-0	34	6:22	4th	18-0	0:00	39:17
vs. Kentucky	W, 88-61	24 / 12	40/34	18 / 19	3/8	9/35	0	0	29	6:14	4th	18-0	0	10:00	1st	10-0	39:38	0:00
at Missouri	W, 67-58	14 / 7	18 / 16	6/7	0/0	10 / 11	7	14	11	0:29	4th	7-0	5	0:41	1st	7-0	24:31	11:42
vs. Alabama	L, 86-70	9 / 18	24 / 32	11/9	14 / 21	10/20	4	4	3	5:20	1st	12-0	25	3:20	3rd	14-0	3:53	34:01
vs. Auburn	W, 74-72	4 / 18	26/30	9 / 17	11/14	0 / 13	3	1	14	0:38	3rd	15-0	15	4:55	2nd	7-0	13:23	24:36
at Florida	L, 85-81	19 / 20	26 / 40	13 / 16	9/8	2/43	9	10	10	1:30	3rd	9-0	9	2:42	1st	11-0	14:28	21:00
at Tennessee	L, 81-55	8 / 14	16 / 34	3 / 15	16 / 23	3/30	0	0	0	10:00	1st	6-0	27	1:10	4th	12-0	0:00	39:33
vs. Missouri	W, 75-68	18/ 12	38 / 26	8/6	13 / 8	11/2	0	1	20	2:33	3rd	16-0	9	6:24	1st	10-0	29:34	9:42
at Texas A&M	L, 73-67	2/6	32/32	13/6	0/6	2/26	13	5	14	9:46	3rd	15-0	9	5:51	4th	12-0	18:16	16:42
vs. Vanderbilt	L, 62-53	15 / 13	16 / 26	5/14	1/6	15/25	7	6	3	8:22	1st	7-0	10	3:12	3rd	8-0	5:18	28:25
vs. 1/1 SC	L, 98-61	8 / 15	22/56	2/17	7/14	6/64	2	7	5	8:56	1st	6-0	37	0:27	4th	14-0	33;59	5:25
vs. Ole Miss	L, 87-43	6 /11	24 / 50	2 / 16	2/12	2/19	0	0	0	10:00	1st	6-0	46	1:37	4th	17-0	0:00	39:42
vs. Auburn	L, 67-48	7 / 19	20/38	5/8	0/14	3/31	1	5	7	7:48	1st	7-0	19	2:56	4th	7-0	10:46	28:02
at Tulsa	L, 80-62	12/12	32/30	8/13	2/8	10 / 24	0	0	0	10:00	1st	5-0	28	6:20	2nd	12-0	38:40	0:00
	_, _ , _ ,	,	, ••	-,	= / •	,	-	-				- •				•		



2023-24 Arkansas Women's Basketball Player Highs Analysis All games

Page 1/4 as of Mar 25, 2024

Arkansas - Individual Game Highs			
POINTS	34		Taliah Scott at Arkansas St. (11/17/2023)
	33		Taliah Scott vs Auburn (02/04/2024)
	31		Samara Spencer at Alabama (01/14/2024)
	31		Taliah Scott vs ArkPine Bluff (12/10/2023)
	29		Taliah Scott vs Louisiana Tech (12/07/2023)
	29		Taliah Scott vs ULM (11/07/2023)
FIELD GOALS MADE	12		Taliah Scott vs Louisiana Tech (12/07/2023)
	12		Taliah Scott at Arkansas St. (11/17/2023)
FIELD GOAL ATTEMPTS	29		Samara Spencer at Alabama (01/14/2024)
	27		Taliah Scott at Tennessee (02/12/2024)
EIELD COAL DEDCENTACE (min E mode)		(67)	
FIELD GOAL PERCENTAGE (min 5 made)	.857	(6-7)	Saylor Poffenbarger vs UIC (N) (12/21/2023)
	.750	(12-16)	Taliah Scott vs Louisiana Tech (12/07/2023)
3 PT FG MADE	8		Saylor Poffenbarger at Missouri (01/28/2024)
	6		Taliah Scott vs Auburn (02/04/2024)
	6		Taliah Scott vs UIC (N) (12/21/2023)
	6		Taliah Scott vs ArkPine Bluff (12/10/2023)
3 PT FG ATTEMPTS	14		Taliah Scott at Tennessee (02/12/2024)
	14		Taliah Scott vs ArkPine Bluff (12/10/2023)
3 PT FG PERCENTAGE (min 2 made)	1.000	(2-2)	Emrie Ellis at Arkansas St. (11/17/2023)
	.833	(5-6)	Makayla Daniels at Florida (02/08/2024)
FREE THROWS MADE	10		Samara Spencer vs ULM (11/07/2023)
	9		Samara Spencer at Kentucky (01/04/2024)
	9		Taliah Scott at Arkansas St. (11/17/2023)
	9		Taliah Scott vs ULM (11/07/2023)
FREE THROW ATTEMPTS	14		Samara Spencer at Kentucky (01/04/2024)
	13		Taliah Scott vs ULM (11/07/2023)
FREE THROW PERCENTAGE (min 3 made)	1.000	(9-9)	Taliah Scott at Arkansas St. (11/17/2023)
	1.000	(7-7)	Samara Spencer at Florida (02/08/2024)
	1.000	(7-7)	Taliah Scott vs Murray St. (11/10/2023)
	1.000		
		(6-6)	Taliah Scott at Florida (02/08/2024)
	1.000	(6-6)	Maryam Dauda vs Samford (12/16/2023)
	1.000	(5-5)	Makayla Daniels at Florida (02/08/2024)
	1.000	(5-5)	Taliah Scott vs Auburn (02/04/2024)
	1.000	(5-5)	Makayla Daniels at LSU (01/21/2024)
	1.000	(5-5)	Maryam Dauda vs Mississippi St. (01/11/2024)
	1.000	(5-5)	Samara Spencer vs Georgia (01/07/2024)
	1.000	(5-5)	Maryam Dauda vs UIW (12/31/2023)
	1.000	(4-4)	Makayla Daniels at Missouri (01/28/2024)
	1.000	(4-4)	Samara Spencer vs Kentucky (01/25/2024)
	1.000	(4-4)	Maryam Dauda vs Georgia (01/07/2024)
	1.000	(4-4)	Saylor Poffenbarger vs UIW (12/31/2023)
	1.000	(4-4)	Taliah Scott vs UIW (12/31/2023)
	1.000	(4-4)	Taliah Scott at Florida St. (11/30/2023)
	1.000	(4-4)	Samara Spencer vs Central Ark. (11/20/2023)
	1.000	(4-4)	Saylor Poffenbarger vs Little Rock (11/14/2023)
	1.000	(3-3)	Carly Keats vs Vanderbilt (02/25/2024)
REBOUNDS	23	(0.0)	Saylor Poffenbarger at Florida St. (11/30/2023)
	21		Saylor Poffenbarger vs ULM (11/07/2023)
ASSISTS	7		Makayla Daniels vs Kentucky (01/25/2024)
	7		Samara Spencer at LSU (01/21/2024)
			Makayla Daniels vs Louisiana Tech (12/07/2023)
	7		
	7		Samara Spencer vs Murray St. (11/10/2023)
STEALS	5		Makayla Daniels vs Georgia (01/07/2024)
	5		Saylor Poffenbarger vs UIC (N) (12/21/2023)
	5		Saylor Poffenbarger vs Louisiana Tech (12/07/2023)
BLOCKED SHOTS	10		Maryam Dauda at Alabama (01/14/2024)
	5		Saylor Poffenbarger vs ArkPine Bluff (12/10/2023)
TURNOVERS	9		Taliah Scott at Arkansas St. (11/17/2023)
	7		Samara Spencer at Alabama (01/14/2024)
	7		Taliah Scott vs UIW (12/31/2023)
	7		Taliah Scott vs ArkPine Bluff (12/10/2023)
FOULS	5		Saylor Poffenbarger vs South Carolina (02/29/2024)
	5		Saylor Poffenbarger at Texas A&M (02/22/2024)
	5		Samara Spencer vs Kentucky (01/25/2024)
	5		Maryam Dauda at Kentucky (01/04/2024)
			Samara Spencer vs ArkPine Bluff (12/10/2023)
	5		





Taliah Scott | Fr. | 5-9 | G | Orange Park, Fla. (St. Johns Country Day School) 0

SCOTT BENCHMARK STATS

Points	34	at A-State	11-17-23
FG Made			
FG Att.	27	at Tennessee	2-12-24
3FG Made	6	vs. Auburn	2-4-24*
3FG Att.		at Tennessee	
FT Made	9		
FT Att.		vs. ULM	
Off. Reb.	2	vs. UAPB	12-10-23*
Def. Reb.		vs. UIC	
Rebounds	6		
Assists		vs. UIW	
Blocks	 1	at Kentucky	
Steals	2	at Kentucky	
Minutes	40	vs. Auburn	2-4-24*
Points		at A-State	11-17-23
FG Made		vs. LA Tech	
FG Att.	27	at Tennessee	2-12-24
3FG Made	6	vs. Auburn	2-4-24*
3FG Att.	14	at Tennessee	2-12-24*
FT Made	9	at A-State	
FT Att.	13	vs. ULM	11-7-23
Off. Reb.	2	vs. UAPB	
Def. Reb.	6	vs. UIC	12-21-23
Rebounds		vs. UIC	12-21-23*
Assists	4	vs. UIW	12-31-23
Blocks	1	at Kentucky	1-1-21*
Steals	2	at Tennessee	2-12-24*
Minutes		vs. Auburn	
minutes	40	VS. AUDUITI	
Points	33	vs. Auburn	2-4-24
	11	vs. Auburn	2-4-24
FG Att.		at Tennessee	
3FG Made	6	vs. Auburn	
SEC Att	14	at Tennessee	
FT Made		at Florida	
	0		
	(2-8-24
ET Att.	61	at Florida	2-8-24
Off. Reb.	1	at Florida vs. Alabama	2-8-24
Off. Reb. Def. Reb.	 3	at Florida vs. Alabama at Kentucky	2-8-24 2-1-24 1-4-24
Off. Reb. Def. Reb. Rebounds	1 3 3	at Florida vs. Alabama at Kentucky vs. Alabama	<u>2-8-24</u> 2-1-24 <u>1-4-24</u> 2-1-24
Off. Reb. Def. Reb. Rebounds Assists	1 3 3 2	at Florida vs. Alabama at Kentucky vs. Alabama at Tennessee	2-8-24 2-1-24 1-4-24 2-1-24 2-12-24*
Off. Reb. Def. Reb. Rebounds Assists	1 3 3 2	at Florida vs. Alabama at Kentucky vs. Alabama at Tennessee	2-8-24 2-1-24 1-4-24 2-1-24 2-12-24*
Off. Reb. Def. Reb. Rebounds Assists Blocks Steals	1 3 2 1 2	at Florida vs. Alabama at Kentucky vs. Alabama at Tennessee at Kentucky at Tennessee	2-8-24 2-1-24 1-4-24 2-1-24 2-12-24* 1-4-24 2-12-24*
Off. Reb. Def. Reb. Rebounds Assists Blocks Steals	1 3 2 1 2	at Florida vs. Alabama at Kentucky vs. Alabama at Tennessee	2-8-24 2-1-24 1-4-24 2-1-24 2-12-24* 1-4-24 2-12-24*
Off. Reb. Def. Reb. Rebounds Assists Blocks Steals Minutes	1 3 2 1 2 40	at Florida vs. Alabama at Kentucky vs. Alabama at Tennessee at Kentucky at Tennessee	2-8-24 2-1-24 1-4-24 2-1-24 2-12-24* 1-4-24 2-12-24*
Off. Reb. Def. Reb. Rebounds Assists Blocks Steals Minutes	1 3 2 1 2 40	at Florida vs. Alabama at Kentucky vs. Alabama at Tennessee at Kentucky at Tennessee	2-8-24 2-1-24 1-4-24 2-1-24 2-12-24* 1-4-24 2-12-24*
Off. Reb. Def. Reb. Rebounds Assists Blocks Steals Minutes Stat	1 3 2 1 2 40	at Florida vs. Alabama at Kentucky vs. Alabama at Tennessee at Kentucky at Tennessee vs. Auburn 3-24 Career	2-8-24 2-1-24 1-4-24 2-1-24 2-12-24* 1-4-24 2-12-24*
Off. Reb. Def. Reb. Rebounds Assists Blocks Steals Minutes Stat Double Figure	1 3 2 1 2 40 2 40	at Florida vs. Alabama at Kentucky vs. Alabama at Tennessee at Kentucky at Tennessee vs. Auburn	2-8-24 2-1-24 1-4-24 2-1-24 2-12-24* 1-4-24 2-12-24*
Off. Reb. Def. Reb. Rebounds Assists Blocks Steals Minutes Stat Double Figure Double Figure	1 3 2 1 2 40 40 Pts Rebs	at Florida vs. Alabama at Kentucky vs. Alabama at Tennessee at Kentucky at Tennessee vs. Auburn 3-24 Career 19 19	2-8-24 2-1-24 1-4-24 2-1-24 2-12-24* 1-4-24 2-12-24*
Off. Reb. Def. Reb. Rebounds Assists Blocks Steals Minutes Stat Double Figure Double Figure Double Figure	1 3 2 1 2 40 40 Pts Rebs	at Florida vs. Alabama at Kentucky vs. Alabama at Tennessee at Kentucky at Tennessee vs. Auburn 3-24 Career 19 19	2-8-24 2-1-24 1-4-24 2-1-24 2-12-24* 1-4-24 2-12-24*
Off. Reb. Def. Reb. Rebounds Assists Blocks Steals Minutes Stat Double Figure Double Figure Double Figure Double Figure Double Figure	1 3 2 1 2 40 40 Pts Rebs	at Florida vs. Alabama at Kentucky vs. Alabama at Tennessee at Kentucky at Tennessee vs. Auburn 3-24 Career 19 19	2-8-24 2-1-24 1-4-24 2-1-24 2-12-24* 1-4-24 2-12-24*
Off. Reb. Def. Reb. Rebounds Assists Blocks Steals Minutes Stat Double Figure Double Figure Double Figure Double Figure S+ Assists 3+ Blocks	1 3 2 1 2 40 40 Pts Rebs	at Florida vs. Alabama at Kentucky vs. Alabama at Tennessee at Kentucky at Tennessee vs. Auburn 3-24 Career 19 19	2-8-24 2-1-24 1-4-24 2-1-24 2-12-24* 1-4-24 2-12-24*
Off. Reb. Def. Reb. Rebounds Assists Blocks Steals Minutes Stat Double Figure Double Figure Double Figure Double -Double 5+ Assists 3+ Blocks 3+ Steals	1 3 2 1 2 40 40 2 8 8 95 8 95	at Florida vs. Alabama at Kentucky vs. Alabama at Tennessee at Kentucky at Tennessee vs. Auburn 3-24 Career 19 19 	2-8-24 2-1-24 1-4-24 2-1-24 2-12-24* 1-4-24 2-12-24*
Off. Reb. Def. Reb. Rebounds Assists Blocks Steals Minutes Stat Double Figure Double Figure Double Figure Double -Double 5+ Assists 3+ Blocks 3+ Steals Led Team in Pt	1 3 2 1 2 40 2 2 40 2 2 7 5 8	at Florida vs. Alabama at Kentucky vs. Alabama at Tennessee at Kentucky at Tennessee vs. Auburn 3-24 Career 19 19	2-8-24 2-1-24 1-4-24 2-1-24 2-12-24* 1-4-24 2-12-24*
Off. Reb. Def. Reb. Rebounds Assists Blocks Steals Minutes Stat Double Figure Double Figure Double Figure Double Figure S+ Assists 3+ Blocks 3+ Steals Led Team in Pt Led Team in Re	1 3 2 1 2 40 2 8 8 9 5 5 5	at Florida vs. Alabama at Kentucky vs. Alabama at Tennessee at Kentucky at Tennessee vs. Auburn 3-24 Career 19 19 15 15 	2-8-24 2-1-24 1-4-24 2-1-24 2-12-24* 1-4-24 2-12-24*
Off. Reb. Def. Reb. Rebounds Assists Blocks Steals Minutes Stat Double Figure Double Figure Double Figure Double -Double 5+ Assists 3+ Blocks 3+ Steals Led Team in Pt	1 3 2 1 2 40 2 8 8 9 5 5 5	at Florida vs. Alabama at Kentucky vs. Alabama at Tennessee at Kentucky at Tennessee vs. Auburn 3-24 Career 19 19 	2-8-24 2-1-24 1-4-24 2-1-24 2-12-24* 1-4-24 2-12-24*

GAME NOTES

Played 20 games, missing 13 due to injury and a serious family issue (last seven games) Tabbed to All–SEC Freshman Team

- Named to West Palm Beach Classic All–Tournament Team, averaging 21.5 PPG vs. Illinois and UIC Matched program record of five SEC Freshman of the Week awards just seven weeks into the season
- Led SEC in scoring (22.1) as the only player averaging 20.0+ PPG all stats don't show up on SEC report due to playing less than 75 percent of games
 Her 442 points is higher than Kelsey Plum (401) & Chelsea Dungee (333) through their first 20 games
 No. 11 ranked player in the 2023 HoopGurlz Recruiting Rankings ESPNW 100 and five-star prospect
 McDonald's All-American, Gatorade Florida Girls Basketball Player of the Year & Florida Dairy Farmers Miss Basketball

Finished high school with 2,735 points, which is third most points by a NE Florida girls basketball player
 Led the country in scoring for the majority of the year during her senior year with an incredible 36.2 points, 9.2 rebounds, 4.8 assists and 3.0 steals per game at St. Johns Country Day

FASTBREAK WITH TALIAH SCOTT

- Daughter of Derrick and Marika Scott
- Her dad played basketball at UNF
- Majoring in psychology
- Was nine when she started playing basketball and seeing her brother play inspired her to do so, while she was doing gymnastics at the time
- Shot her first 3-pointer ever at an Orlando Magic game family shooting contest
- Dedicating this season to her best friend, Mike, who passed away a couple years ago

#0 SCOTT, Taliah

				Tota	1	3-Pointe	ers	Free th	rows	1	Rebo	und	5							
Opponent	Date	GS	MIN	FG-FGA	PCT	3FG-3FGA	PCT	FT-FTA	PCT	OFF	DEF	тот	AVG	PF	Α	то	BLK	STL	PTS	AVG
ULM	11/07/2023	*	32:13	9-20	.450	2-8	.250	9-13	.692	1	5	6	6.0	2	1	2	0	0	29	29.0
Murray St.	11/10/2023	*	34:30	9-20	.450	0-4	.000	7-7	1.000	0	3	3	4.5	0	1	5	0	0	25	27.0
Little Rock	11/14/2023	*	28:50	6-11	.545	1-4	.250	5-6	.833	1	2	3	4.0	1	0	4	0	0	18	24.0
at Arkansas St.	11/17/2023	*	40:00	12-21	.571	1-9	.111	9-9	1.000	2	3	5	4.3	2	2	9	0	1	34	26.
Central Ark.	11/20/2023	*	35:55	7-17	.412	0-3	.000	3-3	1.000	0	4	4	4.2	2	3	3	0	0	17	24.
vs Wisconsin	11/24/2023	*	37:56	6-20	.300	4-12	.333	2-2	1.000	0	5	5	4.3	1	1	1	0	1	18	23.
vs Marquette	11/25/2023	*	35:09	6-14	.429	2-7	.286	7-8	.875	0	3	3	4.1	3	0	2	0	0	21	23.
at Florida St.	11/30/2023	*	33:56	8-21	.381	4-13	.308	4-4	1.000	0	4	4	4.1	2	2	2	0	0	24	23.
UCLA	12/03/2023	*	38:55	6-21	.286	3-7	.429	8-9	.889	0	2	2	3.9	1	1	4	0	1	23	23.
Louisiana Tech	12/07/2023	*	31:00	12-16	.750	5-8	.625	0-4	.000	0	2	2	3.7	1	1	3	0	1	29	23.
ArkPine Bluff	12/10/2023	*	40:00	9-20	.450	6-14	.429	7-8	.875	2	4	6	3.9	3	2	7	0	0	31	24.
Samford	12/16/2023	*	36:54	2-12	.167	0-5	.000	5-9	.556	0	0	0	3.6	2	2	3	1	1	9	23.
vs Illinois	12/20/2023	*	37:55	7-15	.467	1-6	.167	2-2	1.000	1	0	1	3.4	3	1	3	0	0	17	22.
vs UIC	12/21/2023	*	40:00	9-24	.375	6-12	.500	2-2	1.000	0	6	6	3.6	2	2	0	0	0	26	22.
UIW	12/31/2023	*	37:56	8-20	.400	4-12	.333	4-4	1.000	0	3	3	3.5	1	4	7	0	0	24	23.
at Kentucky	01/04/2024	*	39:59	5-16	.313	1-8	.125	0-0	.000	0	3	3	3.5	4	0	4	1	2	11	22.
Alabama	02/01/2024		28:54	3-14	.214	1-8	.125	3-4	.750	1	2	3	3.5	2	2	1	0	2	10	21.
Auburn	02/04/2024	*	40:00	11-23	.478	6-12	.500	5-5	1.000	0	2	2	3.4	2	0	4	0	1	33	22.
at Florida	02/08/2024	*	39:01	6-19	.316	2-10	.200	6-6	1.000	0	2	2	3.3	4	2	3	0	0	20	22.
at Tennessee	02/12/2024	*	39:36	10-27	.370	3-14	.214	0-0	.000	0	2	2	3.3	1	2	1	0	2	23	22.
Totals		19	728:40	151-371	.407	52-176	.295	88-105	.838	8	57	65	3.3	39	29	68	2	12	442	22.

Player Averages

i layer P	weinages										
Games Played	Minutes/ game	Points/ game	FG Pct	3FG Pct	FT Pct	Rebounds/ game	Assists/ game	Turnovers/ game	Assist/Turnover ratio	Steals/ game	Blocks/ game
20	36.4	22.1	40.7	29.5	83.8	3.3	1.5	3.4	0.4	0.6	0.1

* Most Recent

CAREER STATISTICS

				Field G	oals	3-Poi	nt	F-Thre	ows	I	Rebo	unds	5						Sco	ring
SEASON	TEAM	GP-GS	MIN/AVG	FG-FGA	FG%	3FG-3FGA	3FG%	FT-FTA	FT%	OFF	DEF	тот	AVG	PF-FO	Α	то	BLK	STL	PTS	AVG
2023-24	Ark	20-19	729/36.4	151-371	.407	52-176	.295	88-105	.838	8	57	65	3.3	39-0	29	68	2	12	442	22.1
тот	AL	20-19	729/36.4	151-371	.407	52-176	.295	88-105	.838	8	57	65	3.3	39-0	29	68	2	12	442	22.1



Samara Spencer | Jr. | 5-7 | G | Fort Lauderdale, Fla. (St. Thomas Aquinas HS) 2

SPENCER BENCHMARK STATS

SEASON HIGHS

CAREER HIGHS

SEC HIGHS

NOTABLES

Points	31	at Alabama	1-14-24
FG Made	11		
FG Att.	29	at Alabama	1-14-24
3FG Made	3		
3FG Att.	11	vs. Wisconsin	
FT Made	10	vs. ULM	11-7-23
FT Att.	14	at Kentucky	1-4-24
Off. Reb.		vs. Alabama	2-1-24
Def. Reb.	12	at Alabama	1-14-24
Rebounds	14	at Alabama	1-14-24
Assists	7		
Blocks	2	at Texas A&M	2-22-24*
Steals	3	vs. $1/1$ SC	
Minutes	 40	at Ole Miss	3-3-24*
Minutes	40	at the Miss	3-3-24*
5.1	22		
Points	32		
FG Made	11		
FG Att.	29	at Alabama	1-14-24
<u>3FG Made</u>	6	vs. Oral Robert	
3FG Att.	11		11-24-23*
FT Made	10		11-7-23
FT Att.	16		
Off. Reb.	3	vs. Alabama	
Def. Reb.	12	at Alabama	
Rebounds	14	at Alabama	1-14-24
Assists	11	vs. LA Tech	3-16-23
Blocks	2	at Texas A&M	2-22-24*
Steals	4	vs. NAU	11-24-22*
Minutes	43	vs. Ole Miss	1-29-23*
Minutes	1.0		
Points	31	at Alabama	
Points FG Made	31 11	at Alabama at Alabama	1-14-24
Points FG Made FG Att.	31 11 29	at Alabama at Alabama at Alabama	<u>1-14-24</u> <u>1-14-24</u>
Points FG Made FG Att. 3FG Made	31 11 29 5	at Alabama at Alabama at Alabama vs. Miss. State	1-14-24 1-14-24 1-23-22
Points EG Made EG Att. 3EG Made 3EG Att.	31 11 29 5 8	at Alabama at Alabama at Alabama vs. Miss. State vs. Alabama	1-14-24 1-14-24 1-23-22 2-1-24
Points FG Made FG Att. 3FG Made 3FG Att. FT Made	31 11 29 5 8 9	at Alabama at Alabama at Alabama vs. Miss. State vs. Alabama at Kentucky	1-14-24 1-14-24 1-23-22 2-1-24 1-4-24
Points FG Made FG Att. 3FG Made 3FG Att. FT Made FT Att.	31 11 29 5 8 9 14	at Alabama at Alabama at Alabama vs. Miss. State vs. Alabama at Kentucky at Kentucky	1-14-24 1-14-24 1-23-22 2-1-24 1-4-24 1-4-24
Points FG Made FG Att. 3FG Made 3FG Att. FT Made FT Att. Off. Reb.	31 11 29 5 8 9 14 3	at Alabama at Alabama vs. Miss. State vs. Alabama at Kentucky at Kentucky vs. Alabama	1-14-24 1-14-24 1-23-22 2-1-24 1-4-24 1-4-24 2-1-24
Points FG Made FG Att. 3FG Made 3FG Att. FT Made FT Att. Off. Reb. Def. Reb.	31 11 29 5 8 9 14 3 12	at Alabama at Alabama vs. Miss. State vs. Alabama at Kentucky at Kentucky vs. Alabama at Alabama	1-14-24 1-14-24 1-23-22 2-1-24 1-4-24 1-4-24 2-1-24 1-14-24
Points FG Made FG Att. 3FG Made 3FG Att. FT Made FT Att. Off. Reb. Def. Reb. Rebounds	31 11 29 5 8 9 14 3 12 14	at Alabama at Alabama at Alabama vs. Miss. State vs. Alabama at Kentucky vs. Alabama at Alabama at Alabama	$\begin{array}{c} 1-14-24\\ 1-14-24\\ 1-23-22\\ 2-1-24\\ 1-4-24\\ 1-4-24\\ 2-1-24\\ 1-14-24\\ 1-14-24\\ 1-14-24\end{array}$
Points FG Made FG Att. 3FG Made 3FG Att. FT Made FT Att. Off. Reb. Def. Reb. Def. Reb. Rebounds Assists	31 11 29 5 8 9 14 3 12 14 9	at Alabama at Alabama at Alabama vs. Miss. State vs. Alabama at Kentucky vs. Alabama at Alabama at Alabama ys. Tennessee	$\begin{array}{c} 1-14-24\\ 1-14-24\\ 1-23-22\\ 2-1-24\\ 1-4-24\\ 1-4-24\\ 2-1-24\\ 1-14-24\\ 1-14-24\\ 1-14-24\\ 2-16-23\end{array}$
Points FG Made FG Att. 3FG Made 3FG Att. FT Made FT Att. Off. Reb. Rebounds Assists Blocks	31 11 29 5 8 9 14 3 12 14 9 2	at Alabama at Alabama at Alabama vs. Miss. State vs. Alabama at Kentucky vs. Alabama at Alabama at Alabama vs. Tennessee at Texas A&M	$\begin{array}{c} 1-14-24\\ 1-14-24\\ 1-23-22\\ 2-1-24\\ 1-4-24\\ 2-1-24\\ 1-4-24\\ 2-1-24\\ 1-14-24\\ 1-14-24\\ 2-16-23\\ 2-2-24*\\ \end{array}$
Points FG Made FG Att. 3FG Made 3FG Att. FT Made FT Att. Off. Reb. Def. Reb. Rebounds Assists Blocks Steals	31 11 29 5 8 9 14 3 12 14 9 2 3	at Alabama at Alabama t Alabama vs. Miss. State vs. Alabama at Kentucky at Kentucky vs. Alabama at Alabama at Alabama vs. Tennessee at Texas A&M vs. 1/1 SC	1-14-24 1-23-22 2-1-24 1-4-24 1-4-24 2-1-24 1-14-24 1-14-24 1-14-24 2-16-23 2-22-24* 2-29-24*
Points FG Made FG Att. 3FG Made 3FG Att. FT Made FT Att. Off. Reb. Rebounds Assists Blocks	31 11 29 5 8 9 14 3 12 14 9 2 3	at Alabama at Alabama at Alabama vs. Miss. State vs. Alabama at Kentucky vs. Alabama at Alabama at Alabama vs. Tennessee at Texas A&M	1-14-24 1-23-22 2-1-24 1-4-24 1-4-24 2-1-24 1-14-24 1-14-24 1-14-24 2-16-23 2-22-24* 2-29-24*
Points FG Made FG Att. 3FG Made 3FG Att. FT Made FT Att. Off. Reb. Def. Reb. Def. Reb. Rebounds Assists Blocks Steals Minutes	31 11 29 5 8 9 14 3 12 14 9 2 3 43	at Alabama at Alabama at Alabama vs. Miss. State vs. Alabama at Kentucky vs. Alabama at Alabama at Alabama vs. Tennessee at Texas A&M vs. 1/1 SC vs. Ole Miss	$\begin{array}{c} 1-14-24\\ 1-14-24\\ 1-23-22\\ 2-1-24\\ 1-4-24\\ 2-1-24\\ 1-14-24\\ 1-14-24\\ 2-16-23\\ 2-22-24*\\ 2-29-24*\\ 1-29-23*\\ \end{array}$
Points FG Made FG Att. 3FG Made 3FG Att. FT Made FT Att. Off. Reb. Def. Reb. Def. Reb. Def. Reb. Steals Minutes Steals	31 11 29 5 8 9 14 3 12 14 9 2 3 43 2 2 3 43	at Alabama at Alabama at Alabama vs. Miss. State vs. Alabama at Kentucky vs. Alabama at Alabama at Alabama vs. Tennessee at Texas A&M vs. 1/1 SC vs. Ole Miss	1-14-24 1-23-22 2-1-24 1-4-24 1-4-24 1-14-24 1-14-24 1-14-24 2-16-23 2-22-24* 2-29-24* 1-29-23* 24 Career
Points FG Made FG Att. 3FG Att. FT Made FT Att. Off. Reb. Def. Reb. Def. Reb. Def. Reb. Steals Minutes Steals Double Figure	31 11 29 5 8 9 14 3 12 14 9 2 3 43 43 2 Pts	at Alabama at Alabama at Alabama vs. Miss. State vs. Alabama at Kentucky vs. Alabama at Alabama at Alabama vs. Tennessee at Texas A&M vs. 1/1 SC vs. Ole Miss 1-22 22-23 23 20 27 2	$\begin{array}{c c} 1-14-24\\ 1-14-24\\ 1-23-22\\ 2-1-24\\ 1-4-24\\ 1-4-24\\ 2-1-24\\ 1-14-24\\ 2-16-23\\ 2-22-24^*\\ 2-29-24^*\\ 1-29-23^*\\ \hline \begin{array}{c} 229-24^*\\ 1-29-23^*\\ \hline \begin{array}{c} 24\\ \hline \hline$
Points FG Made FG Att. 3FG Made 3FG Att. FT Made FT Att. Off. Reb. Def. Reb. Rebounds Assists Blocks Steals Minutes Stat Double Figure Double Figure	31 11 29 5 8 9 14 3 12 14 9 2 3 43 43 2 Pts Rebs	at Alabama at Alabama at Alabama vs. Miss. State vs. Alabama at Kentucky vs. Alabama at Alabama at Alabama vs. Tennessee at Texas A&M vs. 1/1 SC vs. Ole Miss 1-22 22-23 23 20 27 2	$\begin{array}{c ccccccccccccccccccccccccccccccccccc$
Points FG Made FG Att. 3FG Made 3FG Att. FT Made FT Att. Off. Reb. Def. Reb. Rebounds Assists Blocks Steals Minutes Stat Double Figure Double Figure Double Figure	31 11 29 5 8 9 14 3 12 14 9 2 3 43 43 2 Pts Rebs	at Alabama at Alabama at Alabama vs. Miss. State vs. Alabama at Kentucky vs. Alabama at Alabama at Alabama vs. Tennessee at Texas A&M vs. 1/1 SC vs. Ole Miss 1-22 22-23 23 20 27 2	$\begin{array}{c ccccccccccccccccccccccccccccccccccc$
Points FG Made FG Att. 3FG Made 3FG Att. FT Made FT Att. Off. Reb. Def. Reb. Rebounds Assists Blocks Steals Minutes Stat Double Figure Double Figure Double Figure Double Figure Double Figure	31 11 29 5 8 9 14 3 12 14 9 2 3 43 43 2 Pts Rebs	at Alabama at Alabama at Alabama vs. Miss. State vs. Alabama at Kentucky vs. Alabama at Alabama at Alabama vs. Tennessee at Texas A&M vs. 1/1 SC vs. Ole Miss 1-22 22-23 23 20 27 2	$\begin{array}{c ccccccccccccccccccccccccccccccccccc$
Points FG Made FG Att. 3FG Made 3FG Att. FT Made FT Att. Off. Reb. Def. Reb. Rebounds Assists Blocks Steals Minutes Stat Double Figure Double Figure Double Figure Double Figure S+ Assists 3+ Blocks	31 11 29 5 8 9 14 3 12 14 9 2 3 43 43 2 Pts Rebs	at Alabama at Alabama at Alabama vs. Miss. State vs. Alabama at Kentucky vs. Alabama at Alabama at Alabama vs. Tennessee at Texas A&M vs. 1/1 SC vs. Ole Miss 1-22 22-23 23 20 27 2	$\begin{array}{c ccccccccccccccccccccccccccccccccccc$
Points FG Made FG Att. 3FG Made 3FG Att. FT Made FT Att. Off. Reb. Def. Reb. Rebounds Assists Blocks Steals Minutes Stat Double Figure Double Figure Double Figure Double Figure Stats 3+ Blocks 3+ Steals	31 11 29 5 8 9 14 3 12 14 9 2 3 43 2 2 8 8 8 8 8 8 8 8 8 8 8 8 8 8 8 8 8	at Alabama at Alabama at Alabama vs. Miss. State vs. Alabama at Kentucky vs. Alabama at Alabama at Alabama vs. Tennessee at Texas A&M vs. 1/1 SC vs. Ole Miss 1-22 22-23 23 20 27 2	$\begin{array}{c c} 1-14-24\\ 1-14-24\\ 1-23-22\\ 2-1-24\\ 1-4-24\\ 1-4-24\\ 2-1-24\\ 1-14-24\\ 2-16-23\\ 2-22-24^*\\ 2-29-24^*\\ 1-29-23^*\\ \hline \begin{array}{c} 229-24^*\\ 1-29-23^*\\ \hline \begin{array}{c} 24\\ \hline \hline$
Points FG Made FG Att. 3FG Made 3FG Att. FT Made FT Att. Off. Reb. Def. Reb. Rebounds Assists Blocks Steals Minutes Stat Double Figure Double Figure	31 11 29 5 8 9 14 3 12 14 9 2 2 3 43 2 2 8 8 8 8 8 8 8 8 8 8	at Alabama at Alabama at Alabama vs. Miss. State vs. Alabama at Kentucky vs. Alabama at Alabama at Alabama vs. Tennessee at Texas A&M vs. 1/1 SC vs. Ole Miss 1-22 22-23 23 20 27 2	$\begin{array}{c c} 1-14-24\\ 1-14-24\\ 1-23-22\\ 2-1-24\\ 1-4-24\\ 1-4-24\\ 2-1-24\\ 1-14-24\\ 2-16-23\\ 2-22-24^*\\ 2-29-24^*\\ 1-29-23^*\\ \hline \begin{array}{c} 229-24^*\\ 1-29-23^*\\ \hline \begin{array}{c} 24\\ \hline \hline$
Points FG Made FG Att. 3FG Made 3FG Att. FT Made FT Made FT Att. Off. Reb. Def. Reb. Rebounds Assists Blocks Steals Minutes Stat Double Figure Double Figure Double Figure Double Figure Double Figure Stat St Steals St Steals St Steals Led Feam in Pt Led Feam in Re	31 11 29 5 8 9 14 3 12 14 9 2 2 3 43 2 2 8 8 8 8 8 8 8 8 8 8	at Alabama at Alabama at Alabama vs. Miss. State vs. Alabama at Kentucky vs. Alabama at Alabama at Alabama vs. Tennessee at Texas A&M vs. 1/1 SC vs. Ole Miss 1-22 22-23 23 20 27 2	$\begin{array}{c c} 1-14-24\\ 1-14-24\\ 1-23-22\\ 2-1-24\\ 1-4-24\\ 1-4-24\\ 2-1-24\\ 1-14-24\\ 2-16-23\\ 2-22-24^*\\ 2-29-24^*\\ 1-29-23^*\\ \hline \begin{array}{c} 229-24^*\\ 1-29-23^*\\ \hline \begin{array}{c} 24\\ \hline \hline$
Points FG Made FG Att. 3FG Made 3FG Att. FT Made FT Att. Off. Reb. Def. Reb. Rebounds Assists Blocks Steals Minutes Stat Double Figure Double Figure	31 11 29 5 8 9 14 3 12 14 9 2 2 3 43 2 2 8 8 8 8 8 8 8 8 8 8	at Alabama at Alabama at Alabama vs. Miss. State vs. Alabama at Kentucky vs. Alabama at Alabama at Alabama vs. Tennessee at Texas A&M vs. 1∠1 SC vs. Ole Miss 20 27 2 1 - 2 1 5 13 9 2 2 4 3 5 14 8 5 14 8 1 2 2 3 8 6	$\begin{array}{c ccccccccccccccccccccccccccccccccccc$
Points FG Made FG Att. 3FG Made 3FG Att. FT Made FT Made FT Att. Off. Reb. Def. Reb. Rebounds Assists Blocks Steals Minutes Stat Double Figure Double Figure Double Figure Double Figure Double Figure Stat St Steals St Steals St Steals Led Feam in Pt Led Feam in Re	31 11 29 5 8 9 14 3 12 14 9 2 2 3 43 2 2 8 8 8 8 8 8 8 8 8 8	at Alabama at Alabama at Alabama vs. Miss. State vs. Alabama at Kentucky at Kentucky vs. Alabama at Alabama at Alabama vs. Tennessee at Texas A&M vs. 1/1 SC vs. Ole Miss 1-22 22-23 23 20 27 2 1 5 13 5 2 4 5 5 14 8	$\begin{array}{c ccccccccccccccccccccccccccccccccccc$

GAME NOTES

- Finished season w/ 12 points, seven rebounds, four assists & one block at Tulsa in the WBIT Registered third career double-double w/ 31 points & 14 rebounds w/ three assists at Alabama
- Tied a game-high 17 points with the game-winning assist vs. Illinois at the West Palm Beach Classic
- Became 33rd member of the 1K club at Arkansas, sixth in the Mike Neighbors era at No. 15 Florida State
- Ranked second in free throw makes (128) & minutes/game (34.7) & third in free throw attempts (173) in

SEC, & in league games, sits second in minutes/gm (37.4), seventh in assists/gm (4.0) & 10th in scoring (15.9) Among active SEC players, fourth in assists (365), which is 10th most in school history and eighth in scoring (1,368), 17th most in Arkansas history

- Leading returning scorer with 14.4 PPG and a team–leading 154 assists last season Logged a near triple–double with 14 points, 11 assists and six rebounds vs. LA Tech in WNIT First Round Named 2022 SEC Freshman of the Year

FASTBREAK WITH SAMARA SPENCER

- Majoring in recreation and sport management
 - Realized she wanted to play basketball when she saw her was watching a Tennessee WBB game when she was 7 Loves to take pictures as a hobby
- Wears #2 because it's her favorite number
- Most notable skills on court: speed and IQ
- Proudest accomplishment in basketball: winning SEC Freshman of the Year

#2 SPENCER, Samara

				Tota	1	3-Pointe	ers	Free th			Rebo									
Opponent	Date	GS	MIN	FG-FGA	PCT	3FG-3FGA	PCT	FT-FTA	PCT	OFF	DEF	тот	AVG	PF	Α	то	BLK	STL	PTS	AV
ULM	11/07/2023	*	30:29	3-7	.429	0-1	.000	10-12	.833	1	7	8	8.0	0	2	5	0	1	16	16
Murray St.	11/10/2023	*	38:09	4-9	.444	2-5	.400	1-2	.500	0	5	5	6.5	2	7	4	0	0	11	13
Little Rock	11/14/2023	*	25:00	3-8	.375	0-3	.000	0-0	.000	0	2	2	5.0	0	5	0	0	1	6	11
at Arkansas St.	11/17/2023	*	31:42	3-6	.500	0-2	.000	3-3	1.000	0	3	3	4.5	2	3	1	0	2	9	10
Central Ark.	11/20/2023	*	23:16	5-9	.556	2-4	.500	4-4	1.000	0	2	2	4.0	0	1	1	0	1	16	11
vs Wisconsin	11/24/2023	*	35:15	3-17	.176	3-11	.273	4-6	.667	1	5	6	4.3	1	2	3	1	2	13	11
vs Marquette	11/25/2023	*	32:44	2-8	.250	1-3	.333	3-5	.600	0	2	2	4.0	1	3	3	2	1	8	11
at Florida St.	11/30/2023	*	37:34	5-15	.333	3-7	.429	2-2	1.000	0	1	1	3.6	1	6	2	0	0	15	11
UCLA	12/03/2023	*	21:41	1-4	.250	0-0	.000	0-0	.000	0	2	2	3.4	3	1	2	0	3	2	10
Louisiana Tech	12/07/2023	*	29:24	7-12	.583	3-8	.375	3-6	.500	1	7	8	3.9	0	6	3	0	2	20	11
ArkPine Bluff	12/10/2023	*	33:05	1-11	.091	1-4	.250	1-2	.500	1	7	8	4.3	5	1	2	0	2	4	10
Samford	12/16/2023	*	35:18	7-12	.583	0-2	.000	6-8	.750	0	5	5	4.3	1	4	1	0	0	20	11
vs Illinois	12/20/2023	*	35:15	7-19	.368	2-7	.286	1-4	.250	0	4	4	4.3	2	1	4	0	1	17	1
vs UIC	12/21/2023	*	37:52	3-14	.214	2-6	.333	5-6	.833	0	0	0	4.0	0	2	3	0	0	13	1
UIW	12/31/2023	*	30:16	3-5	.600	1-3	.333	2-3	.667	1	2	3	3.9	2	2	1	0	2	9	1
at Kentucky	01/04/2024	*	39:15	8-17	.471	0-2	.000	9-14	.643	2	5	7	4.1	2	3	4	0	2	25	12
Georgia	01/07/2024	*	37:37	4-15	.267	2-6	.333	5-5	1.000	1	5	6	4.2	1	4	3	0	1	15	1
Mississippi St.	01/11/2024	*	38:45	5-20	.250	1-7	.143	2-2	1.000	1	3	4	4.2	0	6	2	0	0	13	1
at Alabama	01/14/2024	*	39:24	11-29	.379	2-7	.286	7-8	.875	2	12	14	4.7	3	3	7	0	2	31	1
at LSU	01/21/2024	*	35:26	5-22	.227	3-9	.333	7-8	.875	0	5	5	4.8	4	7	3	0	3	20	14
Kentucky	01/25/2024	*	29:29	4-15	.267	1-5	.200	4-4	1.000	1	6	7	4.9	5	4	3	0	1	13	14
at Missouri	01/28/2024	*	38:51	4-8	.500	0-2	.000	5-8	.625	0	6	6	4.9	2	6	6	0	1	13	14
Alabama	02/01/2024	*	36:48	4-14	.286	2-8	.250	4-5	.800	3	4	7	5.0	2	2	4	0	1	14	14
Auburn	02/04/2024	*	38:14	4-11	.364	0-2	.000	2-4	.500	0	3	3	4.9	3	5	2	0	1	10	1
at Florida	02/08/2024	*	38:35	3-9	.333	0-2	.000	7-7	1.000	2	1	3	4.8	1	4	3	0	2	13	13
at Tennessee	02/12/2024	*	37:26	3-8	.375	0-2	.000	3-4	.750	0	3	3	4.8	2	4	3	0	2	9	1
Missouri	02/18/2024	*	37:16	4-13	.308	1-5	.200	5-8	.625	1	4	5	4.8	2	6	4	0	0	14	13
at Texas A&M	02/22/2024	*	34:50	9-18	.500	2-3	.667	4-5	.800	1	2	3	4.7	3	2	0	2	1	24	14
Vanderbilt	02/25/2024	*	40:00	7-21	.333	1-7	.143	4-7	.571	0	5	5	4.7	2	2	3	0	2	19	14
South Carolina	02/29/2024	*	35:48	2-12	.167	1-8	.125	6-8	.750	0	1	1	4.6	2	3	4	0	3	11	14
at Ole Miss	03/03/2024	*	40:00	3-18	.167	1-4	.250	3-4	.750	0	3	3	4.5	0	3	2	1	1	10	14
vs Auburn	03/07/2024	*	33:35	5-14	.357	1-2	.500	2-3	.667	1	4	5	4.6	1	1	4	0	1	13	13
at Tulsa	03/21/2024	*	35:08	3-11	.273	2-7	.286	4-6	.667	1	6	7	4.6	3	4	3	1	1	12	13
Totals		33	1143:26	145-431	.336	40-154	.260	128-173	.740	21	132	153	4.6	58	115	95	7	43	458	13

Player Averages

Games Played	Minutes/ game	Points/ game	FG Pct	3FG Pct	FT Pct	Rebounds/ game	Assists/ game	Turnovers/ game	Assist/Turnover ratio	Steals/ game	Blocks/ game
33	34.6	13.9	33.6	26.0	74.0	4.6	3.5	2.9	1.2	1.3	0.2

* Most Recent

CAREER STATISTICS

				Field Go	als	3-Poi	nt	F-Thro	ws		Rebo	unds	;						Scor	ring
SEASON	TEAM	GP-GS	MIN/AVG	FG-FGA	FG%	3FG-3FGA	3FG%	FT-FTA	FT%	OFF	DEF	тот	AVG	PF-FO	Α	то	BLK	STL	PTS	AVG
2021-22	Ark	31-27	930/30.0	138-325	.425	44-128	.344	59-98	.602	18	96	114	3.7	49-0	96	82	8	36	379	12.2
2022-23	Ark	37-37	1256/33.9	183-459	.399	65-201	.323	100-182	.549	6	133	139	3.8	70-2	154	112	10	41	531	14.4
2023-24	Ark	33-33	1143/34.6	145-431	.336	40-154	.260	128-173	.740	21	132	153	4.6	58-2	115	95	7	43	458	13.9
тот	AL	101-97	3330/33.0	466-1215	.384	149-483	.308	287-453	.634	45	361	406	4.0	177-4	365	289	25	120	1368	13.5





4 Saylor Poffenbarger | R-So. | 6-2 | G | Middletown, Conn. (Middletown HS | UConn)

POFFENBARGER BENCHMARK STATS

Points 24 at Missouri 1-28-24 FG Made 2-1-24 9 vs. Alabama 2-1-24* FG Att. 18 vs. Alabama 3FG Made 8 at Missouri 1-28-24 11-30-23 **3FG Att** 12 at #15 FSU FT Made 5 at Kentucky 1-4-24* FT Att. at Kentucký 1-4-24 6 Off. Reb at Alabama 1-4-24* Def. Reb. 19 at #15 FSU 11-30-23 Rebounds at #15 FSU 23 11-30-23 1-7-24* Assists 4 vs. Georgia 12-10-23 Blocks 5 vs. UAPB 5 12-21-23* Steals vs. UIC vs. Miss. State Minutes 40 1-11-24* 1-28-24* at Missouri Points 24 FG Made 2-1-24 9 vs Alabama FG Att 18 at Alabama 2-1-24* 3FG Made at Missouri 1-28-24 8 11-30-23 3FG Att 12 at #15 FSU FT Made at Missouri 1 - 8 - 236 1-8-23 FT Att. at Missouri 7 Off Reb 5 at Alabama $1 - 14 - 24^*$ 19 11-30-23 Def. Reb. at #15 FSII Rebounds 23 at #15 FSU 11-30-23 Assists vs #25 K-State 11-26-22 6 Blocks 5 vs. UAPB 12-10-23 **Steals** 5 vs. UIC 12-21-23* 43 vs. Ole Miss 1 - 29 - 23Minutes

Points	24	at Missouri	1-8-23
FG Made	9	vs. Alabama	2-1-24
FG Att.	18	at Alabama	2-1-24*
3FG Made	8	at Missouri	1-28-24
3FG Att.	11	at Missouri	1-28-24
FT Made	7	vs. Vanderbilt	1-16-23
FT Att.	8	vs. Vanderbilt	1-16-23
Off. Reb.	5	at Alabama	1-14-24*
Def. Reb.	13	vs. Georgia	1-7-24*
Rebounds	17	vs. Georgia	1-7-24
Assists	5	vs. Texas A&M	2-26-23
Blocks	3	at #10/9 LSU	1-21-24*
Steals	3	at Kentucky	1-4-24
Minutes	43	vs. Ole Miss	1-29-23

Stat	22-23	23-24	Career	
Double Figure Pts	13	14	27	
Double Figure Rebs 20+ Rebounds	9	19	28	
20+ Rebounds	-	2	2	
Double-Doubles	4	9	13	
5+ Assists	6	-	6	
3+ Blocks	2	5	7	
3+ Steals	-	5	5	
Led Team in Pts	4	5 3	7	
Led Team in Reb	15	24	39	
20+ Points	2	2	4	
30+ Points	-	-	_	

* Most Recent

GAME NOTES

Last game played was at Ole Miss, registering seven points and six rebounds in 23 minutes
 Recorded back-to-back 20-point games w/ 23 points & 11 boards vs. Alabama after previously logging 24 points off eight 3-pointers, second most in a game in school history, vs. Missouri
 Broke the school record for single-game rebounds with 23 at No. 15 Florida State
 Only player in Arkansas history to log four 19+ rebound games in a career (done all this season)
 Leads SEC in defensive rebounds/gm (9.4), second in rebounds/gm (11.2), eighth in 3-pointers/gm (1.8), 11th in blocks/gm (1.1) & 13th in minutes/gm (31.6)

- í

RAZORBACK

- In NCAA, No. 2 in defensive rebounds/gm & seventh in rebounds/gm Logged 24 more offensive rebounds in 30 games this year (54) than she had all 2022–23 (30) Single-season def. rebound record holder (283) & No. 2 in single-season total rebounds (337) in school history
- Second in career defensive rebounds with 508, as just a sophomore, six off from breaking record Named to SEC All-Freshman Team and tied school record with five SEC Freshman of the Week awards
- - Transferred to Arkansas midyear during 2021-22 season from UConn

FASTBREAK WITH SAYLOR POFFENBARGER

- Majoring in communication
- Switched to No. 4 this season to honor her brother, Fordham, who passed away when he was 4
- Also playing for Ella Bresee, her best friend who passed away from brain cancer

Comes from an athletic family: mother, Amy, played basketball at Missouri and was a huge influence on Saylor's basketball journey, and three of her brothers play quarterback: Reese - starting quarterback for Albany, Brittin – sophomore in HS football and Higgins –fifth grade football player

Played against teammate Makayla Daniels a few times in high school, growing up 10 miles from her

Favorite movie: Legally Blonde

#4 POFFENBARGER, Saylor

				Tota	1	3-Point	ers	Free th	nrows		Rebo	ounds	5							
Opponent	Date	GS	MIN	FG-FGA	РСТ	3FG-3FGA	PCT	FT-FTA	PCT	OFF	DEF	тот	AVG	PF	Α	то	BLK	STL	PTS	AV
ULM	11/07/2023	*	37:51	3-12	.250	0-5	.000	1-2	.500	3	18	21	21.0	1	1	2	1	1	7	7.
Murray St.	11/10/2023	*	31:57	4-9	.444	0-2	.000	2-4	.500	1	11	12	16.5	3	3	3	3	3	10	8.
Little Rock	11/14/2023	*	24:09	3-8	.375	2-4	.500	4-4	1.000	1	7	8	13.7	1	1	0	2	1	12	9.
at Arkansas St.	11/17/2023	*	29:48	4-10	.400	1-5	.200	0-0	.000	4	10	14	13.8	2	4	1	0	0	9	9.
Central Ark.	11/20/2023	*	26:47	6-10	.600	3-4	.750	2-2	1.000	1	5	6	12.2	1	0	0	1	2	17	11.
vs Wisconsin	11/24/2023	*	32:28	2-8	.250	0-4	.000	0-4	.000	3	7	10	11.8	1	2	1	1	3	4	9.
vs Marquette	11/25/2023	*	23:55	5-11	.455	3-7	.429	0-0	.000	1	6	7	11.1	1	2	1	2	0	13	10.
at Florida St.	11/30/2023	*	37:43	4-18	.222	4-12	.333	1-2	.500	4	19	23	12.6	2	2	1	3	2	13	10.
UCLA	12/03/2023	*	28:23	5-13	.385	2-4	.500	0-0	.000	1	6	7	12.0	0	0	2	1	1	12	10.
Louisiana Tech	12/07/2023	*	21:33	5-11	.455	2-3	.667	0-0	.000	2	9	11	11.9	0	2	2	0	5	12	10.
ArkPine Bluff	12/10/2023	*	39:09	4-15	.267	4-9	.444	1-2	.500	2	8	10	11.7	2	3	2	5	2	13	11.
Samford	12/16/2023	*	31:23	0-5	.000	0-4	.000	2-3	.667	3	10	13	11.8	2	1	2	0	1	2	10.
vs Illinois	12/20/2023	*	37:09	2-7	.286	1-4	.250	3-5	.600	5	14	19	12.4	3	2	0	2	1	8	10.
vs UIC	12/21/2023	*	37:52	6-7	.857	2-3	.667	3-3	1.000	2	9	11	12.3	1	1	1	1	5	17	10.
UIW	12/31/2023	*	27:57	2-11	.182	1-6	.167	4-4	1.000	2	17	19	12.7	1	2	4	0	0	9	10.
at Kentucky	01/04/2024	*	40:00	2-11	.182	0-5	.000	5-6	.833	2	13	15	12.9	3	1	4	3	3	9	10.
Georgia	01/07/2024	*	35:01	5-12	.417	4-6	.667	1-2	.500	4	13	17	13.1	3	4	2	0	1	15	10
Mississippi St.	01/11/2024	*	40:00	3-13	.231	3-9	.333	0-0	.000	2	5	7	12.8	0	3	1	2	1	9	10
at Alabama	01/14/2024	*	34:31	4-12	.333	1-5	.200	0-0	.000	5	9	14	12.8	3	0	2	1	1	9	10
at LSU	01/21/2024	*	15:12	1-4	.250	0-2	.000	0-0	.000	1	1	2	12.3	4	0	0	3	0	2	10
at Missouri	01/28/2024	*	37:42	8-13	.615	8-11	.727	0-0	.000	0	9	9	12.1	3	2	4	0	1	24	10
Alabama	02/01/2024	*	30:16	9-18	.500	4-9	.444	1-3	.333	1	10	11	12.1	2	1	0	0	2	23	11
Auburn	02/04/2024	*	34:55	1-8	.125	0-5	.000	2-2	1.000	1	12	13	12.1	4	1	3	0	0	4	11
at Florida	02/08/2024	*	34:33	6-12	.500	3-7	.429	0-0	.000	2	10	12	12.1	1	1	3	0	1	15	11
at Tennessee	02/12/2024	*	23:04	1-5	.200	0-2	.000	0-0	.000	0	7	7	11.9	3	0	1	0	1	2	10
Missouri	02/18/2024	*	38:56	5-10	.500	3-7	.429	0-0	.000	1	10	11	11.9	3	2	2	1	1	13	10
at Texas A&M	02/22/2024	*	36:29	2-9	.222	1-4	.250	2-2	1.000	0	9	9	11.8	5	2	2	2	0	7	10
Vanderbilt	02/25/2024	*	32:07	1-8	.125	1-8	.125	1-2	.500	0	12	12	11.8	3	1	3	0	1	4	10
South Carolina	02/29/2024	*	23:56	2-7	.286	0-4	.000	0-0	.000	0	1	1	11.4	5	2	1	0	0	4	10.
at Ole Miss	03/03/2024	*	23:10	3-7	.429	1-4	.250	0-0	.000	0	6	6	11.2	0	1	4	0	1	7	10
Totals		30	947:57	108-304	.355	54-164	.329	35-52	.673	54	283	337	11.2	63	47	54	34	41	305	10.

Player A	werages										
Games Played	Minutes/ game	Points/ game	FG Pct	3FG Pct	FT Pct	Rebounds/ game	Assists/ game	Turnovers/ game	Assist/Turnover ratio	Steals/ game	Blocks/ game
30	31.6	10.2	35.5	32.9	67.3	11.2	1.6	1.8	0.9	1.4	1.1

CAREER STATISTICS

				Field G	oals	3-Poir	nt	F-Thr	ows		Rebo	ounds	;						Sco	ring
SEASON	TEAM	GP-GS	MIN/AVG	FG-FGA	FG%	3FG-3FGA	3FG%	FT-FTA	FT%	OFF	DEF	тот	AVG	PF-FO	Α	то	BLK	STL	PTS	AVG
2020-21	UConn	12-0	33/2.7	2-15	.133	1-11	.091	1-1	1.000	1	3	4	0.3	2-0	0	0	1	0	6	0.5
2022-23	Ark	37-37	1190/32.2	109-329	.331	36-157	.229	62-88	.705	30	225	255	6.9	87-3	89	76	40	20	316	8.5
2023-24	Ark	30-30	948/31.6	108-304	.355	54-164	.329	35-52	.673	54	283	337	11.2	63-2	47	54	34	41	305	10.2
TOTAL F	OR Ark	67-67	2138/31.9	217-633	.343	90-321	.280	97-140	.693	84	508	592	8.8	150-5	136	130	74	61	621	9.3

S

GHS

SEASON

NIGHS

NOTABLES





Bea Franklin | Gr. | 5-10 | G | Seattle, Wash. (Seattle Prep) 8

GAME NOTES FRANKLIN BENCHMARK STATS

12-7-23

12-7-23

12-7-23

12-7-23

- Signed with Chicago Red Stars after being drafted in the third round, No. 41 overall, in the NWSL Draft Made SEC debut on the basketball court, logging nearly 2.5 minutes vs. Georgia
 - Logged first collegiate basketball appearance vs. LA Tech, pulling down an offensive board in five minutes
 - Three-sport athlete in high school with soccer, basketball and tennis Led Seattle Prep to a 20–9 record, 12–4 in 3A Metro Girls Basketball standings in 2016–17
 - During the 2016–17 season, averaged 9.9 points, 4.6 rebounds, 4.1 assists & 1.5 steals per game On the soccer pitch, tabbed 2023 SEC Midfielder of the Year and SEC Scholar–Athlete of the Year
 - - Named All-American in her graduate season, leading Hogs in goals (9), assists (9) and points
 - Two-time All-SEC Team recipient and All-Tournament Team honoree for Arkansas soccer
 - Served as Student-Athlete Advisory Committee President in 2022-23

DUAL SPORT WBB STUDENT-ATHLETES IN NCAA

Anaya Brown - track & field and basketball at UT Martin

Nadiyah Byard - track & field (high jump) and basketball at App State

- Maggie Pina field hockey and basketball at BU, now at Northwestern
 - Tori Tollefson softball and basketball at South Dakota State

#8 FRANKLIN, Bea

				Tota	al	3-Pointe	ers	Free th	rows		Rebo	ounds	5							
Opponent	Date	GS	MIN	FG-FGA	PCT	3FG-3FGA	PCT	FT-FTA	PCT	OFF	DEF	тот	AVG	PF	A	то	BLK	STL	PTS	AVG
Louisiana Tech	12/07/2023		05:13	0-1	.000	0-0	.000	0-0	.000	1	0	1	1.0	0	0	0	0	0	0	0.0
UIW	12/31/2023		01:06	0-0	.000	0-0	.000	0-0	.000	0	0	0	0.5	1	0	0	0	0	0	0.0
Georgia	01/07/2024		02:23	0-0	.000	0-0	.000	0-0	.000	0	0	0	0.3	0	0	1	0	0	0	0.0
Totals		0	08:42	0-1	.000	0-0	.000	0-0	.000	1	0	1	0.3	1	0	1	0	0	0	0.0

Player Averages

Games	Minutes/	Points/	FG	3FG	FT	Rebounds/	Assists/	Turnovers/	Assist/Turnover	Steals/	Blocks/
Played	game	game	Pct	Pct	Pct	game	game	game	ratio	game	game
3	2.9	0.0	0.0	0.0	0.0	0.3	0.0	0.3	0.0	0.0	0.0

Points	N/A		
FG Made	N/A		
FG Att.	1	vs. LA Tech	12-7-23
3FG Made	N/A		
3FG Att.	N/A		
FT Made	N/A		
FT Att.	N/A		
Off. Reb.	1	vs. LA Tech	12-7-23
Def. Reb.	N/A		
Rebounds	1	vs. LA Tech	12-7-23
Assists	N/A		
Blocks	N/A		
Steals	N/A		
Minutes	5	vs. LA Tech	12-7-23
Points	N/A		
FG Made	N/A		
	NI /A		

vs. LA Tech

vs. LA Tech

vs. LA Tech

vs. LA Tech

FUILLS	NZ A		
FG Made	N/A		
FG Att.	N/A		
3FG Made	N/A		
3FG Att.	N/A		
FT Made	N/A		
FT Att.	N/A		
Off. Reb.	N/A		
Def. Reb.	N/A		
Rebounds	N/A		
Assists	N/A		
Blocks	N/A		
Steals	N/A		
Minutes	2	vs. Georgia	1-7-24
		-	

_

ONE/

Points

FG Att.

SEASON HIGHS

CAREER HIGHS

SEC HIGHS

FG Made

3FG Made

3FG Att.

FT Made

Off. Reb

Def. Reb

Assists

Blocks

Steals

Minutes

Rebounds

FT Att.

N/A

5

1

1

23-24 Career Double Figure Pts Double Figure Rebs Double-Doubles Led Team in Pts Led Team in Reb 30+ Points

Most Recent

CAREER STATISTICS

				Field G	ioals	3-Poir	nt	F-Thr	ows	I	Rebo	und	5						Sco	ring
SEASON	TEAM	GP-GS	MIN/AVG	FG-FGA	FG%	3FG-3FGA	3FG%	FT-FTA	FT%	OFF	DEF	тот	AVG	PF-FO	A	то	BLK	STL	PTS	AVG
2023-24	Ark	3-0	9/2.9	0-1	.000	0-0	.000	0-0	.000	1	0	1	0.3	1-0	0	1	0	0	0	0.0
TOTAL		3-0	9/2.9	0-1	.000	0-0	.000	0-0	.000	1	0	1	0.3	1-0	0	1	0	0	0	0.0





Cristina Sanchez Cerqueira | Fr. | 6-1 | F | Granada, Spain (Segle XXI) 10

SANCHEZ BENCHMARK STATS

	Points	2	at Ole Miss	3-3-24*
	FG Made	1	at Ole Miss	3-3-24*
	FG Att.	3	vs. Marguette	11-25-23
S	3FG Made	N/A	,	
Ξ.	3FG Att.	1	vs. 1/1 SC	2-29-24*
ନ୍	FT Made	1	at Tennessee	2-12-24
Ξ.	FT Att.	2	vs. Little Rock	11-14-23
Z	Off. Reb.	2	vs. Little Rock	11-14-23
0	Def. Reb.	2	vs. UIW	12-31-23*
SEASON HIGH	Rebounds	3	vs. UIW	12-31-23
	Assists	1	vs. Murray State	11-10-23
S	Blocks	1	at Tennessee	2-12-24*
	Steals	N/A		
	Minutes	11	vs. LA Tech	12-7-23
	Points	2	at Ole Miss	3-3-24*
	FG Made	1	at Ole Miss	3-3-24*
6	FG Att.	3	vs. Marquette	11-25-23
HIGHS	3FG Made	N/A	,	
G	3FG Att.	1	vs. 1/1 SC	2-29-24*
.	FT Made	1	at Tennessee	2-12-24
	FT Att.	2	vs. Little Rock	11-14-23
ER	Off. Reb.	2	vs. Little Rock	11-14-23
П	Def. Reb.	2	vs. UIW	12-31-23*
AR	Rebounds	3	vs. UIW	12-31-23
4	Assists	1	vs. Murray State	11-10-23
U	Blocks	1	at Tennessee	2-12-24*
	Steals	N/A		
	Minutes	11	vs. LA Tech	12-7-23
	Points	2	at Ole Miss	3-3-24*
	FG Made	1	at Ole Miss	3-3-24*
	FG Att.	2	at Ole Miss	3-3-24
G	3FG Made	N/A_		
HIGHS	3FG Att.	1	vs. 1/1 SC	2-29-24*
6	FT Made	N/A_		
	FT Att.	N/A		
	Off. Reb.	1	at Ole Miss	3-3-24
N	Def. Reb.	1	vs. Kentucky	1-25-24*
SEC	Rebounds	1	at Ole Miss	3-3-24*
	Assists	N/A_		
	Blocks	1	at Tennessee	2-12-24*
	Steals	N/A		
	Minutes	_5	at 1/1 SC	2-29-24
	6 1 1			
	Stat	23	-24 Career	

Stat	23-24	Caree
Double Figure Pts	-	-
Double Figure Rebs	-	-
Double Figure Pts Double Figure Rebs Double–Doubles	-	-
5+ Assists	-	-
3+ Blocks	-	-
3+ Steals	-	-
Led Team in Pts	-	-
Led Team in Reb	-	-
20+ Points	-	-
30+ Points	-	-

* Most Recent

NOTABLES

CAREER STATISTICS

		-		Field G	ioals	3-Poi	nt	F-Thr	ows		Rebo	unds	6						Scor	ring
SEASON	TEAM	GP-GS	MIN/AVG	FG-FGA	FG%	3FG-3FGA	3FG%	FT-FTA	FT%	OFF	DEF	тот	AVG	PF-FO	Α	TO	BLK	STL	PTS	AVG
2023-24	Ark	20-0	90/4.5	5-22	.227	0-4	.000	1-2	.500	6	14	20	1.0	15-0	2	6	3	0	11	0.6
тот	AL	20-0	90/4.5	5-22	.227	0-4	.000	1-2	.500	6	14	20	1.0	15-0	2	6	3	0	11	0.6

GAME NOTES

- Played 1.5 minutes and had one rebound at Tulsa in the WBIT Scored in six of 20 game appearances and played in seven SEC contests
 - A member of the Spanish National Team
 - Played at FIBA U18 3x3 World Cup in Hungary and the European Youth Olympic Festival 3x3 in Slovenia With Segle XXI, played in 26 games during the 2022–23 season, averaging 6.4 points, 5.4 rebounds
 - and 1.3 steals per game
 - Efficient rebounder with Segle XXI, logging 15 games with 5+ rebounds in Spain
 Earned gold and silver medals at the Andalucian Cup U14
- Chosen to the Andalucias Team three times and won a silver and bronze medal at the nationals cup

FASTBREAK WITH CRISTINA SANCHEZ CERQUEIRA

Daughter of Peque and Felix and has a little brother Her parents both played basketball and inspire her the most

- Majoring in kinesiology

- She was 13 when she first started playing basketball and was a gymnast before that until she was getting too tall
- Loves going to Jenna Lawrences' family's house for dinner
- Favorite professional team is FCB (Barcelona) and favorite professional athlete is Rafa Nadal

#10 SÁNCHEZ CERQUEIRA, Cristina

				Tot	al	3-Pointe	ers	Free th	rows		Rebo	unds	5							
Opponent	Date	GS	MIN	FG-FGA	PCT	3FG-3FGA	РСТ	FT-FTA	PCT	OFF	DEF	тот	AVG	PF	Α	то	BLK	STL	PTS	AVG
ULM	11/07/2023		02:09	0-2	.000	0-0	.000	0-0	.000	1	1	2	2.0	0	0	0	0	0	0	0.0
Murray St.	11/10/2023		04:58	0-1	.000	0-0	.000	0-0	.000	0	2	2	2.0	2	1	0	0	0	0	0.0
Little Rock	11/14/2023		05:43	0-2	.000	0-0	.000	1-2	.500	2	0	2	2.0	0	0	0	1	0	1	0.3
Central Ark.	11/20/2023		06:27	0-0	.000	0-0	.000	0-0	.000	0	0	0	1.5	2	1	0	0	0	0	0.3
vs Marquette	11/25/2023		09:02	1-3	.333	0-1	.000	0-0	.000	1	0	1	1.4	0	0	3	0	0	2	0.6
UCLA	12/03/2023		03:39	0-0	.000	0-0	.000	0-0	.000	0	1	1	1.3	2	0	0	0	0	0	0.5
Louisiana Tech	12/07/2023		10:56	0-1	.000	0-0	.000	0-0	.000	0	2	2	1.4	2	0	0	0	0	0	0.4
ArkPine Bluff	12/10/2023		05:59	0-0	.000	0-0	.000	0-0	.000	0	1	1	1.4	2	0	0	0	0	0	0.4
Samford	12/16/2023		03:14	1-1	1.000	0-0	.000	0-0	.000	0	1	1	1.3	0	0	0	0	0	2	0.6
vs Illinois	12/20/2023		04:03	0-2	.000	0-0	.000	0-0	.000	0	0	0	1.2	1	0	0	0	0	0	0.5
UIW	12/31/2023		05:21	1-2	.500	0-0	.000	0-0	.000	1	2	3	1.4	0	0	1	0	0	2	0.6
at Kentucky	01/04/2024		03:26	0-1	.000	0-1	.000	0-0	.000	0	0	0	1.3	0	0	1	0	0	0	0.6
Georgia	01/07/2024		02:23	0-0	.000	0-0	.000	0-0	.000	0	1	1	1.2	1	0	0	1	0	0	0.5
at LSU	01/21/2024		04:04	0-1	.000	0-0	.000	0-0	.000	0	1	1	1.2	0	0	0	0	0	0	0.5
Kentucky	01/25/2024		01:46	1-1	1.000	0-0	.000	0-0	.000	0	1	1	1.2	0	0	0	0	0	2	0.6
at Tennessee	02/12/2024		04:03	0-1	.000	0-1	.000	0-0	.000	0	0	0	1.1	0	0	0	1	0	0	0.6
South Carolina	02/29/2024		05:29	0-2	.000	0-1	.000	0-0	.000	0	0	0	1.1	2	0	1	0	0	0	0.5
at Ole Miss	03/03/2024		04:19	1-2	.500	0-0	.000	0-0	.000	1	0	1	1.1	1	0	0	0	0	2	0.6
vs Auburn	03/07/2024		01:34	0-0	.000	0-0	.000	0-0	.000	0	0	0	1.0	0	0	0	0	0	0	0.6
at Tulsa	03/21/2024		01:32	0-0	.000	0-0	.000	0-0	.000	0	1	1	1.0	0	0	0	0	0	0	0.6
Totals		0	90:07	5-22	.227	0-4	.000	1-2	.500	6	14	20	1.0	15	2	6	3	0	11	0.6

Player Averages

 i luyer A	weruges										
Games Played	Minutes/ game	Points/ game	FG Pct	3FG Pct	FT Pct	Rebounds/ game	Assists/ game	Turnovers/ game	Assist/Turnover ratio	Steals/ game	Blocks/ game
20	4.5	0.6	22.7	0.0	50.0	1.0	0.1	0.3	0.3	0.0	0.2



SEASON HIGHS

G

HOH

CAREER

HOH

SEC

NOTABLES

#SIDEBYSIDE



20 Karley Johnson | So. | 5-9 | G | Oklahoma City, Okla. (Mustang HS)

JOHNSON BENCHMARK STATS

Points 14 vs Kentucky 1-25-24 vs. Kentucky 1 - 25 - 24FG Made 4 at Missouri 1-28-24 FG Att. 3FG Made 3-21-24* 2 at Tulsa vs. Vanderbilt 3FG Att. 2-25-24* 4 FT Made 1-25-24 4 vs. Kentucky 1-25-24 FT Att. vs. Kentucky 6 Off. Reb at Missouri 1-28-24* Def. Reb 4 vs. Kentucky 1-25-24 Rebounds 6 vs. Kentucky 1-25-24 Assists at Florida 2-8-24 Blocks at Texas A&M 2-22-24 Steals vs. Vanderbilt 2-25-24* Minutes 36 vs. Kentucky 1-25-24 Points 14 vs. Kentucky 1-25-24 FG Made 4 vs. Kentucky 1-25-24 FG Att. at Missouri 1-28-24 3FG Made at Tulsa 3-21-24* 2 3FG Att vs. Vanderbilt 2-25-24* 4 FT Made vs. Kentucky 1-25-24 4 vs. Kentucky FT Att. 6 1-25-24 Off. Reb at Missouri 1-28-24* 2 Def. Reb. 1-25-24 4 vs. Kentucky Rebounds vs. Kentucký 1-25-24 6 Assists 3 at Florida 2-8-24 Blocks at Texas A&M 2-22-24 Steals 2-25-24* vs. Vanderbilt 1-25-24 Minutes 36 vs. Kentucky vs. Kentucky 1-25-24 Points 14 FG Made 1-25-24 vs. Kentucky 4 FG Att. at Missouri 1-28-24 3FG Made 2 1-25-24 vs. Kentuckv 3FG Att vs Vanderhilt 2-25-24* 4 FT Made 1 - 25 - 24vs. Kentucky 4 vs. Kentucky 1-25-24 FT Att. 6 Off Reb 1-28-24* at Missouri Def. Reb. 4 vs. Kentucky 1 - 25 - 241-25-24 Rebounds 6 vs. Kentucky Assists at Florida 2-8-24 2-22-24 Blocks at Texas A&M **Steals** vs. Vanderbilt 2-25-24* Minutes 36 vs. Kentucky 1 - 25 - 24

Stat	22-23	23-24	Career
Double Figure Pts	-	1	1
Double Figure Rebs	-	-	-
Double-Doubles	-	-	-
5+ Assists	-	-	-
3+ Blocks	-	-	-
3+ Steals	-	-	-
Led Team in Pts	-	-	-
Led Team in Reb	-	-	-
20+ Points	-	-	-
30+ Points	-	-	-

Most Recent

CAREER STATISTICS

					Field G	ioals	3-Poir	nt	F-Thr	ows		Rebo	unds	5						Sco	ring
SE/	SON	TEAM	GP-GS	MIN/AVG	FG-FGA	FG%	3FG-3FGA	3FG%	FT-FTA	FT%	OFF	DEF	тот	AVG	PF-FO	Α	то	BLK	STL	PTS	AVG
202	22-23	Ark	10-0	26/2.6	0-1	.000	0-0	.000	1-2	.500	1	1	2	0.2	1-0	1	0	0	3	1	0.1
202	23-24	Ark	19-5	339/17.8	19-53	.358	8-29	.276	17-30	.567	13	21	34	1.8	29-0	5	7	1	7	63	3.3
	тоти	AL	29-5	365/12.6	19-54	.352	8-29	.276	18-32	.563	14	22	36	1.2	30-0	6	7	1	10	64	2.2

GAME NOTES

- Recorded eight points off 3-of-5 shooting in 25 minutes off bench at Tulsa in the WBIT
 - Out for the last two SEC regular season games due to being in concussion protocol
 - Registered seven points and three rebounds in 34 minutes off the bench at Missouri
 - Tallied career highs in points w/ 14, rebounds with six and minutes with 36 vs. Kentucky in first start Played in 13 of the team's 16 SEC games for 18 total game appearances this season

 - Scored in 13 games, while grabbing a steal in seven contests this season
 - Appeared in 10 games as a freshman in 2022–23
 - Recognized as a 2022 McDonald's All-American nominee
 - As a senior at Mustang, averaged 12.3 points, 4.3 rebounds and 3.1 assists per game

FASTBREAK WITH KARLEY JOHNSON

One of nine children

- Majoring in family science
 - Wears #20 because her grandpa wore it
- Notes how much she loved how the staff treated her and her family during the recruiting process
- Pregame ritual: puts everything on left to right
- Has English bulldogs named Roxie and Gus and a cat named Toast

#20 JOHNSON, Karley

				Tot	al	3-Point	ers	Free th	nrows	F	Rebo	unds	5							
Opponent	Date	GS	MIN	FG-FGA	PCT	3FG-3FGA	PCT	FT-FTA	РСТ	OFF	DEF	тот	AVG	PF	Α	то	BLK	STL	PTS	AVG
Little Rock	11/14/2023		10:00	0-3	.000	0-1	.000	1-2	.500	2	0	2	2.0	0	0	0	0	1	1	1.0
vs Marquette	11/25/2023		04:09	0-0	.000	0-0	.000	0-0	.000	0	2	2	2.0	0	0	0	0	1	0	0.5
Louisiana Tech	12/07/2023		12:57	0-2	.000	0-0	.000	0-2	.000	1	1	2	2.0	2	1	0	0	1	0	0.3
UIW	12/31/2023		02:06	1-1	1.000	0-0	.000	0-0	.000	0	0	0	1.5	0	0	0	0	0	2	0.8
at Kentucky	01/04/2024		00:01	0-0	.000	0-0	.000	0-0	.000	0	0	0	1.2	1	0	0	0	0	0	0.6
Georgia	01/07/2024		05:15	1-1	1.000	1-1	1.000	2-4	.500	0	1	1	1.2	0	0	1	0	0	5	1.3
at Alabama	01/14/2024		20:31	1-4	.250	0-2	.000	1-2	.500	2	0	2	1.3	3	0	0	0	0	3	1.6
at LSU	01/21/2024		17:13	2-6	.333	0-3	.000	2-2	1.000	1	0	1	1.3	2	0	0	0	0	6	2.1
Kentucky	01/25/2024	*	35:48	4-5	.800	2-3	.667	4-6	.667	2	4	6	1.8	3	1	1	0	0	14	3.4
at Missouri	01/28/2024		34:25	2-7	.286	1-4	.250	2-2	1.000	2	1	3	1.9	1	0	1	0	0	7	3.8
Alabama	02/01/2024	*	25:22	1-4	.250	0-2	.000	0-0	.000	0	0	0	1.7	3	0	1	0	1	2	3.6
Auburn	02/04/2024		10:55	0-0	.000	0-0	.000	0-0	.000	0	0	0	1.6	1	0	0	0	0	0	3.3
at Florida	02/08/2024		17:54	0-0	.000	0-0	.000	0-0	.000	1	1	2	1.6	2	3	0	0	0	0	3.1
at Tennessee	02/12/2024		10:43	0-0	.000	0-0	.000	0-0	.000	0	0	0	1.5	3	0	0	0	1	0	2.9
Missouri	02/18/2024	*	26:49	2-3	.667	1-2	.500	0-0	.000	1	3	4	1.7	1	0	0	0	1	5	3.0
at Texas A&M	02/22/2024	*	27:39	0-4	.000	0-3	.000	2-2	1.000	0	1	1	1.6	1	0	0	1	0	2	2.9
Vanderbilt	02/25/2024	*	28:12	2-5	.400	1-4	.250	2-4	.500	0	3	3	1.7	4	0	1	0	1	7	3.2
vs Auburn	03/07/2024		23:30	0-3	.000	0-1	.000	1-4	.250	0	3	3	1.8	1	0	2	0	0	1	3.1
at Tulsa	03/21/2024		25:24	3-5	.600	2-3	.667	0-0	.000	1	1	2	1.8	1	0	0	0	0	8	3.3
Totals		5	338:54	19-53	.358	8-29	.276	17-30	.567	13	21	34	1.8	29	5	7	1	7	63	3.3

Player A	verages										
Games Played	Minutes/ game	Points/ game	FG Pct	3FG Pct	FT Pct	Rebounds/ game	Assists/ game	Turnovers/ game	Assist/Turnover ratio	Steals/ game	Blocks/ game
19	17.8	3.3	35.8	27.6	56.7	1.8	0.3	0.4	0.7	0.4	0.1





Loren Lindsey | So. | 5-11 | G | Fayetteville, Ark. (Fayetteville HS) 21

LINDSEY BENCHMARK STATS

SEASON HIGHS	Points FG Made FG Att. 3FG Made 3FG Att. FT Made FT Att. Off. Reb. Def. Reb. Rebounds Assists Blocks Steals	N/A N/A N/A N/A N/A N/A N/A N/A N/A	vs. Little Rock	11-14-23
S				
	Minutes	3	vs. Little Rock	11-14-23
	Points	N /A		

Points	N/A		
FG Made	N/A		
FG Att.	N/A		
3FG Made	N/A		
3FG Att.	N/A		
FT Made	N/A		
FT Att.	N/A		
Off. Reb.	N/A		
Def. Reb.	1	vs. LA Tech	3-16-23
Rebounds	1	vs. LA Tech	3-16-23
Assists	1	vs. Little Rock	11-14-23
Blocks	N/A		
Steals	N/A		
Minutes	5	at Little Rock	11-20-22
Points	N/A		
FG Made	N/A		
FG Att.	N/A		
3FG Made	ΝΖΔ		

FG Made	N/A		
FG Att.	N/A		
3FG Made	N/A		
3FG Att.	N/A		
FT Made	N/A		
FT Att.	N/A		
Off. Reb.	N/A		
Def. Reb.	N/A		
Rebounds	N/A		
Assists	N/A		
Blocks	N/A		
Steals	N/A		
Minutes	2	vs. Florida	1-5-23

Stat	22-23	23-24	Career
Double Figure Pts Double Figure Rebs	-	-	-
Double Figure Rebs	-	-	-
Double-Doubles	-	-	-
5+ Assists	-	-	-
3+ Blocks	-	-	-
3 + Steals	-	-	-
Led Team in Pts	-	-	-
Led Team in Reb	-	-	-
20+ Points	-	-	-
30+ Points	-	-	-

* Most Recent

CAREER HIGHS

SEC HIGHS

NOTABLES

CAREER STATISTICS

				Field G	oals	3-Poir	nt	F-Thr	ows	F	Rebo	unds	;						Scoring	
SEASON	TEAM	GP-GS	MIN/AVG	FG-FGA	FG%	3FG-3FGA	3FG%	FT-FTA	FT%	OFF	DEF	тот	AVG	PF-FO	Α	то	BLK	STL	PTS AVG	
2022-23	Ark	9-0	17/1.9	0-0	.000	0-0	.000	0-0	.000	0	1	1	0.1	0-0	0	0	0	0	0.0	
2023-24	Ark	1-0	4/3.6	0-0	.000	0-0	.000	0-0	.000	0	0	0	0.0	0-0	1	0	0	0	0 0.0	
тоти	۹L	10-0	20/2.0	0-0	.000	0-0	.000	0-0	.000	0	1	1	0.1	0-0	1	0	0	0	0 0.0	

GAME NOTES

- Redshirted this season
- Made season debut vs. Little Rock, playing over three minutes and tallying her first career assist Appeared in nine games as a true freshman Appeared in two SEC games and two of four Postseason WNIT contests
- Played season-high five minutes at Little Rock
- Played at Fayetteville High School, coming to Arkansas as a walk-on Tabbed to All-Conference 6A West All-Defensive Team
- Northwest Arkansas Democrat Gazette Player of the Week (Feb. 2, 2022)

FASTBREAK WITH LOREN LINDSEY

Finance major

■ Grew up in Northwest Arkansas so it was always a dream to play for the Razorbacks, especially with her grandad, dad, uncle and cousins all playing football here

- Wears #21 because her grandpa did
- Favorite food is hibachi and her favorite restaurant in Fayetteville is Kobe
- Favorite movie: Hoosiers
- Has a mini lab, Sadie, and a shih-poo, Coco

#21 LINDSEY, Loren

					al			Free throws												
Opponent	Date	GS	MIN	FG-FGA	PCT	3FG-3FGA	PCT	FT-FTA	PCT	OFF	DEF	тот	AVG	PF	Α	то	BLK	STL	PTS	AVG
Little Rock	11/14/2023		03:36	0-0	.000	0-0	.000	0-0	.000	0	0	0	0.0	0	1	0	0	0	0	0.0
Totals		0	03:36	0-0	.000	0-0	.000	0-0	.000	0	0	0	0.0	0	1	0	0	0	0	0.0

Plaver Averages

Games Played	Minutes/ game	Points/ game	FG Pct	3FG Pct	FT Pct	Rebounds/ game	Assists/ game	Turnovers/ game	Assist/Turnover ratio	Steals/ game	Blocks/ game
1	3.6	0.0	0.0	0.0	0.0	0.0	1.0	0.0	1.0	0.0	0.0



Carly Keats | So. | 5-8 | G | Choctaw, Miss. (Neshoba Central HS/Jones College) 23

KEATS BENCHMARK STATS

ONE,

	Points	16	vs. Georgia	1-7-24
	FG Made	7	vs. Georgia vs. Georgia	1-7-24
	FG Att.	16	vs. Georgia	1-7-24
5	3FG Made	4	vs. Little Rock	11-14-23
EASON HIGHS	3FG Att.	10	vs. Georgia	1-7-24*
5	FT Made	4	vs. ULM	11-7-23
	FT Att.	5	vs. 1/1 SC	2-29-24*
Z	Off. Reb.	1	vs. Auburn	3-7-24*
0	Def. Reb.	4	vs. Little Rock	11-14-23
	Rebounds	4	at #10/9 LSU	1-21-24*
		4	vs. Auburn	3-7-24
5	Blocks	2	vs. UIC	12-21-23
	Steals	2	vs. 1/1 SC	2-29-24*
	Minutes	40	vs. Georgia	1-7-24
			,	
	Points	16	vs. Georgia	1-7-24
			vs. Georgia	
20	FG Att	16	vs Georgia	1-7-24
	3FG Made	4	vs. Little Rock vs. Georgia vs. ULM vs. 1/1 SC	11-14-23
Ъ	3FG Att	10	vs. Georgia	1-7-24*
\leq	FT Made	10	vs. III M	11-7-23
	FT Att	5	vs. 1/1 SC	2-29-24*
2	Off Reb	1	vs. 1/ 1 50	3-7-24*
п	Dof Pob	1	vs. Auburn vs. Little Rock	11_1/_23
-	Pohounds	4	at #10/9 LSU	1_21_24*
CAREER HIGHS	Assists		vs. Auburn	
	Blocks	2		12_21_23
•	Stoals	2	vs. UIC vs. 1/1 SC	2-29-24
	Minutos	40	vs. Georgia	1-7-24
	Minutes	40	vs. deorgia	I / <u>_</u>
	Points	16	vs. Georgia	1-7-24
	FG Made	7	vs Georgia	1-7-24
	FG Att	16	vs. Georgia vs. Georgia	1-7-24
	3FG Made	3	vs Miss State	1-11-24*
S	3FG Att	10	vs. Miss. State vs. Georgia	1-7-24
	FT Made	3	vs. 1/1 SC	2-29-24*
ຍ	FT Att.	5	vs. 1/1 SC	2-29-24
	Off Reb	1	vs. 1/1 SC	2-29-24*
	Def. Reb.		at #10/9 LSU	
SEC HIGHS	Rehounds	4	at #10/9 LSU	1-21-24
S	Assists	3	vs. Kentucky	1-25-24
	Blocks	1	at Kentucky	1-1-21
	Stoals	2	vs. 1/1 SC	2-29-24*
	Minutos	40	vs. Georgia	1-7-24
	Minutes	40	vs. deorgia	1 / 24
	Stat	2	3-24 Career	
	Double Figure P		<u>3-24 (dieei</u> 8 8	
	Double Figure R	ls John	0 0	
	Double-Double	c IED2	2 2	
'n		2		
	5+ Assists			
m	3+ Blocks 3+ Steals			
4	5+ Steals			
F	Led Team in Pts			
9	Led Team in Rel)		
4	20+ Points			
	30+ Points			
	* Most Roca	nt		

GAME NOTES

- Logged four points, two rebounds and one assist at Tulsa in the WBIT
- After missing four games due to a broken nose, made her return vs. Missouri with 11 points
- Recorded 14 points, two rebounds, three assists and two steals vs. Kentucky Made first career start, playing all 40 minutes and logging a career-high 16 points, vs. Georgia
- Tallied 31 triples and eight double digit scoring games in her first season at Arkansas JUCO transfer from Jones College, leading JC to its seventh straight region crown to punch a ticket to
 - the NJCAA DI Tournament with 9.7 points, 3.7 rebounds and 3.5 assists per game
- Named to the All-Region 23 Team at JC
- Started in 28 games as a freshman, finishing the year with 55 made 3-pointers for a 34.8 percentage Led Neshoba Central HS to an unblemished 33-0 record and a 5A State Championship in Mississippi

FASTBREAK WITH CARLY KEATS

Majoring in anthropology

- Native American part of the Mississippi Band of Choctaw Indians
- An incredible stickball player
- Sister, Cori, plays basketball at East Central and brother, Cohen, plays baseball at Rust College
- Wears #23 because Michael Jordan is her favorite player, and she compares her game to his
- Loves the energy/chemistry Arkansas has as a team

#23 KEATS, Carly

				Tota	al 👘	3-Pointe	ers	Free t	nrows	F	Rebo	und	5							
Opponent	Date	GS	MIN	FG-FGA	PCT	3FG-3FGA	PCT	FT-FTA	PCT	OFF	DEF	тот	AVG	PF	Α	то	BLK	STL	PTS	AVG
ULM	11/07/2023		18:09	0-7	.000	0-6	.000	4-5	.800	0	0	0	0.0	1	0	2	0	2	4	4.0
Murray St.	11/10/2023		12:28	3-7	.429	3-5	.600	0-0	.000	0	0	0	0.0	0	0	0	0	0	9	6.5
Little Rock	11/14/2023		24:49	5-13	.385	4-10	.400	0-0	.000	0	4	4	1.3	0	0	1	0	0	14	9.0
at Arkansas St.	11/17/2023		06:38	1-2	.500	1-2	.500	0-0	.000	0	1	1	1.3	0	1	0	0	0	3	7.5
Central Ark.	11/20/2023		11:50	0-2	.000	0-2	.000	0-0	.000	0	2	2	1.4	0	0	1	0	0	0	6.0
vs Wisconsin	11/24/2023		08:27	1-2	.500	0-1	.000	2-2	1.000	1	1	2	1.5	1	0	0	0	0	4	5.7
vs Marquette	11/25/2023		15:47	3-6	.500	3-5	.600	0-0	.000	0	0	0	1.3	1	0	2	0	0	9	6.1
at Florida St.	11/30/2023		15:17	1-5	.200	1-3	.333	0-0	.000	0	1	1	1.3	1	0	2	1	0	3	5.8
UCLA	12/03/2023		26:24	0-6	.000	0-4	.000	2-2	1.000	0	1	1	1.2	1	1	0	0	0	2	5.3
Louisiana Tech	12/07/2023		22:02	3-9	.333	2-5	.400	0-0	.000	0	2	2	1.3	0	1	0	0	1	8	5.6
ArkPine Bluff	12/10/2023		12:60	0-2	.000	0-2	.000	0-0	.000	0	0	0	1.2	0	1	0	0	0	0	5.1
Samford	12/16/2023		13:15	3-6	.500	1-3	.333	0-0	.000	0	0	0	1.1	1	0	0	0	0	7	5.3
vs Illinois	12/20/2023		10:25	1-2	.500	0-1	.000	0-1	.000	0	0	0	1.0	0	0	0	0	0	2	5.0
vs UIC	12/21/2023		15:15	1-4	.250	0-2	.000	0-0	.000	0	2	2	1.1	0	0	0	2	0	2	4.8
UIW	12/31/2023		14:57	0-1	.000	0-1	.000	0-0	.000	0	1	1	1.1	1	1	0	0	0	0	4.5
at Kentucky	01/04/2024		18:12	3-5	.600	3-5	.600	1-2	.500	0	1	1	1.1	1	0	0	1	0	10	4.8
Georgia	01/07/2024	*	40:00	7-16	.438	2-10	.200	0-0	.000	0	1	1	1.1	2	2	1	0	1	16	5.5
Mississippi St.	01/11/2024	*	36:53	4-11	.364	3-8	.375	1-1	1.000	0	0	0	1.0	4	1	3	0	0	12	5.8
at Alabama	01/14/2024	*	34:30	3-9	.333	0-5	.000	1-1	1.000	0	1	1	1.0	1	0	1	0	0	7	5.9
at LSU	01/21/2024	*	33:05	3-9	.333	2-7	.286	0-0	.000	1	3	4	1.2	1	1	0	0	0	8	6.0
Kentucky	01/25/2024	*	39:22	6-15	.400	2-5	.400	0-0	.000	1	1	2	1.2	0	3	1	0	2	14	6.4
at Missouri	01/28/2024	*	05:35	0-1	.000	0-1	.000	0-0	.000	0	1	1	1.2	1	0	0	0	0	0	6.1
Missouri	02/18/2024		25:11	4-9	.444	2-4	.500	1-1	1.000	0	1	1	1.2	0	0	1	0	0	11	6.3
at Texas A&M	02/22/2024		22:31	1-7	.143	0-3	.000	0-0	.000	0	1	1	1.2	0	1	1	0	0	2	6.1
Vanderbilt	02/25/2024		29:50	4-9	.444	2-3	.667	3-3	1.000	0	1	1	1.2	0	0	0	0	1	13	6.4
South Carolina	02/29/2024	*	35:04	4-11	.364	0-5	.000	3-5	.600	1	2	3	1.2	1	0	1	0	2	11	6.6
at Ole Miss	03/03/2024	*	34:13	1-9	.111	0-4	.000	0-0	.000	0	1	1	1.2	2	0	1	0	0	2	6.4
vs Auburn	03/07/2024	*	29:21	0-8	.000	0-5	.000	0-0	.000	1	2	3	1.3	1	4	2	0	0	0	6.2
at Tulsa	03/21/2024	*	28:07	2-10	.200	0-5	.000	0-0	.000	0	2	2	1.3	2	1	3	0	0	4	6.1
Totals		10	640:39	64-203	.315	31-122	.254	18-23	.783	5	33	38	1.3	23	18	23	4	9	177	6.1

Player Averages

Games Played	Minutes/ game	Points/ game	FG Pct	3FG Pct	FT Pct	Rebounds/ game	Assists/ game	Turnovers/ game	Assist/Turnover ratio	Steals/ game	Blocks/ game
29	22.1	6.1	31.5	25.4	78.3	1.3	0.6	0.8	0.8	0.3	0.1

* Most Recent

CAREER STATISTICS

				Field G	ioals	3-Poir	nt	F-Thr	ows	Reb	ounds				Sco	ring
SEASON	TEAM	GP-GS	MIN/AVG	FG-FGA	FG%	3FG-3FGA	3FG%	FT-FTA	FT%	OFF DEF	TOT AVG	PF-FO A	то	BLK STL	PTS	AVG
2023-24	Ark	29-10	641/22.1	64-203	.315	31-122	.254	18-23	.783	5 33	38 1.3	23-0 18	3 23	4 9	177	6.1
тот	AL	29-10	641/22.1	64-203	.315	31-122	.254	18-23	.783	5 33	38 1.3	23-0 18	3 23	49	177	6.1

HIGHS

SEASON

HIGHS

REER

8

HIGHS

SEC

ES

NOTABL





30 Maryam Dauda | R-So. | 6-4 | F | Bentonville, Ark. (Bentonville HS)

DAUDA BENCHMARK STATS

Points 22 3-21-24 at Tulsa 3-21-24 FG Made 9 at Tulsa 2-29-24 vs. 1/1 SC FG Att. 17 1-21-24 3FG Made 4 at #10/91SU **3FG Att** 12 vs. 1/1 SC 2-29-24 FT Made 6 vs. Samford 12-16-23 FT Att vs. Auburn 2-4-24* 6 Off. Reb at Alabama 1-14-24 Def. Reb. 11 vs. Miss. State 1-11-24 Rebounds 13 vs. Miss. State 1-11-24 Assists 5 at Alabama 1-14-24 **Blocks** 10 at Alabama 1-14-24 Steals 4 vs. Georgia 1-7-24 40 at Alabama 1-14-24 Minutes Points at Tulsa 3-21-24 22 FG Made 9 at Tulsa 3-21-24 FG Att. vs. 1/1 SC 2-29-24 17 **3FG Made** at #10/9 LSU 1-21-24 4 3FG Att. vs. 1/1 SC 2-29-24 12 FT Made vs. Samford 12-16-23 6 FT Att. 6 vs. Auburn 2-4-24* Off. Reb 7 at Alabama 1-14-24 Def. Reb. 11 vs. Miss. State 1-11-24 Rebounds 13 vs. Miss. State 1-11-24 Assists at Alabama 1-14-24 Blocks 10 at Alabama 1-14-24 vs. Georgia 1-7-24 Steals 4 Minutes 40 at Alabama 1-14-24 19 vs. 1/1 SC 2-29-24 Points FG Made vs. Missouri 2-18-24 8 FG Att 2-29-24 17 vs. 1/1 SC 3FG Made at #10/91SU 1 - 21 - 244 3FG Att 2-29-24 12 vs. 1/1 SC vs. Miss. State 1-11-24 FT Made 5 FT Att. 5 at Ole Miss 3-3-24* Off. Reb at Alabama 1 - 14 - 24Def. Reb 11 vs. Miss. State 1 - 11 - 24Rebounds 13 vs. Miss. State 1 - 11 - 24Assists 5 at Alabama 1 - 14 - 24Blocks 10 at Alabama 1-14-24 **Steals** vs. Georgia 1 - 7 - 244 Minutes 40 at Alabama 1 - 14 - 2423-24 Career 22-23 Stat Double Figure Pts 4 17 5 3 21 Double Figure Rebs 53 Double-Doubles 5+ Assists 1 3+ Blocks 1 10 11 10+ Blocks 1 3 5 4 3 3+ Steals Led Team in Pts 5 4 Led Team in Reb

GAME NOTES

Scored a career-high 22 points w/ nine rebounds & one block at Tulsa in the WBIT

Tallied 12 rebounds and a school record 10 blocks (previously held by Robyn Irwin since 1987) with eight points, five assists, two steals and no fouls committed at Alabama

- Registered her first career double-double w/ 17 points and 13 rebounds against Mississippi State
- Came up with first career buzzer beater vs. Illinois, finishing that game with nine points & two blocks
- Registered 17 double-digit scoring games, 16 with 6+ rebounds and 23 with 2+ blocks

Sits third in blocks/gm (2.3), 13th in offensive rebounds/gm (2.4) & 17th rebounds/gm (6.3) in the league, as well as 19th in total blocks in the NCAA w/ 74. Her 2.8 blocks/gm in SEC play led the league No. 3 on the individual season block list at Arkansas

- A member of the SEC Basketball Leadership Council

Appeared in 35 games off the bench as a redshirt freshman last season after recovering from an ACL injury

The 13th-ranked player and top-ranked post player in the ESPN HoopGurlz 2021 recruiting rankings,

as well as a consensus five-star prospect and McDonald's All-American FASTBREAK WITH MARYAM DAUDA

Maioring in international business

- Born in Nigeria and moved to the U.S. when she was 12
- Father played professional basketball in Belgium, and he has been huge in developing her game
- Favorite pair of shoes: Air Jordan 11 'Cool Grey'
- Favorite TV show: Gilmore Girls
- Favorite thing about playing in the SEC is playing against the best of the best

#30 DAUDA, Marvam

				Tota	d	3-Point	ers	Free t	irows		Rebo	ounds								
Opponent	Date	GS	MIN	FG-FGA	PCT	3FG-3FGA	PCT	FT-FTA	PCT	OFF	DEF	тот	AVG	PF	Α	то	BLK	STL	PTS	AV
ULM	11/07/2023	*	27:08	1-5	.200	0-3	.000	2-4	.500	2	5	7	7.0	3	0	5	2	0	4	4.
Murray St.	11/10/2023	*	21:54	1-2	.500	1-1	1.000	0-0	.000	1	7	8	7.5	3	0	1	1	0	3	3.
Little Rock	11/14/2023	*	22:03	6-9	.667	1-1	1.000	2-2	1.000	2	5	7	7.3	1	0	2	0	0	15	7
at Arkansas St	11/17/2023	*	27:04	4-9	.444	3-6	.500	0-0	.000	3	6	9	7.8	3	2	1	2	0	11	8
Central Ark.	11/20/2023	*	30:13	4-11	.364	3-6	.500	3-6	.500	2	6	8	7.8	3	1	1	0	3	14	9
vs Wisconsin	11/24/2023	*	31:20	2-4	.500	0-1	.000	0-0	.000	6	5	11	8.3	4	3	2	3	2	4	8
vs Marquette	11/25/2023	*	19:42	0-1	.000	0-1	.000	2-2	1.000	0	4	4	7.7	2	1	0	1	0	2	7
at Florida St.	11/30/2023	*	29:23	3-9	.333	0-3	.000	0-1	.000	2	4	6	7.5	4	0	0	2	0	6	7
UCLA	12/03/2023	*	28:50	5-9	.556	2-3	.667	2-2	1.000	1	1	2	6.9	3	2	0	2	1	14	8
Louisiana Tech	12/07/2023	*	17:35	3-4	.750	0-0	.000	3-4	.750	1	2	3	6.5	1	0	1	2	0	9	8
ArkPine Bluff	12/10/2023	*	29:42	2-7	.286	0-1	.000	2-2	1.000	2	2	4	6.3	3	0	3	3	0	6	8
Samford	12/16/2023	*	36:46	2-5	.400	1-2	.500	6-6	1.000	5	4	9	6.5	2	0	4	3	1	11	8
vs Illinois	12/20/2023		26:03	4-5	.800	0-0	.000	1-2	.500	1	3	4	6.3	4	0	3	2	0	9	8
vs UIC	12/21/2023	*	32:23	1-2	.500	0-1	.000	1-2	.500	1	7	8	6.4	4	3	0	2	0	3	7
UIW	12/31/2023		31:32	4-9	.444	0-1	.000	5-5	1.000	1	4	5	6.3	1	1	0	4	0	13	8
at Kentucky	01/04/2024		16:52	2-5	.400	0-1	.000	0-0	.000	2	1	3	6.1	5	1	2	1	1	4	8
Georgia	01/07/2024		33:49	2-10	.200	0-0	.000	4-4	1.000	6	5	11	6.4	2	1	2	2	4	8	8
Mississippi St.	01/11/2024	-	37:35	6-10	.600	0-4	.000	5-5	1.000	2	11	13	6.8	2	2	3	3	1	17	8
at Alabama	01/14/2024	-	40:00	3-7	.429	0-0	.000	2-4	.500	7	5	12	7.1	0	5	3	10	2	8	8
at LSU	01/21/2024		33:08	5-12	.417	4-11	.364	2-2	1.000	0	4	4	6.9	3	0	1	4	1	16	8
Kentucky	01/25/2024		23:42	7-12	.583	1-4	.250	1-2	.500	6	1	7	6.9	4	2	1	2	0	16	9
at Missouri	01/28/2024		29:05	3-7	.429	1-1	1.000	0-0	.000	1	3	4	6.8	4	2	4	4	1	7	9
Alabama	02/01/2024		31:57	3-7	.429	2-5	.400	2-2	1.000	3	1	4	6.7	3	4	3	3	0	10	9
Auburn	02/04/2024	-	31:14	4-8	.500	0-1	.000	4-6	.667	5	6	11	6.8	4	0	3	4	0	12	9
at Florida	02/08/2024		29:33	1-4	.250	1-1	1.000	2-2	1.000	2	7	9	6.9	3	0	4	1	0	5	9
at Tennessee	02/12/2024	-	26:17	4-13	.308	2-9	.222	0-1	.000	1	4	5	6.8	4	2	1	0	0	10	9
Missouri	02/18/2024		35:45	8-12	.667	0-0	.000	2-3	.667	2	3	5	6.8	3	4	3	2	1	18	9
at Texas A&M	02/22/2024		34:18	7-12	.583	2-3	.667	1-1	1.000	4	2	6	6.8	4	2	2	2	3	17	9
Vanderbilt	02/25/2024		27:18	1-6	.167	1-4	.250	0-0	.000	2	2	4	6.7	4	0	6	1	1	3	9
South Carolina	02/29/2024		31:14	7-17	.412	3-12	.250	2-2	1.000	0	1	1	6.5	1	0	2	3	1	19	9
at Ole Miss	03/03/2024		21:50	4-11	.364	0-3	.000	3-5	.600	1	1	2	6.3	3	1	0	2	0	11	9
vs Auburn	03/07/2024		18:47	3-6	.500	0-1	.000	0-0	.000	1	3	4	6.3	4	1	1	0	0	6	9
at Tulsa	03/21/2024		32:38	9-16	.563	1-1	1.000	3-5	.600	4	5	9	6.3	2	1	3	1	1	22	10
Totals			946:41	121-266	.455	29-91	.319	62-82	.756	79	130	209	6.3		41		74	24	333	
Player Ave		oints	5/	. 3FG		Reboun	ds/	Assists	Tu	rnov	ers/	Δο	sist/	Fure	074	er	Ste	als/	Blo	ocks
		ame	FG Pc	t Pct	FT Pct	game	•	game		gam				tio			ga	,		ame
33	28.7	10	.1 45.5	5 31.9	75.6	1	6.3	1.	2		2.0				(0.6		0.7		2

* Most Recent

20+ Points

30+ Points

CAREER STATISTICS

1

1

				Field G	oals	3-Poir	nt	F-Thre	ows		Rebo	unds							Sco	ring
SEASON	TEAM	GP-GS	MIN/AVG	FG-FGA	FG%	3FG-3FGA	3FG%	FT-FTA	FT%	OFF	DEF	тот	AVG	PF-FO	Α	то	BLK	STL	PTS	AVG
2022-23	Ark	35-0	386/11.0	47-112	.420	6-24	.250	23-31	.742	45	49	94	2.7	64-0	23	42	22	11	123	3.5
2023-24	Ark	33-33	947/28.7	121-266	.455	29-91	.319	62-82	.756	79	130	209	6.3	96-1	41	67	74	24	333	10.1
тот	AL	68-33	1333/19.6	168-378	.444	35-115	.304	85-113	.752	124	179	303	4.5	160-1	64	109	96	35	456	6.7



34 Jenna Lawrence | Fr. | 6-3 | F | Farmington, Ark. (Farmington HS)

3-7-24

3-7-24

3-7-24

3-21-24*

3-21-24*

12-7-23

12-7-23

3-21-24

3-21-24

3-21-24*

3-21-24*

1-28-24*

3-7-24

3-7-24

3-7-24

3-7-24

3-21-24*

3-21-24*

12-7-23

12-7-23

3-21-24

3-21-24

<u>3-21-24*</u> 3-21-24*

1-28-24*

2-29-24*

2-29-24*

1-21-24

2-29-24

1-21-24

1-14-24

3-3-24*

2-29-24

2-29-24

1-25-24*

1-28-24*

1 - 28 - 24

3-3-24

2-12-24*

3-7-24

3-21-24*

3-21-24*

LAWRENCE BENCHMARK STATS

13

4

6

8

2

35

13

5

6

8

2

35

24

1

1

vs. Auburn

vs. Auburn

vs. Auburn

vs. LA Tech

vs. LA Tech

at Tulsa

at Missouri

vs. Auburn

vs. Auburn

vs. Auburn

vs. Auburn

vs. LA Tech

vs. LA Tech

at Tulsa

at Missouri

vs. Auburn

vs. 1/1 SC

vs. 1/1 SC

vs. 1/1 SC

at #10/9 LSU

at #10/9 LSU

at Tennessee

at Alabama

at Ole Miss

vs. 1/1 SC

vs. 1/1 SC

at Missouri

at Missouri

at Ole Miss

2

1

1

23-24 Career

vs Kentucky

GAME NOTES

- Coming off career-high eight rebounds in start at Tulsa in the WBIT
- Scored career high 13 points w/ five rebounds & one block in first career start vs. Auburn at the SECT
- Registered six points and a team–leading six rebounds in career–high 21 minutes vs. No. 1/1 SC
 Logged first career double–digit scoring game vs. LA Tech, tallying 10 points off 3–of–4 shooting
 - Logged first career double-digit scoring game vs. LA Tech, tallying 10 points off 3-of-4 shooting Splashed in 13 3-pointers in 42 attempts with 10 total blocks
- Splashed in 13 3-pointers in 42 attempts with 10 total blocks
 Four-star prospect, No. 61 player in the country, according to 2023 HoopGurlz Recruiting Rankings
 A proven winner, coming off leading Farmington HS to the 4A girls state championship and being
- named MVP, as the Cardinals finished the season on a 26-game winning streak and ended 36-1
- Averaged 18.7 points, 7.1 rebounds & 1.5 blocks per game, while knocking down 99 3-pointers, as a senior
- Tabbed Arkansas Democrat Gazette Player of the Year this past season
- Eclipsed 2,000 career points and 1,000 career rebounds in high school

FASTBREAK WITH JENNA LAWRENCE ■ Wears #34 because it was her mom's number

- Wears #34 because it was her mom's number
- Calls Farmington home now but wants everyone to know her roots are in Melbourne, Arkansas
- Loves being so close to home so her family and friends can watch her play all of the time
- Her parents are her biggest inspiration
- Was a talented softball player who could pitch and hit homers

Greatest strength is shooting but also is a great defender, can block shots and has good coordination for her size

#34 LAWRENCE, Jenna

				Tot	al	3-Point	ers	Free th	rows	I	Rebo	unds	5							
Opponent	Date	GS	MIN	FG-FGA	PCT	3FG-3FGA	PCT	FT-FTA	РСТ	OFF	DEF	тот	AVG	PF	Α	то	BLK	STL	PTS	AVG
Murray St.	11/10/2023		08:20	0-3	.000	0-2	.000	0-0	.000	0	1	1	1.0	0	0	1	1	1	0	0.0
Little Rock	11/14/2023		08:00	1-3	.333	0-2	.000	1-2	.500	2	1	3	2.0	1	1	0	1	0	3	1.5
Central Ark.	11/20/2023		05:02	0-1	.000	0-1	.000	0-0	.000	1	0	1	1.7	1	0	0	0	0	0	1.0
vs Marquette	11/25/2023		05:11	0-0	.000	0-0	.000	0-0	.000	0	0	0	1.3	0	0	0	0	0	0	0.8
UCLA	12/03/2023		07:39	0-0	.000	0-0	.000	0-0	.000	0	0	0	1.0	0	0	1	1	2	0	0.6
Louisiana Tech	12/07/2023		11:59	3-4	.750	1-2	.500	3-4	.750	0	1	1	1.0	3	0	0	0	0	10	2.2
Samford	12/16/2023		08:37	1-2	.500	1-2	.500	0-0	.000	2	3	5	1.6	0	0	0	0	0	3	2.3
vs Illinois	12/20/2023		12:45	1-1	1.000	0-0	.000	0-0	.000	0	2	2	1.6	1	0	0	1	1	2	2.3
vs UIC	12/21/2023		09:45	1-2	.500	1-1	1.000	0-0	.000	0	1	1	1.6	3	0	0	1	0	3	2.3
UIW	12/31/2023		14:10	0-1	.000	0-1	.000	0-0	.000	0	2	2	1.6	2	0	0	0	0	0	2.1
at Kentucky	01/04/2024		04:37	0-1	.000	0-1	.000	0-0	.000	0	2	2	1.6	0	0	2	0	0	0	1.9
Georgia	01/07/2024		03:38	0-1	.000	0-1	.000	0-0	.000	0	0	0	1.5	0	0	0	0	0	0	1.8
Mississippi St.	01/11/2024		06:31	2-3	.667	2-3	.667	0-0	.000	1	1	2	1.5	0	1	0	1	0	6	2.1
at Alabama	01/14/2024		05:20	1-1	1.000	0-0	.000	1-2	.500	1	3	4	1.7	0	0	0	0	0	3	2.1
at LSU	01/21/2024		17:36	1-5	.200	1-5	.200	0-0	.000	0	3	3	1.8	1	0	0	0	0	3	2.2
Kentucky	01/25/2024		14:39	1-3	.333	0-2	.000	0-0	.000	1	4	5	2.0	2	1	1	1	0	2	2.2
at Missouri	01/28/2024		08:39	1-1	1.000	1-1	1.000	0-0	.000	1	2	3	2.1	2	0	0	1	2	3	2.2
Alabama	02/01/2024		01:17	0-0	.000	0-0	.000	0-0	.000	0	0	0	1.9	1	0	1	0	0	0	2.1
at Tennessee	02/12/2024		11:01	1-3	.333	1-3	.333	0-0	.000	1	1	2	1.9	2	0	0	0	0	3	2.2
Vanderbilt	02/25/2024		02:41	0-0	.000	0-0	.000	0-0	.000	0	1	1	1.9	0	0	0	0	0	0	2.1
South Carolina	02/29/2024		20:47	2-3	.667	2-3	.667	0-0	.000	1	5	6	2.1	1	0	0	0	0	6	2.2
at Ole Miss	03/03/2024		24:16	0-1	.000	0-0	.000	0-0	.000	1	3	4	2.2	0	0	0	0	0	0	2.1
vs Auburn	03/07/2024	*	34:51	5-7	.714	3-5	.600	0-0	.000	1	4	5	2.3	1	1	2	1	0	13	2.6
at Tulsa	03/21/2024	*	31:36	0-7	.000	0-7	.000	0-0	.000	2	6	8	2.5	4	1	2	1	1	0	2.5
Totals		2	278:58	21-53	.396	13-42	.310	5-8	.625	15	46	61	2.5	25	5	10	10	7	60	2.5

Player Averages

Flayer P	werayes										
Games Played	Minutes/ game	Points/ game	FG Pct	3FG Pct	FT Pct	Rebounds/ game	Assists/ game	Turnovers/ game	Assist/Turnover ratio	Steals/ game	Blocks/ game
24	11.6	2.5	39.6	31.0	62.5	2.5	0.2	0.4	0.5	0.3	0.4

30+ Points
* Most Recent

20+ Points

ONE

Points

FG Att.

3FG Att

FT Made

Off. Reb

Def. Reb.

Assists

Blocks

Steals

Points

FG Att.

FG Made

3FG Made

3FG Att.

FT Made

Off. Reb.

Def. Reb.

Assists

Blocks

Steals

Minutes

Points

FG Att.

FG Made

3FG Made

3FG Att.

FT Made

Off. Reb.

Def. Reb

Assists

Blocks

Steals

Stat Double Figure Pts

Minutes

Double Figure Rebs

Double-Doubles

Led Team in Reb

5+ Assists

3+ Blocks 3+ Steals Led Team in Pts

Rebounds

FT Att.

Rebounds

FT Att.

Minutes

Rebounds

FT Att.

HIGHS

SEASON

L D

Ī

CAREER

HOIH

SEC

ų

NOTABL

FG Made

3FG Made

CAREER STATISTICS

			Field G	Goals	3-Poii	nt	F-Thr	ows		Rebo	unds	5						Sco	ring
SEASON TEAI	4 GP-GS	MIN/AVG	FG-FGA	FG%	3FG-3FGA	3FG%	FT-FTA	FT%	OFF	DEF	тот	AVG	PF-FO	A	то	BLK	STL	PTS	AVG
2023-24 Ark	24-2	279/11.6	21-53	.396	13-42	.310	5-8	.625	15	46	61	2.5	25-0	5	10	10	7	60	2.5
TOTAL	24-2	279/11.6	21-53	.396	13-42	.310	5-8	.625	15	46	61	2.5	25-0	5	10	10	7	60	2.5





Makayla Daniels | Gr. | 5-8 | G | Frederick, Md. (Frederick HS) 43

DANIELS BENCHMARK STATS

	DANIEL	эр	ENC	пма		JIAI	2	R
SEASON HIGHS	Points FG Made FG Att. 3FG Made 3FG Att. FT Made FT Att. Off. Reb. Def. Reb. Def. Reb. Rebounds Assists Blocks Steals Minutes	8 15 5 10 6 10 4 6 8 7 1 5	a v a v v v a v v v v v v v v v v v v v	It Florid s. Geor s. Aubu t Texas s. Wisc s. Aubu s. Aubu s. Kent t Tenne s. Geor	la ucky la gia Irn A&M onsin Irn onsin ucky 2ssee gia	1- 2 1 2- 11 3 11 1- 2-	-8-24 -7-24 22-24 -24-23 -7-24 -24-23 25-24 12-24 1-7-24	$\begin{array}{cccccccccccccccccccccccccccccccccccc$
CAREER HIGHS	Points FG Made FG Att. 3FG Made 3FG Att. FT Made FT Att. Off. Reb. Rebounds Assists Blocks Steals Minutes	11 23 6 11 8 10 5 11 14 7 2 6	a v v v v v a a v v v v v v v v v v v v	t Vande t Vande s. Oral s. Texa: s. Aubu t Vande s. Misso s. Misso s. Kenti s. SFA s. UCA	erbilt Roberts 2 / 1 SC s Tech rn erbilt Duri Duri ucky	2 5 11 3 3- 2 2 1- 3- 1- 3- 12	2-9-23 -14-19 -3-23* 24-23* -4-24* 1-6-22 3-3-22 3-3-22 3-3-22 25-24* 20-23* -18-21	L ■ L Serve Serve M H M W M 0 M 0
SEC HIGHS	Points FG Made FG Att. 3FG Made 3FG Att. FT Made FT Att. Off. Reb. Def. Reb. Def. Reb. Rebounds Assists Blocks Steals Minutes	11 23 5 11 8 10 5 11 14 7 2 5	a a v v v v a a v v v v v v v v v v v v	t Vande t Vande t Florid s. No. 1 s. Misso s. Aubu t Vande s. Misso s. Misso s. Kenti s. Texas s. Geor	erbilt a a buri crn erbilt buri buri buri buri ucky s A&M gia	2 3 3 2 2 1 1 2 1	2-9-23 -8-24* -2-23* -4-24* 1-6-22 3-3-22 3-3-22 -25-24 -26-23 -7-24*	<u>}</u>
NOTABLES	Stat Double Figure P Double Figure R Double-Double 5+ Assists 3+ Steals Led Team in Ret 20+ Points 30+ Points	ts iebs s	19-20 12 - 3 - 5 3 - 2 -	20-21 19 - 2 - 4 1 1 1 -	21-22 19 1 7 - 1 8 7 5 2	22-23 27 - 3 - 10 5 3 5 1	23-24 23 - 4 - 7 7 3 4 -	Career 100 1 19 - 27 24 14 17 3

GAME NOTES

Recorded 14 points for her 100th career double-digit scoring game in her final collegiate game at Tulsa in the WBIT

It is an the WBI
Registered season-high 26 points off 8-12 from field, 5-of-6 from 3-point & 5-of-5 from line at Florida
Named to the Fort Myers Tip-Off All-Tournament Team
Broke career starts (155), games played (155) and minutes records (4,592) at Arkansas
In SEC, third in minutes/gm (34.1) and ninth in 3-pointers/gm (1.7)
Among active SEC players, has second most steals (245), third most points (1,859), which is also No.
5 all-time in school history, third most assists (400), as well as 15th most rebounds (567) in her career
Alea third in fract the place there are there there there there is a second most steals (240).

Also third in steals, fourth in free throw attempts (590), fifth in free throws made (447), sixth in 3–pointers made (236) & defensive rebounds (427), ninth in assists & 24th in rebounds in school history

One of 17 in the country to start in every game available for with 100+ starts, fourth most Won 97 games as a Hog

Earned a spot on the All-SEC Preseason Second Team (second straight year), as voted by the league's coaches

FASTBREAK WITH MAKAYLA DANIELS

Graduated college in three years

Lived in Japan for seven years, as well as Arizona, North Carolina and Maryland, as both her parents served in the military

- Her parents come to every single game (live in Maryland) & have only missed a few over the past five years Wears #43 because 4+3=7 and 7 is her favorite number
- One of the most interesting things about her is she loves piercings

#43 DANIELS, Makayla

				Tota		3-Pointe		Free th			Rebo									
Opponent	Date	GS	MIN	FG-FGA		3FG-3FGA	РСТ	FT-FTA	РСТ	OFF	DEF	тот	AVG	PF			BLK	STL	PTS	AVG
ULM	11/07/2023	*	33:27	7-11	.636	3-5	.600	0-0	.000	2	0	2	2.0	4	1	0	0	2	17	17.0
Murray St.	11/10/2023	*	30:30	6-12	.500	1-5	.200	2-2	1.000	1	5	6	4.0	4	1	1	0	0	15	16.0
Little Rock	11/14/2023	*	20:02	1-1	1.000	0-0	.000	1-2	.500	1	4	5	4.3	2	3	0	0	2	3	11.7
at Arkansas St.	11/17/2023	*	36:03	3-9	.333	2-7	.286	0-0	.000	0	4	4	4.3	1	2	1	0	1	8	10.8
Central Ark.	11/20/2023	*	32:54	3-6	.500	1-4	.250	4-7	.571	2	1	3	4.0	3	4	3	0	2	11	10.8
vs Wisconsin	11/24/2023	*	38:22	7-15	.467	5-10	.500	3-6	.500	4	4	8	4.7	3	3	4	1	2	22	
vs Marquette	11/25/2023	*	28:49	1-5	.200	1-2	.500	0-0	.000	2	3	5	4.7	4	6	4	0	1	3	11.3
at Florida St.	11/30/2023	*	34:00	4-10	.400	1-3	.333	1-2	.500	2	4	6	4.9	2	2	1	0	2	10	11.1
UCLA	12/03/2023	*	33:00	3-10	.300	1-5	.200	3-6	.500	1	2	3	4.7	3	2	1	0	3	10	11.0
Louisiana Tech	12/07/2023	*	25:52	3-4	.750	1-2	.500	5-6	.833	0	6	6	4.8	0	7	1	0	3	12	11.1
ArkPine Bluff	12/10/2023	*	39:05	6-9	.667	2-4	.500	2-4	.500	0	4	4	4.7	1	4	2	0	3	16	11.5
Samford	12/16/2023	*	34:33	5-13	.385	3-8	.375	1-3	.333	1	2	3	4.6	3	2	5	0	3	14	11.8
vs Illinois	12/20/2023	*	36:24	2-7	.286	0-5	.000	1-2	.500	1	2	3	4.5	2	4	0	0	1	5	11.2
vs UIC	12/21/2023	*	26:53	1-5	.200	0-2	.000	0-0	.000	1	1	2	4.3	4	0	4	0	1	2	10.6
UIW	12/31/2023	*	34:39	2-4	.500	2-4	.500	2-4	.500	1	4	5	4.3	4	1	1	1	3	8	10.4
at Kentucky	01/04/2024	*	37:38	1-7	.143	0-4	.000	2-4	.500	1	1	2	4.2	4	2	1	0	0	4	10.0
Georgia	01/07/2024	*	34:45	7-15	.467	5-10	.500	5-7	.714	1	6	7	4.4	3	3	1	1	5	24	10.8
Mississippi St.	01/11/2024	*	37:51	1-10	.100	1-7	.143	3-4	.750	2	4	6	4.4	2	1	0	1	2	6	10.6
at Alabama	01/14/2024	*	25:44	6-10	.600	3-5	.600	1-1	1.000	2	1	3	4.4	4	0	0	0	0	16	10.8
at LSU	01/21/2024	*	34:16	3-11	.273	2-8	.250	5-5	1.000	3	3	6	4.5	1	3	3	0	0	13	11.0
Kentucky	01/25/2024	*	38:56	7-15	.467	3-6	.500	5-6	.833	0	6	6	4.5	2	7	1	1	4	22	11.5
at Missouri	01/28/2024	*	40:00	4-12	.333	1-6	.167	4-4	1.000	2	1	3	4.5	2	1	1	1	2	13	11.5
Alabama	02/01/2024	*	37:23	4-8	.500	2-5	.400	1-1	1.000	0	1	1	4.3	3	5	1	1	0	11	11.5
Auburn	02/04/2024	*	35:56	4-12	.333	1-5	.200	6-10	.600	3	3	6	4.4	2	2	3	0	0	15	11.7
at Florida	02/08/2024	*	37:21	8-12	.667	5-6	.833	5-5	1.000	1	2	3	4.3	3	3	1	0	2	26	12.2
at Tennessee	02/12/2024	*	38:10	3-12	.250	2-4	.500	0-0	.000	1	5	6	4.4	1	1	4	1	2	8	12.1
Missouri	02/18/2024	*	31:48	5-11	.455	0-2	.000	4-5	.800	1	5	6	4.4	2	2	2	0	1	14	12.1
at Texas A&M	02/22/2024	*	38:31	4-10	.400	2-6	.333	5-10	.500	2	5	7	4.5	2	3	1	0	0	15	12.3
Vanderbilt	02/25/2024	*	27:10	2-5	.400	1-4	.250	0-0	.000	0	1	1	4.4	4	2	1	0	1	5	12.0
South Carolina	02/29/2024	*	34:40	4-10	.400	2-7	.286	0-0	.000	1	3	4	4.4	1	3	1	0	1	10	11.9
at Ole Miss	03/03/2024	*	38:21	4-14	.286	1-4	.250	2-2	1.000	1	1	2	4.3	3	3	2	0	2	11	11.9
vs Auburn	03/07/2024	*	37:09	3-12	.250	2-5	.400	5-9	.556	0	6	6	4.4	3	1	4	0	2	13	11.9
at Tulsa	03/21/2024	*	34:22	5-12	.417	1-4	.250	3-6	.500	0	2	2	4.3	4	2	1	0	0	14	
Totals		33	1124:32	129-319	.404	57-164	.348	81-123	.659	40	102	142	4.3	86	86	56	8	53	396	12.0

Rebounds/

aa

Turnovers/

ga

Assist/Turnover

ratio

Steals/

ga

Blocks/

ga

Assists/

game

* Most Recent

CAREER STATISTICS

				Field Go	als	3-Poi	nt	F-Thro	ws		Rebo	unds							Scor	ring
SEASON	TEAM	GP-GS	MIN/AVG	FG-FGA	FG%	3FG-3FGA	3FG%	FT-FTA	FT%	OFF	DEF	тот	AVG	PF-FO	Α	то	BLK	STL	PTS	AVG
2019-20	Ark	32-32	720/22.5	107-216	.495	25-56	.446	60-77	.779	7	48	55	1.7	67-1	77	44	2	45	299	9.3
2020-21	Ark	28-28	801/28.6	101-256	.395	44-120	.367	78-97	.804	9	74	83	3.0	75-2	61	43	4	41	324	11.6
2021-22	Ark	28-28	845/30.2	126-307	.410	40-136	.294	99-125	.792	51	98	149	5.3	74-1	78	42	4	50	391	14.0
2022-23	Ark	34-34	1102/32.4	125-350	.357	70-207	.338	129-168	.768	33	105	138	4.1	90-1	98	71	11	56	449	13.2
2023-24	Ark	33-33	1125/34.1	129-319	.404	57-164	.348	81-123	.659	40	102	142	4.3	86-0	86	56	8	53	396	12.0
тоти	AL	155-155	4592/29.6	588-1448	.406	236-683	.346	447-590	.758	140	427	567	3.7	392-5	400	256	29	245	1859	12.0

Minutes/

game

Points/

game

12.0 40.4 34.8 65.9

FG Pct 3FG Pct FT Pct

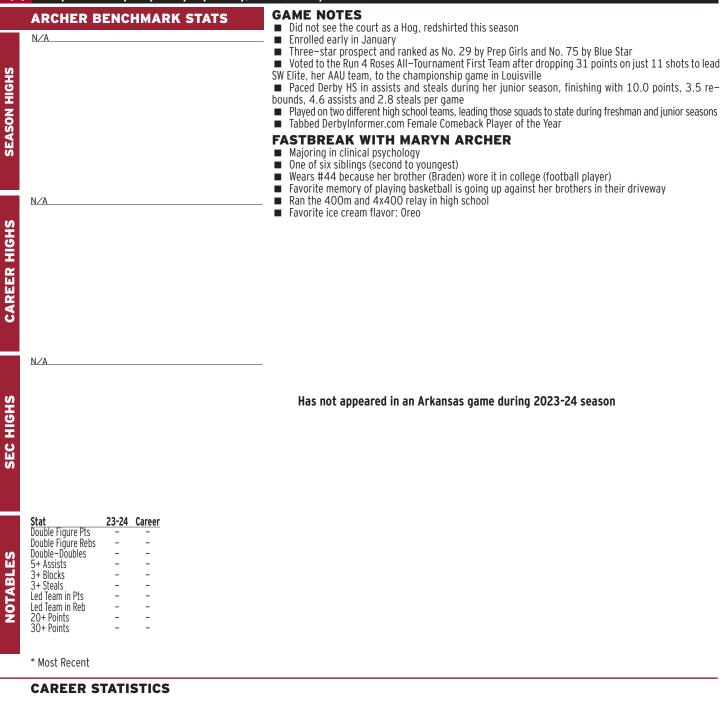
Games

Played





44 Maryn Archer | Fr. | 5-8 | G | Derby, Kan. (Derby HS)







Emrie Ellis | Jr. | 6-3 | F | Vanoss, Okla. (Vanoss HS) 55

ELLIS BENCHMARK STATS

SEASON HIGHS

CAREER HIGHS

SEC HIGHS

NOTABLES

Points 6 at A-State 11-17-2 EG Made 2 vs. Kentucky 1-25-24 EG Att. 3 vs. Auburn 3-7-24 3FG Made 2 at A-State 11-17-26 3FG Made 2 at A-State 11-17-26 3FG Made 2 at A-State 11-17-26 3FG Att. 2 at #10/91SU 1-21-26 FT Made 2 vs. Vanderbilt 2-25-22 Off. Reb. 2 vs. 1/1 SC 2-29-22 Def. Reb. 5 vs. Auburn 3-7-22	1* 1* 13 1*
FG Att. 3 vs. Auburn 3-7-24 3FG Made 2 at A-State 11-17-2 3FG Att. 2 at #10/91SU 1-21-2. FT Made 2 vs. Vanderbilt 2-25-2.4 FT Att. 2 vs. Vanderbilt 2-25-2.4 Off. Reb. 2 vs. 1/1 SC 2-29-2 Def Reb. 5 vs. Auburn 3-7-2	1* 3 1*
3FG Made 2 at A-State 11-17-2 3FG Att. 2 at #10/91SU 1-21-2. FT Made 2 vs. Vanderbilt 2-25-2. FT Att. 2 vs. Vanderbilt 2-25-2. Off. Reb. 2 vs. 1/1 SC 2-29-2. Def Reb. 5 vs. Auburn 3-7-2.	<u>3</u> 1*
3FG Made 2 at A-State 11-17-2 3FG Att. 2 at #10/91SU 1-21-2. FT Made 2 vs. Vanderbilt 2-25-2. FT Att. 2 vs. Vanderbilt 2-25-2. Off. Reb. 2 vs. 1/1 SC 2-29-2. Def Reb. 5 vs. Auburn 3-7-2.	<u>3</u> 1*
ET Made 2 vs. Vanderbilt 2-25-24 FT Att. 2 vs. Vanderbilt 2-25-24 Off. Reb. 2 vs. 1/1 SC 2-29-24 Def. Reb. 5 vs. Auburn 3-7-24	<u>1*</u> 1*
ET Made 2 vs. Vanderbilt 2-25-24 FT Att. 2 vs. Vanderbilt 2-25-24 Off. Reb. 2 vs. 1/1 SC 2-29-24 Def. Reb. 5 vs. Auburn 3-7-24	1*
FT Att. 2 vs. Vanderbilt 2-25-24 Off. Reb. 2 vs. 1/1 SC 2-29-2 Def. Reb. 5 vs. Auburn 3-7-2	
Off. Reb. 2 vs. 1/1 SC 2-29-2 Def. Reb. 5 vs. Auburn 3-7-2	1*
Def Reb 5 vs Auburn 3–7–2	4
	4
Rebounds 5 vs. Auburn 3-7-2	4
Assists 1 vs. Auburn 3–7–24	1*
Blocks 3 at Tennessee 2-12-24	
Steals 1 at Tulsa 3-21-24	
Minutes 21 vs. Auburn 3-7-2	
Minutes ZI VS. Auburn ST Z	-
Deinte 11 vie Autorie 2,10,2	2
Points 11 vs. Auburn 2–10–2	
EG Made 4 vs. Auburn 2–10–2	
FG Att. 7 vs. Auburn 2-10-22	
3FG Made 2 at A-State 11-17-2	
<u>3FG Att. 3 vs. 1/1 SC 1-17-22</u>	
ET Made 3 vs. Auburn 2–10–2	
<u>FT Att. 4 vs. Auburn 2–10–2</u>	
Off. Reb. 3 at Vanderbilt 2–9–23	<u>}*</u>
Def. Reb. 5 vs. Auburn 3–7–24	
Rebounds 8 at Missouri 2–13–2	
Assists 2 at Vanderbilt 1–6–22)*
Blocks 5 vs. UAPB 11-12-2	1
Steals 1 at Tulsa 3-21-24	
Minutes 27 vs. Auburn 2–10–2	2
Points 11 vs. Auburn 2–10–2	
FG Made 4 vs. Auburn 2–10–2	
FG Att. 7 vs. Auburn 2–10–22)*
3FG Made 1 vs. Kentucky 1–25–24	*
3FG Att. 3 vs. 1/1 SC 1-17-2	2
FT Made 3 vs. Auburn 2–10–2	2
FT Att. 4 vs. Auburn 2–10–2	2
Off. Reb. 3 at Vanderbilt 2-9-23	}*
Def. Reb. 5 at Missouri 2–13–2	2
Rebounds 8 at Missouri 2–13–2	2
Assists 2 vs. Vanderbilt 1–6–22	*
Blocks 3 at Tennessee 2–12–2	
Steals 1 at Ole Miss 3-3-24	*
Minutes 27 vs. Auburn 2–10–2	2
Stat 21-22 22-23 23-24 Career	
Double Figure Pts 1 1	
Double Figure Rebs – – – – –	
Double-Doubles – – – – –	
5+ Assists 3+ Blocks 2 - 2 4	
3+ Steals	

GAME NOTES

- Coming off two points, three rebounds & one steal in 11 minutes off bench at Tulsa in WBIT
- Was out eight total games this season dealing w/ Tommy John, a rare basketball injury in her elbow Logged six points going 2–of–2 from 3–point at Arkansas State, which provided a huge spark
- Coach Neighbors regularly credits how tough of a player she is Played 28 games off the bench last season
- Recorded a season-high seven points with two blocks against Texas A&M last season Blocked five shots against UAPB in 2021, the most by a freshman Razorback since 2014
- Best career performance came against Auburn, tallying 11 points and five boards as a freshman
- Led the state of Oklahoma in rebounds and blocks in 2018

FASTBREAK WITH EMRIE ELLIS

- Majoring in recreation and sport management
- Wears #55 because it was her dad's number
- Chose Arkansas because of Coach Neighbors' style of play Favorite type of food is Mexican and favorite place to eat in Fayetteville is Mojitos
- Started playing basketball when she was four and quit to play softball but quickly came back to it after realizing it was her favorite sport to play
- Would tell people she wanted to be a nurse when she grew up

#55 ELLIS, Emrie

-				Tot	al	3-Point	ers	Free t	hrows	1	Rebo	unds	5							
Opponent	Date	GS	MIN	FG-FGA	PCT	3FG-3FGA	PCT	FT-FTA	PCT	OFF	DEF	тот	AVG	PF	A	то	BLK	STL	PTS	AVG
Little Rock	11/14/2023		05:35	1-3	.333	0-1	.000	0-0	.000	0	4	4	4.0	1	0	0	0	0	2	2.0
at Arkansas St.	11/17/2023		12:56	2-2	1.000	2-2	1.000	0-0	.000	0	0	0	2.0	4	1	0	0	0	6	4.0
Central Ark.	11/20/2023		09:47	0-0	.000	0-0	.000	2-2	1.000	1	1	2	2.0	1	0	0	1	0	2	3.3
vs Wisconsin	11/24/2023		09:30	0-0	.000	0-0	.000	0-0	.000	1	0	1	1.8	2	0	0	0	0	0	2.5
vs Marquette	11/25/2023		11:16	0-1	.000	0-0	.000	0-0	.000	0	0	0	1.4	2	0	0	0	0	0	2.0
at Florida St.	11/30/2023		12:07	0-1	.000	0-0	.000	0-0	.000	0	2	2	1.5	1	0	1	3	0	0	1.7
UCLA	12/03/2023		11:29	1-1	1.000	1-1	1.000	0-0	.000	0	1	1	1.4	1	0	0	2	0	3	1.9
Louisiana Tech	12/07/2023		11:29	0-1	.000	0-0	.000	0-0	.000	0	1	1	1.4	1	1	1	0	0	0	1.6
Georgia	01/07/2024		05:09	0-0	.000	0-0	.000	0-0	.000	0	0	0	1.2	0	0	0	0	0	0	1.4
Mississippi St.	01/11/2024		02:25	0-1	.000	0-0	.000	0-0	.000	0	1	1	1.2	2	0	0	0	0	0	1.3
at LSU	01/21/2024		09:59	0-2	.000	0-2	.000	0-0	.000	0	1	1	1.2	2	0	0	0	0	0	1.2
Kentucky	01/25/2024		16:18	2-3	.667	1-2	.500	0-0	.000	0	1	1	1.2	2	0	1	2	0	5	1.5
at Missouri	01/28/2024		05:43	0-0	.000	0-0	.000	0-0	.000	0	1	1	1.2	0	0	0	0	0	0	1.4
Alabama	02/01/2024		08:03	0-3	.000	0-1	.000	0-0	.000	2	0	2	1.2	1	1	0	0	0	0	1.3
Auburn	02/04/2024		08:46	0-0	.000	0-0	.000	0-0	.000	0	0	0	1.1	2	0	0	2	0	0	1.2
at Florida	02/08/2024		03:03	1-2	.500	0-1	.000	0-0	.000	1	1	2	1.2	0	0	2	0	0	2	1.3
at Tennessee	02/12/2024		09:40	0-0	.000	0-0	.000	0-0	.000	0	0	0	1.1	3	0	1	3	0	0	1.2
Missouri	02/18/2024		04:15	0-1	.000	0-0	.000	0-0	.000	0	1	1	1.1	0	0	0	0	0	0	1.1
at Texas A&M	02/22/2024		05:42	0-0	.000	0-0	.000	0-0	.000	0	0	0	1.1	0	0	0	0	0	0	1.1
Vanderbilt	02/25/2024		12:42	0-0	.000	0-0	.000	2-2	1.000	1	1	2	1.1	1	0	0	0	0	2	1.1
South Carolina	02/29/2024		13:02	0-1	.000	0-1	.000	0-0	.000	2	1	3	1.2	1	1	0	0	0	0	1.0
at Ole Miss	03/03/2024		13:51	0-1	.000	0-0	.000	0-0	.000	1	0	1	1.2	3	0	0	2	1	0	1.0
vs Auburn	03/07/2024		21:13	1-3	.333	0-1	.000	0-1	.000	0	5	5	1.3	0	1	1	1	0	2	1.0
at Tulsa	03/21/2024		11:13	1-2	.500	0-1	.000	0-0	.000	1	2	3	1.4	3	0	1	0	1	2	1.1
Totals		0	235:12	9-28	.321	4-13	.308	4-5	.800	10	24	34	1.4	33	5	8	16	2	26	1.1

Player Averages

Games Played	Minutes/ game	Points/ game	FG Pct	3FG Pct	FT Pct	Rebounds/ game	Assists/ game	Turnovers/ game	Assist/Turnover ratio	Steals/ game	Blocks/ game
24	9.8	1.1	32.1	30.8	80.0	1.4	0.2	0.3	0.6	0.1	0.7

* Most Recent

Led Team in Pts Led Team in Reb 20+ Points 30+ Points

CAREER STATISTICS

				Field G	ioals	3-Poir	nt	F-Thr	ows		Rebo	ounds	;						Sco	ring
SEASON	TEAM	GP-GS	MIN/AVG	FG-FGA	FG%	3FG-3FGA	3FG%	FT-FTA	FT%	OFF	DEF	тот	AVG	PF-FO	Α	то	BLK	STL	PTS	AVG
2021-22	Ark	27-0	293/10.9	33-85	.388	3-24	.125	9-13	.692	19	37	56	2.1	40-1	15	22	22	2	78	2.9
2022-23	Ark	28-0	218/7.8	10-32	.313	4-13	.308	5-8	.625	6	30	36	1.3	25-0	4	11	3	2	29	1.0
2023-24	Ark	24-0	235/9.8	9-28	.321	4-13	.308	4-5	.800	10	24	34	1.4	33-0	5	8	16	2	26	1.1
тот	AL	79-0	747/9.5	52-145	.359	11-50	.220	18-26	.692	35	91	126	1.6	98-1	24	41	41	6	133	1.7



4-16 0-5 4-10 8-20 1-7 5-6 7-18 2-10 12-17 24-69 5-30 28-44 25.0% 0.0% 40% 40.0% 14.3% 83.3% 38.9% 20.0% 70.6% 34.8% 16.7% 63.6%

Dead Ball Bah

	W St 79		Re	cord: 0-	1		Mu 1/10/2	rray 23 Bud	Walto	at A	rka	nsa ayette	s	011	icials	: Pual	lani Sp	urlöck-	Arrow Norma Norma	Attenda	ance: 11,0	
	J == ···					FT	Re	bour	nds	Fo	uls	70	••	70	0 .T	Blo	ocks	,		Shooti	ng By P	eriod
NO.	Name		Min	M-A	M-A	M-A	OR	DR	тот	PF	FD	IP	AS	10	SI	BS	BA	+/-	151	FG%	8-22	36.49
22	Hannah McKay	F	22:48	3-5	1-3	2-2	1	6	7	2	3	9	1	1	1	0	0	3	1	3PT%	1-10	10.09
31	Katelyn Young	С	33:27	3-11	1-4	0-0	0	6	6	3	3	7	0	2	0	3	1	-5		FT%	0-0	04
3	Brilev Pena	G	19:39	2-4	2-3	0-0	1	1	2	0	0	6	0	0	0	0	0	-2	200	FG%	5-19	26.39
11	Cayson Conner	G	14:41	2-3	1-1	0-0	2	2	4	1	1	5	2	0	4	0	0	10	-	3PT%	1.6	16.79
21	Bria Sanders-Woods	G	24:47	3-10	1-6	2-4	1	1	2	3	2	9	3	4	2	0	0	-12				
2	Haven Ford		24:34	3-12	3-9	0-0	0	7	7	4	0	9	3	1	2	0	1	5	ord	EG%	9.23	
5	Trinity White		07:53	0-0	0-0	0-0	0	1	1	3	0	0	0	2	0	0	0	0	3			
14	Ava Learn		21:24	7-15	1-1	0-0	6	3	9	1	1	15	0	2	1	1	4	-3				
23	Zoe Stewart		23:52	7-19	1-5	4-6	0	4	4	4	4	19	3	4	1	0	2	-8				
	Destiny Thomas		03:54	0-0	0-0	0-0	0	0	0	0	0	0	1	0	0	0	0	4	4			
25							-		~		0		0					- 7		3P1%		
25 12	Jenna Walker		03:02	0-0	0-0	0-0	0															
12	Jenna Walker		03:02	0-0	0-0	0-0				0		0		0				-/	~			
12 Fean	n		03:02				4	2	6		Ĩ	÷	13		11	4		-	GN	IFG%	30-79	38.0
12	n		03:02				4	2	6		Ĩ	÷	-	16			8	-3	GN	AFG% 3PT%	30-79 11-32	38.09 34.49
12 Fean	n		03:02				4	2	6		Ĩ	÷	-	16			8	-3	GN	IFG% 3PT% FT%	30-79 11-32 8-12	38.09 34.49 66.79
12 Fean Fota	n			30-79	11-32		4	2	6		Ĩ	÷	-	16			8	-3	GN	IFG% 3PT% FT%	30-79 11-32 8-12	38.09 34.49 66.79
12 Fean Fota	n Is			30-79 cord: 2-	11-32	8-12	4	2	6 48	21	14	79	Te	16 echn	ical	Fou	8 I s: :N	-3 ONE	GN	IFG% 3PT% FT% Dead	30-79 11-32 8-12 Ball Rebo	38.09 34.49 66.79 punds: 2
12 Tean Tota	n Is		Re	30-79 cord: 2- FG	11-32 0 3P	8-12 FT	4 15 Re	2 33 bour	6 48 nds	21 Fo	14 uls	79	Te	16 echn	ical	Fou	8 Ils::N	-3 ONE		AFG% 3PT% FT% Dead Shooti	30-79 11-32 8-12 Ball Rebo	38.09 34.49 66.79 punds: 2
12 Tean Tota	n Is Isas - 82	F	Re	30-79 cord: 2- FG M-A	11-32 0 3P M-A	8-12 FT M-A	4 15 Re OR	2 33 bour DR	6 48 nds тот	21 Fo	14 uls FD	79 TP	Te	16 echn	ical ST	Fou Blo BS	8 Ils::N ocks BA	-3 ONE +/-		AFG% 3PT% FT% Dead Shooti FG%	30-79 11-32 8-12 Ball Rebo ng By Po 5-19	38.0 34.4 66.7 ounds: 2 eriod 26.3
12 Fean Tota	n Is Isas - 82 Name		Re Min 21:54	30-79 cord: 2- FG M-A 1-2	11-32 0 M-A 1-1	8-12 FT M-A 0-0	4 15 0R 1	2 33 bour DR 7	6 48 nds TOT 8	21 Fo PF 3	14 uls FD 1	79 79 3	AS 0	16 echn TO 1	ical ST	Fou Blo BS	8 Ils::N DCks BA 0	-3 ONE +/-		M FG% 3PT% FT% Dead Shooti FG% 3PT%	30-79 11-32 8-12 Ball Rebo ng By Po 5-19 2-6	38.0° 34.4° 66.7° punds: 2 eriod 26.3° 33.3°
12 Fean Fota rkan NO. 30	n Is Isas - 82 Name Maryam Dauda	G	Re Min 21:54 34:30	30-79 FG M-A 1-2 9-20	11-32 0 3P M-A 1-1 0-4	8-12 FT M-A 0-0 7-7	4 15 Re 0R 1 0	2 33 bour DR 7 3	6 48 48 101 8 3	21 PF 3 0	14 IIS FD 1 6	79 79 3 25	AS 0 1	16 echn TO 1 5	ical ST 0 0	Fou Blc BS 1 0	8 Is::N BA 0 2	-3 ONE +/- 0 14	15	AFG% 3PT% FT% Dead Shooti FG% 3PT% FT%	30-79 11-32 8-12 Ball Rebo ng By Po 5-19 2-6 4-8	38.0° 34.4° 66.7° bunds: 2 eriod 26.3° 33.3° 50°
12 Tean Tota rkan NO. 30 0	n Is Is Sass - 82 Name Maryam Dauda Taliah Scott Samara Spencer	G	Re Min 21:54 34:30 38:09	30-79 FG M-A 1-2 9-20 4-9	11-32 0 3P M-A 1-1 0-4 2-5	8-12 FT M-A 0-0 7-7 1-2	4 15 0R 1 0 0	2 33 bour DR 7 3 5	6 48 48 101 8 3 5	21 PF 3 0 2	14 14 FD 1 6 4	79 79 3 25 11	AS 0 1 7	16 echn 1 5 4	ical ST 0 0	Fou Blo BS 1 0 0	8 Ils::N BA 0 2 0	-3 ONE +/- 0 14 0	15	MFG% 3PT% FT% Dead Shooti FG% 3PT% FT% FT%	30-79 11-32 8-12 Ball Rebo 5-19 2-6 4-8 13-20	38.0° 34.4° 66.7° punds: 2 eriod 26.3° 33.3° 50° 65.0°
12 Tean Tota rkan 30 0 2 4	n Is Is Isas - 82 Name Maryam Dauda Taliah Scott Samara Spencer Saylor Poffenbarger	G G G	Re Min 21:54 34:30 38:09 31:57	30-79 FG M-A 1-2 9-20 4-9 4-9	11-32 0 3P M-A 1-1 0-4 2-5 0-2	8-12 FT M-A 0-0 7-7 1-2 2-4	4 15 0R 1 0 1	2 33 bour DR 7 3 5 11	6 48 48 101 8 3 5 12	21 PF 3 0 2 3	14 14 FD 1 6 4 3	79 79 3 25 11 10	AS 0 1 7 3	16 echn 1 5 4 3	ical ST 0 0 3	Fou BIC BS 1 0 3	8 Ils::N BA 0 2 0 0	-3 ONE +/- 0 14 0 13	15	M FG% 3PT% FT% Dead Shooti FG% 3PT% FT% G% 3PT%	30-79 11-32 8-12 Ball Rebo 5-19 2-6 4-8 13-20 3-9	38.0° 34.4° 66.7° bunds: 2 eriod 26.3° 33.3° 50° 65.0° 33.3°
12 Tean Tota rkan 30 0 2	n Is Is Sass - 82 Name Maryam Dauda Taliah Scott Samara Spencer	G G G	Re 21:54 34:30 38:09 31:57 30:30	30-79 FG M-A 1-2 9-20 4-9 4-9 6-12	11-32 0 3P M-A 1-1 0-4 2-5 0-2 1-5	8-12 FT M-A 0-0 7-7 1-2 2-4 2-2	4 15 0 1 0 1 1	2 33 bour DR 7 3 5 11 5	6 48 101 8 3 5 12 6	21 PF 3 0 2 3 4	14 IIIIIIIIIIIIIIIIIIIIIIIIIIIIIIIIIIII	79 79 3 25 11 10 15	AS 0 1 7 3 1	16 echn 1 5 4 3 1	ical ST 0 0 3 0	Fou Blc BS 1 0 3 0	8 Ils::N DCks BA 0 2 0 0 1	-3 ONE +/- 0 14 0 13 12	1 ^{s1} 2 ⁿ	M FG% 3PT% FT% Dead Shooti FG% 3PT% FT% 3PT% FT%	30-79 11-32 8-12 Ball Rebo 5-19 2-6 4-8 13-20 3-9 2-2	38.0° 34.4° 66.7° bunds: 2 eriod 26.3° 33.3° 50° 65.0° 33.3° 100°
12 Tean Tota NO. 30 0 2 4 43	n Is Is Name Maryam Dauda Taliah Scott Samara Spencer Saylor Poffenbarger Makayla Daniels	G G G	Re 21:54 34:30 38:09 31:57 30:30 17:14	30-79 FG M-A 1-2 9-20 4-9 4-9 6-12 3-5	11-32 0 3P M-A 1-1 0-4 2-5 0-2 1-5 0-1	8-12 FT M-A 0-0 7-7 1-2 2-4 2-2 3-5	4 15 Re 0R 1 0 1 1 2	2 33 bour DR 7 3 5 11 5 0	6 48 101 8 3 5 12 6 2	21 PF 3 0 2 3 4 0	14 uls FD 1 6 4 3 5 2	79 79 3 25 11 10 15 9	AS 0 1 7 3 1 0	16 echn 1 5 4 3 1 2	ical ST 0 0 0 3 0 0	Fou BS 1 0 0 3 0 3	8 0 0 0 0 0 1 0 0	-3 ONE +/- 0 14 0 13 12 1 1	1 ^{s1} 2 ⁿ	M FG% 3PT% FT% Dead Shooti FG% 3PT% FT% FG% FG%	30-79 11-32 8-12 Ball Rebo ng By Pr 5-19 2-6 4-8 13-20 3-9 2-2 8-16	38.0° 34.4° 66.7° punds: 2 26.3° 33.3° 50° 65.0° 33.3° 100° 50.0°
12 rean rota 30 0 2 4 43 13 34	n Is Isas - 82 Maryam Dauda Taliah Scott Samara Spencer Saylor Poffenbarger Makayla Daniels Sasha Goforth Jenna Lawrence	G G G	Re 21:54 34:30 38:09 31:57 30:30 17:14 08:20	30-79 FG M-A 1-2 9-20 4-9 4-9 6-12 3-5 0-3	11-32 0 3P M-A 1-1 0-4 2-5 0-2 1-5 0-1 0-2	8-12 FT M-A 0-0 7-7 1-2 2-4 2-2 3-5 0-0	4 15 0 1 0 1 1 2 0	2 33 bour DR 7 3 5 11 5 0 1	6 48 48 707 8 3 5 12 6 2 1	21 PF 3 0 2 3 4 0 0	14 FD 1 6 4 3 5 2 0	79 79 3 25 11 10 15 9 0	AS 0 1 7 3 1 0 0	16 echn 1 5 4 3 1 2 1	ical ST 0 0 0 3 0 0 1	Fou BIC BS 1 0 0 3 0 3 1	8 BA 0 2 0 0 1 0 1	-3 ONE +/- 0 14 0 13 12 1 -6	1 ^{s1} 2 ⁿ	M FG% 3PT% FT% Dead FG% 3PT% FG% 3PT% FT% FG% 3PT%	30-79 11-32 8-12 Ball Rebo ng By P 2-6 4-8 13-20 3-9 2-2 8-16 2-5	38.0° 34.4° 66.7° punds: 2 26.3° 33.3° 50° 65.0° 33.3° 100° 50.0° 40.0°
12 Tean Tota NO. 30 0 2 4 43 13	n Is Is Maryam Dauda Taliah Scott Samara Spencer Saylor Polfenbarger Makayla Daniels Sasha Golorth Jenna Lawrence Carly Keats	G G G	Re 21:54 34:30 38:09 31:57 30:30 17:14 08:20 12:28	30-79 FG M-A 1-2 9-20 4-9 4-9 6-12 3-5 0-3 3-7	11-32 3P M-A 1-1 0-4 2-5 0-2 1-5 0-1 0-2 3-5	FT M-A 0-0 7-7 1-2 2-4 2-2 3-5 0-0 0-0	4 15 0R 1 0 1 1 2 0 0 0	2 33 bour DR 7 3 5 11 5 0 1 0	6 48 48 5 12 6 2 1 0	21 Fo PF 3 0 2 3 4 0 0 0 0	14 uls FD 1 6 4 3 5 2 0 0 0	79 79 3 25 11 10 15 9 0 9	AS 0 1 7 3 1 0 0 0	16 echn 1 5 4 3 1 2 1 0	ical ST 0 0 0 3 0 0 1 0 1 0	Fou Blo BS 1 0 3 0 3 1 0 3 1 0	8 BA 0 2 0 0 1 0 1 0	-3 ONE +/- 0 14 0 13 12 1 -6 -14	1 st 2 ⁿ	M FG% 3PT% FT% Dead Shooti FG% 3PT% FT% FG% 3PT% FT% FG% 3PT% FT%	30-79 11-32 8-12 Ball Rebo 5-19 2-6 4-8 13-20 3-9 2-2 8-16 2-5 3-4	38.0° 34.4° 66.7° bunds: 2 eriod 26.3° 33.3° 50° 65.0° 33.3° 100° 50.0° 40.0° 75°
12 Tean Tota NO. 30 0 2 4 43 13 34 23 10	n Is Isas - 82 Name Maryam Dauda Taliah Scott Samara Spencer Saylor Poffenbarger Makayla Daniels Sasha Golorth Jenna Lawrence Carly Keats Cristian Sánchez Cent	G G G	Re 21:54 34:30 38:09 31:57 30:30 17:14 08:20 12:28	30-79 FG M-A 1-2 9-20 4-9 4-9 6-12 3-5 0-3 3-7	11-32 3P M-A 1-1 0-4 2-5 0-2 1-5 0-1 0-2 3-5	FT M-A 0-0 7-7 1-2 2-4 2-2 3-5 0-0 0-0	4 15 Re 0R 1 0 1 1 2 0 0 0 0	2 33 bour DR 7 3 5 11 5 0 1 0 2	6 48 100 8 3 5 12 6 2 1 0 2	21 Fo PF 3 0 2 3 4 0 0 0 0	14 uls FD 1 6 4 3 5 2 0 0 0	79 79 3 25 11 10 15 9 0 9 0	AS 0 1 7 3 1 0 0 0	16 echn 1 5 4 3 1 2 1 0 0	ical ST 0 0 0 3 0 0 1 0 1 0	Fou Blo BS 1 0 3 0 3 1 0 3 1 0	8 BA 0 2 0 0 1 0 1 0	-3 ONE +/- 0 14 0 13 12 1 -6 -14	1 st 2 ⁿ	M FG% 3PT% FT% Dead Shooti FG% 3PT% FT% 4 FG% 3PT% FT% FT% FT% FT% FT% FG%	30-79 11-32 8-12 Ball Rebo 5-19 2-6 4-8 13-20 3-9 2-2 8-16 2-5 3-4 4-13	38.0 34.4 66.7 bunds: 2 eriod 26.3 33.3 50 65.0 33.3 100 50.0 50.0 50.0 50.0 50.0 50.0 50.0
12 Tean Tota 30 0 2 4 33 13 34 23 10 Tean	n Is Is Maryam Dauda Taliah Scott Samara Spencer Saylor Poffenbarger Makayla Daniels Sasha Goforth Jenna Lawrence Carly Keats Cristina Sánchez Cere n	G G G	Re 21:54 34:30 38:09 31:57 30:30 17:14 08:20 12:28	30-79 FG M-A 1-2 9-20 4-9 6-12 3-5 0-3 3-7 0-1	11-32 3P M-A 1-1 0-4 2-5 0-2 1-5 0-1 0-2 3-5 0-0	8-12 FT M-A 0-0 7-7 1-2 2-4 2-2 3-5 0-0 0-0 0-0 0-0 0-0	4 15 Re 0R 1 0 1 1 2 0 0 0 0 3	2 33 bour DR 7 3 5 11 5 0 1 0 2 0	6 48 TOT 8 3 5 12 6 2 1 0 2 3	21 PF 3 0 2 3 4 0 0 0 0 2	14 uls FD 1 6 4 3 5 2 0 0 0 0 0	79 79 3 25 11 10 15 9 0 9 0 0	Te AS 0 1 7 3 1 0 0 0 0 1	16 echn 1 5 4 3 1 2 1 0 0 0 1	ical ST 0 0 0 0 3 0 0 0 1 0 0 0	Fou Blo BS 1 0 0 3 0 3 1 0 0 0	8 BA 0 2 0 1 0 1 0 0 1 0 0	-3 ONE +/- 0 14 0 13 12 1 -6 -14 -5	1 st 2 ⁿ	M FG% 3PT% FT% Dead Shooti FG% 3PT% FT% FG% 3PT% FT% FG% 3PT%	30.79 11.32 8-12 Ball Rebo 5-19 2-6 4-8 13-20 3-9 2-2 8-16 2-5 3-4 4-13 0-5	38.0 34.4 66.7 bunds: 2 eriod 26.3 33.3 50 65.0 33.3 100 50.0 50.0 50.0 50.0 50.0 50.0 50.0
12 Tean Tota NO. 30 0 2 4 43 13 34 23 10	n Is Is Maryam Dauda Taliah Scott Samara Spencer Saylor Poffenbarger Makayla Daniels Sasha Goforth Jenna Lawrence Carly Keats Cristina Sánchez Cere n	G G G	Re 21:54 34:30 38:09 31:57 30:30 17:14 08:20 12:28	30-79 FG M-A 1-2 9-20 4-9 6-12 3-5 0-3 3-7 0-1	11-32 3P M-A 1-1 0-4 2-5 0-2 1-5 0-1 0-2 3-5 0-0	8-12 FT M-A 0-0 7-7 1-2 2-4 2-2 3-5 0-0 0-0 0-0 0-0 0-0	4 15 Re 0R 1 0 1 1 2 0 0 0 0 3	2 33 bour DR 7 3 5 11 5 0 1 0 2 0	6 48 TOT 8 3 5 12 6 2 1 0 2 3	21 PF 3 0 2 3 4 0 0 0 0 2	14 uls FD 1 6 4 3 5 2 0 0 0 0 0	79 79 3 25 11 10 15 9 0 9 0 0	AS 0 1 7 3 1 0 0 0 1 1 3	16 echn 1 5 4 3 1 2 1 0 0 1 1 8	ical ST 0 0 0 3 0 0 1 0 0 1 0 0 1 4	Fou Blc BS 1 0 0 3 1 0 0 3 1 0 0 8	8 8 8 8 8 8 8 0 2 0 0 0 1 0 1 0 0 1 0 1 0 0 1 4	-3 ONE +/- 0 14 0 13 12 1 -6 -14 -5 3	1 ^{s1} 2 ⁿ¹ 3 rd 4 th	A FG% 3PT% FT% Dead Shooti FG% 3PT% FT% FT% FT% FG% 3PT% FT% FT%	30.79 11.32 8-12 Ball Rebo 5-19 2-6 4-8 13-20 3-9 2-2 8-16 2-5 3-4 4-13 0-5 6-6	38.0 34.4 66.7 2000 2 26.3 33.3 50 65.0 33.3 100 50.0 50.0 50.0 50.0 50.0 50.0 50.0
12 Tean Tota 30 0 2 4 33 13 34 23 10 Tean	n Is Is Maryam Dauda Taliah Scott Samara Spencer Saylor Poffenbarger Makayla Daniels Sasha Goforth Jenna Lawrence Carly Keats Cristina Sánchez Cere n	G G G	Re 21:54 34:30 38:09 31:57 30:30 17:14 08:20 12:28	30-79 FG M-A 1-2 9-20 4-9 6-12 3-5 0-3 3-7 0-1	11-32 3P M-A 1-1 0-4 2-5 0-2 1-5 0-1 0-2 3-5 0-0	8-12 FT M-A 0-0 7-7 1-2 2-4 2-2 3-5 0-0 0-0 0-0 0-0 0-0	4 15 Re 0R 1 0 1 1 2 0 0 0 0 3	2 33 bour DR 7 3 5 11 5 0 1 0 2 0	6 48 TOT 8 3 5 12 6 2 1 0 2 3	21 PF 3 0 2 3 4 0 0 0 0 2	14 uls FD 1 6 4 3 5 2 0 0 0 0 0	79 79 3 25 11 10 15 9 0 9 0 0	AS 0 1 7 3 1 0 0 0 1 1 3	16 echn 1 5 4 3 1 2 1 0 0 1 1 8	ical ST 0 0 0 3 0 0 1 0 0 1 0 0 1 4	Fou Blc BS 1 0 0 3 1 0 0 3 1 0 0 8	8 8 8 8 8 8 8 0 2 0 0 0 1 0 1 0 0 1 0 1 0 0 1 4	-3 ONE +/- 0 14 0 13 12 1 -6 -14 -5 3	1 ^{s1} 2 ⁿ¹ 3 rd 4 th	IFG% 3PT% FT% Dead Shooti FG% 3PT% FG% 3PT% FG% 3PT% FG% Shooti FG% SPT% FT%	30-79 11-32 8-12 Ball Rebo 5-19 2-6 4-8 13-20 3-9 2-2 8-16 2-5 3-4 4-13 0-5 6-6 30-68	38.0 34.4 66.7 0unds: 2 26.3 33.3 50 65.0 33.3 50 65.0 33.3 50 65.0 33.3 100 50.0 50.0 50.0 50.0 50.0 50.0 50.0
12 Tean Tota 30 0 2 4 33 13 34 23 10 Tean	n Is Is Maryam Dauda Taliah Scott Samara Spencer Saylor Poffenbarger Makayla Daniels Sasha Goforth Jenna Lawrence Carly Keats Cristina Sánchez Cere n	G G G	Re 21:54 34:30 38:09 31:57 30:30 17:14 08:20 12:28	30-79 FG M-A 1-2 9-20 4-9 6-12 3-5 0-3 3-7 0-1	11-32 3P M-A 1-1 0-4 2-5 0-2 1-5 0-1 0-2 3-5 0-0	8-12 FT M-A 0-0 7-7 1-2 2-4 2-2 3-5 0-0 0-0 0-0 0-0 0-0	4 15 Re 0R 1 0 1 1 2 0 0 0 0 3	2 33 bour DR 7 3 5 11 5 0 1 0 2 0	6 48 TOT 8 3 5 12 6 2 1 0 2 3	21 PF 3 0 2 3 4 0 0 0 0 2	14 uls FD 1 6 4 3 5 2 0 0 0 0 0	79 79 3 25 11 10 15 9 0 9 0 0	AS 0 1 7 3 1 0 0 0 1 1 3	16 echn 1 5 4 3 1 2 1 0 0 1 1 8	ical ST 0 0 0 3 0 0 1 0 0 1 0 0 1 4	Fou Blc BS 1 0 0 3 1 0 0 3 1 0 0 8	8 8 8 8 8 8 8 0 2 0 0 0 1 0 1 0 0 1 0 0 1 0 0 1 0 1 0 0 1 0 0 1 0 1 1 1 1 1 1 1 1 1 1 1 1 1	-3 ONE +/- 0 14 0 13 12 1 -6 -14 -5 3	1 ^{s1} 2 ⁿ¹ 3 rd 4 th	IFG% 3PT% FT% Dead Shooti FG% 3PT% FG% 3PT% FG% 3PT% FG% 3PT% FG% SPT% FG% 3PT%	30.79 11-32 8-12 Ball Rebo 5-19 2-6 4-8 13-20 3-9 2-2 8-16 2-5 3-4 4-13 0-5 6-6 30-68 7-25	38.0° 34.4° 66.7° 26.3° 33.3° 50° 65.0° 40.0° 50.0° 40.0° 75° 30.8° 0.0° 40.0° 40.0° 28.0°

		10					inua		uis	TD	AS	TO	CT	Dio	una	+/-		
Name	Min	M-A	M-A	M-A	OR	DR	тот	PF	FD		A3	10	31	BS	BA	+/-	1 ^s	t F
Maryam Dauda	21:54	1-2	1-1	0-0	1	7	8	3	1	3	0	1	0	1	0	0		3
Taliah Scott 0	à 34:30	9-20	0-4	7-7	0	3	3	0	6	25	1	5	0	0	2	14		F
Samara Spencer (G 38:09	4-9	2-5	1-2	0	5	5	2	4	11	7	4	0	0	0	0	2 ⁿ	d F
Saylor Poffenbarger (31:57	4-9	0-2	2-4	1	11	12	3	3	10	3	з	3	3	0	13		3
Makayla Daniels (G 30:30	6-12	1-5	2-2	1	5	6	4	5	15	1	1	0	0	1	12		F
Sasha Goforth	17:14	3-5	0-1	3-5	2	0	2	0	2	9	0	2	0	3	0	1	3"	dF
Jenna Lawrence	08:20	0-3	0-2	0-0	0	1	1	0	0	0	0	1	1	1	1	-6	-	3
Carly Keats	12:28	3-7	3-5	0-0	0	0	0	0	0	9	0	0	0	0	0	-14		F
Cristina Sánchez Cerqueira	a 04:58	0-1	0-0	0-0	0	2	2	2	0	0	1	0	0	0	0	-5	ati	h F
					3	0	3			0		1						3
3		30-68	7-25	15-20	8	34	42	14	21	82	13	18	4	8	4	3		F
											T	echr	ical	Fou	Is::N	ONE	GI	MF
																		3

	MSU	ARK									
			Points from	MSU	ARK	Perie	nd h	V Do	riod	Sec	ning
Biggest lead	5 (1st 2:02)	24 (3 rd 7:22)	Turnovers	30	12	1 611					TOT
Best Scoring Run	9(3 rd 0:48)	11(2 nd 6:43)	Paint	28	44					-	
Lead Changes		3	Second Chance	9	4	MSU	17	14	24	24	79
Times Tied		4	Fast Breaks	14	20	ARK	10	01	21	14	82
Time with Lead	04:57	30:52	Bench	43	18	AUL	10	31	21	14	02

NO. Name Min #A MA MA <th< th=""><th></th><th>U</th><th>Ņ</th><th>cord: 0-</th><th></th><th></th><th>11/07</th><th>al Bas ULN 23 Bu 2023-2</th><th>A at A</th><th>Ark on Ar</th><th>ans ena, F</th><th>as ayette</th><th></th><th></th><th></th><th>Offici</th><th>ials: F</th><th>rank Si</th><th>lerator</th><th></th><th>Game Du Attend</th><th>ne: 7:00 PM ration: 2:02 ance: 2,630 nya Kirkland</th></th<>		U	Ņ	cord: 0-			11/07	al Bas ULN 23 Bu 2023-2	A at A	Ark on Ar	ans ena, F	as ayette				Offici	ials: F	rank Si	lerator		Game Du Attend	ne: 7:00 PM ration: 2:02 ance: 2,630 nya Kirkland
NO. Name Min M. M. M. M. M. M. OF TO To<	<u>n - /</u>	10				FT	Re	bou	nds	Fo	uls					Blo	cks			Shootir	ig By Pe	riod
37 Brianna Harris F 28:14 2.11 0.2 1.1 1 4 5 4 1 5 0 3 0 0 2 1.6 2 2 2 1.6 1 7 8 4 1 5 0 3 0 0 2 1.6 2 2 2 1.0 1 7 8 4 1 14 5 3 1 0 1 7 8 4 1 14 5 3 1 0 1 7 8 4 1 7	D. N	Name	Min	M-A	M-A	M-A	OR	DR	тот	PF	FD	IP	AS	10	SI	BS	BA	+/-	1 ^s	FG%	6-22	27.3%
2 Dishe Brachtoria G 341:8 6-22 2 0 0 1 7 8 4 1 14 5 3 1 0 1 5 2 0 0 1 7 8 4 1 14 5 3 1 0 1 5 2 0 0 1 7 2 6 3 2 3 1 0 1 5 2 0 0 0 1<	1 K	Kyjai Miles F	24:39	1-3	0-0	0-0	0	3	3	4	2	2	0	1	1	1	1	-2	•	3PT%	1-6	16.7%
3 Jakayia Johnson G 34/28 13/17 24 69 0 7 7 2 6 34 2 5 2 0 0 22 2 0 0 3 3 3 3 3 3 3 3 3 3 3 3 3 3 3 5 3 1 7 7 2 6 34 2 5 2 0 0 2 2 0 0 1 2 0 0 1 1 2 0 <	7 E	Brianna Harris F	28:14	2-11	0-2	1-1	1	4	5	4	1	5	0	3	0	0	2	-16		FT%	2-2	100%
22 Lauren Gross G 31:55 3-7 1-5 0-0 0 8 8 4 1 7 0 1 2 0 0 4 8 Sania Wells 22:06 4-13 2-6 2:2 0 5 4 1 7 0 1 2 0 0 4 8 Sania Wells 22:06 4-13 2-6 2:2 0 0 1 1 0<	_						· ·									-			2 ⁿ	d FG%	7-18	38.9%
3 Sania Wells 22:06 4:13 2:6 2:2 0 5 5 4 2:12 2:1 1 0 0 0 1 1 2:1 2:1 1 0 0 0 1 1 2:1 2:1 1 1 0 0 1 1 2:1 2:1 1 1 0 0 1 1 2:1 2:1 1 1 1 1 3:1 1 0 0 0 0 0 1 1 1 1 1 1 1 1 1 1 1 0 0 0 0 0 0 0 1 <t< td=""><td></td><td></td><td></td><td></td><td></td><td>6-9</td><td>0</td><td>7</td><td>7</td><td>2</td><td>6</td><td></td><td>2</td><td>5</td><td></td><td>0</td><td>0</td><td>-2</td><td></td><td>3PT%</td><td>2-7</td><td>28.6%</td></t<>						6-9	0	7	7	2	6		2	5		0	0	-2		3PT%	2-7	28.6%
21 Katlyn Manuel 19:51 1:3 0:0 0:0 1 1 2 4 0 2 0 2 2 1 1 3 14 Myca Trail 0:117 0:1 0:0 0:0 0 0 0 0 0 0 1 1 2 0 2 2 1 1 3 0 Olivia Knight 03:15 0:2 0:1 0 0 0 0 1 1 0 0 0 ear													-	1		-	-			FT%	1-1	100%
14 Myca Trail 01:17 0.1 0.0 0.0 0			22:06	4-13	2-6	2-2	0	5	5	4	2		2	1	0	0	0	8	3 ^{re}	FG%	8-17	47.1%
00 Olivia Knight 03:15 0-2 0-1 0-0 0 2 2 0 0 1 0 0 0 -2 2 0 0 1 0 0 0 -2 2 0 0 1 0									-		~	-	-				1	-3		3PT%	1-5	20.0%
Team 4 1 5 0 0 - - - -								-	-		-	~	0	~						FT%	1-4	25%
Totals 30-79 7-26 9-12 7 38 45 29 13 76 10 16 8 2 6 57 57 67 30 77 65 57 rest Technical Fouls::NONE GM R0% 30-79 307 Technical Fouls::NONE GM R0% 307 307 307 37 30 307 30 30 30 307		Olivia Knight	03:15	0-2	0-1	0-0		2		0	0		1		0	0	0	-2	4 ^{ti}	FG%	9-22	40.9%
Kansas - 81 Record: 1-0 Technical Fouls::NONE GH For source Stress NO. Name Min FG 3P FT Rebounds Fouls To ST Blocks B 8/4 M Stress To ST Stress Stress To ST Stress Stress To ST Stress	am							1											.	3PT%	3-8	37.5%
aprix 7.26 1 3PT% 7.26 1 3PT% 7.26 1 ST 912 ST 912 Dead Ball Rebound ST 912 Dead Ball Rebound Shooting By Perio VO. Name Min MA MA MA OR OR TOT [PF FD] TP AS TO ST Blocks +/- Shooting By Perio 30 Maryam Dauda F127.08 1.5 0.3 2.4 2 4 0 0 2 111 397% 2.8 2	tals	3		30-79	7-26	9-12	7	38	45	29	13	76	10	16	8	2	6	-5		FT%	5-5	100%
Image: Notice of the second													T	echn	ical	Foul	ls::N	ONE	GI	I FG%	30-79	38.0%
Min FG 3P FT Rebounds Fouls TP AS TO ST Blocks +/- Shooting By Period VO. Name Min M-A M-A or On Tor pr pr AS TO ST Blocks +/- Shooting By Period 14 FG% 5-15 23 30 Aryam Dauda F[27:08] 15 03 2-4 2 7 3 2 4 0 5 0 2 0 111 397% 28 2 111 397% 28 2 11 397% 28 2 11 397% 28 2 11 397% 28 2 3																					7-26	26.9%
Min Ma Ma Ma No. OR DR FT Rebounds Fouls TP AS TO ST Blocks +/- Stability Stability <td></td> <td>FT%</td> <td>9-12</td> <td>75.0%</td>																				FT%	9-12	75.0%
No. Name Min #A #A #A or DR top Top ST Block Bs Bs/ #/s Stop Stop Stop Block Bs #/s Stop			_																	Dead I	Ball Rebo	unds: 1, 2
NO. Name Min M-A M-A M-A OR OR TOT PF FD AS TO ST BS EA +/- 1st FG% 5.15 33 30 Maryam Dauda F 27.08 1.5 0.3 2.4 2 5 7 3 2 4 0 5 0 2 0 11 3PT% 2.8 2	ansa	as - 81	Re			FT				15		-	_		_	DI			-	a		
30 Maryam Dauda F 27:08 1-5 0-3 2-4 2 5 7 3 2 4 0 5 0 2 0 11 3PT% 2-8 2												TP	AS	то	ST	-		+/-				
												I .		-					15			33.3%
0 Taliah Scott G 32:13 9-20 2-8 9-13 1 5 6 2 9 29 1 2 0 0 1 13 FT% 7-11 6					2-8	2-4 9-13		5	6	2	9	4		2	0	0		11			2-8	25.0% 63.6%

														ST			+/-	
NO.	Name	Min	M-A	M-A	M-A	OR	DR	тот	PF	FD	IP	AS	10	51	BS	ΒА	+/-	1 st FG%
30	Maryam Dauda F	27:08	1-5	0-3	2-4	2	5	7	3	2	4	0	5	0	2	0	11	3PT%
0	Taliah Scott G	32:13	9-20	2-8	9-13	1	5	6	2	9	29	1	2	0	0	1	13	FT%
2	Samara Spencer G	30:29	3-7	0-1	10-12	1	7	8	0	10	16	2	5	1	0	1	9	2 nd FG%
4	Saylor Poffenbarger G	37:51	3-12	0-5	1-2	3	18	21	1	1	7	1	2	1	1	0	7	3PT%
43	Makayla Daniels G	33:27	7-11	3-5	0-0	2	0	2	4	3	17	1	0	2	0	0	0	FT%
23	Carly Keats	18:10	0-7	0-6	4-5	0	0	0	1	0	4	0	2	2	0	0	-6	3rd FG%
13	Sasha Goforth	18:33	1-5	0-2	2-8	2	5	7	2	4	4	0	0	3	3	0	-6	- 3PT%
10	Cristina Sánchez Cerqueira	02:09	0-2	0-0	0-0	1	1	2	0	0	0	0	0	0	0	0	-3	FT%
Tear	n					1	3	4			0		0					4th FG%
Tota	ls		24-69	5-30	28-44	13	44	57	13	29	81	5	16	9	6	2	5	3PT%
												Te	echn	ical	Foul	s::N	ONE	FT%
																		GM FG%
																		3PT%
																		FT%

	ULM	ARK	Points from	1 II M	ARK					_	
Biggest lead	5 (1 st 6:05)	14 (4 th 5:42)	Turnovers	19	15	Perio					
Best Scoring Run	8(2 nd 3:27)	9(1 st 2:00)	Paint	40	38	-					тот
Lead Changes	o(_ 0)	6	Second Chance		6	ULM	15	17	18	26	76
Times Tied		8	Fast Breaks	24	15	ARK	10	10	00	28	0.1
Time with Lead	06:27	29:37	Bench	14	8	AUL	19	12	22	20	01

VC		TLE CK	/			Lit 11/14	tle F /23 Bu	sketba Rock ud Walte 24 Won	at A	Arka ena, F	ansa	is			Officia	ıls: Mic	chael M	cConnell, Tail:	Game Du Attend	me: 7:00 F uration: 1: dance: 2,6 enda Panto
ittle	Rock - 36	Re	cord: 0-	3																
			FG	3P	FT		bour		Fou		тр	AS	то	ST	Blo		+/-		ting By P	
	. Name	Min	M-A	M-A	M-A		DR	-		FD					BS	BA		1 st FG%	1-11	9.1%
5	Jordan Holman F		2-9	0-1	2-4	2	4	6	3	2	6	2	2	1	0	1	-36	3PT%		0.0%
11	Faith Lee F		1-10	0-0	0-0	0	0	0	4	1	2	1	6	0	0	3	-32	FT%	2-2	100%
2	Jaiyah Harris-Smith G		1-4	0-1	2-2	0	4	4	2	2	4	3	3	0	0	0	-31	2nd FG%	4-13	30.8%
3	Jayla Brooks G		3-6	0-1	0-0	1	1	2	5	1	6	1	1	1	0	0	-18	3PT%	6 0-2	0.0%
10	Lamariyee Williams G		1-6	0-0	0-0	1	2	3	4	0	2	3	4	0	0	1	-36	FT%	2-4	50%
23	Annemarie Batista	28:45	5-14	3-10	0-0	2	3	5	2	0	13	0	0	0	2	0	-29	3rd FG%	7-16	43.8%
4	Sha'Nequa Henry	18:50	1-3	0-0	1-2	0	2	2	0	1	3	0	0	1	0	1	-14	3PT%	2-4	50.0%
24	Camryn James	07:42	0-2	0-0	0-0	2	1	3	2	0	0	1	2	0	0	1	-4	FT%	0-0	0%
1	Mira Hanna	07:27	0-2	0-0	0-0	0	2	2	1	0	0	0	1	0	0	1	-3	4th FG%	2-17	11.8%
8	Courtney Davis	06:04	0-1	0-0	0-0	0	3	3	0	0	0	0	1	0	0	0	-2	3PT9	5 1-5	20.0%
Tear	m					3	3	6			0		0					FT%	1-2	50%
Tota	als		14-57	3-13	5-8	11	25	36	23	7	36	11	20	3	2	8	-41	GM FG%	14-57	24.6%
												Т	echr	ical	Fou	le N				23.1%
. 010																		3PT9	3-13	
	nsas - 77	Re	cord: 3-			1-			-		-		1	1			ONE	FT% Dea	5-8 d Ball Rebi	62.5% ounds: 1,
rkar	nsas - 77 . Name	Re	cord: 3- FG M-A	о ЗР м-а	FT M-A			unds	1.1.1	ouls	тр	AS	то	ST		DCKS BA	ONE +/-	FT% Dea	5-8	62.5% ounds: 1, eriod
rkar		Min	FG	3P			RDR		1.1.1		TP	-	TO	1	Blo	ocks		FT% Dea Shoo	5-8 d Ball Rebi ting By Pr 6-18	62.5% ounds: 1, eriod 33.3%
Arkar NO.	Name	Min 22:03	FG M-A	3P M-A	M-A	OF	n dr	тот	PF	FD		AS		ST	Blo	DCKS BA	+/-	FT% Dea Shoo 1 st FG%	5-8 d Ball Rebi ting By Pr 6-18	62.5% ounds: 1, eriod 33.3% 30.0%
NO.	. Name Maryam Dauda F	Min 22:03 28:50	FG M-A 6-9	3P M-A 1-1	M-A 2-2	0F	5 DR	тот 7	PF 1	FD 2	15	AS 0	2	ST 0	Blo BS 0	DCKS BA 0	+/-	FT% Dea Shoo 1 st FG% 3PT%	5-8 d Ball Reb ting By P 6-18 5 3-10	62.5% ounds: 1, eriod 33.3% 30.0% 50%
NO. 30	Name Maryam Dauda F Taliah Scott G	Min 22:03 28:50 25:00	FG M-A 6-9 6-11	3P M-A 1-1 1-4	M-A 2-2 5-6	0F 2 1	5 2 2	тот 7 3	PF	FD 2 6	15 18	AS 0 0	2 4	ST 0	Blo BS 0	ocks BA 0 1	+/- 25 32	FT% Dea Shoo 1 st FG% 3PT% FT%	5-8 d Ball Reb 6-18 6-18 3-10 1-2 6-15	62.5% ounds: 1, eriod 33.3% 30.0% 50% 40.0%
NO. 30 2	Name Maryam Dauda F Taliah Scott G Samara Spencer G	Min 22:03 28:50 25:00	FG M-A 6-9 6-11 3-8	3P M-A 1-1 1-4 0-3	M-A 2-2 5-6 0-0	0F 2 1 0	1 DR 5 2 2 7	тот 7 3 2	PF 1 1 0	FD 2 6 3	15 18 6	AS 0 5	2 4 0	ST 0 1	BIC BS 0 0	DCks BA 0 1 0	+/- 25 32 25	FT% Dea Shoo 1 st FG% 3PT% FT% 2 nd FG%	5-8 d Ball Reb 6-18 6-18 3-10 1-2 6-15	62.5% ounds: 1, eriod 33.3% 30.0% 50% 40.0% 25.0%
NO. 30 2 4	Name Maryam Dauda F Taliah Scott G Samara Spencer G Saylor Poffenbarger G	Min 22:03 28:50 25:00 24:09	FG M-A 6-9 6-11 3-8 3-8	3P M-A 1-1 1-4 0-3 2-4	M-A 2-2 5-6 0-0 4-4	0F 2 1 0 1	1 DR 5 2 2 7	тот 7 3 2 8	PF 1 1 0 1	FD 2 6 3 2	15 18 6 12	AS 0 5 1	2 4 0 0	ST 0 1	Blo BS 0 0 0 2	0 BA 0 1 0 0	+/- 25 32 25 27	FT% Dea Shoo 1 st FG% 3PT% FT% 2 nd FG% 3PT?	5-8 d Ball Rebo 6-18 6-18 3-10 1-2 6-15 6-15 6-1-4	62.5% ounds: 1, 33.3% 30.0% 50% 40.0% 25.0% 83.3%
NO. 30 2 4 43	Name Maryam Dauda F Taliah Scott G Samara Spencer G Saylor Poffenbarger G Makayla Daniels G	Min 22:03 28:50 25:00 24:09 20:02	FG M-A 6-9 6-11 3-8 3-8 1-1	3P M-A 1-1 1-4 0-3 2-4 0-0	M-A 2-2 5-6 0-0 4-4 1-2	0F 2 1 0 1	5 2 2 7 4 3	тот 7 3 2 8 5	PF 1 1 0 1 2	FD 2 6 3 2 4	15 18 6 12 3	AS 0 5 1 3	2 4 0 0	ST 0 1 1 2	Blc BS 0 0 0 2 0	DCks BA 0 1 0 0 0 0	+/- 25 32 25 27 26	FT% Dea Shoo 1 st FG% 3PT% FT% 2 nd FG% 3PT? FT%	5-8 5-8 d Ball Rebo 6-18 5-10 1-2 6-15 5-1-4 5-6 9-13	62.5% ounds: 1, a3.3% 30.0% 50% 40.0% 25.0% 83.3% 69.2%
NO. 30 0 2 4 43 13	Name Maryam Dauda F Taliah Scott G Samara Spencer G Saylor Poffenbarger G Makayla Daniels G Sasha Goforth	Min 22:03 28:50 25:00 24:09 20:02 22:13	FG M-A 6-9 6-11 3-8 3-8 1-1 1-4	3P M-A 1-1 1-4 0-3 2-4 0-0 0-1	M-A 2-2 5-6 0-0 4-4 1-2 0-0	0F 2 1 0 1 1 1	5 2 2 7 4 3 4	тот 7 3 2 8 5 4	PF 1 1 1 2 0 0	FD 2 6 3 2 4 1	15 18 6 12 3 2	AS 0 5 1 3 0	2 4 0 0 0 0	ST 0 1 1 2 2	Blc BS 0 0 0 2 0 4	0 BA 0 1 0 0 0 0 1	+/- 25 32 25 27 26 23	FT% Dea Shoo 1 st FG% 3PT% FT% 2 nd FG% 3 rd FG% 3PT9	5-8 d Ball Rebo 6-18 5-8 6-18 5-10 1-2 6-15 6-15 5-6 9-13 5-7 1-2 5-6 9-13 5-7 1-2	62.5% ounds: 1, 33.3% 30.0% 50% 40.0% 25.0% 83.3% 69.2% 50.0%
NO. 30 2 4 43 13 23	Name Maryam Dauda F Taliah Scott G Samara Spencer G Saylor Poffenbarger G Makayla Daniels G Sasha Goforth Carly Keats	Min 22:03 28:50 25:00 24:09 20:02 22:13 24:49	FG M-A 6-9 6-11 3-8 3-8 1-1 1-4 5-13	3P M-A 1-1 1-4 0-3 2-4 0-0 0-1 4-10	M-A 2-2 5-6 0-0 4-4 1-2 0-0 0-0	0F 2 1 0 1 1 1 1 0	7 2 7 4 3 4 0	тот 7 3 2 8 5 4 4	PF 1 1 1 2 0 0 0	FD 2 6 3 2 4 1 0	15 18 6 12 3 2 14	AS 0 5 1 3 0 0	2 4 0 0 0 0 1	ST 0 1 1 2 2 0	Blo BS 0 0 2 0 4 0	DCks BA 0 1 0 0 0 0 1 0 1 0	+/- 25 32 25 27 26 23 24	FT% Dea Shoc 1 st FG% 3PT% FT% 2 nd FG% 3 rd FG% 3PT% FT%	5-8 d Ball Reb 6-18 3-10 1-2 6-15 5-6 9-13 5-6 9-13 5-1-2 8-10	62.5% ounds: 1, ariod 33.3% 30.0% 50% 40.0% 25.0% 83.3% 69.2% 50.0% 80%
rkar 30 2 4 43 13 23 10	Name Maryam Dauda F Talah Scott G Samara Spencer G Saylor Poffenbarger G Makayla Daniels G Sasha Goforth Carly Keats Cristina Sánchez Cerqueira	Min 22:03 28:50 25:00 24:09 20:02 22:13 24:49 05:43	FG M-A 6-9 6-11 3-8 3-8 1-1 1-4 5-13 0-2	3P M-A 1-1 1-4 0-3 2-4 0-0 0-1 4-10 0-0	M-A 2-2 5-6 0-0 4-4 1-2 0-0 0-0 1-2	0F 2 1 0 1 1 1 1 2 2 2	7 2 7 4 3 4 0	тот 7 3 2 8 5 4 4 4 2	PF 1 1 1 2 0 0 0 0	FD 2 6 3 2 4 1 0 2	15 18 6 12 3 2 14 1	AS 0 5 1 3 0 0 0	2 4 0 0 0 0 1 0	ST 0 0 1 1 2 2 0 0	Blo BS 0 0 0 2 0 4 0 1	0 BA 0 1 0 0 0 1 0 0 1 0 0 0 1 0 0 0 1 0 0 0 0 0 0 0 0 0 0 0 0 0	+/- 25 32 25 27 26 23 24 5	F1% Dea shoc 1 st FG% 3PT% FT% 2 nd FG% 3 rd FG% 3 rd FG% 3 rd FG%	5-8 d Ball Reb 6-18 3-10 1-2 6-15 5-6 9-13 5-6 9-13 5-1-2 8-10 6-19	62.5% ounds: 1, ariod 33.3% 50% 40.0% 25.0% 83.3% 69.2% 50.0% 80% 31.6%
NO. 30 2 4 43 13 23 10 34	Name Maryam Dauda F Taliah Scott G Samara Spencer G Saylor Polfenbarger G Makayla Daniels G Sasha Golorth Carly Keats Cristina Sánchez Cerqueira Jenna Lawrence	Min 22:03 28:50 25:00 24:09 20:02 22:13 24:49 05:43 08:00	FG M-A 6-9 6-11 3-8 3-8 1-1 1-4 5-13 0-2 1-3	3P M-A 1-1 1-4 0-3 2-4 0-0 0-1 4-10 0-0 0-2	M-A 2-2 5-6 0-0 4-4 1-2 0-0 0-0 0-0 1-2 1-2	0F 2 1 0 1 1 1 0 2 2 2	8 DR 5 2 2 7 4 3 4 0 1 0	тот 7 3 2 8 5 4 4 4 2 3	PF 1 1 2 0 0 0 0 1	FD 2 6 3 2 4 1 0 2 1	15 18 6 12 3 2 14 1 3	AS 0 5 1 3 0 0 0 1	2 4 0 0 0 1 0 1 0 0	ST 0 1 1 2 2 0 0 0	Blc BS 0 0 0 2 0 4 0 1 1	BA 0 1 0 0 0 1 0 0 0 0 0 0 0	+/- 25 32 25 27 26 23 24 5 3	FT% Dea Shoc 1 st FG% 3PT% FT% 2 nd FG% 3 rd FG% 3PT% FT%	5-8 d Ball Reb 6-18 3-10 1-2 6-15 5-6 9-13 5-6 9-13 5-1-2 8-10 6-19	62.5% ounds: 1, eriod 33.3% 30.0% 50% 40.0% 25.0% 83.3% 69.2% 50.0% 80% 31.6% 27.3%
rkar 30 2 4 33 13 23 10 34 20 55	Name Maryam Dauda F Taliah Scott G Samara Spencer G Saylor Poffenbarger G Makayla Daniels G Sasha Goforth Carly Keats Oristina Sánchez Cerqueira Jenna Lawrence Karley Johnson	Min 22:03 28:50 25:00 24:09 20:02 22:13 24:49 05:43 08:00 10:00	FG M-A 6-9 6-11 3-8 3-8 1-1 1-4 5-13 0-2 1-3 0-3	3P M-A 1-1 1-4 0-3 2-4 0-0 0-1 4-10 0-0 0-2 0-1	M-A 2-2 5-6 0-0 4-4 1-2 0-0 0-0 1-2 1-2 1-2	0F 2 1 0 1 1 1 2 2 2 2	8 DR 5 2 2 7 4 3 4 0 1 0 4	TOT 7 3 2 8 5 4 4 2 3 2	PF 1 1 1 2 0 0 0 0 1 0 0	FD 2 6 3 2 4 1 0 2 1 2	15 18 6 12 3 2 14 1 3 1	AS 0 5 1 3 0 0 0 1 0	2 4 0 0 0 1 0 0 0 0 0 0 0 0 0	ST 0 1 1 2 2 0 0 0 1	Blc BS 0 0 2 0 4 0 1 1 0	DCks BA 0 1 0 0 0 1 0 0 0 0 0 0 0	+/- 25 32 25 27 26 23 24 5 3 10	FT% Dea Shoc 1 st FG% 3PT% FT% 3 rd FG% 3PT% FT% 4 th FG% 3PT%	5-8 d Ball Rebo ting By Pr 6-18 3-10 1-2 6-15 6-15 6-15 5-6 9-13 1-2 8-10 6-19 6-19 6-11	62.5% ounds: 1, eriod 33.3% 30.0% 50% 40.0% 25.0% 83.3% 69.2% 50.0% 80% 31.6% 27.3% 50%
NO. 30 2 4 43 13 23 10 34 20	Name Maryam Dauda F Taliah Scott G Saylor Poffenbarger G Makayla Daniels G Sasha Goforth Carly Keats Cristina Sánchez Cerqueira Jenna Lawrence Karley Johnson Emrine Ellis Loren Lindsey	Min 22:03 28:50 25:00 24:09 20:02 22:13 24:49 05:43 08:00 10:00 05:35	FG M-A 6-9 6-11 3-8 3-8 1-1 1-4 5-13 0-2 1-3 0-3 1-3	3P M-A 1-1 1-4 0-3 2-4 0-0 0-1 4-10 0-0 0-2 0-1 0-1 0-1	M-A 2-2 5-6 0-0 4-4 1-2 0-0 0-0 1-2 1-2 1-2 1-2 0-0	0F 2 1 0 1 1 1 1 2 2 2 2 0	8 DR 5 2 2 7 4 3 4 0 1 0 4	ToT 7 3 2 8 5 4 4 4 2 3 2 4	PF 1 1 0 1 2 0 0 0 0 1 0 1 1 0 1	FD 2 6 3 2 4 1 0 2 1 2 1 2 0	15 18 6 12 3 2 14 1 3 1 2	AS 0 5 1 3 0 0 0 0 1 0 0	2 4 0 0 0 0 1 0 0 0 0 0 0 0 0 0	ST 0 0 1 1 2 2 0 0 0 0 0 1 0	Bld BS 0 0 0 2 0 4 0 1 1 0 0	DCks BA 0 1 0 0 0 0 1 0 0 0 0 0 0 0 0	+/- 25 32 25 27 26 23 24 5 3 10 2	F1% Dea Shoc 1 st FG% 3PT% FT% 3 rd FG% 3PT? FT% 4 th FG% 3PT? FT%	5-8 d Ball Rebi 6-18 6-18 6-18 6-18 1-2 6-15 1-4 5-6 9-13 1-2 8-10 6-19 6-11 1-2 8-10 6-11 1-2 8-10 8-10 1-2 8-10 1-2 8-10 1-2 10 1-2 8-10	62.5% ounds: 1, eriod 33.3% 30.0% 50% 40.0% 25.0% 83.3% 69.2% 50.0% 80% 31.6% 27.3% 50% 41.5%
rkar 30 2 4 43 13 23 10 34 20 55 21 Tear	Name Maryam Dauda F Taliah Scott G Samara Spencer G Makayal Daniels G Sasha Goforth Carly Keats Cristina Sänchez Cerqueira Jenna Lawrence Karley Johnson Emrie Ellis Loren Lindsey m	Min 22:03 28:50 25:00 24:09 20:02 22:13 24:49 05:43 08:00 10:00 05:35	FG M-A 6-9 6-11 3-8 3-8 1-1 1-4 5-13 0-2 1-3 0-3 1-3	3P M-A 1-1 1-4 0-3 2-4 0-0 0-1 4-10 0-0 0-2 0-1 0-1 0-1	M-A 2-2 5-6 0-0 4-4 1-2 0-0 0-0 1-2 1-2 1-2 1-2 0-0	OFF 2 1 0 1 1 1 2 2 2 0 0 1	B DR 5 2 2 7 4 3 4 3 4 0 1 0 4 0 4 0 2	ToT 7 3 2 8 5 4 4 2 3 2 4 2 4 0 3	PF 1 1 0 1 2 0 0 0 0 1 0 1 1 0 1	FD 2 6 3 2 4 1 0 2 1 2 1 2 0	15 18 6 12 3 2 14 1 3 1 2 0	AS 0 5 1 3 0 0 0 0 1 0 0	2 4 0 0 0 1 0 0 0 0 0 0 0 0 0 0	ST 0 0 1 1 2 2 0 0 0 0 0 1 0 0	Bld BS 0 0 0 2 0 4 0 1 1 0 0	DCks BA 0 1 0 0 0 0 1 0 0 0 0 0 0 0 0	+/- 25 32 25 27 26 23 24 5 3 10 2	FT% Dea Shoc 1 st FG% 3PT% FT% 2 nd FG% 3 rd FG% 3 rd FG% 3PT% FT% 4 th FG% 3PT% FT% GM FG%	5-8 d Ball Rebi 6-18 6-18 6-18 6-18 1-2 6-15 1-4 5-6 9-13 1-2 8-10 6-19 6-11 1-2 8-10 6-11 1-2 8-10 8-10 1-2 8-10 1-2 8-10 1-2 10 1-2 8-10	62.5% ounds: 1,
rkar 30 2 4 43 13 23 10 34 20 55 21 Tear	Name Maryam Dauda F Taliah Scott G Samara Spencer G Makayal Daniels G Sasha Goforth Carly Keats Cristina Sänchez Cerqueira Jenna Lawrence Karley Johnson Emrie Ellis Loren Lindsey m	Min 22:03 28:50 25:00 24:09 20:02 22:13 24:49 05:43 08:00 10:00 05:35	FG M-A 6-9 6-11 3-8 3-8 1-1 1-4 5-13 0-2 1-3 0-3 1-3 0-0	3P M-A 1-1 1-4 0-3 2-4 0-0 0-1 4-10 0-0 0-2 0-1 0-1 0-0 0-1 0-0	м-а 2-2 5-6 0-0 4-4 1-2 0-0 0-0 1-2 1-2 1-2 1-2 0-0 0-0	OFF 2 1 0 1 1 1 2 2 2 0 0 1	B DR 5 2 2 7 4 3 4 3 4 0 1 0 4 0 4 0 2	ToT 7 3 2 8 5 4 4 2 3 2 4 2 4 0 3	PF 1 1 0 1 2 0 0 0 0 1 0 1 0 1 0	FD 2 6 3 2 4 1 0 2 1 2 0 0 0	15 18 6 12 3 2 14 1 3 1 2 0 0	AS 0 0 5 1 3 0 0 0 1 0 0 1 1 0 0 1 1	2 4 0 0 0 0 1 0 0 0 0 0 0 0 1 8	ST 0 1 1 2 2 0 0 0 1 0 0 1 0 0 7	Blc BS 0 0 0 2 0 4 0 1 1 0 0 0 8	BA 0 1 0 0 0 1 0 0 0 0 0 0 0 0 0 0 2	+/- 25 32 25 27 26 23 24 5 3 10 2 3 41	FT% Dea Shoc 1 st FG% 3PT% FT% 2 nd FG% 3PT? FT% 4 th FG% 3PT? FT% GM FG% 3PT? FT%	5-8 d Ball Rebo 6-18 3-10 1-2 6-15 5-1-4 5-6 9-13 5-1-2 8-10 6-19 5-12 8-10 6-19 5-11 1-2 27-65 8-27 15-20	62.5% ounds: 1, 33.3% 30.0% 50% 40.0% 25.0% 83.3% 69.2% 50.0% 80% 31.6% 27.3% 50.0% 41.5% 29.6% 75.0%
rkar 30 2 4 43 13 23 10 34 20 55 21 Tear	Name Maryam Dauda F Talah Scott G Samara Spencer G Saylor Poffenbarger G Makayia Daniels G Sasha Golorth Carly Keats Cristina Sánchez Cerqueira Jenna Lawrence Karley Johnson Emrire Eliis Loren Lindsey m als	Min 22:03 28:50 25:00 24:09 20:02 22:13 24:49 05:43 08:00 10:00 05:35 03:36	FG M-A 6-9 6-11 3-8 3-8 1-1 1-4 5-13 0-2 1-3 0-3 1-3 0-0	3P M-A 1-1 1-4 0-3 2-4 0-0 0-1 4-10 0-0 0-2 0-1 0-1 0-0 0-1 0-0	м-а 2-2 5-6 0-0 4-4 1-2 0-0 0-0 1-2 1-2 1-2 1-2 0-0 0-0	OFF 2 1 0 1 1 1 2 2 2 0 0 1	B DR 5 2 2 7 4 3 4 3 4 0 1 0 4 0 4 0 2	ToT 7 3 2 8 5 4 4 2 3 2 4 2 4 0 3	PF 1 1 0 1 2 0 0 0 0 1 0 1 0 1 0	FD 2 6 3 2 4 1 0 2 1 2 0 0 0	15 18 6 12 3 2 14 1 3 1 2 0 0	AS 0 0 5 1 3 0 0 0 1 0 0 1 1 0 0 1 1	2 4 0 0 0 0 1 0 0 0 0 0 0 0 1 8	ST 0 1 1 2 2 0 0 0 1 0 0 1 0 0 7	Blc BS 0 0 0 2 0 4 0 1 1 0 0 0 8	BA 0 1 0 0 0 1 0 0 0 0 0 0 0 0 0 0 2	+/- 25 32 25 27 26 23 24 5 3 10 2 3	FT% Dea Shoc 1 st FG% 3PT% FT% 2 nd FG% 3PT? FT% 4 th FG% 3PT? FT% GM FG% 3PT? FT%	5-8 d Ball Reb 6-18 6-18 6-18 6-18 6-19 6-15 1-4 5-6 9-13 6-19 6-19 6-19 6-19 6-19 6-19 1-2 27-65 8-27	62.5% ounds: 1, 33.3% 30.0% 50% 40.0% 25.0% 83.3% 69.2% 50.0% 80% 31.6% 27.3% 50.0% 41.5% 29.6% 75.0%
NO. 30 0 2 4 43 13 23 10 34 20 55 21 Tear Tota	Name Maryam Dauda F Taíah Scott G Samara Spener G Saylor Poffenbarger G Makayla Daniels G Sasha Goforth Carly Keats Cristina Sánchez Cerqueira Jenna Lawrence Karley Johnson Emrie Ellis Loren Lindsey m tais LR	Min 22:03 28:50 25:00 24:09 20:02 22:13 24:49 05:43 08:00 10:00 05:35 03:36 ARK	FG M-A 6-9 6-11 3-8 3-8 1-1 1-4 5-13 0-2 1-3 0-3 1-3 0-0 27-65	3P M-A 1-1 1-4 0-3 2-4 0-0 0-1 4-10 0-0 0-2 0-1 0-1 0-0 0-1 0-0	M-A 2-2 5-6 0-0 4-4 1-2 0-0 0-0 1-2 1-2 1-2 0-0 0-0 0-0 15-2	OFF 2 1 0 1 1 1 2 2 2 0 0 1	B DR 5 2 2 7 4 3 4 3 4 0 1 0 4 0 4 0 2	ToT 7 3 2 8 5 4 4 2 3 2 4 2 4 0 3	PF 1 1 1 0 1 2 0 0 0 1 0 1 0 7	FD 2 6 3 2 4 1 0 2 4 1 2 0 0 0 2 3	15 18 6 12 3 2 14 1 3 1 2 0 0 77	AS 0 0 5 1 3 0 0 0 1 0 0 1 1 0 0 1 1	2 4 0 0 0 1 0 0 0 0 0 0 0 0 1 8 8	ST 0 0 1 1 2 2 0 0 0 0 1 0 0 0 1 0 0 7 7	Blc BS 0 0 2 0 4 0 1 1 1 0 0 0 8 Fou	BA 0 1 0 1 0 1 0 0 1 0 1 0 1 1 1 1 1 1 1 1	+/- 25 32 25 27 26 23 24 5 3 10 2 3 41	FT% Dea Shoc 1 st FG% 3PT% FT% 2 nd FG% 3PT? FT% 4 th FG% 3PT? FT% GM FG% 3PT? FT%	5-8 d Ball Rebo 6-18 3-10 1-2 6-15 5-1-4 5-6 9-13 5-1-2 8-10 6-19 5-12 8-10 6-19 5-11 1-2 27-65 8-27 15-20	62.5% ounds: 1, 33.3% 30.0% 50% 40.0% 25.0% 83.3% 69.2% 50.0% 80% 31.6% 27.3% 50.0% 41.5% 29.6% 75.0%
NO. 30 0 2 4 43 13 23 10 34 20 55 21 Tear Tota	Name Maryam Dauda F Talah Scott G Samara Spencer G Saylor Poffenbarger G Makayia Daniels G Sasha Golorth Carly Keats Cristina Sánchez Cerqueira Jenna Lawrence Karley Johnson Emrire Eliis Loren Lindsey m als	Min 22:03 28:50 25:00 24:09 20:02 22:13 24:49 05:43 08:00 10:00 05:35 03:36 ARK	FG M-A 6-9 6-11 3-8 3-8 1-1 3-8 3-8 1-1 4 5-13 0-2 1-3 0-2 1-3 0-3 1-3 0-0 27-65	3P M-A 1-1 1-4 0-3 2-4 0-0 0-1 4-10 0-0 0-2 0-1 0-1 0-1 0-1 8-27	M-A 2-2 5-6 0-0 4-4 1-2 0-0 0-0 0-0 1-2 1-2 1-2 1-2 0-0 0-0 0-0 15-20	OFF 2 1 0 1 1 1 2 2 2 0 0 1	5 2 2 7 4 3 4 0 1 0 4 0 2 3 34	TOT 7 3 2 8 5 4 4 2 3 2 4 4 2 4 0 3 3 47	PF 1 1 1 0 1 2 0 0 0 1 0 1 0 7	FD 2 6 3 2 4 1 0 2 4 1 2 0 0 0 2 3	15 18 6 12 3 2 14 1 3 1 2 0 0 77 77	AS 0 0 5 1 3 0 0 0 1 0 0 1 1 0 0 1 1 1 1 1 1 1 7 0 0 9 7 8	2 4 0 0 0 1 0 0 0 0 0 0 0 0 0 0 1 8 8 echr	ST 0 0 1 1 2 2 0 0 0 0 0 1 0 0 0 1 0 0 0 1 1 0 0 0 1 1 2 2 0 0 0 0	Blc BS 0 0 2 0 4 0 1 1 1 0 0 0 8 Fou	BA 0 1 0 0 1 0 0 0 0 0 0 0 0 0 0 0 0 0 0 0 0 0 0 0 0 0 0 0 0 0 0 0 0	+/- 25 32 25 27 26 23 24 5 3 10 2 3 41	FT% Dea Shoc 1 st FG% 3PT% FT% 2 nd FG% 3PT? FT% 4 th FG% 3PT? FT% GM FG% 3PT? FT%	5-8 d Ball Rebo 6-18 3-10 1-2 6-15 5-1-4 5-6 9-13 5-1-2 8-10 6-19 5-12 8-10 6-19 5-11 1-2 27-65 8-27 15-20	62.5% ounds: 1, 33.3% 30.0% 50% 40.0% 25.0% 83.3% 69.2% 50.0% 80% 31.6% 27.3% 50.0% 41.5% 29.6% 75.0%
NO. 30 0 2 4 43 13 23 10 34 20 55 21 Tear Tota Bigg	Name Naryam Dauda F Taíah Scott G Samara Spencer G Saylor Potfenbarger G Makayla Daniels G Sasha Golorth Carly Keats Cerstina Sánchez Cerqueira Jenna Lawrence Karley Johnson Emrie Ellis Loren Lindsey m ats	Min 22:03 28:50 25:00 24:09 20:02 22:13 24:49 05:43 08:00 10:00 05:35 03:36 ARK	FG M-A 6-9 6-11 3-8 3-8 1-1 5-13 0-2 1-3 0-3 1-3 0-0 27-65 27-65	3P M-A 1-1 1-4 0-3 2-4 0-0 0-1 4-10 0-0 0-2 0-1 0-1 0-1 0-0 8-27 Second Second 	M-A 2-2 5-6 0-0 4-4 1-2 0-0 0-0 0-0 1-2 1-2 1-2 1-2 0-0 0-0 0-0 15-20	OFF 2 1 0 1 1 1 2 2 2 0 0 1	2 DR 5 2 2 2 7 4 3 4 0 1 0 4 0 2 3 34 LR	TOT 7 3 2 8 5 4 4 2 3 2 4 4 2 4 0 3 3 7 ARI	PF 1 1 1 0 1 2 0 0 0 1 0 1 0 7	FD 2 6 3 2 4 1 0 2 1 2 0 0 2 3 Peri	15 18 6 12 3 2 14 1 3 1 2 14 1 3 1 2 0 0 77 77 0 0 1 5	AS 0 5 1 3 0 0 0 1 1 0 0 1 1 1 1 1 1 1 1 1 1 0 0 0 2 1 0 0 0 0	2 4 0 0 0 1 0 0 0 0 0 0 0 0 0 0 1 8 echr	ST 0 0 1 1 2 2 0 0 0 0 1 0 0 0 1 0 0 0 7 7 iical Scot 4th	Bld BS 0 0 2 0 4 0 1 1 1 0 0 0 4 5 0 7 0 8 Fou	BA 0 1 0 0 1 0 0 0 0 0 0 0 0 0 0 0 0 0 0 0 0 0 0 0 0 0 0 0 0 0 0 0 0	+/- 25 32 25 27 26 23 24 5 3 10 2 3 41	FT% Dea Shoc 1 st FG% 3PT% FT% 2 nd FG% 3PT? FT% 4 th FG% 3PT? FT% GM FG% 3PT? FT%	5-8 d Ball Rebo 6-18 3-10 1-2 6-15 5-1-4 5-6 9-13 5-1-2 8-10 6-19 5-12 8-10 6-19 5-11 1-2 27-65 8-27 15-20	62.5% ounds: 1, 33.3% 30.0% 50% 40.0% 25.0% 83.3% 69.2% 50.0% 80% 31.6% 27.3% 50.0% 41.5% 29.6% 75.0%
NO. 30 0 2 4 43 13 23 10 34 20 55 21 Tear Tota Bigg	Name Naryam Dauda F Taíah Scott G Samara Spencer G Saylor Potfenbarger G Makayla Daniels G Sasha Golorth Carly Keats Cerstina Sánchez Cerqueira Jenna Lawrence Karley Johnson Emrie Ellis Loren Lindsey m ats	Min 22:03 28:50 25:00 24:09 20:02 22:13 24:49 05:43 08:00 10:00 05:35 03:36 ARK 2(4 th 5:	FG M-A 6-9 6-11 3-8 3-8 1-1 1-4 5-13 0-2 1-3 0-2 1-3 0-2 1-3 0-0 27-65 27-65	3P M-A 1-1 1-4 0-3 2-4 0-0 0-1 4-10 0-0 0-2 0-1 0-1 0-1 0-1 8-27 Second Second 	M-A 2-2 5-6 0-0 4-4 1-2 0-0 0-0 1-2 1-2 1-2 1-2 0-0 0-0 15-20 rom	0 PP 2 2 1 0 1 1 1 1 1 1 0 2 2 2 2 2 0 0 0 0 1 1 0 13	Image: constraint of the second sec	TOT 7 3 2 8 5 4 2 3 2 4 2 3 2 4 2 3 2 4 18	PF 1 1 1 0 1 2 0 0 0 1 0 1 0 7	FD 2 6 3 2 4 1 0 2 4 1 2 0 0 0 2 3	15 18 6 12 3 2 14 1 3 1 2 0 0 77 77	AS 0 0 5 1 3 0 0 0 1 0 0 1 1 0 0 1 1 1 1 1 1 1 7 0 0 9 7 8	2 4 0 0 0 1 0 0 0 0 0 0 0 0 0 0 1 8 8 echr	ST 0 0 1 1 2 2 0 0 0 0 0 1 0 0 0 1 0 0 0 1 1 0 0 0 1 1 2 2 0 0 0 0	Blc BS 0 0 2 0 4 0 1 1 1 0 0 0 8 Fou	BA 0 1 0 0 1 0 0 0 0 0 0 0 0 0 0 0 0 0 0 0 0 0 0 0 0 0 0 0 0 0 0 0 0	+/- 25 32 25 27 26 23 24 5 3 10 2 3 41	FT% Dea Shoc 1 st FG% 3PT% FT% 2 nd FG% 3PT? FT% 4 th FG% 3PT? FT% GM FG% 3PT? FT%	5-8 d Ball Rebo 6-18 3-10 1-2 6-15 5-1-4 5-6 9-13 5-1-2 8-10 6-19 5-12 8-10 6-19 5-11 1-2 27-65 8-27 15-20	62.5% ounds: 1, 1 33.3% 30.0% 50% 40.0% 25.0% 83.3% 69.2% 50.0% 83.3% 69.2% 50.0% 31.6% 27.3% 50.0% 41.5% 29.6% 75.0%
NO. 30 0 2 4 13 23 10 34 20 55 21 Tear Bigg Bases	Name Maryam Dauda F Talah Scott G Samara Spencer G Saylor Poffenbarger G Makayia Daniels G Sasha Goforth Carly Keats Cristina Sánchez Cerqueira Jerna Lawrence Karley Johnson Emrire Elils Loren Lindsey m ts Exter 2 (1 st 9-30) 42 Scoring Run 4(4° 3-30) 12	Min 22:03 28:50 25:00 24:09 20:02 22:13 24:49 05:43 08:00 10:00 05:35 03:36 ARK 2(4 th 5:	FG M-A 6-9 6-11 3-8 3-8 1-1 1-4 5-13 0-2 1-3 0-3 1-3 0-0 227-65 227-65 86 86 86 86 86 86 86 86 86 86 86 86 86	3P M-A 1-1 1-4 0-3 2-4 0-0 0-1 4-10 0-0 0-2 0-1 0-1 0-0 8-27 8-27 sints f	M-A 2-2 5-6 0-0 4-4 1-2 0-0 0-0 0-0 1-2 1-2 1-2 0-0 0-0 0-0 15-20 rom rs Char	0 PP 2 2 1 0 1 1 1 1 1 1 0 2 2 2 2 2 0 0 0 0 1 1 0 13	DR 5 2 7 4 3 4 0 1 0 2 3 34 6 16	TOT 7 3 2 8 5 4 2 8 5 4 2 8 5 4 2 3 2 4 0 3 4 0 3 4 18 36	PF 1 1 1 0 1 2 0 0 0 1 0 1 0 7	FD 2 6 3 2 4 1 0 2 1 2 0 0 2 3 Peri	15 18 6 12 3 2 14 1 3 1 2 0 0 77 77 00 t 1st 4	AS 0 5 1 3 0 0 0 1 1 0 0 1 1 1 1 1 1 1 1 0 0 0 1 1 0 0 0 1 1 0 0 0 1 1 0 0 0 0 1 1 0 0 0 0 1 1 3 0 0 0 1 1 0 0 0 0	2 4 0 0 0 1 0 0 0 0 0 0 0 0 0 0 1 8 echr	ST 0 0 1 1 2 2 0 0 0 0 1 0 0 0 1 0 0 0 7 7 ical Scot 4th	Bld BS 0 0 2 0 4 0 1 1 1 0 0 0 4 5 0 7 0 8 Fou	BA 0 1 0 0 1 0 0 0 0 0 0 0 0 0 0 0 0 0 0 0 0 0 0 0 0 0 0 0 0 0 0 0 0	+/- 25 32 25 27 26 23 24 5 3 10 2 3 41	FT% Dea Shoc 1 st FG% 3PT% FT% 2 nd FG% 3PT? FT% 4 th FG% 3PT? FT% GM FG% 3PT? FT%	5-8 d Ball Rebo 6-18 3-10 1-2 6-15 5-1-4 5-6 9-13 5-1-2 8-10 6-19 5-12 8-10 6-19 5-11 1-2 27-65 8-27 15-20	62.5% ounds: 1, 1 33.3% 30.0% 50% 40.0% 25.0% 83.3% 69.2% 50.0% 83.3% 69.2% 50.0% 31.6% 27.3% 50.0% 41.5% 29.6% 75.0%

NCAA

Official Basketball Box Score - Final Arkansas at Arkansas State 11/17/23 First National Bank Arena, Jonesboro, A 2023-24 Women's Basketbal

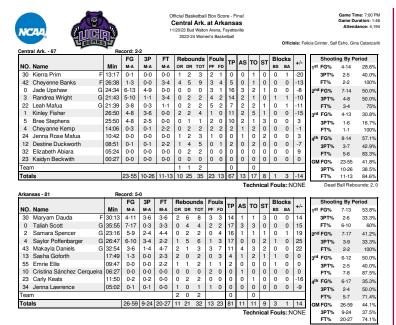
sboro, Ark.

Game Time: 7:00 PM Game Duration: 1:45 Attendance: 3,208

	isas - 82			cord: 4- FG	3P	FT	Re	hou	nds	Fo	ule					Blo	cks		Г	Shootir	ng By Pe	ariod
NO.	Name		Min	M-A	M-A	M-A	-			PF		TP	AS	то	ST	BS	BA	+/-	15		6-19	31.6%
30	Maryam Dauda	F	27:04	4-9	3-6	0-0	3	6	9	3	1	11	2	1	0	2	0	-5	Ľ	3PT%	2-13	15.49
0	Taliah Scott	G	40:00	12-21	1-9	9-9	2	3	5	2	6	34	2	9	1	0	0	15		FT%	2-2	100%
2	Samara Spencer	G	31:42	3-6	0-2	3-3	0	3	3	2	2	9	3	1	2	0	0	21	2r	d FG%	11-20	55.0%
4	Saylor Poffenbarger	G	29:48	4-10	1-5	0-0	4	10	14	2	3	9	4	1	0	0	0	8		3PT%	3-10	30.05
43	Makayla Daniels	G	36:03	3-9	2-7	0-0	0	4	4	1	2	8	2	1	1	0	0	8		FT%	1-1	1009
13	Sasha Goforth		15:49	1-4	0-3	0-0	1	1	2	1	1	2	1	1	0	1	0	6	3r	d FG%	7-14	50.09
55	Emrie Ellis		12:56	2-2	2-2	0-0	0	0	0	4	0	6	1	0	0	0	0	20	Ē	3PT%	4-9	44.49
23	Carly Keats		06:38	1-2	1-2	0-0	0	1	1	0	1	3	1	0	0	0	0	2		FT%	7-7	1009
Tear	n						0	2	2			0		1					4t	h FG%	6-10	60.05
Tota	ls			30-63	10-36	12-12	10	30	40	15	16	82	16	15	4	3	0	15	Ľ	3PT%	1-4	25.09
													Te	chn	ical	Foul	s::N	DNE		FT%	2-2	1009
																			G	M FG%	30-63	47.6
																				3PT%	10-36	27.8
																				FT%	12-12	100.0

				cord: 1- FG	3P	FT	Re	bou	nds	Fo	uls					Blo	cks		Shoot	ing By P	eriod
NO.	Name		Min	M-A	M-A	M-A	OR	DR	тот	PF	FD	IP	AS	10	SI	BS	ва	+/-	1 st FG%	6-14	42.9%
25	Kendra Gillispie	F	16:39	3-11	0-0	3-3	4	7	11	2	4	9	0	3	0	0	1	-12	3PT%	1-5	20.0%
7	Mailyn Wilkerson	G	27:09	0-8	0-8	3-3	2	2	4	3	2	3	2	1	1	0	0	-6	FT%	2-2	100%
15	Annaliese Griffin	G	27:32	3-5	2-4	1-2	1	3	4	3	1	9	1	2	0	0	0	-5	2 nd FG%	6-17	35.39
23	Izzy Higginbottom	G	38:48	9-14	2-2	7-8	0	1	1	1	4	27	2	1	2	0	1	-9	3PT%	1-7	14.39
24	Lauryn Pendleton	G	29:23	4-12	1-4	2-2	1	2	3	2	2	11	3	2	1	0	1	-7	FT%	5-5	100%
42	Melodie Kapinga		18:12	1-3	0-0	2-2	1	4	5	2	1	4	2	0	0	0	0	3	3rd FG%	5-15	33.3%
2	Wynter Rogers		15:37	0-3	0-2	0-0	0	3	3	1	1	0	1	0	0	0	0	-14	3PT%	0-2	0.0%
3	Crislyn Rose		15:34	1-3	0-2	0-0	0	0	0	2	0	2	0	1	1	0	0	-17	FT%	3-3	100%
14	Emma Imevbore		02:00	0-0	0-0	0-0	0	0	0	0	0	0	0	0	0	0	0	-2	4th FG%	5-15	33.3%
30	Kiayra Ellis		09:06	1-2	0-1	0-0	0	0	0	0	0	2	0	0	1	0	0	-6	3PT%	3-9	33.3%
Геал	n						0	1	1			0		0					FT%	8-10	80%
Гota	ls			22-61	5-23	18-20	9	23	32	16	15	67	11	10	6	0	3	-15	GM FG%	22-61	36.1%
													Te	echr	ical	Fou	ls::N	ONE	3PT%	5-23	21.7%
																			FT%	18-20	90.0%
																			Dead	Ball Reb	ounds: 2,

	ARK	ASU									
Biggest lead	a cord a an	a cost a cas	Points from	ARK	ASU	Perio	od b	y Pe	riod	Sco	ring
	21 (3 rd 0:02)	- ()	Turnovers	13	11		1st	2nd	3rd	4th	TOT
Best Scoring Run	10(2 nd 2:09)	9(4 th 7:27)	Paint	28	26						
Lead Changes	11		Second Chance	16	14	ARK	16	26	25	15	82
Times Tied	4		Fast Breaks	10	2	ASU	40	40	13	~	67
Time with Lead	28:12	06:59	Bench	11	8	ASU	15	18	13	21	67



	UCA	ARK									
Biggest lead				UCA	ARK	Perio	od b	y Pe	riod	Sco	oring
		20 (2 nd 2:59)	Turnovers	12	20		1st	2nd	3rd	4th	TOT
Best Scoring Run	12(2 nd 0:35)	9(1 st 5:42)	Paint	24	24						
Lead Changes		0	Second Chance	9	14	UCA	12	21	10	24	67
Times Tied		1	Fast Breaks	9	9	ARK	00	19	01	19	81
Time with Lead	00:00	38:57	Bench	25	6	ARK	22	19	21	19	61

				cord: 3-		C 1/24/23 :	Wis	oast C	ketball I SIN (redit Ur Wome	at A	rka rena,	nsa: Fort	5	, Fla.			Offi	ials:	Falisa C	Green, Eric	Game Du Atter	me: 2:00 F uration: 1: ndance: 6 shlee Goo
nacc	113111 - 02		ne	FG	3P	FT	Be	bou	nds	Fou	ls					Blo	cks			Shootin	ng By Po	eriod
NO.	Name		Min	M-A	M-A	M-A	OR	DR			FD	TP	AS	то	ST	BS	BA	+/-	1st	FG%	6-16	37.5%
25	Serah Williams	F	36:13	2-7	0-2	5-7	1	8	9	1	6	9	1	5	1	1	2	-6		3PT%	5-7	71.4%
3	Brooke Schramek	G	25:49	2-8	1-4	1-2	0	2	2	4	1	6	2	3	0	0	2	-2		FT%	1-2	50%
13	Ronnie Porter	G	38:40	3-15	2-5	0-0	2	8	10	3	1	8	1	2	5	1	1	-6	2 nd	FG%	6-14	42.9%
23	D'Yanis Jimenez	G	34:13	6-10	2-2	3-4	0	4	4	2	4	17	2	3	1	0	0	6	T	3PT%	2-5	40.0%
24	Natalie Leuzinger	G	22:16	4-6	1-2	0-0	1	1	2	5	0	9	0	1	0	0	0	-4		FT%	0-0	0%
15	Sania Copeland		32:06	4-8	3-6	0-0	0	3	3	2	2	11	5	3	0	0	1	-8	3rd	FG%	6-17	35.3%
11	Ana Guillen		09:47	1-2	0-1	0-0	0	0	0	1	0	2	1	0	0	1	0	з	-	3PT%	1-5	20.0%
12	Tessa Grady		00:56	0-0	0-0	0-0	0	1	1	0	0	0	0	1	0	0	0	2		FT%	1-1	100%
Tean	ı						2	7	9			0		0							4-9	44.4%
																			Attr	FG%		
ota	IS			22-56	9-22	9-13	6	34	-	18	14	62	12	18	7	3	6	-3	4 th	FG% 3PT%	4-9	20.0%
lota	IS			22-56	9-22	9-13	6	34	-	18	14						6 s: :N		4 th			
lota	IS			22-56	9-22	9-13	6	34	-	18	14									3PT%	1-5	20.0%
lota	15			22-56	9-22	9-13	6	34	-	18	14									3PT% FT%	1-5 7-10	20.0% 70%
Tota	S			22-56	9-22	9-13	6	34	-	18	14									3PT% FT% FG%	1-5 7-10 22-56	20.0% 70% 39.3%
	-					9-13	6	34	-	18	14									3PT% FT% FG% 3PT% FT%	1-5 7-10 22-56 9-22 9-13	20.0% 70% 39.3% 40.9%
	sas - 65		Re	cord: 6-	0				40	-						Foul	Is::N			3PT% FT% FG% 3PT% FT% Dead	1-5 7-10 22-56 9-22 9-13 Ball Rebo	20.0% 70% 39.3% 40.9% 69.2% punds: 1,
rkan	sas - 65			cord: 6- FG) 3P	FT	R	ebo	40 unds	Fo	uls			echn	ical	Foul	Is::N		GM	3PT% FT% FG% 3PT% FT% Dead	1-5 7-10 22-56 9-22 9-13 Ball Rebo	20.0% 70% 39.3% 40.9% 69.2% punds: 1, eriod
rkan	sas - 65 Name		Min	cord: 6- FG M-A	о 3Р м-а	FT M-A	R	ebo	40 unds TOT	Fo	uls FD	62 TP	Te	TO	ical ST	Foul Blc BS	IS::N	+/-	GM	3PT% FT% FG% 3PT% FT% Dead Shootin FG%	1-5 7-10 22-56 9-22 9-13 Ball Rebo	20.0% 70% 39.3% 40.9% 69.2% ounds: 1, eriod 20.0%
nkan NO. 30	sas - 65 Name Maryam Dauda	F	Min 31:20	Cord: 6- FG M-A 2-4	о ЗР м-а 0-1	FT M-A 0-0	R	ebo R DR	40 unds <u>TOT</u> 11	Fo PF 4	uls FD	62 TP 4	Te AS 3	TO 2	ical ST	Foul Blo BS 3	ocks BA 0	+/- 8	GM	3PT% FT% FG% 3PT% FT% Dead Shootin FG% 3PT%	1-5 7-10 22-56 9-22 9-13 Ball Rebo ng By Pr 4-20 4-15	20.0% 70% 39.3% 40.9% 69.2% punds: 1, eriod 20.0% 26.7%
nkan NO. 30 0	sas - 65 Name Maryam Dauda Taliah Scott	G	Min 31:20 37:56	cord: 6- FG M-A 2-4 6-20	3P M-A 0-1 4-12	FT M-A 0-0 2-2	R 01 6	lebo R DR 5 5	40 unds TOT 11 5	Fo PF 4	uls FD 0 2	62 TP 4 18	AS 3	2 1	ST	Blc BS 3 0	OCKS BA 0 0	+/- 8 3	GM	3PT% FT% FG% 3PT% FT% Dead Shootin FG% 3PT% FT%	1-5 7-10 22-56 9-22 9-13 Ball Rebo 4-20 4-15 0-2	20.0% 70% 39.3% 40.9% 69.2% ounds: 1, eriod 20.0% 26.7% 0%
NO. 30 0 2	sas - 65 Name Maryam Dauda Taliah Scott Samara Spencer	G	Min 31:20 37:56 35:15	cord: 6- FG M-A 2-4 6-20 3-17	3P M-A 0-1 4-12 3-11	FT M-A 0-0 2-2 4-6	R 01 6 0	ebo R DR 5 5 5	40 unds ToT 11 5 6	Fo PF 4 1	uls FD 0 2 5	62 4 18	AS 3 1 2	2 1 3	ST 2 1 2	Blc BS 3 0	OCKS BA 0 0	+/- 8 3 -2	GM	3PT% FG% 3PT% FG% Dead Shootin FG% 3PT% FT% FG%	1-5 7-10 22-56 9-22 9-13 Ball Rebo 4-20 4-15 0-2 5-20	20.0% 70% 39.3% 40.9% 69.2% bunds: 1, eriod 20.0% 26.7% 0% 25.0%
NO. 30 0 2 4	sas - 65 Name Maryam Dauda Taliah Scott Samara Spencer Saylor Polfenbarger	G G G	Min 31:20 37:56 35:15 32:28	cord: 6- FG M-A 2-4 6-20 3-17 2-8	3P M-A 0-1 4-12 3-11 0-4	FT M-A 0-0 2-2 4-6 0-4	R or 6 0 1 3	ebo R DR 5 5 5 7	40 unds TOT 11 5 6 10	Fo PF 4 1 1	uls FD 0 2 5 3	62 4 18 13 4	AS 3 1 2 2	2 1 3 1	ST 2 1 2 3	Blc BS 3 0 1	0 0 0 0 0 1	+/- 8 3 -2 7	GM	3PT% FG% 3PT% FG% Dead Shootin FG% 3PT% FG% 3PT%	1-5 7-10 22-56 9-22 9-13 Ball Rebo 4-20 4-15 0-2 5-20 2-9	20.0% 70% 39.3% 40.9% 69.2% bunds: 1, eriod 20.0% 26.7% 0% 25.0% 22.2%
NO. 30 0 2 4 43	sas - 65 Naryam Dauda Taliah Scott Samara Spencer Saylor Polfenbarger Makayla Daniels	G	Min 31:20 37:56 35:15 32:28 38:22	cord: 6-1 FG M-A 2-4 6-20 3-17 2-8 7-15	3P M-A 0-1 4-12 3-11 0-4 5-10	FT M-A 0-0 2-2 4-6 0-4 3-6	R ol 6 0 1 3 4	R DR 5 5 5 5 5 7 4	40 unds ToT 11 5 6 10 8	Fo PF 4 1 1 1 3	uls FD 0 2 5 3 5	62 TP 4 18 13 4 22	AS 3 1 2 3	TO 2 1 3 1 4	ST 2 1 2 3 2	ВІС вs 3 0 1 1 1	0 0 0 0 1 1	+/- 8 3 -2 7 4	GM 1 st 2 nd	3PT% FT% FG% 3PT% FT% Dead Shootin FG% 3PT% FG% 3PT% FG% 3PT% FT%	1-5 7-10 22-56 9-22 9-13 Ball Rebo 4-20 4-15 0-2 5-20 2-9 1-2	20.0% 70% 39.3% 40.9% 69.2% bunds: 1, eriod 20.0% 26.7% 0% 25.0% 22.2% 50%
rkan 30 2 4 43 13	sas - 65 Name Maryam Dauda Taliah Scott Saylor Poffenbarger Makayla Daniels Sasha Goforth	G G G	Min 31:20 37:56 35:15 32:28 38:22 06:42	FG FG 2-4 6-20 3-17 2-8 7-15 0-4	3P M-A 0-1 4-12 3-11 0-4 5-10 0-2	FT M-A 0-0 2-2 4-6 0-4 3-6 0-0	R on 6 0 1 3 4 4 0	R DR 5 5 5 5 7 4 0 0	40 40 10 11 5 6 10 8 0	Fo PF 4 1 1 1 3 1	uls FD 0 2 5 3 5 1	62 4 18 13 4 22 0	AS 3 1 2 3 0	TO 2 1 3 1 4 1	ST 2 1 2 3 2 0	Blc BS 3 0 1 1 1 0	00000000000000000000000000000000000000	+/- 8 3 -2 7 4 -4	GM 1 st 2 nd	3PT% FT% FG% 3PT% FT% Dead Shootin FG% 3PT% FG% 3PT% FG% 3PT% FT% FG%	1-5 7-10 22-56 9-22 9-13 Ball Rebo 19 By Pr 4-20 4-15 0-2 5-20 2-9 1-2 7-20	20.0% 70% 39.3% 40.9% 69.2% bunds: 1, 20.0% 26.7% 0% 25.0% 25.0% 50% 35.0%
rkan 30 0 2 4 43 13 55	sas - 65 Maryam Dauda Taliah Scott Samara Spencer Saylor Poffenbarger Makayla Daniels Sasha Goforth Emrie Ellis	G G G	Min 31:20 37:56 35:15 32:28 38:22 06:42 09:30	FG FG 2-4 6-20 3-17 2-8 7-15 0-4 0-0	3P M-A 0-1 4-12 3-11 0-4 5-10 0-2 0-0	FT M-A 0-0 2-2 4-6 0-4 3-6 0-0 0-0	R 01 66 00 11 33 44 00 11	Rebo R DR 5 5 5 5 7 4 0 0	40 40 11 5 6 10 8 0 1	Fo PF 4 1 1 1 3 1 2	uls FD 0 2 5 3 5 1 1	62 TP 4 18 13 4 22 0 0	AS 3 1 2 3 0 0	TO 2 1 3 1 4 1 0	ST 2 1 2 3 2 0 0	Bio BS 3 0 1 1 1 0 0	00000000000000000000000000000000000000	+/- 8 3 -2 7 4 -4 -5	GM 1 st 2 nd	3PT% FG% 3PT% FT% Dead Shootin FG% 3PT% FG% 3PT% FG% 3PT%	1-5 7-10 22-56 9-22 9-13 Ball Rebo 4-20 4-15 0-2 5-20 2-9 1-2 7-20 3-11	20.0% 70% 39.3% 40.9% 69.2% bunds: 1, 20.0% 20.0% 26.7% 0% 25.0% 25.0% 50% 35.0% 27.3%
rkan 30 2 4 33 13 55 23	sas - 65 Maryam Dauda Taliah Scott Samara Spencer Saylor Potfenbarger Makayla Daniels Sasha Goforth Emrie Ellis Carly Keats	G G G	Min 31:20 37:56 35:15 32:28 38:22 06:42	FG FG 2-4 6-20 3-17 2-8 7-15 0-4	3P M-A 0-1 4-12 3-11 0-4 5-10 0-2	FT M-A 0-0 2-2 4-6 0-4 3-6 0-0	R 01 6 0 1 1 3 4 0 1 1	Rebo R DR 5 5 5 5 7 4 0 0	40 40 11 5 6 10 8 0 1 2	Fo PF 4 1 1 1 3 1	uls FD 0 2 5 3 5 1	62 4 18 13 4 22 0 4	AS 3 1 2 3 0	TO 2 1 3 1 4 1 0 0	ST 2 1 2 3 2 0	Blc BS 3 0 1 1 1 0	00000000000000000000000000000000000000	+/- 8 3 -2 7 4 -4	GM 1 st 2 nd 3 rd	3PT% FG% 3PT% FT% Dead Shootin FG% 3PT% FG% 3PT% FG% 3PT% FG% 3PT% FT%	1-5 7-10 22-56 9-22 9-13 Ball Rebo 4-20 4-15 0-2 5-20 2-9 1-2 7-20 3-11 4-6	20.0% 70% 39.3% 40.9% 69.2% 20.0% 20.0% 20.0% 26.7% 0% 25.0% 25.0% 35.0% 27.3% 66.7%
rkan 30 2 4 43 13 55 23 Fean	sas - 65 Margam Dauda Taliah Scott Samara Spencer Saylor Polfenbarger Makayla Daniels Sasha Goforth Emrife Eilis Carly Keats	G G G	Min 31:20 37:56 35:15 32:28 38:22 06:42 09:30	FG M-A 2-4 6-20 3-17 2-8 7-15 0-4 0-0 1-2	3P M-A 0-1 4-12 3-11 0-4 5-10 0-2 0-0 0-1	FT M-A 0-0 2-2 4-6 0-4 3-6 0-0 0-0 0-0 2-2	R 01 6 0 1 3 4 0 1 1 1 3	Rebo R DR 5 5 5 5 7 4 0 0 0 1 8 4	40 40 11 5 6 10 8 0 1 2 7	Fo PF 4 1 1 1 3 1 2 1	uls FD 0 2 5 3 5 1 1 1 1	62 4 18 13 4 22 0 0 4 0	AS 3 1 2 3 0 0 0	TO 2 1 3 1 4 1 0 0 2	ST 2 1 2 3 2 0 0 0	Bic BS 3 0 1 1 1 0 0 0	Docks BA 0 0 1 1 1 1 0 0	+/- 8 3 -2 7 4 -4 -5 4	GM 1 st 2 nd 3 rd	3PT% FG% 3PT% FG% Dead 1 Shootin FG% 3PT% FT% FG% 3PT% FT% FG% 3PT% FT% FG%	1-5 7-10 22-56 9-22 9-13 Ball Rebo 4-20 4-15 0-2 5-20 2-9 1-2 7-20 3-11 4-6 5-10	20.0% 70% 39.3% 40.9% 69.2% bunds: 1, 20.0% 20.0% 25.0% 25.0% 25.0% 25.0% 50.0% 50.0%
rkan 30 2 4 43 13 55 23 Fean	sas - 65 Margam Dauda Taliah Scott Samara Spencer Saylor Polfenbarger Makayla Daniels Sasha Goforth Emrife Eilis Carly Keats	G G G	Min 31:20 37:56 35:15 32:28 38:22 06:42 09:30	FG M-A 2-4 6-20 3-17 2-8 7-15 0-4 0-0 1-2	3P M-A 0-1 4-12 3-11 0-4 5-10 0-2 0-0	FT M-A 0-0 2-2 4-6 0-4 3-6 0-0 0-0	R 01 6 0 1 3 4 0 1 1 1 3	Rebo R DR 5 5 5 5 7 4 0 0 0	40 40 11 5 6 10 8 0 1 2	Fo PF 4 1 1 1 3 1 2 1	uls FD 0 2 5 3 5 1 1	62 4 18 13 4 22 0 4	AS 3 1 2 3 0 0 0 11	TO 2 1 3 1 4 1 0 0 2 14	ST 2 1 2 3 2 0 0 0 10	Blo BS 3 0 1 1 1 0 0 0 0	00000000000000000000000000000000000000	+/- 8 3 -2 7 4 -4 -5 4 3	GM 1 st 2 nd 3 rd	3PT% FG% 3PT% FG% Dead FG% 3PT% FG% 3PT% FG% 3PT% FG% 3PT% FG% 3PT%	1-5 7-10 22-56 9-22 9-13 Ball Rebo ng By Pi 4-20 4-15 0-2 5-20 2-9 1-2 7-20 3-11 4-6 5-10 3-6	20.0% 70% 39.3% 40.9% 69.2% ounds: 1, eriod 20.0% 26.7% 0% 25.0% 25.0% 25.0% 25.0% 35.0% 50.0% 50.0%
NO. 30 2 4 33 13 55 23 Tean	sas - 65 Margam Dauda Taliah Scott Samara Spencer Saylor Polfenbarger Makayla Daniels Sasha Goforth Emrife Eilis Carly Keats	G G G	Min 31:20 37:56 35:15 32:28 38:22 06:42 09:30	FG M-A 2-4 6-20 3-17 2-8 7-15 0-4 0-0 1-2	3P M-A 0-1 4-12 3-11 0-4 5-10 0-2 0-0 0-1	FT M-A 0-0 2-2 4-6 0-4 3-6 0-0 0-0 0-0 2-2	R 01 6 0 1 3 4 0 1 1 1 3	Rebo R DR 5 5 5 5 7 4 0 0 0 1 8 4	40 40 11 5 6 10 8 0 1 2 7	Fo PF 4 1 1 1 3 1 2 1	uls FD 0 2 5 3 5 1 1 1 1	62 4 18 13 4 22 0 0 4 0	AS 3 1 2 3 0 0 0 11	TO 2 1 3 1 4 1 0 0 2 14	ST 2 1 2 3 2 0 0 0 10	Blo BS 3 0 1 1 1 0 0 0 0	Docks BA 0 0 1 1 1 1 0 0	+/- 8 3 -2 7 4 -4 -5 4 3	GM 1 st 2 nd 3 rd	3PT% FG% 3PT% FG% 3PT% FG% 3PT% FG% 3PT% FG% 3PT% FG% 3PT% FG% 3PT% FT%	1-5 7-10 22-56 9-22 9-13 Ball Rebo 19 By Pr 4-20 4-15 0-2 5-20 2-9 1-2 7-20 3-11 4-6 5-10 3-6 6-10	20.0% 70% 39.3% 40.9% 69.2% bunds: 1, 20.0% 20.0% 25.0% 25.0% 25.0% 25.0% 50.0% 50.0%
NO. 30 0 2 4 43 13 55 23	sas - 65 Margam Dauda Taliah Scott Samara Spencer Saylor Polfenbarger Makayla Daniels Sasha Goforth Emrife Eilis Carly Keats	G G G	Min 31:20 37:56 35:15 32:28 38:22 06:42 09:30	FG M-A 2-4 6-20 3-17 2-8 7-15 0-4 0-0 1-2	3P M-A 0-1 4-12 3-11 0-4 5-10 0-2 0-0 0-1	FT M-A 0-0 2-2 4-6 0-4 3-6 0-0 0-0 0-0 2-2	R 01 6 0 1 3 4 0 1 1 1 3	Rebo R DR 5 5 5 5 7 4 0 0 0 1 8 4	40 40 11 5 6 10 8 0 1 2 7	Fo PF 4 1 1 1 3 1 2 1	uls FD 0 2 5 3 5 1 1 1 1	62 4 18 13 4 22 0 0 4 0	AS 3 1 2 3 0 0 0 11	TO 2 1 3 1 4 1 0 0 2 14	ST 2 1 2 3 2 0 0 0 10	Blo BS 3 0 1 1 1 0 0 0 0	00000000000000000000000000000000000000	+/- 8 3 -2 7 4 -4 -5 4 3	GM 1 st 2 nd 3 rd	3PT% FG% 3PT% FG% 3PT% FG% 3PT% FG% 3PT% FG% 3PT% FG% 3PT% FG% 3PT% FG% 3PT% FG%	1.5 7-10 22-56 9-22 9-13 Ball Rebo 9-28 9-13 9-14 4-20 4-15 0-2 5-20 2-9 1-2 7-20 3-11 4-6 5-10 3-6 6-10 21-70	20.0% 70% 39.3% 40.9% 69.2% Dunds: 1, 20.0% 26.7% 26.7% 25.0% 25.0% 35.0% 35.0% 66.7% 50.0% 50.0% 50.0% 30.0%
NO. 30 2 4 33 13 55 23 Tean	sas - 65 Margam Dauda Taliah Scott Samara Spencer Saylor Polfenbarger Makayla Daniels Sasha Goforth Emrife Eilis Carly Keats	G G G	Min 31:20 37:56 35:15 32:28 38:22 06:42 09:30	FG M-A 2-4 6-20 3-17 2-8 7-15 0-4 0-0 1-2	3P M-A 0-1 4-12 3-11 0-4 5-10 0-2 0-0 0-1	FT M-A 0-0 2-2 4-6 0-4 3-6 0-0 0-0 0-0 2-2	R 01 6 0 1 3 4 0 1 1 1 3	Rebo R DR 5 5 5 5 7 4 0 0 0 1 8 4	40 40 11 5 6 10 8 0 1 2 7	Fo PF 4 1 1 1 3 1 2 1	uls FD 0 2 5 3 5 1 1 1 1	62 4 18 13 4 22 0 0 4 0	AS 3 1 2 3 0 0 0 11	TO 2 1 3 1 4 1 0 0 2 14	ST 2 1 2 3 2 0 0 0 10	Blo BS 3 0 1 1 1 0 0 0 0	00000000000000000000000000000000000000	+/- 8 3 -2 7 4 -4 -5 4 3	GM 1 st 2 nd 3 rd	3PT% FG% 3PT% FG% 3PT% FG% 3PT% FG% 3PT% FG% 3PT% FG% 3PT% FG% 3PT% FT%	1-5 7-10 22-56 9-22 9-13 Ball Rebo 19 By Pr 4-20 4-15 0-2 5-20 2-9 1-2 7-20 3-11 4-6 5-10 3-6 6-10	20.0% 70% 39.3% 40.9% 69.2% ounds: 1, eriod 20.0% 26.7% 0% 25.0% 25.0% 35.0% 27.3% 66.7% 50.0% 50.0% 50.0%

	Wisc	Ark									
			Points from	Wisc	Ark	Peric	h h	v Pe	rind	Sco	ning
Biggest lead	10 (3 rd 9:40)	11 (4 th 4:46)	Turnovers	4	15						TOT
Best Scoring Run	14(2 nd 0:53)	11(2 nd 4:15)	Paint	24	12						-
Lead Changes	Ę	5	Second Chance	9	19	Wisc	18	14	14	16	62
Times Tied	6	6	Fast Breaks	18	14	Ark	10	10	01	10	65
Time with Lead	19:55	13:26	Bench	13	4	Ark	12	13	21	19	60

NC				1		Mar	que ast Cre	tte a edit Ur	Box S It Arl	ans na, Fo	as							Game D	ime: 5:00 PN Juration: 1:3 andance: 22
		Г													Officia	ils: Joc	ly Cantrell, R	oyce Blevins	, Cara Seggi
Marq	uette - 74	Re	cord: 6				_			_		_	_			_			
			FG	3P	FT		bour		Foul	I TE	A	s to	ST	-	cks	+/-		oting By F	
	Name	Min	M-A	M-A	M-A		DR		PF F	_			-	BS	BA		1 st FG%		52.6%
20	Frannie Hottinger F		6-9	0-1	0-0	4	8	12	1 :				2	2	1	15	3PT FT%	6 1-5 2-2	20.0% 100%
32	Liza Karlen F		9-16	0-2	2-3	3	6	9	1				0	1	1	13			
3	Rose Nkumu G		5-7	2-3	2-2	0	1	1	2				3	0	0	15	2 nd FG%	9-14	64.3%
12	Mackenzie Hare G		3-11	1-6	2-2	0	5	5	3		1		0	0	3	15	3PT		66.7%
23	Jordan King G		4-12	1-5	0-0	0	2	2	3		1	_	0	0	0	16	FT%	3-4	75%
11	Skylar Forbes	21:41	0-1	0-0	2-2	1	2	3	0		0		1	0	0	7	3rd FG%		33.3%
1	Lee Volker	22:23	1-5	0-1	2-2	1	2	3	1		2		2	0	1	12	3PT		0.0%
4	Abbey Cracknell	12:23	2-3	0-1	0-0	0	3	3	2		1		1	0	0	-8	FT%	5-5	100%
2	Bridget Utberg	08:11	0-1	0-0	0-0	0	0	0	0		1	-	0	0	0	-5	4 th FG%	5-14	35.7%
「ear						2	1	3		0		0					3PT	6 1-6	16.7%
Tota	ls		30-65	4-19	10-11	11	30	41	13 1	6 74	14	4 8	9	3	6	16	FT%	0-0	0%
												Techn	ical	Foul	s::N	ONE	GM FG%	30-65	46.2%
																	3PT	6 4-19	21.1%
																	3PT FT%	6 4-19 10-11	21.1% 90.9%
																	FT%	10-11	
Irkar	isas - 58	Re	cord: 6			-			_	-1	1	-1		-			FT% De	10-11 Id Ball Reb	90.9% oounds: 1, 0
			FG	3P	FT		bou		Fou	I TE	A	s to	ST	Blo		+/-	FT% De Sho	10-11 ad Ball Reb oting By F	90.9% bounds: 1, 0
NO.	Name	Min	FG M-A	3P M-A	M-A	OR	DR	тот	PFF	, TF			-	BS	ва		FT% De Sho 1 st FG%	10-11 ad Ball Reb oting By F 3-15	90.9% bounds: 1, 0 Period 20.0%
NO. 30	Name Maryam Dauda F	Min 19:42	FG M-A 0-1	3P M-A 0-1	M-A 2-2	OR 0	DR 4	тот 4	PFF 2	2	1	0	0	BS 1	ва 0	0	FT% De Sho 1 st FG% 3PT	10-11 ad Ball Reb bting By F 3-15 6 3-9	90.9% bounds: 1, 0 Period 20.0% 33.3%
NO. 30 0	Name Maryam Dauda F Taliah Scott G	Min 19:42 35:09	FG M-A 0-1 6-14	3P M-A 0-1 2-7	M-A 2-2 7-8	0R 0	DR 4 3	тот 4 3	PF F 2 3	2 21	1	0 2	0	BS 1 0	ва 0 0	0 -18	FT% De Sho 1 st FG% 3PT FT%	10-11 ad Ball Reb oting By F 3-15 6 3-9 2-4	90.9% pounds: 1, 0 Period 20.0% 33.3% 50%
NO. 30 0 2	Name Maryam Dauda F Taliah Scott G Samara Spencer G	Min 19:42 35:09 32:44	FG M-A 0-1 6-14 2-8	3P M-A 0-1 2-7 1-3	M-A 2-2 7-8 3-5	0R 0 0	DR 4 3 2	тот 4 3 2	PF F 2 3	2 21 8	1 0 3	0 2 3 3	0 0 1	BS 1 0 2	ва 0 0	0 -18 -13	FT% De Sho 1 st FG% 3PT FT% 2 nd FG%	10-11 ad Ball Reb 3-15 6 3-9 2-4 5-13	90.9% oounds: 1, 0 Period 20.0% 33.3% 50% 38.5%
NO. 30 0 2 4	Name Maryam Dauda F Taliah Scott G Samara Spencer G Saylor Poffenbarger G	Min 19:42 35:09 32:44 23:55	FG M-A 0-1 6-14 2-8 5-11	3P M-A 0-1 2-7 1-3 3-7	M-A 2-2 7-8 3-5 0-0	оя 0 0 1	DR 4 3 2 6	TOT 4 3 2 7	PF F 2 3 1	21 21 8 13	1 0 3 1 2	0 2 3 3 2 1	0 0 1 0	BS 1 2 2	BA 0 1	0 -18 -13 -9	FT% De Sho 1 st FG% 3PT FT% 2 nd FG% 3PT	10-11 ad Ball Reb 3-15 6 3-9 2-4 5-13 6 3-8	90.9% pounds: 1, 0 Period 20.0% 33.3% 50% 38.5% 37.5%
NO. 30 0 2 4 43	Name Maryam Dauda F Taliah Scott G Samara Spencer G Saylor Poffenbarger G Makayla Daniels G	Min 19:42 35:09 32:44 23:55 28:49	FG M-A 0-1 6-14 2-8 5-11 1-5	3P M-A 0-1 2-7 1-3 3-7 1-2	M-A 2-2 7-8 3-5 0-0 0-0	оя 0 0 0 1 2	DR 4 3 2 6 3	TOT 4 3 2 7 5	PF F 2 3 1 4	21 21 8 13 3	1 0 3 2 6	1 0 2 2 3 3 2 1 5 4	0 0 1 0	BS 1 2 2 0	BA 0 0 1 1 0	0 -18 -13 -9 -14	FT% De Sho 1 st FG% 3PT FT% 2 nd FG% 3PT FT%	10-11 ad Ball Reb 3-15 6 3-9 2-4 5-13 6 3-8 3-3	90.9% 90.9% 20.0% 33.3% 50% 38.5% 37.5% 100%
NO. 30 2 4 43 13	Name Maryam Dauda F Taliah Scott G Samara Spencer G Saylor Polfenbarger G Makayla Daniels G Sasha Goforth	Min 19:42 35:09 32:44 23:55 28:49 14:16	FG M-A 0-1 6-14 2-8 5-11 1-5 0-5	3P M-A 0-1 2-7 1-3 3-7 1-2 0-1	M-A 2-2 7-8 3-5 0-0 0-0 0-0	оя 0 0 1 2 0	DR 4 3 2 6 3 2	TOT 4 3 2 7 5 2	PF F 2 3 1 4 2	21 21 8 13 3 0	1 0 3 2 6 0	0 2 3 3 2 1 5 4 0 0	0 0 1 0 1 0	BS 1 2 2 0 1	BA 0 1 1 0 1	0 -18 -13 -9 -14 -12	FT% De Sho 1 st FG% 3PT FT% 2 nd FG% 3PT FT% 3 rd FG%	10-11 ad Ball Ret 3-15 6 3-9 2-4 5-13 6 3-8 3-3 5-14	90.9% 90.9% 20.0% 33.3% 50% 38.5% 37.5% 100% 35.7%
NO. 30 2 4 43 13 55	Name Maryam Dauda F Taliah Scott G Samara Spencer G Saylor Poffenbarger G Makayla Daniels G Sasha Goforth Emrie Ellis	Min 19:42 35:09 32:44 23:55 28:49 14:16 11:16	FG M-A 0-1 6-14 2-8 5-11 1-5 0-5 0-1	3P M-A 0-1 2-7 1-3 3-7 1-2 0-1 0-0	M-A 2-2 7-8 3-5 0-0 0-0 0-0 0-0 0-0	0R 0 0 1 2 0 0	DR 4 3 2 6 3 2 0	4 3 2 7 5 2 0	PF F 2 3 1 4 2 2	21 21 8 13 3 0 0	1 0 3 6 0 0	1 0 2 2 3 3 2 1 6 4 0 0 0 0	0 0 1 0 1 0 0	BS 1 2 2 0 1 0	BA 0 0 1 1 0 1 0	0 -18 -13 -9 -14 -12 -21	FT% De Sho 1 st FG% 3PT FT% 2 nd FG% 3 rd FG% 3PT	10-11 ad Ball Reb 3-15 6 3-9 2-4 5-13 6 3-8 3-3 6 3-8 3-3 5-14 6 3-6	90.9% pounds: 1, 0 Period 20.0% 33.3% 50% 38.5% 37.5% 100% 35.7% 50.0%
NO. 30 2 4 43 13 55 23	Name Maryam Dauda F Taliah Scott G Samara Spencer G Saylor Poffenbarger G Makayla Daniels G Sasha Goforth Emrie Ellis Carly Keats	Min 19:42 35:09 32:44 23:55 28:49 14:16 11:16 15:47	FG M-A 0-1 6-14 2-8 5-11 1-5 0-5 0-5 0-1 3-6	3P M-A 0-1 2-7 1-3 3-7 1-2 0-1 0-0 3-5	M-A 2-2 7-8 3-5 0-0 0-0 0-0 0-0 0-0 0-0	0R 0 0 1 2 0 0 0 0	DR 4 3 2 6 3 2 0 0 0	TOT 4 3 2 7 5 2 0 0	PF F 2 3 1 4 2 2 1	21 21 33 13 30 0 9	1 0 3 2 6 0 0 0 0	1 0 2 3 3 3 2 1 5 4 0 0 0 0 0 2	0 0 1 0 1 0 0 0 0	BS 1 2 2 0 1 0 0 0	BA 0 1 1 0 1 0 0 0	0 -18 -13 -9 -14 -12 -21 -16	FT% De Sho 1 st FG% 3PT FT% 2 nd FG% 3 rd FG% 3PT FT%	10-11 ad Ball Reb 3-15 6 3-9 2-4 5-13 6 3-8 3-3 6 3-8 3-3 5-14 6 3-6 0-0	90.9% bounds: 1, 0 20.0% 33.3% 50% 38.5% 37.5% 100% 35.7% 50.0% 0%
NO. 30 2 4 43 13 55 23 10	Name Maryam Dauda F Taliah Scott G Samara Spencer G Saylor Poffenbarger G Saylor Poffenbarger G Makayla Daniels G Sasha Goforth Emrire Ellis Carly Keats Cristina Sánchez Cerqueira	Min 19:42 35:09 32:44 23:55 28:49 14:16 11:16 15:47 09:02	FG M-A 0-1 6-14 2-8 5-11 1-5 0-5 0-5 0-1 3-6 1-3	3P M-A 0-1 2-7 1-3 3-7 1-2 0-1 0-0 3-5 0-1	M-A 2-2 7-8 3-5 0-0 0-0 0-0 0-0 0-0 0-0 0-0 0-0	0R 0 0 1 2 0 0 0 0 1	DR 4 3 2 6 3 2 0 0 0 0 0	TOT 4 3 2 7 5 2 0 0 0 1	PF F 2 3 1 4 2 2 1 0	21 21 8 13 3 0 0 9 2	1 0 3 6 0 0 0 0 0	1 0 2 3 3 3 2 1 5 4 0 0 0 0 0 2	0 0 1 0 1 0 0 0 0 0	BS 1 2 2 0 1 0 0 0 0 0 0	BA 0 1 1 0 1 0 0 0 0	0 -18 -13 -9 -14 -12 -21 -16 5	FT% De Sho 1 st FG% 3PT FT% 2 nd FG% 3 rd FG% 3PT	10-11 ad Ball Reb 3-15 6 3-9 2-4 5-13 6 3-8 3-3 6 3-8 3-3 5-14 6 3-6	90.9% pounds: 1, 0 Period 20.0% 33.3% 50% 38.5% 37.5% 100% 35.7% 50.0%
NO. 30 2 4 43 13 55 23 10 34	Name Maryam Dauda F Taliah Scott G Saylor Poffenbarger G Makayla Daniels G Sasha Goforth Emrie Ellis Carly Keats Cristina Sánchez Cerqueira Jenna Lawrence	Min 19:42 35:09 32:44 23:55 28:49 14:16 11:16 15:47 09:02 05:11	FG M-A 0-1 6-14 2-8 5-11 1-5 0-5 0-1 3-6 1-3 0-0	3P M-A 0-1 2-7 1-3 3-7 1-2 0-1 0-0 3-5 0-1 0-0	M-A 2-2 7-8 3-5 0-0 0-0 0-0 0-0 0-0 0-0 0-0 0-0 0-0 0-0 0-0 0-0 0-0 0-0 0-0	OR 0 0 1 2 0 0 0 0 1 0	DR 4 3 2 6 3 2 0 0 0 0 0 0 0	TOT 4 3 2 7 5 2 0 0 1 0	PF F 2 3 1 4 2 2 1 0 0	21 21 8 13 3 0 0 9 2 0 0	1 0 3 6 0 0 0 0 0 0 0 0	1 0 2 3 3 3 2 1 5 4 0 0 0 0 0 2 3 3 2 1 5 4 0 0 0 0 0 2 0 3 0 0	0 0 1 0 1 0 0 0 0 0 0	BS 1 2 2 0 1 0 0 0 0 0	BA 0 1 1 0 1 0 0 0 0 0	0 -18 -13 -9 -14 -12 -21 -16 5 10	ET% De Sho 1 st FG% 3PT FT% 2 nd FG% 3 rd FG% 3 rd FG% 3PT FT% 4 th FG%	10-11 ad Ball Ret oting By F 3-15 6 3-9 2-4 5-13 6 3-8 3-3 5-14 6 3-6 0-0 5-12 6 1-4	90.9% bounds: 1, 0 Period 20.0% 33.3% 50% 38.5% 37.5% 100% 35.7% 50.0% 0% 41.7% 25.0%
NO. 30 2 4 43 13 55 23 10 34 20	Name Maryam Dauda F Taliah Scott G Samara Spencer G Saylor Poffenbarger G Makayla Daniels G Sasha Golorth Emrie Ellis Carly Keats Cristina Sánchez Cerqueira Jenna Lawrence Karley Johnson	Min 19:42 35:09 32:44 23:55 28:49 14:16 11:16 15:47 09:02	FG M-A 0-1 6-14 2-8 5-11 1-5 0-5 0-5 0-1 3-6 1-3	3P M-A 0-1 2-7 1-3 3-7 1-2 0-1 0-0 3-5 0-1	M-A 2-2 7-8 3-5 0-0 0-0 0-0 0-0 0-0 0-0 0-0 0-0	0R 0 0 0 1 2 0 0 0 0 0 1 0 0 1 0 0 0 0	DR 4 3 2 6 3 2 0 0 0 0 0 0 0 2	TOT 4 3 2 7 5 2 0 0 1 0 2	PF F 2 3 1 4 2 2 1 0	21 21 8 13 3 0 0 9 2 0 0 0 0 0 0 0 0 0 0 0 0 0 0 0 0	1 0 3 6 0 0 0 0 0	0 2 3 3 2 1 5 4 0 0 0 2 3 3 2 1 5 4 0 0 0 0 0 2 0 3 0 0 0 0	0 0 1 0 1 0 0 0 0 0	BS 1 2 2 0 1 0 0 0 0 0 0	BA 0 1 1 0 1 0 0 0 0	0 -18 -13 -9 -14 -12 -21 -16 5	FT% De Sho 1 st FG% 3PT FT% 2 nd FG% 3PT FT% 3 rd FG% 3PT FT% 4 th FG%	10-11 ad Ball Ret oting By F 3-15 6 3-9 2-4 5-13 6 3-8 3-3 5-14 6 3-6 0-0 5-12	90.9% pounds: 1, 0 20.0% 33.3% 50% 38.5% 37.5% 100% 35.7% 50.0% 0% 41.7%
NO. 30 2 4 43 13 55 23 10 34 20 Tear	Name Maryam Dauda F Taliah Scott G Samara Spencer G Saylor Polfenbarger G Saylor Polfenbarger G Makayla Daniels G Sasha Goforth Emrie Ellis Carly Keats Carly Keats Cristina Sánchez Cerqueira Jenna Lawrence Karley Johnson n	Min 19:42 35:09 32:44 23:55 28:49 14:16 11:16 15:47 09:02 05:11	FG M-A 0-1 6-14 2-8 5-11 1-5 0-5 0-1 3-6 1-3 0-0 0-0 0-0	3P M-A 0-1 2-7 1-3 3-7 1-2 0-1 0-0 3-5 0-1 0-0 0-0	M-A 2-2 7-8 3-5 0-0 0-0 0-0 0-0 0-0 0-0 0-0 0-0 0-0 0	0R 0 0 0 1 2 0 0 0 0 0 1 0 0 1 0 0 4	DR 4 3 2 6 3 2 0 0 0 0 0 0 2 2	TOT 4 3 2 7 5 2 0 0 1 0 2 6	PF F 2 3 1 1 4 2 1 0 0 0	TF 2 21 21 8 10 10 0 0 0 0 0 0 0 0 0 0 0 0 0 0 0 0 0 0 0	1 0 3 6 0 0 0 0 0 0 0 0 0 0 0 0 0 0 0 0 0	1 0 2 3 3 3 2 1 5 4 0 0 0 0 0 2 0 0 0 0 0 0 0 0 0 0 0 0 0 0 0 0	0 0 1 0 1 0 0 0 0 0 0 1	BS 1 0 2 2 0 1 0 0 0 0 0 0	BA 0 0 1 1 1 0 1 0 0 0 0 0 0 0	0 -18 -9 -14 -12 -21 -16 5 10 8	FT% De Sho 1 st FG% 3PT FT% 2 nd FG% 3PT FT% 3 rd FG% 3PT FT% 4 th FG% 3PT FT% GM FG%	10-11 ad Ball Ret 3-15 3-9 2-4 5-13 6 3-9 2-4 5-13 6 3-8 3-3 5-14 6 3-6 0-0 5-12 6 1-4 7-8 18-54	90.9% younds: 1, 0 Period 20.0% 33.9% 50% 38.5% 37.5% 100% 35.7% 50.0% 0% 41.7% 25.0% 35.7% 33.3%
NO. 30 0 2 4 43 13 55 23 10 34 20 Tear	Name Maryam Dauda F Taliah Scott G Samara Spencer G Saylor Poffenbarger G Saylor Poffenbarger G Sasha Goforth Emrie Ellis Carly Keats Carly Keats Cristina Sánchez Cerqueira Jenna Lawrence Karley Johnson n	Min 19:42 35:09 32:44 23:55 28:49 14:16 11:16 15:47 09:02 05:11	FG M-A 0-1 6-14 2-8 5-11 1-5 0-5 0-1 3-6 1-3 0-0	3P M-A 0-1 2-7 1-3 3-7 1-2 0-1 0-0 3-5 0-1 0-0	M-A 2-2 7-8 3-5 0-0 0-0 0-0 0-0 0-0 0-0 0-0 0-0 0-0 0-0 0-0 0-0 0-0 0-0 0-0	0R 0 0 0 1 2 0 0 0 0 0 1 0 0 1 0 0 4	DR 4 3 2 6 3 2 0 0 0 0 0 0 0 2	TOT 4 3 2 7 5 2 0 0 1 0 2	PF F 2 3 1 4 2 2 1 0 0	TF 2 21 21 8 10 10 0	1 0 3 6 0 0 0 0 0 0 0 0 0 0 0 0 0 0 0 0 0	1 0 2 3 3 3 2 1 5 4 0 0 0 0 0 2 0 0 0 0 0 0 0 0 0 0 0 0 0 0 0 0	0 0 1 0 1 0 0 0 0 0 0	BS 1 2 2 0 1 0 0 0 0 0 0	BA 0 1 1 0 1 0 0 0 0 0	0 -18 -13 -9 -14 -12 -21 -16 5 10	FT% De Sho 1 st FG% 3PT FT% 3 rd FG% 3 rd FG% 3PT FT% 4 th FG% 3PT FT% GM FG% 3PT	10-11 ad Ball Ret 3-15 5-13 6 3-9 2-4 5-13 6 3-8 3-3 5-14 6 3-6 0-0 5-12 6 1-4 7-8 7-8 18-54 6 10-27	90.9% sounds: 1, 0 20.0% 33.3% 50% 38.5% 37.5% 100% 35.7% 50.0% 41.7% 25.0% 87.5% 33.3% 33.3% 33.3%
NO. 30 0 2 4 43 13 55 23 10 34 20 Tear	Name Maryam Dauda F Taliah Scott G Samara Spencer G Saylor Poffenbarger G Saylor Poffenbarger G Sasha Goforth Emrie Ellis Carly Keats Carly Keats Cristina Sánchez Cerqueira Jenna Lawrence Karley Johnson n	Min 19:42 35:09 32:44 23:55 28:49 14:16 11:16 15:47 09:02 05:11	FG M-A 0-1 6-14 2-8 5-11 1-5 0-5 0-1 3-6 1-3 0-0 0-0 0-0	3P M-A 0-1 2-7 1-3 3-7 1-2 0-1 0-0 3-5 0-1 0-0 0-0	M-A 2-2 7-8 3-5 0-0 0-0 0-0 0-0 0-0 0-0 0-0 0-0 0-0 0	0R 0 0 0 1 2 0 0 0 0 0 1 0 0 1 0 0 4	DR 4 3 2 6 3 2 0 0 0 0 0 0 2 2	TOT 4 3 2 7 5 2 0 0 1 0 2 6	PF F 2 3 1 1 4 2 1 0 0 0	TF 2 21 21 8 10 10 0 0 0 0 0 0 0 0 0 0 0 0 0 0 0 0 0 0 0	1 0 3 6 0 0 0 0 0 0 0 0 0 0 0 0 0 0 0 0 0	1 0 2 3 3 3 2 1 5 4 0 0 0 0 0 2 0 0 0 0 0 0 0 0 0 0 0 0 0 0 0 0	0 0 1 0 1 0 0 0 0 0 0 1 3	BS 1 0 2 2 0 1 0 0 0 0 0 0 0 0 0 0 0 0 0	BA 0 0 1 1 0 1 0 0 0 0 0 0 0 0 3	0 -18 -13 -9 -14 -12 -21 -16 5 10 8 -16	FT% De Sho 1 st FG% 3PT FT% 2 nd FG% 3PT FT% 3 rd FG% 3PT FT% 4 th FG% 3PT FT% GM FG%	10-11 ad Ball Ret 3-15 3-9 2-4 5-13 6 3-9 2-4 5-13 6 3-8 3-3 5-14 6 3-6 0-0 5-12 6 1-4 7-8 18-54	90.9% younds: 1, 0 Period 20.0% 33.9% 50% 38.5% 37.5% 100% 35.7% 50.0% 0% 41.7% 25.0% 35.7% 33.3%
NO. 30 0 2 4 43 13 55 23 10 34 20 Tear	Name Maryam Dauda F Taliah Scott G Saylor Poffenbarger G Makayla Daniels G Sasha Goforth Emrie Ellis Carly Keats Cristina Sánchez Cerqueira Jenna Lawrence Karley Johnson n Is	Min 19:42 35:09 32:44 23:55 28:49 14:16 11:16 15:47 09:02 05:11 04:09	FG M-A 0-1 6-14 2-8 5-11 1-5 0-5 0-1 3-6 1-3 0-0 0-0 0-0	3P M-A 0-1 2-7 1-3 3-7 1-2 0-1 0-0 3-5 0-1 0-0 0-0	M-A 2-2 7-8 3-5 0-0 0-0 0-0 0-0 0-0 0-0 0-0 0-0 0-0 0	0R 0 0 0 1 2 0 0 0 0 0 1 0 0 1 0 0 4	DR 4 3 2 6 3 2 0 0 0 0 0 0 2 2	TOT 4 3 2 7 5 2 0 0 1 0 2 6	PF F 2 3 1 1 4 2 1 0 0 0	TF 2 21 21 8 10 10 0 0 0 0 0 0 0 0 0 0 0 0 0 0 0 0 0 0 0	1 0 3 6 0 0 0 0 0 0 0 0 0 0 0 0 0 0 0 0 0	0 2 3 3 2 1 5 4 0 0 0 0 0 2 0 0 0 0 0 0 0 0 0 0 0 0 0 0 0 0 0 0 2 15	0 0 1 0 1 0 0 0 0 0 0 1 3	BS 1 0 2 2 0 1 0 0 0 0 0 0 0 0 0 0 0 0 0	BA 0 0 1 1 0 1 0 0 0 0 0 0 0 0 3	0 -18 -13 -9 -14 -12 -21 -16 5 10 8 -16	FT% De Sho 1 st FG% 3PT FT% 2 rd FG% 3PT FT% 4 th FG% 3PT FT% GM FG% 3PT FT%	10-11 ad Ball Ret bring By F 3-15 6 3-9 2-4 5-13 6 3-8 3-3 5-14 6 3-6 0-0 5-12 6 1-4 7-8 7-8 1-8 6 10-27 12-15	90.9% sounds: 1, 0 20.0% 33.3% 50% 38.5% 37.5% 100% 35.7% 50.0% 41.7% 25.0% 87.5% 33.3% 33.3% 33.3%
NO. 30 0 2 4 43 13 55 23 10 34 20 Tear	Name Maryam Dauda F Taliah Scott G Saylor Poffenbarger G Makayla Daniels G Sasha Golorth Emrie Ellis Carly Keats Cristina Sánchez Cerqueira Jenna Lawrence Karley Johnson n Is Marq	Min 19:42 35:09 32:44 23:55 28:49 14:16 11:16 15:47 09:02 05:11	FG M-A 0-1 6-14 2-8 5-11 1-5 0-5 0-1 3-6 1-3 0-0 0-0 18-54	3P M-A 0-1 2-7 1-3 3-7 1-2 0-1 0-0 3-5 0-1 0-0 0-0 10-27	M-A 2-2 7-8 3-5 0-0 0-0 0-0 0-0 0-0 0-0 0-0 0-0 0-0 12-15	0R 0 0 1 2 0 0 0 0 0 1 0 0 0 1 0 0 4 8	DR 4 3 2 6 3 2 0 0 0 0 0 0 0 2 2 24	TOT 4 3 2 7 5 2 0 0 1 0 2 6 32	PF F 2 3 1 1 2 2 1 2 2 1 0 0 0 1 6 1 1 6 1	TF 2 12 8 13 2 13 2 14 15 16 17 18 19 2 10 10 11 12 13 14 15 16 17 18 19 10 <	1 0 3 6 6 0 0 0 0 0 0 0 0 0 0 0 0 0 0 0 0	0 2 3 2 3 2 1 6 4 0 <t< td=""><td>0 0 1 0 1 0 0 0 0 0 0 1 3 ical</td><td>BS 1 0 2 0 1 0 0 0 0 0 0 0 6 Foul</td><td>BA 0 0 1 1 0 0 0 0 0 0 0 0 0 0 0 0 0 0 0</td><td>0 -18 -13 -9 -14 -12 -21 -16 5 10 8 -16</td><td>FT% De Sho 1st FG% 3PT FT% 2rd FG% 3PT FT% 4th FG% 3PT FT% GM FG% 3PT FT%</td><td>10-11 ad Ball Ret bring By F 3-15 6 3-9 2-4 5-13 6 3-8 3-3 5-14 6 3-6 0-0 5-12 6 1-4 7-8 7-8 1-8 6 10-27 12-15</td><td>90.9% bounds: 1, 0 'eriod 20.0% 33.3% 50% 38.5% 37.5% 50.0% 0% 41.7% 25.0% 87.5% 33.3% 33.3% 33.3% 80.0%</td></t<>	0 0 1 0 1 0 0 0 0 0 0 1 3 ical	BS 1 0 2 0 1 0 0 0 0 0 0 0 6 Foul	BA 0 0 1 1 0 0 0 0 0 0 0 0 0 0 0 0 0 0 0	0 -18 -13 -9 -14 -12 -21 -16 5 10 8 -16	FT% De Sho 1 st FG% 3PT FT% 2 rd FG% 3PT FT% 4 th FG% 3PT FT% GM FG% 3PT FT%	10-11 ad Ball Ret bring By F 3-15 6 3-9 2-4 5-13 6 3-8 3-3 5-14 6 3-6 0-0 5-12 6 1-4 7-8 7-8 1-8 6 10-27 12-15	90.9% bounds: 1, 0 'eriod 20.0% 33.3% 50% 38.5% 37.5% 50.0% 0% 41.7% 25.0% 87.5% 33.3% 33.3% 33.3% 80.0%
NO. 30 2 4 43 13 55 23 10 34 20 Tear Tota	Name Maryam Dauda F Taliah Scott G Saylor Poffenbarger G Makayla Daniels G Sasha Golorth Emrie Ellis Carly Keats Cristina Sánchez Cerqueira Jenna Lawrence Karley Johnson n Is Marq	Min 19:42 35:09 32:44 23:55 28:49 14:16 11:16 15:47 09:02 05:11 04:09	FG M-A 0-1 6-14 2-8 5-11 1-5 0-5 0-1 3-6 1-3 0-0 0-0 18-54	3P M-A 0-1 2-7 1-3 3-7 1-2 0-1 0-0 3-5 0-1 0-0 0-0 10-27 Points	M-A 2-2 7-8 3-5 0-0 0-0 0-0 0-0 0-0 0-0 0-0 0-0 0-0 12-15	OR 0 0 1 2 0 0 0 0 1 0 0 1 0 0 4 8	DR 4 3 2 6 3 2 0 0 0 0 0 2 2 24 Marq	TOT 4 3 2 7 5 2 0 0 1 0 2 6 32 Arth	PF F 2 3 · 1 · 4 · 2 2 1 · 4 · 2 2 1 · 0 0 · 0 0 · 16 1	221 88 113 30 00 00 00 00 00 00 00 00 00 00 00 00	1 0 3 6 0 0 0 0 0 0 0 0 0 0 0 0 0 0 0 0 0	0 0 2 3 3 2 1 6 4 0 0 0 2 0 3 0 0 0 2 15 Techn Perio	0 0 1 0 0 0 0 0 0 0 1 3 ical	BS 1 0 2 0 1 0 0 0 0 0 0 0 0 0 0 0 0 0	BA 0 0 1 1 0 0 0 0 0 0 0 0 0 0 0 0 0 0 0	0 -18 -13 -9 -14 -12 -21 -16 5 10 8 -16	FT% De Sho 1 st FG% 3PT FT% 2 rd FG% 3PT FT% 4 th FG% 3PT FT% GM FG% 3PT FT%	10-11 ad Ball Ret bring By F 3-15 6 3-9 2-4 5-13 6 3-8 3-3 5-14 6 3-6 0-0 5-12 6 1-4 7-8 7-8 1-8 6 10-27 12-15	90.9% bounds: 1, 0 'eriod 20.0% 33.3% 50% 38.5% 37.5% 50.0% 0% 41.7% 25.0% 87.5% 33.3% 33.3% 33.3% 80.0%
NO. 30 2 4 43 13 55 23 10 34 20 Tear Tota Bigg	Name Maryam Dauda F Taliah Scott G Samara Spencer G Saylor Poffenbarger G Makayla Daniels G Sasha Goforth Ermire Ellis Cristina Sánchez Cerqueira Jenna Lawrence Karley Johnson n Is Marq test lead 28 (4 th 6.26) (2	Min 19:42 35:09 32:44 23:55 28:49 14:16 11:16 11:16 15:47 09:02 05:11 04:09 Ark 0.(1 st 100)	FG MA 0-1 6-14 2-8 5-11 1-5 0-5 0-1 3-6 1-3 0-0 0-0 18-54	3P M-A 0-1 2-7 1-3 3-7 1-2 0-1 0-0 3-5 0-1 0-0 3-5 0-1 0-0 0-0 10-27 10-27	M-A 2-2 7-8 3-5 0-0 0-0 0-0 0-0 0-0 0-0 0-0 0-0 0-0 12-15	OR 0 0 1 2 0 0 0 0 1 0 0 0 4 8	DR 4 3 2 6 3 2 0 0 0 0 0 2 2 24 Marq 18	Tot 4 3 2 7 5 2 0 0 1 0 2 6 32 Ark 12	PF F 2 3 1 1 4 2 2 1 0 0 0 0 0 16 1	221 88 113 30 00 00 00 00 00 00 00 00 00 00 00 00	1 0 3 6 0 0 0 0 0 0 0 0 0 0 0 0 0 0 0 0 0	0 2 3 2 3 2 1 6 4 0 <t< td=""><td>0 0 1 0 0 0 0 0 0 0 1 3 ical</td><td>BS 1 0 2 0 1 0 0 0 0 0 0 0 0 0 0 0 0 0</td><td>BA 0 0 1 1 0 0 0 0 0 0 0 0 0 0 0 0 0 0 0</td><td>0 -18 -13 -9 -14 -12 -21 -16 5 10 8 -16</td><td>FT% De Sho 1st FG% 3PT FT% 2rd FG% 3PT FT% 4th FG% 3PT FT% GM FG% 3PT FT%</td><td>10-11 ad Ball Ret bring By F 3-15 6 3-9 2-4 5-13 6 3-8 3-3 5-14 6 3-6 0-0 5-12 6 1-4 7-8 7-8 1-8 6 10-27 12-15</td><td>90.9% bounds: 1, 0 'eriod 20.0% 33.3% 50% 38.5% 37.5% 50.0% 0% 41.7% 25.0% 87.5% 33.3% 33.3% 33.3% 80.0%</td></t<>	0 0 1 0 0 0 0 0 0 0 1 3 ical	BS 1 0 2 0 1 0 0 0 0 0 0 0 0 0 0 0 0 0	BA 0 0 1 1 0 0 0 0 0 0 0 0 0 0 0 0 0 0 0	0 -18 -13 -9 -14 -12 -21 -16 5 10 8 -16	FT% De Sho 1 st FG% 3PT FT% 2 rd FG% 3PT FT% 4 th FG% 3PT FT% GM FG% 3PT FT%	10-11 ad Ball Ret bring By F 3-15 6 3-9 2-4 5-13 6 3-8 3-3 5-14 6 3-6 0-0 5-12 6 1-4 7-8 7-8 1-8 6 10-27 12-15	90.9% bounds: 1, 0 'eriod 20.0% 33.3% 50% 38.5% 37.5% 50.0% 0% 41.7% 25.0% 87.5% 33.3% 33.3% 33.3% 80.0%
NO. 30 0 2 4 43 13 55 23 10 34 20 Tear Tota Bigg	Maryam Dauda F Taliah Scott G Saylor Poffenbarger G Makayla Daniels G Sasha Golorth Emrie Ellis Carly Keats Emrie Ellis Carly Keats Carly Keats Carly Keats Sasha Qalarti Carly Keats Carly Carly Carl	Min 19:42 35:09 32:44 23:55 28:49 14:16 11:16 15:47 09:02 05:11 04:09 Ark	FG M-A 0-1 6-14 2-8 5-11 1-5 0-5 0-1 3-6 0-0 0-0 1-3 0-0 0-0 18-54	3P M-A 0-1 2-7 1-3 3-7 1-2 0-1 0-0 0-0 0-0 10-27 Points Turnov Paint	M-A 2-2 7-8 3-5 0-0 0-0 0-0 0-0 0-0 0-0 0-0 0-0 0-0 0	0R 0 0 1 2 0 0 0 0 1 2 0 0 0 1 0 0 4 8 8	DR 4 3 2 6 3 2 0 0 0 0 0 0 2 2 24 Marq 18 36	TOT 4 3 2 7 5 2 0 0 1 0 2 6 32 Arl 12 14	PF F 2 3 1 1 4 2 2 2 1 0 0 0 0 1 6 1 8 1 6 1 8 1 8 1 9 1 9 1 9 1 9 1 9 1 9 1 9 1 9	2 21 8 8 1 12 3 3 0 0 0 9 2 0 0 0 0 0 0 0 3 56	1 0 3 2 6 0 0 0 0 0 0 0 0 0 0 0 0 0	0 0 2 3 3 2 1 6 4 0 0 0 2 0 3 0 0 0 2 15 Techn Perio	0 0 1 0 0 0 0 0 1 3 ical	BS 1 0 2 0 1 0 2 0 1 0	BA 0 0 1 1 0 0 0 0 0 0 0 0 0 0 0 0 0 0 0	0 -18 -13 -9 -14 -12 -21 -16 5 10 8 -16	FT% De Sho 1 st FG% 3PT FT% 2 rd FG% 3PT FT% 4 th FG% 3PT FT% GM FG% 3PT FT%	10-11 ad Ball Ret bring By F 3-15 6 3-9 2-4 5-13 6 3-8 3-3 5-14 6 3-6 0-0 5-12 6 1-4 7-8 7-8 1-8 6 10-27 12-15	90.9% bounds: 1, 0 'eriod 20.0% 33.3% 50% 38.5% 37.5% 50.0% 0% 41.7% 25.0% 87.5% 33.3% 33.3% 33.3% 80.0%
NO. 30 0 2 4 13 55 23 10 34 20 Tear Tota Bigg Best	Name Maryam Dauda F Taliah Scott G Samara Spencer G Saylor Poffenbarger G Makayla Daniels G Sasha Goforth Ermire Ellis Cristina Sánchez Cerqueira Jenna Lawrence Karley Johnson n Is Marq test lead 28 (4 th 6.26) (2	Min 19:42 35:09 32:44 23:55 28:49 14:16 11:16 11:16 15:47 09:02 05:11 04:09 Ark 0.(1 st 100)	FG M-A 0-1 6-14 2-8 5-11 1-5 0-5 0-1 3-6 0-0 0-0 1-3 0-0 0-0 18-54	3P M-A 0-1 2-7 1-3 3-7 1-2 0-1 0-0 0-0 0-0 10-27 Points Turnov Paint	M-A 2-2 7-8 3-5 0-0 0-0 0-0 0-0 0-0 0-0 0-0 0-0 0-0 0	OR 0 0 1 2 0 0 0 1 2 0 0 0 1 0 0 4 8 8	DR 4 3 2 6 3 2 0 0 0 0 0 2 2 24 Marq 18	Tot 4 3 2 7 5 2 0 0 1 0 2 6 32 Ark 12	PF F F F F 2 3	2 21 8 8 1 12 3 3 0 0 0 9 2 0 0 0 0 0 0 0 3 56	1 0 3 2 6 0 0 0 0 0 0 0 0 0 0 0 0 0	I 0 2 3 3 3 2 1 5 4 0 0 0 0 0 0 0 0 0 0 0 0 0 0 0 0 0 0 0 0 0 0 0 0 0 0 15 T 7 Perio 2 15	0 0 1 0 0 0 0 0 1 3 ical	BS 1 0 2 0 1 0 2 0 1 0	BA 0 0 1 1 0 0 0 0 0 0 0 0 0 0 0 0 0 0 0	0 -18 -13 -9 -14 -12 -21 -16 5 10 8 -16	FT% De Sho 1 st FG% 3PT FT% 2 rd FG% 3PT FT% 4 th FG% 3PT FT% GM FG% 3PT FT%	10-11 ad Ball Ret bring By F 3-15 6 3-9 2-4 5-13 6 3-8 3-3 5-14 6 3-6 0-0 5-12 6 1-4 7-8 7-8 1-8 6 10-27 12-15	90.9% bounds: 1, 0 'eriod 20.0% 33.3% 50% 38.5% 37.5% 50.0% 0% 41.7% 25.0% 87.5% 33.3% 33.3% 33.3% 80.0%



Dead Ball Reb

Official Basketball Box Sc Arkansas at Florida State 11/30/23 Donald L. Tucker Center, Tallahas 2023-24 Women's Basketball

Game Time: 7:00 PM Game Duration: 1:45 Attendance: 2,216

0.0% 75%

12.5% 0.0% 100% 57.1%

57.1% 66.7% 28.6% 24.0% 70.6%

Dead Ball Reh

Dead Ball B

															Um	ciais:	Puala	ni spun	OCK-WVE	asn, waj r	orsberg, t	sruce worn
Arkar	isas - 71		Re	cord: 7-	1														_			
				FG	3P	FT	Re	ebou	nds	Fo	uls	ΤР	A C	то	ет	Blo	ocks	+/-		Shootir	ng By Pe	riod
NO.	Name		Min	M-A	M-A	M-A	OR	DR	тот	PF	FD	11-	Å,	10	31	BS	BA	+/-	1 st	FG%	4-20	20.0%
30	Maryam Dauda	F	29:23	3-9	0-3	0-1	2	4	6	4	2	6	0	0	0	2	0	10		3PT%	1-10	10.0%
0	Taliah Scott	G	33:56	8-21	4-13	4-4	0	4	4	2	5	24	2	2	0	0	1	10		FT%	2-2	100%
2	Samara Spencer	G	37:34	5-15	3-7	2-2	0	1	1	1	4	15	6	2	0	0	2	8	2nd	FG%	5-18	27.8%
4	Saylor Poffenbarger	G	37:43	4-18	4-12	1-2	4	19	23	2	2	13	2	1	2	3	1	11		3PT%	4-13	30.8%
43	Makayla Daniels	G	34:00	4-10	1-3	1-2	2	4	6	2	1	10	2	1	2	0	2	15		FT%	3-4	75%
23	Carly Keats		15:17	1-5	1-3	0-0	0	1	1	1	0	3	0	2	0	1	1	11	3rd	FG%	9-23	39.1%
55	Emrie Ellis		12:07	0-1	0-0	0-0	0	2	2	1	0	0	0	1	0	3	0	0	-	3PT%	5-11	45.5%
Tear	n						7	1	8			0		0						FT%	1-2	50%
Tota	ls			25-79	13-41	8-11	15	36	51	13	14	71	12	9	4	9	7	13	4 th	FG%	7-18	38.9%
													Te	echn	ical	Fou	ls::N	ONE		3PT%	3-7	42.9%
																				FT%	2-3	66.7%
																			GM	FG%	25-79	31.6%
																				3PT%	13-41	31.7%
																				FT%	8-11	72.7%
																				Dead I	Ball Rebo	unds: 3, 0
lorio	la State - 58		Re	cord: 5-		_				-		_			_	_		-	_			
				FG	3P	FT			nds	-		TP	AS	то	ST	Blo		+/-			ng By Pe	
	Name		Min	M-A	M-A	M-A			тот	PF						BS	BA		1 st	FG%	5-25	20.0%
21	Makayla Timpson	F	29:58	5-10	0-0	2-4	2		12	1	3	12	0	1	2	4	1	-6		3PT%	2-8	25.0%
00	Ta'Niya Latson	G		5-12	0-3	4-6	0	6	6	1	3	14	5	4	2	0	1	-11		FT%	1-2	50%
2	Alexis Tucker	G	24:52	1-7	1-3	0-0	0	5	5	5	2	3	1	2	0	0	1	-5	2nd	FG%	5-15	33.3%

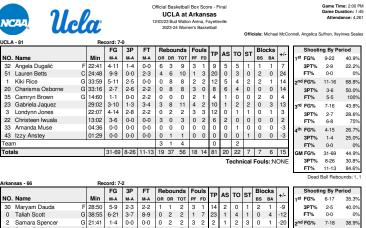
																			3PT% FT%	6-25 12-17
													Te	echn	ical	Fou	ls::N	IONE	GM FG%	20-70
Tota	ls			20-70	6-25	12-17	16	39	55	14	13	58	11	14	6	7	9	-13	FT%	6-9
Tear	n						5	1	6			0		0					3PT%	4-7
13	Carla Viegas		12:48	2-7	1-5	0-0	0	2	2	0	0	5	0	0	0	1	0	-11	4th FG%	8-14
22	Sakyia White		10:02	1-1	0-0	1-2	1	3	4	0	0	3	0	0	0	0	0	-7	FT%	2-2
1	Brianna Turnage		15:08	0-3	0-1	0-0	3	4	7	1	0	0	0	0	0	0	1	-8	3PT%	0-5
24	Amaya Bonner		28:47	1-7	1-3	0-0	1	2	3	1	0	3	1	3	0	0	1	0	3 rd FG%	2-16
4	Sara Bejedi	G	19:19	0-8	0-5	2-2	0	2	2	2	2	2	2	2	2	0	0	-20	FT%	3-4
3	O'Mariah Gordon	G	25:31	5-15	3-5	3-3	4	4	8	3	3	16	2	2	0	2	4	3	3PT%	0-5
2	Alexis Tucker	G	24:52	1-7	1-3	0-0	0	5	5	5	2	3	1	2	0	0	1	-5	2 nd FG%	5-15
00	Ta'Niya Latson	G	33:35	5-12	0-3	4-6	0	6	6	1	3	14	5	4	2	0	1	-11	F1%	1-2

	ARK	FSU	-								
			Points from	ARK	FSU	Perio	od b	v Pe	riod	Sco	orina
Biggest lead	23 (4 th 8:36)	8 (2 nd 3:40)	Turnovers	14	7						TOT
Best Scoring Run	14(3rd 8:43)	8(4 th 5:37)	Paint	20	24						-
Lead Changes	1	7	Second Chance	7	5	ARK	11	17	24	19	71
Times Tied	3	3	Fast Breaks	9	7	FSU	10	13	6	26	58
Time with Lead	21:34	16:32	Bench	3	11	-50	13	13	0	26	96



NC	siana Tech - 60			cord: 2-	-		2/07/	23 Bu	a Te d Walto 4 Won	in Ar	ena, F	ayette				01	ficials	:: Kevin	Pethtel, Denise	Game D Atten Brooks, K	dano
Louis	siana Tech - 60		Re	FG	3P	FT	Po	bou	ndo	Fo	ulo					Blo	oko		Shoot	ing By P	orio
NO.	Name		Min	M-A	M-A	M-A		DR		PF		TP	AS	то	ST	BS	BA	+/-	1 st FG%	5-16	3
32	Kate Thompson	F		2-3	1-1	1-2	2	2	4	4	1	6	0	1	2	1	0	-12	3PT%	1-4	2
	Anna Larr Boberson	F	22:49	3-7	0-1	0-0	2	6	8	1	1	6	0	3	1	0	0	-26	ET%	1-3	3
10	Salma Bates	Ġ	27:26	5-16	1-5	0-1	1	2	3	2	3	11	0	3	1	õ	1	-28	2 nd FG%	6-16	
22	Jianna Morris	G		4-12	0-2	0-0	0	1	1	2	0	8	0	1	1	0	1	-40	2 10% 3PT%	0-10	
23	Silvia Nativi	G		1-5	0-3	2-3	1	4	5	1	2	4	2	2	1	0	0	-11	FT%	0-4	
3	Robyn Lee		23:40	7-11	0-1	1-2	1	4	5	2	2	15	2	2	1	0	0	-13	ard FG%	8-21	3
34	Ayen Angoi		13:21	0-1	0-0	0-0	0	2	2	0	0	0	0	1	0	0	0	-23	3 ⁻⁰ FG%	1-5	2
0	Evie Goetz		15:45	0-2	0-1	0-0	2	1	3	3	0	0	3	0	1	1	0	-16	3P1% FT%	0-0	2
1	Autumn Smith		18:02	0-7	0-4	3-4	0	2	2	1	1	3	2	2	1	0	0	-9	4 th FG%	6-16	3
45	Ania Bukvic		16:04	3-5	1-2	0-0	0	1	1	1	0	7	1	3	0	0	0	-22	4" FG% 3PT%	1-7	- 1
Tear							1	1	2	-	-	0	-	0	-		-		3P1% FT%	6-8	
							-	<u> </u>	-			-	_							0-0	
Tota	ale			25-69	3-20	7-12	10	26	36	17	10	60	10							05.00	
Tota	als			25-69	3-20	7-12	10	26	36	17	10	60	10	18	9	2	2	-40	GM FG%	25-69	
Tota	als			25-69	3-20	7-12	10	26	36	17	10	60			-	_	_	-40 ONE	3PT%	3-20	1
Tota	als			25-69	3-20	7-12	10	26	36	17	10	60			-	_	_		3PT% FT%	3-20 7-12	1
	als 1sas - 100		Re	25-69		7-12	10	26	36	17	10	60			-	_	_		3PT% FT%	3-20	1
			Rei			7-12 FT			36 unds		10 Duls	1	Т	echr	nical	Fou	_	ONE	3PT% FT% Dead	3-20 7-12	t oun
Arkar			Re	cord: 8-	2		R		unds		puls	60 TP	Т	echr	-	Fou	Is::N		3PT% FT% Dead	3-20 7-12 I Ball Reb	ouni
Arkar	nsas - 100	F		cord: 8- FG	2 3P	FT	R	ebou	unds	Fo	puls	1	Т	echr	nical	Fou	ls::N	ONE	3PT% FT% Dead	3-20 7-12 I Ball Reb	
Arkar NO.	nsas - 100 Name	FG	Min 17:35	Cord: 8- FG M-A	2 3P M-A	FT M-A	R	ebou 1 DR	unds TOT	Fc	ouls FD	ТР	AS	TO	nical	Fou Blo BS	IS::N DCKS BA	ONE +/-	3PT% FT% Deac Shoot 1 st FG%	3-20 7-12 I Ball Reb ing By P 10-17	ouni eric
Arkar NO. 30	nsas - 100 Name Maryam Dauda		Min 17:35	FG M-A 3-4	2 3P M-A 0-0	FT M-A 3-4	Re OF	ebou 1 DR 2	unds TOT 3	Fc PF	FD 2	TP 9	To AS 0	TO 1	o ST	Fou Blo BS 2	Is::N ocks BA 0	ONE +/- 29	3PT% FT% Dead Shoot 1 st FG% 3PT%	3-20 7-12 I Ball Reb ing By P 10-17 6-10	oun
Arkar NO. 30 0	nsas - 100 Name Maryam Dauda Taliah Scott	G	Min 17:35 31:00	Cord: 8- FG M-A 3-4 12-16	2 3P M-A 0-0 5-8	FT M-A 3-4 0-4	В е он 1	ebou 2 2 7	unds TOT 3 2	Fc PF 1	FD 2 3	TP 9 29	AS 0	TO 1 3	o ST	Fou Blo BS 2 0	DCKS BA 0 0	+/- 29 40	3PT% FT% Deac Shoot 1 st FG% 3PT% FT%	3-20 7-12 I Ball Reb ing By P 10-17 6-10 1-3	ouni eric
Arkar NO. 30 0 2	nsas - 100 Name Maryam Dauda Taliah Scott Samara Spencer	G G	Min 17:35 31:00 29:24	Cord: 8- FG M-A 3-4 12-16 7-12	2 3P M-A 0-0 5-8 3-8	FT M-A 3-4 0-4 3-6	Re OF	ebou 2 2 7	unds TOT 3 2 8	Fc PF 1 1 0	FD 2 3 4	TP 9 29 20	AS 0 1 6	echr 1 3 3	0 ST	Fou Blo BS 2 0 0	DCKS BA 0 0 0	ONE +/- 29 40 38	3PT% FT% Deac Shoot 1 st FG% 3PT% FT% 2 nd FG%	3-20 7-12 I Ball Reb ID-17 6-10 1-3 10-16	ouni eric
Arkar NO. 30 0 2 4	nsas - 100 Name Maryam Dauda Taliah Scott Samara Spencer Saylor Poffenbarger	G G G	Min 17:35 31:00 29:24 21:33	FG M-A 3-4 12-16 7-12 5-11	2 3P M-A 0-0 5-8 3-8 2-3	FT M-A 3-4 0-4 3-6 0-0	R or 1 0 1 2	ebou 2 2 7 9	unds TOT 3 2 8 11	Fc PF 1 1 0 0	2 3 4 0	TP 9 29 20 12	AS 0 1 6 2	TO	0 ST 0 1 2 5	Fou Blo BS 2 0 0 0	скя ва 0 0 0 0	+/- 29 40 38 29	3PT% FT% Deac Shoot 1 st FG% 3PT% FT% 2 nd FG% 3PT%	3-20 7-12 I Ball Reb 10-17 6-10 1-3 10-16 3-5	iouni Veric
Arkar NO. 30 0 2 4 43	nsas - 100 Name Maryam Dauda Taliah Scott Samara Spencer Saylor Poffenbarger Makayla Daniels	G G G	Min 17:35 31:00 29:24 21:33 25:52	FG M-A 3-4 12-16 7-12 5-11 3-4	2 3P M-A 0-0 5-8 3-8 2-3 1-2	FT M-A 3-4 0-4 3-6 0-0 5-6	R (OF 1 0 1 2 0	2 2 7 9 6 2	unds ToT 3 2 8 11 6	Fc PF 1 1 0 0	PUIS FD 2 3 4 0 5	TP 9 29 20 12 12	AS 0 1 6 2 7	TO 1 3 2 1	0 ST	Fou BIC BS 2 0 0 0 0 0 0	DCKS BA 0 0 0 0 0	+/- 29 40 38 29 36	3PT% FT% Deac Shoot 1 st FG% 3PT% FT% 2 nd FG% 3PT% FT%	3-20 7-12 I Ball Reb 10-17 6-10 1-3 10-16 3-5 1-2	iouni ieric (((((((((((((((((((
Arkar 30 0 2 4 43 23	Name Maryam Dauda Tailah Scott Saylor Poffenbarger Makayla Daniels Carly Keats	G G G	Min 17:35 31:00 29:24 21:33 25:52 22:02	FG M-A 3-4 12-16 7-12 5-11 3-4 3-9	2 3P M-A 0-0 5-8 3-8 2-3 1-2 2-5	FT M-A 3-4 0-4 3-6 0-0 5-6 0-0	Re OFF 1 0 1 2 0 0	2 2 7 9 6 2	unds TOT 3 2 8 11 6 2	Fc PF 1 1 0 0 0	0001s FD 2 3 4 0 5 0	TP 9 29 20 12 12 8	AS 0 1 6 2 7 1	TO	0 ST 0 1 2 5 3 1	Fou Blo Bs 2 0 0 0 0 0 0 0 0	скз ва 0 0 0 0 0 0	+/- 29 40 38 29 36 14	3PT% FT% Deac Shoot 1 st FG% 3PT% FT% 2 nd FG% 3PT% FT% 3 rd FG%	3-20 7-12 I Ball Reb 10-17 6-10 1-3 10-16 3-5 1-2 8-15	1 5 00000 1 1 1 1 1 1 1 1 1 1 1 1 1 1 1
Arkar 30 0 2 4 43 23 55	nsas - 100 Maryam Dauda Talah Scott Samara Spencer Saylor Poffenbarger Makayla Daniels Carly Kealts Emrie Ellis	G G G	Min 17:35 31:00 29:24 21:33 25:52 22:02 11:29	FG M-A 3-4 12-16 7-12 5-11 3-4 3-9 0-1	2 3P M-A 0-0 5-8 3-8 2-3 1-2 2-5 0-0	FT M-A 3-4 0-4 3-6 0-0 5-6 0-0 0-0	Re OFF 1 0 1 2 0 0 0 0	ebou 2 DR 2 7 9 6 2 1 1	Inds TOT 3 2 8 11 6 2 1	Fc PF 1 1 0 0 0 1	5 000000000000000000000000000000000000	TP 9 29 20 12 12 12 8 0	AS 0 1 6 2 7 1 1	TO 1 3 2 1 0 1	b ST 0 1 2 5 3 1 0	Fou Bio Bs 2 0 0 0 0 0 0 0 0 0	DOCKS BA 0 0 0 0 0 0 0 1	+/- 29 40 38 29 36 14 10	3PT% FT% Deac Shoot 1st FG% 3PT% FT% 3rd FG% 3PT% FT%	3-20 7-12 i Ball Reb ing By P 10-17 6-10 1-3 10-16 3-5 1-2 8-15 2-6 8-14	iouni ieric (((((((((((((((((((
Arkar 30 0 2 4 43 23 55 34	Name Maryam Dauda Taliah Scott Samara Spencer Saylor Poffenbarger Makayla Daniels Carly Keats Emrine Ellis Jenna Lawrence	G G G	Min 17:35 31:00 29:24 21:33 25:52 22:02 11:29 11:59	Cord: 8- FG 3-4 12-16 7-12 5-11 3-4 3-9 0-1 3-4	2 3P M-A 0-0 5-8 3-8 2-3 1-2 2-5 0-0 1-2	FT M-A 3-4 0-4 3-6 0-0 5-6 0-0 0-0 0-0 3-4	Re OFF 1 1 2 0 0 0 0 0	ebou 2 DR 2 7 9 6 2 1 1	Inds TOT 3 2 8 11 6 2 1 1	Fc PF 1 1 0 0 0 1 3	5 00 00 00 00 00 00 00 00 00 00 00 00 00	TP 9 20 12 12 12 8 0 10	AS 0 1 6 2 7 1 1 0	TC 1 3 3 2 1 0 1 0	bical 0 ST 0 1 2 5 3 1 0 0 0	Fou Bla BS 2 0 0 0 0 0 0 0 0 0 0 0 0 0	BA 0 0 0 0 0 0 0 0 0 0 0 0 0 0 0 0 0 0 0	+/- 29 40 38 29 36 14 10 6	3PT% FT% Deac 1st FG% 3PT% FT% 2 nd FG% 3 rd FG% 3 rd FG%	3-20 7-12 I Ball Reb 10-17 6-10 1-3 10-16 3-5 1-2 8-15 2-6 8-14 8-17	ieric (eric (e) (e) (e) (e) (e) (e) (e) (e) (e) (e)
Arkar NO. 30 0 2 4 43 23 55 34 10	nsas - 100 Maryam Dauda Taliah Scott Samara Spencer Saylor Poffenbarger Makayla Daniels Carly Keats Emrie Ellis Janna Lawrence Cristina Sánchez Cerque	G G G	Min 17:35 31:00 29:24 21:33 25:52 22:02 11:29 11:59 10:56	FG FG 3-4 12-16 7-12 5-11 3-4 3-9 0-1 3-4 0-1	2 3P M-A 0-0 5-8 3-8 2-3 1-2 2-5 0-0 1-2 0-0	FT M-A 3-4 0-4 3-6 0-0 5-6 0-0 5-6 0-0 0-0 3-4 0-0	Re OF 1 0 1 2 0 0 0 0 0 0 0 0	ebou 2 DR 2 7 9 6 2 1 1 2	unds ToT 3 2 8 11 6 2 1 1 2	Fc PF 1 1 0 0 0 1 3 2	Duls FD 2 3 4 0 5 0 0 2 0 2 0	TP 9 20 12 12 12 8 0 10 0	AS 0 1 6 2 7 1 1 0 0 0	TC 1 3 3 2 1 0 1 0 0	ST 0 ST 0 1 2 5 3 1 0 0 0 0	Fou BI BS 2 0 0 0 0 0 0 0 0 0 0 0 0 0 0 0 0	Docks BA 0 0 0 0 0 0 0 0 0 0 0 0 0 0 0 0 0 0	+/- 29 40 38 29 36 14 10 6 1	3PT% FT% Deac Shoot 1st FG% 3PT% FT% 2nd FG% 3PT% FT% 3rd FG% 3PT% 4 th FG% 3PT%	3-20 7-12 I Ball Reb ing By P 10-17 6-10 1-3 10-16 3-5 1-2 8-15 2-6 8-14 8-17 3-7	in the second se
Arkar 30 0 2 4 43 23 55 34 10 20	Name Maryam Dauda Taliah Scott Samara Spencer Saylor Pelfenbarger Makaya Daniels Carly Keats Emrie Ellis Jenna Lawrence Crisitina Sánchez Cerque Karley Johnson Bea Franklin	G G G	Min 17:35 31:00 29:24 21:33 25:52 22:02 11:29 11:59 10:56 12:57	Cord: 8 FG 3-4 12-16 7-12 5-11 3-4 3-9 0-1 3-4 0-1 0-2	2 3P M-A 0-0 5-8 3-8 2-3 1-2 2-5 0-0 1-2 0-0 0-0 0-0	FT M-A 3-4 0-4 3-6 0-0 5-6 0-0 5-6 0-0 0-0 3-4 0-0 0-2	Ref 0FF 1 0 1 2 0 0 0 0 0 0 0 0 1	ebou 2 DR 2 7 9 6 2 1 1 2 1	unds ToT 3 2 8 11 6 2 1 1 2 2	Fc PF 1 1 0 0 0 1 3 2 2	FD 2 3 4 0 5 0 0 2 0 2 0 1	TP 9 29 20 12 12 12 8 0 10 0 0	AS 0 1 6 2 7 1 1 0 0 0 1	TC 1 3 3 2 1 0 1 0 0 0 0	ical 0 ST 0 1 2 5 3 1 0 0 1 1 0 1	Fou BB 2 0 0 0 0 0 0 0 0 0 0 0 0 0 0 0 0 0	DCks BA 0 0 0 0 0 0 0 0 1 1 0 0 1	+/- 29 40 38 29 36 14 10 6 1 1	3PT% FT% Deac Shoot 1st FG% 3PT% FT% 2rd FG% 3PT% FT% 3rd FG% 3PT% FT%	3-20 7-12 Ball Reb 10-17 6-10 1-3 10-16 3-5 1-2 8-15 2-6 8-14 8-17 3-7 4-7	1 teric teri
Arkar NO. 30 0 2 4 43 23 55 34 10 20 51	nsas - 100 Name Maryam Dauda Taliah Scott Samara Spencer Saylor Poffenbarger Makayla Daniels Carly Keats Ernnie Ellis Jenna Lawrence Karley Johnson Bea Franklin m	G G G	Min 17:35 31:00 29:24 21:33 25:52 22:02 11:29 11:59 10:56 12:57 05:13	FG M-A 3-4 12-16 7-12 5-11 3-4 3-9 0-1 3-4 0-1 0-2 0-1	2 3P M-A 0-0 5-8 3-8 2-3 1-2 2-5 0-0 1-2 0-0 0-0 0-0	FT M-A 3-4 0-4 3-6 0-0 5-6 0-0 5-6 0-0 0-0 3-4 0-0 0-2	Re OFF 1 0 1 2 0 0 0 0 0 0 1 1 1 1 1 1 1 1 1 1 1 1 1	ebou 2 DR 2 2 7 9 6 2 1 1 2 1 2 1 0	unds tot 3 2 8 11 6 2 1 1 2 2 1	Fc PF 1 1 0 0 0 1 3 2 2 0	FD 2 3 4 0 5 0 0 2 0 2 0 1	TP 9 29 20 12 12 8 0 10 0 0 0	AS 0 1 6 2 7 1 1 1 0 0 1 0 0	TC 1 3 3 2 1 0 1 0 0 0 0 0	ical 0 ST 0 1 2 5 3 1 0 0 1 1 0 1	Fou Bld BS 2 0 0 0 0 0 0 0 0 0 0 0 0 0 0 0 0 0 0	DCks BA 0 0 0 0 0 0 0 0 1 1 0 0 1	+/- 29 40 38 29 36 14 10 6 1 1	3PT% FT% Deac Shoot 1st FG% 3PT% FT% 2nd FG% 3PT% FT% 3rd FG% 3PT% 4 th FG% 3PT%	3-20 7-12 I Ball Reb ing By P 10-17 6-10 1-3 10-16 3-5 1-2 8-15 2-6 8-14 8-17 3-7	ouni eric

	LATECH	ARK									
			Points from	LATECH	ARK	Period	bv	Perio	od S	cori	na
Biggest lead	0 (1 st 10:00)	44 (4 th 6:44)	Turnovers	8	13		1st	2nd	3rd	4th	TOT
Best Scoring Run	7(3 rd 7:25)	22(4 th 9:04)	Paint	28	42			-		-	-
Lead Changes		0	Second Chance	1	12	LATECH	12	12	17	19	60
Times Tied		0	Fast Breaks	9	17	ARK	27	04	26	00	100
Time with Lead	00:00	39:41	Bench	25	18	AUV	21	24	20	23	100



 TP
 AS
 TO
 ST
 Biocks as
 Biocks as
 Biocks

 14
 2
 0
 1
 2
 1
 4
 2
 1
 4
 2
 1
 4
 1
 0
 4
 2
 1
 1
 0
 4
 2
 1
 1
 0
 4
 2
 1
 1
 0
 1
 0
 1
 0
 1
 0
 1
 0
 1
 0
 1
 0
 1
 1
 0
 0
 1
 1
 0
 0
 0
 1
 1
 0
 0
 0
 1
 1
 1
 0
 0
 0
 0
 0
 0
 0
 0
 0
 0
 0
 0
 0
 0
 0
 0
 0
 0
 0
 0
 0
 0
 0
 0
 0
 0
 0
 0
 0
 0
 0
 0
 0
 0
 0
 0
 0
 0
 0<
 FG
 3P

 M-A
 M-A

 5-9
 2-3

 6-21
 3-7

 1-4
 0-0

 5-13
 2-4

 3-10
 1-5

 0
 0

 FG
 3P
 FT

 Min
 M-A
 M-A
 M-A

 F
 28:0
 5-9
 2.3
 2.2

 3
 36:55
 6:21
 3-7
 8-9

 3
 21:41
 1.4
 0-0
 3-0

 3
 33:00
 3-10
 1.5
 3-6

 262:42
 0-6
 0-4
 2-2
 11:29
 1-1
 1-0

 3
 30:30
 3-10
 1-1
 1-0
 0-0
 3
 3-30
 3-0
 0-0
 0-0
 0-0
 0-0
 0-0
 0-0
 0-0
 0-0
 0-0
 0-0
 0-0
 0-0
 0-0
 0-0
 0-0
 0-0
 0-0
 0-0
 0-0
 0-0
 0-0
 0-0
 0-0
 0-0
 0-0
 0-0
 0-0
 0-0
 0-0
 0-0
 0-0
 0-0
 0-0
 0-0
 0-0
 0-0
 0-0
 0-0
 0-0
 0-0
 0-0
 0-0
 0-0
 0-0
 0-0
 0-0
 0-0
 <
 Rebounds
 Fouls
 Total
 AS

 00
 10
 70
 12
 3
 1
 44
 2

 1
 1
 2
 3
 1
 14
 2
 2

 0
 2
 2
 1
 7
 2
 2
 1
 1

 0
 2
 2
 3
 2
 2
 1
 1
 1
 1
 1
 1
 1
 1
 1
 1
 1
 1
 1
 1
 1
 1
 1
 1
 1
 1
 1
 1
 1
 1
 1
 1
 1
 1
 1
 1
 1
 1
 1
 1
 1
 1
 1
 1
 1
 1
 1
 1
 1
 1
 1
 1
 1
 1
 1
 1
 1
 1
 1
 1
 1
 1
 1
 1
 1
 1
 1
 1
 1
 1
 1
 1
 1 NO. Name
 OR
 DR
 TOT

 1
 1
 2

 0
 2
 2

 1
 6
 7

 1
 2
 3

 0
 1
 1

 0
 1
 1

 0
 1
 1

 0
 1
 1

 0
 0
 0

 5
 2
 7

 8
 18
 26

 NO. Name

 30
 Maryam Dauda

 0
 Taliah Scott

 2
 Samara Spencer

 4
 Saylor Poffenbarger

 43
 Makayla Daniels
 Min F 28:50 G 38:55 G 21:41 G 28:23 G 33:00 3PT% FT% Md FG% -9 -12 -20 -22 -12 -1 -5 -4 10 3PT% FT% FG% 3PT% FT% 23 Carly Keats 55 Emrie Ellis 10 Cristina Sánchez Cerqu 34 Jenna Lawrence FT% 3PT% FT% GM FG% 3PT% FT% Team 2 21-64 9-24 15-19 8 18 26 15 18 66 7 12 11 6 Total 7 -15 Technical Fouls:Coach 2nd7:41

3-15 0-4 5-6 5-14 3-7 9-11 21-64 9-24 15-19 78.9% Dead Ball Reb nds: 1, 2

4-8 1-2

38.9% 50.0% 50%

20.0% 0.0% 83.3%

35.7% 42.9% 81.8% 32.8% 37.5%

	UCLA	ARK									
			Points from	UCLA	ARK	Perio	d h		hoi	Sco	rina
Biggest lead	30 (3 rd 0:35)	6 (1 st 8:39)	Turnovers	20	13						TOT
Best Scoring Run	15(2 nd 4:56)	15(4 th 4:00)	Paint	40	22					-	
Lead Changes	1		Second Chance	20	10	UCLA	20	30	22	9	81
Times Tied	()	Fast Breaks	19	7	ARK	14	19		00	66
Time with Lead	35:59	03:31	Bench	28	5	АПК	14	19		22	00

VC44

CLA - 81

NO. Name

Team Totals

NC		W				Ar	kPi /10/23	Basketba ne Blu Bud Walt 3-24 Wor	uff a	t Arl	kan	sas				Officia	ıls: Bri	ian Hall	, Brenda F	Game Du	me: 1:00 F uration: 1: Jance: 3,3 pri Chambe
ArkF	Pine Bluff - 74		Re	cord: 4-					-									_			
	Name		Min	FG M-A	3P M-A	FT M-A		OUNDS	PF	FD	ΤР	AS	то	ST	BIG	RA	+/-		Shooti FG%	ng By Pe	
23		С		M-A	0-0	M-A 2-2		4 10	3	1	6	0	5	1	1	ва 1	0	1.24	3PT%	5-26	19.2%
23	Maori Davenport Zaay Green	G	34:48	8-22	2-2	3-3		4 10 4 9	3	3	o 21	4	3	3	0	4	3		SP1%	1-6 3-3	16.7% 100%
5	Jelissa Beese	G	25:11	3-6	0-0	3-3 1-2		49 15	4	3	21	4	2	3	0	4	-7		FG%	6-17	
15	Coriah Beck	G	38:17	6-21	2-8	1-2		5 5	3	1	15	3	0	1	2	0	-7	2"			35.3%
25	Kaila Walker	G	26:39	0-21	2-6 0-2	3-3		55	3	1	3	3	2	0	2	0	5 -1		3PT% FT%	1-3 5-5	33.3%
54	Mava Peat	G	12:07	2-6	0-2	0-2		36	1	2	4	0	1	1	1	2	4				100%
3	Demetria Shepha	ard	21:23	4-11	4-9	0-2		5 6	2	2	12	0	1	0	1	1	4	3 rd	FG%	11-20	55.0%
4	Kourtney Rittenbe		13:39	2-3	0-0	0-2		4 6	1	3	4	0	0	1	1	0	1		3PT%	4-7	57.1%
14	Azaria Robinson	ony	02:05	1-1	0-0	0-2		0 0	0	0	2	0	0	0	0	0	0		FT%	2-5	40%
Tear			02.05	1.1	0-0	0-0	-	4 5	0	0	0	0	1	0	0	0	0	4 th	FG%	6-15	40.0%
				00.70	0.01	10.15			-	10				10		-			3PT%	2-5	40.0%
Tota	IS			28-78	8-21	10-15	22 3	30 52	20	16	74	11	15	10	6	8	4		FT%	0-2	0%
												Te	echn	ical	Fou	ls::N	ONE	GN	IFG%	28-78	35.9%
																					38.1%
																			3PT%	8-21	
rkan	sas - 70		Re	cord: 8-					-										FT% Dead	10-15 Ball Rebo	66.7% ounds: 3,
				FG	3P	FT		ounds		ouls	TP	AS	то	ST	Blo		+/-		FT% Dead Shooti	10-15 Ball Rebo	66.7% ounds: 3, eriod
NO.	Name		Min	FG M-A	3P M-A	M-A	OR	DR TOT	PF	FD		-	-	-	BS	BA		1 st	FT% Dead Shooti FG%	10-15 Ball Rebo ng By Pe 4-17	66.7% ounds: 3, eriod 23.5%
NO. 30	Name Maryam Dauda	F	Min 29:42	FG M-A 2-7	3P M-A 0-1	M-A 2-2	0R 1	DR TOT	PF 3	FD 2	6	0	3	0	BS 3	ва 0	7	1 st	FT% Dead Shootii FG% 3PT%	10-15 Ball Rebo ng By Pe 4-17 2-6	66.7% ounds: 3, eriod 23.5% 33.3%
NO. 30 0	Name Maryam Dauda Taliah Scott	G	Min 29:42 40:00	FG M-A 2-7 9-20	3P M-A 0-1 6-14	M-A 2-2 7-8	0R 1 2 2	2 4 4 6	9F 3 3	FD 2 6	6 31	0	3 7	0	BS 3 0	ва 0 1	7 -4	Ĺ	FT% Dead Shootii FG% 3PT% FT%	10-15 Ball Rebo ng By Pe 4-17 2-6 5-6	66.7% ounds: 3, eriod 23.5% 33.3% 83.3%
NO. 30 0 2	Name Maryam Dauda Taliah Scott Samara Spencer	G	Min 29:42 40:00 33:05	FG M-A 2-7 9-20 1-11	3P M-A 0-1 6-14 1-4	M-A 2-2 7-8 1-2	OR 2 2 1	2 4 4 6 7 8	9F 3 3 5	FD 2 6 3	6 31 4	0 2 1	3 7 2	0 0 2	BS 3 0 0	BA 0 1 3	7 -4 -17	Ĺ	FT% Dead Shooti FG% 3PT% FT% FG%	10-15 Ball Rebo ng By Pe 4-17 2-6 5-6 9-13	66.7% ounds: 3, eriod 23.5% 33.3% 83.3% 69.2%
NO. 30 0 2 4	Name Maryam Dauda Taliah Scott Samara Spencer Saylor Poffenbarg	G G ger G	Min 29:42 40:00 33:05 39:09	FG M-A 2-7 9-20 1-11 4-15	3P M-A 0-1 6-14 1-4 4-9	M-A 2-2 7-8 1-2 1-2	OR 1 2 1 2	DR TOT 2 4 4 6 7 8 8 10	PF 3 3 5 2	FD 2 6 3 2	6 31 4 13	0 2 1 3	3 7 2 2	0 0 2 2	BS 3 0 0 5	BA 0 1 3 1	7 -4 -17 -9	Ĺ	FT% Dead Shootii FG% 3PT% FT% FG% 3PT%	10-15 Ball Rebo 4-17 2-6 5-6 9-13 7-8	66.7% ounds: 3, 23.5% 33.3% 83.3% 69.2% 87.5%
NO. 30 0 2 4 43	Name Maryam Dauda Taliah Scott Samara Spencer Saylor Poffenbarg Makayla Daniels	G G ger G G	Min 29:42 40:00 33:05 39:09 39:05	FG M-A 2-7 9-20 1-11 4-15 6-9	3P M-A 0-1 6-14 1-4 4-9 2-4	M-A 2-2 7-8 1-2 1-2 2-4	OR 1 2 1 2 0	DR TOT 2 4 4 6 7 8 8 10 4 4	PF 3 3 5 2 1	FD 2 6 3 2 7	6 31 4 13 16	0 2 1 3 4	3 7 2 2 2	0 0 2 2 3	BS 3 0 0 5 0	BA 0 1 3 1 1	7 -4 -17 -9 -2	2 ^{nc}	FT% Dead Shootii FG% 3PT% FT% FG% 3PT% FT%	10-15 Ball Rebo 4-17 2-6 5-6 9-13 7-8 2-2	66.7% punds: 3, 23.5% 33.3% 83.3% 69.2% 87.5% 100%
NO. 30 2 4 43 10	Name Maryam Dauda Taliah Scott Samara Spencer Saylor Poffenbarg Makayla Daniels Cristina Sánchez	G G ger G G	Min 29:42 40:00 33:05 39:09 39:05 05:59	FG M-A 2-7 9-20 1-11 4-15 6-9 0-0	3P M-A 0-1 6-14 1-4 4-9 2-4 0-0	M-A 2-2 7-8 1-2 1-2 2-4 0-0	OR 1 2 2 1 2 0 0	DR T01 2 4 4 6 7 8 8 10 4 4 1 1	PF 3 3 5 2 1 2	FD 2 6 3 2 7 0	6 31 4 13 16 0	0 2 1 3 4 0	3 7 2 2 2 0	0 0 2 2 3 0	BS 3 0 0 5 0 0	BA 0 1 3 1 1 0	7 -4 -17 -9 -2 1	2 ^{nc}	FT% Dead Shootii FG% 3PT% FT% FG% FT% FG%	10-15 Ball Rebo 4-17 2-6 5-6 9-13 7-8 2-2 6-18	66.7% bunds: 3, 23.5% 33.3% 83.3% 69.2% 87.5% 100% 33.3%
NO. 30 2 4 43 10 23	Name Maryam Dauda Taliah Scott Samara Spencer Saylor Poffenbarg Makayla Daniels Cristina Sánchez Carly Keats	G G ger G G	Min 29:42 40:00 33:05 39:09 39:05	FG M-A 2-7 9-20 1-11 4-15 6-9	3P M-A 0-1 6-14 1-4 4-9 2-4	M-A 2-2 7-8 1-2 1-2 2-4	OR 2 2 1 2 0 0 0	DR TOT 2 4 4 6 7 8 8 10 4 4 1 1 0 0	PF 3 3 5 2 1	FD 2 6 3 2 7	6 31 4 13 16 0 0	0 2 1 3 4	3 7 2 2 2 0 0	0 0 2 2 3	BS 3 0 0 5 0	BA 0 1 3 1 1	7 -4 -17 -9 -2	2 ^{nc}	FT% Dead Shootii FG% 3PT% FT% FG% 3PT% FG% 3PT%	10-15 Ball Rebo 4-17 2-6 5-6 9-13 7-8 2-2 6-18 2-10	66.7% bunds: 3, eriod 23.5% 33.3% 83.3% 69.2% 87.5% 100% 33.3% 20.0%
NO. 30 2 4 43 10 23 Tean	Name Maryam Dauda Taliah Scott Samara Spencer Saylor Poffenbarg Makayla Daniels Cristina Sánchez Carly Keats	G G ger G G	Min 29:42 40:00 33:05 39:09 39:05 05:59	FG M-A 2-7 9-20 1-11 4-15 6-9 0-0 0-2	3P M-A 0-1 6-14 1-4 4-9 2-4 0-0 0-2	M-A 2-2 7-8 1-2 1-2 2-4 0-0 0-0	OR 2 2 1 2 0 0 0 0 2	DR TOT 2 4 4 6 7 8 8 10 4 4 1 1 0 0 2 4	PF 3 3 5 2 1 2 0	FD 2 6 3 2 7 0 0	6 31 4 13 16 0 0 0	0 2 1 3 4 0 1	3 7 2 2 2 0 0 1	0 0 2 2 3 0 0	BS 3 0 0 5 0 0 0	BA 0 1 3 1 1 0 0	7 -4 -17 -9 -2 1 4	2 ^{nc} 3 rd	FT% Dead Shootii FG% 3PT% FT% FG% 3PT% FT% FT%	10-15 Ball Rebo ng By Pe 4-17 2-6 5-6 9-13 7-8 2-2 6-18 2-10 5-8	66.7% bunds: 3, 23.5% 33.3% 83.3% 69.2% 87.5% 100% 33.3% 20.0% 62.5%
NO. 30 2 4 43 10 23	Name Maryam Dauda Taliah Scott Samara Spencer Saylor Poffenbarg Makayla Daniels Cristina Sánchez Carly Keats	G G ger G G	Min 29:42 40:00 33:05 39:09 39:05 05:59	FG M-A 2-7 9-20 1-11 4-15 6-9 0-0	3P M-A 0-1 6-14 1-4 4-9 2-4 0-0	M-A 2-2 7-8 1-2 1-2 2-4 0-0	OR 2 2 1 2 0 0 0 0 2	DR TOT 2 4 4 6 7 8 8 10 4 4 1 1 0 0	PF 3 3 5 2 1 2 0	FD 2 6 3 2 7 0	6 31 4 13 16 0 0	0 2 1 3 4 0 1	3 7 2 2 2 0 0 1 17	0 0 2 3 0 0 7	BS 3 0 0 5 0 0 0 0 8	BA 0 1 3 1 1 0 0	7 -4 -17 -9 -2 1 4	2 ^{nc} 3 rd	FT% Dead Shootii FG% 3PT% FT% FG% 3PT% FG% 3PT% FT% FG% FG%	10-15 Ball Rebo ng By Pe 4-17 2-6 5-6 9-13 7-8 2-2 6-18 2-10 5-8 3-16	66.7% bunds: 3, 23.5% 23.5% 83.3% 69.2% 87.5% 100% 33.3% 20.0% 62.5% 18.8%
NO. 30 2 4 43 10 23 Tean	Name Maryam Dauda Taliah Scott Samara Spencer Saylor Poffenbarg Makayla Daniels Cristina Sánchez Carly Keats	G G ger G G	Min 29:42 40:00 33:05 39:09 39:05 05:59	FG M-A 2-7 9-20 1-11 4-15 6-9 0-0 0-2	3P M-A 0-1 6-14 1-4 4-9 2-4 0-0 0-2	M-A 2-2 7-8 1-2 1-2 2-4 0-0 0-0	OR 2 2 1 2 0 0 0 0 2	DR TOT 2 4 4 6 7 8 8 10 4 4 1 1 0 0 2 4	PF 3 3 5 2 1 2 0	FD 2 6 3 2 7 0 0	6 31 4 13 16 0 0 0	0 2 1 3 4 0 1	3 7 2 2 2 0 0 1 17	0 0 2 3 0 0 7	BS 3 0 0 5 0 0 0 0 8	BA 0 1 3 1 1 0 0	7 -4 -17 -9 -2 1 4	2 ^{nc} 3 rd	FT% Dead Shootii FG% 3PT% FT% FG% 3PT% FG% 3PT% FG% 3PT%	10-15 Ball Rebo 4-17 2-6 5-6 9-13 7-8 2-2 6-18 2-10 5-8 3-16 2-10	66.7% punds: 3, eriod 23.5% 33.3% 83.3% 69.2% 87.5% 100% 33.3% 20.0% 62.5% 18.8% 20.0%
NO. 30 2 4 43 10 23 Tean	Name Maryam Dauda Taliah Scott Samara Spencer Saylor Poffenbarg Makayla Daniels Cristina Sánchez Carly Keats	G G ger G G	Min 29:42 40:00 33:05 39:09 39:05 05:59	FG M-A 2-7 9-20 1-11 4-15 6-9 0-0 0-2	3P M-A 0-1 6-14 1-4 4-9 2-4 0-0 0-2	M-A 2-2 7-8 1-2 1-2 2-4 0-0 0-0	OR 2 2 1 2 0 0 0 0 2	DR TOT 2 4 4 6 7 8 8 10 4 4 1 1 0 0 2 4	PF 3 3 5 2 1 2 0	FD 2 6 3 2 7 0 0	6 31 4 13 16 0 0 0	0 2 1 3 4 0 1	3 7 2 2 2 0 0 1 17	0 0 2 3 0 0 7	BS 3 0 0 5 0 0 0 0 8	BA 0 1 3 1 1 0 0	7 -4 -17 -9 -2 1 4	2 ^{nc} 3 rd 4 th	FT% Dead Shootii FG% 3PT% FT% FG% 3PT% FG% 3PT% FG% 3PT% FT%	10-15 Ball Rebo 4-17 2-6 5-6 9-13 7-8 2-2 6-18 2-10 5-8 3-16 2-10 1-2	66.7% punds: 3, eriod 23.5% 33.3% 83.3% 69.2% 87.5% 100% 33.3% 20.0% 62.5% 18.8% 20.0% 50%
NO. 30 2 4 43 10 23 Tean	Name Maryam Dauda Taliah Scott Samara Spencer Saylor Poffenbarg Makayla Daniels Cristina Sánchez Carly Keats	G G ger G G	Min 29:42 40:00 33:05 39:09 39:05 05:59	FG M-A 2-7 9-20 1-11 4-15 6-9 0-0 0-2	3P M-A 0-1 6-14 1-4 4-9 2-4 0-0 0-2	M-A 2-2 7-8 1-2 1-2 2-4 0-0 0-0	OR 2 2 1 2 0 0 0 0 2	DR TOT 2 4 4 6 7 8 8 10 4 4 1 1 0 0 2 4	PF 3 3 5 2 1 2 0	FD 2 6 3 2 7 0 0	6 31 4 13 16 0 0 0	0 2 1 3 4 0 1	3 7 2 2 2 0 0 1 17	0 0 2 3 0 0 7	BS 3 0 0 5 0 0 0 0 8	BA 0 1 3 1 1 0 0	7 -4 -17 -9 -2 1 4	2 ^{nc} 3 rd 4 th	FT% Dead Shootii FG% 3PT% FT% FG% 3PT% FT% FG% 3PT% FT% FT% FG%	10-15 Ball Rebo 4-17 2-6 5-6 9-13 7-8 2-2 6-18 2-10 5-8 3-16 2-10 1-2 22-64	66.7% punds: 3, eriod 23.5% 33.3% 83.3% 69.2% 87.5% 100% 33.3% 20.0% 62.5% 18.8% 20.0% 50% 34.4%
NO. 30 2 4 43 10 23 Tean	Name Maryam Dauda Taliah Scott Samara Spencer Saylor Poffenbarg Makayla Daniels Cristina Sánchez Carly Keats	G G ger G G	Min 29:42 40:00 33:05 39:09 39:05 05:59	FG M-A 2-7 9-20 1-11 4-15 6-9 0-0 0-2	3P M-A 0-1 6-14 1-4 4-9 2-4 0-0 0-2	M-A 2-2 7-8 1-2 1-2 2-4 0-0 0-0	OR 2 2 1 2 0 0 0 0 2	DR TOT 2 4 4 6 7 8 8 10 4 4 1 1 0 0 2 4	PF 3 3 5 2 1 2 0	FD 2 6 3 2 7 0 0	6 31 4 13 16 0 0 0	0 2 1 3 4 0 1	3 7 2 2 2 0 0 1 17	0 0 2 3 0 0 7	BS 3 0 0 5 0 0 0 0 8	BA 0 1 3 1 1 0 0	7 -4 -17 -9 -2 1 4	2 ^{nc} 3 rd 4 th	FT% Dead Shootii FG% 3PT% FG% 3PT% FG% 3PT% FG% 3PT% FG% 3PT% FG% 3PT% FG% SPT% FG% SPT% FG% 3PT% FG% SPT% FG% 3PT% FG% 3PT% FG% 3PT% FG% 3PT%	10-15 Ball Rebo 4-17 2-6 5-6 9-13 7-8 2-2 6-18 2-2 6-18 2-2 5-8 3-16 2-10 1-2 22-64 13-34	66.7% bunds: 3, 23.5% 33.3% 83.3% 69.2% 87.5% 100% 33.3% 20.0% 62.5% 18.0% 50% 34.4% 38.2%
NO. 30 2 4 43 10 23 Tean	Name Maryam Dauda Taliah Scott Samara Spencer Saylor Poffenbarg Makayla Daniels Cristina Sánchez Carly Keats	G G ger G G	Min 29:42 40:00 33:05 39:09 39:05 05:59	FG M-A 2-7 9-20 1-11 4-15 6-9 0-0 0-2	3P M-A 0-1 6-14 1-4 4-9 2-4 0-0 0-2	M-A 2-2 7-8 1-2 1-2 2-4 0-0 0-0	OR 2 2 1 2 0 0 0 0 2	DR TOT 2 4 4 6 7 8 8 10 4 4 1 1 0 0 2 4	PF 3 3 5 2 1 2 0	FD 2 6 3 2 7 0 0	6 31 4 13 16 0 0 0	0 2 1 3 4 0 1	3 7 2 2 2 0 0 1 17	0 0 2 3 0 0 7	BS 3 0 0 5 0 0 0 0 8	BA 0 1 3 1 1 0 0	7 -4 -17 -9 -2 1 4	2 ^{nc} 3 rd 4 th	FT% Dead FG% 3PT% FG% SPT%	10-15 Ball Rebo 4-17 2-6 5-6 9-13 7-8 2-2 6-18 2-10 5-8 3-16 2-10 5-8 3-16 2-10 1-2 22-64 13-34 13-18	66.7% ounds: 3, 1 23.5% 33.3% 69.2% 87.5% 100% 33.3% 69.2% 87.5% 100% 33.3% 62.5% 18.8% 20.0% 62.5% 18.8% 20.0% 62.5% 34.4% 38.2% 72.2%
NO. 30 2 4 43 10 23 Tean	Name Maryam Dauda Taliah Scott Samara Spencer Saylor Potfenbar Makayla Daniels Carly Keats n Is	G ger G G : Cerqueira	Min 29:42 40:00 33:05 39:09 39:05 05:59 12:60	FG M-A 2-7 9-20 1-11 4-15 6-9 0-0 0-2	3P M-A 0-1 6-14 1-4 4-9 2-4 0-0 0-2	M-A 2-2 7-8 1-2 1-2 2-4 0-0 0-0	OR 2 2 1 2 0 0 0 0 2	DR TOT 2 4 4 6 7 8 8 10 4 4 1 1 0 0 2 4	PF 3 3 5 2 1 2 0	FD 2 6 3 2 7 0 0	6 31 4 13 16 0 0 0	0 2 1 3 4 0 1	3 7 2 2 2 0 0 1 17	0 0 2 3 0 0 7	BS 3 0 0 5 0 0 0 0 8	BA 0 1 3 1 1 0 0	7 -4 -17 -9 -2 1 4	2 ^{nc} 3 rd 4 th	FT% Dead FG% 3PT% FG% SPT%	10-15 Ball Rebo 4-17 2-6 5-6 9-13 7-8 2-2 6-18 2-10 5-8 3-16 2-10 5-8 3-16 2-10 1-2 22-64 13-34 13-18	66.7% bunds: 3, 1 23.5% 33.3% 83.3% 69.2% 87.5% 100% 33.3% 20.0% 62.5% 10.0% 62.5% 20.0% 50% 34.4% 38.2%
NO. 30 0 2 4 43 10 23 Tean Tota	Name Maryam Dauda Taliah Scott Saylor Poffenbara Makayla Daniels Carly Keats n Is	G G ger G G Cerqueira	Min 29:42 40:00 33:05 39:09 39:05 05:59 12:60	FG M-A 2-7 9-20 1-11 4-15 6-9 0-0 0-2 22-64	3P M-A 0-1 6-14 1-4 4-9 2-4 0-0 0-2	M-A 2-2 7-8 1-2 1-2 2-4 0-0 0-0	OR 2 2 1 2 0 0 0 0 2 9 2	DR TOT 2 4 4 6 7 8 8 10 4 4 1 1 0 0 2 4 28 37	PF 3 3 5 2 1 2 0	FD 2 6 3 2 7 0 0 0	6 31 4 13 16 0 0 0 70	0 2 1 3 4 0 1 11 11 Te	3 7 2 2 2 2 0 0 1 17 echn	0 0 2 2 3 0 0 7 ical	BS 3 0 5 0 0 0 0 8 Fou	BA 0 1 3 1 1 0 0 0	7 -4 -17 -9 -2 1 4	2 ^{nc} 3 rd 4 th	FT% Dead FG% 3PT% FG% SPT%	10-15 Ball Rebo 4-17 2-6 5-6 9-13 7-8 2-2 6-18 2-10 5-8 3-16 2-10 5-8 3-16 2-10 1-2 22-64 13-34 13-18	66.7% ounds: 3, 1 23.5% 33.3% 69.2% 87.5% 100% 33.3% 69.2% 87.5% 100% 33.3% 62.5% 18.8% 20.0% 62.5% 18.8% 20.0% 62.5% 34.4% 38.2% 72.2%
NO. 30 0 2 4 43 10 23 Tean Tota Bigg	Name Maryam Dauda Taliah Scott Samara Spencer Saylor Polfenbarg Makayla Daniels Carly Keats n Is Is	G Gger G G Cerqueira UAPB 4 th 4:46) 12	Min 29:42 40:00 33:05 39:09 39:05 05:59 12:60 ARK 2 (2 nd 2:	FG M-A 2-7 9-20 1-11 4-15 6-9 0-0 0-2 22-64 F 22-64	3P M-A 0-1 6-14 1-4 4-9 2-4 0-0 0-2 13-34	M-A 2-2 7-8 1-2 2-4 0-0 0-0 13-18	OR 2 2 1 2 0 0 0 0 2 9 2 9 2	DR TOT 2 4 2 4 4 6 7 8 8 10 4 4 1 1 0 0 2 4 4 37	PF 3 3 5 2 1 2 0 16	FD 2 6 3 2 7 0 0 0	6 31 4 13 16 0 0 0 70	0 2 1 3 4 0 1 11 11 Te	3 7 2 2 2 0 0 1 17	0 0 2 2 3 0 0 7 ical	BS 3 0 5 0 0 0 0 0 8 Fou	BA 0 1 3 1 1 0 0 0 6 8 5::N	7 -4 -17 -9 -2 1 4	2 ^{nc} 3 rd 4 th	FT% Dead FG% 3PT% FG% SPT%	10-15 Ball Rebo 4-17 2-6 5-6 9-13 7-8 2-2 6-18 2-10 5-8 3-16 2-10 5-8 3-16 2-10 1-2 22-64 13-34 13-18	66.7% ounds: 3, 1 23.5% 33.3% 69.2% 87.5% 100% 33.3% 69.2% 87.5% 100% 33.3% 62.5% 18.8% 20.0% 62.5% 18.8% 20.0% 62.5% 34.4% 38.2% 72.2%
NO. 30 2 4 43 10 23 Tean Tota Bigg	Name Maryam Dauda Taliah Scott Samara Spencer Saylor Polfenbarg Makayla Daniels Carly Keats n Is Is	G Gger G G Cerqueira UAPB 4 th 4:46) 12	Min 29:42 40:00 33:05 39:09 39:05 05:59 12:60	FG M-A 2-7 9-20 1-11 4-15 6-9 0-0 0-2 22-64 F 22-64	3P M-A 0-1 6-14 1-4 4-9 2-4 0-0 0-2 13-34	M-A 2-2 7-8 1-2 2-4 0-0 0-0 13-18	OR 2 2 1 2 0 0 0 0 2 9 5	DR TOT 2 4 4 6 7 8 8 10 4 4 1 1 0 0 2 4 28 37	PF 3 3 5 2 1 2 0 16	FD 2 6 3 2 7 0 0 0 20	6 31 4 13 16 0 0 70 70	0 2 1 3 4 0 1 1 11 Te	3 7 2 2 2 0 0 1 17 17 echn	0 2 2 3 0 0 7 ical od S 3rd	8 3 0 5 0 0 0 0 0 8 Fou	BA 0 1 3 1 1 0 0 0 6 (s::N	7 -4 -17 -9 -2 1 4	2 ^{nc} 3 rd 4 th	FT% Dead FG% 3PT% FG% SPT%	10-15 Ball Rebo 4-17 2-6 5-6 9-13 7-8 2-2 6-18 2-10 5-8 3-16 2-10 5-8 3-16 2-10 1-2 22-64 13-34 13-18	66.7% ounds: 3, 1 23.5% 33.3% 69.2% 87.5% 100% 33.3% 69.2% 87.5% 100% 33.3% 62.5% 18.8% 20.0% 62.5% 18.8% 20.0% 62.5% 34.4% 38.2% 72.2%
NO. 30 2 4 43 10 23 Tean Tota Bigg Best	Name Maryam Dauda Taliah Scott Samara Spencer Saylor Polfenbarg Makayla Daniels Carly Keats n Is Is	G G ger G G Cerqueira 4 th 4:46) 12 3 rd 1:22) 9	Min 29:42 40:00 33:05 39:09 39:05 05:59 12:60 ARK 2 (2 nd 2:	FG MA 2-7 9-20 1-11 4-15 6-9 0-0 0-2 22-64 F T 7 7 7 7 7 7 7 7 7 7 7 7 7 7 7 7 7 7	3P M-A 0-1 6-14 1-4 4-9 2-4 0-0 0-2 13-34 20ints 0-1 13-34	M-A 2-2 7-8 1-2 2-4 0-0 0-0 13-18	OR 2 2 2 1 2 2 0 0 0 0 2 9 5 7	DR TOT 2 4 4 6 7 8 10 0 4 4 1 1 0 0 2 4 88 100 2 4 88 37	PF 3 3 5 2 1 2 0 16 16	FD 2 6 3 2 7 0 0 0	6 31 4 13 16 0 0 70 70	0 2 1 3 4 0 1 11 11 Te	3 7 2 2 2 0 0 1 17 17 echn	0 2 2 3 0 0 7 ical od S 3rd	BS 3 0 5 0 0 0 0 0 8 Fou	BA 0 1 3 1 1 0 0 0 6 8 5::N	7 -4 -17 -9 -2 1 4	2 ^{nc} 3 rd 4 th	FT% Dead FG% 3PT% FG% SPT%	10-15 Ball Rebo 4-17 2-6 5-6 9-13 7-8 2-2 6-18 2-10 5-8 3-16 2-10 5-8 3-16 2-10 1-2 22-64 13-34 13-18	66.7% ounds: 3, 1 23.5% 33.3% 69.2% 87.5% 100% 33.3% 69.2% 87.5% 100% 33.3% 62.5% 18.8% 20.0% 62.5% 18.8% 20.0% 62.5% 34.4% 38.2% 72.2%
NO. 30 2 4 43 10 23 Tean Tota Bigg Best Lead	Name Maryam Dauda Taliah Scott Saylor Poffenbary Makayia Daniels Cristina Sánchez Carly Keats n Is Is Is Is Is Is Is Is Is Is Is Is Is	G Gger G G Cerqueira 4 th 4:46) 12 3 rd 1:22) 9	Min 29:42 40:00 33:05 39:09 39:05 05:59 12:60 ARK 2 (2 nd 2:	FG M-A 2-7 9-20 1-11 4-15 6-9 0-0 0-2 22-64 22-64	3P M-A 0-1 6-14 1-4 4-9 2-4 0-0 0-2 13-34 20ints 0-1 13-34	M-A 2-2 7-8 1-2 2-4 0-0 0-0 0-0 13-18	0R 2 2 2 1 2 0 0 0 0 2 9 3 9 3 9 3 9 3 9 3	DR TOT 2 4 6 7 8 10 4 4 1 1 0 0 2 4 8 37	PF 3 3 5 2 1 2 0 16 16 8 RK 12 18	FD 2 6 3 2 7 0 0 0 20	6 31 4 13 16 0 0 70 70	0 2 1 3 4 0 1 11 Te d by 1st 14	3 7 2 2 2 2 0 0 1 17 17 echn 2nd 3 18	0 2 2 3 0 0 7 ical od S 3rd	8 3 0 5 0 0 0 0 0 8 Fou	BA 0 1 3 1 1 0 0 0 6 (s::N	7 -4 -17 -9 -2 1 4	2 ^{nc} 3 rd 4 th	FT% Dead FG% 3PT% FG% SPT%	10-15 Ball Rebo 4-17 2-6 5-6 9-13 7-8 2-2 6-18 2-10 5-8 3-16 2-10 5-8 3-16 2-10 1-2 22-64 13-34 13-18	66.7% ounds: 3, eriod 23.5% 33.3% 69.2% 87.5% 100% 33.3% 20.0% 62.5% 18.8% 20.0% 62.5% 18.8% 20.0% 63.4% 34.4% 38.2% 72.2%

	XT)
77	52
B	54VM

Official Basketball Box Score - Final Samford at Arkansas 12/16/23 Simmons Bank Arena, North Little Rock

Game Time: 12:30 PM Game Duration: 1:53 Attendance: 2,513

		ne	FG	3P	FT	Re	bou	nds	Fo	uls					Blo	cks			Shootir	ng By Pe	eriod
O. Name		Min	M-A	M-A	M-A	OR	DR	тот	PF		TP	AS	то	ST	BS	BA	+/-	1 st	FG%	4-9	44.4%
4 Emily Bowman	С	25:48	5-6	0-0	0-1	1	2	3	4	1	10	0	3	0	2	0	-5		3PT%	3-6	50.0%
Lexie Pritchard	G	24:28	4-13	2-5	0-0	1	4	5	4	2	10	2	6	2	1	1	-5		FT%	0-0	0%
8 Masyn Marchbanks	G	34:15	3-13	2-6	2-2	0	5	5	3	2	10	3	3	1	0	1	-15	2 nd	FG%	3-16	18.8%
5 Carly Heidger	G	29:26	0-3	0-2	2-2	0	5	5	2	1	2	3	4	0	0	1	-10		3PT%	2-8	25.0%
2 Sadie Stetson	G	38:08	8-11	6-8	0-0	1	3	4	1	0	22	2	1	0	0	0	-14		FT%	2-4	50%
4 Kennedy Langham		23:09	0-3	0-0	0-4	3	1	4	4	4	0	0	1	2	0	1	-8	3 rd	FG%	6-11	54.5%
2 Kiersten Nelson		17:50	0-2	0-0	0-0	0	4	4	1	1	0	0	1	1	0	0	-1		3PT%	2-3	66.7%
0 Alyssa Tarpley		06:57	0-1	0-1	0-0	0	0	0	2	0	0	0	1	0	0	0	-12		FT%	0-3	0%
am						2	2	4			0		1					4 th	FG%	7-16	43.8%
otals			20-52	10-22	4-9	8	26	34	21	11	54	10	21	6	3	4	-14		3PT%	3-5	60.0%
												T	echr	ical	Fou	ls::N	ONE		FT%	2-2	100%
																		GN	IFG%	20-52	38.5%
																			3PT%	10-22	45.5%
																			FT%	4-9	44.4%

NO.	Name	win	M-A	M-A	M-A	OH	DH	101	PF	FD					RS	ВА		151 FG%	4-14	28.6%
30	Maryam Dauda F	36:46	2-5	1-2	6-6	5	4	9	2	4	11	0	4	1	3	1	16	3PT9	6 2-7	28.6%
0	Taliah Scott G	36:54	2-12	0-5	5-9	0	0	0	2	4	9	2	3	1	1	1	11	FT%	3-4	75%
2	Samara Spencer G	35:18	7-12	0-2	6-8	0	5	5	1	7	20	4	1	0	0	0	17	2 nd FG%	6-16	37.5%
4	Saylor Poffenbarger G	31:23	0-5	0-4	2-3	3	10	13	2	3	2	1	2	1	0	1	16	3PT9	6 1-4	25.0%
43	Makayla Daniels G	34:33	5-13	3-8	1-3	1	2	3	3	3	14	2	5	3	0	0	5	FT%	3-6	50%
10	Cristina Sánchez Cerqueira	03:14	1-1	0-0	0-0	0	1	1	0	0	2	0	0	0	0	0	-2	3rd FG%	5-16	31.3%
23	Carly Keats	13:15	3-6	1-3	0-0	0	0	0	1	0	7	0	0	0	0	0	9	3PT9	6 1-9	11.1%
	Jenna Lawrence	08:37	1-2	1-2	0-0	2	3	5	0	0	3	0	0	0	0	0	-2	FT%	9-12	75%
Tear	n					0	2	2			0		0					4th FG%	6-10	60.0%
Tota	ls		21-56	6-26	20-29	11	27	38	11	21	68	9	15	6	4	3	14	3PT9	6 2-6	33.3%
												Te	echn	ical	Foul	ls::N	ONE	FT%	5-7	71.4%
																		GM FG%	21-56	37.5%
																		3PT	6 6-26	23.1%
																		FT%	20-29	69.0%
																		Dea	d Ball Reb	ounds: 7, 0

	SAM	ARK									
	-		Points from	SAM	ARK	Perio	od b	v Pe	riod	Sco	rina
Biggest lead	3 (2 ^{nu} 5:47)	17 (4 th 0:31)	Turnovers	19	16						TOT
Best Scoring Run	6(3rd 3:01)	10(2 nd 0:03)	Paint	12	28					-	
Lead Changes		2	Second Chance	4	12	SAM	11	10	14	19	54
Times Tied		4	Fast Breaks	10	7	ARK	10	10		19	68
Time with Lead	03:20	33:20	Bench	0	12	АНК	13	16	20	19	68
Game Notes:3Q 0:35.8 In	tentional Foul #3	Samford +									

#SIDEBYSIDE

NC		Tu			(23 Stud	lent L	al Bask Arkar ite Cent 2023-24	nsas ter, Ke	s at l eiser Ur	llin niver	ois sity, l		'alm B	each		Offic	ials: B	ruce Morris, Na	Game D	ne: 11:00 Al uration: 1:4	7	NC	A	e
Arkar	isas - 60	Re	cord: 10			-			-								_					UIC -	58	_
			FG M-A	3P M-A	FT M-A		boun		Fou PF I		TΡ	AS	то	ST	-	ocks	+/-		ing By P			NO.	Ner	
	Name	Min				OR	DR 1			FD	-	-	-		BS	BA		1 st FG%	8-18	44.4%		NO.		
30	Maryam Dauda F	26:03	4-5	0-0	1-2	1	3	4	4	1	9	0	3	0	2	0	15	3PT%	1-4	25.0%		1	Kris	
0		37:55	7-15	1-6	2-2	1	0	1		5	17	1	3	0	0	1	1	FT%	0-1	0%		4	Jaio	
2	Samara Spencer G		7-19	2-7	1-4	0	4	4	-	2	17	1	4	1	0	1	-1	2 nd FG%	5-13	38.5%		10	Dai	
4		37:09	2-7	1-4	3-5	5	14	19	3	4	8	2	0	1	2	1	-3	3PT%	0-5	0.0%		22	Keir	
43	Makayla Daniels G	36:24	2-7	0-5	1-2	1	2	3	2	3	5	4	0	1	0	0	1	FT%	4-6	66.7%		25	Dar	
10	Cristina Sánchez Cerqueira	04:03	0-2	0-0	0-0	0	0	0	1	0	0	0	0	0	0	0	-4	3rd FG%	7-14	50.0%		23	Mal	kiya
23	Carly Keats	10:25	1-2	0-1	0-1	0	0	0	0	1	2	0	0	0	0	0	2	3PT%	3-8	37.5%		14	Kry	sty
34	Jenna Lawrence	12:45	1-1	0-0	0-0	0	2	2	1	2	2	0	0	1	1	0	-6	FT%	0-1	0%		20	Sar	Idra
Tear	n					0	1	1			0		1					₄th FG%	4-13	30.8%		5	Ky	Der
Tota	ls		24-58	4-23	8-16	8	26	34	16	18	60	8	11	4	5	3	1	3PT%	0-6	0.0%		з	Sar	a Z
												т	chn	ical	Foul	Is::N		FT%	4-8	50%		Tear	n	
													Joinin	icai	i ou	10		GM FG%	24-58	41.4%		Tota	ls	
																		3PT%	4-23	17.4%		-		
																		FT%	8-16	50.0%				
																			0.0	ounds: 4, 1				
Illinoi	e - 59	Re	cord: 5-8	5														Dead	i Dali Heb	ounus: 4, 1		Arkar	sas -	- 66
		ne	FG		FT	Rol	bound	de	Foul	0					Blo	cks		Shoot	ing By P	eriod				-
							sound	~~	. Jui	~ .	TD	AC	TO	CT	210		./	0						

Ilinoi	is - 59		Rec	ord: 5-5	5														_			
				FG	3P	FT	Re	ebou	nds	Fo	uls	ΤР	40	то	ст	Blo	cks	+/-		Shooti	ng By Pe	riod
NO.	Name		Min	M-A	M-A	M-A	OR	DR	тот	PF	FD	IP	AS	10	51	BS	BA	+/-	1 ^s	FG%	7-18	38.9%
23	Brynn Shoup-Hill	F	12:17	1-2	0-0	0-0	1	2	3	0	0	2	0	0	0	1	0	8		3PT%	0-2	0.0%
44	Kendall Bostic	F	34:51	7-11	0-1	1-1	3	7	10	2	1	15	1	1	2	1	1	4		FT%	2-2	100%
1	Genesis Bryant	G	39:33	6-15	0-0	0-0	0	0	0	3	4	12	2	3	0	0	1	-1	2 ⁿ	d FG%	5-16	31.3%
3	Makira Cook	G	36:53	6-21	0-3	5-6	2	9	11	4	6	17	5	2	0	0	0	2		3PT%	0-3	0.0%
24	Adalia McKenzie	G	22:32	1-6	0-0	0-0	2	3	5	4	2	2	0	1	1	0	1	-3		FT%	2-2	100%
11	Jada Peebles		26:12	0-3	0-3	0-0	0	2	2	2	0	0	2	1	0	0	0	-5	3 ⁿ	FG%	10-16	62.5%
5	Gretchen Dolan		03:35	0-0	0-0	0-0	0	2	2	1	0	0	0	0	0	0	0	0	-	3PT%	0-2	0.0%
41	Camille Hobby		13:37	4-7	0-0	3-3	2	3	5	2	3	11	0	1	0	1	2	-4		FT%	3-4	75%
22	Shay Bollin		02:46	0-0	0-0	0-0	1	0	1	0	0	0	0	0	0	0	0	-4	ati	۶FG%	3-16	18.8%
4	Kam'ren Rhodes		07:44	0-1	0-1	0-0	0	0	0	0	0	0	0	0	0	0	0	-2		3PT%	0-1	0.0%
Tean	n						2	2	4			0		0						FT%	2-2	100%
Tota	ls			25-66	0-8	9-10	13	30	43	18	16	59	10	9	3	3	5	-1	GI	I FG%	25-66	37.9%
													т	echr	nical	Fou	Is::N	ONE		3PT%	0-8	0.0%
																				FT%	9-10	90.0%
																				Dead	Ball Rebo	unds: 2,
		ARK	III	Dei	nts f			ARK	Ш	1 .			_		_							
				POI	ntsi	rom		AUV.			Peri	od b	v Pe	riod	Sco	rina						

	ARK	Ш									
Biggest lead	=st = =		Points from	ARK	III	Peri	od b	y Pe	riod	Sco	ring
biggest lead	7 (15, 8:31)	5 (3 rd 6:15)	Turnovers	5	11	-	1st	2nd	3rd	4th	TOT
Best Scoring Run	8(3 rd 4:41)	7(3 rd 9:04)	Paint	26	32	+				-	
Lead Changes	1	2	Second Chance	10	13	ARK	17	14	17	12	60
Times Tied	3	5	Fast Breaks	2	5	ш	16	10	23		59
Time with Lead	21:12	16:36	Bench	4	11		10	12	23	0	59

NC	AA,	ŲĮ					2/31/2	UIV 23 Bu	iketbal / at A d Walto 4 Wom	n Ar	ansa ena, F	as ayette					011	icials:	3il La	rance. Ifv S	Game Du Attend	me: 1:00 P iration: 1: lance: 3,42 arles Watso
IW - 4	48		н	cord: 7	-4															, , .		
				FG	3P	FT	Re	bou	nds	Fo	ouls	TP	AS	то	ST	Blo	cks	+/-			ng By Pe	eriod
	Name		Min	M-A	M-A	M-A	OR	DR	тот	PF	FD		20	10	51	BS	BA	T /-	1 ^s	FG%	3-13	23.1%
13	Chloe Storer		25:24	2-9	0-0	0-1	2	0	2	з	2	4	1	1	1	0	з	-19		3PT%	2-7	28.6%
35	Raimi McCrar	у	27:53	0-6	0-1	2-2	1	1	2	1	1	2	1	0	1	1	0	-1		FT%	2-2	100%
3	Nina De Leon		35:34	3-11	1-5	0-0	1	5	6	2	0	7	6	2	0	0	0	-19	2 ⁿ	d FG%	3-14	21.4%
10	Destiny Terrel		23:41	1-5	0-0	3-6	0	11	11	3	3	5	0	з	0	0	1	-4		3PT%	1-5	20.0%
32	Jorja Elliott	(24:32	4-7	2-4	0-0	1	4	5	0	0	10	1	з	з	0	1	-12		FT%	3-4	75%
5	Myra Bell		17:59	0-6	0-2	2-2	2	0	2	3	1	2	0	0	0	0	0	-13	3rd	FG%	7-17	41.2%
11 .	Aliyah Collins		16:27	4-6	1-3	1-1	0	3	3	1	3	10	1	1	1	0	0	-17	ľ	3PT%	0-4	0.0%
14	Brenna Perez		17:57	2-6	1-4	1-2	0	1	1	1	2	6	0	1	0	0	0	-11		FT%	2-6	33.3%
2	Kaylee Howell		01:31	0-1	0-0	0-0	0	0	0	1	0	0	1	0	0	0	0	1	att	FG%	3-16	18.8%
0	Hanna Wheele	er	03:28	0-2	0-2	0-0	0	0	0	0	0	0	1	0	0	0	0	0		3PT%	2-6	33.3%
4	Sophia Griego		03:28	0-1	0-1	0-0	0	0	0	0	0	0	0	1	1	0	0	0		FT%	4-4	100%
21	Mallory McQu	ietor	02:06	0-0	0-0	2-2	1	0	1	0	1	2	0	0	0	0	0	0	~	IFG%	16-60	26.7%
eam	, I						1	1	2			0		0					G	3PT%	5-22	20.7%
	s as - 67		Be	16-60		11-16	9	26	35	15	13	48	12 Te	12 echn	7 ical	1 Fou	5 I s: :N	-19 ONE		FT% Dead	11-16 Ball Rebo	68.8% ounds:2,3
rkans	as - 67			cord: 1	2-3 3P	FT	Re	ebou	inds	Fo	ouls		Te	echn	ical	Fou	ls::N	ONE		Dead Shooti		ounds: 2, 2
rkans	-		Min	cord: 1	2-3			ebou	Inds TOT	Fo		48 TP		TO		Fou	Is::N	ONE +/-	1 ^s	Dead	Ball Rebo	ounds: 2, 2
rkans NO. 30	sas - 67 Name Maryam Daud		Min 31:32	FG M-A 4-9	2-3 3P M-A 0-1	FT M-A 5-5	Re OR	bou DR 4	inds TOT 5	Fc PF	ouls FD	TP	Te AS 1	TO 0	ical ST 0	Foul Blo BS 4	BA 0	ONE +/- 17	1 ^s	Dead Shooti	Ball Rebo	ounds: 2, 2
rkans NO. 30	sas - 67 Name	. (Min 31:32 37:56	FG M-A	2-3 3P M-A	FT M-A	Re	ebou DR	Inds TOT	Fc PF	puls FD 4 2	TP 13 24	Te AS 1 4	TO 7	ical ST 0 0	Fou Blo BS	IS::N OCKS BA	ONE +/-	1 ⁵	Dead Shooti FG%	Ball Rebo ng By Pe 5-13	ounds: 2, 2 eriod 38.5%
NO. 30 0 2	sas - 67 Name Maryam Daud Taliah Scott Samara Speno	cer (Min 31:32 37:56 30:16	FG M-A 4-9 8-20 3-5	2-3 3P M-A 0-1 4-12 1-3	FT M-A 5-5 4-4 2-3	Re or 1 0 1	bou DR 4 3 2	Inds TOT 5 3 3	Fc PF 1 1 2	FD 4 2 2	TP 13 24 9	AS 1 4 2	TO 0 7 1	ical ST 0 2	Foul BIC BS 4 0 0	DCKS BA 0 0 0	+/- 17 21 18	Ĺ	Dead Shooti FG% 3PT%	Ball Rebo ng By Pe 5-13 3-9	ariod 38.5% 33.3%
NO. 30 0 2 4	sas - 67 Name Maryam Daud Taliah Scott Samara Speno Saylor Poffenb	cer (barger (Min 31:32 37:56 30:16 30:16 27:57	FG M-A 4-9 8-20 3-5 2-11	2-3 3P M-A 0-1 4-12 1-3 1-6	FT M-A 5-5 4-4 2-3 4-4	Re OR 1 0 1 2	2 17	unds TOT 5 3 3 19	Fo PF 1 2 1	5001s FD 4 2 2 2	TP 13 24 9	AS 1 4 2 2	TO 0 7 1 4	ical ST 0 2 0	Foul Blc BS 4 0	BA 0 0 0 1	+/- 17 21 18 19	Ĺ	Dead Shootii FG% 3PT% FT%	Ball Rebo ng By Pe 5-13 3-9 1-2	eriod 38.5% 33.3% 50%
NO. 30 0 2 4	sas - 67 Name Maryam Daud Taliah Scott Samara Speno	cer (barger (Min 31:32 37:56 30:16 30:16 27:57	FG M-A 4-9 8-20 3-5	2-3 3P M-A 0-1 4-12 1-3	FT M-A 5-5 4-4 2-3	Re or 1 0 1	bou DR 4 3 2	Inds TOT 5 3 3	Fc PF 1 1 2 1 4	Puls FD 4 2 2 2	TP 13 24 9	AS 1 4 2 1	TO 0 7 1 4 1	ical ST 0 2	Foul BIC BS 4 0 0	DCKS BA 0 0 0	+/- 17 21 18	Ĺ	Dead Shooti FG% 3PT% FT% d FG%	Ball Rebo 5-13 3-9 1-2 4-13	eriod 38.5% 33.3% 50% 30.8%
NO. 30 0 2 4 43 23	sas - 67 Name Maryam Daud Taliah Scott Samara Spenc Saylor Poffent Makayla Danie Carly Keats	cer (barger (els (Min 31:32 37:56 30:16 27:57 34:39 14:57	FG M-A 4-9 8-20 3-5 2-11 2-4 0-1	2-3 3P M-A 0-1 4-12 1-3 1-6 2-4 0-1	FT M-A 5-5 4-4 2-3 4-4 2-4 0-0	Re OR 1 0 1 2 1 0	bou DR 4 3 2 17 4 1	Inds TOT 5 3 19 5 1	Fc PF 1 2 1 4	5 FD 4 2 2 2 5 0	TP 13 24 9 9 8 0	AS 1 4 2 1 1	TO 0 7 1 4 1 0	ical ST 0 2 0 3 0	Bio BS 4 0 0 1 0	0 0 0 0 1 0 0	ONE +/- 17 21 18 18 4	2 ⁿ	Dead Shooti FG% 3PT% FT% d FG% 3PT%	Ball Rebo 5-13 3-9 1-2 4-13 2-6	eriod 38.5% 33.3% 50% 30.8% 33.3%
NO. 30 0 2 4 43 23	sas - 67 Name Maryam Daud Taliah Scott Samara Spend Saylor Poffent Makayla Danie	cer (barger (els (Min 31:32 37:56 30:16 30:16 27:57 34:39	Cord: 1: FG M-A 4-9 8-20 3-5 2-11 2-4	2-3 3P M-A 0-1 4-12 1-3 1-6 2-4	FT M-A 5-5 4-4 2-3 4-4 2-4	Re or 1 0 1 2 1	bol DR 4 3 2 17 4	Inds TOT 5 3 3 19 5	Fc PF 1 1 2 1 4	5 FD 4 2 2 2 5 0	TP 13 24 9 8 0	AS 1 4 2 1	TO 0 7 1 4 1	ical ST 0 2 0 3	Foul BS 4 0 0 1	0 0 0 0 1 0	+/- 17 21 18 19 18	2 ⁿ	Dead Shooti FG% 3PT% FT% d FG% 3PT% FT%	Ball Rebo 5-13 3-9 1-2 4-13 2-6 3-4	eriod 38.5% 33.3% 50% 30.8% 33.3% 75%
NO. 30 0 2 4 43 23 34	sas - 67 Name Maryam Daud Taliah Scott Samara Spenc Saylor Poffent Makayla Danie Carly Keats	(cer (barger (els (ce	Min = 31:32 = 37:56 = 30:16 = 27:57 = 34:39 14:57 14:10	FG M-A 4-9 8-20 3-5 2-11 2-4 0-1	2-3 3P M-A 0-1 4-12 1-3 1-6 2-4 0-1	FT M-A 5-5 4-4 2-3 4-4 2-4 0-0	Re OR 1 0 1 2 1 0	bou DR 4 3 2 17 4 1	Inds TOT 5 3 19 5 1	Fc PF 1 2 1 4 1 2 0	5 FD 4 2 2 2 5 0 0 0 0	TP 13 24 9 9 8 0 0 2	AS 1 4 2 1 1 1 0 0	TO 0 7 1 4 1 0 0 1	ical ST 0 2 0 3 0	Bio BS 4 0 0 1 0	0 0 0 0 1 0 0	ONE +/- 17 21 18 19 18 4 0 0	2 ⁿ	Dead Shootii FG% 3PT% FT% d FG% 3PT% FT% d FG%	Ball Rebo 5-13 3-9 1-2 4-13 2-6 3-4 4-14	eriod 38.5% 33.3% 50% 30.8% 33.3% 75% 28.6%
NO. 30 0 2 4 43 23 34 10	aas - 67 Name Maryam Daud Taliah Scott Samara Speno Saylor Poffenb Makayla Danin Carly Keats Jenna Lawren	(cer (barger (els (ce ez Cerquein	Min = 31:32 = 37:56 = 30:16 = 27:57 = 34:39 14:57 14:10	FG M-A 4-9 8-20 3-5 2-11 2-4 0-1 0-1	2-3 3P M-A 0-1 4-12 1-3 1-6 2-4 0-1 0-1 0-1	FT M-A 5-5 4-4 2-3 4-4 2-4 0-0 0-0	Re OR 1 0 1 2 1 0 0 0	bou DR 4 3 2 17 4 1 2	Inds TOT 5 3 3 19 5 1 2	Fc PF 1 1 2 1 4 1 2	5 FD 4 2 2 2 5 0 0 0 0	TP 13 24 9 8 0	AS 1 4 2 1 1 1 0	TO 0 7 1 4 1 0 0	ical ST 0 2 0 3 0 0	Foul BIC BS 4 0 0 1 0 1 0 0	0 0 0 0 0 1 0 0 0 0 0 0 0 0 0	ONE +/- 17 21 18 19 18 4 0	2 ⁿ 3 ^{re}	Dead Shootii FG% 3PT% FT% d FG% 3PT% fG% 3PT%	Ball Rebo 5-13 3-9 1-2 4-13 2-6 3-4 4-14 1-9	eriod 38.5% 33.3% 50% 30.8% 33.3% 75% 28.6% 11.1%
NO. 30 0 2 4 43 23 34 10 20	sas - 67 Maryam Daud Taliah Scott Samara Spenc Saylor Poffent Makayla Danii Carly Keats Jenna Lawren Cristina Sánch	(cer (barger (els (ce ez Cerquein	Min 31:32 37:56 30:16 27:57 34:39 14:57 14:10 305:21	FG M-A 4-9 8-20 3-5 2-11 2-4 0-1 0-1 1-2	2-3 3P M-A 0-1 4-12 1-3 1-6 2-4 0-1 0-1 0-1 0-1 0-0	FT M-A 5-5 4-4 2-3 4-4 2-4 0-0 0-0 0-0 0-0	Re OR 1 0 1 2 1 0 0 1 1 1 0 1 1 1 0 1 1 1 1 1 1 1 1 1 1 1 1 1	ebou DR 4 3 2 17 4 1 2 2	Inds TOT 5 3 3 19 5 1 2 3	Fc PF 1 2 1 4 1 2 0	5 FD 4 2 2 2 5 0 0 0 0 0	TP 13 24 9 9 8 0 0 2	Te AS 1 4 2 2 1 1 0 0	TO 0 7 1 4 1 0 0 1	ical ST 0 2 0 3 0 0 0 0	Bic Bic Bic Bic Bic Bic Bic Bic Bic Bic Bic Bic Bic Bic Bic Bic Bic Bic Bic Bic Bic Bic Bic Constant Constant Constant Constant Constant Constant Constant Constant Constant Constant Constant Constant Constant Constant Constant Constant Constant Constant Constant Constant Constant Constant Constant Constant Constant Constant Constant Constant Constant Constant Constant Constant Constant Constant Constant Constant Constant Constant Constant Constant Constant Constant Constant Constant Constant Constant Constant Constant Constant Constant Constant Constant Constant Constant Constant Constant Constant Constant Constant Constant Constant Constant Constant Constant Constant Constant Constant Constant Constant Constant Constant Constant Constant Constant Constant Constant Constant Constant Constant Constant Constant Constant Constant Constant Constant Constant Constant Constant Constant Constant Constant Constant Constant Constant Constant Constant Constant Constant Constant Constant Constant Constant Constant Constant Constant Constant Constant Constant Constant Constant Constant Constant Constant Constant Constant Constant Constant Constant Constant Constant Constant Constant Constant Constant Constant Constant Constant Constant Constant Constant Constant Constant Constant Constant Constant Constant Constant Constant Constant Constant Constant Constant Constant Constant Constant Constant Constant Constant Constant Constant Constant Constant Constant Constant Constant Constant Constant 	0 0 0 0 0 0 0 0 0 0 0 0 0 0 0 0 0 0 0	ONE +/- 17 21 18 19 18 4 0 0	2 ⁿ 3 ^{re}	Dead Shootii FG% 3PT% FT% d FG% 3PT% FT% d FG% 3PT% FT% P FG% C FG%	Ball Rebo 5-13 3-9 1-2 4-13 2-6 3-4 4-14 1-9 10-11 8-14	eriod 38.5% 33.3% 50% 30.8% 33.3% 75% 28.6% 11.1% 90.9% 57.1%
rkans 30 0 2 4 43 23 34 10 20	Aas - 67 Name Maryam Daud Taliah Scott Samara Spene Saylor Poffenb Makayla Danie Carly Keats Jenna Lawren Cristina Sánch Karley Johnso Bea Franklin	(cer (barger (els (ce ez Cerquein	Min 31:32 37:56 30:16 27:57 34:39 14:57 14:10 32:21 02:06	Cord: 1: FG M-A 4-9 8-20 3-5 2-11 2-4 0-1 0-1 1-2 1-1	2-3 3P M-A 0-1 4-12 1-3 1-6 2-4 0-1 0-1 0-1 0-1 0-0 0-0	FT M-A 5-5 4-4 2-3 4-4 2-4 0-0 0-0 0-0 0-0 0-0 0-0	Re OR 1 0 1 2 1 0 0 1 0 1 0 1 0 1 0 0 1 0 1 0 0 1 0 0 0 0 0 0 0 0 0 0 0 0 0	2000 08 4 3 2 17 4 1 2 2 0	Inds TOT 5 3 19 5 1 2 3 0	Fc PF 1 2 1 4 1 2 0 0	5 FD 4 2 2 2 5 0 0 0 0 0	TP 13 24 9 9 8 0 0 2 2	Te AS 1 4 2 2 1 1 0 0 0 0	TO 0 7 1 4 1 0 0 1 0	ST 0 2 0 3 0 0 0 0 0 0 0	Bic Bic Bic Bic Bic Bic Bic Bic Bic Bic Bic Bic Bic Bic Bic Bic Bic Bic Bic Bic Bic Bic Bic Bic Bic Bic Bic Bic Bic Bic Bic Bic Bic Bic Bic Bic Bic Bic Bic Bic Bic Bic Bic Bic Bic Bic Bic Bic Bic Bic Bic Bic Bic Bic Bic Bic Bic Bic Bic Bic Bic Bic Bic Bic Bic Bic Bic Bic Bic Bic Bic Bic Bic Bic Bic Bic Bic Bic Bic Bic Bic Bic Bic Bic Bic Bic Bic Bic Bic Bic Bic Bic Bic Bic Bic Bic Bic Bic Bic Bic Bic Bic Bic Bic Bic Bic Bic Bic Bic Bic Bic Bic Bic Bic Bic Bic Bic Bic Bic Bic Bic Bic Bic Bic Bic Bic Bic Bic Bic Bic Bic Bic Bic Bic Bic Bic Bic Bic Bic Bic Bic Bic Bic Bic Bic Bic Bic Bic Bic Bic Bic Bic Bic Bic Bic Bic Bic Bic Bic Bic Bic Bic Bic Bic Bic Bic Bic Bic Bic Bic Bic Bic Bic Bic Bic Bic Bic Bic Bic Bic Bic Bic Bic Bic Bic Bic Bic Bic Bic Bic Bic Bic Bic Bic Bic Bic Bic Bic Bic Bic Bic Bic Bic Bic Bic Bic Bic Bic Bic Bic Bic Bic Bic Bic Bic Bic Bic Bic Bic Bic Bic Bic Bic Bic Bic Bic Bic Bic Bic Bic Bic Bic Bic Bic Bic Bic Bic Bic Bic Bic Bic Bic Bic Bic Bic Bic Bic Bic Bic Bic Bic Bic Bic Bic Bic Bic Bic Bic Bic Bic Bic Bic Bic Bic Bic Bic Bic Bic Bic Bic Bic Bic Bic Bic Bic Bic Bic Bic Bic Bic Bic Bic Bic Bic Bic Bic Bic Bic Bic Bic Bic Bic B	BA 0 0 0 0 0 0 0 0 0 0 0 0 0 0 0 0 0 0	ONE +/- 17 21 18 19 18 4 0 0 0	2 ⁿ 3 ^{re}	Dead Shootii FG% 3PT% FT% dFG% 3PT% FG% 3PT% FT%	Ball Rebo 5-13 3-9 1-2 4-13 2-6 3-4 4-14 1-9 10-11 8-14 2-4	eriod 38.5% 33.3% 50% 30.8% 33.3% 75% 28.6% 11.1% 90.9% 57.1% 50.0%
rkans NO. 30 0 2 4 43 23 34 10 20 8 Team	Maryam Daud Taliah Scott Samara Spene Saylor Poffenbi Makayla Danis Carly Keats Jenna Lawren Cristina Sánch Karley Johnso Bea Franklin	(cer (barger (els (ce ez Cerquein	Min 31:32 37:56 30:16 27:57 34:39 14:57 14:10 32:21 02:06	Cord: 1: FG M-A 4-9 8-20 3-5 2-11 2-4 0-1 0-1 1-2 1-1	2-3 3P M-A 0-1 4-12 1-3 1-6 2-4 0-1 0-1 0-1 0-1 0-1 0-1 0-1 0-1	FT M-A 5-5 4-4 2-3 4-4 2-4 0-0 0-0 0-0 0-0 0-0 0-0	Re or 1 0 1 2 1 0 0 1 0 0 1 0 0	DR 4 3 2 17 4 1 2 2 0 0	Inds TOT 5 3 3 19 5 1 2 3 0 0 0	Free PF 1 1 2 1 4 1 2 0 0 1 1	5 FD 4 2 2 2 5 0 0 0 0 0	TP 13 24 9 8 0 0 2 2 0	Te AS 1 4 2 2 1 1 0 0 0 0	TO 0 7 1 4 1 0 0 1 0 0	ST 0 2 0 3 0 0 0 0 0 0 0	Bic Bic Bic Bic Bic Bic Bic Bic Bic Bic Bic Bic Bic Bic Bic Bic Bic Bic Bic Bic Bic Bic Bic Bic Bic Bic Bic Bic Bic Bic Bic Bic Bic Bic Bic Bic Bic Bic Bic Bic Bic Bic Bic Bic Bic Bic Bic Bic Bic Bic Bic Bic Bic Bic Bic Bic Bic Bic Bic Bic Bic Bic Bic Bic Bic Bic Bic Bic Bic Bic Bic Bic Bic Bic Bic Bic Bic Bic Bic Bic Bic Bic Bic Bic Bic Bic Bic Bic Bic Bic Bic Bic Bic Bic Bic Bic Bic Bic Bic Bic Bic Bic Bic Bic Bic Bic Bic Bic Bic Bic Bic Bic Bic Bic Bic Bic Bic Bic Bic Bic Bic Bic Bic Bic Bic Bic Bic Bic Bic Bic Bic Bic Bic Bic Bic Bic Bic Bic Bic Bic Bic Bic Bic Bic Bic Bic Bic Bic Bic Bic Bic Bic Bic Bic Bic Bic Bic Bic Bic Bic Bic Bic Bic Bic Bic Bic Bic Bic Bic Bic Bic Bic Bic Bic Bic Bic Bic Bic Bic Bic Bic Bic Bic Bic Bic Bic Bic Bic Bic Bic Bic Bic Bic Bic Bic Bic Bic Bic Bic Bic Bic Bic Bic Bic Bic Bic Bic Bic Bic Bic Bic Bic Bic Bic Bic Bic Bic Bic Bic Bic Bic Bic Bic Bic Bic Bic Bic Bic Bic Bic Bic Bic Bic Bic Bic Bic Bic Bic Bic Bic Bic Bic Bic Bic Bic Bic Bic Bic Bic Bic Bic Bic Bic Bic Bic Bic Bic Bic Bic Bic Bic Bic Bic Bic Bic Bic Bic Bic Bic Bic Bic Bic Bic Bic Bic Bic Bic Bic Bic Bic Bic Bic Bic Bic Bic Bic Bic Bic Bic Bic Bic Bic B	BA 0 0 0 0 0 0 0 0 0 0 0 0 0 0 0 0 0 0	ONE +/- 17 21 18 19 18 4 0 0 0	2 ⁿ 3 ^{rc} 4 ^{ti}	Dead Shootin FG% 3PT% FT% GG% 3PT% FT% FG% 3PT% FT% FG% 3PT% FT% FT%	Ball Rebo 5-13 3-9 1-2 4-13 2-6 3-4 4-14 1-9 10-11 8-14 2-4 3-3	evinds: 2, 4 38.5% 33.3% 50% 30.8% 33.3% 75% 28.6% 11.1% 90.9% 57.1% 50.0% 100%
rkans 30 0 2 4 43 23 34 10 20 8 Eeam	Maryam Daud Taliah Scott Samara Spene Saylor Poffenbi Makayla Danis Carly Keats Jenna Lawren Cristina Sánch Karley Johnso Bea Franklin	(cer (barger (els (ce ez Cerquein	Min 31:32 37:56 30:16 27:57 34:39 14:57 14:10 32:21 02:06	FG M-A 4-9 8-20 3-5 2-11 2-4 0-1 0-1 1-2 1-1 0-0	2-3 3P M-A 0-1 4-12 1-3 1-6 2-4 0-1 0-1 0-1 0-1 0-1 0-1 0-1 0-1	FT M-A 5-5 4-4 2-3 4-4 2-4 0-0 0-0 0-0 0-0 0-0 0-0 0-0	Re OR 1 0 1 2 1 0 0 1 0 0 0 0 0 0	bbou DR 4 3 2 17 4 1 2 2 0 0 0 1	Inds TOT 5 3 3 19 5 1 2 3 0 0 0 1	Free PF 1 1 2 1 4 1 2 0 0 1 1	0uls FD 4 2 2 5 0 0 0 0 0 0 0 0	TP 13 24 9 9 8 0 0 2 2 0 0	Te AS 1 4 2 2 1 1 1 0 0 0 0 0 11	TO 0 7 1 4 1 0 0 1 0 0 0 1 4	ST 0 0 2 0 3 0 0 0 0 0 0 0 0 5	Bic BS 4 0 0 1 0 0 0 0 0 0 0 5	bcks BA 0 0 0 0 0 0 0 0 0 0 0 0 1 1 1	+/- 17 21 18 19 18 4 0 0 0 -2 19	2 ⁿ 3 ^{rc} 4 ^{ti}	Dead Shootii FG% 3PT% FT% d FG% 3PT% FT% 3PT% FT% P FG% 3PT%	Ball Rebo 5-13 3-9 1-2 4-13 2-6 3-4 4-14 1-9 10-11 8-14 2-4	eriod 38.5% 33.3% 50% 30.8% 33.3% 75% 28.6% 11.1% 90.9% 57.1% 50.0%
rkans 30 0 2 4 43 23 34 10 20 8 Eeam	Maryam Daud Taliah Scott Samara Spene Saylor Poffenbi Makayla Danis Carly Keats Jenna Lawren Cristina Sánch Karley Johnso Bea Franklin	(cer (barger (els (ce ez Cerquein	Min 31:32 37:56 30:16 27:57 34:39 14:57 14:10 32:21 02:06	FG M-A 4-9 8-20 3-5 2-11 2-4 0-1 0-1 1-2 1-1 0-0	2-3 3P M-A 0-1 4-12 1-3 1-6 2-4 0-1 0-1 0-1 0-1 0-1 0-1 0-1 0-1	FT M-A 5-5 4-4 2-3 4-4 2-4 0-0 0-0 0-0 0-0 0-0 0-0 0-0	Re OR 1 0 1 2 1 0 0 1 0 0 0 0 0 0	bbou DR 4 3 2 17 4 1 2 2 0 0 0 1	Inds TOT 5 3 3 19 5 1 2 3 0 0 0 1	Free PF 1 1 2 1 4 1 2 0 0 1 1	0uls FD 4 2 2 5 0 0 0 0 0 0 0 0	TP 13 24 9 9 8 0 0 2 2 0 0	Te AS 1 4 2 2 1 1 1 0 0 0 0 0 11	TO 0 7 1 4 1 0 0 1 0 0 0 1 4	ST 0 0 2 0 3 0 0 0 0 0 0 0 0 5	Bic BS 4 0 0 1 0 0 0 0 0 0 0 5	bcks BA 0 0 0 0 0 0 0 0 0 0 0 0 1 1 1	+/- 17 21 18 19 18 4 0 0 0 -2	2 ⁿ 3 ^{rc} 4 ^{ti}	Dead Shootin FG% 3PT% FT% FG% 3PT% FT% FG% 3PT% FT% MFG%	Ball Rebo 5-13 3-9 1-2 4-13 2-6 3-4 4-14 1-9 10-11 8-14 2-4 3-3 21-54	eriod 38.5% 33.3% 50% 30.8% 33.3% 75% 28.6% 11.1% 90.9% 57.1% 50.0% 100% 38.9%
rkans NO. 30 0 2 4 43 23 34 10 20 8 Team	Maryam Daud Taliah Scott Samara Spene Saylor Poffenbi Makayla Danis Carly Keats Jenna Lawren Cristina Sánch Karley Johnso Bea Franklin	cer (aarger (els (ce eez Cerquein n	Min 31:32 37:56 30:16 27:57 34:39 14:57 14:10 32:21 02:06	FG M-A 4-9 8-20 3-5 2-11 2-4 0-1 0-1 1-2 1-1 0-0	2-3 3P M-A 0-1 4-12 1-3 1-6 2-4 0-1 0-1 0-1 0-1 0-1 0-1 0-1 0-1	FT M-A 5-5 4-4 2-3 4-4 2-4 0-0 0-0 0-0 0-0 0-0 0-0 0-0	Re OR 1 0 1 2 1 0 0 1 0 0 0 0 0 0	bbou DR 4 3 2 17 4 1 2 2 0 0 0 1	Inds TOT 5 3 3 19 5 1 2 3 0 0 0 1	Free PF 1 1 2 1 4 1 2 0 0 1 1	0uls FD 4 2 2 5 0 0 0 0 0 0 0 0	TP 13 24 9 9 8 0 0 2 2 0 0	Te AS 1 4 2 2 1 1 1 0 0 0 0 0 11	TO 0 7 1 4 1 0 0 1 0 0 0 1 4	ST 0 0 2 0 3 0 0 0 0 0 0 0 0 5	Bic BS 4 0 0 1 0 0 0 0 0 0 0 5	bcks BA 0 0 0 0 0 0 0 0 0 0 0 0 1 1 1	+/- 17 21 18 19 18 4 0 0 0 -2 19	2 ⁿ 3 ^{rc} 4 ^{ti}	Dead Shootii FG% 3PT% FT% GFG% 3PT% FT% FG% 3PT% FT% FG% 3PT% FT% FT%	Ball Rebo 5-13 3-9 1-2 4-13 2-6 3-4 4-14 1-9 10-11 8-14 2-4 3-3 21-54 8-28 17-20	eriod 38.5% 33.3% 50% 30.8% 33.3% 75% 28.6% 11.1% 90.9% 57.1% 50.0% 38.9% 28.6% 85.0%
rkans 30 0 2 4 43 23 34 10 20 8 Eeam	Maryam Daud Taliah Scott Samara Spene Saylor Poffenbi Makayla Danis Carly Keats Jenna Lawren Cristina Sánch Karley Johnso Bea Franklin	(cer (barger (els (ce ez Cerquein	Min 31:32 37:56 30:16 27:57 34:39 14:57 14:10 32:21 02:06	Cord: 1: FG M-A 4-9 8-20 3-5 2-11 2-4 0-1 1-2 1-1 0-0 21-54	2-3 3P M-A 0-1 4-12 1-3 1-6 2-4 0-1 0-1 0-0 0-0 0-0 0-0 8-28	FT M-A 5-5 4-4 2-3 4-4 2-4 0-0 0-0 0-0 0-0 0-0 0-0 17-20	Re OR 1 0 1 2 1 0 0 1 0 0 0 6	DR 4 3 2 17 4 1 2 2 0 0 0 1 36	inds TOT 5 3 3 19 5 1 2 3 0 0 1 42	Fr PF 1 1 2 1 4 1 2 0 1 1 3 1 3	Puls FD 4 2 2 2 5 0 0 0 0 0 0 0 3 15	TP 13 24 9 8 0 2 2 0 0 67	Te AS 1 4 2 1 1 0 0 0 0 11 Te	TO 0 7 1 4 1 0 0 1 0 0 1 4 0 0 1 4 4 0 0 1 1 4 8 chn	ST 0 2 0 3 0 0 0 0 0 0 0 0 0 0 0 0 0 0 0 0	Bic Bic Bic Bic Bic Bic Bic Bic Bic Bic Bic Bic Bic Bic Bic Bic Bic Bic C Bic C D C D D D D D D D D	BA 0 0 0 0 0 0 0 0 0 0 0 0 0	+/- 17 21 18 19 18 4 0 0 0 -2 19	2 ⁿ 3 ^{rc} 4 ^{ti}	Dead Shootii FG% 3PT% FT% GFG% 3PT% FT% FG% 3PT% FT% FG% 3PT% FT% FT%	Ball Rebo 5-13 3-9 1-2 4-13 2-6 3-4 4-14 1-9 10-11 8-14 2-4 3-3 21-54 8-28 17-20	eriod 38.5% 33.3% 50% 30.8% 33.3% 75% 28.6% 11.1% 90.9% 57.1% 50.0% 100% 38.9% 28.6%
NO. 30 0 2 4 43 23 34 10 20 8 Team Total	Aas - 67 Name Maryam Daud Taliah Scott Saylor Poffent Makayla Daini Garly Keats Jenna Lawree Cristina Sánch Karley Johnso Bea Franklin	cer (aarger (els (ce eez Cerquein n	Min 31:32 37:56 30:16 27:57 34:39 14:57 14:10 14:10 02:06 01:06 01:06	cord: 12 FG M-A 4-9 8-20 3-5 2-11 2-4 0-1 1-2 1-1 0-0 1 21-54	2-3 3P M-A 0-1 4-12 1-3 1-6 2-4 0-1 0-1 0-1 0-1 0-1 0-1 0-1 0-1	FT M-A 5-5 4-4 2-3 4-4 2-4 0-0 0-0 0-0 0-0 0-0 17-20	Re OR 1 0 1 2 1 0 0 1 0 0 0 6	bbou DR 4 3 2 17 4 1 2 2 0 0 0 1	Inds TOT 5 3 3 19 5 1 2 3 0 0 0 1	Fr PF 1 1 2 1 4 1 2 0 1 1 3 1 3	Puls FD 4 2 2 2 5 0 0 0 0 0 0 0 3 15	TP 13 24 9 8 0 2 2 0 0 67 od b	Te AS 1 4 2 2 1 1 0 0 0 0 0 111 Te	TO 0 7 1 4 1 0 0 1 0 0 1 4 1 0 0 1 1 4 echn	ST 0 2 0 3 0 0 0 0 0 0 0 0 0 0 0 0 0 0 0 0	Foul Blc BS 4 0 0 0 1 0 0 0 1 0 0 0 0 0 5 Foul	BA 0 0 0 0 0 0 0 0 0 0 0 0 0	+/- 17 21 18 19 18 4 0 0 0 -2 19	2 ⁿ 3 ^{rc} 4 ^{ti}	Dead Shootii FG% 3PT% FT% GFG% 3PT% FT% FG% 3PT% FT% FG% 3PT% FT% FT%	Ball Rebo 5-13 3-9 1-2 4-13 2-6 3-4 4-14 1-9 10-11 8-14 2-4 3-3 21-54 8-28 17-20	eriod 38.5% 33.3% 50% 30.8% 33.3% 75% 28.6% 11.1% 90.9% 57.1% 50.0% 38.9% 28.6% 85.0%
NO. 30 0 2 4 43 23 34 10 20 8 Team Total Bigge	Aas - 67 Name Maryam Daud Taliah Scott Saylor Poffent Makayla Daini Garly Keats Jenna Lawree Cristina Sánch Karley Johnso Bea Franklin	UIW 6 (1st 6:10) 2	Min 31:32 37:56 30:16 27:57 34:39 14:57 14:10 14:10 02:06 01:06 01:06	Cord: 1: FG M-A 4-9 8-20 3-55 2-11 2-4 0-1 0-1 1-2 1-1 0-0 21-54 P T T	2-3 3P M-A 0-1 4-12 1-3 1-6 2-4 0-1 0-1 0-0 0-0 0-0 0-0 8-28 oints	FT M-A 5-5 4-4 2-3 4-4 2-4 0-0 0-0 0-0 0-0 0-0 17-20	Re OR 1 0 1 2 1 0 0 1 0 0 0 6 L	DR 4 3 2 17 4 1 2 2 0 0 1 36 JIW	Inds TOT 5 3 19 5 1 2 3 0 0 1 42 ARK	Free PFF 1 1 2 1 4 1 2 0 0 1 1 3 1 3 1 3 1 3 1 3 1 3 1 3 1 3 1	Puls FD 4 2 2 2 5 0 0 0 0 0 0 0 3 15	TP 13 24 9 9 8 0 2 2 0 0 67 od b	Te AS 1 4 2 2 1 1 0 0 0 0 0 111 Te	TO 0 7 1 4 1 0 0 1 0 0 1 4 0 0 1 4 4 0 0 1 1 4 8 chn	ST 0 2 0 3 0 0 0 0 0 0 0 0 0 0 0 0 0 0 0 0	Foul Blc BS 4 0 0 0 1 0 0 0 1 0 0 0 0 0 5 Foul	BA 0 0 0 0 0 0 0 0 0 0 0 0 0	+/- 17 21 18 19 18 4 0 0 0 -2 19	2 ⁿ 3 ^{rc} 4 ^{ti}	Dead Shootii FG% 3PT% FT% GFG% 3PT% FT% FG% 3PT% FT% FG% 3PT% FT% FT%	Ball Rebo 5-13 3-9 1-2 4-13 2-6 3-4 4-14 1-9 10-11 8-14 2-4 3-3 21-54 8-28 17-20	eriod 38.5% 33.3% 50% 30.8% 33.3% 75% 28.6% 11.1% 90.9% 57.1% 50.0% 38.9% 28.6% 85.0%

	UIW	ARK									
			Points from	UIW	ARK	Peri	od b	v Pe	riod	Sco	orina
Biggest lead	6 (1 st 6:10)	21 (4 th 1:31)	Turnovers	9	16						TOT
Best Scoring Run	7(1 st 6:10)	10(4 th 4:03)	Paint	18	20					-	-
Lead Changes		4	Second Chance	11	9	UIW	10	10	16	12	48
Times Tied		0	Fast Breaks	5	9	ARK		40	40	~	67
Time with Lead	03:02	36:44	Bench	20	4	АНК	14	13	19	21	67

JIC -	58		Re	cord: 7-							_									
				FG	3P	FT		bour		Foul		A	то	ST		ocks	+/-		oting By	
	Name		Min	M-A	M-A	M-A	OR		-	PF F					BS	BA		1 st FG%		
1	Kristian Young	G	25:46	2-8	0-2	4-6	2	2	4	2 !	8		5	0	0	1	-4	3PT		-
4	Jaida McCloud	G	21:19	1-4	0-2	0-0	1	3	4	1 1	2		0	1	2	0	-7	FT%	0-0	0
10	Dais'Ja Trotter	G	21:34	3-5	1-2	0-0	0	2	2	2 (7		1	0	0	1	-6	2 nd FG?	6-13	13
22	Keimari Rimmer	G	23:40	6-15	0-3	0-0	2	6	8	4 3			2	1	1	1	-8	3PT	% 1-3	3
25	Danyel Middleton	G	31:14	3-12	0-1	1-1	0	3	3	0 3	7	0	0	1	0	1	-8	FT%	2-3	3
23	Makiyah Williams		22:16	7-13	0-2	1-2	0	2	2	1 3	1	5 0	1	0	0	0	0	3rd FGS	5-20	20
14	Krystyna Ellew		03:35	0-2	0-0	0-0	2	1	3	1 1	C	0	0	0	0	2	-5	3PT	% 0-3	з
20	Sandra Frau-Garcia		18:24	0-0	0-0	0-0	0	4	4	2 (0	5	2	0	0	0	0	FT9	0-0	0
5	Ky Dempsey-Toney		11:18	1-2	0-0	0-0	0	4	4	0 (2	0	0	0	0	0	-1	⊿th FGS	8-14	14
з	Sara Zabrecky		20:54	2-3	1-1	0-0	0	1	1	2 (5	0	0	1	0	0	-1	3PT	% 1-2	2
Tean	n						3	1	4		0	1	1					FT9	4-6	6
Tota	lo.			25-64	2-13	6-9	10	29	39	15 1	1 5	3 15	12	4	3	6				
	15										+ 0		12	4	3	0	-8	GM FG ⁹	25-6	64
	15			20 01	2.10	00	10	20	00	13 1	+ 0		Tech							-
1010	15			20 01	2.10	00	10	20	00	13 1	+ 3								% 2-13	13
	-					00	10	20	00	13 1	+ 3							3PT FT%	% 2-13	13
	isas - 66		Re	cord: 11	-3										Fou	ls::N		3PT FT% De	% 2-13 6-9 ad Ball R	- 13 -9 Re
Arkan	isas - 66			cord: 11 FG	-3 3P	FT	F	Rebo	unds	Fo	ıls			nical	Fou	ls::N		3PT FT% De Sho	% 2-13 6-9 ad Ball R oting By	-9 Ri
Arkan	isas - 66 Name		Min	FG M-A	-3 3P M-A	FT M-/	F	Rebo	unds	Fo	IIS FD	TP 4	Techi S TC	nical	Fou Ble BS	Is::N ocks BA	0NI +/-	3PT FT% De Sho 1 st FG%	% 2-13 6-9 ad Ball R oting By 5 7-15	13 9 Ri
NO. 30	isas - 66 Name Maryam Dauda	F	Min 32:23	FG M-A 1-2	-3 3P M-A 0-1	FT M-4	F	Rebo R DI	unds 1 TO1 8	Fo PF 4	IIS FD	TP /	Techi S TC 3 0	nical	Fou Blo BS 2	IS::N DCKS BA 0	ONI +/- 5	3PT FT% De Sho 1 st FG% 3PT	% 2-13 6-9 ad Ball R oting By 5 7-15 % 3-7	13 9 Re 15 7
NO. 30 0	sas - 66 Name Maryam Dauda Taliah Scott	G	Min 32:23 40:00	FG M-A 1-2 9-24	-3 3P M-A 0-1 6-12	FT M-J 1-2 2-2	F 02	Rebo R Di 1 7 0 6	unds 1 TO1 8 6	Fo PF 4 2	IIS FD 1	TP /	Techi .S TC 3 0 2 0	nical	Fou Ble BS 2 0	IS::N	+/-	3PT FT% De Sho 1 st FG% 3PT FT%	% 2-13 6-9 ad Ball R oting By 5 7-15 % 3-7 , 1-2	13 9 Re 15 7 2
NO. 30 0 2	sas - 66 Name Maryam Dauda Taliah Scott Samara Spencer	G G	Min 32:23 40:00 37:52	Cord: 11 FG M-A 1-2 9-24 3-14	-3 3P M-A 0-1 6-12 2-6	FT M-7 1-2 2-2 5-6	F 0 2 (6 (Rebo R Di 1 7 0 6 0 0	unds 1 T01 8 6 0	Fo PF 4 2 0	IIS FD 1 1 6	TP 4 3 26 13	Techi S T(3 0 2 0 2 3	nical	Fou Blo BS 2 0 0	DCKS BA 0 1 2	+/- 5 8 5	3PT FT% De Sho 1 st FG% 3PT FT% 2 nd FG%	% 2-13 6-9 6-9 ad Ball R 7-15 5 7-15 % 3-7 1-2 5 5 5-18	13 9 Re 15 7 2
NO. 30 0 2 4	Name Maryam Dauda Taliah Scott Samara Spencer Saylor Polfenbarger	G G G	Min 32:23 40:00 37:52 37:52	FG M-A 1-2 9-24 3-14 6-7	-3 3P M-A 0-1 6-12 2-6 2-3	FT M-4 1-2 2-2 5-6 3-0	F 02 2 6 6 8	Rebo R DI 1 7 0 6 0 0 2 9	unds 3 T01 8 6 0 11	Fo PF 4 2 0 1	IIS FD 1 1 6 5	TP 3 26 13 17	S TC 3 0 2 0 2 3 1 1	0 ST	Fou Ble BS 2 0 0 1	DCKS BA 0 1 2 0	+/- 5 8 5 5	3PT FT% De Sho 1 st FG% 3PT FT% 2 nd FG% 3PT	2-13 6-9 ad Ball R oting By 5 7-15 % 3-7 , 1-2 % 3-9 % 3-9	13 9 Re 15 7 2 18
NO. 30 0 2 4 43	sas - 66 Name Maryam Dauda Taliah Scott Samara Spencer Saylor Poffenbarger Makayla Daniels	G G	Min 32:23 40:00 37:52 37:52 26:53	FG M-A 1-2 9-24 3-14 6-7 1-5	-3 3P M-A 0-1 6-12 2-6 2-3 0-2	FT M-J 2-2 5-6 3-3 0-0	F 0 2 (6 (3 2)	Rebo R DI 1 7 0 6 0 0 2 9 1 1	unds 3 To1 8 6 0 11 2	Fo PF 4 2 0 1	IIS FD 1 1 6 5 2	TP 3 26 13 17 2	S TC 3 0 2 0 2 3 1 1 0 4	0 ST 0 0 0 5 1	Fou BS 2 0 1 0	DCKS BA 0 1 2 0 0	+/- 5 8 5 7	3PT FT% De Sho 1 st FG% 3PT FT% 2 nd FG% 3PT FT%	2-13 6-9 ad Ball R oting By 5 7-15 % 3-7 1-2 5 5-18 % 3-9 % 3-9 1-2	13 9 Re 15 7 2 18
NO. 30 0 2 4 43 23	Isas - 66 Maryam Dauda Taliah Scott Saylor Poffenbarger Makayla Daniels Carly Keats	G G G	Min 32:23 40:00 37:52 37:52 26:53 15:15	Cord: 11 FG M-A 1-2 9-24 3-14 6-7 1-5 1-4	-3 3P M-A 0-1 6-12 2-6 2-3 0-2 0-2	FT M-7 1-2 2-2 5-6 3-3 0-0 0-0	F 2 (6 (3 2) (Rebo R DI 1 7 0 6 0 0 2 9 1 1 0 2	unds 1 T01 8 6 0 11 2 2	Fo PF 4 2 0 1 4 0	IIS FD 1 1 6 5 2 0	TP 3 26 13 17 2 2	Tech S TC 3 0 2 0 2 3 1 1 0 4 0 0	D ST 0 0 0 0 5 1 0	Fou Blo Bs 2 0 0 1 0 2	DCks BA 0 1 2 0 0 0	+/- 5 8 5 5 7 4	3PT FT% De Sho 1 st FG% 3PT FT% 2 nd FG% 3PT	2-13 6-9 ad Ball R oting By 5 7-15 % 3-7 1-2 5 5-18 % 3-9 % 3-9 1-2	13 9 Re 15 7 2 18 9 2
Arkan 30 2 4 43 23 34	sas - 66 Maryam Dauda Taliah Scott Samara Spencer Saylor Polfenbarger Makayla Daniels Carly Keats Jenna Lawrence	G G G	Min 32:23 40:00 37:52 37:52 26:53	FG M-A 1-2 9-24 3-14 6-7 1-5	-3 3P M-A 0-1 6-12 2-6 2-3 0-2	FT M-J 2-2 5-6 3-3 0-0	F F 00 22 (65 (63 (22 (65 (10)	Rebo R bi 1 7 0 6 0 0 2 9 1 1 0 2 0 1	unds 8 101 8 6 0 11 2 2 1	Fo PF 4 2 0 1	IIS FD 1 1 6 5 2	TP 4 3 26 13 17 2 3	S TC 3 0 2 3 1 1 0 4 0 0 0 0 0 0	0 ST 0 0 0 5 1	Fou BS 2 0 1 0	DCKS BA 0 1 2 0 0	+/- 5 8 5 7	3PT FT% De Sho 1 st FG% 3PT FT% 2 nd FG% 3PT FT%	2-13 6-9 ad Ball R oting By 5 7-15 % 3-7 1-2 5 5-18 % 3-9 1-2 5 5-15	13 9 Re 15 7 2 18 9 2 15
Arkan NO. 30 0 2 4 43 23 34 Tean	sas - 66 Maryam Dauda Taliah Scott Samara Spencer Saylor Polfenbarger Makayla Daniels Carly Keats Jenna Lawrence n	G G G	Min 32:23 40:00 37:52 37:52 26:53 15:15	FG M-A 1-2 9-24 3-14 6-7 1-5 1-4 1-2	-3 3P M-A 0-1 6-12 2-6 2-3 0-2 0-2 1-1	FT M-4 1-2 2-2 5-6 3-3 0-0 0-0 0-0	F F O 2 (6 (3 2) () () () (2	Rebo I 7 0 0 0 0 1 7 0 0 1 1 1 7 1 7 1 1 1 1 1 1 1 1 1 1 1 1 1 1 1 1 1 1 1 1	unds 3 T01 8 6 0 111 2 2 1 2	Fo PF 4 2 0 1 4 0 3	IIS FD 1 1 6 5 2 0 0	TP 4 3 26 13 17 2 2 3 0	Techi S TC 3 0 2 0 2 3 1 1 0 4 0 0 0 0 2 2 3 1 2 1 1 0 4 0 0 0 0 0 0 0 0 0 0 0 0 0 0 0) S1 0 0 0 0 5 1 0 0 0	Fou Blu BS 2 0 0 1 0 2 1	bcks BA 0 1 2 0 0 0 0 0 0	+/- 5 8 5 5 7 4 6	3PT FT% De Sho 1st FG% 3PT FT% 2 nd FG% 3 rd FG%	 2-13 6-9 ad Ball R oting By 7-15 7-15 3-7 1-2 5-18 3-9 1-2 5-18 3-9 1-2 5-18 3-9 3-7 3-9 3-9 3-9 3-9 3-9 3-12 3-14 3-14	13 9 13 9 15 7 2 18 9 2 15 7 15 7
Arkan 30 2 4 43 23 34	sas - 66 Maryam Dauda Taliah Scott Samara Spencer Saylor Polfenbarger Makayla Daniels Carly Keats Jenna Lawrence n	G G G	Min 32:23 40:00 37:52 37:52 26:53 15:15	Cord: 11 FG M-A 1-2 9-24 3-14 6-7 1-5 1-4	-3 3P M-A 0-1 6-12 2-6 2-3 0-2 0-2	FT M-7 1-2 2-2 5-6 3-3 0-0 0-0	F F O 2 (6 (3 2) () () () (2	Rebo I 7 0 0 0 0 1 7 0 0 1 1 1 7 1 7 1 1 1 1 1 1 1 1 1 1 1 1 1 1 1 1 1 1 1 1	unds 1 Tol 8 6 0 111 2 2 1 2	Fo PF 4 2 0 1 4 0	IIS FD 1 1 6 5 2 0 0	TP 4 3 26 13 17 2 2 3 0	S TC 3 0 2 3 1 1 0 4 0 0 0 0 0 0) S1 0 0 0 0 5 1 0 0 0	Fou Blo Bs 2 0 0 1 0 2	DCks BA 0 1 2 0 0 0	+/- 5 8 5 5 7 4	3PT FT% De Shad 1st FG% 3PT FT% 2 nd FG% 3PT FT% 3 rd FG% 3PT	 2-13 6-9 ad Ball R oting By 7-15 3-7 1-2 5-18 3-9 1-2 5-18 3-9 1-2 5-15 3-7 2-2 	13 9 13 9 15 7 2 18 9 2 15 7 2 15 7 2
Arkan NO. 30 0 2 4 43 23 34 Tean	sas - 66 Maryam Dauda Taliah Scott Samara Spencer Saylor Polfenbarger Makayla Daniels Carly Keats Jenna Lawrence n	G G G	Min 32:23 40:00 37:52 37:52 26:53 15:15	FG M-A 1-2 9-24 3-14 6-7 1-5 1-4 1-2	-3 3P M-A 0-1 6-12 2-6 2-3 0-2 0-2 1-1	FT M-4 1-2 2-2 5-6 3-3 0-0 0-0 0-0	F F O 2 (6 (3 2) () () () (2	Rebo I 7 0 0 0 0 1 7 0 0 1 1 1 7 1 7 1 1 1 1 1 1 1 1 1 1 1 1 1 1 1 1 1 1 1 1	unds 3 T01 8 6 0 111 2 2 1 2	Fo PF 4 2 0 1 4 0 3	IIS FD 1 1 6 5 2 0 0	TP 3 26 13 17 2 2 3 0 666	Techi S TC 3 0 2 0 2 3 1 1 0 4 0 0 0 0 2 2 3 1 2 1 1 0 4 0 0 0 0 0 0 0 0 0 0 0 0 0 0 0	D S1 0 0 0 0 0 0 0 0 0 0 0 0 0 0 0 0 0 0	Fou Blo BS 2 0 0 1 0 2 1 0 2 1	Is::N DCks BA 0 1 2 0 0 0 0 0 0 3	+/- 5 8 5 5 7 4 6	3PT FT% De Sha 1 st FG% 3PT FT% 2 nd FG% 3PT FT% 3 rd FG% 3PT FT% 4 th FG%	 % 2-113 % 2-113 % 3-7 % 3-7 % 3-7 % 3-9 \$ 5-18 % 3-7 \$ 5-18 % 3-7 \$ 5-12 	13 9 R 15 7 2 18 9 2 15 7 2 10 7 2 10
Arkan NO. 30 0 2 4 43 23 34 Tean	sas - 66 Maryam Dauda Taliah Scott Samara Spencer Saylor Polfenbarger Makayla Daniels Carly Keats Jenna Lawrence n	G G G	Min 32:23 40:00 37:52 37:52 26:53 15:15	FG M-A 1-2 9-24 3-14 6-7 1-5 1-4 1-2	-3 3P M-A 0-1 6-12 2-6 2-3 0-2 0-2 1-1	FT M-4 1-2 2-2 5-6 3-3 0-0 0-0 0-0	F F O 2 (6 (3 2) () () () (2	Rebo R bi 1 7 0 6 0 0 2 9 1 1 1 2 0 1 2 0	unds 3 T01 8 6 0 111 2 2 1 2	Fo PF 4 2 0 1 4 0 3	IIS FD 1 1 6 5 2 0 0	TP 3 26 13 17 2 2 3 0 666	Techn S TC 3 0 2 0 2 3 1 1 0 4 0 0 0 0 0 0 2 3 1 1 1 1 0 4 0 0 0 0 0 0 0 0 0 0 0 0 0 0	D S1 0 0 0 0 0 0 0 0 0 0 0 0 0 0 0 0 0 0	Fou Blo BS 2 0 0 1 0 2 1 0 2 1	Is::N DCks BA 0 1 2 0 0 0 0 0 0 3	+/- 5 8 5 5 7 4 6	3PT FT% De Sha 1 st FG% 3PT FT% 2 nd FG% 3PT FT% 3 rd FG% 3PT FT% 4 th FG%	 % 2-13 6-9 ad Ball R oting By 7-15 % 3-7 1-2 5-18 % 3-9 1-2 5-18 % 3-7 2-2 5-10 % 2-4 	13 9 Re 15 7 2 18 9 2 15 7 2 10 4
Arkan NO. 30 0 2 4 43 23 34 Tean	sas - 66 Maryam Dauda Taliah Scott Samara Spencer Saylor Polfenbarger Makayla Daniels Carly Keats Jenna Lawrence n	G G G	Min 32:23 40:00 37:52 37:52 26:53 15:15	FG M-A 1-2 9-24 3-14 6-7 1-5 1-4 1-2	-3 3P M-A 0-1 6-12 2-6 2-3 0-2 0-2 1-1	FT M-4 1-2 2-2 5-6 3-3 0-0 0-0 0-0	F F O 2 (6 (3 2) () () () (2	Rebo R bi 1 7 0 6 0 0 2 9 1 1 1 2 0 1 2 0	unds 3 T01 8 6 0 111 2 2 1 2	Fo PF 4 2 0 1 4 0 3	IIS FD 1 1 6 5 2 0 0	TP 3 26 13 17 2 2 3 0 666	Techn S TC 3 0 2 0 2 3 1 1 0 4 0 0 0 0 0 0 2 3 1 1 1 1 0 4 0 0 0 0 0 0 0 0 0 0 0 0 0 0	D S1 0 0 0 0 0 0 0 0 0 0 0 0 0 0 0 0 0 0	Fou Blo BS 2 0 0 1 0 2 1 0 2 1	Is::N DCks BA 0 1 2 0 0 0 0 0 0 3	+/- 5 8 5 5 7 4 6	3PT FT% De Shot 3PT FT% 2 nd FG% 3PT FT% 3 rd FG% 3PT FT% 4 th FG% 3PT	oting By 6-9 ad Ball R oting By 5 7-15 % 3-7 1-2 % 3-7 1-2 % 3-9 1-2 % 3-9 1-2 % 3-7 2-15 5-15 % 3-7 2-2 % 5-10 % 2-24 % 3-7-7	13 9 Re 13 9 Re 15 7 2 18 9 2 15 7 2 10 4 7
Arkan NO. 30 0 2 4 43 23 34 Tean	sas - 66 Maryam Dauda Taliah Scott Samara Spencer Saylor Polfenbarger Makayla Daniels Carly Keats Jenna Lawrence n	G G G	Min 32:23 40:00 37:52 37:52 26:53 15:15	FG M-A 1-2 9-24 3-14 6-7 1-5 1-4 1-2	-3 3P M-A 0-1 6-12 2-6 2-3 0-2 0-2 1-1	FT M-4 1-2 2-2 5-6 3-3 0-0 0-0 0-0	F 0 2 2 2 2 3 2 2 3 2 2 3 2 2 3 2 2 3 2 2 3 2 2 3 2 2 3 2 2 3 2 2 3 2 2 3 2 2 3 2 2 3 2 3 2 3 2 3 3 2 3 3 2 3 3 2 3 3 2 3 3 3 2 3	Rebo R bi 1 7 0 6 0 0 2 9 1 1 1 2 0 1 2 0	unds 3 T01 8 6 0 111 2 2 1 2	Fo PF 4 2 0 1 4 0 3	IIS FD 1 1 6 5 2 0 0	TP / 3 26 13 17 2 2 3 0 0 666	Techn S TC 3 0 2 0 2 3 1 1 0 4 0 0 0 0 0 0 2 3 1 1 1 1 0 4 0 0 0 0 0 0 0 0 0 0 0 0 0 0	D S1 0 0 0 0 0 0 0 0 0 0 0 0 0 0 0 0 0 0	Fou Blo BS 2 0 0 1 0 2 1 0 2 1	Is::N DCks BA 0 1 2 0 0 0 0 0 0 3	+/- 5 8 5 5 7 4 6	3PT FT% De Sha 1st FG% 3PT FT% 2 nd FG% 3PT FT% 3 rd FG% 3PT FT% 4 th FG% 3PT	oting By 6-9 ad Ball R oting By 5 7-15 % 3-7 5 % 3-7 6 % 3-9 6 5-15 % 3-7 2-2 5 5-10 % 3-7 2-2 5 5-10 % 3-7 2-2 5 5-10 % 3-7 2-2 5 5-10 % 2-2 5-10 % 2-2.2 5 2-2.4 7-7 2-2.5	139 Re 13

	UIC	ARK									
	010	AIII	Points from	UIC	ARK	Perio	d b	V Do	riad	Con	rina
Biggest lead	3 (1st 7:24)	14 (4 th 4:44)	Turnovers	13	8						
	- \ /	· · · /	Turnovers	-	-		1st	2nd	3rd	4th	TOT
Best Scoring Run	6(4 th 6:35)	11(2 nd 8:27)	Paint	36	12	UIC	40	15	4.0	~	50
Lead Changes		3	Second Chance	8	5	UIC	12	15	10	21	58
Times Tied		2	Fast Breaks	13	5	ARK	10	14	15	10	66
Time with Lead	03:42	35:38	Bench	22	5	АПК	10	14	15	19	00

NC	74	Į	\langle			, c	Ari 01/	kans 04/24	Rupp /	at K Arena	ent a, Lex	uck	y				0	iciale.	an G	ubevan F	Game Tir Game Du Attend	iration: lance: 2,
Arkar	isas - 63		e Re	cord: 12	2-4 (0-1)											01	iciais. I	ioy a	ubeyan, E	andir mail, i	i aisa Gi
				FG	3P	FT	Re	bou	nds	Fo	uls	_				Blo	cks			Shootin	ng By Pe	eriod
NO.	Name		Min	M-A	M-A	M-A	OR	DR	тот	PF	FD	TP	AS	то	ST	BS	ва	+/-	1 st	FG%	2-15	13.3
30	Maryam Dauda	F	16:52	2-5	0-1	0-0	2	1	3	5	0	4	1	2	1	1	0	1		3PT%	0-5	0.0
0	Taliah Scott	G	39:59	5-16	1-8	0-0	0	3	3	4	0	11	0	4	2	1	1	-11		FT%	4-6	66.7
2	Samara Spencer	G	39:15	8-17	0-2	9-14	2	5	7	2	10	25	3	4	2	0	0	-11	2nd	FG%	3-16	18.8
4	Saylor Poffenbarger	G	40:00	2-11	0-5	5-6	2	13	15	3	4	9	1	4	3	3	0	-10	-	3PT%	0-8	0.0
43	Makayla Daniels	G	37:38	1-7	0-4	2-4	1	1	2	4	5	4	2	1	0	0	1	-8	1	FT%	0-1	0
23	Carly Keats		18:12	3-5	3-5	1-2	0	1	1	1	1	10	0	0	0	1	0	-3	3rd	FG%	9-13	69.2
10	Cristina Sanchez Cerq	ueira	03:26	0-1	0-1	0-0	0	0	0	0	1	0	0	1	0	0	0	-3	ĭ	3PT%	3-5	60.0
34	Jenna Lawrence		04:37	0-1	0-1	0-0	0	2	2	0	0	0	0	2	0	0	0	-6		FT%	8-10	80
20	Karley Johnson		00:01	0-0	0-0	0-0	0	0	0	1	0	0	0	0	0	0	0	1	⊿th	FG%	7-19	36.8
Tear	n						3	2	5			0		0						3PT%	1-9	11.1
													_									
Tota	ls			21-63	4-27	17-26	10	28	38	20	21	63	7	18	8	6	2	-10		FT%	5-9	55.6
	ls			21-63	4-27	17-26	10	28	38	20	21	63						-10 ONF	GM	FT%	5-9 21-63	
	ls			21-63	4-27	17-26	10	28	38	20	21	63						-	GM			33.3
	ls			21-63	4-27	17-26	10	28	38	20	21	63						-	GM	IFG% 3PT% FT%	21-63 4-27 17-26	33.3 14.8 65.4
Tota	ls Icky - 73		Re	21-63		17-26		28				i	Te	chn	ical	Fou	ls::N	ONE	GM	IFG% 3PT% FT% Dead	21-63 4-27 17-26 Ball Rebo	33.3 14.8 65.4 bunds: 5
Tota			Re	cord: 8-	7 (1-0)		Re		nds	Fo	21 ouls	63 TP		chn		Fou		-		IFG% 3PT% FT% Dead	21-63 4-27 17-26	
Tota	icky - 73 Name	F		cord: 8- FG	7 (1-0) 3P	FT	Re	ebou	nds	Fo	ouls	i	Te	chn	ical	Fou	ls::N	ONE		IFG% 3PT% FT% Dead Shootin	21-63 4-27 17-26 Ball Rebo	33.3 14.8 65.4 ounds: 5
Kentu NO.	icky - 73	FG	Min	FG M-A	7 (1-0) 3P M-A	FT M-A	Re	ebou DR	nds TOT	Fc	uls FD	ТР	Te	TO	ical ST	Foul Blo BS	IS::N OCKS BA	ONE +/-		IFG% 3PT% FT% Dead Shootii FG%	21-63 4-27 17-26 Ball Rebo ng By Pe 3-15	33.3 14.8 65.4 bunds: 5 eriod 20.0 0.0
Kentu NO. 13	ncky - 73 Name Ajae Petty		Min 33:38	cord: 8- FG M-A 11-19	7 (1-0) 3P M-A 0-0	FT M-A 0-1	Re OR 4	bou DR 15	nds TOT 19	Fc PF	FD 4	TP 22	Te AS 3	TO 3	ical ST	Foul Blo BS 0	IS::N DCKS BA 0	+/- 13	1 st	IFG% 3PT% FT% Dead Shootin FG% 3PT%	21-63 4-27 17-26 Ball Rebo ng By Pe 3-15 0-1	33.3 14.8 65.4 bunds: 5 eriod 20.0
Kentu NO. 13 0	ncky - 73 Name Brooklynn Miles	G	Min 33:38 30:36	FG M-A 11-19 4-9	7 (1-0) 3P M-A 0-0 0-2	FT M-A 0-1 4-5	Re OR 4	DR 15 2	nds <u>тот</u> 19 3	Fc PF	FD 4 3	TP 22 12	AS 3	TO 3 2	ST 1	Foul Blo BS 0 0	OCKS BA 0 1	+/- 13 1	1 st	IFG% 3PT% FT% Dead Shootin FG% 3PT% FT%	21-63 4-27 17-26 Ball Rebo 3-15 0-1 0-0	33.3 14.8 65.4 bunds: 5 20.0 0.0 0.0 0.0 0.0 0.0 0.0 0.0 0.0 0.
Kentu NO. 13 0 5	ncky - 73 Name Ajae Petty Brooklynn Miles Cassidy Rowe	G	Min 33:38 30:36 25:56	cord: 8- FG M-A 11-19 4-9 1-4	7 (1-0) 3P M-A 0-0 0-2 0-3	FT M-A 0-1 4-5 2-2	Re OR 4 1 0	bou DR 15 2	nds ToT 19 3 2	Fc PF 1 2	UIS FD 4 3 3	TP 22 12 4	AS 3 1	TO 3 2 0	ST 1 0	Foul BIC BS 0 0	0 0 0 0 0	+/- 13 1 17	1 st	IFG% 3PT% FT% Dead Shootin FG% 3PT% FT%	21-63 4-27 17-26 Ball Rebo 3-15 0-1 0-0 9-17	33.3 14.8 65.4 bunds: 5 20.0 0.0 0 0 52.9 0.0
Kentu NO. 13 0 5 22	kky - 73 Name Ajae Petty Brooklynn Miles Cassidy Rowe Maddle Scherr	G G G	Min 33:38 30:36 25:56 29:14	FG M-A 11-19 4-9 1-4 0-0	7 (1-0) 3P M-A 0-0 0-2 0-3 0-0	FT M-A 0-1 4-5 2-2 3-4	Rе оп 4 1 3	DR 15 2 2 2	nds TOT 19 3 2 5	Fc PF 1 2 5	FD 4 3 3 3	TP 22 12 4 3	AS 3 1 1 3	TO 3 2 0 6	ST 1 1 0	Foul BIC BS 0 0 0 0	0 0 0 0 1 0 0 0	+/- 13 1 17 9	1 st 2 nd	FG% 3PT% FT% Dead Shootin FG% 3PT% FT% 3PT%	21-63 4-27 17-26 Ball Rebo 3-15 0-1 0-0 9-17 0-5	33.3 14.8 65.4 bunds: 5 eriod 20.0 0.0 0.0
Kentu NO. 13 0 5 22 34	keky - 73 Name Ajae Petty Brooklynn Miles Cassidy Rowe Maddie Scherr Emma King	G G G	Min 33:38 30:36 25:56 29:14 16:56	FG M-A 11-19 4-9 1-4 0-0 3-5	7 (1-0) 3P M-A 0-0 0-2 0-3 0-0 0-0 0-0	FT M-A 0-1 4-5 2-2 3-4 4-6	Rе оп 4 1 0 3 0	2 2 3	nds TOT 19 3 2 5 3	Fc PF 1 2 5 3	PUIS FD 4 3 3 3 4	TP 22 12 4 3 10	AS 3 1 1 3 2	TO 3 2 0 6 3	ST 1 1 0 1 2	Bio BS 0 0 0 0	0 0 0 1 0 1 0 1	+/- 13 1 17 9 0	1 st 2 nd	FG% 3PT% FT% Dead Shootin FG% 3PT% FT% 3PT% FT%	21-63 4-27 17-26 Ball Rebo 3-15 0-1 0-0 9-17 0-5 2-2	33.3 14.8 65.4 20.0 20.0 0.0 52.9 0.0 52.9 0.0 100 46.2
Kentu NO. 13 0 5 22 34 2	kky - 73 Name Brocklynn Miles Cassidy Rowe Maddle Scherr Emma King Saniah Tyler	G G G	Min 33:38 30:36 25:56 29:14 16:56 20:21	FG M-A 11-19 4-9 1-4 0-0 3-5 1-7	7 (1-0) 3P M-A 0-0 0-2 0-3 0-0 0-0 0-0 0-0 0-4	FT M-A 0-1 4-5 2-2 3-4 4-6 3-4	Ве ов 4 1 0 3 0 0	bou DR 15 2 2 2 3 2	nds ToT 19 3 2 5 3 2	Fc PF 1 2 2 5 3 3	PUIS FD 4 3 3 4 2	TP 22 12 4 3 10 5	AS 3 1 1 3 2 2	TO 3 2 0 6 3 0	ST 1 1 1 2 0	Bic B 0 0 0 0 0 0 0 0 0 0 0 0 0 0	00000000000000000000000000000000000000	<pre>ONE +/- 13 1 17 9 0 4</pre>	1 st 2 nd	FG% 3PT% FT% Dead Shootin FG% 3PT% FG% 3PT% FG% 3PT% FG% 3PT%	21-63 4-27 17-26 Ball Rebo 3-15 0-1 0-0 9-17 0-5 2-2 6-13 0-3	33.3 14.8 65.4 20.0 20.0 0.0 52.9 0.0 52.9 0.0 100 46.2 0.0
Kentu NO. 13 0 5 22 34 2 20	koky - 73 Name Ajae Petty Brooklynn Miles Cassidy Rowe Maddie Scherr Emma King Saniah Tyler Amiya Jenkins	G G G	Min 33:38 30:36 25:56 29:14 16:56 20:21 27:40	FG M-A 11-19 4-9 1-4 0-0 3-5 1-7 4-10	7 (1-0) 3P M-A 0-0 0-2 0-3 0-0 0-0 0-0 0-4 0-1	FT M-A 0-1 4-5 2-2 3-4 4-6 3-4 0-0	Rе оп 4 1 0 3 0 0 0	2 bou br 15 2 2 2 3 2 3 3 2 3	nds <u>TOT</u> 19 3 2 5 3 2 3 2 3	Fc PF 1 2 2 5 3 3 3	FD 4 3 3 4 2 0	TP 22 12 4 3 10 5 8	AS 3 1 1 3 2 2 0	TO 3 2 0 6 3 0 1	ST 1 1 2 0 1	Bic Bic Bic Bic Bic Bic Bic Bic Bic Bic Bic Bic Bic Bic Bic Bic Bic Bic Bic Bic Bic Bic Bic Bic Bic Bic Bic Bic Bic Bic Bic Bic Bic Bic Bic Bic Bic Bic Bic Bic Bic Bic Bic Bic Bic Bic Bic Bic Bic Bic Bic Bic Bic Bic Bic Bic Bic Bic Bic Bic Bic Bic Bic Bic Bic Bic Bic Bic Bic Bic Bic Bic Bic Bic Bic Bic Bic Bic Bic Bic Bic Bic Bic Bic Bic Bic Bic Bic Bic Bic Bic Bic Bic Bic Bic Bic Bic Bic Bic Bic Bic Bic Bic Bic Bic Bic Bic Bic Bic Bic Bic Bic Bic Bic Bic Bic Bic Bic Bic Bic Bic Bic Bic Bic Bic Bic Bic Bic Bic Bic Bic Bic Bic Bic Bic Bic Bic Bic Bic Bic Bic Bic Bic Bic Bic Bic Bic Bic Bic Bic Bic Bic Bic Bic Bic Bic Bic Bic Bic Bic Bic Bic Bic Bic Bic Bic Bic Bic Bic Bic Bic Bic Bic Bic Bic Bic Bic Bic Bic Bic Bic Bic Bic Bic Bic Bic Bic Bic Bic Bic Bic Bic Bic Bic Bic Bic Bic Bic Bic Bic Bic Bic Bic Bic Bic Bic Bic Bic Bic Bic Bic Bic Bic Bic Bic Bic Bic Bic Bic Bic Bic Bic Bic Bic Bic Bic Bic Bic Bic Bic Bic Bic Bic Bic Bic Bic Bic Bic Bic Bic Bic Bic Bic Bic Bic Bic Bic Bic Bic Bic Bic Bic Bic Bic Bic Bic Bic Bic Bic Bic Bic Bic Bic Bic Bic Bic Bic Bic Bic Bic Bic Bic Bic Bic Bic Bic Bic Bic Bic Bic Bic Bic Bic Bic Bic Bic Bic Bic Bic Bic Bic Bic B	bcks BA 0 1 0 1 0 1 0 1 0 1	+/- 13 1 17 9 0 4 8	1 st 2 nd 3 rd	FG% 3PT% FT% Dead FG% 3PT% FT% FG% 3PT% FG% 3PT% FG% 3PT% FT%	21-63 4-27 17-26 Ball Rebo 3-15 0-1 0-0 9-17 0-5 2-2 6-13	33.3 14.8 65.4 20.0 20.0 0.0 52.9 0.0 52.9 0.0 100 46.2 0.0 54.5
Kentu NO. 13 0 5 22 34 2 20 44	kky - 73 Name Ajae Petty Brooklynn Miles Cassidy Rowe Maddie Scherr Emma King Saniah Tyler Amiya Jenkins Janae Walker Eniya Russell	G G G	Min 33:38 30:36 25:56 29:14 16:56 20:21 27:40 01:46	FG M-A 11-19 4-9 1-4 0-0 3-5 1-7 4-10 0-0	7 (1-0) 3P M-A 0-0 0-2 0-3 0-0 0-0 0-4 0-1 0-0	FT M-A 0-1 4-5 2-2 3-4 4-6 3-4 0-0 0-0	Ве ов 4 1 0 3 0 0 0 0 0	bbou DR 15 2 2 2 3 2 3 0	nds <u>TOT</u> 19 3 2 5 3 2 3 0	Fc PF 1 2 5 3 3 3 1	PUIS FD 4 3 3 3 4 2 0 0	TP 22 12 4 3 10 5 8 0	AS 3 1 1 3 2 2 0 0	TO 3 2 0 6 3 0 1 1	ical ST 1 1 1 2 0 1 1 1	Bic Bic Bic Bic Bic Bic Bic Bic Bic Bic Bic Bic Bic Bic Bic Bic Bic Bic Bic Bic Bic Bic Bic Dis Dis Dis Dis Dis Dis Dis Dis Dis Dis Dis Dis Dis Dis Dis Dis Dis Dis Dis Dis Dis Dis Dis Dis Dis Dis Dis Dis Dis Dis Dis Dis Dis Dis Dis Dis Dis Dis Dis Dis Dis Dis Dis Dis Dis Dis Dis Dis Dis Dis Dis Dis Dis Dis Dis Dis Dis Dis Dis Dis Dis Dis Dis Dis Dis Dis Dis Dis Dis Dis Dis Dis Dis Dis Dis Dis Dis Dis Dis Dis Dis Dis Dis Dis Dis Dis Dis Dis Dis Dis Dis Dis Dis Dis Dis Dis Dis Dis Dis Dis Dis Dis Dis Dis Dis Dis Dis Dis Dis Dis Dis Dis Dis Dis Dis Dis Dis Dis Dis Dis Dis Dis Dis Dis Dis Dis Dis Dis Dis Dis Dis Dis Dis Dis Dis Dis Dis Dis Dis Dis Dis Dis Dis Dis Dis Dis Dis Dis Dis Dis Dis Dis Dis Dis Dis Dis Dis Dis Dis Dis Dis Dis Dis Dis Dis Dis Dis Dis Dis Dis Dis Dis Dis Dis Dis Dis Dis Dis Dis Dis Dis Dis Dis Dis Dis Dis Dis Dis Dis Dis Dis Dis Dis Dis Dis Dis Dis Dis Dis Dis Dis Dis Dis Dis Dis Dis Dis Dis Dis Dis Dis Dis Dis Dis Dis Dis Dis Dis Dis Dis Dis Dis Dis Dis Dis Dis Dis Dis Dis Dis Dis Dis Dis Dis Dis Dis Dis Dis Dis Dis Dis Dis Dis Dis Dis Dis Dis Dis Dis Dis Dis Dis Dis Dis Dis Dis Dis Dis Dis Dis Dis Dis Dis Dis Dis Dis Dis Dis Dis D	bcks BA 0 1 0 1 0 1 0 1 0 1 0 1 0	+/- 13 1 17 9 0 4 8 -1	1 st 2 nd 3 rd	FG% 3PT% FT% Dead Shootin FG% 3PT% FG% 3PT% FG% 3PT% FG% FT% FG%	21-63 4-27 17-26 Ball Rebo 3-15 0-1 0-0 9-17 0-5 2-2 6-13 0-3 6-11 10-18	33.3 14.8 65.4 20.0 20.0 0.0 0 52.9 0.0 52.9 0.0 100 46.2 0.0 55.6
Kentu NO. 13 0 5 22 34 2 20 44 4 4	ky - 73 Name Ajae Petty Brooklynn Miles Cassidy Rowe Maddle Scherr Emma King Saniah Tyler Amiya Jenkins Janae Walker Eniya Russell n	G G G	Min 33:38 30:36 25:56 29:14 16:56 20:21 27:40 01:46	FG M-A 11-19 4-9 1-4 0-0 3-5 1-7 4-10 0-0	7 (1-0) 3P M-A 0-0 0-2 0-3 0-0 0-0 0-0 0-4 0-1 0-0 0-0	FT M-A 0-1 4-5 2-2 3-4 4-6 3-4 0-0 0-0	Re or 4 1 0 3 0 0 0 0 0 0 0	bbou DR 15 2 2 2 3 2 3 0 4	nds <u>TOT</u> 19 3 2 5 3 2 3 0 4	Fc PF 1 2 5 3 3 3 1	PUIS FD 4 3 3 3 4 2 0 0 0 1	TP 22 12 4 3 10 5 8 0 9	AS 3 1 1 3 2 2 0 0	TO 3 2 0 6 3 0 1 1 2	ical ST 1 1 1 2 0 1 1 1	Bic Bic Bic Bic Bic Bic Bic Bic Bic Bic Bic Bic Bic Bic Bic Bic Bic Bic Bic Bic Bic Bic Bic Dis Dis Dis Dis Dis Dis Dis Dis Dis Dis Dis Dis Dis Dis Dis Dis Dis Dis Dis Dis Dis Dis Dis Dis Dis Dis Dis Dis Dis Dis Dis Dis Dis Dis Dis Dis Dis Dis Dis Dis Dis Dis Dis Dis Dis Dis Dis Dis Dis Dis Dis Dis Dis Dis Dis Dis Dis Dis Dis Dis Dis Dis Dis Dis Dis Dis Dis Dis Dis Dis Dis Dis Dis Dis Dis Dis Dis Dis Dis Dis Dis Dis Dis Dis Dis Dis Dis Dis Dis Dis Dis Dis Dis Dis Dis Dis Dis Dis Dis Dis Dis Dis Dis Dis Dis Dis Dis Dis Dis Dis Dis Dis Dis Dis Dis Dis Dis Dis Dis Dis Dis Dis Dis Dis Dis Dis Dis Dis Dis Dis Dis Dis Dis Dis Dis Dis Dis Dis Dis Dis Dis Dis Dis Dis Dis Dis Dis Dis Dis Dis Dis Dis Dis Dis Dis Dis Dis Dis Dis Dis Dis Dis Dis Dis Dis Dis Dis Dis Dis Dis Dis Dis Dis Dis Dis Dis Dis Dis Dis Dis Dis Dis Dis Dis Dis Dis Dis Dis Dis Dis Dis Dis Dis Dis Dis Dis Dis Dis Dis Dis Dis Dis Dis Dis Dis Dis Dis Dis Dis Dis Dis Dis Dis Dis Dis Dis Dis Dis Dis Dis Dis Dis Dis Dis Dis Dis Dis Dis Dis Dis Dis Dis Dis Dis Dis Dis Dis Dis Dis Dis Dis Dis Dis Dis Dis Dis Dis Dis Dis Dis Dis Dis Dis Dis Dis Dis Dis Dis Dis Dis Dis Dis Dis Dis Dis Dis Dis Dis Dis D	bcks BA 0 1 0 1 0 1 0 1 0 1 0 1 0	+/- 13 1 17 9 0 4 8 -1	1 st 2 nd 3 rd	FG% 3PT% FT% Dead FG% 3PT% FT% FG% 3PT% FG% 3PT% FG% 3PT% FT%	21-63 4-27 17-26 Ball Rebo 3-15 0-1 0-0 9-17 0-5 2-2 6-13 0-3 6-11	33.3 14.8 65.4 20.0 20.0 0 0 52.9 0.0 52.9 0.0 100 46.2 0.0 54.5 55.6 0.0
Kentu 13 0 5 22 34 2 20 44 4 Tear	ky - 73 Name Ajae Petty Brooklynn Miles Cassidy Rowe Maddle Scherr Emma King Saniah Tyler Amiya Jenkins Janae Walker Eniya Russell n	G G G	Min 33:38 30:36 25:56 29:14 16:56 20:21 27:40 01:46	FG M-A 11-19 4-9 1-4 0-0 3-5 1-7 4-10 0-0 4-9	7 (1-0) 3P M-A 0-0 0-2 0-3 0-0 0-0 0-0 0-4 0-1 0-0 0-0	FT M-A 0-1 4-5 2-2 3-4 4-6 3-4 0-0 0-0 1-2	Ве ов 4 1 0 3 0 0 0 0 0 1	bbou DR 15 2 2 2 3 2 3 0 4 3	nds <u>TOT</u> 19 3 2 5 3 2 3 0 4 4	Fc PF 1 2 5 3 3 3 1 1	PUIS FD 4 3 3 3 4 2 0 0 0 1	TP 22 12 4 3 10 5 8 0 9 0	AS 3 1 1 3 2 2 0 0 0 12	TO 3 2 0 6 3 0 1 1 2 0 1 1 2 0 1 8	ST 1 1 1 2 0 1 1 1 0 7	Foul BIC BS 0 0 0 0 0 0 1 0 1 2	Decks BA 0 1 0 1 0 1 0 1 0 3 6	+/- 13 1 17 9 0 4 8 -1 -1 10	1 st 2 nd 3 rd 4 th	FG% 3PT% FT% Dead Shootin FG% 3PT% FG% 3PT% FG% 3PT% FG% 3PT%	21-63 4-27 17-26 Ball Rebc 3-15 0-1 0-0 9-17 0-5 2-2 6-13 0-3 6-11 10-18 0-1	33.3 14.8 65.4 9riod 20.0 0 0 0 0 0 0 0 0 0 0 0 0 0 0 0 0 0
Kentu 13 0 5 22 34 2 20 44 4 Tear	ky - 73 Name Ajae Petty Brooklynn Miles Cassidy Rowe Maddle Scherr Emma King Saniah Tyler Amiya Jenkins Janae Walker Eniya Russell n	G G G	Min 33:38 30:36 25:56 29:14 16:56 20:21 27:40 01:46	FG M-A 11-19 4-9 1-4 0-0 3-5 1-7 4-10 0-0 4-9	7 (1-0) 3P M-A 0-0 0-2 0-3 0-0 0-0 0-0 0-4 0-1 0-0 0-0	FT M-A 0-1 4-5 2-2 3-4 4-6 3-4 0-0 0-0 1-2	Ве ов 4 1 0 3 0 0 0 0 0 1	bbou DR 15 2 2 2 3 2 3 0 4 3	nds <u>TOT</u> 19 3 2 5 3 2 3 0 4 4	Fc PF 1 2 5 3 3 3 1 1	PUIS FD 4 3 3 3 4 2 0 0 0 1	TP 22 12 4 3 10 5 8 0 9 0	AS 3 1 1 3 2 2 0 0 0 12	TO 3 2 0 6 3 0 1 1 2 0 1 1 2 0 1 8	ST 1 1 1 2 0 1 1 1 0 7	Foul BIC BS 0 0 0 0 0 0 1 0 1 2	Decks BA 0 1 0 1 0 1 0 1 0 3 6	+/- 13 1 17 9 0 4 8 -1 -1	1 st 2 nd 3 rd 4 th	FG% 3PT% FT% Dead Shootin FG% 3PT% FT% FG% 3PT% FT% FG% 3PT% FT%	21-63 4-27 17-26 Ball Rebo or By Pe 3-15 0-1 0-0 9-17 0-5 2-2 6-13 0-3 6-11 10-18 0-1 9-11	33.3 14.8 65.4 20.0 20.0 0 0 52.9 0.0 52.9 0.0 100 46.2 0.0 54.5 55.6 0.0

	ARK	UKY									
		-	Points from	ARK	UKY	Perio	od b	v Pe	riod	Sco	oring
	. ,	14 (2 nd 0:58)	Turnovera	10	12						TOT
Best Scoring Run	8(3 rd 7:05)	12(2 nd 3:19)	Paint	28	46						
Lead Changes		7	Second Chance	5	8	ARK	8	6	29	20	63
Times Tied		6	Fast Breaks	0	4	ику	6	20	18	00	73
Time with Lead	12:26	24:52	Bench	10	22	UKT	o	20	10	29	13

	·	N.	-																	
eor	gia - 43		Re	FG	I-5 (1-1)	FT	Po	boun	de	Fouls				_	Blo	oko		Shooti	ng By Pe	ariod
NO	. Name		Min	M-A	M-A	M-A		DR T		PF FD	TP	AS	то	ST	BS	BA	+/-	1 st FG%	3-15	20.0%
0	Zoesha Smith	F	12:55	1-4	0-0	0-0	1	1	2	1 0	2	0	0	0	0	1	-25	3PT%	1-3	33.3%
33	Destiny Thomas	F	19:20	0-2	0-0	1-2	2	6	8	2 1	1	0	1	0	1	0	-19	FT%	2-2	100%
35	Javvn Nicholson	F	34:06	8-18	0-0	1-1	3		10	2 3	17	1	5	3	1	1	-31	2nd FG%	4-16	25.0%
11	Asia Avinger	G	16:29	2-10	1-5	2-4	0	3	3	3 2	7	1	0	1	0	0	-11	3PT%	1-3	33.3%
13	Stefanie Ingram	G	20:12	1-5	0-2	0-0	0	0	0	2 1	2	2	3	0	0	0	-25	FT%	0-0	0%
12	Taniyah Thompson		22:35	2-8	0-0	0-0	1	2	3	0 1	4	2	0	0	0	0	-20	ard FG%	5-17	29.4%
20	Jordan Cole		10:47	0-1	0-0	0-0	0	1	1	2 1	0	0	2	0	0	0	-19	3 1 G /8	1-5	20.0%
1	Chloe Chapman		28:38	2-7	2-3	0-0	0	5	5	1 1	6	4	6	1	0	2	-29	5F1%	0-2	20.0%
10	De'Mauri Flournoy		12:37	0-5	0-3	2-2	õ	0	0	2 1	2	0	1	0	0	0	-7	₄ th FG%	5-16	31.3%
2	Savannah Henderson		07:05	0-1	0-1	0-0	0	0	0	1 0	0	0	0	0	0	0	-4	4 PG % 3PT%	0-3	0.0%
30	Amiya Evans		12:53	0-2	0-0	0-0	2	1	3	0 1	0	1	1	0	1	0	-10	5P1%	4-5	80%
21	Fatima Diakhate		02:23	1-1	0-0	0-0	0	0	0	1 0	2	0	0	0	0	0	0	GM FG%	17-64	26.6%
					-				_				1							20.076
^r ea	m						3	2	5		0		1					207%	2.14	21 49/
ot	als			17-64		6-9				17 12	0 43	11 T	20	5 iical	3 Fou	4 Is::N	-40 ONE	3PT% FT% Dead	3-14 6-9 Ball Rebo	21.4% 66.7% ounds: 2, 2
ot			Re	17-64 cord: 13		6-9 F1	12		40		43	т	20 echr	ical	Fou	· ·	ONE	FT% Dead	6-9	66.7% ounds: 2, 2
ot: rka	als		Re	cord: 13	-4 (1-1)		12	28	40 und	s Fou	43	т	20 echr		Fou	Is::N		FT% Dead	6-9 Ball Rebo	66.7% ounds: 2, 2
rka NO	als nsas - 83	F		FG	1-4 (1-1) 3P	FI	12	28 Rebo	40 und	s Fol	43	т	20 echr	ical	Fou	ls::N	ONE	FT% Dead	6-9 Ball Rebo	66.7% ounds: 2, 2
rka	als nsas - 83 . Name Maryam Dauda		Min	FG M-A	H4 (1-1) 3P M-A	F1 M-/	12	28 Rebo	40 und	FOL F PF 2	43	T AS 1	20 echr	ST	Fou Blo BS	IS::N DCKS BA	ONE +/-	FT% Dead Shootin 1 st FG%	6-9 Ball Rebo ng By Pe 7-20	66.7% ounds: 2, 2 eriod 35.0%
rka NO 30	als nsas - 83 . Name Maryam Dauda Samara Spencer	G	Min 33:49	FG M-A 2-10	I-4 (1-1) 3P M-A 0-0	F1 M-7 4-4	12	28 Rebo	40 und: то 11 6	Fol PF 2 1	43	T AS 1 5 4	20 echr	ST	Fou Blo BS 2	IS::N DCKS BA 0	ONE +/- 38	FT% Dead Shootin 1 st FG% 3PT%	6-9 Ball Rebo ng By Pe 7-20 3-9	66.7% ounds: 2, 2 eriod 35.0% 33.3%
NO 30 2	als nsas - 83 Name Maryam Dauda Samara Spencer Saylor Poffenbarger	G G	Min 33:49 37:37	FG M-A 2-10 4-15	H-4 (1-1) 3P M-A 0-0 2-6	FT M-J 4-4 5-5	12	28 Rebo DR DR 6 5 1 5	40 und: то 11 6	FOL F PF 2 1 3	43 15 15 15 15 15 15 15 15 15 15	T AS 1 4 4	20 echr 2 2 3	ST	Fou Blo BS 2 0	Is::N DCks BA 0 1	ONE +/- 38 40	FT% Dead Shootin 1 st FG% 3PT% FT%	6-9 Ball Rebo ng By Pe 7-20 3-9 7-7	66.7% punds: 2, 2 eriod 35.0% 33.3% 100%
NO 30 2 4	als nsas - 83 Name Maryam Dauda Samara Spencer Saylor Poffenbarger Carly Keats	G G G	Min 33:49 37:37 35:01	FG M-A 2-10 4-15 5-12	H4 (1-1) 3P M-A 0-0 2-6 4-6	FT M-J 4-4 5-{ 1-2	12	28 - Rebo DR DR 6 5 1 5 4 13	40 н то 11 6 17	FOL F PF 2 1 3	43 15 15 15 15 15 15 15 15 15 15	T AS 1 5 4 5 2	20 echr 2 2 3 2	ST	Fou BIG BS 2 0 0	DCKS BA 0 1 2	ONE +/- 38 40 38	FT% Dead Shootin 1 st FG% 3PT% FT% 2 nd FG%	6-9 Ball Rebo 7-20 3-9 7-7 7-18	66.7% ounds: 2, 2 eriod 35.0% 33.3% 100% 38.9%
NO 30 2 4 23	als nsas - 83 Name Maryam Dauda Samara Spencer Saylor Poffenbarger Carly Keats	G G G	Min 33:49 37:37 35:01 40:00	FG M-A 2-10 4-15 5-12 7-16	H-4 (1-1) 3P M-A 0-0 2-6 4-6 2-10	F1 M-J 4-4 5-5 1-2 0-0	12	28 -	40 und: 11 6 17	5 Fol 7 PF 2 1 3 2 3	43 15 15 15 15 15 15 15 15 15 15	T AS 1 5 4 5 2	20 echr 2 3 2 1	ST	Fou BIG BS 2 0 0 0	DCKS BA 0 1 2 0	<pre>ONE +/- 38 40 38 40</pre>	FT% Dead Shootii 1 st FG% 3PT% FT% 2 nd FG% 3PT%	6-9 Ball Rebo 7-20 3-9 7-7 7-18 3-9	66.7% bunds: 2, 2 eriod 35.0% 33.3% 100% 38.9% 33.3%
rka 100 100 100 100 100 100 100 100 100 10	als nsas - 83 Name Maryam Dauda Samara Spencer Saylor Poffenbarger Carly Keats Makayla Daniels	G G G	Min 33:49 37:37 35:01 40:00 34:45	FG M-A 2-10 4-15 5-12 7-16 7-15	H4 (1-1) 3P M-A 0-0 2-6 4-6 2-10 5-10	FT M-7 4-4 5-5 1-2 0-0 5-7	12	28 Rebo R DR 6 5 1 5 4 13 0 1 1 6	40 11 6 17 1 7	Fol PF 2 1 3 2 3 0	43 15 15 15 15 15 15 15 15 15 15	T AS 1 4 4 5 4 3	20 echr 2 3 2 1 1	ST 4 1 1 5	Fou Bla BS 2 0 0 0 1	DCKS BA 0 1 2 0 0	ONE +/- 38 40 38 40 42	FT% Dead Shootii 1 st FG% 3PT% FT% 2 nd FG% 3PT% FT%	6-9 Ball Rebo 7-20 3-9 7-7 7-18 3-9 8-9	66.7% punds: 2, 2 ariod 35.0% 33.3% 100% 38.9% 33.3% 88.9% 35.3%
rka 100 30 2 4 23 43 55 34	als nsas - 83 Name Maryam Dauda Samara Spencer Saylor Poffenbarger Carly Keats Makayla Daniels Emrie Ellis	G G G	Min 33:49 37:37 35:01 40:00 34:45 05:09	FG M-A 2-10 4-15 5-12 7-16 7-15 0-0	H4 (1-1) 3P M-A 0-0 2-6 4-6 2-10 5-10 0-0	FT M-J 4-4 5-5 1-2 0-0 5-7 0-0		28 Rebo or Dr 6 5 1 5 4 13 0 1 1 6 0 0	40 11 6 17 1 7 0	Fol PF 2 1 3 2 3 0	43 15 15 15 15 15 15 15 16 4 24 10 10 10 10 10 10 10 10 10 10	T AS 1 4 4 5 4 3 0	20 echr 2 3 2 1 1 0	ST 4 1 1 5 0	Fou Blo BS 2 0 0 0 1 0	DCKS BA 0 1 2 0 0 0 0	<pre>ONE +/- 38 40 38 40 42 2</pre>	FT% Dead 1st FG% 3PT% FT% 2 nd FG% 3PT% FT% 3 rd FG%	6-9 Ball Rebo 7-20 3-9 7-7 7-18 3-9 8-9 6-17	66.7% bunds: 2, 2 ariod 35.0% 33.3% 100% 38.9% 33.3% 88.9%
rka 100 30 2 4 23 43 55 34	als nsas - 83 Maryam Dauda Samara Spencer Saylor Polfenbarger Carly Keats Makayta Daniels Emrie Ellis Jenna Lawrence	G G G	Min 33:49 37:37 35:01 40:00 34:45 05:09 03:38	FG M-A 2-10 4-15 5-12 7-16 7-15 0-0 0-1	H4 (1-1) 3P M-A 0-0 2-6 4-6 2-10 5-10 0-0 0-1	FT M-7 4-4 5-5 1-2 0-0 5-7 0-0 0-0		28 Rebo R DR 6 5 1 5 4 13 0 1 1 6 0 0 0 0 0 0	und: to 11 6 17 1 7 0 0	5 Fol r PF 2 1 3 2 3 0 0	43 15 15 15 15 15 16 424 10 00 0	T AS 1 4 4 2 3 0 0	20 echr 2 3 2 1 1 0 0	ST 4 1 1 5 0 0	Fou BIG BS 2 0 0 0 0 1 0 0 0 0	DCKS BA 0 1 2 0 0 0 0 0	ONE +/- 38 40 38 40 38 40 42 2 2	FT% Dead Shootin 1 st FG% 3PT% FT% 2 nd FG% 3PT% FT% 3 rd FG% 3PT% FT%	6-9 Ball Rebo 7-20 3-9 7-7 7-18 3-9 8-9 6-17 5-9	66.7% punds: 2, 2 ariod 35.0% 33.3% 100% 38.9% 33.3% 88.9% 35.3% 55.6% 0%
ot ka 10 30 2 4 23 43 55 34 20 8	als nsas - 83 Name Maryam Dauda Samara Spencer Saylor Poffenbarger Carly Keats Makayla Daniels Emrie Ellis Jenna Lawrence Karley Johnson	G G G G	Min 33:49 37:37 35:01 40:00 34:45 05:09 03:38 05:15	FG M-A 2-10 4-15 5-12 7-16 7-15 0-0 0-1 1-1	H4 (1-1) 3P M-A 0-0 2-6 4-6 2-10 5-10 0-0 0-1 1-1	FT M-J 4-4 5-5 1-2 0-0 5-7 0-0 0-0 2-4		Rebo Rebo R D R D R D R D R D R D R D R D R D R D R D R D R D R D R D R D R D R D R D R D R D R D R D R D R D R D R D R D R D R D R D R D R D R D R D R D R D R D R D R D R D R D R D R D R D R D R D R D R D R D R D R D R D R D R D R D R D R D R D R D R D R D R D R D R D R D D D D D D D D	und: 111 6 17 1 7 0 0 1	FOL PF 2 1 3 2 3 0 0 0 0 0 0 0	43 Is TF 2 8 6 15 1 15 0 16 4 24 1 0 0 0 3 5	T AS 1 4 4 2 3 0 0 0	20 20 3 2 3 2 1 1 0 0 1	ST 4 1 1 5 0 0 0	Fou BS 2 0 0 0 1 0 0 1 0 0 0 0	скз ва 0 1 2 0 0 0 0 0 0 0	<pre>>>>>>>>>>>>>>>>>>>>>>>>>>>>>>>>>>>></pre>	FT% Dead Shootii 1st FG% 3PT% FT% 2 nd FG% 3 rd FG% 3 rd FG% 4 th FG%	6-9 Ball Rebo 7-20 3-9 7-7 7-18 3-9 8-9 6-17 5-9 0-2 6-15	66.7% punds: 2, 2 ariod 35.0% 33.3% 100% 38.9% 33.3% 88.9% 35.3% 55.6% 0% 40.0%
rka NO 30 2 4 23 43 55 34 20 8 10	als nsas - 83 Maryam Dauda Samara Spencer Saylor Polfenbarger Carly Keats Makayla Daniels Emrie Ellis Jenna Lawrence Karley Johnson Bea Franklin Cristina Sánchez Cerquei	G G G G	Min 33:49 37:37 35:01 40:00 34:45 05:09 03:38 05:15 02:23	FG M-A 2-10 4-15 5-12 7-16 7-15 0-0 0-1 1-1 0-0	H4 (1-1) 3P M-A 0-0 2-6 4-6 2-10 5-10 0-0 0-1 1-1 0-0	FT M-J 4-4 5-5 1-2 0-0 5-7 0-0 0-0 0-0 2-4 0-0		28 Rebo R DR 0 D 1 5 4 13 0 1 6 0 0 0 0 0 0 1 6 0 0 0 0 0 0 0 0 0 0 0 0	40 111 117 117 10 0 0 1 0 1 0	FOL PF 2 1 3 2 3 0 0 0 0 0 0 0	43 15 15 15 15 15 15 16 4 24 10 00 0 35 00 0	T AS AS 1 4 4 5 4 3 0 0 0 0 0 0 0	20 echr 2 2 3 2 1 1 0 0 1 1 1	ST ST 4 1 1 5 0 0 0 0 0	Fou Bla BS 2 0 0 0 1 0 0 0 0 0 0 0 0 0 0 0	DCks BA 0 1 2 0 0 0 0 0 0 0 0 0 0	ONE +/- 38 40 38 40 42 2 2 -2 0	FT% Dead Shootin 1 st FG% 3PT% FT% 2 nd FG% 3PT% FT% 3 rd FG% 3PT% FT%	6-9 Ball Rebo 7-20 3-9 7-7 7-18 3-9 8-9 6-17 5-9 0-2	66.7% punds: 2, 2 ariod 35.0% 33.3% 100% 38.9% 33.3% 88.9% 35.3% 55.6% 0%
rka NO 30 2 4 23 43 55 34 20 8 10 Tea	als nsas - 83 Name Maryam Dauda Samara Spencer Saylor Polfenbager Carly Keats Makayla Daniels Emrie Ellis Jenna Lawrence Karley Johnson Bea Franklin Cristina Sánchez Cerquei m	G G G G	Min 33:49 37:37 35:01 40:00 34:45 05:09 03:38 05:15 02:23	FG M-A 2-10 4-15 5-12 7-16 7-15 0-0 0-1 1-1 0-0	H4 (1-1) 3P M-A 0-0 2-6 4-6 2-10 5-10 0-0 0-1 1-1 0-0	FT M-J 4-4 5-5 1-2 0-0 0-0 0-0 0-0 0-0 0-0		28 3 Rebo DR DR 0 DR DR DR 1 5 1 5 1 6 0 1 1 0 0 0 0 0 0 1 0 0 0 0 0 0 0 0 0 1 0 0 0 0 1 0 0 0 0 1 0 0 1	und: 10 11 11 12 13 17 10 10 10 11 00 11 00 11 00 11 00 11 00 11 00 11 00 11 00 11 00 11 00 11 00 11 10 10	FOL PF 2 1 3 2 3 0 0 0 0 0 0 0	43 Is TF 2 8 6 15 1 15 0 16 0 0 0 0 0 0 0 0 0 0	Ass 1 i 4 i 4 2 3 0 0 0 0 0 0	20 echr 2 2 3 2 1 1 0 0 1 1 0 0 0 1 1 0 0	ST ST 4 1 1 5 0 0 0 0 0	Fou Bla BS 2 0 0 0 1 0 0 0 0 0 0 0 0 0 0 0	DCks BA 0 1 2 0 0 0 0 0 0 0 0 0 0	ONE +/- 38 40 38 40 42 2 2 -2 0	FT% Dead 1st FG% 3PT% FT% 2 nd FG% 3PT% FT% 3 rd FG% 3PT% FT%	6-9 Ball Rebo 7-20 3-9 7-7 7-18 3-9 8-9 6-17 5-9 0-2 6-15 3-7 2-4	66.7% punds: 2, 2 ariod 35.0% 33.3% 100% 38.9% 33.3% 88.9% 35.3% 55.6% 0% 40.0% 42.9% 50%
NO 30 2 4 23 43 55 34 20 8	als nsas - 83 Name Maryam Dauda Samara Spencer Saylor Polfenbager Carly Keats Makayla Daniels Emrie Ellis Jenna Lawrence Karley Johnson Bea Franklin Cristina Sánchez Cerquei m	G G G G	Min 33:49 37:37 35:01 40:00 34:45 05:09 03:38 05:15 02:23	FG M-A 2-10 4-15 5-12 7-16 7-15 0-0 0-1 1-1 0-0 0-0 0-0	4 (1-1) 3P M-A 0-0 2-6 4-6 2-10 5-10 0-0 0-1 1-1 0-0 0-0 0-0	FT M-J 4-4 5-5 1-2 0-0 0-0 0-0 0-0 0-0 0-0		28 0 0R 0R 0R 0R 0R 0R 0 1 5 0 0 0 0 0 0 0 1 0 0 1 0 0 1 0 0 1 0 0 1 1 0 1 1 0 1 1 0 1 1 0 1 1 0 1 1 0 1 1 0 1 1 0 1 1 0 1 1 0 1 1	und: 10 11 11 12 13 17 10 10 10 11 00 11 00 11 00 11 00 11 00 11 00 11 00 11 00 11 00 11 00 11 00 11 10 10	FOL PF 2 1 3 2 3 0 0 0 0 1	43 Is TF 2 8 6 15 1 15 0 16 0 0 0 0 0 0 0 0 0 0	Ass Ass 1 4 4 2 3 0 0 0 0 0 0 1 1 1 1 1 1 1 1 1 1 1 1 1	20 echr 2 3 2 3 2 1 1 1 0 0 1 1 1 0 0 1 1	ST ST 4 1 1 5 0 0 0 0 0 12	Fou Bla BS 2 0 0 0 1 0 0 0 1 0 0 0 1 1	Is::N DCks BA 0 1 2 0 0 0 0 0 0 0 0 0 0 0 0 0	ONE +/- 38 40 38 40 42 2 2 -2 0 0	Shootin 1st FG% 3PT% FT% 2nd FG% 3PT% FT% 3rd FG% 3PT% FT% 4th FG% 3PT%	6-9 Ball Rebo 7-20 3-9 7-7 7-18 3-9 8-9 6-17 5-9 0-2 6-15 3-7	66.7% punds: 2, 2 ariod 35.0% 33.3% 100% 38.9% 33.3% 88.9% 35.3% 55.6% 0% 40.0% 42.9%

Official Basketball Box Score - Final

	UGA	ARK			La marca						
Biggest lead	ct	th	Points from	UGA	ARK	Perio	bd b	y Pe	riod	Sco	oring
	- (/	44 (4 th 6:06)	Turnovers	8	21		1st	2nd	3rd	4th	TOT
Best Scoring Run	5(4 th 3:14)	12(3rd 4:08)	Paint	12	24						
Lead Changes		0	Second Chance	12	17	UGA	9	9	11	14	43
Times Tied		0	Fast Breaks	9	19	ARK	~	25	47	47	83
Time with Lead	00:00	39:03	Bench	14	5	ARK	24	25	17	17	03

NONE /

1

NC	744.	A	F				A 01/14	rka /24 C	asketba INSAS oleman I-24 Wor	at A	Alat eum, 1	oam Tusca	a			Ificial	o. 160	hool M	:Connell. Natas	Game D Atten	ime: 2:00 i uration: 1: dance: 2,4
Irkan	1sas - 77		Re	cord: 14	I-5 (2-2))										mola	5. MIC	nger w	-Connell, realas	ina Gamy,	Telesa Siu
				FG	3P	FT	R	lebo	ounds	s Fo	ouls	TP	AS	то	ST	Blo	cks	+/-		ing By P	eriod
NO.	Name		Min	M-A	M-A	M-A	0	RD	R TOT	PF	FD		~0		51	BS	BA	+ /-	1 st FG%	8-26	30.89
30	Maryam Dauda	F	40:00	3-7	0-0	2-4	7	' 5	5 12	0	3	8	5	3	2	10	1	18	3PT%	2-11	18.29
2	Samara Spencer	G	39:24	11-29	2-7	7-8	2	2 1	2 14	3	7	31	3	7	2	0	2	18	FT%	2-3	66.79
4	Saylor Poffenbarger	G	34:31	4-12	1-5	0-0	5	5 9	9 14	3	2	9	0	2	1	1	0	13	2nd FG%	4-18	22.29
23	Carly Keats	G	34:30	3-9	0-5	1-1	0) 1	1	1	1	7	0	1	0	0	0	22	3PT%	0-5	0.09
43	Makayla Daniels	G	25:44	6-10	3-5	1-1	2	2 1	3	4	2	16	0	0	0	0	0	-2	FT%	2-4	509
20	Karley Johnson		20:31	1-4	0-2	1-2	2	2 () 2	3	3	3	0	0	0	0	0	16	ard FG%	10-18	55.69
34	Jenna Lawrence		05:20	1-1	0-0	1-2	1	3	3 4	0	1	3	0	0	0	0	0	5	3PT%	2-6	33.3%
Tean	n						2	2 () 2			0		0					FT%	2-4	50%
Tota	ls			29-72	6-24	13-1	8 2	13	1 52	14	l 19	77	8	13	5	11	3	18	4th FG%	7-10	70.09
	-			-				-	-	-	-		т.	ochr	ical	Foul	ov:NI	ONF	3PT%		100.09
														sciiii	iicai	Foul	5	ONE	JF 1 /0	2-2	
																			ET%	7-7	100%
																			FT%	7-7	
																			FT% GM FG% 3PT%	29-72	40.39
																			GM FG%		40.3% 25.0%
																			GM FG% 3PT% FT%	29-72 6-24 13-18	40.3% 25.0% 72.2%
laba	ıma - 59		Re	cord: 15	i-4 (2-2))													GM FG% 3PT% FT%	29-72 6-24 13-18	100% 40.3% 25.0% 72.2% ounds: 4,
laba	ıma - 59		Re	cord: 15	i-4 (2-2) 3P) FT	Re	bou	inds	Fou	ıls		45	10	CT	Bloc	cks	. (GM FG% 3PT% FT% Dead	29-72 6-24 13-18	40.3% 25.0% 72.2% ounds: 4,
	ima - 59 Name		Re				Rei		Inds TOT		JIS FD	ТР	AS	то	ST	Bloo	cks BA	+/-	GM FG% 3PT% FT% Dead	29-72 6-24 13-18 1 Ball Reb	40.3% 25.0% 72.2% ounds: 4,
		F		FG	3P	FT						TP 5	AS	TO	ST			+/- -7	GM FG% 3PT% FT% Dead	29-72 6-24 13-18 d Ball Reb	40.39 25.09 72.29 ounds: 4, eriod 62.59
NO.	Name	F	Min	FG M-A	3P M-A	FT M-A	OR	DR	тот	PF	FD		-	-	-	BS	ва		GM FG% 3PT% FT% Dead Shoot 1 st FG%	29-72 6-24 13-18 I Ball Reb ing By P 10-16	40.39 25.09 72.29 ounds: 4, eeriod 62.59 100.09
NO. 21	. Name Essence Cody		Min 22:33	FG M-A 2-9	3P M-A 1-3	FT M-A 0-0	OR 3	DR 3	тот 6	PF 5	FD 0	5	0	1	0	BS 1	ВА З	-7	GM FG% 3PT% FT% Deac Shoot 1 st FG% 3PT%	29-72 6-24 13-18 d Ball Reb ing By P 10-16 3-3	40.39 25.09 72.29 ounds: 4, eriod 62.59 100.09 33.39
NO. 21 0	Name Essence Cody Loyal McQueen	G	Min 22:33 26:37	FG M-A 2-9 3-6	3P M-A 1-3 0-0	FT M-A 0-0 1-1	0R 3 0	DR 3	тот 6 1	PF 5 2	FD 0 2	5 7	0 4	1 3	0	вs 1 0	ва 3 1	-7 -11	GM FG% 3PT% FT% Deac Shoot 1 st FG% 3PT% FT%	29-72 6-24 13-18 d Ball Reb ing By P 10-16 3-3 1-3 3-15	40.39 25.09 72.29 rounds: 4, 62.59 100.09 33.39 20.09
NO. 21 0 3	Name Essence Cody Loyal McQueen Sarah Ashlee Barker	G	Min 22:33 26:37 36:29	FG M-A 2-9 3-6 8-15	3P M-A 1-3 0-0 1-3	FT M-A 0-0 1-1 1-3	OR 3 0 2	DR 3 1	тот 6 1 3	PF 5 2 2	FD 0 2 8	5 7 18	0 4 1	1 3 1	0 0 1	BS 1 0 0	BA 3 1	-7 -11 -17	GM FG% 3PT% FT% Dead Shoot 1 st FG% 3PT% FT% 2 nd FG%	29-72 6-24 13-18 d Ball Reb ing By P 10-16 3-3 1-3 3-15	40.39 25.09 72.29 iounds: 4, 62.59 100.09 33.39 20.09 25.09
NO. 21 0 3 23	Name Essence Cody Loyal McQueen Sarah Ashlee Barker Jessica Timmons	G G	Min 22:33 26:37 36:29 28:57	FG M-A 2-9 3-6 8-15 5-16	3P M-A 1-3 0-0 1-3 2-5	FT M-A 0-0 1-1 1-3 1-2	OR 3 0 2 1	DR 3 1 1 3	тот 6 1 3 4	PF 5 2 2 2	FD 0 2 8 1	5 7 18 13	0 4 1 1	1 3 1 3	0 0 1 2	BS 1 0 0	BA 3 1 1 2	-7 -11 -17 -15	GM FG% 3PT% FT% Deac Shoot 1 st FG% 3PT% FT% 2 nd FG% 3PT%	29-72 6-24 13-18 d Ball Reb 10-16 3-3 1-3 3-15 2-8	40.39 25.09 72.29 ounds: 4, 62.59 100.09 33.39 20.09 25.09 09
NO. 21 0 3 23 32	Name Essence Cody Loyal McQueen Sarah Ashlee Barker Jessica Timmons Aaliyah Nye Karly Weathers	G G	Min 22:33 26:37 36:29 28:57 37:31	FG M-A 2-9 3-6 8-15 5-16 2-6	3P M-A 1-3 0-0 1-3 2-5 1-4	FT M-A 0-0 1-1 1-3 1-2 0-1	OR 3 0 2 1 0	DR 3 1 1 3 7	TOT 6 1 3 4 7	PF 5 2 2 2 4	FD 0 2 8 1 2	5 7 18 13 5	0 4 1 1 1	1 3 1 3 1	0 0 1 2 2	BS 1 0 0 0 1	BA 3 1 1 2 0	-7 -11 -17 -15 -18	GM FG% 3PT% FT% Deac Shool 1 st FG% 3PT% FT% 3PT% FT% 3 rd FG%	29-72 6-24 13-18 d Ball Reb 10-16 3-3 1-3 3-15 2-8 0-0 6-17	40.39 25.09 72.29 iounds: 4, 62.59 100.09 33.39 20.09 25.09 09 35.39
NO. 21 0 3 23 32 22	Name Essence Cody Loyal McQueen Sarah Ashlee Barker Jessica Timmons Aaliyah Nye	G G	Min 22:33 26:37 36:29 28:57 37:31 19:27	FG M-A 2-9 3-6 8-15 5-16 2-6 1-3	3P M-A 1-3 0-0 1-3 2-5 1-4 1-2	FT M-A 0-0 1-1 1-3 1-2 0-1 0-0	OR 3 0 2 1 0 0	DR 3 1 1 3 7 3	тот 6 1 3 4 7 3	PF 5 2 2 2 4 1	FD 0 2 8 1 2 0	5 7 18 13 5 3	0 4 1 1 1 3	1 3 1 3 1 0	0 0 1 2 2 0	BS 1 0 0 0 1 0	BA 3 1 1 2 0 0	-7 -11 -17 -15 -18 2	GM FG% 3PT% FT% Deac Shool 1 st FG% 3PT% FT% 3 rd FG% 3PT%	29-72 6-24 13-18 d Ball Reb 10-16 3-3 1-3 3-15 2-8 0-0 6-17 2-5	40.39 25.09 72.29 iounds: 4, 62.59 100.09 33.39 20.09 25.09 09 35.39 40.09
NO. 21 0 3 23 32 22 13 51	Name Essence Cody Loyal McQueen Sarah Ashlee Barker Jessica Timmons Aaliyah Nye Karly Weathers JeAnna Cunningham Del'Janae Williams	G G	Min 22:33 26:37 36:29 28:57 37:31 19:27 09:16 11:49	FG M-A 2-9 3-6 8-15 5-16 2-6 1-3 1-3 2-3	3P M-A 1-3 0-0 1-3 2-5 1-4 1-2 0-0	FT M-A 0-0 1-1 1-3 1-2 0-1 0-0 0-0 0-0 0-0	OR 3 0 2 1 0 0 0 0 2	DR 3 1 3 7 3 3 3	TOT 6 1 3 4 7 3 3	PF 5 2 2 2 4 1 2 1	FD 0 2 8 1 2 0 0 0	5 7 18 13 5 3 2 6	0 4 1 1 3 0 1	1 3 1 3 1 0 3	0 0 1 2 2 0 0 0 1	BS 1 0 0 1 0 1 0 1 0	BA 3 1 1 2 0 0 1	-7 -11 -17 -15 -18 2 0 -14	GM FG% 3PT% FT% Deac 5hoot 1 st FG% 3PT% FT% 3 rd FG% 3PT% FT%	29-72 6-24 13-18 d Ball Reb 10-16 3-3 1-3 3-15 2-8 0-0 6-17 2-5 1-2	40.39 25.09 72.29 ounds: 4, 62.59 100.09 33.39 20.09 25.09 09 35.39 40.09 509
NO. 21 0 32 22 13 51 31	Name Essence Cody Loyal McQueen Sarah Ashlee Barker Jessica Timmons Aaliyah Nye Karly Weathers JeAnna Cunningham Def Janae Williams Def Janae Williams	G G	Min 22:33 26:37 36:29 28:57 37:31 19:27 09:16 11:49 03:53	FG M-A 2-9 3-6 8-15 5-16 2-6 1-3 1-3	3P M-A 1-3 0-0 1-3 2-5 1-4 1-2 0-0 2-3 0-0	FT M-A 0-0 1-1 1-3 1-2 0-1 0-0 0-0 0-0 0-0 0-0	OR 3 0 2 1 0 0 0 2 0	DR 3 1 3 7 3 3 0 0 0	TOT 6 1 3 4 7 3 3 2	PF 5 2 2 2 4 1 2 1 0	FD 0 2 8 1 2 0 0 1 1	5 7 18 13 5 3 2 6 0	0 4 1 1 1 3 0 1 0	1 3 1 3 1 0 3 2 1	0 0 1 2 2 0 0 0 1 0	BS 1 0 0 1 0 1 0 1 0 0	BA 3 1 1 2 0 0 1 0 1 0	-7 -11 -17 -15 -18 2 0 -14 -3	GM FG% 3PT% FT% Deac Shoot 1st FG% 3PT% FT% 2nd FG% 3PT% FT% 3rd FG% 3PT% FT% 4th FG%	29-72 6-24 13-18 d Ball Reb 10-16 3-3 1-3 3-15 2-8 0-0 6-17 2-5 1-2 5-17	40.39 25.09 72.29 ounds: 4, 62.59 100.09 33.39 20.09 25.09 09 35.39 40.09 509 29.49
NO. 21 0 3 23 32 22 13 51 31 42	Name Essence Cody Loyal McQueen Sarah Ashlee Barker Jessica Timmons Aaliyah Nye Karty Weathers JeAnna Cunningham Def Janae Williams Naomi Jones Meg Newman	G G	Min 22:33 26:37 36:29 28:57 37:31 19:27 09:16 11:49	FG M-A 2-9 3-6 8-15 5-16 2-6 1-3 1-3 2-3 0-2	3P M-A 1-3 0-0 1-3 2-5 1-4 1-2 0-0 2-3	FT M-A 0-0 1-1 1-3 1-2 0-1 0-0 0-0 0-0 0-0	OR 3 0 2 1 0 0 0 2 0 0 1	DR 3 1 1 3 7 3 3 3 0 0 0 0 0 0	TOT 6 1 3 4 7 3 3 2 0 1	PF 5 2 2 2 4 1 2 1	FD 0 2 8 1 2 0 0 1 0 1 0	5 7 18 13 5 3 2 6	0 4 1 1 3 0 1	1 3 1 3 1 0 3 2	0 0 1 2 2 0 0 0 1	BS 1 0 0 1 0 1 0 1 0	BA 3 1 1 2 0 0 0 1 0	-7 -11 -17 -15 -18 2 0 -14	GM FG% 3PT% FT% Deat Shool 1st FG% 3PT% FT% 2nd FG% 3PT% FT% 3rd FG% 3PT% 4 th FG% 3PT%	29-72 6-24 13-18 d Ball Reb 10-16 3-3 1-3 3-15 2-8 0-0 6-17 2-5 1-2 5-17 1-4	40.39 25.09 72.29 ounds: 4, 62.59 100.09 33.39 20.09 25.09 35.39 40.09 509 29.49 25.09
NO. 21 0 3 23 32 22 13 51 31 42 Tear	Name Essence Cody Loyal McQueen Sarah Ashlee Barker Jessica Timmons Aaliyah Nye Kariy Weathers JeAnna Cunningham DefJanae Williams Naomi Jones Meg Newman m	G G	Min 22:33 26:37 36:29 28:57 37:31 19:27 09:16 11:49 03:53	FG M-A 2-9 3-6 8-15 5-16 2-6 1-3 1-3 2-3 0-2 0-2	3P M-A 1-3 0-0 1-3 2-5 1-4 1-2 0-0 2-3 0-0 0-0 0-0	FT M-A 0-0 1-1 1-3 1-2 0-1 0-0 0-0 0-0 0-0 0-0 0-0 0-0	OR 3 0 2 1 0 0 2 0 2 0 1 3	DR 3 1 1 3 7 3 3 0 0 0 0 2	TOT 6 1 3 4 7 3 3 2 0 1 5	PF 5 2 2 4 1 2 1 0 0	FD 0 2 8 1 2 0 0 1 0 0 0	5 7 18 13 5 3 2 6 0 0 0 0	0 4 1 1 3 0 1 0 0	1 3 1 3 1 0 3 2 1 0 0 0	0 0 1 2 2 0 0 0 1 0 0	BS 1 0 0 1 0 1 0 0 0 0	BA 3 1 2 0 0 1 0 1 2	-7 -11 -17 -15 -18 2 0 -14 -3 -7	GM FG% 3PT% FT% Deac \$hoot 1st FG% 3PT% FT% 2nd FG% 3PT% FT% 3rd FG% 3PT% FT%	29-72 6-24 13-18 d Ball Reb 10-16 3-3 1-3 3-15 2-8 0-0 6-17 2-5 1-2 5-17 1-4 1-2	40.33 25.03 72.23 ounds: 4, 62.53 100.03 33.39 20.09 25.09 35.39 40.09 503 29.49 503 29.49 503
NO. 21 0 3 23 32 22 13 51 31 42	Name Essence Cody Loyal McQueen Sarah Ashlee Barker Jessica Timmons Aaliyah Nye Kariy Weathers JeAnna Cunningham DefJanae Williams Naomi Jones Meg Newman m	G G	Min 22:33 26:37 36:29 28:57 37:31 19:27 09:16 11:49 03:53	FG M-A 2-9 3-6 8-15 5-16 2-6 1-3 1-3 2-3 0-2	3P M-A 1-3 0-0 1-3 2-5 1-4 1-2 0-0 2-3 0-0 0-0 0-0	FT M-A 0-0 1-1 1-3 1-2 0-1 0-0 0-0 0-0 0-0 0-0	OR 3 0 2 1 0 0 2 0 2 0 1 3	DR 3 1 1 3 7 3 3 3 0 0 0 0 0 0	TOT 6 1 3 4 7 3 3 2 0 1	PF 5 2 2 4 1 2 1 0 0	FD 0 2 8 1 2 0 0 1 0 1 0	5 7 18 13 5 3 2 6 0 0	0 4 1 1 3 0 1 0 0 0	1 3 1 3 1 0 3 2 1 0 0 0 15	0 0 1 2 2 0 0 0 1 0 0 0	BS 1 0 0 1 0 1 0 0 0 3	BA 3 1 1 2 0 0 1 0 1 2 11 2 11 12 11 12 11 12 10 11 10 11 10 11 10 11 10 10	-7 -11 -17 -15 -18 2 0 -14 -3 -7 -7	GM FG% 3PT% FT% Deac 5hoot 1st FG% 3PT% FT% 3rd FG% 3PT% FT% 4th FG% 3PT% FT% GM FG%	29-72 6-24 13-18 1 Ball Reb 10-16 3-3 1-3 3-15 2-8 0-0 6-17 2-5 1-2 5-17 1-4 1-2 24-65	40.39 25.09 72.29 iounds: 4, 62.59 100.09 33.39 20.09 25.09 09 35.39 40.09 509 29.49 25.09 509 36.99
NO. 21 0 3 23 32 22 13 51 31 42 Tear	Name Essence Cody Loyal McQueen Sarah Ashlee Barker Jessica Timmons Aaliyah Nye Kariy Weathers JeAnna Cunningham DefJanae Williams Naomi Jones Meg Newman m	G G	Min 22:33 26:37 36:29 28:57 37:31 19:27 09:16 11:49 03:53	FG M-A 2-9 3-6 8-15 5-16 2-6 1-3 1-3 2-3 0-2 0-2	3P M-A 1-3 0-0 1-3 2-5 1-4 1-2 0-0 2-3 0-0 0-0 0-0	FT M-A 0-0 1-1 1-3 1-2 0-1 0-0 0-0 0-0 0-0 0-0 0-0 0-0	OR 3 0 2 1 0 0 2 0 2 0 1 3	DR 3 1 1 3 7 3 3 0 0 0 0 2	TOT 6 1 3 4 7 3 3 2 0 1 5	PF 5 2 2 4 1 2 1 0 0	FD 0 2 8 1 2 0 0 1 0 0 0	5 7 18 13 5 3 2 6 0 0 0 0	0 4 1 1 3 0 1 0 0 0	1 3 1 3 1 0 3 2 1 0 0 0 15	0 0 1 2 2 0 0 0 1 0 0 0	BS 1 0 0 1 0 1 0 0 0 3	BA 3 1 1 2 0 0 1 0 1 2 11 2 11 12 11 12 11 12 10 11 10 11 10 11 10 11 10 10	-7 -11 -17 -15 -18 2 0 -14 -3 -7	GM FG% 3PT% FT% Deac \$hoot 1st FG% 3PT% FT% 2nd FG% 3PT% FT% 3rd FG% 3PT% FT%	29-72 6-24 13-18 d Ball Reb 10-16 3-3 1-3 3-15 2-8 0-0 6-17 2-5 1-2 5-17 1-4 1-2	40.33 25.03 72.23 ounds: 4, 62.53 100.03 33.39 20.09 25.09 35.39 40.09 503 29.49 503 29.49 503

	ARK	ALA									
	Ank	ALA	Points from	ARK	ALA	Perio	ما الم	De	اد د اد	Car	a nina an
Biggest lead	20 (4th 0.58)	11 (1st 3:27)				Perio					
	- ()	/	runovers	22	9		1st	2nd	3rd	4th	TOT
Best Scoring Run	15(3 rd 7:07)	11(1 st 6:33)	Paint	40	24						
Lead Changes	:	3	Second Chance	7	4	ARK	20	10	24	23	77
Times Tied		1	Fast Breaks	9	10	ALA	0.4	8	15	12	59
Time with Lead	20:30	18:42	Bench	6	11	ALA	24	•	15	12	59

end	me: 1:00 PM iration: 1:45 lance: 3,993 elica SUffren			ZAA IISTA					М	issis 1/11/2	Baske Sipp Bud W 23-24 V	i St Valtor	Arena,	rkan Fayett	sas		Officia	als: De	e Kani	tner, Fa	tou Cissoko-Ste	Game Du Attend	me: 8:00 F iration: 1: fance: 2,6: enda Panto
	and and		Missi	ssippi St 66		Re	FG	1-4 (1-2) 3P	FT	D - 1	ound		Fouls	1			1	DL			01		
	eriod			Name		Min	FG M-A	M-A	FT M-A		OUNO DR TO		FOUIS PF FE	TP	AS	то	ST	Blo	BA	+/-	1 st FG%	ng By Po 8-23	34.8%
5	20.0%		5	Erynn Barnum	F		2-10	0-4	0-0	-	1 2		0 0	4	1	2	0	1	1	13	3PT%	0-23	0.0%
	33.3% 100%		4	Jessika Carter	C	32:10	2-10 9-16	0-4	4-4	· ·	13 1			22	•	2			1	5	3P1% FT%	0-0	0.0%
			4	Jerkaila Jordan	G	34:16	8-18	1-2	4-4 0-0		4 5		4 3 1 2	17	3	1	0	2	3	-2	2 nd FG%		
6	25.0%		2	Lauren Park-Lane	G	38:04	5-10	0-0	1-2		4 : 5 5		3 1	11	7	1	0	2	0	-2		8-18	44.4%
8	33.3%		21	Debreasha Powe	G	32:17	2-7	1-5	1-2		67	-	1 2	6	0	1	1	0	0	3	3PT%	1-3	33.3%
)	0%		21	Darrione Rogers	G	20:21	0-3	0-3	2-2	0			2 2	2	2	1	0	0	0	-3	FT%	1-1	100%
7	29.4%		-								1 2			2	2		0		1		3rd FG%	6-18	33.3%
	20.0%			Mjracle Sheppard Quanirah Montague		14:54 05:14	1-2	0-0	0-0	-	1 2		4 0 1 0	2	1	0	0	0	1	-2 -2	3PT%	1-5	20.0%
	0%					02:00	0-0	0-0	0-0		0 0		0 0	0	0	0	0	0	0		FT%	2-2	100%
6	31.3%			Jasmine Brown-Hagger		02.00	0-0	0-0	0-0				0 0	0	0	1	U	U	U	-2	4 th FG%	6-14	42.9%
	0.0%		Tear					1						-							3PT%	0-1	0.0%
	80%		Tota	lls			28-73	2-14	8-10	15 :	35 5	0	16 10	66	14	11	4	6	7	3	FT%	5-7	71.4%
4	26.6%																						
4															- 10	echr	nical	Foul	s::N	ONE	GM FG%	28-73	38.4%
	21.4%														10	echr	nical	Foul	s::N	ONE	3PT%	2-14	14.3%
i.	21.4% 66.7%														10	echr	nical	Foul	s::N	ONE			38.4% 14.3% 80.0%
															10	echr	nical	Foul	s::N	ONE	3PT% FT%	2-14	14.3% 80.0%
	66.7%		Arkar	nsas - 63		Re		3-5 (1-2)		_	-				10	echr	nical		-	ONE	3PT% FT% Dead	2-14 8-10 Ball Rebo	14.3% 80.0% ounds: 2,
ebo	66.7%						FG	3P	FT		boun		Foul	TP	AS		st	Bloc	cks		3PT% FT% Dead	2-14 8-10 Ball Rebo	14.3% 80.0% ounds: 2,
ebo	66.7% ounds: 2, 2	Í	NO.	Name		Min	FG M-A	3P M-A	M-A	OR	DR T	тот	PFF	TP	AS	то	ST	Bloo	cks BA	+/-	3PT% FT% Dead Shootin 1 st FG%	2-14 8-10 Ball Rebo ng By Po 5-18	14.3% 80.0% bunds: 2, eriod 27.8%
ebo Pe	66.7% ounds: 2, 2	Í	NO. 30	Name Maryam Dauda	F	Min 37:35	FG M-A 6-10	3P M-A 0-4	м-а 5-5	OR 2	DR T	тот 13	PF F	TP 17	AS 2	то 3	ST	Bloc BS 3	cks BA	+/-	3PT% FT% Dead Shootii 1 st FG% 3PT%	2-14 8-10 Ball Rebo ng By Po 5-18 3-14	14.3% 80.0% ounds: 2, eriod 27.8% 21.4%
ebo Pe	66.7% ounds: 2, 2 eriod 35.0%	ŕ	NO. 30 2	Name Maryam Dauda Samara Spencer	G	Min 37:35 38:45	FG M-A 6-10 5-20	3P M-A 0-4 1-7	M-A 5-5 2-2	оя 2 1	DR T 11 3	тот 13 4	PF F	17 13	AS 2 6	TO 3 2	ST	Bloc BS 3 0	Cks BA 0 4	+/- 0 -1	3PT% FT% Dead Shootin 1 st FG% 3PT% FT%	2-14 8-10 Ball Rebo ng By Po 5-18	14.3% 80.0% ounds: 2, eriod 27.8% 21.4%
ebo Pe	66.7% punds: 2, 2 ariod 35.0% 33.3% 100%	ŕ	NO. 30 2 4	Name Maryam Dauda Samara Spencer Saylor Poffenbarger	G	Min 37:35 38:45 40:00	FG M-A 6-10 5-20 3-13	3P M-A 0-4 1-7 3-9	M-A 5-5 2-2 0-0	OR 2 1 2	DR T 11 3 5	тот 13 4 7	PF F 2 4 0 6	17 13 9	AS 2	TO 3 2 1	ST 1 0	Bloc BS 3 0 2	cks BA 0 4	+/- 0 -1 -3	3PT% FT% Dead Shootii 1 st FG% 3PT%	2-14 8-10 Ball Rebo ng By Po 5-18 3-14	14.3% 80.0% ounds: 2, eriod 27.8% 21.4% 0%
ebo Pe D	66.7% ounds: 2, 2 ariod 35.0% 33.3% 100% 38.9%	ŕ	NO. 30 2 4 23	Name Maryam Dauda Samara Spencer Saylor Poffenbarger Carly Keats	G G	Min 37:35 38:45 40:00 36:53	FG M-A 6-10 5-20 3-13 4-11	3P M-A 0-4 1-7 3-9 3-8	M-A 5-5 2-2 0-0 1-1	OR 2 1 2 0	DR T 11 3 5 0	тот 13 4 7 0	PF F 2 4 0 6 0 0 4 2	17 17 13 9 12	AS 2 6	TO 3 2 1 3	ST 1 0 1 0	Bloc BS 3 0	Cks BA 0 4 1	+/- 0 -1 -3 -4	3PT% FT% Dead Shootin 1 st FG% 3PT% FT%	2-14 8-10 Ball Rebo 5-18 3-14 0-0	14.3% 80.0% ounds: 2, eriod 27.8% 21.4% 0% 15.8%
ebo rPe D	66.7% ounds: 2, 2 ariod 35.0% 33.3% 100% 38.9% 33.3%		NO. 30 2 4 23 43	Name Maryam Dauda Samara Spencer Saylor Poffenbarger Carly Keats Makayla Daniels	G	Min 37:35 38:45 40:00 36:53 37:51	FG M-A 6-10 5-20 3-13 4-11 1-10	3P M-A 0-4 1-7 3-9 3-8 1-7	M-A 5-5 2-2 0-0 1-1 3-4	0R 2 1 2 0 2	DR T 11 3 5 0 4	тот 13 4 7 0 6	PF F 2 4 0 6 4 2 2 4	17 13 9 12 6	AS 2 6 3 1	TO 3 2 1 3 0	ST 1 0 1 0 2	Bloc BS 3 0 2 0 1	cks BA 0 4 1 1 0	+/- 0 -1 -3 -4 -12	3PT% FT% Dead Shootin 1 st FG% 3PT% FT% 2 nd FG%	2-14 8-10 Ball Rebo 5-18 3-14 0-0 3-19	14.39 80.09 ounds: 2, eriod 27.89 21.49 09 15.89 23.19
Pebo Pebo B B	66.7% punds: 2, 2 ariod 35.0% 33.3% 100% 38.9% 33.3% 88.9%		NO. 30 2 4 23 43 55	Name Maryam Dauda Samara Spencer Saylor Poffenbarger Carly Keats Makayla Daniels Emrie Ellis	G G	Min 37:35 38:45 40:00 36:53 37:51 02:25	FG M-A 6-10 5-20 3-13 4-11 1-10 0-1	3P M-A 0-4 1-7 3-9 3-8 1-7 0-0	M-A 5-5 2-2 0-0 1-1 3-4 0-0	0R 2 1 2 0 2 0 2 0	DR T 11 3 5 0 4 1	тот 13 4 7 0 6 1	PF F 2 4 0 6 0 0 4 2 2 4 2 0	17 13 9 12 6 0	AS 2 6 3 1 1 0	TO 3 2 1 3 0 0	ST 1 0 1 2 0	Bloc BS 3 0 2 0 1 0	cks BA 0 4 1 1 0 0	+/- 0 -1 -3 -4 -12 -3	3PT% FT% Dead Shootii 1 st FG% 3PT% FT% 2 nd FG% 3PT%	2-14 8-10 Ball Rebo 5-18 3-14 0-0 3-19 3-13	14.3% 80.0% ounds: 2, eriod
r Pe	66.7% punds: 2, 2 afiod 35.0% 33.3% 100% 38.9% 33.3% 88.9% 35.3%		NO. 30 2 4 23 43 55 34	Name Maryam Dauda Samara Spencer Saylor Poffenbarger Carly Keats Makayla Daniels Emrie Ellis Jenna Lawrence	G G	Min 37:35 38:45 40:00 36:53 37:51	FG M-A 6-10 5-20 3-13 4-11 1-10	3P M-A 0-4 1-7 3-9 3-8 1-7	M-A 5-5 2-2 0-0 1-1 3-4	OR 2 1 2 0 2 0 1	DR T 11 3 5 0 4 1 1	TOT 13 4 7 0 6 1 2	PF F 2 4 0 6 4 2 2 4	17 13 9 12 6 0 6	AS 2 6 3 1	TO 3 2 1 3 0 0 0	ST 1 0 1 0 2	Bloc BS 3 0 2 0 1	cks BA 0 4 1 1 0	+/- 0 -1 -3 -4 -12	3PT% FT% Dead Shootii 1 st FG% 3PT% FT% 2 nd FG% 3PT% FT%	2-14 8-10 Ball Rebo 5-18 3-14 0-0 3-19 3-13 0-0	14.39 80.09 bunds: 2, eriod 27.89 21.49 09 15.89 23.19 09 47.19
r Pe	66.7% punds: 2, 2 eriod 35.0% 33.3% 100% 38.9% 33.3% 88.9% 35.3% 55.6%		NO. 30 2 4 23 43 55	Name Maryam Dauda Samara Spencer Saylor Poffenbarger Carly Keats Makayla Daniels Emrie Ellis Jenna Lawrence	G G	Min 37:35 38:45 40:00 36:53 37:51 02:25	FG M-A 6-10 5-20 3-13 4-11 1-10 0-1	3P M-A 0-4 1-7 3-9 3-8 1-7 0-0	M-A 5-5 2-2 0-0 1-1 3-4 0-0	0R 2 1 2 0 2 0 2 0	DR T 11 3 5 0 4 1 1	тот 13 4 7 0 6 1	PF F 2 4 0 6 0 0 4 2 2 4 2 0	17 13 9 12 6 0 6 0 6	AS 2 6 3 1 1 0	TO 3 2 1 3 0 0	ST 1 0 1 2 0	Bloc BS 3 0 2 0 1 0	cks BA 0 4 1 1 0 0	+/- 0 -1 -3 -4 -12 -3	3PT% FT% Dead Shootii 1 st FG% 3PT% FT% 2 nd FG% 3PT% FT% 3 rd FG%	2-14 8-10 Ball Rebo 5-18 3-14 0-0 3-19 3-13 0-0 8-17	14.39 80.09 bunds: 2, eriod 27.89 21.49 09 15.89 23.19 09 47.19 50.09
ebo Pebo D B B B B B B B B B B B B B B B B B B	66.7% punds: 2, 2 ariod 35.0% 33.3% 100% 38.9% 33.3% 88.9% 35.3% 55.6% 0%		NO. 30 2 4 23 43 55 34	Name Maryam Dauda Samara Spencer Saylor Poffenbarger Carly Keats Makayla Daniels Emrie Ellis Jenna Lawrence n	G G	Min 37:35 38:45 40:00 36:53 37:51 02:25 06:31	FG M-A 6-10 5-20 3-13 4-11 1-10 0-1	3P M-A 0-4 1-7 3-9 3-8 1-7 0-0	M-A 5-5 2-2 0-0 1-1 3-4 0-0	OR 2 1 2 0 2 0 1 2 0 1 2	DR T 11 3 5 0 4 1 1 2	TOT 13 4 7 0 6 1 2	PF F 2 4 0 6 0 0 4 2 2 4 2 0	17 13 9 12 6 0 6 0 6	AS 2 6 3 1 1 0	TO 3 2 1 3 0 0 0	ST 1 0 1 2 0	Bloc BS 3 0 2 0 1 0	cks BA 0 4 1 1 0 0	+/- 0 -1 -3 -4 -12 -3	3PT% FT% Dead 1st FG% 3PT% FT% 2 nd FG% 3PT% 3 rd FG% 3PT%	2-14 8-10 Ball Rebo 5-18 3-14 0-0 3-19 3-13 0-0 8-17 4-8	14.39 80.09 punds: 2, 27.89 21.49 09 15.89 23.19 09 47.19 50.09 85.79
ebo 7 Pe 0 8 9 9 7 9 5	66.7% punds: 2, 2 ariod 35.0% 33.3% 100% 38.9% 33.3% 88.9% 35.3% 55.6% 0% 40.0%		NO. 30 2 4 23 43 55 34 Tear	Name Maryam Dauda Samara Spencer Saylor Poffenbarger Carly Keats Makayla Daniels Emrie Ellis Jenna Lawrence n	G G	Min 37:35 38:45 40:00 36:53 37:51 02:25 06:31	FG M-A 6-10 5-20 3-13 4-11 1-10 0-1 2-3	3P M-A 0-4 1-7 3-9 3-8 1-7 0-0 2-3	M-A 5-5 2-2 0-0 1-1 3-4 0-0 0-0	OR 2 1 2 0 2 0 1 2 0 1 2	DR T 11 3 5 0 4 1 1 2	TOT 13 4 7 0 6 1 2 4	PF F 2 4 0 6 0 0 4 2 2 4 2 0 0 0 0 0	17 13 9 12 6 0 6 0 6	AS 2 6 3 1 1 0 1 1 1 1	TO 3 2 1 3 0 0 0 0 9	ST 1 0 1 0 2 0 0 0	Bloc BS 3 0 2 0 1 0 1 7	Cks BA 0 4 1 1 0 0 0 0	+/- 0 -1 -3 -4 -12 -3 8 -3	3PT% FT% Dead 1st FG% 3PT% FT% 2 nd FG% 3PT% FT% 3 rd FG% 3PT% FT%	2-14 8-10 Ball Rebo 5-18 3-14 0-0 3-19 3-13 0-0 8-17 4-8 6-7	14.39 80.09 punds: 2, 27.89 21.49 09 15.89 23.19 09 47.19 50.09 85.79 35.79
ebo 7 Pe 0 9 9 7 9 7 9	66.7% punds: 2, 2 ariod 35.0% 33.3% 100% 38.9% 33.3% 88.9% 35.3% 55.6% 0% 40.0% 42.9%		NO. 30 2 4 23 43 55 34 Tear	Name Maryam Dauda Samara Spencer Saylor Poffenbarger Carly Keats Makayla Daniels Emrie Ellis Jenna Lawrence n	G G	Min 37:35 38:45 40:00 36:53 37:51 02:25 06:31	FG M-A 6-10 5-20 3-13 4-11 1-10 0-1 2-3	3P M-A 0-4 1-7 3-9 3-8 1-7 0-0 2-3	M-A 5-5 2-2 0-0 1-1 3-4 0-0 0-0	OR 2 1 2 0 2 0 1 2 0 1 2	DR T 11 3 5 0 4 1 1 2	TOT 13 4 7 0 6 1 2 4	PF F 2 4 0 6 0 0 4 2 2 4 2 0 0 0 0 0	17 13 9 12 6 0 6 0 6	AS 2 6 3 1 1 0 1 1 1 1	TO 3 2 1 3 0 0 0 0 9	ST 1 0 1 0 2 0 0 0	Bloc BS 3 0 2 0 1 0	Cks BA 0 4 1 1 0 0 0 0	+/- 0 -1 -3 -4 -12 -3 8 -3	3P7% FT% Dead Shootii 1st FG% 3P7% FT% 2 nd FG% 3P7% FT% 3 rd FG% 3 rd FG%	2-14 8-10 Ball Rebo 5-18 3-14 0-0 3-19 3-13 0-0 8-17 4-8 6-7 5-14	14.39 80.09 bunds: 2, eriod 27.89 21.49 09 15.89 23.19 09 47.19 50.09 85.79 35.79 0.09
7 Pe	66.7% bunds: 2, 2 ariod 35.0% 33.3% 38.9% 33.3% 88.9% 35.3% 55.6% 0% 40.0% 40.0%		NO. 30 2 4 23 43 55 34 Tear	Name Maryam Dauda Samara Spencer Saylor Poffenbarger Carly Keats Makayla Daniels Emrie Ellis Jenna Lawrence n	G G	Min 37:35 38:45 40:00 36:53 37:51 02:25 06:31	FG M-A 6-10 5-20 3-13 4-11 1-10 0-1 2-3	3P M-A 0-4 1-7 3-9 3-8 1-7 0-0 2-3	M-A 5-5 2-2 0-0 1-1 3-4 0-0 0-0	OR 2 1 2 0 2 0 1 2 0 1 2	DR T 11 3 5 0 4 1 1 2	TOT 13 4 7 0 6 1 2 4	PF F 2 4 0 6 0 0 4 2 2 4 2 0 0 0 0 0	17 13 9 12 6 0 6 0 6	AS 2 6 3 1 1 0 1 1 1 1	TO 3 2 1 3 0 0 0 0 9	ST 1 0 1 0 2 0 0 0	Bloc BS 3 0 2 0 1 0 1 7	Cks BA 0 4 1 1 0 0 0 0	+/- 0 -1 -3 -4 -12 -3 8 -3	3PT% FT% Dead Shootli 1st FG% 3PT% FT% 2nd FG% 3PT% FT% 3rd FG% 3PT% 4th FG% 3PT%	2-14 8-10 Ball Rebo 5-18 3-14 0-0 3-19 3-13 0-0 8-17 4-8 6-7 5-14 0-3	14.39 80.09 bunds: 2, eriod 27.89 21.49 09 15.89 23.19 09 47.19 50.09 85.79 0.09 1009
ebo 7 Pe 0 9 9 7 9 7 9	66.7% punds: 2, 2 ariod 35.0% 33.3% 100% 38.9% 33.3% 88.9% 35.3% 55.6% 0% 40.0% 42.9%		NO. 30 2 4 23 43 55 34 Tear	Name Maryam Dauda Samara Spencer Saylor Poffenbarger Carly Keats Makayla Daniels Emrie Ellis Jenna Lawrence n	G G	Min 37:35 38:45 40:00 36:53 37:51 02:25 06:31	FG M-A 6-10 5-20 3-13 4-11 1-10 0-1 2-3	3P M-A 0-4 1-7 3-9 3-8 1-7 0-0 2-3	M-A 5-5 2-2 0-0 1-1 3-4 0-0 0-0	OR 2 1 2 0 2 0 1 2 0 1 2	DR T 11 3 5 0 4 1 1 2	TOT 13 4 7 0 6 1 2 4	PF F 2 4 0 6 0 0 4 2 2 4 2 0 0 0 0 0	17 13 9 12 6 0 6 0 6	AS 2 6 3 1 1 0 1 1 1 1	TO 3 2 1 3 0 0 0 0 9	ST 1 0 1 0 2 0 0 0	Bloc BS 3 0 2 0 1 0 1 7	Cks BA 0 4 1 1 0 0 0 0	+/- 0 -1 -3 -4 -12 -3 8 -3	3PT% FT% Dead Shootin 1st FG% 3PT% FT% 3rd FG% 3PT% FT% 4th FG% 3PT% FT%	2-14 8-10 Ball Rebo 5-18 3-14 0-0 3-19 3-13 0-0 8-17 4-8 6-7 5-14 0-3 5-5	14.39 80.09 ounds: 2, eriod 27.89 21.49 09 15.89 23.19 09

	MSU	ABK	·								
D'anne de la cad			Points from	MSU	ARK	Perie	od b	y Pe	riod	Sco	oring
	15 (2 nd 2:41)	()	runovers	8	0		1st	2nd	3rd	4th	TOT
Best Scoring Run	13(2 nd 5:05)	11(3rd 2:49)	Paint	42	22						
Lead Changes	2		Second Chance	10	12	MSU	16	18	15	17	66
Times Tied	5	i	Fast Breaks	8	8	ARK	10	9	26	15	63
Time with Lead	36:17	00:41	Bench	6	6	AUL	13	9	20	15	63

NCAA	
Arkansas - 68	

Official Basketball Box Score - Final Arkansas at LSU 01/21/24 Maravich Assembly Center, Baton Rouge 2023-24 Women's Basketbal

Game Time: 4:00 PM Game Duration: 1:48 Attendance: 12,873

				FG	3P	FT	Re	bou	nds	Fo	uls				ST	Blo	cks		Shooti	ng By P	eriod
NO.	Name		Min	M-A	M-A	M-A	OR	DR	тот	PF	FD	ΤР	AS	то	SI	BS	ва	+/-	1 st FG%	6-15	40.09
30	Maryam Dauda	F	33:08	5-12	4-11	2-2	0	4	4	3	2	16	0	1	1	4	0	-27	3PT%	4-10	40.0
2	Samara Spencer	G	35:26	5-22	3-9	7-8	0	5	5	4	9	20	7	3	3	0	1	-25	FT%	0-0	04
4	Saylor Poffenbarger	G	15:13	1-4	0-2	0-0	1	1	2	4	0	2	0	0	0	3	0	-21	2nd FG%	5-18	27.8
23	Carly Keats	G	33:05	3-9	2-7	0-0	1	3	4	1	0	8	1	0	0	0	1	-23	3PT%	1-10	10.0
43	Makayla Daniels	G	34:16	3-11	2-8	5-5	3	3	6	1	4	13	3	3	0	0	1	-31	FT%	1-2	50
34	Jenna Lawrence		17:37	1-5	1-5	0-0	0	3	3	1	0	3	0	0	0	0	1	-4	3rd FG%	5-19	26.3
55	Emrie Ellis		09:59	0-2	0-2	0-0	0	1	1	2	0	0	0	0	0	0	0	-10	- 3PT%	4-12	33.3
20	Karley Johnson		17:13	2-6	0-3	2-2	1	0	1	2	1	6	0	0	0	0	1	-14	FT%	8-8	100
10	Cristina Sánchez Cerque	eira	04:04	0-1	0-0	0-0	0	1	1	0	0	0	0	0	0	0	0	0	4 th FG%	4-20	20.0
Tean	n						3	3	6			0		0					3PT%	3-15	20.0
Tota	ls			20-72	12-47	16-17	9	24	33	18	16	68	11	7	4	7	5	-31	FT%	7-7	100
													Τe	chn	ical	Foul	s::N	ONE	GM EG%	20-72	27.8
																			GM FG% 3PT%	12-47	25.5
			_																3PT% FT%	12-47 16-17 Ball Reb	94.1
SU -	99		Re	cord: 18						-		1							3PT% FT% Dead	16-17 Ball Reb	
				FG	3P	FT		boui		Fo		ТР	AS	то	ST	-	cks	+/-	3PT% FT% Dead Shooti	16-17 Ball Rebi	94.1 ounds: 1 eriod
NO.	Name		Min	FG M-A	3P M-A	FT M-A	OR	DR	тот	PF	FD		-	-		BS	ВА	+/-	3PT% FT% Dead Shooti 1 st FG%	16-17 Ball Rebi ng By P 10-25	94.1 ounds: 1 eriod 40.0
NO. 10	Name Angel Reese	F	Min 30:17	FG M-A 6-10	3P M-A 1-1	FT M-A 3-6	OR 6	DR 11	тот 17	PF 2	FD 3	16	0	4	0	BS 1	ва 0	+/- 28	3PT% FT% Dead Shooti 1 st FG% 3PT%	16-17 Ball Reb ng By P 10-25 3-6	94.1 ounds: 1 eriod 40.0 50.0
NO. 10 24	Name Angel Reese Aneesah Morrow	F	Min 30:17 31:37	FG M-A 6-10 5-9	3P M-A 1-1 0-1	FT M-A 3-6 4-4	оя 6 1	DR 11 7	тот 17 8	PF 2 3	FD 3 2	16 14	0	4	0	BS 1 0	ва 0 2	+/- 28 29	3PT% FT% Dead Shooti 1 st FG% 3PT% FT%	16-17 Ball Reb ng By P 10-25 3-6 2-2	94.1 ounds: 1 eriod 40.0 50.0 100
NO. 10 24 4	Name Angel Reese Aneesah Morrow Flau'jae Johnson	F G	Min 30:17 31:37 29:26	FG M-A 6-10 5-9 4-13	3P M-A 1-1 0-1 2-4	FT M-A 3-6 4-4 3-4	оя 6 1	DR 11 7 3	тот 17 8 4	PF 2 3 2	FD 3 2 2	16 14 13	0 4 4	4 1 1	0 2 1	BS 1 0 0	ва 0 2 4	+/- 28 29 17	3PT% FT% Dead Shooti 1 st FG% 3PT% FT% 2 nd FG%	16-17 Ball Reb 10-25 3-6 2-2 10-15	94.1 ounds: 1 eriod 40.0 50.0 100 66.7
NO. 10 24 4 11	Name Angel Reese Aneesah Morrow Flau'jae Johnson Hailey Van Lith	F G G	Min 30:17 31:37 29:26 29:01	FG M-A 6-10 5-9 4-13 7-18	3P M-A 1-1 0-1 2-4 2-6	FT M-A 3-6 4-4 3-4 4-4	OR 6 1 1	DR 11 7 3 4	тот 17 8 4 5	PF 2 3 2 4	FD 3 2 2 4	16 14 13 20	0 4 4 6	4 1 1	0 2 1 0	BS 1 0 2	BA 0 2 4 1	+/- 28 29 17 21	3PT% FT% Dead 1 st FG% 3PT% FT% 2 nd FG% 3PT%	16-17 Ball Rebi 10-25 3-6 2-2 10-15 4-8	94.1 ounds: 1 eriod 40.0 50.0 100 66.7 50.0
NO. 10 24 4 11 12	Name Angel Reese Aneesah Morrow Flau'jae Johnson Hailey Van Lith Mikaylah Williams	F G	Min 30:17 31:37 29:26 29:01 32:43	FG M-A 6-10 5-9 4-13 7-18 9-14	3P M-A 1-1 0-1 2-4 2-6 3-5	FT M-A 3-6 4-4 3-4 4-4 0-2	OR 6 1 1 1 3	DR 11 7 3 4 6	тот 17 8 4 5 9	PF 2 3 2 4 0	FD 3 2 2 4 2	16 14 13 20 21	0 4 4 6 3	4 1 1 1	0 2 1 0	BS 1 0 2 1	BA 0 2 4 1 0	+/- 28 29 17 21 27	3PT% FT% Dead Shooti 1 st FG% 3PT% FT% 2 nd FG% 3PT% FT%	16-17 Ball Reb 10-25 3-6 2-2 10-15 4-8 6-9	94.1 ounds: 1 eriod 40.0 50.0 100 66.7 50.0 66.7
NO. 10 24 4 11 12 13	Name Angel Reese Aneesah Morrow Flaujae Johnson Hailey Van Lith Mikaylah Williams Last-Tear Poa	F G G	Min 30:17 31:37 29:26 29:01 32:43 11:48	FG M-A 6-10 5-9 4-13 7-18 9-14 0-1	3P M-A 1-1 2-4 2-6 3-5 0-1	FT M-A 3-6 4-4 3-4 4-4 0-2 2-2	OR 6 1 1 1 3 0	DR 11 7 3 4 6 1	17 8 4 5 9 1	PF 2 3 2 4 0 1	FD 3 2 2 4 2 2 2	16 14 13 20 21 2	0 4 4 6 3 6	4 1 1 1 1 2	0 2 1 0 1	BS 1 0 2 1 0	BA 0 2 4 1 0 0	+/- 28 29 17 21 27 23	3PT% FT% Dead Shooti 1 st FG% 3PT% FT% 2 nd FG% 3PT% FT% 3 rd FG%	16-17 Ball Rebuild 10-25 3-6 2-2 10-15 4-8 6-9 8-18	94.1' ounds: 1 eriod 40.0' 50.0' 100' 66.7' 50.0' 66.7' 44.4'
NO. 10 24 4 11 12 13 23	Name Angel Reese Aneesah Morrow Flau'jae Johnson Hailey Van Lith Mikaylah Williams Last-Tear Poa Aalyah Del Rosario	F G G	Min 30:17 31:37 29:26 29:01 32:43 11:48 11:54	FG M-A 6-10 5-9 4-13 7-18 9-14 0-1 2-2	3P M-A 1-1 0-1 2-4 2-6 3-5 0-1 0-0	FT M-A 3-6 4-4 3-4 4-4 0-2 2-2 2-2 3-4	OR 6 1 1 1 3 0 1	DR 11 7 3 4 6 1 3	17 17 8 4 5 9 1 4	PF 2 3 2 4 0 1	FD 3 2 2 4 2 2 3	16 14 13 20 21 2 7	0 4 4 6 3 6 0	4 1 1 1 2 0	0 2 1 0 1 1 0	BS 1 0 2 1 0 1	BA 0 2 4 1 0 0 0	+/- 28 29 17 21 27 23 6	3PT% FT% Dead 1 st FG% 3PT% FT% 2 nd FG% 3PT% 5T% 3 rd FG% 3PT%	16-17 Ball Rebuild 10-25 3-6 2-2 10-15 4-8 6-9 8-18 1-3	94.1' ounds: 1 eriod 40.0' 50.0' 100' 66.7' 50.0' 66.7' 44.4' 33.3'
NO. 10 24 4 11 12 13 23 20	Name Angel Reese Aneesah Morrow Flau'ige Johnson Hailey Van Lith Mikaylah Williams Last-Tear Poa Aalyah Del Rosario Janae Kent	F G G	Min 30:17 31:37 29:26 29:01 32:43 11:48 11:54 10:09	FG M-A 6-10 5-9 4-13 7-18 9-14 0-1 2-2 2-4	3P M-A 1-1 2-4 2-6 3-5 0-1 0-0 0-2	FT M-A 3-6 4-4 3-4 4-4 0-2 2-2 2-2 3-4 0-0	OR 6 1 1 1 3 0 1 0	DR 11 7 3 4 6 1 3 0	TOT 17 8 4 5 9 1 4 0	PF 2 3 2 4 0 1 1 2	FD 3 2 2 4 2 4 2 3 0	16 14 13 20 21 2 7 4	0 4 4 6 3 6 0 1	4 1 1 1 2 0 0	0 2 1 0 1 1 0 0 0	BS 1 0 2 1 0 1 0 1 0	BA 0 2 4 1 0 0 0 0 0	+/- 28 29 17 21 27 23 6 8	3PT% FT% Dead 1 st FG% 3PT% FT% 2 nd FG% 3PT% 5T% 3 rd FG% 3PT% FT%	16-17 Ball Reb 10-25 3-6 2-2 10-15 4-8 6-9 8-18 1-3 8-11	94.1 ounds: 1 eriod 40.0 50.0 100 66.7 50.0 66.7 44.4 33.3 72.7
10 24 4 11 12 13 23 20 1	Name Angel Reese Aneesah Morrow Flau'jae Johnson Hailey Van Lith Mikaylah Williams Last-Tear Poa Aalyah Del Rosario Janae Kent Angelica Velez	F G G	Min 30:17 31:37 29:26 29:01 32:43 11:48 11:54 10:09 05:39	FG M-A 6-10 5-9 4-13 7-18 9-14 0-1 2-2 2-4 1-2	3P M-A 1-1 2-4 2-6 3-5 0-1 0-0 0-2 0-0	FT M-A 3-6 4-4 3-4 4-4 0-2 2-2 3-4 0-0 0-0 0-0	OR 6 1 1 3 0 1 0 0 0	DR 11 7 3 4 6 1 3 0 2	TOT 17 8 4 5 9 1 4 0 2	PF 2 3 2 4 0 1 1 2 0	FD 3 2 2 4 2 2 3 0 0 0	16 14 13 20 21 2 7 4 2	0 4 4 6 3 6 0 1 2	4 1 1 1 2 0 0 1	0 2 1 0 1 1 0 0 0 0	BS 1 0 2 1 0 1 0 1 0 0	BA 0 2 4 1 0 0 0 0 0 0	+/- 28 29 17 21 27 23 6 8 -1	3PT% FT% Dead 1 st FG% 3PT% FT% 2 nd FG% 3 rd FG% 3 rd FG%	16-17 Ball Reb 10-25 3-6 2-2 10-15 4-8 6-9 8-18 1-3 8-11 8-16	94.1 ounds: 1 eriod 40.0 50.0 100 66.7 50.0 66.7 44.4 33.3 72.7 50.0
NO. 10 24 4 11 12 13 23 20 1 2	Name Angel Reese Aneesah Morrow Flau'jae Johnson Hailey Van Lith Mikaylah Williams Last-Tear Poa Aalyah Del Rosario Janae Kent Angelica Velez Amani Bartlett	F G G	Min 30:17 31:37 29:26 29:01 32:43 11:54 11:54 10:09 05:39 04:17	FG M-A 6-10 5-9 4-13 7-18 9-14 0-1 2-2 2-4 1-2 0-1	3P M-A 1-1 0-1 2-4 2-6 3-5 0-1 0-0 0-2 0-0 0-0 0-0	FT M·A 3-6 4-4 3-4 4-4 0-2 2-2 3-4 0-0 0-0 0-0 0-0	OR 6 1 1 3 0 1 0 0 0 0 0	DR 11 7 3 4 6 1 3 0 2 2	TOT 17 8 4 5 9 1 4 0 2 2	PF 2 3 2 4 0 1 1 2 0 0 0	FD 3 2 2 4 2 2 3 0 0 0 0	16 14 13 20 21 2 7 4 2 0	0 4 6 3 6 0 1 2 0	4 1 1 1 2 0 0 1 1	0 2 1 0 1 1 0 0 0 0 0	BS 1 0 2 1 0 1 0 0 0 0 0	BA 0 2 4 1 0 0 0 0 0 0 0 0	+/- 28 29 17 21 27 23 6 8 -1 -1	3PT% FT% Dead 1st FG% 3PT% FT% 2nd FG% 3PT% FT% 3rd FG% 3PT% FT% 4th FG% 3PT%	16-17 Ball Rebo ng By Pr 10-25 3-6 2-2 10-15 4-8 6-9 8-18 1-3 8-11 8-16 0-3	94.11 ounds: 1 eriod 40.07 50.07 1007 66.77 50.07 66.77 44.44 33.37 72.77 50.07 0.07 0.07
NO. 10 24 4 11 12 13 23 20 1 2 14	Name Angel Reese Aneesah Morrow Flaujae Johnson Halley Van Lith Mikaylah Williams Last-Tear Poa Aalyah Del Rosario Janae Kent Angelica Velez Amani Bartlett Izzy Besselman	F G G	Min 30:17 31:37 29:26 29:01 32:43 11:48 11:54 10:09 05:39	FG M-A 6-10 5-9 4-13 7-18 9-14 0-1 2-2 2-4 1-2	3P M-A 1-1 2-4 2-6 3-5 0-1 0-0 0-2 0-0	FT M-A 3-6 4-4 3-4 4-4 0-2 2-2 3-4 0-0 0-0 0-0	OR 6 1 1 3 0 1 0 0 0 0 0 0	DR 11 7 3 4 6 1 3 0 2 2 1	TOT 17 8 4 5 9 1 4 0 2 2 1	PF 2 3 2 4 0 1 1 2 0	FD 3 2 2 4 2 2 3 0 0 0	16 14 13 20 21 2 7 4 2 0 0	0 4 4 6 3 6 0 1 2	4 1 1 1 2 0 0 1 1 0	0 2 1 0 1 1 0 0 0 0	BS 1 0 2 1 0 1 0 1 0 0	BA 0 2 4 1 0 0 0 0 0 0	+/- 28 29 17 21 27 23 6 8 -1	3PT% FT% Dead 1st FG% 3PT% FT% 2nd FG% 3PT% FT% 3rd FG% 3PT% FT% 4 th FG% 3PT% FT%	16-17 Ball Reb 10-25 3-6 2-2 10-15 4-8 6-9 8-18 1-3 8-11 8-16 0-3 3-4	94.1 ounds: 1 eriod 40.0 50.0 100 66.7 50.0 66.7 44.4 33.3 72.7 50.0 0.0 75
NO. 10 24 4 11 12 13 23 20 1 2 14 Tean	Name Angel Reese Aneesah Morrow Flau'jae Johnson Haley Van Lith Mikaylah Williams Last-Tear Poa Aalyah Del Rosario Janae Kent Angelica Velez Amani Bartlett Izzy Besselman n	F G G	Min 30:17 31:37 29:26 29:01 32:43 11:54 11:54 10:09 05:39 04:17	FG M-A 6-10 5-9 4-13 7-18 9-14 0-1 2-2 2-4 1-2 0-1 0-0	3P M-A 1-1 2-4 2-6 3-5 0-1 0-0 0-2 0-0 0-0 0-0 0-0 0-0	FT M-A 3-6 4-4 3-4 4-4 0-2 2-2 3-4 0-0 0-0 0-0 0-0 0-0 0-0	0R 6 1 1 1 3 0 1 0 0 0 0 0 5	DR 11 7 3 4 6 1 3 0 2 2 2 1 2	TOT 17 8 4 5 9 1 4 0 2 2 1 7	PF 2 3 2 4 0 1 1 2 0 0 0 1	FD 3 2 2 4 2 4 2 2 3 0 0 0 0 0 0 0	16 14 13 20 21 2 7 4 2 7 4 2 0 0 0	0 4 4 6 3 6 0 1 2 0 0	4 1 1 1 2 0 0 1 1 1 0 0	0 2 1 0 1 1 1 0 0 0 0 0 0 0	BS 1 0 2 1 0 1 0 0 0 0 0 0	BA 0 2 4 1 0 0 0 0 0 0 0 0	+/- 28 29 17 21 27 23 6 8 -1 -1 -2	3PT% FT% Dead 1 st FG% 3PT% FT% 2 nd FG% 3PT% FT% 4 th FG% 3PT% FT% GM FG%	16-17 Ball Reb 10-25 3-6 2-2 10-15 4-8 6-9 8-18 1-3 8-11 8-16 0-3 3-4 36-74	94.11 punds: 1 eriod 40.0' 50.0' 100' 66.7' 50.0' 66.7' 44.4' 33.3' 72.7' 50.0' 0.0' 75' 48.6'
NO. 10 24 4 11 12 13 23 20 1 2 14	Name Angel Reese Aneesah Morrow Flau'jae Johnson Haley Van Lith Mikaylah Williams Last-Tear Poa Aalyah Del Rosario Janae Kent Angelica Velez Amani Bartlett Izzy Besselman n	F G G	Min 30:17 31:37 29:26 29:01 32:43 11:54 11:54 10:09 05:39 04:17	FG M-A 6-10 5-9 4-13 7-18 9-14 0-1 2-2 2-4 1-2 0-1	3P M-A 1-1 0-1 2-4 2-6 3-5 0-1 0-0 0-2 0-0 0-0 0-0	FT M·A 3-6 4-4 3-4 4-4 0-2 2-2 3-4 0-0 0-0 0-0 0-0	0R 6 1 1 1 3 0 1 0 0 0 0 0 5	DR 11 7 3 4 6 1 3 0 2 2 1	TOT 17 8 4 5 9 1 4 0 2 2 1	PF 2 3 2 4 0 1 1 2 0 0 0	FD 3 2 2 4 2 4 2 2 3 0 0 0 0 0 0 0	16 14 13 20 21 2 7 4 2 0 0	0 4 4 6 3 6 0 1 2 0 0 2 6	4 1 1 1 1 2 0 0 0 1 1 1 0 0 12	0 2 1 0 1 1 1 0 0 0 0 0 0 5	BS 1 0 2 1 0 1 0 0 0 0 0 0 5	BA 0 2 4 1 0 0 0 0 0 0 0 0	+/- 28 29 17 21 27 23 6 8 -1 -1 -2 31	3PT% FT% Dead 1st FG% 3PT% FT% 2nd FG% 3PT% FT% 3rd FG% 3PT% FT% 4 th FG% 3PT% FT%	16-17 Ball Reb 10-25 3-6 2-2 10-15 4-8 6-9 8-18 1-3 8-11 8-16 0-3 3-4	94.1 ounds: 1 eriod 40.0 50.0 100 66.7 50.0 66.7 44.4 33.3 72.7 50.0 0.0 75

lan in i	ARK	LSU	Po	oints from	ARK	LSU	Perio	od b	v Pe	riod	Sco	rina
Biggest lead	0 (1 st 10:00)	34 (4 th 6:22)	Τι	urnovers	6	14						TOT
Best Scoring Run	6(1 st 3:18)	18(1st 4:17)	Pa	aint	16	36						
Lead Changes	(Ď	Se	econd Chance	10	16	ARK	16	12	22	18	68
Times Tied	(D	Fa	ast Breaks	11	11	LSU	05		05	40	99
Time with Lead	00:00	39:17	Be	ench	9	15	150	25	30	25	19	99

#SIDEBYSIDE

NO. Name Min is.A	Kaname Min HA MA MA <t< th=""><th>NO.</th><th></th><th>ne</th><th></th><th></th><th></th><th></th><th></th><th></th><th></th><th></th><th></th><th></th><th></th><th></th><th></th><th></th><th></th><th></th><th></th><th></th></t<>	NO.		ne																			
NO. Name Min u.a. u.a. u.a. or. pr pr PF P AS TO ST Es ba 4/3 13 Ajae Petty F 28.42 3.8 0.0 0.2 3 13 16 2 2 3 1 0 0 0 1 3 3PT% 1.3 2 2 3 0	IO. Name Min u.A u.A or or <thor< th=""> or or</thor<>					<u> </u>		Re	hou	ahe	For	uls		1			Blo	rks		Sho	oting B	v Period	
0 Brooklynn Miles G 2149 3-7 0-1 2-4 0 0 0 4 2 8 1 1 0 0 0 1-1 2 Saniah Tyler G 2551 1-10 0-4 1.3 1 1 2 2 2 3 0 1 0 0 0 1 2 2 3 0 1 0 1 0 1 0 1 0 0 1 1 0 0 0 1 0 0 0 1 0 0 0 0 0 0 1 1 0 0 0 0 0 0 1 1 0	0 Bicoklynn Miles G 2149 3-7 0-1 24 0 0 0 4 2 8 1 1 0 0 0 0 1 0 <th>13</th> <th>Name</th> <th>Min</th> <th>M-A</th> <th>M-A</th> <th>M-A</th> <th>OR</th> <th>DR</th> <th>тот</th> <th></th> <th></th> <th>TP</th> <th>AS</th> <th>то</th> <th>ST</th> <th></th> <th></th> <th>+/-</th> <th></th> <th></th> <th></th>	13	Name	Min	M-A	M-A	M-A	OR	DR	тот			TP	AS	то	ST			+/-				
2 Smish Tyler G 25.51 1.10 0.4 1.3 1 1 2 2 3 0 0 1 0 1 1.3 1 1 2 2 3 0 0 1 0 1 1.3 1 1 2 2 3 0 0 1 0 1 1.1 1 2 2 3 0 0 1 0 1 1 1 3 3 1 1 2 2 3 1 <td< td=""><td>2 Saniali Tyler G 2551 1:10 0.4 1:3 1 1 2 2 2 0 0 0 1 0 1 0.1 -13 27 0 27 5 1 2 1 1 5 0 0 1 1 0.1 -13 27 0 27 5 1 2 1 1 5 0 0 0 1 0 0 1 -13 27 0 27 0 1 1 0 0 0 0 0 0 0 0 0 0 0 0 0 0 0 0</td><td></td><td>Ajae Petty F</td><td>28:42</td><td>3-8</td><td>0-0</td><td>0-2</td><td>3</td><td>13</td><td>16</td><td>2</td><td>2</td><td>6</td><td>2</td><td>3</td><td>1</td><td>0</td><td>4</td><td>-14</td><td>3PT</td><td>% 1-3</td><td>3 33.3</td></td<>	2 Saniali Tyler G 2551 1:10 0.4 1:3 1 1 2 2 2 0 0 0 1 0 1 0.1 -13 27 0 27 5 1 2 1 1 5 0 0 1 1 0.1 -13 27 0 27 5 1 2 1 1 5 0 0 0 1 0 0 1 -13 27 0 27 0 1 1 0 0 0 0 0 0 0 0 0 0 0 0 0 0 0 0		Ajae Petty F	28:42	3-8	0-0	0-2	3	13	16	2	2	6	2	3	1	0	4	-14	3PT	% 1-3	3 33.3	
22 Madde Scherr G 26:43 1:10 0:2 0:0 2 5 7 5 1 2 1 5 0 0 1 0 1 1 5 3 1 1 0 0 2 5 7 5 1 2 1 1 2 0 1 0 0 6 6 3 7 3 4 20 1 1 2 4 1<	22 Madio Scherr G 26:43 110 0.2 0.2 5 7 5 1 2 1 0 0 1 2 1 1 0 0 1 2 1 1 0 0 1 2 1 1 0 0 1 1 1 0 <td>0</td> <td>Brooklynn Miles G</td> <td>21:49</td> <td>3-7</td> <td>0-1</td> <td>2-4</td> <td>0</td> <td>0</td> <td>0</td> <td>4</td> <td>2</td> <td>8</td> <td>1</td> <td>1</td> <td>0</td> <td>0</td> <td>0</td> <td>-19</td> <td>FT9</td> <td>6 1-1</td> <td>1 100</td>	0	Brooklynn Miles G	21:49	3-7	0-1	2-4	0	0	0	4	2	8	1	1	0	0	0	-19	FT9	6 1-1	1 100	
34 Emma King G 2624 2.4 1.2 2.4 1 2 3 1 3 7 0 1 1 0 0 6 6 7 % 0.2 gt 6 1 1 1 0 0 6 6 7 % 1 1 1 0 0 6 6 7 % 1 1 1 0 0 6 6 3 7 3 4 20 1 1 1 0 0 6 6 3 7 3 4 20 1 2 1 2 1 2 1 1 1 0 0 0 0 1 <th1< th=""></th1<>	34 Emniya Russell 26242 2.4 1.2 2.4 1.2 3.6 4.7 2.7 1.3 7 0 1 0	2	Saniah Tyler G	25:51	1-10	0-4	1-3	1	1	2	2	2	3	0	0	1	0	1	-13	2 nd FG	% 6-1	16 37.5	
4 Entrya Russell 25:14 8:13 1:2 3:6 4 3:7 3:4 20 2 4 0 1 0:0 <td>4 Eniya Russell 25:14 B-13 1.2 3.6 4 3 7 3 4 20 2 4 0 1 0<</td> <td>22</td> <td>Maddie Scherr G</td> <td>26:43</td> <td>1-10</td> <td>0-2</td> <td>0-0</td> <td>2</td> <td>5</td> <td>7</td> <td>5</td> <td>1</td> <td>2</td> <td>1</td> <td>5</td> <td>0</td> <td>0</td> <td>1</td> <td>-26</td> <td>- 3P1</td> <td>r% 1-:</td> <td>5 20.0</td>	4 Eniya Russell 25:14 B-13 1.2 3.6 4 3 7 3 4 20 2 4 0 1 0<	22	Maddie Scherr G	26:43	1-10	0-2	0-0	2	5	7	5	1	2	1	5	0	0	1	-26	- 3P1	r% 1-:	5 20.0	
5 Cassidy Rowe 12:22 1:3 0-1 0-0 0 0 1 2 1 2 0 0 0 0 2 1 2 1 2 0 0 0 0 2 1 <td>5 Cassity Rove 1222 1-3 0-1 0-0 0 0 1 2 1 0<td>34</td><td>Emma King G</td><td>26:24</td><td>2-4</td><td>1-2</td><td>2-4</td><td>1</td><td>2</td><td>3</td><td>1</td><td>3</td><td>7</td><td>0</td><td>1</td><td>1</td><td>0</td><td>0</td><td>-6</td><td>FT?</td><td>6 0-1</td><td>2 (</td></td>	5 Cassity Rove 1222 1-3 0-1 0-0 0 0 1 2 1 0 <td>34</td> <td>Emma King G</td> <td>26:24</td> <td>2-4</td> <td>1-2</td> <td>2-4</td> <td>1</td> <td>2</td> <td>3</td> <td>1</td> <td>3</td> <td>7</td> <td>0</td> <td>1</td> <td>1</td> <td>0</td> <td>0</td> <td>-6</td> <td>FT?</td> <td>6 0-1</td> <td>2 (</td>	34	Emma King G	26:24	2-4	1-2	2-4	1	2	3	1	3	7	0	1	1	0	0	-6	FT?	6 0-1	2 (
20 Amiya Jenkins 24.32 4.9 1.2 2.2 3 2 5 1 2 1 0 3 0 0 0 2.2 44 Janae Walker 08/23 1.1 0.0 0 1 1 2 1 1 2 0<	20 Amiya Jenkins 2432 49 1-2 2-2 3 2 5 1 2 11 0 3 0 0 0 0 22 44 Janae Walker 0823 1-1 0-0 0-2 1 1 2 1 1 2 0 2 0 0 0 0 0 22 pam 0. Name Min FG 3P FACTOR FOULS 0. Name FC 2342 7-12 1-4 1-2 6 1 7 4 2 16 2 1 0 0 1 0 1 15 0. Name FC 324 2 1-2 1 1 2 1 1 2 0 2 2 0 0 0 0 0 0 0 0 0 0	4	Eniya Russell	25:14	8-13	1-2	3-6	4	3	7	3	4	20	2	4	0	1	0	-20	ard FG	% 8-2	20 40.0	
20 Aming Jenkins 24/32 4-9 1-2 2 3 2 5 1 2 11 0 0 0 22 44 Janae Walker 08/23 1-1 0-0 0-2 1 1 2 0 0 0 22 Team 5 1 6 0 0 0 1 5 1 6 0 0 0 0 Totals 24-65 3-14 10-23 20 28 48 19 18 61 7 21 3 1 6 -27 Grading 24-65 3-14 10-23 20 28 48 19 18 61 7 21 3 1 6 -27 Grading 24-65 3-14 10-23 20 28 48 19 18 61 7 21 3 1 6 -27 Grading 24-65 3-14 10-23 20 28 48 19 18 61 7 21 3 1 6 -27 Grading 46 3-44 3-44 3-45 3-45 3-45 3-7 28 30 3-	20. Arriya Jenkins 24.32 4.49 1.2 1.2 3.2 5 1	5	Cassidy Rowe	12:22	1-3	0-1	0-0	0	0	0	0	1	2	1	2	0	0	0	0	301	P6 0-1	3 00	
Team 5 1 6 0 0 1 6 7 21 3 1 6 27 7 1 3 1 6 27 7 1 3 1 6 27 7 1 3 1 6 27 7 1 3 1 6 27 7 1 3 1 6 27 7 1 3 1 6 27 7 1 3 1 6 27 7 1 3 1 6 27 7 1 3 1 6 27 7 1 <th1< th=""> <th1< th=""> <th1< th=""> <t< td=""><td>Barm FG S I 6 0<td>20</td><td>Amiya Jenkins</td><td>24:32</td><td>4-9</td><td>1-2</td><td>2-2</td><td>3</td><td>2</td><td>5</td><td>1</td><td>2</td><td>11</td><td>0</td><td>3</td><td>0</td><td>0</td><td>0</td><td>-22</td><td></td><td></td><td></td></td></t<></th1<></th1<></th1<>	Barm FG S I 6 0 <td>20</td> <td>Amiya Jenkins</td> <td>24:32</td> <td>4-9</td> <td>1-2</td> <td>2-2</td> <td>3</td> <td>2</td> <td>5</td> <td>1</td> <td>2</td> <td>11</td> <td>0</td> <td>3</td> <td>0</td> <td>0</td> <td>0</td> <td>-22</td> <td></td> <td></td> <td></td>	20	Amiya Jenkins	24:32	4-9	1-2	2-2	3	2	5	1	2	11	0	3	0	0	0	-22				
Totals 5 1 6 0 0 3 3 7 1.3 1.3 1.6 .27 1.3 1 6 .27 1.3 1.6 .27 FT% 2.8 5 1.6 .27 7 21 3 1 6 .27 FT% 1.28 FT% 3 FT% 3.4 FT% 3.4 FT% 3.4 FT% 3.4 FT% 3.0 Dead Ball Retorname Shooting By Pe FT Rebounds Fouls FD AS TO Shooting By Pe	Baam U 5 1 6 0 0 0 0 0 0 2 2 3 1 6 2 2 1	44	Janae Walker	08:23	1-1	0-0	0-2	1	1	2	1	1	2	0	2	0	0	0	-15	4th EGS	6.1	6 37 6	
Fotals 24-65 3-14 10-23 20 28 48 19 18 61 7 21 3 1 6 -27 Technical Fouls::NONE GM FG% 2+45 arkansas - 88 Record: 15-6 (3-3) FG 3P FT Rebounds Fouls To FT FD AS TO FT Shooting By Pe	Partials 24-65 3-14 10-23 20 28 19 16 17 21 3 1 6 -27 GM FG% 24-65 3-14 10-23 20 28 48 19 16 17 21 3 1 6 -27 GM FG% 24-65 3e.1 Technical Fouls: NONE Technical Fouls: NONE <	Геат	n					5	1	6			0		0					-			
Technical Fouls::NONE GM FG% 24-65 3PT% 3-14 3PT% 3-14 Fr% 10-23 7 7 rkansas - 88 Record: 15-6 (3-3) Dead Ball Record: 15-6 (3-3) FG 3P FT Rebounds Fouls FO Shooting By Pe	Technical Fouls::NONE GM F0% 2.465 98: 3PT% 3.14 21. F1% 3.14 21. Annae Record::15-6 (3-3) Technical Fouls::NONE GM F0% 2.465 98: 3PT% 3.14 21. None Min FG BP Stocks Stocks <th colsp<="" td=""><td>Fotal</td><td>ls</td><td></td><td>24-65</td><td>3-14</td><td>10-23</td><td>20</td><td>28</td><td>48</td><td>19</td><td>18</td><td>61</td><td>7</td><td>21</td><td>3</td><td>1</td><td>6</td><td>-27</td><td></td><td></td><td></td></th>	<td>Fotal</td> <td>ls</td> <td></td> <td>24-65</td> <td>3-14</td> <td>10-23</td> <td>20</td> <td>28</td> <td>48</td> <td>19</td> <td>18</td> <td>61</td> <td>7</td> <td>21</td> <td>3</td> <td>1</td> <td>6</td> <td>-27</td> <td></td> <td></td> <td></td>	Fotal	ls		24-65	3-14	10-23	20	28	48	19	18	61	7	21	3	1	6	-27			
rkansas - 88 Record: 15-6 (3-3) FT Rebounds Fouls FT Blocks Shooting By Pe FG 3P FT Rebounds Fouls FT Shooting By Pe	Kansas - 88 Record: 15-6 (3-3) FT Rebounds Fouls TP AS TO ST Bio Ks H Dead Ball Rebounds 10. Name Min MA MA MA ON DR TO FT AS TO ST Bio Ks H Joad Ball Rebounds 30 Maryam Dauda F 23:42 7.12 1.4 1.2 6 1 7 4 1 6 7 5 10.3 3 1 1 15 FT% 8.8 8.4 ** 20 16 2 1 0 1 15 FT% 8.8 1.4 1 1 0 0 1 15 FT% 8.8 10.0 2 0 1 15 FT% 8.8 10.0 2 0 1 1 0 0 20 20 1 5 4.1 1 0 0 20 21 4.5 3.8 4.2 1												•••				Faul	-					
FT% 10.23 urkansas - 88 Record: 15-6 (3-3) FG 3P FT Rebounds FOILS TO Shooting By Peter	Image: Second Se																						
rkansas - 88 Record: 15-6 (3-3) FG 3P FT Rebounds Fouls To AS TO ST Blocks . Shooting By Pe	Dead Ball Rebounds: Dead Ball Rebounds: Becord: 15-6 (3-3) IO. Name FG 3P FT Rebounds: Foils FP R Storing FP Rs Storing Stori													16	schn	icai	Foul	SIIN	ONE				
TPIAS TO ST - TO ST	Image Image <th< th=""><th></th><th></th><th></th><th></th><th></th><th></th><th></th><th></th><th></th><th></th><th></th><th></th><th>IE</th><th>cnn</th><th>icai</th><th>roui</th><th>SIIN</th><th>ONE</th><th>3P1</th><th>1% 3-1</th><th>4 21.4</th></th<>													IE	cnn	icai	roui	SIIN	ONE	3P1	1% 3-1	4 21.4	
	UName Min MA MA MA No OR TOT F FO F O F S BA MA MA MA No OR TOT F FO F O F S BA MA MA MA No OR TOT F FO F O F S BA MA MA MA MA No OR TOT F F O F S BA MA	Arkans	1sas - 88	Re	cord: 15	i-6 (3-3)								16	cnn	icai	roui	SIIN	ONE	3P1 FT9	1% 3-1 6 10-1	14 21.4 23 43.5	
	2 Samara Spencer G 29:29 4.15 1.5 4.4 1 6 7 5 5 13 4 3 1 0 1 15 F ^{T%} 8.8 100 20 Karley Johnson G 35:49 4.5 2.3 4.6 2 4 6 3 5 14 1 1 0 0 0 2 29 20 Carly Keats G 39:22 6:15 5 0.0 1 1 2 0 0 14 3 1 2 0 0 0 2 7 33 Makayla Daniels G 38:56 7.15 3.6 5.6 0 6 6 2 6 22 7 1 4 1 0 0 20 77 3.23	Arkans	1585 - 88	Re				R	ebou	unds	Fo	ouls	TD					-		3P1 FT9 De	7% 3-1 6 10-2 ead Ball F	14 21.4 23 43.5 Rebounds:	
	20 Karkey Johnson G 5349 4-5 2-3 4-6 2 4-6 3 5 44 1 1 0 0 0 2 29 2md F6%, 6-17 35. 33 Carly Keats G 39.22 6-15 2-5 0-0 1 1 2 0 0 14 3 1 2 0 0 0 22 3pr%, 2-6 33. 33 Makryla Daniels G 33656 7-15 3-6 5-6 0 6 6 2 6 22 7 1 4 1 0 28 Fr%, 1-2 53.				FG	3P	FT						TP				Blo	ocks		3P1 FTS De Sho	% 3-1 6 10-3 ead Ball F	14 21.4 23 43.5 Rebounds: y Period	
2 Samara Spencer G 29:29 4-15 1-5 4-4 1 6 7 5 5 13 4 3 1 0 1 15 FT% 8-8	23 Carly Keats G 39:22 6:15 2:5 0:0 1 1 2 0 0 14 3 1 2 0 0 0 27 3PT% 2:6 33: 33 Makayla Daniels G 38:56 7:15 3:6 5:6 0 6 6 2 6 22 7 1 4 1 0 29 FT% 1:2 5:	NO.	Name	Min	FG M-A	3P M-A	FT M-A	OR	DR	тот	PF 4	FD		AS	то	ST	Blo	BA	+/-	3P1 FT? De Sho	% 3-1 6 10-3 ead Ball F ooting B % 9-1	14 21.4 23 43.5 Rebounds: y Period 9 47.4	
20 Karley Johnson G 35:49 4-5 2-3 4-6 2 4 6 3 5 14 1 1 0 0 0 29 2nd FG% 6-17	43 Makayla Daniels G 38:56 7-15 3-6 5-6 0 6 6 2 6 22 7 1 4 1 0 29 FT% 1-2 50	NO. 30	Name Maryam Dauda F	Min 23:42	FG M-A 7-12	3P M-A 1-4	FT M-A 1-2	оя 6	DR 1	тот 7	PF 4	FD 2	16	AS 2	TO	ST 0	Blc BS 2	BA 0	+/-	3P1 FT9 De Sho 1 st FG9 3P1	% 3-1 % 10-2 ead Ball F 5 boting B % % 9-1 % 3-2	14 21.4 23 43.5 Rebounds: y Period 19 47.4 7 42.5	
23 Carly Keats G 39:22 6-15 2-5 0-0 1 1 2 0 0 14 3 1 2 0 0 27 anter a c		NO. 30 2	Name Maryam Dauda F Samara Spencer G	Min 23:42 29:29	FG M-A 7-12 4-15	3P M-A 1-4 1-5	FT M-A 1-2 4-4	оя 6 1	DR 1 6	тот 7 7	PF 4 5	FD 2 5	16 13	AS 2 4	TO 1 3	ST 0 1	Blc BS 2 0	OCKS BA 0 1	+/- 16 15	3P1 FT% De Sho 1 st FG% 3P1 FT%	7% 3-1 6 10-4 ead Ball F ooting By % 9-1 % 3-7 6 8-8	14 21.4 23 43.5 Rebounds: y Period 19 47.4 7 42.5 8 100	
	ie Emrio Ellio 16:12 22 12 00 0 1 1 2 0 5 0 1 0 2 0 11 1	NO. 30 2 20	Name Maryam Dauda F Samara Spencer G Karley Johnson G	Min 23:42 29:29 35:49	FG M-A 7-12 4-15 4-5	3P M-A 1-4 1-5 2-3	FT M-A 1-2 4-4 4-6	0F 6 1 2	1 6 4	тот 7 7 6	PF 4 5 3	FD 2 5 5	16 13 14	AS 2 4 1	TO 1 3 1	ST 0 1 0	ВІс вs 2 0	0 BA 0 1 0	+/- 16 15 29	3P1 FT9 De Sho 1 st FG9 3P1 FT9 2 nd FG9	7% 3-1 6 10-3 ead Ball F 9 500ting B 9 % 9-1 % 9-1 % 3-5 % 3-5 % 8-8 % 6-1	14 21.4 23 43.5 Rebounds: 9 19 47.4 7 42.5 8 100 17 35.5	
	JO EINING EINS 10.10 2-3 1-2 0-0 0 1 1 2 0 3 0 1 0 2 0 11 3rd FG% 8-15 53.	NO. 30 2 20 23	Name Maryam Dauda F Samara Spencer G Karley Johnson G Carly Keats G	Min 23:42 29:29 35:49 39:22	FG M-A 7-12 4-15 4-5 6-15	3P M-A 1-4 1-5 2-3 2-5	FT M-A 1-2 4-4 4-6 0-0	0F 6 1 2 1	DR 1 6 4 1	тот 7 6 2	PF 4 5 3 0	FD 2 5 5 0	16 13 14 14	AS 2 4 1 3	TO 1 3 1 1	ST 0 1 0 2	Blc BS 2 0 0 0	0 BA 0 1 0 0	+/- 16 15 29 27	3PT FT% De Sho 1 st FG% 3PT FT% 2 nd FG% 3PT	7% 3-1 6 10-2 ead Ball F boting B % 9-1 7% 3-7 6 8-8 % 6-1 7% 2-4	14 21.4 23 43.5 Rebounds: 9 19 47.4 7 42.9 8 100 17 35.3 6 33.3	
		NO. 30 2 20 23 43	Name Maryam Dauda F Samara Spencer G Karley Johnson G Carly Keats G Makayla Daniels G	Min 23:42 29:29 35:49 39:22 38:56	FG M-A 7-12 4-15 4-5 6-15 7-15	3P M-A 1-4 1-5 2-3 2-5 3-6	FT M-A 1-2 4-4 4-6 0-0 5-6	0F 6 1 2 1 0	DR 1 6 4 1 6	тот 7 7 6 2 6	PF 4 5 3 0 2	FD 2 5 5 0 6	16 13 14 14 22	AS 2 4 1 3 7	TO 1 3 1 1 1	ST 0 1 0 2 4	Blc BS 2 0 0 0 1	0 BA 0 1 0 0 0 0	+/- 16 15 29 27 29	3P1 FT% 0 Sho 1 st FG% 3P1 FT% 2 nd FG% 3P1 FT%	No 3-1 6 10-3 aad Ball F boting B % 9-1 % 9-1 % 3-7 % 8-8 % 6-1 % 6-1 % 2-4 % 1-2	14 21.4 23 43.5 Rebounds: 9 y Period 19 19 47.4 7 42.5 8 100 17 35.5 6 33.5 2 50	
43 Makayla Daniels G 38:56 7-15 3-6 5-6 0 6 6 2 6 22 7 1 4 1 0 29 FT% 1-2	34 Jenna Lawrence 14:39 1-3 0-2 0-0 1 4 5 2 1 2 1 1 0 1 0 9 3PT% 3-5 60.0	NO. 30 2 20 23 43 55	Name Maryam Dauda F Samara Spencer G Karley Johnson G Carly Keats G Makayla Daniels G Emrie Ellis	Min 23:42 29:29 35:49 39:22 38:56 16:18	FG M-A 7-12 4-15 4-5 6-15 7-15 2-3	3P M-A 1-4 1-5 2-3 2-5 3-6 1-2	FT M-A 1-2 4-4 4-6 0-0 5-6 0-0	0F 6 1 2 1 0 0	DR 1 6 4 1 6 1	тот 7 6 2 6 1	PF 4 5 3 0 2 2	FD 2 5 5 0 6 0	16 13 14 14 22 5	AS 2 4 1 3 7 0	TO 1 3 1 1 1 1	ST 0 1 0 2 4 0	Blo BS 2 0 0 0 1 2	0 BA 0 1 0 0 0 0 0	+/- 16 15 29 27 29 11	3P1 FT9 De Sho 1 st FG9 3P1 FT9 2 nd FG9 3 rd FG9	7% 3-1 6 10-2 acad Ball F sooting B % 9-1 7% 3-7 6 8-8 % 6-1 7% 2-4 % 1-2 % 8-1 % 8-1	14 21.4 23 43.5 Rebounds: 9 y Period 9 9 47.4 7 42.5 8 100 17 35.3 6 33.3 2 50 55 53.3	
43 Makayla Daniels G 38:56 7.15 3-6 5-6 0 6 6 2 6 2 7 1 4 1 0 29 FT% 1.2 55 Emrie Ellis 16:18 2-3 1-2 0-0 0 1 1 2 0 5 0 1 0 2 0 11 3 rd FG% 8.15	GF1/6 3/3 00.1	NO. 30 2 20 23 43 55 34	Name Maryam Dauda F Samara Spencer G Karley Johnson G Carly Keats G Makayla Daniels G Emrie Ellis Jenna Lawrence	Min 23:42 29:29 35:49 39:22 38:56 16:18 14:39	FG M-A 7-12 4-15 4-5 6-15 7-15 2-3 1-3	3P M-A 1-4 1-5 2-3 2-5 3-6 1-2 0-2	FT M-A 1-2 4-4 4-6 0-0 5-6 0-0 0-0 0-0	0F 6 1 2 1 0 0 1	DR 1 6 4 1 6 1 6 1 4	тот 7 6 2 6 1 5	PF 4 5 3 0 2 2 2 2	FD 2 5 5 0 6 0 1	16 13 14 14 22 5 2	AS 2 4 1 3 7 0 1	TO 1 3 1 1 1 1 1 1	ST 0 1 0 2 4 0 0	Blc BS 2 0 0 0 1 2 1	BA 0 1 0 0 0 0 0 0 0	+/- 16 15 29 27 29 11 9	3P1 FT9 De Sho 1 st FG9 3P1 FT9 2 nd FG9 3 rd FG9 3 rd FG9 3 rd FG9	No 3-1 6 10-2 aad Ball F 10-2 botting B 5 500 0000 B 9-1 7% 9-1 7% 3-7 6 8-8 7% 6-1 7% 2-4 6 1-2 7% 2-4 7% 2-4 7% 3-8 7% 8-1 7% 8-1 7% 3-8	14 21.4 23 43.5 Rebounds: 9 9 47.4 7 42.5 8 100 17 35.3 6 33.3 2 50 15 53.3 5 60.0	
43 Makayla Daniels G 38:56 7.15 3.6 5.6 0 6 6 2 6 22 7 1 4 1 0 29 FT% 1.2 55 Emrie Ellis 16:18 2.3 1.2 0.0 0 1 1 2 0 5 0 1 0 2 0 1 0 2 0 1 0 9 FT% 8.15 34 Jenna Lawrence 11:439 1.3 0.2 20 1 1 1 9 9 FT% 8.15 10 Cristina Sánchez Cerqueira 01:46 1.1 0.0 0.0 1 1 0 0 0 0 1 1 9 FT% 8.15 10 Cristina Sánchez Cerqueira 01:46 1.1 0.0 0.0 1 1 0 0 0 0 0 0 1 1 1 0 0 0 0 0 1 1 1 1 1 1	10 Cristina Sánchez Cerqueira 01:46 1-1 0-0 0-0 0 1 1 0 0 2 0 0 0 0 0 -1 FT% 3-4 73	NO. 30 2 20 23 43 55 34 10	Name Maryam Dauda F Samara Spencer G Karley Johnson G Carly Keats G Makayla Daniels G Emrire Ellis J Jenna Lawrence Cristina Sánchez Cerqueira	Min 23:42 29:29 35:49 39:22 38:56 16:18 14:39	FG M-A 7-12 4-15 4-5 6-15 7-15 2-3 1-3	3P M-A 1-4 1-5 2-3 2-5 3-6 1-2 0-2	FT M-A 1-2 4-4 4-6 0-0 5-6 0-0 0-0 0-0	0F 6 1 2 1 0 0 1 0	DR 1 6 4 1 6 1 4 1 4 1	TOT 7 6 2 6 1 5 1	PF 4 5 3 0 2 2 2 2	FD 2 5 5 0 6 0 1	16 13 14 14 22 5 2 2 2	AS 2 4 1 3 7 0 1	TO 1 3 1 1 1 1 1 1 0	ST 0 1 0 2 4 0 0	Blc BS 2 0 0 0 1 2 1	BA 0 1 0 0 0 0 0 0 0	+/- 16 15 29 27 29 11 9	3P1 FT9 Do Sho 1 st FG9 3P1 FT9 2 nd FG9 3 rd FG9 3 rd FG9 3 rd FG9	% 3-1 % 10-2 aad Ball F 5 poting By % % 9-1 % 9-1 % 9-1 % 9-1 % 9-1 % 9-1 % 9-1 % 6-1 % 6-1 % 6-1 % 6-1 % 6-1 % 6-1 % 8-1 % 8-1 % 8-1 % 8-3-4	14 21.4 23 43.5 Rebounds: 9 9 47.4 7 42.5 8 100 17 35.3 6 33.3 2 50 15 53.3 5 60.0 4 75	
43 Makayla Daniels G 38:56 7:15 3:6 5:6 0 6 6 2 6 2 7 1 4 1 0 29 FT% 1:2 55 Emrie Ellis 16:18 2:3 1:2 0 0 1 1 2 0 1 0 0 0 1 0 2 1 0 0 0 1 0 2 0 1 0 2 0 1 0 2 1 1 0 0 0 1 1 2 1 1 0 0 0 1 1 1 1 0 0 0 1 0 1 1 1 0 <	10 Cristina Sánchez Cerqueira 01:46 1-1 0-0 0-0 0 1 1 0 0 2 0 0 0 0 0 -1 1 eam 2 5 7 0 0 2 2 4th FG% 9-18 50.0 4th FG% 9-18 50.0	NO. 30 2 20 23 43 55 34 10 Team	Name Maryam Dauda F Samara Spencer G Karley Johnson G Carly Keats G Makayla Daniels G Emrie Ellis Jenna Lawrence Cristina Sánchez Cerqueira n	Min 23:42 29:29 35:49 39:22 38:56 16:18 14:39	FG M-A 7-12 4-15 4-5 6-15 7-15 2-3 1-3 1-1	3P M-A 1-4 1-5 2-3 2-5 3-6 1-2 0-2 0-0	FT M-A 1-2 4-4 4-6 0-0 5-6 0-0 5-6 0-0 0-0 0-0	0F 6 1 2 1 0 0 1 0 2	DR 1 6 4 1 6 1 4 1 4 1 5	TOT 7 6 2 6 1 5 1 7	PF 4 5 3 0 2 2 2 0	FD 2 5 5 0 6 0 1 0	16 13 14 14 22 5 2 2 2 0	AS 2 4 1 3 7 0 1 0	TO 1 3 1 1 1 1 1 1 1 2	ST 0 1 0 2 4 0 0	Blc BS 2 0 0 0 1 2 1 2 1	00000000000000000000000000000000000000	+/- 16 15 29 27 29 11 9 -1	3P1 FT9 D0 Sho 1 st FG9 3P1 FT9 2 nd FG9 3P1 FT9 3 rd FG9 3P1 FT9 4 th FG9	% 3-1 6 10-3 asad Ball F 5 boting B % % 9-1 % 9-1 % 9-1 % 9-1 % 9-1 % 9-1 % 9-1 % 9-1 % 8-1 % 8-1 % 8-1 % 8-1 % 8-1 % 8-3 % 8-1 % 8-1 % 8-1 % 8-1 % 8-1 % 8-1 % 8-1 % 8-1 % 8-1 % 8-1 % 8-1 % 8-1 % 9-1	14 21.4 23 43.5 Rebounds: 9 y Period 19 19 47.4 8 100 7 42.5 8 100 17 35.3 6 33.3 2 51 55 60.0 4 75 18 50.0	
43 Makayla Daniels G 38:56 7.15 3:6 5:6 0 6 2 6 2 7 1 4 1 0 29 FT% 1.2 55 Emine Ellis 16:18 2:3 1.2 0:0 0 1 1 2 5 0 1 0 2 0 11 3'' FG% 8:15	34 Jenna Lawrence 114:39 1-3 0-2 0-0 1 4 5 2 1 2 1 1 0 1 0 9 2000 2.5 end	10. 30 2 20 23 43 55	Name Maryam Dauda F Samara Spencer G Karley Johnson G Carly Keats G Makayla Daniels G Emrie Ellis	Min 23:42 29:29 35:49 39:22 38:56 16:18	FG M-A 7-12 4-15 4-5 6-15 7-15 2-3	3P M-A 1-4 1-5 2-3 2-5 3-6 1-2	FT M-A 1-2 4-4 4-6 0-0 5-6 0-0	0F 6 1 2 1 0 0	DR 1 6 4 1 6 1	тот 7 6 2 6 1	PF 4 5 3 0 2 2	FD 2 5 5 0 6 0	16 13 14 14 22 5	AS 2 4 1 3 7 0	TO 1 3 1 1 1 1	ST 0 1 0 2 4 0	Blo BS 2 0 0 0 1 2	0 BA 0 1 0 0 0 0 0	+/- 16 15 29 27 29 11	3P1 FT9 De Sho 1 st FG9 3P1 FT9 2 nd FG9 3 rd FG9	7% 3-1 6 10-2 acad Ball F sooting B % 9-1 7% 3-7 6 8-8 % 6-1 7% 2-4 % 1-2 % 8-1 % 8-1	14 21.4 23 43.5 Rebounds: 9 y Period 9 9 47.4 7 42.5 8 100 17 35.3 6 33.3 2 50 55 53.3	
43 Makayla Daniels G 38:56 7:15 3:6 5:6 0 6 2 6 2 6 2 7 1 4 1 0 2 9 77% 1:2 55 Emrie Ellis 16:18 2:3 1:2 0:0 0 1 1 2 0 5 0 1 0 2 0 11 get P3% 8:15 34 Jenna Lawrence 1:433 1:3 0:2 0:0 1 4 5 2 1 2 1 0 1 0 9 397% 3:5	GF1/6 3/3 00.1	NO. 30 2 20 23 43 55 34	Name Maryam Dauda F Samara Spencer G Karley Johnson G Carly Keats G Makayla Daniels G Emrie Ellis Jenna Lawrence	Min 23:42 29:29 35:49 39:22 38:56 16:18 14:39	FG M-A 7-12 4-15 4-5 6-15 7-15 2-3 1-3	3P M-A 1-4 1-5 2-3 2-5 3-6 1-2 0-2	FT M-A 1-2 4-4 4-6 0-0 5-6 0-0 0-0 0-0	0F 6 1 2 1 0 0 1	DR 1 6 4 1 6 1 6 1 4	тот 7 6 2 6 1 5	PF 4 5 3 0 2 2 2 2	FD 2 5 5 0 6 0 1	16 13 14 14 22 5 2	AS 2 4 1 3 7 0 1	TO 1 3 1 1 1 1 1 1	ST 0 1 0 2 4 0 0	Blc BS 2 0 0 0 1 2 1	BA 0 1 0 0 0 0 0 0 0	+/- 16 15 29 27 29 11 9	3P1 FT9 De Sho 1 st FG9 3P1 FT9 2 nd FG9 3 rd FG9 3 rd FG9 3 rd FG9	No 3-1 6 10-2 aad Ball F 10-2 botting B 5 500 0000 B 9-1 7% 9-1 7% 3-7 6 8-8 7% 6-1 7% 2-4 6 1-2 7% 2-4 7% 2-4 7% 3-8 7% 8-1 7% 8-1 7% 3-8	14 21.4 23 43.5 Rebounds: 9 9 47.4 7 42.5 8 100 17 35.3 6 33.3 2 50 15 53.3 5 60.0	
43 Makayla Daniels G 38:56 7:15 3:6 5:6 0 6 6 2 6 2:7 1 4 1 0 29 FT% 1:2 55 Eminé Ellis 16:18 2:3 1:2 0 0 1 1 2 5 0 1 0 2 0 1 0 2 1 0 0 2 6 0 1 1 2 1 1 0 2 0 1 1 2 1 1 0 2 6 0 1 1 1 0 2 0 1 0 1 1 1 0 0 0 1	10 Cristina Sánchez Cerqueira 01:46 1-1 0-0 0-0 0 1 1 0 0 2 0 0 0 0 0 -1 FT% 3-4 73	NO. 30 2 20 23 43 55 34 10	Name Maryam Dauda F Samara Spencer G Karley Johnson G Carly Keats G Makayla Daniels G Emrire Ellis J Jenna Lawrence Cristina Sánchez Cerqueira	Min 23:42 29:29 35:49 39:22 38:56 16:18 14:39	FG M-A 7-12 4-15 4-5 6-15 7-15 2-3 1-3	3P M-A 1-4 1-5 2-3 2-5 3-6 1-2 0-2	FT M-A 1-2 4-4 4-6 0-0 5-6 0-0 0-0 0-0	0F 6 1 2 1 0 0 1 0	DR 1 6 4 1 6 1 4 1 4 1	TOT 7 6 2 6 1 5 1	PF 4 5 3 0 2 2 2 2	FD 2 5 5 0 6 0 1	16 13 14 14 22 5 2 2 2	AS 2 4 1 3 7 0 1	TO 1 3 1 1 1 1 1 1 0	ST 0 1 0 2 4 0 0	Blc BS 2 0 0 0 1 2 1	BA 0 1 0 0 0 0 0 0 0	+/- 16 15 29 27 29 11 9	3P1 FT9 Do Sho 1 st FG9 3P1 FT9 2 nd FG9 3 rd FG9 3 rd FG9 3 rd FG9	% 3-1 % 10-2 aad Ball F 5 poting By % % 9-1 % 9-1 % 9-1 % 9-1 % 9-1 % 9-1 % 9-1 % 6-1 % 6-1 % 6-1 % 6-1 % 6-1 % 6-1 % 8-1 % 8-1 % 8-1 % 8-3-4	14 21.4 23 43.5 Rebounds: 9 9 47.4 7 42.5 8 100 17 35.3 6 33.3 2 50 15 53.3 5 60.0 4 75	
43 Makayla Daniels G 38:56 7.15 3.6 5.6 0 6 6 2 6 22 7 1 4 1 0 29 FT% 1.2 55 Emite Ellis 16:18 2:3 1.2 0.0 0 1 1 2 5 5 1 0 2 0 11 30 8:15 34 Jenna Lawrence 14:39 1:3 0.2 0.0 1 1 2 1 1 0 0 0 1 30 75 36 375 36 76 0 1 1 0 0 0 1 1 0 0 0 1 30 75 36 75 36 75 36 75 37 75 75 36 75 75 36 75 75 36 75 75 36 75 75 75 75 75 75 75 75 75 75 75 75 75 75 75 75	10 Cristina Sánchez Cerqueira 01:46 1-1 0-0 0-0 0 1 1 0 0 2 0 0 0 0 0 -1 1 eam 2 5 7 0 0 2 2 4th FG% 9-18 50.0 4th FG% 9-18 50.0	NO. 30 2 20 23 43 55 34 10 Team	Name Maryam Dauda F Samara Spencer G Karley Johnson G Carly Keats G Makayla Daniels G Emrie Ellis Jenna Lawrence Cristina Sánchez Cerqueira n	Min 23:42 29:29 35:49 39:22 38:56 16:18 14:39	FG M-A 7-12 4-15 4-5 6-15 7-15 2-3 1-3 1-1	3P M-A 1-4 1-5 2-3 2-5 3-6 1-2 0-2 0-0	FT M-A 1-2 4-4 4-6 0-0 5-6 0-0 5-6 0-0 0-0 0-0	0F 6 1 2 1 0 0 1 0 2	DR 1 6 4 1 6 1 4 1 4 1 5	TOT 7 6 2 6 1 5 1 7	PF 4 5 3 0 2 2 2 0	FD 2 5 5 0 6 0 1 0	16 13 14 14 22 5 2 2 2 0	AS 2 4 1 3 7 0 1 0	TO 1 3 1 1 1 1 1 1 1 2	ST 0 1 0 2 4 0 0	Blc BS 2 0 0 0 1 2 1 2 1	00000000000000000000000000000000000000	+/- 16 15 29 27 29 11 9 -1	3P1 FT9 D0 Sho 1 st FG9 3P1 FT9 2 nd FG9 3P1 FT9 3 rd FG9 3P1 FT9 4 th FG9	% 3-1 6 10-3 asad Ball F 5 boting B % % 9-1 % 9-1 % 9-1 % 9-1 % 9-1 % 9-1 % 9-1 % 9-1 % 8-1 % 8-1 % 8-1 % 8-1 % 8-1 % 8-3 % 8-1 % 8-1 % 8-1 % 8-1 % 8-1 % 8-1 % 8-1 % 8-1 % 8-1 % 8-1 % 8-1 % 8-1 % 9-1	14 21.4 23 43.5 Rebounds: 9 y Period 19 19 47.4 8 100 7 42.5 8 100 17 35.3 6 33.3 2 51 55 60.0 4 75 18 50.0	

Dead Ball

nds: 0, 0

	UK	ARK									
	-		Points from	UK	ARK	Peri	od b	v Pe	riod	Sco	orina
Biggest lead	0 (1 st 10:00)	29 (4 th 6:14)	Turnovers	12	24						TOT
Best Scoring Run	10(2 nd 8:12)	18(1st 3:17)	Paint	34	40		1			-	-
Lead Changes	() C	Second Chance	19	18	UK	10	13	23	15	61
Times Tied	()	Fast Breaks	8	3	ARK	00	15	00	00	88
Time with Lead	00:00	39:38	Bench	35	9	ARK	29	15	22	22	00

NC	'AA	H	ŀ			02			Walton				ile								Attend	lance: 2,7
laba	ma - 86		L	oord: 1	7-6 (4-4)									•	Offici	als: A	ngelica	a Suffre	n, Eric J Bre	wton, I	Nykesh	a Thomp
laba	ina - 00		ne	FG	3P	FT	Be	bou	inds	Fo	uls					Blo	ocks		Sho	otina	By Pe	eriod
NO.	Name		Min	M-A	M-A	M-A	OR	DR	тот	PF	FD	ΤР	AS	то	ST	BS	BA	+/-	1 st FG9		7-16	43.8
21	Essence Cody	F	31:17	6-10	0-1	0-0	4	3	7	4	0	12	0	2	0	1	0	20	3PT	%	3-7	42.9
0	Loyal McQueen	G	28:09	0-7	0-3	2-2	0	1	1	1	3	2	6	2	2	0	1	5	FT%	. :	3-4	75
3	Sarah Ashlee Barker	G	35:49	8-12	3-5	6-9	2	9	11	2	7	25	4	3	3	0	0	22	2nd FG9	6 8	B-13	61.5
23	Jessica Timmons	G	28:01	4-10	2-4	2-2	0	7	7	1	3	12	4	2	0	0	1	16	- 3PT	%	2-5	40.0
32	Aaliyah Nye	G	33:04	5-11	3-7	2-3	1	2	3	3	2	15	1	3	1	1	2	11	FT%		5-6	83.3
13	JeAnna Cunningham		05:25	0-0	0-0	0-0	0	1	1	2	0	0	0	1	0	0	0	-1	3rd FG?	6 1	0-19	52.6
42	Meg Newman		01:22	0-0	0-0	0-0	0	0	0	0	0	0	0	0	0	0	0	-2	3PT	%	5-8	62.5
51	Del'Janae Williams		07:42	1-2	0-1	2-2	0	0	0	1	1	4	0	0	0	0	0	4	FT%		3-3	100
22	Karly Weathers		25:04	6-8	4-6	0-0	3	7	10	2	1	16	4	0	0	1	0	10	4th FG9	6 5	5-12	41.7
31	Naomi Jones		03:18	0-0	0-0	0-0	0	0	0	1	0	0	0	3	0	0	0	-3	3PT		2-7	28.6
5	Reychel Douglas		00:49	0-0	0-0	0-0	0	0	0	0	0	0	0	0	0	0	0	-2	FT%		3-5	60
	n				•		2	4	6			0		0					GM FG9		0-60	50.0
Tear																						
				30-60	12-27	14-18	12	34	46	17	17	86	19	16	6	3	4	16	3PT		2-27	
Tear Tota				30-60	12-27	14-18	12	34	46	17	17	86					4 s::N	<u> </u>		% 1		44.4
					1	14-18	12	34	46	17	17	86					<u> </u>	<u> </u>	3PT FT%	% 1 5 1	2-27 4-18	44.4 77.8 ounds: 1
Tota			Re	cord: 1	6-7 (4-4)							86				Foul	s::N	<u> </u>	3PT FT% De	- 1 % 1 ad Ba	2-27 4-18 Il Rebo	44.4 77.8 ounds: 1
Tota	Is Isas - 70			cord: 1	6-7 (4-4) 3P	FT	Re	bou	nds	Fo	ıls .		Те	chni	cal	Foul	s::N	ONE	3PT FT% De Sho	% 1 % 1 ad Ba	2-27 4-18 II Rebo	44.4 77.8 ounds: 1
Tota Irkar	is sas - 70 Name		Min	Cord: 10 FG M-A	6-7 (4-4) 3P M-A	FT M-A	Rei	bou DR	nds TOT	Fo	IIS . FD	TP	Te AS	chni TO	cal ST	Foul Blo BS	S::N cks BA	ONE +/-	3PT FT% De Sho 1 st FG?	% 1 ad Ba oting	2-27 4-18 II Rebo By Pe 7-17	44.4 77.8 ounds: 1 eriod 41.2
Tota arkar NO. 30	sas - 70 Name Maryam Dauda	F	Min 31:57	FG M-A 3-7	6-7 (4-4) 3P M-A 2-5	FT M-A 2-2	Re or 3	bou DR 1	nds TOT 4	For PF 3	IIS FD 1	TP	Te AS 4	to 3	cal ST 0	Blo BS 3	s::N cks BA 0	+/- -6	3PT FT% De Sho 1 st FG% 3PT	% 1 ad Ba oting	2-27 4-18 II Rebo By Pe 7-17 5-12	44.4 77.8 ounds: 1 eriod 41.2 41.7
Tota Irkar NO. 30 2	sas - 70 Name Maryam Dauda Samara Spencer	G	Min 31:57 36:48	cord: 10 FG M-A 3-7 4-14	6-7 (4-4) 3P M-A 2-5 2-8	FT M-A 2-2 4-5	Rei or 3	bou DR 1 4	nds TOT 4 7	For PF 3 2	IIS FD 1 5	TP 10 14	Te AS 4 2	TO 3 4	ST 0	Blo BS 3 0	S::N Cks BA 0 0	+/- -6 -14	3PT FT% De Sho 1 st FG% 3PT FT%	0 1 0 1 ad Ba 0 1 0 1 0 1 0 1 0 1 0 1 0 1 0 1	2-27 4-18 II Rebo By Pe 7-17 5-12 0-1	44.4 77.8 ounds: 1 eriod 41.2 41.7 0
Tota Tota NO. 30 2 4	is sas - 70 Name Maryam Dauda Samara Spencer Saylor Poffenbarger	G	Min 31:57 36:48 30:16	Cord: 10 FG M-A 3-7 4-14 9-18	6-7 (4-4) 3P M-A 2-5 2-8 4-9	FT M-A 2-2 4-5 1-3	Re ок 3 1	bou DR 1 4 10	nds <u>TOT</u> 4 7 11	For PF 3 2 2	IIS FD 1 5 4	TP 10 14 23	AS 4 2 1	TO 3 4 0	ST 0 1 2	Blo BS 3 0 0	cks BA 0 1	+/- -6 -14	3PT FT% De Sho 1 st FG? 3PT FT% 2 nd FG?	0 1 0 1 ad Ba 0 1 0 1 0 1 0 1 0 1 0 1 0 1 0 1	2-27 4-18 II Rebo By Pe 7-17 5-12 0-1 2-19	44.4 77.8 bunds: 1 eriod 41.2 41.7 0 10.5
NO. 30 2 4 20	Is sas - 70 Name Maryam Dauda Samara Spencer Saylor Poffenbarger Karley Johnson	G G G	Min 31:57 36:48 30:16 25:22	cord: 10 FG M-A 3-7 4-14 9-18 1-4	6-7 (4-4) 3P M-A 2-5 2-8 4-9 0-2	FT M-A 2-2 4-5 1-3 0-0	Re 0R 3 1 0	bou DR 1 4 10 0	nds TOT 4 7 11 0	Fo PF 3 2 2 3	IIS FD 1 5 4 1	TP 10 14 23 2	AS 4 2 1 0	TO 3 4 0 1	ST 0 1 2 1	Blo BS 3 0 0 0	s::N BA 0 0 1 0	+/- -6 -14 -16 -6	3PT FT% De Sho 1 st FG? 3PT FT% 2 nd FG? 3PT	6 1 6 1 6 1 6 7 7 7 6 7	2-27 4-18 II Rebo 7-17 5-12 0-1 2-19 2-11	44.4 77.8 bunds: 1 41.2 41.7 0 10.5 18.2
Tota Tota NO. 30 2 4 20 43	Is sas - 70 Name Maryam Dauda Samara Spencer Saylor Poffenbarger Karley Johnson Makayla Daniels	G	Min 31:57 36:48 30:16 25:22 37:23	cord: 10 FG M-A 3-7 4-14 9-18 1-4 4-8	6-7 (4-4) 3P M-A 2-5 2-8 4-9 0-2 2-5	FT M-A 2-2 4-5 1-3 0-0 1-1	Rei 0R 3 1 0 0	bou DR 1 4 10 0 1	nds TOT 4 7 11 0 1	For PF 3 2 2 3 3	IIS FD 1 5 4 1 2	TP 10 14 23 2 11	AS 4 2 1 0 5	TO 3 4 0 1	ST 0 1 2 1 0	Blo BS 3 0 0 1	cks BA 0 0 1 0 0 1 0	+/- -6 -14 -16 -6 -18	3PT FT% De Sho 1 st FG% 3PT FT% 2 nd FG% 3PT FT%	oting	2-27 4-18 II Rebo By Pe 7-17 5-12 0-1 2-19	44.4 77.8 bunds: 1 41.2 41.7 0 10.5 18.2
NO. 30 2 4 20 43 0	Is sas - 70 Maryam Dauda Samara Spencer Saylor Polfenbarger Karley Johnson Makayla Daniels Taliah Scott	G G G	Min 31:57 36:48 30:16 25:22 37:23 28:54	cord: 10 FG M-A 3-7 4-14 9-18 1-4 4-8 3-14	6-7 (4-4) 3P M-A 2-5 2-8 4-9 0-2 2-5 1-8	FT M-A 2-2 4-5 1-3 0-0 1-1 3-4	Re 0R 3 1 0 0	bou DR 1 4 10 0 1 2	nds <u>tot</u> 4 7 11 0 1 3	For PF 3 2 2 3 3 2 2 3 2	IIS FD 1 5 4 1 2 4	TP 10 14 23 2 11 10	AS 4 2 1 0 5 2	TO 3 4 0 1 1 1	Cal ST 0 1 2 1 0 2	Bloo BS 3 0 0 0 1 0	s::No BA 0 0 1 0 0 1 0	+/- -6 -14 -16 -6 -18 -9	3PT FT% De Sho 1 st FG? 3PT FT% 2 nd FG? 3PT	oting	2-27 4-18 II Rebo 7-17 5-12 0-1 2-19 2-11	44.4 77.8 ounds: 1 eriod 41.2 41.7 0
NO. 30 2 4 20 43 0 55	Is sas - 70 Name Maryam Dauda Samara Spencer Saylor Poffenbarger Karley Johnson Makayla Daniels Taliah Scott Emrie Ellis	G G G	Min 31:57 36:48 30:16 25:22 37:23 28:54 08:03	cord: 10 FG M-A 3-7 4-14 9-18 1-4 4-8 3-14 0-3	6-7 (4-4) 3P M-A 2-5 2-8 4-9 0-2 2-5 1-8 0-1	FT M-A 2-2 4-5 1-3 0-0 1-1 3-4 0-0	Rei 0R 3 3 1 0 0 1 2	bou DR 1 4 10 0 1 2 0	nds TOT 4 7 11 0 1 3 2	For PF 3 2 2 3 3 2 1	IIS FD 1 5 4 1 2 4 0	TP 10 14 23 2 11 10 0	Te AS 4 2 1 0 5 2 1	TO 3 4 0 1 1 1 0	ST 0 1 2 1 0 2 0	Blo BS 3 0 0 0 1 0 0	s::No bA 0 0 1 0 0 1 1 1	+/- -6 -14 -16 -6 -18 -9 -10	3PT FT% De Sho 1 st FG% 3PT FT% 2 nd FG% 3PT FT%	oting	2-27 4-18 II Rebo 7-17 5-12 0-1 2-19 2-11 0-0	44.4° 77.8° punds: 1 41.2° 41.7° 0° 10.5° 18.2° 0°
NO. 30 2 4 20 43 0 55 34	Is sas - 70 Name Maryam Dauda Samara Spencer Saylor Poffenbarger Karley Johnson Makayla Daniels Taliah Scott Emrie Ellis Jenna Lawrence	G G G	Min 31:57 36:48 30:16 25:22 37:23 28:54	cord: 10 FG M-A 3-7 4-14 9-18 1-4 4-8 3-14	6-7 (4-4) 3P M-A 2-5 2-8 4-9 0-2 2-5 1-8	FT M-A 2-2 4-5 1-3 0-0 1-1 3-4	Re or 3 3 1 0 0 1 2 0	bou DR 1 4 10 0 1 2 0 0	nds TOT 4 7 11 0 1 3 2 0	For PF 3 2 2 3 3 2 2 3 2	IIS FD 1 5 4 1 2 4	TP 10 14 23 2 11 10 0 0	AS 4 2 1 0 5 2	TO 3 4 0 1 1 1 1 0 1	Cal ST 0 1 2 1 0 2	Bloo BS 3 0 0 0 1 0	s::No BA 0 0 1 0 0 1 0	+/- -6 -14 -16 -6 -18 -9	3PT FT% De Sho 1 st FG? 3PT FT% 2 nd FG? 3 rd FG?	oting oting 5 7 % 5 % 2 % 2 % 2 % 2 %	2-27 4-18 II Rebo 7-17 5-12 0-1 2-19 2-11 0-0 9-14	44.4 77.8 ounds: 1 41.2 41.7 0 10.5 18.2 0 64.3
rkar NO. 30 2 4 20 43 0 55 34 Tear	Is sas - 70 Name Maryam Dauda Samara Spencer Saylor Poftenbarger Karley Johnson Makayla Daniels Taliah Scott Emrie Ellis Jenna Lawrence n	G G G	Min 31:57 36:48 30:16 25:22 37:23 28:54 08:03	Cord: 11 FG 3-7 4-14 9-18 1-4 4-8 3-14 0-3 0-0	6-7 (4-4) 3P M-A 2-5 2-8 4-9 0-2 2-5 1-8 0-1 0-0	FT M-A 2-2 4-5 1-3 0-0 1-1 3-4 0-0 0-0	Re 0R 3 1 0 0 1 2 0 1	bou DR 1 4 10 0 1 2 0 0 0 3	nds TOT 4 7 11 0 1 3 2 0 4 4	For PF 3 2 2 3 3 2 1 1 1	IIS FD 1 5 4 1 2 4 0 0	TP 10 14 23 2 11 10 0 0 0	Te AS 4 2 1 0 5 2 1 0	TO 3 4 0 1 1 1 1 0 1 0	ST 0 1 2 1 0 2 0 0 0	Blo B 3 0 0 1 0 0 0 0 0 0 0 0 0 0 0 0 0	cks BA 0 0 1 0 0 1 1 0 0 1 1 0	+/- -6 -14 -16 -18 -9 -10 -1	3PT FT% De Sho 1 st FG? 3PT FT% 2 nd FG? 3 rd FG? 3PT	% 1 ad Ba 1 oting 1 % 1	2-27 4-18 II Rebo By Pe 7-17 5-12 0-1 2-19 2-11 0-0 9-14 3-6	44.4' 77.8' punds: 1 41.2' 41.7' 0' 10.5' 18.2' 0' 64.3' 50.0' 71.4'
Tota NO. 30 2 4 20 43 0 55 34 Tear	Is sas - 70 Name Maryam Dauda Samara Spencer Saylor Poftenbarger Karley Johnson Makayla Daniels Taliah Scott Emrie Ellis Jenna Lawrence n	G G G	Min 31:57 36:48 30:16 25:22 37:23 28:54 08:03	cord: 10 FG M-A 3-7 4-14 9-18 1-4 4-8 3-14 0-3	6-7 (4-4) 3P M-A 2-5 2-8 4-9 0-2 2-5 1-8 0-1	FT M-A 2-2 4-5 1-3 0-0 1-1 3-4 0-0	Re 0R 3 1 0 0 1 2 0 1	bou DR 1 4 10 0 1 2 0 0	nds TOT 4 7 11 0 1 3 2 0	For PF 3 2 2 3 3 2 1	IIS FD 1 5 4 1 2 4 0 0	TP 10 14 23 2 11 10 0 0	Te AS 4 2 1 0 5 2 1 0	TO 3 4 0 1 1 1 1 0 1	ST 0 1 2 1 0 2 0	Blo BS 3 0 0 0 1 0 0	s::No bA 0 0 1 0 0 1 1 1	+/- -6 -14 -16 -6 -18 -9 -10	3PT FT% De Sho 1 st FG? 3PT FT% 2 nd FG? 3 rd FG? 3 rd FG? 3PT FT%	3 1 3 1 3 1 3 1 3 3 3 3 3 3 3 3 3 3 3 3 3 3 3 3 3 3	2-27 4-18 II Rebo By Pe 7-17 5-12 0-1 2-19 2-11 0-0 9-14 3-6 5-7	44.4' 77.8' ounds: 1 41.2' 41.7' 0' 10.5' 18.2' 0' 64.3' 50.0' 71.4' 33.3'
rkar NO. 30 2 4 20 43 0 55 34 Tear	Is sas - 70 Name Maryam Dauda Samara Spencer Saylor Poftenbarger Karley Johnson Makayla Daniels Taliah Scott Emrie Ellis Jenna Lawrence n	G G G	Min 31:57 36:48 30:16 25:22 37:23 28:54 08:03	Cord: 11 FG 3-7 4-14 9-18 1-4 4-8 3-14 0-3 0-0	6-7 (4-4) 3P M-A 2-5 2-8 4-9 0-2 2-5 1-8 0-1 0-0	FT M-A 2-2 4-5 1-3 0-0 1-1 3-4 0-0 0-0	Re 0R 3 3 1 0 0 1 2 0 1 1	bou DR 1 4 10 0 1 2 0 0 0 3	nds TOT 4 7 11 0 1 3 2 0 4 4	For PF 3 2 2 3 3 2 1 1 1	IIS FD 1 5 4 1 2 4 0 0	TP 10 14 23 2 11 10 0 0 0	Te AS 4 2 1 0 5 2 1 0 5 1 0 15	TO 3 4 0 1 1 1 0 1 0 11 1	ST 0 1 2 1 0 2 0 0 0	Blo B 3 0 0 1 0 0 1 0 0 4	cks BA 0 0 1 0 0 1 1 0 0 1 1 0	+/- -6 -14 -16 -6 -18 -9 -10 -1 -16	3PT FT% De Sho 1 st FG% 3PT FT% 2 nd FG% 3 rd FG% 3PT FT% 4 th FG%	0 1 0 1	2-27 4-18 II Rebo By Pe 7-17 5-12 0-1 2-19 2-11 0-0 9-14 3-6 5-7 5-18	44.4 77.8 ounds: 1 41.2 41.7 0 10.5 18.2 0 64.3 50.0
NO. 30 2 4 20 43 0 55	Is sas - 70 Name Maryam Dauda Samara Spencer Saylor Poftenbarger Karley Johnson Makayla Daniels Taliah Scott Emrie Ellis Jenna Lawrence n	G G G	Min 31:57 36:48 30:16 25:22 37:23 28:54 08:03	Cord: 11 FG 3-7 4-14 9-18 1-4 4-8 3-14 0-3 0-0	6-7 (4-4) 3P M-A 2-5 2-8 4-9 0-2 2-5 1-8 0-1 0-0	FT M-A 2-2 4-5 1-3 0-0 1-1 3-4 0-0 0-0	Re 0R 3 3 1 0 0 1 2 0 1 1	bou DR 1 4 10 0 1 2 0 0 0 3	nds TOT 4 7 11 0 1 3 2 0 4 4	For PF 3 2 2 3 3 2 1 1 1	IIS FD 1 5 4 1 2 4 0 0	TP 10 14 23 2 11 10 0 0 0	Te AS 4 2 1 0 5 2 1 0 5 1 0 15	TO 3 4 0 1 1 1 0 1 0 11 1	ST 0 1 2 1 0 2 0 0 0	Blo B 3 0 0 1 0 0 1 0 0 4	cks BA 0 0 1 0 0 1 1 0 3	+/- -6 -14 -16 -6 -18 -9 -10 -1 -16	3PT FT% De Sho 1 st FG% 3PT FT% 2 nd FG% 3 rd FG% 3 rd FG% 3PT FT% 4 th FG%	% 1 % 1 ad Ba 3 oting 5 % 5 % 5 % 5 % 5 % 5 % 5 % 5 % 5 % 6 % 6 % 6 % 6 % 6	2-27 4-18 II Rebo By Pe 7-17 5-12 0-1 2-19 2-11 0-0 9-14 3-6 5-7 5-18 1-9	44.4' 77.8 punds: 1 41.2' 41.7' 0' 10.5' 18.2' 0' 64.3' 50.0' 71.4' 33.3' 11.1'
Tota NO. 30 2 4 20 43 0 55 34 Tear	Is sas - 70 Name Maryam Dauda Samara Spencer Saylor Poftenbarger Karley Johnson Makayla Daniels Taliah Scott Emrie Ellis Jenna Lawrence n	G G G	Min 31:57 36:48 30:16 25:22 37:23 28:54 08:03	Cord: 11 FG 3-7 4-14 9-18 1-4 4-8 3-14 0-3 0-0	6-7 (4-4) 3P M-A 2-5 2-8 4-9 0-2 2-5 1-8 0-1 0-0	FT M-A 2-2 4-5 1-3 0-0 1-1 3-4 0-0 0-0	Re 0R 3 3 1 0 0 1 2 0 1 1	bou DR 1 4 10 0 1 2 0 0 0 3	nds TOT 4 7 11 0 1 3 2 0 4 4	For PF 3 2 2 3 3 2 1 1 1	IIS FD 1 5 4 1 2 4 0 0	TP 10 14 23 2 11 10 0 0 0	Te AS 4 2 1 0 5 2 1 0 5 1 0 15	TO 3 4 0 1 1 1 0 1 0 1 1 1 0 1 1 1 0 1 1 1 0 1 1 1 0 1 1 1 0 1 1 1 0 1 1 1 1 1 1 1 1 1 1 1 1 1	ST 0 1 2 1 0 2 0 0 0	Blo B 3 0 0 1 0 0 1 0 0 4	cks BA 0 0 1 0 0 1 1 0 3	+/- -6 -14 -16 -6 -18 -9 -10 -1 -16	3PT FT% De Sho 1 st FG% 3PT FT% 3 rd FG% 3PT FT% 4 th FG% 3PT FT%	% 1 % 1 ad Ba 3 ooting 5 % 5 % 5 % 5 % 5 % 5 % 5 % 5 % 6 % 6 % 6 % 6 % 6 % 6 % 6 % 2	2-27 4-18 II Rebc 7-17 5-12 0-1 2-19 2-11 0-0 3-14 3-6 5-7 5-18 1-9 6-7	44.4 77.8 punds: 1 41.2 41.7 0 10.5 18.2 0 64.3 50.0 71.4 33.3 11.1 85.7

	UA	ARK	-	. —							
r	-		Points from	UA	ARK	Perio	nd h	v Pe	rind	Sco	ning
Biggest lead	25 (3 rd 3:20)	3 (1 st 5:20)	Turnovers	18	9						TOT
Best Scoring Run	14(3 rd 9:45)	12(4 th 3:38)	Paint	32	24						_
Lead Changes	4		Second Chance	9	11	UA	20	23	28	15	86
Times Tied	4		Fast Breaks	21	14	ARK	10	6	00	19	70
Time with Lead	34:01	03:53	Bench	20	10	ARK	19	0	20	19	10

NC							A 01	rka /28/2	asketb Ansa: 24 Mizz I-24 Wo	s at ou Are	Mis: ma, C	olumb	1				011	icials:	Tiffany	Byrd, Bill	Game D	dance: 4
rkans	sas - 67		Rec	cord: 16																		
				FG	3P	F			ound		oul	- I T F	AS	то	ST		ocks	+/-			ng By P	eriod
NO. I	Name		Min	M-A	M-A	M-7	4 C	R	DR TO	DT P	FF	- ···			۰.	BS	BA		1 st	FG%	5-14	35.7
	Maryam Dauda	F	29:05	3-7	1-1	0-0	D .	1	3 4	4 4	1 1	7	2	4	1	4	0	1		3PT%	3-7	42.9
	Samara Spencer	G	38:51	4-8	0-2	5-8			6 6					6	1	0	0	9		FT%	0-0	
	Saylor Poffenbarger	G	37:42	8-13	8-11	0-0		-	9 9			1 - 1	-	4	1	0	0	12	2 nd	FG%	6-12	50.0
	Carly Keats	G	05:35	0-1	0-1	0-0	0 0	D	1 1	1			0	0	0	0	0	2		3PT%	4-8	50.0
	Makayla Daniels	G	40:00	4-12	1-6	4-4	4 3	2	1 3					1	2	1	1	9		FT%	0-0	
20 I	Karley Johnson		34:25	2-7	1-4	2-2	2 3	2	1 3	3 1	1 1	7	0	1	0	0	0	7	3rd	FG%	5-10	50.0
34 .	Jenna Lawrence		08:39	1-1	1-1	0-0	יוכ	1 :	2 3	3 2	2 1	3	0	0	2	1	0	4		3PT%	2-3	66.
55 I	Emrie Ellis		05:43	0-0	0-0	0-0) (D	1 1	1 0) (0	0	0	0	0	0	1		FT%	8-10	8
Team	ı							1	2 3	3		0		0					ath	FG%	6-13	46 3
					12-26	11-1	14 .	7 2		0 4	5 18	3 67	11	16	7	6	1	9	-			37.
Total	ls			22-49	12-26				26 3	3 1										3PT%	3-8	
Fotal	IS			22-49	12-26	11-	14	/ 2	26 3	3 1	5 10		T	echni		-	Is::N		GM	FT% FG% 3PT%	3-4 22-49 12-26	7: 44.9 46.1
	-		1				14	/ 4	26 3	3 1	5 10		T	echni		-	Is::N		GM	FT% FG% 3PT% FT%	3-4 22-49	75 44.9 46.2 78.6
	ls uri - 58		1	22-49					inds	Fo					ical	-		ONE	GМ	FT% FG% 3PT% FT% Dead	3-4 22-49 12-26 11-14 Ball Reb	7: 44.9 46.2 78.0 ounds:
lisso	-		1	cord: 11	-10 (2-6	i)	Rel	bou		Foi		TP			ical	Foul			GМ	FT% FG% 3PT% FT% Dead	3-4 22-49 12-26 11-14	7: 44.9 46.1 78.0 ounds:
lissou	uri - 58	F	Rec	cord: 11 FG	-10 (2-6 3P) FT	Rel	bou	inds	Foi	uls				ical	Foul	cks	ONE	GM	FT% FG% 3PT% FT% Dead	3-4 22-49 12-26 11-14 Ball Reb	7. 44. 46. 78. ounds: eriod 46.
lissou NO. 34	uri - 58 Name Hannah Linthacum	F	Rec	Cord: 11 FG M-A	-10 (2-6 3P M-A) FT M-A	Rel	DR	Inds TOT	Foi	uls FD	ТР	AS	то	ST	Foul Blo BS	CKS BA	•/-	GM	FT% FG% 3PT% FT% Dead Shootin FG%	3-4 22-49 12-26 11-14 Ball Reb ng By P 7-15	79 44.9 46.1 78.1 ounds: eriod 46.1 57.
lissou NO. 34 43	uri - 58 Name Hannah Linthacum Hayley Frank	F	Rec Min 12:32 35:58	Cord: 11 FG M-A 1-3	-10 (2-6 3P M-A 1-2) FT M-A 0-2	Rel or 1	DR 1	Inds TOT 2	Foi PF 2 3	JIS FD 2	TP	AS	TO 2 3	st 0	Bloo BS 1	cks BA 0	+/- -9 1	GM	FT% FG% 3PT% FT% Dead Shootin FG% 3PT% FT%	3-4 22-49 12-26 11-14 Ball Reb 7-15 4-7 0-0	7! 44.1 46.1 78.1 ounds: 'eriod 46.1 57.1
NO. 34 43 0	uri - 58 Name Hannah Linthacum		Rec Min 12:32	Cord: 11 FG M-A 1-3 5-10	-10 (2-6 3P M-A 1-2 1-2) FT M-A 0-2 2-2	Rel or 1 2	DR 1 3	Inds TOT 2 5	Foi PF 2	JIS FD 2 5	TP 3 13	AS 0 4	TO 2 3	ST 0	Bloo BS 1 0	cks BA 0	+/- -9	GM 1 st 2 nd	FT% FG% 3PT% FT% Dead Shootin FG% 3PT% FT% FG%	3-4 22-49 12-26 11-14 Ball Reb 7-15 4-7 0-0 3-8	7 44. 46. 78. ounds: eriod 46. 57. 37.
NO. 34 43 0 4	uri - 58 Name Hanah Linthacum Hayley Frank Grace Slaughter	F	Rec Min 12:32 35:58 38:31	Cord: 11 FG M-A 1-3 5-10 3-11	-10 (2-6 3P M-A 1-2 1-2 1-4	FT M-A 0-2 2-2 2-2	Rel or 1 2 1	DR 1 3 2	Inds TOT 2 5 3	Foi PF 2 3 2	JIS FD 2 5 1	TP 3 13 9	AS 0 4 1	TO = 2 3 0	ST 0 1	Bloo BS 1 0 0	cks BA 0 0 1	+/- -9 1 -8	GM 1 st 2 nd	FT% FG% 3PT% FT% Dead Shootin FG% 3PT% FT%	3-4 22-49 12-26 11-14 Ball Reb 7-15 4-7 0-0	7! 44.9 46.1 78.1 ounds: reriod 46.1 57.1 57.1 0 37.1 66.1
NO. 34 43 0 4 24	uri - 58 Name Hannah Linthacum Hayley Frank Grace Slaughter Mama Dembele	F G G	Rec Min 12:32 35:58 38:31 30:27	cord: 11 FG M-A 1-3 5-10 3-11 0-6	-10 (2-6 3P M-A 1-2 1-2 1-4 0-1	FT M-A 0-2 2-2 2-2 0-0	Rel 0R 1 2 1 0	DR 1 3 2 3	Inds TOT 2 5 3 3	Foi PF 2 3 2 2	JIS FD 2 5 1	TP 3 13 9 0	AS 0 4 1 4	TO 2 3 0 1 6	ST 0 1 0 2	Bloo BS 1 0 0	cks BA 0 0 1 3	+/- -9 1 -8 -16	GM 1 st 2 nd	FT% FG% 3PT% FT% Dead Shootin FG% 3PT% FG% 3PT% FG% 3PT% FT%	3-4 22-49 12-26 11-14 Ball Reb 7-15 4-7 0-0 3-8 2-3 2-2	7! 44.9 46.3 78.0 ounds: 'eriod 46.3 57.0 37.9 66.3 10
NO. 34 43 0 4 24 14	uri - 58 Name Hannah Linthacum Hayley Frank Grace Staughter Mama Dembele Ashton Judd Abby Feit	F G G	Rec Min 12:32 35:58 38:31 30:27 38:02	cord: 11 FG M-A 1-3 5-10 3-11 0-6 8-12	-10 (2-6 3P M-A 1-2 1-2 1-4 0-1 3-4	FT M-A 0-2 2-2 2-2 2-2 0-0 3-3	Rel 0R 1 2 1 0 1	DOU DR 1 3 2 3 5	Inds TOT 2 5 3 3 6	Foi PF 2 3 2 2 4	JIS FD 2 5 1 0 4	TP 3 13 9 0 22	AS 0 4 1 4 3	TO 2 3 0 1 6	ST 0 1 0 2 3	Вю вз 1 0 0 0 0	cks BA 0 1 3 1	+/- -9 1 -16 -5	GM 1 st 2 nd 3 rd	FT% FG% 3PT% FT% Dead Shootin FG% 3PT% FT% FG% SPT% FT% FG%	3-4 22-49 12-26 11-14 Ball Reb 7-15 4-7 0-0 3-8 2-3 2-2 7-17	7! 44.9 46.1 78.0 ounds: eriod 46.1 57.1 0 37.1 66.1 100 41.1
NO. 34 43 0 4 24 14 23	uri - 58 Name Hamah Linthacum Hayley Frank Grace Slaughter Mama Dembele Ashton Judd	F G G	Rec Min 12:32 35:58 38:31 30:27 38:02 30:27	Cord: 11 FG M-A 1-3 5-10 3-11 0-6 8-12 3-8	-10 (2-6 3P M-A 1-2 1-2 1-4 0-1 3-4 3-6	FT M-A 0-2 2-2 2-2 2-2 0-0 3-3 0-0	Rel or 1 2 1 0 1 1	DR 1 3 2 3 5 3	Inds TOT 2 5 3 6 4	Foi PF 2 3 2 2 4 4 4	JIS FD 2 5 1 0 4 3	TP 3 13 9 0 22 9	AS 0 4 1 4 3 0	TO 2 3 0 1 6 1	ST 0 1 0 2 3 0	ВІо вз 1 0 0 0 0	cks BA 0 1 3 1 1	+/- -9 1 -8 -16 -5 -5	GM 1 st 2 nd 3 rd	FT% FG% 3PT% FT% Dead Shootin FG% 3PT% FG% 3PT% FG% 3PT%	3-4 22-49 12-26 11-14 Ball Reb 7-15 4-7 0-0 3-8 2-3 2-2 7-17 3-6	79 44.9 46.3 78.0 ounds: eriod 46.3 57.1 66.3 100 41.3 50.0
NO. 34 43 0 4 24 14 23 5	uri - 58 Name Hannah Linthacum Hayley Frank Grace Slaughter Mama Dembele Ashton Judd Abby Feit Abbey Schreacke	F G G	Rec Min 12:32 35:58 38:31 30:27 38:02 30:27 13:29	Cord: 11 FG M-A 1-3 5-10 3-11 0-6 8-12 3-8 1-5	-10 (2-6 3P M-A 1-2 1-2 1-4 0-1 3-4 3-6 0-2	FT M-A 0-2 2-2 2-2 2-2 2-2 0-0 3-3 0-0 0-0 0-0	Rel 0R 1 2 1 0 1 1 0	DR 1 3 2 3 5 3 2	Inds TOT 2 5 3 6 4 2	For PF 2 3 2 2 4 4 1	JIS FD 2 5 1 0 4 3 0	TP 3 13 9 0 22 9 2	AS 0 4 1 4 3 0 1	TO 3 2 3 0 1 6 1 0 0	ST 0 1 0 2 3 0 0	Blo BS 1 0 0 0 0 0 0	cks BA 0 1 3 1 1 0	+/- -9 1 -8 -16 -5 -5 2	GM 1 st 2 nd 3 rd	FT% FG% 3PT% FT% Dead Shootin FG% 3PT% FG% 3PT% FG% 3PT% FG% 3PT% FG% 3PT% FT%	3-4 22-49 12-26 11-14 Ball Reb 7-15 4-7 0-0 3-8 2-3 2-2 7-17 3-6 3-5	79 44.9 46.3 78.0 ounds: feriod 46.1 57.0 100 41.1 50.0 60
NO. 34 43 0 4 24 14 23 5	uri - 58 Name Hannah Linthacum Hayley Frank Grace Slaughter Mama Dembele Ashton Judd Abby Feit Abbey Schreacke Hilke Feldrappe Sarah Linthacum	F G G	Rec Min 12:32 35:58 38:31 30:27 38:02 30:27 13:29 00:34	FG M-A 1-3 5-10 3-11 0-6 8-12 3-8 1-5 0-0	-10 (2-6 3P M-A 1-2 1-2 1-4 0-1 3-4 3-6 0-2 0-0) FT M-A 0-2 2-2 2-2 2-2 0-0 3-3 0-0 0-0 0-0 0-0	Rel or 1 2 1 0 1 1 0 0	DR 1 3 2 3 5 3 2 0	Inds TOT 2 5 3 3 6 4 2 0	For PF 2 3 2 2 4 4 1 0	JIS FD 2 5 1 0 4 3 0 0 0	TP 3 13 9 0 22 9 2 0	AS 0 4 1 4 3 0 1 0	TO 3 2 3 0 1 6 1 0 0	ST 0 1 0 2 3 0 0 0 0	Bloo BS 1 0 0 0 0 0 0 0 0	cks BA 0 1 3 1 1 0 0	+/- -9 1 -8 -16 -5 -5 2 -2	GM 1 st 2 nd 3 rd	FT% FG% 3PT% FT% Dead Shootin FG% 3PT% FG% 3PT% FG% 3PT% FG% 3PT% FG%	3-4 22-49 12-26 11-14 Ball Reb 7-15 4-7 0-0 3-8 2-3 2-2 7-17 3-6 3-5 4-15	73 44.9 46.3 78.0 0000ds: eriod 46.3 57.0 0 37.9 66.3 100 41.1 50.0 60.2 60.3 100 41.1 50.0 60.3 100 41.2 50.0 60.3 100 100 100 100 100 100 100 100 100 10
NO. 34 43 0 4 24 14 23 5 20 Team	uri - 58 Name Hamah Linthacum Hayley Frank Grace Slaughter Mama Dembele Ashton Judd Abby Feit Abbey Schreacke Hilke Feldrappe Sarah Linthacum	F G G	Rec Min 12:32 35:58 38:31 30:27 38:02 30:27 13:29 00:34	FG M-A 1-3 5-10 3-11 0-6 8-12 3-8 1-5 0-0 0-0	-10 (2-6 3P M-A 1-2 1-2 1-4 0-1 3-4 3-6 0-2 0-0 0-0	FT M-A 0-2 2-2 2-2 0-0 3-3 0-0 0-0 0-0 0-0	Rel or 1 2 1 0 1 1 0 0 0 0 3	DR 1 3 2 3 5 3 2 0 0 3	Inds TOT 2 5 3 3 6 4 2 0 0 0 6	For PF 2 3 2 2 4 4 1 0 0	JIS FD 2 5 1 0 4 3 0 0 0 0	TP 3 13 9 0 22 9 2 0 0 0 0	AS 0 4 1 4 3 0 1 0 0	TO 2 3 0 1 6 1 0 0 0 0 1	ST 0 1 0 2 3 0 0 0 0 0	Blo BS 1 0 0 0 0 0 0 0 0	cks BA 0 0 1 3 1 1 0 0 0 0	+/- -9 1 -8 -16 -5 -5 2 -2 0	GM 1 st 2 nd 3 rd	FT% FG% 3PT% FT% Dead Shootin FG% 3PT% FG% 3PT% FG% 3PT% FG% 3PT%	3-4 22-49 12-26 11-14 Ball Reb 7-15 4-7 0-0 3-8 2-3 2-2 7-17 3-6 3-5 4-15 0-5	7: 44.3 46.3 57. 66.5 57. 66. 57. 66. 50.1 66. 50.1 66. 50.1 66. 50.1 66. 50.1 66. 50.1 66. 50.1 66. 50.1 66. 50.1 66. 50.1 70.1 70.1 70.1 70.1 70.1 70.1 70.1 7
lisson 34 43 0 4 24 14 23 5 20	uri - 58 Name Hamah Linthacum Hayley Frank Grace Slaughter Mama Dembele Ashton Judd Abby Feit Abbey Schreacke Hilke Feldrappe Sarah Linthacum	F G G	Rec Min 12:32 35:58 38:31 30:27 38:02 30:27 13:29 00:34	FG M-A 1-3 5-10 3-11 0-6 8-12 3-8 1-5 0-0	-10 (2-6 3P M-A 1-2 1-2 1-4 0-1 3-4 3-6 0-2 0-0 0-0) FT M-A 0-2 2-2 2-2 2-2 0-0 3-3 0-0 0-0 0-0 0-0	Rel or 1 2 1 0 1 1 0 0 0 0 3	DR 1 3 5 3 2 0 0	Inds TOT 2 5 3 3 6 4 2 0 0 0	For PF 2 3 2 2 4 4 1 0	JIS FD 2 5 1 0 4 3 0 0 0 0	TP 3 13 9 0 22 9 2 0 0	AS 0 4 1 4 3 0 1 0 0 1 3 13	TO 2 3 0 1 6 1 0 0 0 1 1 14	ST 0 1 0 2 3 0 0 0 0 0 0 0 0	Blo BS 1 0 0 0 0 0 0 0 0 1	cks BA 0 1 3 1 1 0 0 0 0 0	+/- -9 1 -8 -16 -5 -5 2 -2 0 -9	GM 1 st 2 nd 3 rd	FT% FG% 3PT% FT% Dead Shooth FG% 3PT% FG% 3PT% FT% FG% 3PT% FT% FG% 3PT% FT% FG% 3PT% FT%	3.4 22-49 12-26 11-14 Ball Reb ng By P 7-15 4-7 0-0 3-8 2-3 2-2 7-17 3-6 3-5 4-15 0-5 2-2	7? 44.4. 78. 78. 78. 78. 78. 78. 78. 78. 78. 78
NO. 34 43 0 4 24 14 23 5 20 Team	uri - 58 Name Hamah Linthacum Hayley Frank Grace Slaughter Mama Dembele Ashton Judd Abby Feit Abbey Schreacke Hilke Feldrappe Sarah Linthacum	F G G	Rec Min 12:32 35:58 38:31 30:27 38:02 30:27 13:29 00:34	FG M-A 1-3 5-10 3-11 0-6 8-12 3-8 1-5 0-0 0-0	-10 (2-6 3P M-A 1-2 1-2 1-4 0-1 3-4 3-6 0-2 0-0 0-0	FT M-A 0-2 2-2 2-2 0-0 3-3 0-0 0-0 0-0 0-0	Rel or 1 2 1 0 1 1 0 0 0 0 3	DR 1 3 2 3 5 3 2 0 0 3	Inds TOT 2 5 3 3 6 4 2 0 0 0 6	For PF 2 3 2 2 4 4 1 0 0	JIS FD 2 5 1 0 4 3 0 0 0 0	TP 3 13 9 0 22 9 2 0 0 0 0	AS 0 4 1 4 3 0 1 0 0 1 3 13	TO 2 3 0 1 6 1 0 0 0 0 1	ST 0 1 0 2 3 0 0 0 0 0 0 0 0	Blo BS 1 0 0 0 0 0 0 0 0 1	cks BA 0 1 3 1 1 0 0 0 0 0	+/- -9 1 -8 -16 -5 -5 2 -2 0 -9	GM 1 st 2 nd 3 rd 4 th	FT% FG% 3PT% FT% Dead Shootin FG% 3PT% FG% 3PT% FG% 3PT% FG% 3PT%	3-4 22-49 12-26 11-14 Ball Reb 7-15 4-7 0-0 3-8 2-3 2-2 7-17 3-6 3-5 4-15 0-5	77 44. 78. ounds: eriod 46. 57. 66. 10 41. 50. 6 26. 0.

	ARK	Mizzou									
Discontinued			Points from	ARK	Mizzou	Period	d by	Peri	od S	Scor	ing
Biggest lead	11 (4 ^{u1} 0:21)	5 (1 st 0:41)	Turnovers	14	7		1st	2nd	3rd	4th	TOT
Best Scoring Run	7(3 rd 6:15)	7(1 st 0:41)	Paint	18	16			-			-
Lead Changes	14	4	Second Chance	6	7	ARK	13	16	20	18	67
Times Tied	7		Fast Breaks	0	0	Mizzou	10	10	20	10	58
Time with Lead	24:31	11:42	Bench	10	11	WIZZOU	10	10	20	10	00

NC	aa)	ZA	V				Au 2/04/2	I Baske ubur 4 Bud \ 023-24	n af Walto	Arl	kan na, Fa	sas ayette									Game Du	me: 5:00 P iration: 2:0 lance: 4,45
Aubur			7	cord: 14										0	ficial	Is: Pua	ılani Sj	ourlock	-Welsh	, Felicia G	irinter, Fra	nk Sterator
Aubur	n - 72		не	FG	3P	FT	Re	bour	nds	Fo	uls					Blo	cks			Shootii	ng By Pe	eriod
NO.	Name		Min	M-A	M-A	M-A	OR	DR 1	тот	PF	FD	TP	AS	то	ST	BS	ΒА	+/-	1 st	FG%	8-13	61.5%
1	Celia Sumbane	F	26:58	3-10	0-0	4-6	1	3	4	5	4	10	0	1	1	1	2	-7		3PT%	1-5	20.0%
14	Taylen Collins	F	34:45	4-9	0-0	4-10	5	6	11	1	8	12	1	0	4	1	0	1		FT%	0-0	0%
2	JaMya Mingo-Ye	oung G	18:00	1-5	0-2	0-0	1	1	2	3	0	2	1	1	1	0	1	6	2nd	FG%	7-18	38.9%
4	Kaitlyn Duhon	G	22:22	4-7	0-1	0-0	0	2	2	4	2	8	0	1	1	0	1	-6		3PT%	0-4	0.0%
23	Honesty Scott-G	Grayson G	36:45	10-20	4-9	3-4	1	4	5	3	2	27	4	2	3	3	0	-2		FT%	3-6	50%
5	Sydney Shaw		30:40	3-9	1-6	0-0	0	6	6	3	0	7	1	1	2	1	0	-2	ard	FG%	3-16	18.8%
12	Mar'shaun Bosti	ic	14:55	0-2	0-0	1-2	1	1	2	4	1	1	5	1	0	0	0	4	-	3PT%	1-2	50.0%
3	McKenna Edding	gs	08:32	1-4	0-2	0-0	1	1	2	4	0	2	1	2	0	0	1	1		FT%	4-8	50%
20	Oyindamola Aki	inbolawa	07:03	1-2	0-0	1-2	1	0	1	1	1	з	0	0	0	0	1	-5	₄th	FG%	9-21	42.9%
Team	1						3	3	6			0		0						3PT%	3-9	33.3%
Total	s			27-68	5-20	13-24	14	27	41	28	18	72	13	9	12	6	6	-2		FT%	6-10	60%
	-									-	-		Te	chn	ical	Foul	eN	ONE	GM	FG%	27-68	39.7%
																		0.12		3PT%	5-20	25.0%
Arkans	sas - 74		Re	cord: 17	7-7 (5-4	i)							-							FT%	13-24	54.2%
				FG	ЗP	FT		boun		For		ТР	AS	то	ST	Blo		+/-		FT% Dead Shootin	13-24 Ball Rebo	54.2% ounds: 7, 0
NO.	Name		Min	FG M-A	3P M-A	FT M-A	OR	DR 1	тот	PF	FD			-		BS	ва		1 st	FT% Dead Shootii FG%	13-24 Ball Rebo ng By Pe 3-18	54.2% ounds: 7, 0 eriod 16.7%
NO. 30	Name Maryam Dauda		Min 31:14	FG M-A 4-8	3P M-A 0-1	FT M-A 4-6	OR 5	DR 1 6	тот 11	PF 4	FD 4	12	0	3	0	BS 4	ВА 0	-10	1 st	FT% Dead Shootii FG% 3PT%	13-24 Ball Rebo ng By Pe 3-18 0-8	54.2% ounds: 7, 0 eriod 16.7% 0.0%
NO. 30 0	Name Maryam Dauda Taliah Scott	G	Min 31:14 40:00	FG M-A 4-8 11-23	3P M-A 0-1 6-12	FT M-A 4-6 5-5	OR 5 0	DR 1 6 2	тот 11 2	PF 4 2	FD 4 8	12 33	0	3 4	0	вs 4 0	ва 0 2	-10 2	1 st	FT% Dead Shootin FG% 3PT% FT%	13-24 Ball Rebo 3-18 0-8 0-0	54.2% ounds: 7, 0 eriod 16.7% 0.0% 0%
NO. 30 0 2	Name Maryam Dauda Taliah Scott Samara Spence	G er G	Min 31:14 40:00 38:14	FG M-A 4-8 11-23 4-11	3P M-A 0-1 6-12 0-2	FT M-A 4-6 5-5 2-4	OR 5 0	DR 1 6 2 3	тот 11 2 3	PF 4 2 3	FD 4 8 4	12 33 10	0 0 5	3 4 2	0 1 1	вs 4 0	BA 0 2 2	-10 2 2	1 st 2 nd	FT% Dead Shootin FG% 3PT% FT% FG%	13-24 Ball Rebo 3-18 0-8 0-0 7-15	54.2% punds: 7, 0 eriod 16.7% 0.0% 0% 46.7%
NO. 30 0 2 4	Name Maryam Dauda Taliah Scott Samara Spence Saylor Poffenbar	G er G irger G	Min 31:14 40:00 38:14 34:55	FG M-A 4-8 11-23 4-11 1-8	3P M-A 0-1 6-12 0-2 0-5	FT M-A 4-6 5-5 2-4 2-2	OR 5 0 0	DR 1 6 2 3 12	11 2 3 13	PF 4 2 3 4	FD 4 8 4 1	12 33 10 4	0 0 5 1	3 4 2 3	0 1 1 0	BS 4 0 0	BA 0 2 2 0	-10 2 2 11	1 st 2 nd	FT% Dead Shootin FG% 3PT% FG% 3PT%	13-24 Ball Rebo 3-18 0-8 0-0 7-15 1-4	54.2% punds: 7, 0 eriod 16.7% 0.0% 0% 46.7% 25.0%
NO. 30 0 2 4 43	Name Maryam Dauda Taliah Scott Samara Spence Saylor Poffenbar Makayla Daniels	G er G irger G	Min 31:14 40:00 38:14 34:55 35:56	FG M-A 4-8 11-23 4-11 1-8 4-12	3P M-A 0-1 6-12 0-2 0-2 0-5 1-5	FT M-A 4-6 5-5 2-4 2-2 6-10	OR 5 0 0 1 3	DR 1 6 2 3 12 3	11 2 3 13 6	PF 4 2 3 4 2	FD 4 8 4 1 11	12 33 10 4 15	0 0 5 1 2	3 4 2 3 3	0 1 1 0 0	BS 4 0 0 0 0	BA 0 2 2 0 2	-10 2 2 11 5	1 st 2 nd	FT% Dead Shootin FG% 3PT% FG% 3PT% FG% FT%	13-24 Ball Rebo 3-18 0-8 0-0 7-15 1-4 4-7	54.2% bunds: 7, 0 16.7% 0.0% 0% 46.7% 25.0% 57.1%
NO. 30 2 4 43 20	Name Maryam Dauda Taliah Scott Samara Spence Saylor Poffenbar Makayla Daniels Karley Johnson	G er G irger G	Min 31:14 40:00 38:14 34:55 35:56 10:55	FG M-A 4-8 11-23 4-11 1-8 4-12 0-0	3P M-A 0-1 6-12 0-2 0-5 1-5 0-0	FT M-A 4-6 5-5 2-4 2-2 6-10 0-0	OR 5 0 0 1 3 0	DR 1 6 2 3 12 3 0	11 2 3 13 6 0	PF 4 2 3 4 2 1	FD 4 8 4 1 11 0	12 33 10 4 15 0	0 0 5 1 2 0	3 4 2 3 3 0	0 1 1 0 0 0	BS 4 0 0 0 0 0	BA 0 2 2 0 2 0 2 0	-10 2 2 11 5 -12	1 st 2 nd 3 rd	FT% Dead Shootin FG% 3PT% FG% 3PT% FT% FT% FG%	13-24 Ball Rebo ng By Pe 3-18 0-8 0-0 7-15 1-4 4-7 10-15	54.2% bunds: 7, 0 16.7% 0.0% 0% 46.7% 25.0% 57.1% 66.7%
NO. 30 2 4 43 20 55	Name Maryam Dauda Taliah Scott Samara Spence Saylor Poffenbar Makayla Daniels Karley Johnson Emrie Ellis	G er G irger G	Min 31:14 40:00 38:14 34:55 35:56	FG M-A 4-8 11-23 4-11 1-8 4-12	3P M-A 0-1 6-12 0-2 0-2 0-5 1-5	FT M-A 4-6 5-5 2-4 2-2 6-10	OR 5 0 1 3 0 0	DR 1 6 2 3 12 3 0 0	11 2 3 13 6 0 0	PF 4 2 3 4 2	FD 4 8 4 1 11	12 33 10 4 15 0 0	0 0 5 1 2	3 4 2 3 3 0 0	0 1 1 0 0	BS 4 0 0 0 0	BA 0 2 2 0 2	-10 2 2 11 5	1 st 2 nd 3 rd	FT% Dead Shootin FG% 3PT% FG% 3PT% FG% 3PT%	13-24 Ball Rebo ng By Pe 3-18 0-8 0-0 7-15 1-4 4-7 10-15 5-8	54.2% bunds: 7, 0 16.7% 0.0% 0% 46.7% 25.0% 57.1% 66.7% 62.5%
NO. 30 2 4 43 20 55 Team	Name Maryam Dauda Taliah Scott Sanara Spence Saylor Poffenbai Makayla Daniels Karley Johnson Emrie Ellis	G er G irger G	Min 31:14 40:00 38:14 34:55 35:56 10:55	FG M-A 4-8 11-23 4-11 1-8 4-12 0-0 0-0	3P M-A 0-1 6-12 0-2 0-5 1-5 0-0 0-0 0-0	FT M-A 4-6 5-5 2-4 2-2 6-10 0-0 0-0	OR 5 0 1 3 0 0 0 6	DR 1 6 2 3 12 3 0 0 3	11 2 3 13 6 0 0 9	PF 4 2 3 4 2 1 2	FD 4 8 4 1 11 0 0	12 33 10 4 15 0 0 0	0 0 5 1 2 0 0	3 4 2 3 3 0 0 0	0 1 1 0 0 0 0	BS 4 0 0 0 0 0 2	BA 0 2 2 0 2 0 0 0	-10 2 2 11 5 -12 12	1 st 2 nd 3 rd	FT% Dead Shootin FG% 3PT% FG% 3PT% FG% 3PT% FT%	13-24 Ball Rebo 3-18 0-8 0-0 7-15 1-4 4-7 10-15 5-8 6-6	54.2% punds: 7, 0 16.7% 0.0% 46.7% 25.0% 57.1% 66.7% 62.5% 100%
NO. 30 2 4 43 20 55	Name Maryam Dauda Taliah Scott Sanara Spence Saylor Poffenbai Makayla Daniels Karley Johnson Emrie Ellis	G er G irger G	Min 31:14 40:00 38:14 34:55 35:56 10:55	FG M-A 4-8 11-23 4-11 1-8 4-12 0-0	3P M-A 0-1 6-12 0-2 0-5 1-5 0-0	FT M-A 4-6 5-5 2-4 2-2 6-10 0-0	OR 5 0 1 3 0 0 0 6	DR 1 6 2 3 12 3 0 0 3	11 2 3 13 6 0 0	PF 4 2 3 4 2 1	FD 4 8 4 1 11 0 0	12 33 10 4 15 0 0	0 0 5 1 2 0 0 0	3 4 2 3 3 0 0 0 0 15	0 1 1 0 0 0 0 0	BS 4 0 0 0 0 0 2 6	BA 0 2 2 0 2 0 0 0 0	-10 2 2 11 5 -12 12 2	1 st 2 nd 3 rd 4 th	FT% Dead Shootin FG% 3PT% FG% 3PT% FG% 3PT% FG% FT% FG%	13-24 Ball Rebo 3-18 0-8 0-0 7-15 1-4 4-7 10-15 5-8 6-6 4-14	54.2% punds: 7, 0 16.7% 0.0% 0% 46.7% 25.0% 57.1% 66.7% 62.5% 100% 28.6%
NO. 30 2 4 43 20 55 Team	Name Maryam Dauda Taliah Scott Sanara Spence Saylor Poffenbai Makayla Daniels Karley Johnson Emrie Ellis	G er G irger G	Min 31:14 40:00 38:14 34:55 35:56 10:55	FG M-A 4-8 11-23 4-11 1-8 4-12 0-0 0-0	3P M-A 0-1 6-12 0-2 0-5 1-5 0-0 0-0 0-0	FT M-A 4-6 5-5 2-4 2-2 6-10 0-0 0-0	OR 5 0 1 3 0 0 0 6	DR 1 6 2 3 12 3 0 0 3	11 2 3 13 6 0 0 9	PF 4 2 3 4 2 1 2	FD 4 8 4 1 11 0 0	12 33 10 4 15 0 0 0	0 0 5 1 2 0 0 0	3 4 2 3 3 0 0 0 0 15	0 1 1 0 0 0 0 0	BS 4 0 0 0 0 0 2 6	BA 0 2 2 0 2 0 0 0 0	-10 2 2 11 5 -12 12	1 st 2 nd 3 rd 4 th	FT% Dead FG% 3PT% FG% 3PT% FG% 3PT% FG% 3PT% FG% 3PT%	13-24 Ball Rebo 3-18 0-8 0-0 7-15 1-4 4-7 10-15 5-8 6-6 4-14 1-5	54.2% punds: 7, 0 ariod 16.7% 0.0% 0% 46.7% 25.0% 57.1% 66.7% 62.5% 100% 28.6% 20.0%
NO. 30 2 4 43 20 55 Team	Name Maryam Dauda Taliah Scott Sanara Spence Saylor Poffenbai Makayla Daniels Karley Johnson Emrie Ellis	G er G irger G	Min 31:14 40:00 38:14 34:55 35:56 10:55	FG M-A 4-8 11-23 4-11 1-8 4-12 0-0 0-0	3P M-A 0-1 6-12 0-2 0-5 1-5 0-0 0-0 0-0	FT M-A 4-6 5-5 2-4 2-2 6-10 0-0 0-0	OR 5 0 1 3 0 0 0 6	DR 1 6 2 3 12 3 0 0 3	11 2 3 13 6 0 0 9	PF 4 2 3 4 2 1 2	FD 4 8 4 1 11 0 0	12 33 10 4 15 0 0 0	0 0 5 1 2 0 0 0	3 4 2 3 3 0 0 0 0 15	0 1 1 0 0 0 0 0	BS 4 0 0 0 0 0 2 6	BA 0 2 2 0 2 0 0 0 0	-10 2 2 11 5 -12 12 2	1 st 2 nd 3 rd 4 th	FT% Dead FG% 3PT% FT% FG% 3PT% FT% FG% 3PT% FG% 3PT% FT%	13-24 Ball Rebo 3-18 0-8 0-0 7-15 1-4 4-7 10-15 5-8 6-6 4-14 1-5 9-14	54.2% punds: 7, 0 ariod 16.7% 0.0% 0% 46.7% 25.0% 57.1% 66.7% 62.5% 100% 28.6% 20.0% 64.3%
NO. 30 2 4 43 20 55 Team	Name Maryam Dauda Taliah Scott Sanara Spence Saylor Poffenbai Makayla Daniels Karley Johnson Emrie Ellis	G er G irger G	Min 31:14 40:00 38:14 34:55 35:56 10:55	FG M-A 4-8 11-23 4-11 1-8 4-12 0-0 0-0	3P M-A 0-1 6-12 0-2 0-5 1-5 0-0 0-0 0-0	FT M-A 4-6 5-5 2-4 2-2 6-10 0-0 0-0	OR 5 0 1 3 0 0 0 6	DR 1 6 2 3 12 3 0 0 3	11 2 3 13 6 0 0 9	PF 4 2 3 4 2 1 2	FD 4 8 4 1 11 0 0	12 33 10 4 15 0 0 0	0 0 5 1 2 0 0 0	3 4 2 3 3 0 0 0 0 15	0 1 1 0 0 0 0 0	BS 4 0 0 0 0 0 2 6	BA 0 2 2 0 2 0 0 0 0	-10 2 2 11 5 -12 12 2	1 st 2 nd 3 rd 4 th	FT% Dead Shootin FG% 3PT% FT% FG% 3PT% FT% FG% 3PT% FT% FG% 3PT% FT% FG%	13-24 Ball Rebo 3-18 0-8 0-0 7-15 1-4 4-7 10-15 5-8 6-6 4-14 1-5 9-14 24-62	54.2% ounds: 7, 0 16.7% 0.0% 0% 46.7% 25.0% 57.1% 66.7% 62.5% 100% 28.6% 20.0% 64.3% 38.7%
NO. 30 2 4 43 20 55 Team	Name Maryam Dauda Taliah Scott Sanara Spence Saylor Poffenbai Makayla Daniels Karley Johnson Emrie Ellis	G er G irger G	Min 31:14 40:00 38:14 34:55 35:56 10:55	FG M-A 4-8 11-23 4-11 1-8 4-12 0-0 0-0	3P M-A 0-1 6-12 0-2 0-5 1-5 0-0 0-0 0-0	FT M-A 4-6 5-5 2-4 2-2 6-10 0-0 0-0	OR 5 0 1 3 0 0 0 6	DR 1 6 2 3 12 3 0 0 3	11 2 3 13 6 0 0 9	PF 4 2 3 4 2 1 2	FD 4 8 4 1 11 0 0	12 33 10 4 15 0 0 0	0 0 5 1 2 0 0 0	3 4 2 3 3 0 0 0 0 15	0 1 1 0 0 0 0 0	BS 4 0 0 0 0 0 2 6	BA 0 2 2 0 2 0 0 0 0	-10 2 2 11 5 -12 12 2	1 st 2 nd 3 rd 4 th GM	FT% Dead FG% 3PT% FG% 3PT% FG% 3PT% FG% 3PT% FG% 3PT%	13-24 Ball Rebo 3-18 0-8 0-0 7-15 1-4 4-7 10-15 5-8 6-6 4-14 1-5 9-14 24-62 7-25	54.2% punds: 7, 0 16.7% 0.0% 0% 46.7% 25.0% 57.1% 66.7% 62.5% 100% 28.6% 20.0% 64.3% 38.7% 28.0%
NO. 30 2 4 43 20 55 Team	Name Maryam Dauda Taliah Scott Sanara Spence Saylor Poffenbai Makayla Daniels Karley Johnson Emrie Ellis	G er G irger G	Min 31:14 40:00 38:14 34:55 35:56 10:55	FG M-A 4-8 11-23 4-11 1-8 4-12 0-0 0-0	3P M-A 0-1 6-12 0-2 0-5 1-5 0-0 0-0 0-0	FT M-A 4-6 5-5 2-4 2-2 6-10 0-0 0-0	OR 5 0 1 3 0 0 0 6	DR 1 6 2 3 12 3 0 0 3	11 2 3 13 6 0 0 9	PF 4 2 3 4 2 1 2	FD 4 8 4 1 11 0 0	12 33 10 4 15 0 0 0	0 0 5 1 2 0 0 0	3 4 2 3 3 0 0 0 0 15	0 1 1 0 0 0 0 0	BS 4 0 0 0 0 0 2 6	BA 0 2 2 0 2 0 0 0 0	-10 2 2 11 5 -12 12 2	1 st 2 nd 3 rd 4 th GM	FT% Dead FG% 3PT% FG% SPT%	13-24 Ball Rebo 3-18 0-8 0-0 7-15 1-4 4-7 10-15 5-8 6-6 4-14 1-5 9-14 24-62 7-25 19-27	54.2% string 16.7% 0.0% 0.0% 0.0% 46.7% 46.7% 62.5% 100% 28.6% 20.0% 64.3% 38.7% 28.0% 70.4%
NO. 30 2 4 43 20 55 Team	Name Maryam Dauda Taliah Scott Sanara Spence Saylor Poffenbai Makayla Daniels Karley Johnson Emrie Ellis	G er G Irger G s G	Min 31:14 40:00 38:14 34:55 35:56 10:55 08:46	FG MA 4-8 11-23 4-11 1-8 4-12 0-0 0-0 24-62	3P M-A 0-1 6-12 0-2 0-5 1-5 0-0 0-0 7-25	FT M-A 4-6 5-5 2-4 2-2 6-10 0-0 0-0 19-27	OR 5 0 1 3 0 0 0 6	DR 1 6 2 3 12 3 0 0 0 3 29	ror 11 2 3 13 6 0 0 9 44	PF 4 2 3 4 2 1 1 1 1 8	FD 4 8 4 1 11 0 0	12 33 10 4 15 0 0 0	0 0 5 1 2 0 0 0	3 4 2 3 3 0 0 0 0 15	0 1 1 0 0 0 0 0	BS 4 0 0 0 0 0 2 6	BA 0 2 2 0 2 0 0 0 0	-10 2 2 11 5 -12 12 2	1 st 2 nd 3 rd 4 th GM	FT% Dead FG% 3PT% FG% SPT%	13-24 Ball Rebo 3-18 0-8 0-0 7-15 1-4 4-7 10-15 5-8 6-6 4-14 1-5 9-14 24-62 7-25 19-27	54.2% vunds: 7, 0 16.7% 0.0% 0% 46.7% 46.7% 62.5% 100% 28.6% 20.0% 64.3% 38.7% 28.0%
NO. 30 0 2 4 43 20 55 Team Total	Name Maryam Dauda Taliah Scott Samara Spence Saylor Poffenba Makayla Daniels Karley Johnson Emrie Ellis s	G ar G rger G s G	Min 31:14 40:00 38:14 34:55 35:56 10:55 08:46	FG MA 4-8 11-23 4-11 1-8 4-12 0-0 0-0 24-62	3P M-A 0-1 6-12 0-2 0-5 1-5 0-0 0-0 7-25 7-25	FT M-A 4-6 5-5 2-4 2-2 6-10 0-0 0-0 19-27	OR 5 0 1 3 0 0 0 6	DR 1 6 2 3 12 3 0 0 3 29 4 0 8 4 0 8 4 0 8 4 0 8 4 8 8 12 9 8 12 12 12 12 12 12 12 12 12 12 12 12 12	11 2 3 13 6 0 9 9 44	PF 4 2 3 4 2 1 2 18	FD 4 8 4 1 11 0 0 28	12 33 10 4 15 0 0 0 74	0 0 5 1 2 0 0 8 7 6	3 4 2 3 3 0 0 0 0 15 echn	0 1 1 0 0 0 0 2 ical	BS 4 0 0 0 0 2 6 Foul	BA 0 2 2 0 2 0 0 0 0 6 s::N	-10 2 2 11 5 -12 12 2	1 st 2 nd 3 rd 4 th GM	FT% Dead FG% 3PT% FG% SPT%	13-24 Ball Rebo 3-18 0-8 0-0 7-15 1-4 4-7 10-15 5-8 6-6 4-14 1-5 9-14 24-62 7-25 19-27	54.2% string 16.7% 0.0% 0.0% 0.0% 46.7% 46.7% 62.5% 100% 28.6% 20.0% 64.3% 38.7% 28.0% 70.4%
NO. 30 0 2 4 43 20 55 Team Total Bigge	Name Maryam Dauda Taliah Scott Samara Spence Saylor Poffenba Makayla Daniels Karley Johnson Emrie Ellis s	G ar G rger G s G s 5 5 (2 rd 4:55)	Min 31:14 40:00 38:14 34:55 35:56 10:55 08:46	FG M-A 4-8 11-23 4-11 1-8 4-12 0-0 0-0 24-62	3P M-A 0-1 6-12 0-2 0-5 1-5 0-0 0-0 7-25 7-25	FT M-A 4-6 5-5 2-4 2-2 6-10 0-0 0-0 0-0 19-27	OR 5 0 1 3 0 0 0 6	DR 1 6 2 3 12 3 0 0 3 29 5 AUB 18	TOT 11 2 3 13 6 0 9 44 44	PF 4 2 3 4 2 1 2 1 2 18	FD 4 8 4 1 11 0 0 28	12 33 10 4 15 0 0 0 74	0 0 5 1 2 0 0 8 7	3 4 2 3 3 0 0 0 0 15 echn	0 1 1 0 0 0 0 2 ical	BS 4 0 0 0 0 2 6 Foul	BA 0 2 2 0 2 0 0 0 0 6 s::N	-10 2 2 11 5 -12 12 2	1 st 2 nd 3 rd 4 th GM	FT% Dead FG% 3PT% FG% SPT%	13-24 Ball Rebo 3-18 0-8 0-0 7-15 1-4 4-7 10-15 5-8 6-6 4-14 1-5 9-14 24-62 7-25 19-27	54.2% string 16.7% 0.0% 0.0% 0.0% 46.7% 46.7% 62.5% 100% 28.6% 20.0% 64.3% 38.7% 28.0% 70.4%
NO. 30 0 2 4 43 20 55 Team Total Bigge Best	Name Maryam Dauda Taliah Scott Saylor Poffenba Makayla Daniels Karley Johnson Emrie Ellis 1 s s est lead 15 Scoring Run 7	G arger G s G 5 (2 rd 4:55) 7(1 ^{s1} 2:38)	Min 31:14 40:00 38:14 34:55 35:56 10:55 08:46	FG M-A 4-8 11-23 4-11 1-8 4-12 0-0 0-0 24-62 24-62 (0:38) 1:28)	3P M-A 0-1 6-12 0-2 0-5 1-5 0-0 0-0 7-25 Point Turno Paint	FT M-A 4-6 5-5 2-4 2-2 6-10 0-0 0-0 19-27 19-27	OR 5 0 0 1 3 0 0 6 6 15	DR 1 6 2 3 12 3 0 0 3 29 5 AUB 18 30	TOT 11 2 3 13 6 0 9 44 44 44	PF 4 2 3 4 2 1 2 18 18 8 K 4 6	FD 4 8 4 1 11 0 0 28	12 33 10 4 15 0 0 74	0 0 5 1 2 0 0 8 7 6	3 4 2 3 3 0 0 0 0 15 cchn	0 1 1 0 0 0 2 ical	BS 4 0 0 0 0 2 Foul Foul th T(BA 0 2 2 0 2 0 0 0 0 6 s::N	-10 2 2 11 5 -12 12 2	1 st 2 nd 3 rd 4 th GM	FT% Dead FG% 3PT% FG% SPT%	13-24 Ball Rebo 3-18 0-8 0-0 7-15 1-4 4-7 10-15 5-8 6-6 4-14 1-5 9-14 24-62 7-25 19-27	54.2% string 16.7% 0.0% 0.0% 0.0% 46.7% 46.7% 62.5% 100% 28.6% 20.0% 64.3% 38.7% 28.0% 70.4%
NO. 30 0 2 4 43 20 55 Team Total Bigge Best Lead	Name Maryam Dauda Taliah Scott Samara Spence Saylor Poffenba Makayla Daniels Karley Johnson Emrie Ellis s	G ar G rger G s G s 5 5 (2 rd 4:55)	Min 31:14 40:00 38:14 34:55 35:56 10:55 08:46 10:55 08:46 11:55 08:46 11:55 08:46	FG MA 4-8 11-23 4-11 1-8 4-12 0-0 0-0 24-62 (0:38) 1:28)	3P M-A 0-1 6-12 0-2 0-5 1-5 0-0 0-0 7-25 Point Turno Paint Secon	FT M-A 4-6 5-5 2-4 2-2 6-10 0-0 0-0 0-0 19-27	OR 5 0 0 1 3 0 0 6 6 15	DR 1 6 2 3 12 3 0 0 3 29 5 AUB 18	TOT 11 2 3 13 6 0 9 44 44	PF 4 2 3 4 2 1 2 18 18 8 K 4 6 6	FD 4 8 4 1 11 0 0 28 Pe	12 33 10 4 15 0 0 74	0 0 5 1 2 0 0 8 T e	3 4 2 3 3 0 0 0 0 15 cchn	0 1 1 0 0 0 2 ical	BS 4 0 0 0 0 2 Foul Foul th T(BA 0 2 2 0 2 0 0 0 0 0 5 5::N	-10 2 2 11 5 -12 12 2	1 st 2 nd 3 rd 4 th GM	FT% Dead FG% 3PT% FG% SPT%	13-24 Ball Rebo 3-18 0-8 0-0 7-15 1-4 4-7 10-15 5-8 6-6 4-14 1-5 9-14 24-62 7-25 19-27	54.2% string 16.7% 0.0% 0.0% 0.0% 46.7% 46.7% 62.5% 100% 28.6% 20.0% 64.3% 38.7% 28.0% 70.4%

6 Kenza Salgues Totals

Official Basketball Box Score - Final Arkansas at Florida Game Time: 6:00 PM Game Duration: 1:54 Attendance: 1:407 Marshar III КСЛЛ Officials: Mich Record: 17-8 (5-5) FG 3P Min M-A M-A F 29:33 1-4 1-1 G 39:01 6-19 2-10 G 34:33 6-12 2-10 G 34:33 6-12 3-7 G 37:21 8-12 5-6 17:55 0-0 0-0 0:30:3 1-2 0-1 kansas - 81 FT TP AS TO ST Blocks Shoo ing By iod lebounds Fouls +/- Rebounds Fouls TV AS TO ST Bitocks NO. Name st FG% M-A 4-16 25.09 No. Name Source A start and a start and a start and a start a 3PT% FT% Md FG% -13 -3 -8 -7 0 9 2 3-9 2-2 33.3% 100% 2-2 6-6 7-7 0-0 5-5 0-0 0-0 11-17 64.7% 3PT% FT% 5-9 8-8 55.6% 100% FT% FG% 3PT% FT% 6-11 2-4 9-9 54.5% 50.0% 100% 0 1 1 1 Team FT% 9.9 h FG% 4-14 3PT% 1-5 FT% 1-1 M FG% 25-58 3PT% 11-27 FT% 20-20 25-58 11-27 20-20 9 25 34 14 18 81 13 17 5 1 3 4 Technical Fouls::NONE th FG% 3PT% FT% M FG% 28.6% 20.0% 100% 43.1% 40.7% Totals 100.0% Record: 12-9 (3-6) FG 3P Max MA MA F 2425 3-7 1-1 G 2818 4-7 2-3 G 12:43 1-1 0-0 G 20:09 3-11 2-6 G 12:43 1-1 0-0 G 26:20 3-11 2-6 G 12:43 1-2 2-0 0:551 2-2 0-0 0:65:09 1-1 0-0 0:65:09 1-1 1-1 Dead Ball Reb unds: 0, ' Florida - 85 Shooting By st FG% 8-20 iod NO. Name 8-20 2-4 4-4 9-15 40.09 NO. Name 25 Faith Dut 4 Zipporah Broughton 5 Alberte Rimdal 13 Laila Reynolds 20 Jeriah Warren 2 Aliyah Matharu 23 Leilani Correa 21 Eriny Kindred 9 Alexia Dizeko 6 Kenza Schuse 3PT% FT% Md FG% 50.0% 100%

60.0% 3PT% FT% FG% 3PT% FT% 3-4 3-4 6-18 3-7 0-0 75.0% 75% 33.3% 42.9% 09 0% 47.4% 42.9% 100% 44.4% 50.0% 90.9% FT% 3PT% FT% SM FG% 3PT% FT% 9-19 3-7 3-3 32-72 11-22 10-11 Technical Fouls: NONE Dead Ball Rebounds: 0, 0

	UA	Gators									
			Points from	UA	Gators	Perio	1 hv	Peri	od S	Scol	ina
Biggest lead	10 (3 rd 1:30)	9 (1 st 2:42)	Turnovers	19	20						TOT
Best Scoring Run	9(3 rd 4:35)	11(1 st 2:42)	Paint	26	40						
Lead Changes	1		Second Chance	13	16	UA	13	35	23	10	81
Times Tied	9)	Fast Breaks	9	8	Gators	~~	~ 1	40	~ 4	85
Time with Lead	14:28	21:00	Bench	2	43	Gators	22	24	15	24	85

0 Grace Staughter G 88:15 5:10 0.3 0.0 1 2 3 0 1 1 0 1 1 0 1 1 0 1 1 0 1 1 0 1 1 0 1 1 0 1 1 0 1 1 0 1 1 0 1 1 0 1 1 0 1 1 0 1 1 0 1 1 0 1 1 0 1 1 0			2				2	023-24	4 Wom	en's	Baske	etpall				01	ficials	: Micha	el M	Connell, If	/ Seales, E	Brian Garl	
NO. Name Min u.a u.a <thu.a< th=""> u.a <thu.a< th=""> <thu.a< <="" th=""><th>lissouri - 68</th><th></th><th>Re</th><th></th><th><u>`</u></th><th></th><th>D</th><th></th><th></th><th>5.</th><th>ula</th><th></th><th></th><th></th><th></th><th>Die</th><th>aka</th><th></th><th>_</th><th>01</th><th></th><th>and and</th></thu.a<></thu.a<></thu.a<>	lissouri - 68		Re		<u>`</u>		D			5.	ula					Die	aka		_	01		and and	
43 Hayley Frank F 3000 7.17 4.11 1 5 6 4 2 2 3 0 0 1 1 0 0 0 0 1 2 3 0 0 1 1 0 0 0 0 1 2 3 0 0 1 1 1 0 0 0 1 1 1 1 1 0 0 0 1 1 1 0 <th>NO Nama</th> <th></th> <th>Min</th> <th></th> <th></th> <th></th> <th></th> <th></th> <th></th> <th></th> <th></th> <th>TΡ</th> <th>AS</th> <th>то</th> <th>ST</th> <th></th> <th></th> <th>+/-</th> <th>15</th> <th></th> <th></th> <th></th>	NO Nama		Min									TΡ	AS	то	ST			+/-	15				
Grade Staughter Grade Staughter <td< td=""><td></td><td>F</td><td></td><td></td><td></td><td>-</td><td></td><td></td><td></td><td></td><td></td><td>22</td><td>2</td><td>3</td><td>0</td><td></td><td></td><td>-4</td><td>Ľ</td><td></td><td></td><td>50.0</td></td<>		F				-						22	2	3	0			-4	Ľ			50.0	
4 Mana Dembele G 34:40 4.10 25 3 0 7 7 4 3 3 5 2 2 0 1 3 30 5 2 2 0 1 3 30 5 2 2 1 1 0 0 0 0 0 0 2 2 1 1 0 <td></td> <td></td> <td></td> <td></td> <td></td> <td></td> <td>1</td> <td></td> <td></td> <td></td> <td>-</td> <td></td> <td>00.0</td>							1				-											00.0	
23 Abbey Schreacke G 3127 3.8 2.7 1.1 0 2 2 1 9 6 1 0 0 0 1 0<				4-10	2-5		0	7	7		3				-	0		5	2	d FG%	4-13	30.8	
24 Astron Judd G 3543 5-10 2-5 0-1 0 6 6 4 2 2 0 1 1 1 0 <td></td> <td>-</td> <td></td> <td>~</td> <td></td> <td></td> <td></td> <td></td> <td></td> <td>2</td> <td></td> <td></td> <td></td>											-		~						2				
14 Abby Feit 0744 0.1 0.1 0.0				5-10	2-5	0-1		6	6		2			3			0					100	
5 Hilke Feldrappe 1238 13 0.2 0.0 0 1 1 0 1 2 0 1 1 0 0 0 0 0 0 0 0 0 1 1 0 0 0 0 0 0 0 1 0 0 0 0 0 0 0 0 0 0 0 0	14 Abby Feit		07:44	0-1	0-1	0-0	0	0	0	4	0	0	0	0	0	0	0	-3	2	d FG%	2.11		
34 Hannah Linthacum 07:56 0-0 0-0 0-0 0 <td< td=""><td>5 Hilke Feldrappe</td><td></td><td>12:38</td><td>1-3</td><td>0-2</td><td>0-0</td><td>0</td><td>1</td><td>1</td><td>0</td><td>1</td><td>2</td><td>0</td><td>0</td><td>0</td><td>0</td><td>0</td><td>-11</td><td>3</td><td></td><td></td><td></td></td<>	5 Hilke Feldrappe		12:38	1-3	0-2	0-0	0	1	1	0	1	2	0	0	0	0	0	-11	3				
20 Sarah Linthacum 00:25 0-0 0-0 0-0 0	34 Hannah Linthacum		07:56	0-0	0-0	0-0	0	1	1	1	0	0	0	2	0	0	0	-13				80	
Totals 2 3 5 0 0 - prys 4.11 98.7 Totals 25-59 10.34 8.10 4 27 31 19 16 14 3 2 3 -	20 Sarah Linthacum		00:25	0-0	0-0	0-0	0	0	0	0	0	0	0	0	0	0	0	-1	41				
Totals 25-59 10-34 9-10 4 27 31 19 11 68 15 14 3 2 3 7.7 GM FGK, 25-59 10-34 9-10 4 27 31 19 11 68 15 14 3 2 3 7.7 GM FGK, 25-59 42.3 7.75 GM FGK, 25-59 42.3 7.75 8.10 8.01 7.75 8.10 8.01 7.75 8.10 8.01 7.75 8.10 8.01 7.75 8.10 8.01 7.75 8.10 8.1 1.2 9.1 1.0 0.1 1.1 1.1 1.1 1.1 1.4 2 1.1 1.1 1.1 1.1 1.1 1.1 1.1 1.1 1.1 1.1 1.1 1	Team						2	3	5			0		0									
Technical Fouls::NONE Cold FG%, 2559 42, 3PT%, 1034 29, 3PT%, 1034 20, 3PT%, 1034 29, 3PT%, 1034 29, 3PT%, 1034 20, 3PT%,	Totals			25-59	10-34	8-10	4	27	31	19	11	68	15	14	3	2	3	-7				66.7	
Incases - 75 Record: 18-9 (6-6) Image: Control in the image: Contrel in the image: Control in the image: Control in the																							
Ansas - 75 Record: 18-9 (6-6) Daad Ball Rebounds Form													Te	echn	ical	Foul	ls::N	ONE	G	M FG%	25-59	42.4	
rkansas - 75 Record: 169 (6-6) NO. Name Min M.A M.A M.A N.A O D.R To Fouls TP A.S TO ST Biocks 14 30 Mayam Dauda F 55.45 8-12 0.0 2.3 2 3 5 3 4 18 4 3 1 2 0 1 10 2 0 1 5 5 1 5 2 1 1 1 2 0 1 0 1 1 0 1 1 0 1 1 1 3 2 1 1 0 0 1 0 1 0 1 1 0 1 1 1 3 2 1 1 0 0 1 0 0 1 0 1 1 1 1 1 1 1 1 0 0 0 <td< td=""><td></td><td></td><td></td><td></td><td></td><td></td><td></td><td></td><td></td><td></td><td></td><td></td><td>Te</td><td>echn</td><td>ical</td><td>Foul</td><td>ls::N</td><td>ONE</td><td>G</td><td></td><td></td><td></td></td<>													Te	echn	ical	Foul	ls::N	ONE	G				
No. Min Min <th></th> <th>Te</th> <th>echn</th> <th>ical</th> <th>Foul</th> <th>ls::N</th> <th>ONE</th> <th>G</th> <th>3PT%</th> <th>10-34</th> <th>29.4</th>													Te	echn	ical	Foul	ls::N	ONE	G	3PT%	10-34	29.4	
NO. Name Min M.A M.A M.A M.A M.A M.A M.A OR DR TO PF DF AS TO ST BS A.4 TO DR TO PF DF AS TO ST BS BA +' TIT FG% TO ST DS TO PF DF AS TO ST BS BA +' TIT FG% TO ST ST </th <th></th> <th></th> <th>Pa</th> <th></th> <th>0 /6 6</th> <th></th> <th></th> <th></th> <th></th> <th></th> <th></th> <th></th> <th>Те</th> <th>echn</th> <th>ical</th> <th>Fou</th> <th>ls::N</th> <th>ONE</th> <th>G</th> <th>3PT% FT%</th> <th>10-34 8-10</th> <th>42.4 29.4 80.0 ounds: '</th>			Pa		0 /6 6								Те	echn	ical	Fou	ls::N	ONE	G	3PT% FT%	10-34 8-10	42.4 29.4 80.0 ounds: '	
2 Samirar Spencer G 37:16 4:13 1.5 5.6 1 4 5 2 4 4 6 0 0 1 0 2 4 Saylor Portherbarger G 3856 5.10 3.7 0.0 1	ırkansas - 75		Re				B	abou	nde	Fo		1	1	echn					G	3PT% FT% Dead	10-34 8-10 Ball Reb	29.4 80.0 ounds: '	
2 Samirar Spencer G 37:16 4:13 1.5 5.6 1 4 5 2 4 4 6 0 0 1 0 2 4 Saylor Portherbarger G 3856 5.10 3.7 0.0 1				FG	3P	FT						ТР	1	1		Blo	ocks	 		3PT% FT% Dead Shooti	10-34 8-10 Ball Reb	29.4 80.0 ounds: '	
4 Saylor Potfenbarger G 38:56 5-10 3-7 0-0 1 10 11 3 2 1 1 0 2 2 1 1 0 2 2 1 1 0 0 3 3 1 3 2 1 1 0 2 2 1 1 0 0 3 3 1 3 2 1 1 0 0 2 2 1 1 0 0 2 3 1 3 2 2 1 1 0 0 0 0 3 3 1 3 2 1 1 0	NO. Name	F	Min	FG M-A	3P M-A	FT M-A	OR	DR	тот	PF	FD		AS	то	ST	Blo	DCKS BA	+/-		3PT% FT% Dead Shooti	10-34 8-10 Ball Reb ng By P 10-17	29.4 80.0 ounds: ' eriod 58.8	
20 Karley Johnson G 26:49 2.3 1.2 0.0 1 3 4 1 2 5 0 1 0 0 3 44 1 2 5 0 1 0 0 3 3 44 1 2 5 0 1 1 0 0 3 3 44 1 2 5 0 0 1 0 0 0 3 3 3 1 2 1 0 0 0 1 1 0 1 1 0 1 1 0 1 1 0 1 1 0 1 1 0 1 1 0 1 1 0 1 1 0 1 1 0 0 1 1 0 1 1 0 1 1 0 1 1 0 1 1 0 1 1 0 0 1 1 0 1 1 0 0 1 1 <td< td=""><td>NO. Name 30 Maryam Dauda</td><td></td><td>Min 35:45</td><td>FG M-A 8-12</td><td>3P M-A 0-0</td><td>FT M-A 2-3</td><td>оя 2</td><td>DR 3</td><td>тот 5</td><td>PF 3</td><td>FD 4</td><td>18</td><td>AS 4</td><td>то 3</td><td>ST</td><td>Blc BS 2</td><td>DCKS BA 0</td><td>+/- 9</td><td></td><td>3PT% FT% Dead Shooti # FG% 3PT%</td><td>10-34 8-10 Ball Reb ng By P 10-17 0-1</td><td>29.4 80.0 ounds: '</td></td<>	NO. Name 30 Maryam Dauda		Min 35:45	FG M-A 8-12	3P M-A 0-0	FT M-A 2-3	оя 2	DR 3	тот 5	PF 3	FD 4	18	AS 4	то 3	ST	Blc BS 2	DCKS BA 0	+/- 9		3PT% FT% Dead Shooti # FG% 3PT%	10-34 8-10 Ball Reb ng By P 10-17 0-1	29.4 80.0 ounds: '	
43 Makayla Daniels G 814.8 5-11 0-2 4-5 1 5 6 2 7 14 2 2 1 0 0 3 3 FT% 2.3 Carly Keats 25:11 4-9 2.4 1.1 0 1 1 0 1 1 0 0 1 1 0 0 0 1 2 2 1 0 0 3 3 FT% 2.3 Carly Keats 25:11 4-9 2.4 1.1 0 1 1 0<	NO. Name 30 Maryam Dauda 2 Samara Spencer	G	Min 35:45 37:16	FG M-A 8-12 4-13	3P M-A 0-0 1-5	FT M-A 2-3 5-8	0R 2 1	DR 3 4	тот 5 5	PF 3 2	FD 4 4	18 14	AS 4 6	TO 3 4	ST	Blo BS 2 0	ocks BA 0 1	+/- 9 10	1*	3PT% FT% Dead Shooti # FG% 3PT% FT%	10-34 8-10 Ball Reb ng By P 10-17 0-1 3-4	29.4 80.0 ounds: ' eriod 58.8 0.0 75	
23 Carly Keats 25.11 4-9 2.4 1.1 0 1 1 0 0 0 0 0 0 0 0 0 0 1 2 2 0 0 0 0 1 2 2 0 0 0 0 1 2 2 0 0 0 1 2 2 0 0 0 0 1 2 2 0 0 0 1 2 2 0 0 0 0 1 2 2 0 0 0 0 1 2 2 0 0 0 0 0 0 0 0 0 1 2 2 0 <td>NO. Name 30 Maryam Dauda 2 Samara Spencer 4 Saylor Poffenbarge</td> <td>G er G</td> <td>Min 35:45 37:16 38:56</td> <td>FG M-A 8-12 4-13 5-10</td> <td>3P M-A 0-0 1-5 3-7</td> <td>FT M-A 2-3 5-8 0-0</td> <td>0R 2 1</td> <td>DR 3 4 10</td> <td>тот 5 5 11</td> <td>PF 3 2 3</td> <td>FD 4 4</td> <td>18 14 13</td> <td>AS 4 6 2</td> <td>TO 3 4 2</td> <td>ST 1 0 1</td> <td>Blc BS 2 0 1</td> <td>DCKS BA 0 1 0</td> <td>+/- 9 10 2</td> <td>1*</td> <td>3PT% FT% Dead Shooti # FG% 3PT% FT% dd FG%</td> <td>10-34 8-10 Ball Reb 10-17 0-1 3-4 9-16</td> <td>29.4 80.0 ounds: eriod 58.8 0.0 75 56.3</td>	NO. Name 30 Maryam Dauda 2 Samara Spencer 4 Saylor Poffenbarge	G er G	Min 35:45 37:16 38:56	FG M-A 8-12 4-13 5-10	3P M-A 0-0 1-5 3-7	FT M-A 2-3 5-8 0-0	0R 2 1	DR 3 4 10	тот 5 5 11	PF 3 2 3	FD 4 4	18 14 13	AS 4 6 2	TO 3 4 2	ST 1 0 1	Blc BS 2 0 1	DCKS BA 0 1 0	+/- 9 10 2	1*	3PT% FT% Dead Shooti # FG% 3PT% FT% dd FG%	10-34 8-10 Ball Reb 10-17 0-1 3-4 9-16	29.4 80.0 ounds: eriod 58.8 0.0 75 56.3	
55 Emrie Ellis 04:15 0-1 0-0 0 1 1 0 0 0 0 0 1 -2 2 0 0 0 1 -2 397% 1.7 14.1 Feam 28-59 7-20 12-17 6 29 35 11 19 75 14 12 4 3 2 7 4 FF% 1-2 56 Totals 28-59 7-20 12-17 6 29 35 11 19 75 14 12 4 3 2 2 4 6 7 2 11 18.3 FF% 6 77 0 12 1 14 12 4 3 2 7 4 4 6 7 2 16 6 7 14.1 14 12 4 13 2 1 1 18.3 3 4 7 5 6 7 3 6 7 3 3 7 7 8 8	NO. Name 30 Maryam Dauda 2 Samara Spencer 4 Saylor Poffenbarge 20 Karley Johnson	G er G G	Min 35:45 37:16 38:56 26:49	FG M-A 8-12 4-13 5-10 2-3	3P M-A 0-0 1-5 3-7 1-2	FT M-A 2-3 5-8 0-0 0-0	OR 2 1 1	DR 3 4 10 3	тот 5 5 11 4	PF 3 2 3 1	FD 4 4 1 2	18 14 13 5	AS 4 6 2 0	TO 3 4 2 0	ST 1 1 1	Blc BS 2 0 1 0	0 BA 0 1 0 0	+/- 9 10 2 -2	1*	3PT% FT% Dead Shooti # FG% 3PT% FT% dd FG% 3PT%	10-34 8-10 Ball Reb 10-17 0-1 3-4 9-16 5-9	29.4 80.0 ounds: eriod 58.8 0.0 75 56.3 55.6	
Team 0 2 2 0 0 - FT% 1.2 5 Totals 28-59 7-20 12-17 6 29 35 11 19 75 14 12 4 3 2 7 4 th FG% 2-11 18 Technical Fouls::NONE GM FG% 2-11 18 Technical Fouls::NONE GM FG% 2-11 18 Technical Fouls::NONE Technical Fouls::NONE	NO. Name 30 Maryam Dauda 2 Samara Spencer 4 Saylor Poffenbarge 20 Karley Johnson 43 Makayla Daniels	G er G G	Min 35:45 37:16 38:56 26:49 31:48	FG M-A 8-12 4-13 5-10 2-3 5-11	3P M-A 0-0 1-5 3-7 1-2 0-2	FT M-A 2-3 5-8 0-0 0-0 4-5	OR 2 1 1 1 1	DR 3 4 10 3 5	тот 5 11 4 6	PF 3 2 3 1 2	FD 4 4 1 2 7	18 14 13 5 14	AS 4 6 2 0 2	TO 3 4 2 0 2	ST 1 0 1 1 1	Blc BS 2 0 1 0 0	0 BA 0 1 0 0 0 0	+/- 9 10 2 -2 3	1 ⁵ 2 ⁴	3PT% FT% Dead Shooti 4 FG% 3PT% FT% 4 FG% 3PT% FT%	10-34 8-10 Ball Reb 10-17 0-1 3-4 9-16 5-9 2-3	29.4 80.0 ounds: 58.8 0.0 75 56.3 55.6 66.7	
Totals 28-59 7-20 12-17 6 29 35 11 19 75 14 12 4 3 2 7 4 th FG% 2-11 18 Technical Fouls::NONE Technical Fouls::NONE 397% 1.3 33.3.4 FT% 6.8 7 GM FG% 2-11 18 Technical Fouls::NONE Technical Fouls::NONE GM FG% 2-11 18 Technical Fouls::NONE Technical Fouls::NONE GM FG% 2-11 18 FT% 6.8 7 GM FG% 2-11 18 T Colspan="4">Colspan="4">18 397% 7 GM FG% 2 7 GM FG% Colspan="4">14 14 14 14 14 <td cols<="" td=""><td>NO. Name 30 Maryam Dauda 2 Samara Spencer 4 Saylor Poffenbarge 20 Karley Johnson 43 Makayla Daniels 23 Carly Keats</td><td>G er G G</td><td>Min 35:45 37:16 38:56 26:49 31:48 25:11</td><td>FG M-A 8-12 4-13 5-10 2-3 5-11 4-9</td><td>3P M-A 0-0 1-5 3-7 1-2 0-2 2-4</td><td>FT M-A 2-3 5-8 0-0 0-0 4-5 1-1</td><td>0R 2 1 1 1 1 0</td><td>DR 3 4 10 3 5 1</td><td>TOT 5 5 11 4 6 1</td><td>PF 3 2 3 1 2 0</td><td>FD 4 4 1 2 7 1</td><td>18 14 13 5 14 11</td><td>AS 4 6 2 0 2 0</td><td>TO 3 4 2 0 2 1</td><td>ST 1 1 1 1 1 0</td><td>Blc BS 2 0 1 0 0 0</td><td>0 BA 0 1 0 0 0 0 0</td><td>+/- 9 10 2 -2 3 15</td><td>1⁵ 2⁴</td><td>3PT% FT% Dead Shooti 4 FG% 3PT% FT% d FG% d FG%</td><td>10-34 8-10 Ball Reb 10-17 0-1 3-4 9-16 5-9 2-3 7-15</td><td>29.4 80.0 ounds: eriod 58.8 0.0 75 56.3 55.6 66.7 46.7</td></td>	<td>NO. Name 30 Maryam Dauda 2 Samara Spencer 4 Saylor Poffenbarge 20 Karley Johnson 43 Makayla Daniels 23 Carly Keats</td> <td>G er G G</td> <td>Min 35:45 37:16 38:56 26:49 31:48 25:11</td> <td>FG M-A 8-12 4-13 5-10 2-3 5-11 4-9</td> <td>3P M-A 0-0 1-5 3-7 1-2 0-2 2-4</td> <td>FT M-A 2-3 5-8 0-0 0-0 4-5 1-1</td> <td>0R 2 1 1 1 1 0</td> <td>DR 3 4 10 3 5 1</td> <td>TOT 5 5 11 4 6 1</td> <td>PF 3 2 3 1 2 0</td> <td>FD 4 4 1 2 7 1</td> <td>18 14 13 5 14 11</td> <td>AS 4 6 2 0 2 0</td> <td>TO 3 4 2 0 2 1</td> <td>ST 1 1 1 1 1 0</td> <td>Blc BS 2 0 1 0 0 0</td> <td>0 BA 0 1 0 0 0 0 0</td> <td>+/- 9 10 2 -2 3 15</td> <td>1⁵ 2⁴</td> <td>3PT% FT% Dead Shooti 4 FG% 3PT% FT% d FG% d FG%</td> <td>10-34 8-10 Ball Reb 10-17 0-1 3-4 9-16 5-9 2-3 7-15</td> <td>29.4 80.0 ounds: eriod 58.8 0.0 75 56.3 55.6 66.7 46.7</td>	NO. Name 30 Maryam Dauda 2 Samara Spencer 4 Saylor Poffenbarge 20 Karley Johnson 43 Makayla Daniels 23 Carly Keats	G er G G	Min 35:45 37:16 38:56 26:49 31:48 25:11	FG M-A 8-12 4-13 5-10 2-3 5-11 4-9	3P M-A 0-0 1-5 3-7 1-2 0-2 2-4	FT M-A 2-3 5-8 0-0 0-0 4-5 1-1	0R 2 1 1 1 1 0	DR 3 4 10 3 5 1	TOT 5 5 11 4 6 1	PF 3 2 3 1 2 0	FD 4 4 1 2 7 1	18 14 13 5 14 11	AS 4 6 2 0 2 0	TO 3 4 2 0 2 1	ST 1 1 1 1 1 0	Blc BS 2 0 1 0 0 0	0 BA 0 1 0 0 0 0 0	+/- 9 10 2 -2 3 15	1 ⁵ 2 ⁴	3PT% FT% Dead Shooti 4 FG% 3PT% FT% d FG% d FG%	10-34 8-10 Ball Reb 10-17 0-1 3-4 9-16 5-9 2-3 7-15	29.4 80.0 ounds: eriod 58.8 0.0 75 56.3 55.6 66.7 46.7
Technical Fouls::NONE 3P1% 1.3 33.3 FT% 6.8 70 70 6.8 70 GM FG% 28.59 47.7 397% 7.20 36.1	NO. Name 30 Maryam Dauda 2 Samara Spencer 4 Saylor Poffenbarge 20 Karley Johnson 43 Makayla Daniels 23 Carly Keats 55 Emrie Ellis	G er G G	Min 35:45 37:16 38:56 26:49 31:48 25:11	FG M-A 8-12 4-13 5-10 2-3 5-11 4-9	3P M-A 0-0 1-5 3-7 1-2 0-2 2-4	FT M-A 2-3 5-8 0-0 0-0 4-5 1-1	OR 2 1 1 1 1 0 0	DR 3 4 10 3 5 1 1	TOT 5 5 11 4 6 1 1	PF 3 2 3 1 2 0	FD 4 4 1 2 7 1	18 14 13 5 14 11 0	AS 4 6 2 0 2 0	TO 3 4 2 0 2 1 0	ST 1 1 1 1 1 0	Blc BS 2 0 1 0 0 0	0 BA 0 1 0 0 0 0 0	+/- 9 10 2 -2 3 15	1 ⁵ 2 ⁴	3PT% FT% Dead Shooti # FG% 3PT% FT% d FG% 3PT% d FG% 3PT%	10-34 8-10 Ball Reb 10-17 0-1 3-4 9-16 5-9 2-3 7-15 1-7	29.4 80.0 ounds: eriod 58.8 0.0 75 56.3 55.6 66.7 46.7 14.3	
FT% 6-8 71 GMFG% 28-59 47.1 3PT% 7-20 35.1	NO. Name 30 Maryam Dauda 2 Samara Spencer 4 Saylor Poffenbarge 20 Karley Johnson 43 Makayla Daniels 23 Carly Keats 55 Emrie Ellis Team	G er G G	Min 35:45 37:16 38:56 26:49 31:48 25:11	FG M-A 8-12 4-13 5-10 2-3 5-11 4-9 0-1	3P M-A 0-0 1-5 3-7 1-2 0-2 2-4 0-0	FT M-A 2-3 5-8 0-0 0-0 4-5 1-1 0-0	0R 2 1 1 1 1 0 0 0	DR 3 4 10 3 5 1 1 2	TOT 5 5 11 4 6 1 1 2	PF 3 2 3 1 2 0 0 0	FD 4 4 1 2 7 1 0	18 14 13 5 14 11 0 0	AS 4 6 2 0 2 0 0	TO 3 4 2 0 2 1 0 0	ST 1 0 1 1 1 1 0 0	Blc BS 2 0 1 0 0 0 0 0	0 0 1 0 0 0 0 0 1	+/- 9 10 2 -2 3 15 -2	1 ¹ 2 ¹ 3 ¹	3PT% FT% Dead Shooti # FG% 3PT% FT% d FG% 3PT% FT% d FG% 3PT% FT%	10-34 8-10 Ball Reb 10-17 0-1 3-4 9-16 5-9 2-3 7-15 1-7 1-2	29.4 80.0 ounds: eriod 58.8 0.0 75 56.3 55.6 66.7 46.7 14.3 50	
GMFG% 28-59 47.1 3PT% 7-20 35.0	NO. Name 30 Maryam Dauda 2 Samara Spencer 4 Saylor Poffenbarge 20 Karley Johnson 43 Makayla Daniels 23 Carly Keats 55 Emrie Ellis Team	G er G G	Min 35:45 37:16 38:56 26:49 31:48 25:11	FG M-A 8-12 4-13 5-10 2-3 5-11 4-9 0-1	3P M-A 0-0 1-5 3-7 1-2 0-2 2-4 0-0	FT M-A 2-3 5-8 0-0 0-0 4-5 1-1 0-0	0R 2 1 1 1 1 0 0 0	DR 3 4 10 3 5 1 1 2	TOT 5 5 11 4 6 1 1 2	PF 3 2 3 1 2 0 0 0	FD 4 4 1 2 7 1 0	18 14 13 5 14 11 0 0	AS 4 6 2 0 2 0 0 14	TO 3 4 2 0 2 1 0 0 12	ST 1 0 1 1 1 1 0 0	Blc BS 2 0 1 0 0 0 0 0 3	DOCKS BA 0 1 0 0 0 0 1 2	+/- 9 10 2 -2 3 15 -2 7	1 ¹ 2 ¹ 3 ¹	3PT% FT% Dead Shooti 4 FG% 3PT% FT% 4 FG% 3PT% FT% 4 FG% 3PT% FT%	10-34 8-10 Ball Reb 10-17 0-1 3-4 9-16 5-9 2-3 7-15 1-7 1-2 2-11	29.4 80.0 ounds: 58.8 0.0 75 56.3 55.6 66.7 46.7 14.3 50 18.2	
3PT% 7-20 35.0	 2 Samara Spencer 4 Saylor Poffenbarge 20 Karley Johnson 43 Makayla Daniels 23 Carly Keats 55 Emrie Ellis 	G er G G	Min 35:45 37:16 38:56 26:49 31:48 25:11	FG M-A 8-12 4-13 5-10 2-3 5-11 4-9 0-1	3P M-A 0-0 1-5 3-7 1-2 0-2 2-4 0-0	FT M-A 2-3 5-8 0-0 0-0 4-5 1-1 0-0	0R 2 1 1 1 1 0 0 0	DR 3 4 10 3 5 1 1 2	TOT 5 5 11 4 6 1 1 2	PF 3 2 3 1 2 0 0 0	FD 4 4 1 2 7 1 0	18 14 13 5 14 11 0 0	AS 4 6 2 0 2 0 0 14	TO 3 4 2 0 2 1 0 0 12	ST 1 0 1 1 1 1 0 0	Blc BS 2 0 1 0 0 0 0 0 3	DOCKS BA 0 1 0 0 0 0 1 2	+/- 9 10 2 -2 3 15 -2 7	1 ¹ 2 ¹ 3 ¹	3PT% FT% Dead Shooti # FG% 3PT% FT% 4 FG% 3PT% FT% h FG% 3PT%	10-34 8-10 Ball Reb 10-17 0-1 3-4 9-16 5-9 2-3 7-15 1-7 1-2 2-11 1-3	29.4 80.0 ounds: 58.8 0.0 75 56.3 55.6 66.7 14.3 50 18.2 33.3	
	NO. Name 30 Maryam Dauda 2 Samara Spencer 4 Saylor Poffenbarge 20 Karley Johnson 43 Makayla Daniels 23 Carly Keats 55 Emrie Ellis Team	G er G G	Min 35:45 37:16 38:56 26:49 31:48 25:11	FG M-A 8-12 4-13 5-10 2-3 5-11 4-9 0-1	3P M-A 0-0 1-5 3-7 1-2 0-2 2-4 0-0	FT M-A 2-3 5-8 0-0 0-0 4-5 1-1 0-0	0R 2 1 1 1 1 0 0 0	DR 3 4 10 3 5 1 1 2	TOT 5 5 11 4 6 1 1 2	PF 3 2 3 1 2 0 0 0	FD 4 4 1 2 7 1 0	18 14 13 5 14 11 0 0	AS 4 6 2 0 2 0 0 14	TO 3 4 2 0 2 1 0 0 12	ST 1 0 1 1 1 1 0 0	Blc BS 2 0 1 0 0 0 0 0 3	DOCKS BA 0 1 0 0 0 0 1 2	+/- 9 10 2 -2 3 15 -2 7	1 ^s 2 ^r 3 ^r 4 ^t	3PT% FT% Dead Shooti 4 FG% 3PT% FT% 4 FG% 3PT% FT% 4 FG% 3PT% FT% 5PT% FT%	10-34 8-10 Ball Reb 10-17 0-1 3-4 9-16 5-9 2-3 7-15 1-7 1-2 2-11 1-3 6-8	29.4 80.0 ounds: 58.8 55.6 56.3 55.6 66.7 14.3 50 18.2 33.3 75	
	NO. Name 30 Maryam Dauda 2 Samara Spencer 4 Saylor Poffenbarge 20 Karley Johnson 43 Makayla Daniels 23 Carly Keats 55 Emrie Ellis Team	G er G G	Min 35:45 37:16 38:56 26:49 31:48 25:11	FG M-A 8-12 4-13 5-10 2-3 5-11 4-9 0-1	3P M-A 0-0 1-5 3-7 1-2 0-2 2-4 0-0	FT M-A 2-3 5-8 0-0 0-0 4-5 1-1 0-0	0R 2 1 1 1 1 0 0 0	DR 3 4 10 3 5 1 1 2	TOT 5 5 11 4 6 1 1 2	PF 3 2 3 1 2 0 0 0	FD 4 4 1 2 7 1 0	18 14 13 5 14 11 0 0	AS 4 6 2 0 2 0 0 14	TO 3 4 2 0 2 1 0 0 12	ST 1 0 1 1 1 1 0 0	Blc BS 2 0 1 0 0 0 0 0 3	DOCKS BA 0 1 0 0 0 0 1 2	+/- 9 10 2 -2 3 15 -2 7	1 ^s 2 ^r 3 ^r 4 ^t	3PT% FT% Dead Shooti # FG% 3PT% FT% d FG% 3PT% FT% d FG% 3PT% FT% M FG%	10-34 8-10 Ball Reb 10-17 0-1 3-4 9-16 5-9 2-3 7-15 1-7 1-2 2-11 1-3 6-8 28-59	29.4 80.0 ounds: eriod 58.8 0.0 75 56.3 55.6 66.7 14.3 50 18.2 33.3 75 47.5	

	MIZ	ARK	Points from	MIZ	ARK	Perie				0	
Biggest lead	9 (1 st 6:24)	20 (3 rd 2:33)	Turnovers	12	18	Perio		2nd			
Best Scoring Run	10(4 th 5:28)	16(2 nd 5:46)	Paint	26	38			-			-
Lead Changes		1	Second Chance	6	8	MIZ	25	11	8	24	68
Times Tied		0	Fast Breaks	8	13	ARK	22	25	16	11	75
Time with Lead	09.42	29:34	Bench	2	11	AUV	23	25	10		15

#SIDEBYSIDE

VC		ady ujte	175				2/24 F	ood (SAS A Dity Cer 024 Wo	iter, Kr	oxville	Tenne	ssee		Offic	ials: N	/laj For	sberg, (Cameron	Attend	iration: 1: fance: 8,1 aggie Tiem
rkar	1sas - 55		Re	FG	-9 (5-6) 3P	FT	Reb		ahe	Foul	2	1			Blo	rks			Shooti	ng By Pe	eriod
NO	Name		Min	M-A	M-A	M-A	OR			PF F		P AS	то	ST	BS	BA	+/-	₁st	FG%	5-18	27.8%
30	Maryam Dauda	F		4-13	2-9	0-1	1	4	5	4 .	_	2	1	0	0	0	-21	1	3PT%	3-9	33.3%
0	Taliah Scott	G	39:36	10-27	3-14	0-0	0	2	2	1 5	_		1	2	0	1	-24		FT%	0-0	00.07
2	Samara Spencer	G	37:26	3-8	0-2	3-4	0	3	3	2 3			3	2	0	1	-25	ond	FG%	4-20	20.0%
4	Saylor Poffenbarger	G	23:04	1-5	0-2	0-0		7	7	3 (1	1	0	0	-14	2	3PT%	4-20 3-12	25.0%
43	Makayla Daniels	G	38:10	3-12	2-4	0-0		6	7	1 5			4	2	1	1	-23		FT%	0-0	25.0%
20	Karley Johnson	u	10:43	0-0	0-0	0-0		0	0	3			0	1	0	0	-17	ard	FG%	6-17	35.3%
34	Jenna Lawrence		11:01	1-3	1-3	0-0	1	1	2	2 (0	0	0	0	-1	3.0	3PT%	1-8	
55	Emrie Ellis		09:40	0-0	0-0	0-0	0	0	0	3 0			1	0	3	0	-2		SP1%	0-1	12.5%
10	Cristina Sánchez Cerc	nueira	04:03	0-1	0-1	0-0	-	0	0	0 0			0	0	1	0	-3		FG%		
ear		40010	01.00			00	1	2	3			-	0	0	· ·		•	4 th	FG% 3PT%	7-14	50.0%
ou				22-69	8-35	3-5	4	25	-	19 1			11	8	5	3	-26		3P1% FT%	1-6 3-4	16.7% 75%
ote											5	5		0	5	0			F1%	3-4	/5%
ota	115			22-05	0.00	÷ ÷									-						
ota	115			22-03	0.00								Techi	nical	Foul	ls::N	ONE	GM	FG%	22-69	
Fota	115			22-03	0.00								Techi	nical	Foul	ls::N	ONE	GM	3PT%	8-35	22.9%
Tota	115			22-00	0.00				1				Techi	nical	Foul	ls::N	ONE	GM	3PT% FT%	8-35 3-5	31.9% 22.9% 60.0%
	essee - 81		Rei	cord: 15									Techi	nical	Fou	ls::N	ONE	GM	3PT% FT%	8-35 3-5	22.9%
			Re				B	ebo	unds	Foi	IIS .			1		ls::N		GM	3PT% FT% Dead	8-35 3-5	22.9% 60.0% ounds: 2,
enn			Re	cord: 15	-8 (8-3)				unds		I IS . FD	rp A		1			ONE +/-		3PT% FT% Dead	8-35 3-5 Ball Rebo	22.9% 60.0% ounds: 2,
enn	essee - 81	F		cord: 15 FG	-8 (8-3) 3P	FT								1	Blo	ocks			3PT% FT% Dead	8-35 3-5 Ball Rebo	22.9% 60.0% bunds: 2, eriod 50.0%
enne	essee - 81 Name	F	Min	FG M-A	-8 (8-3) 3P M-A	FT M-A	OF	DF	тот	PF	FD 0	TP A	S TO	ST	Blo	DCKS BA	+/-		3PT% FT% Dead Shootii FG%	8-35 3-5 Ball Rebo ng By Pr 10-20	22.9% 60.0% ounds: 2, eriod 50.0% 66.7%
enne NO. 1 2	essee - 81 Name Sara Puckett		Min 21:13	Cord: 15 FG M-A 1-4	-8 (8-3) 3P M-A 0-3	FT M-A 0-0	OR 0	2 DF	тот 2	PF 2	FD 0	7 P A	s TO	ST	Blc BS 0	DCKS BA	+/-	1st	3PT% FT% Dead Shootin FG% 3PT%	8-35 3-5 Ball Rebo ng By Po 10-20 4-6	22.9% 60.0% ounds: 2, eriod 50.0% 66.7% 60%
enne NO. 1 2	essee - 81 Name Sara Puckett Rickea Jackson	F	Min 21:13 30:55	FG M-A 1-4 7-17	-8 (8-3) 3P M-A 0-3 1-2	FT M-A 0-0 6-8	0F	2 9	2 9	PF 2 1	FD 0 9 0	FP A 2 ¹ 21 2	s TO 2 2 0	2 0	Blc BS 0 0	DCKS BA 0 1	+/- 13 18	1st	3PT% FT% Dead Shootin FG% 3PT% FT%	8-35 3-5 Ball Rebo ng By Po 10-20 4-6 3-5	22.9% 60.0% ounds: 2, eriod 50.0% 66.7% 60% 33.3%
1 2 20 0	essee - 81 Name Sara Puckett Rickea Jackson Tamari Key	F	Min 21:13 30:55 17:10	cord: 15- FG M-A 1-4 7-17 3-7	-8 (8-3) 3P M-A 0-3 1-2 0-0	FT M-A 0-0 6-8 0-0	0F 0 0 2	2 9 2 5	2 9 4	PF 2 1	FD 0 9 0	1P A 2 2 21 2 6 (0	S TO 2 2 2 3	2 0 0	Blc BS 0 2	DCKS BA 0 1 0	+/- 13 18 11	1st	3PT% FT% Dead Shootii FG% 3PT% FT% FT%	8-35 3-5 Ball Rebo 10-20 4-6 3-5 5-15	22.9% 60.0% punds: 2, eriod 50.0% 66.7% 60% 33.3% 0.0%
enn 1 2 20 0	essee - 81 Name Sara Puckett Rickea Jackson Tamari Key Jawel Spear	F C G	Min 21:13 30:55 17:10 31:14	FG M-A 1-4 7-17 3-7 3-7	-8 (8-3) 3P M-A 0-3 1-2 0-0 3-4	FT M-A 0-0 6-8 0-0 4-4	0F 0 2 3	2 9 2 5	2 9 4 8	PF 2 1 1 1 1	FD 0 9 0 3	FP A 21 2 6 (1 13 7	S TO	2 0 1	Blc BS 0 2 1	0 BA 0 1 0 2	+/- 13 18 11 33	1 st 2 nd	3PT% FT% Dead Shootin FG% 3PT% FT% FG% 3PT%	8-35 3-5 Ball Rebo 10-20 4-6 3-5 5-15 0-2	22.99 60.09 punds: 2, 50.09 66.79 609 33.39 0.09 1009
NO. 1 2 20 0 15 5	Name Sara Puckett Rickea Jackson Tamari Key Jewel Spear Jasmine Powell	F C G	Min 21:13 30:55 17:10 31:14 27:36	FG M-A 1-4 7-17 3-7 3-7 4-12	8 (8-3) 3P M-A 0-3 1-2 0-0 3-4 1-2	FT M-A 0-0 6-8 0-0 4-4 0-0	0F 0 2 3 3	2 9 2 5 4 3	2 9 4 8 7	PF 2 1 1 2 2 2 2 2 2 2 2 2 2 2 2 2 2 2 2	FD 9 0 3 1	FP A 2 2 21 2 6 0 13 3 9 4	S TO	ST 2 0 1 1	Blc BS 0 2 1 0	0 BA 0 1 0 2 1	+/- 13 18 11 33 23	1 st 2 nd	3PT% FT% Dead Shootin FG% 3PT% FT% SPT% FT%	8-35 3-5 Ball Rebo 10-20 4-6 3-5 5-15 0-2 3-3	22.9% 60.0% ounds: 2, eriod 50.0% 66.7% 60% 33.3% 0.0% 100% 44.4%
enn 1 2 20 0 15	essee - 81 Name Sara Puckett Rickea Jackson Tamari Key Jewel Spear Jasmine Powell Kaiya Wynn	F C G	Min 21:13 30:55 17:10 31:14 27:36 11:52	FG H-A 1-4 7-17 3-7 3-7 4-12 1-2	-8 (8-3) 3P M-A 0-3 1-2 0-0 3-4 1-2 0-0	FT M-A 0-0 6-8 0-0 4-4 0-0 0-0	0F 0 2 3 3 0	2 9 2 5 4 3	2 9 4 8 7 3	PF 2 1 1 1 2 5	FD 0 9 3 1 0	FP A 2 2 21 2 6 (0 13 3 9 4 2 2	S TO 2 2 2 2 2 3 3 2 2 2 1	ST 2 0 1 1	Blc BS 0 0 2 1 0 0	0 BA 0 1 0 2 1 0	+/- 13 18 11 33 23 1	1 st 2 nd	3PT% FT% Dead Shootin FG% 3PT% FT% FG% FT% FG%	8-35 3-5 Ball Rebo 10-20 4-6 3-5 5-15 0-2 3-3 8-18	22.9% 60.0% ounds: 2, eriod 50.0% 66.7% 60% 33.3% 0.0% 100% 44.4% 75.0%
NO. 1 20 0 15 5 21	Name Sara Puckett Rickea Jackson Tamari Key Jasmine Powell Kaiya Wynn Tess Darby	F C G	Min 21:13 30:55 17:10 31:14 27:36 11:52 21:56	FG H-A 1-4 7-17 3-7 3-7 4-12 1-2 2-6	-8 (8-3) 3P M-A 0-3 1-2 0-0 3-4 1-2 0-0 1-2	FT M-A 0-0 6-8 0-0 4-4 0-0 0-0 0-0	0F 0 2 3 3 0 1	2 9 2 5 4 3 5	2 9 4 8 7 3 6	PF 2 1 1 1 2 5	FD 0 9 0 3 1 0 0 0 0 0	FP A 21 2 6 (0 13 1 9 4 2 2 5 (0	S TO 2 2 2 2 3 3 2 2 2 1 0 3 2 2 1 1 1	ST 2 0 1 1 1 1 0	Blc BS 0 2 1 0 0 0 0 0	DCks BA 0 1 0 2 1 0 0 0	+/- 13 18 11 33 23 1 8	1 st 2 nd 3 rd	3PT% FT% Dead Shootin FG% 3PT% FT% FG% 3PT% FG% 3PT%	8-35 3-5 Ball Rebo 10-20 4-6 3-5 5-15 0-2 3-3 8-18 3-4	22.9% 60.0% punds: 2, 50.0% 66.7% 60% 33.3% 0.0% 100% 44.4% 75.0% 100%
NO. 1 2 20 0 15 5 21 11	essee - 81 Sara Puckett Rickea Jackson Tamari Key Jawel Spear Jasmine Powell Kaiya Wynn Tess Darby Karoline Striplin	F C G	Min 21:13 30:55 17:10 31:14 27:36 11:52 21:56 09:05	FG F-G 1-4 7-17 3-7 3-7 4-12 1-2 2-6 2-4	8 (8-3) 3P M-A 0-3 1-2 0-0 3-4 1-2 0-0 1-2 1-1	FT M-A 0-0 6-8 0-0 4-4 0-0 0-0 0-0 0-0	0F 0 2 3 3 0 1 1	2 9 2 5 4 3 5 1	2 9 4 8 7 3 6 2	PF 2 1 1 1 2 5 0 1	FD 0 9 0 3 1 0 0 0 0 0	P A 2 2 21 2 6 0 13 3 9 4 2 2 5 0 5 0	S TO 2 2 2 0 0 3 2 2 1 1 1 3 3	ST 2 0 1 1 1 1 0 0	Bic BS 0 0 2 1 0 0 0 0 0 0	00000000000000000000000000000000000000	+/- 13 18 11 33 23 1 8 8	1 st 2 nd 3 rd	3PT% FT% Dead Shootin FG% 3PT% FT% FG% 3PT% FG% 3PT% FT% FG% FG%	8-35 3-5 Ball Rebo 10-20 4-6 3-5 5-15 0-2 3-3 8-18 3-4 4-4 5-14	22.9% 60.0% punds: 2, 50.0% 66.7% 60% 33.3% 0.0% 100% 44.4% 75.0% 100% 35.7%
NO. 1 2 20 0 15 5 21 11 53 13	essee - 81 Name Sara Puckett Rickea Jackson Tamari Key Jawel Spear Jasmine Powell Kaiya Wynn Tess Darby Karoline Striplin Jillian Hollingshead Avery Strickland	F C G	Min 21:13 30:55 17:10 31:14 27:36 11:52 21:56 09:05 22:50	FG M-A 1-4 7-17 3-7 3-7 4-12 1-2 2-6 2-4 4-6	8 (8-3) 3P M-A 0-3 1-2 0-0 3-4 1-2 0-0 1-2 1-1 0-0	FT M-A 0-0 6-8 0-0 4-4 0-0 0-0 0-0 0-0 0-0 0-0 6-7	0F 0 2 3 3 0 1 1 3	2 9 2 5 4 3 5 1 7	2 9 4 8 7 3 6 2 10	PF 2 1 1 1 2 5 0 1 1 1 1 1 2 5 0 1 1 1 1 1 1 1 1 1 1 1 1 1 1 1 1 1 1	FD 0 9 0 3 1 0 0 5	Image: Project with the second sec	S TO 2 2 2 0 0 3 2 2 1 1 1 3 3	ST 2 0 1 1 1 1 0 0 0	Blc BS 0 0 2 1 0 0 0 0 0 0 0 0	DCks BA 0 1 0 2 1 0 0 0 0 0 0	+/- 13 18 11 33 23 1 8 8 15	1 st 2 nd 3 rd	3PT% FT% Dead Shootin FG% 3PT% FT% FG% 3PT% FG% 3PT% FG% 3PT%	8-35 3-5 Ball Rebo 10-20 4-6 3-5 5-15 0-2 3-3 8-18 3-4 4-4 5-14 1-3	22.99 60.09 bunds: 2, eriod 50.09 66.79 609 33.39 0.09 1009 44.49 75.09 1009 35.79 33.39
NO. 1 2 20 0 15 5 21 11 53 13 'ear	essee - 81 Name Sara Puckett Rickea Jackson Tamari Key Jawel Spear Jasmine Powell Kaiya Wynn Tess Darby Karoline Striplin Jililan Hollingshead Avery Strickland Ti	F C G	Min 21:13 30:55 17:10 31:14 27:36 11:52 21:56 09:05 22:50	FG M-A 1-4 7-17 3-7 4-12 1-2 2-6 2-4 4-6 1-2	8 (8-3) 3P M-A 0-3 1-2 0-0 3-4 1-2 0-0 1-2 1-1 0-0 1-1	FT M-A 0-0 6-8 0-0 4-4 0-0 0-0 0-0 0-0 0-0 0-0 0-0 1-2	0F 0 2 3 3 0 1 1 3 0 3 3 0 3	2 9 2 5 4 3 5 1 7 0 3	2 9 4 8 7 3 6 2 10 0 6	PF 2 1 1 1 2 5 0 1 1 1 1 1 1 1 1 1 1 1 1 1 1 1 1 1 1	FD 0 9 0 3 1 0 0 0 0 5 1	Image: Project with the second sec	S TO 2 2 2 2 2 2 1 0 7 3 3 2 2 2 2 1 1 1 3 3 0 0 0 0	ST 2 0 1 1 1 1 0 0 0	Blc BS 0 0 2 1 0 0 0 0 0 0 0 0 0	DCks BA 0 1 0 2 1 0 0 0 0 0 1	+/- 13 18 11 33 23 1 8 8 15 0	1 st 2 nd 3 rd 4 th	3PT% FT% Dead Shootin FG% 3PT% FT% FG% 3PT% FT% FG% 3PT% FT% FG% 3PT% FT%	8-35 3-5 Ball Rebo 10-20 4-6 3-5 5-15 0-2 3-3 8-18 3-4 4-4 5-14 1-3 7-9	22.99 60.09 bunds: 2, 50.09 66.79 609 33.39 0.09 1009 44.49 75.09 1009 35.79 33.39 77.89
NO. 1 2 20 0 15 5 21 11 53	essee - 81 Name Sara Puckett Rickea Jackson Tamari Key Jawel Spear Jasmine Powell Kaiya Wynn Tess Darby Karoline Striplin Jililan Hollingshead Avery Strickland Ti	F C G	Min 21:13 30:55 17:10 31:14 27:36 11:52 21:56 09:05 22:50	FG M-A 1-4 7-17 3-7 4-12 1-2 2-6 2-4 4-6 1-2	8 (8-3) 3P M-A 0-3 1-2 0-0 3-4 1-2 0-0 1-2 1-1 0-0	FT M-A 0-0 6-8 0-0 4-4 0-0 0-0 0-0 0-0 0-0 0-0 0-0 1-2	0F 0 2 3 3 0 1 1 3 0 3 3 0 3	2 9 2 5 4 3 5 1 7 0 3	2 9 4 8 7 3 6 2 10 0 6	PF 2 1 1 1 2 5 0 1 1 1 1 1 1 1 1 1 1 1 1 1 1 1 1 1 1	FD 0 9 0 3 1 0 0 0 0 5 1	Image: Project with the second sec	S TO 2 2 2 2 2 2 1 0 7 3 3 2 2 2 2 1 1 1 3 3 0 0 0 0	ST 2 0 1 1 1 1 0 0 0 0 0 5	Blc BS 0 0 2 1 0 0 0 0 0 0 0 0 0 0 0 0 0	DCks BA 0 1 0 2 1 0 0 0 0 0 1 5	+/- 13 18 11 33 23 1 8 8 15 0 26	1 st 2 ^{ndd} 3 rd 4 th	3PT% FT% Dead Shootin FG% 3PT% FT% FG% 3PT% FG% 3PT% FG% 3PT%	8-35 3-5 Ball Rebo 10-20 4-6 3-5 5-15 0-2 3-3 8-18 3-4 4-4 5-14 1-3	22.99 60.09 bunds: 2, eriod 50.09 66.79 609 33.39 0.09 1009 44.49 75.09 1009 35.79 33.39

	HOGS	TENN		r							
Dimment land				HOGS	TENN	Perio	d by	Per	iod \$	Scor	ring
		27 (4 th 1:10)	Turnovers	8	14		1st	2nd	3rd	4th	TOT
Best Scoring Run	6(2 nd 7:55)	12(1st 7:10)	Paint	16	34						
Lead Changes)	Second Chance	3	15	HOGS	13	11	13	18	55
Times Tied)	Fast Breaks	16	23	TENN	07	10	23	10	01
Time with Lead	00:00	39:33	Bench	3	30	IENIN	21	13	23	10	01

VC			M				2/24	Reed	Arena 4 Worr	Brya	n-Co	llege S										uration: 1 dance: 3,7
	sas - 67	1	Con	cord: 18	10 /6	7)												Officia	ls: Bria	n Hall, Ta	alisa Green	i, Bill Larai
u Kai	383 - 07	-	ne ne	FG	3P	FT	Re	bou	nds	Fo	uls					Blo	ocks			Shooti	na By P	eriod
NO.	Name		Min	M-A	M-A	M-A	OR		тот		FD	TP	AS	то	ST	BS	BA	+/-	1st	FG%	5-17	29.49
30	Maryam Dauda	F	34:18	7-12	2-3	1-1	4	2	6	4	1	17	2	2	3	2	0	-5	· [`	3PT%	0-7	0.09
2	Samara Spencer	G	34:50	9-18	2-3	4-5	1	2	3	3	5	24	2	0	1	2	1	-9		FT%	3-3	1009
4	Saylor Poffenbarger	G	36:29	2-9	1-4	2-2	0	9	9	5	4	7	2	2	0	2	0	-3	2nd	FG%	6-13	46.25
20	Karley Johnson	G	27:39	0-4	0-3	2-2	0	1	1	1	1	2	0	0	0	1	0	-7	_	3PT%	1-4	25.09
43	Makayla Daniels	G	38:31	4-10	2-6	5-10	2	5	7	2	8	15	3	1	0	0	1	-3		FT%	4-6	66.79
23	Carly Keats		22:31	1-7	0-3	0-0	0	1	1	0	0	2	1	1	0	0	2	-2	ard	FG%	6-16	37.59
55	Emrie Ellis		05:42	0-0	0-0	0-0	0	0	0	0	1	0	0	0	0	0	0	-1	Ŭ	3PT%	3-6	50.09
Гear	n						1	4	5			0		0						FT%	3-7	42.99
Гota	ls			23-60	7-22	14-20	8	24	32	15	20	67	10	6	4	7	4	-6	4 th	FG%	6-14	42.99
													Te	chn	ical	Foul	ls::N	ONE	· [·	3PT%	3-5	60.09
																				FT%	4-4	1009
																			GM	FG%	23-60	38.39
																			GM	FG% 3PT%	23-60 7-22	
																			GM			31.89
																			GM	3PT% FT%	7-22	31.89
exas	A&M - 73		Re	cord: 18		<u></u>	-			-			i	1	1	1		i — 1	GM	3PT% FT% Dead	7-22 14-20 Ball Rebi	
				FG	3P	FT			nds		uls	ТР	AS	то	ST	-	ocks	+/-		3PT% FT% Dead Shooti	7-22 14-20 Ball Rebi	31.89 70.09 ounds: 1, eriod
NO.	Name		Min	FG M-A	3P M-A	FT M-A	OR	DR	тот	PF	FD		-			BS	ВА			3PT% FT% Dead Shooti FG%	7-22 14-20 Ball Rebi	31.89 70.09 ounds: 1, eriod 25.09
NO. 2	Name Janiah Barker	F	Min 34:24	FG M-A 4-10	3P M-A 1-1	FT M-A 7-9	оя 4	DR 11	тот 15	PF 3	FD 7	16	3	0	2	BS 0	ва 1	11		3PT% FT% Dead Shooti FG% 3PT%	7-22 14-20 Ball Rebi ng By Pr 5-20 1-4	31.89 70.09 ounds: 1 eriod 25.09 25.09
NO. 2 32	Name Janiah Barker Lauren Ware	F	Min 34:24 30:07	FG M-A 4-10 1-5	3P M-A 1-1 0-0	FT M-A 7-9 0-0	OR 4 1	DR 11 6	тот 15 7	Р 5 0	FD 7 2	16 2	3 0	0	2 0	вs 0 1	ва 1 2	11 -1	1 st	3PT% FT% Dead Shooti FG% 3PT% FT%	7-22 14-20 Ball Rebo 5-20 1-4 4-5	31.89 70.09 ounds: 1 eriod 25.09 25.09 809
NO. 2 32 4	Name Janiah Barker Lauren Ware Kay Kay Green	F	Min 34:24 30:07 27:56	FG M-A 4-10 1-5 3-8	3P M-A 1-1 0-0 1-2	FT M-A 7-9 0-0 0-0	OR 4 1	DR 11 6 2	тот 15 7 3	PF 3 0 3	FD 7 2 1	16 2 7	3 0 5	0 3 2	2 0 0	BS 0 1 0	BA 1 2 1	11 -1 4	1 st	3PT% FT% Dead Shooti FG% 3PT% FT%	7-22 14-20 Ball Reb 5-20 1-4 4-5 2-14	31.8 70.0 ounds: 1 eriod 25.0 25.0 80 14.3
NO. 2 32 4 5	Name Janiah Barker Lauren Ware Kay Kay Green Aicha Coulibaly	F G G	Min 34:24 30:07 27:56 35:53	FG M-A 4-10 1-5 3-8 4-8	3P M-A 1-1 0-0 1-2 0-1	FT M-A 7-9 0-0 0-0 3-3	OR 4 1 1 2	DR 11 6 2 5	тот 15 7 3 7	PF 3 0 3 3	FD 7 2 1 3	16 2 7 11	3 0 5 2	0 3 2 1	2 0 0 2	BS 0 1 0 2	ва 1 2 1	11 -1 4 11	1 st	3PT% FT% Dead Shooti FG% 3PT% FG% 3PT%	7-22 14-20 Ball Reb 5-20 1-4 4-5 2-14 1-4	31.8 70.0 ounds: 1 eriod 25.0 25.0 80 14.3 25.0
NO. 2 32 4 5 24	Name Janiah Barker Lauren Ware Kay Kay Green Aicha Coulibaly Sahara Jones	F	Min 34:24 30:07 27:56 35:53 24:28	FG M-A 4-10 1-5 3-8 4-8 5-9	3P M-A 1-1 0-0 1-2 0-1 1-2	FT M-A 7-9 0-0 0-0 3-3 0-0	OR 4 1 2 2	DR 11 6 2 5 5 5	TOT 15 7 3 7 7 7	PF 3 0 3 3 2	FD 7 2 1 3 0	16 2 7 11	3 0 5 2 1	0 3 2 1	2 0 2 2 0	BS 0 1 0 2 0	BA 1 2 1 1 0	11 -1 4 11 2	1 st 2 nd	3PT% FT% Dead Shooti FG% 3PT% FT% FG% 3PT% FT%	7-22 14-20 Ball Rebr 5-20 1-4 4-5 2-14 1-4 0-0	31.8° 70.0° ounds: 1 25.0° 25.0° 80° 14.3° 25.0° 0°
NO. 2 32 4 5 24 14	Name Janiah Barker Lauren Ware Kay Kay Green Aicha Coulibaly Sahara Jones Maliyah Johnson	F G G	Min 34:24 30:07 27:56 35:53 24:28 03:40	FG M-A 4-10 1-5 3-8 4-8 5-9 0-2	3P M-A 1-1 0-0 1-2 0-1 1-2 0-0	FT M-A 7-9 0-0 0-0 3-3 0-0 2-2	OR 4 1 2 2 0	DR 11 6 2 5 5 5 0	TOT 15 7 3 7 7 7 0	PF 3 3 3 3 2 2 2	FD 7 2 1 3 0 1	16 2 7 11 11 2	3 0 5 2 1 1	0 3 2 1 1 0	2 0 0 2 0 0	BS 0 1 0 2 0 0 0	BA 1 2 1 1 0 0	11 -1 4 11 2 -1	1 st 2 nd	3PT% FT% Dead Shooti FG% 3PT% FT% FG% FT% FG%	7-22 14-20 Ball Rebu 5-20 1-4 4-5 2-14 1-4 0-0 12-15	31.8° 70.0° ounds: 1 25.0° 25.0° 80° 14.3° 25.0° 80° 80.0°
NO. 2 32 4 5 24 14 15	Name Janiah Barker Lauren Ware Kay Kay Green Aicha Coulibaly Sahara Jones Maliyah Johnson Solè Williams	F G G	Min 34:24 30:07 27:56 35:53 24:28 03:40 15:59	FG M-A 4-10 1-5 3-8 4-8 5-9 0-2 4-10	3P M-A 1-1 0-0 1-2 0-1 1-2 0-1 1-2 0-0 3-6	FT M-A 7-9 0-0 0-0 3-3 0-0 2-2 0-0	OR 4 1 2 2 0 0	DR 11 6 2 5 5 5 0 1	TOT 15 7 3 7 7 7 0 1	PF 3 0 3 3 2 2 2 3	FD 7 2 1 3 0 1 0	16 2 7 11 11 2 11	3 0 5 2 1 1 1	0 3 2 1 1 0 0	2 0 0 2 0 0 0 0	BS 0 1 0 2 0 0 0 0	BA 1 2 1 1 0 0 2	11 -1 4 11 2 -1 0	1 st 2 nd	3PT% FT% Dead Shooti FG% 3PT% FT% FG% 3PT%	7-22 14-20 Ball Reb 5-20 1-4 4-5 2-14 1-4 0-0 12-15 4-5	31.8° 70.0° ounds: 1 25.0° 25.0° 80° 14.3° 25.0° 80.0° 80.0° 80.0°
NO. 2 32 4 5 24 14 15 3	Name Janiah Barker Lauren Ware Kay Kay Green Aicha Coulibaly Sahara Jones Maliyah Johnson Solè Williams Tineya Hylton	F G G	Min 34:24 30:07 27:56 35:53 24:28 03:40 15:59 11:59	FG M-A 4-10 1-5 3-8 4-8 5-9 0-2 4-10 2-5	3P M-A 1-1 0-0 1-2 0-1 1-2 0-1 1-2 0-0 3-6 0-2	FT M-A 7-9 0-0 0-0 3-3 0-0 2-2 0-0 0-0 0-0	OR 4 1 2 2 0 0 0 0	DR 11 6 2 5 5 5 0 1 2	TOT 15 7 3 7 7 0 1 2	PF 3 3 3 2 2 3 4	FD 7 2 1 3 0 1 0 0 0	16 2 7 11 11 2 11 4	3 0 5 2 1 1 1 1 0	0 3 2 1 1 0 0 3	2 0 2 0 0 0 0 0 0	BS 0 1 0 2 0 0 0 0 0 0 0	BA 1 2 1 1 0 0 2 0	11 -1 4 11 2 -1 0 2	1 st 2 nd 3 rd	3PT% FT% Dead Shooti FG% 3PT% FT% FG% 3PT% FT% FT%	7-22 14-20 Ball Rebo 5-20 1-4 4-5 2-14 1-4 0-0 12-15 4-5 1-1	31.8° 70.0° 0unds: 1 25.0° 25.0° 80° 14.3° 25.0° 80.0° 80.0° 80.0° 80.0° 80.0° 100°
NO. 2 32 4 5 24 14 15 3 00	Name Janiah Barker Lauren Ware Kay Kay Green Aicha Coulibaly Sahara Jones Maliyah Johnson Solé Williams Solé Williams Tineya Hylion Sydney Bowles	F G G	Min 34:24 30:07 27:56 35:53 24:28 03:40 15:59	FG M-A 4-10 1-5 3-8 4-8 5-9 0-2 4-10	3P M-A 1-1 0-0 1-2 0-1 1-2 0-1 1-2 0-0 3-6	FT M-A 7-9 0-0 0-0 3-3 0-0 2-2 0-0	OR 4 1 2 2 0 0 0 0 0 0	DR 11 6 2 5 5 5 0 1 2 0	TOT 15 7 3 7 7 0 1 2 0	PF 3 0 3 3 2 2 2 3	FD 7 2 1 3 0 1 0	16 2 7 11 11 2 11 4 9	3 0 5 2 1 1 1	0 3 2 1 1 0 0 3 0	2 0 0 2 0 0 0 0	BS 0 1 0 2 0 0 0 0	BA 1 2 1 1 0 0 2	11 -1 4 11 2 -1 0	1 st 2 nd 3 rd	3PT% FT% Dead Shooti FG% 3PT% FG% 3PT% FG% 3PT% FG% FG%	7-22 14-20 Ball Rebo 5-20 1-4 4-5 2-14 1-4 0-0 12-15 4-5 1-1 7-13	31.8° 70.0° 0unds: 1 25.0° 25.0° 14.3° 25.0° 80.0° 80.0° 80.0° 80.0° 80.0° 53.8°
NO. 2 32 4 5 24 14 15 3 00 Tear	Name Janiah Barker Lauren Ware Kay Kay Green Aicha Coulibaly Sahara Jones Maliyah Johnson Solé Williams Tineya Hytton Sydney Bowles n	F G G	Min 34:24 30:07 27:56 35:53 24:28 03:40 15:59 11:59	FG M-A 4-10 1-5 3-8 4-8 5-9 0-2 4-10 2-5 3-5	3P M-A 1-1 0-0 1-2 0-1 1-2 0-0 3-6 0-2 2-2	FT M-A 7-9 0-0 0-0 3-3 0-0 2-2 0-0 0-0 1-2	OR 4 1 2 2 0 0 0 0 0 2	DR 11 6 2 5 5 0 1 2 0 1 2 0	TOT 15 7 3 7 7 7 0 1 2 0 3	PF 3 3 3 2 2 3 4 0	FD 7 2 1 3 0 1 0 0 1 0 1	16 2 7 11 11 2 11 4 9 0	3 0 5 2 1 1 1 0 1	0 3 2 1 1 0 3 0 0	2 0 2 0 0 0 0 0 0 0	BS 0 1 0 2 0 0 0 0 0 1	BA 1 2 1 1 0 0 2 0 0 0	11 -1 4 11 2 -1 0 2 2	1 st 2 nd 3 rd	3PT% FT% Dead Shooti FG% 3PT% FT% FG% 3PT% FG% 3PT% FG% 3PT%	7-22 14-20 Ball Rebo 5-20 1-4 4-5 2-14 1-4 0-0 12-15 4-5 1-1 7-13 2-3	31.8 70.0 0unds: 1 25.0 25.0 80 14.3 25.0 0 80.0 80.0 80.0 80.0 53.8 66.7
NO. 2 32 4 5 24 14 15 3 00 Tear	Name Janiah Barker Lauren Ware Kay Kay Green Aicha Coulibaly Sahara Jones Maliyah Johnson Solé Williams Tineya Hytton Sydney Bowles n	F G G	Min 34:24 30:07 27:56 35:53 24:28 03:40 15:59 11:59	FG M-A 4-10 1-5 3-8 4-8 5-9 0-2 4-10 2-5	3P M-A 1-1 0-0 1-2 0-1 1-2 0-1 1-2 0-0 3-6 0-2	FT M-A 7-9 0-0 0-0 3-3 0-0 2-2 0-0 0-0 0-0	OR 4 1 2 2 0 0 0 0 0 0	DR 11 6 2 5 5 5 0 1 2 0	TOT 15 7 3 7 7 0 1 2 0	PF 3 3 3 2 2 3 4	FD 7 2 1 3 0 1 0 0 0	16 2 7 11 11 2 11 4 9	3 0 5 2 1 1 1 1 0 1 14	0 3 2 1 1 0 0 3 0 0 10	2 0 2 0 0 0 0 0 0 0 0 0 0 4	BS 0 1 0 2 0 0 0 0 0 1	BA 1 2 1 1 0 0 2 0 0 0 7	11 -1 4 11 2 -1 0 2 2 6	1 st 2 nd 3 rd 4 th	3PT% FT% Dead Shooti FG% 3PT% FT% FG% 3PT% FT% FG% 3PT% FT% FT%	7-22 14-20 Ball Rebu 5-20 1-4 4-5 2-14 1-4 0-0 12-15 4-5 1-1 7-13 2-3 8-10	31.8° 70.0° ounds: 1 25.0° 25.0° 80° 14.3° 25.0° 80.0°
NO. 2 32 4 5 24 14 15 3 00 Tear	Name Janiah Barker Lauren Ware Kay Kay Green Aicha Coulibaly Sahara Jones Maliyah Johnson Solé Williams Tineya Hytton Sydney Bowles n	F G G	Min 34:24 30:07 27:56 35:53 24:28 03:40 15:59 11:59	FG M-A 4-10 1-5 3-8 4-8 5-9 0-2 4-10 2-5 3-5	3P M-A 1-1 0-0 1-2 0-1 1-2 0-0 3-6 0-2 2-2	FT M-A 7-9 0-0 0-0 3-3 0-0 2-2 0-0 0-0 1-2	OR 4 1 2 2 0 0 0 0 0 2	DR 11 6 2 5 5 0 1 2 0 1 2 0	TOT 15 7 3 7 7 7 0 1 2 0 3	PF 3 3 3 2 2 3 4 0	FD 7 2 1 3 0 1 0 0 1 0 1	16 2 7 11 11 2 11 4 9 0	3 0 5 2 1 1 1 1 0 1 14	0 3 2 1 1 0 0 3 0 0 10	2 0 2 0 0 0 0 0 0 0 0 0 0 4	BS 0 1 0 2 0 0 0 0 0 1	BA 1 2 1 1 0 0 2 0 0 0 7	11 -1 4 11 2 -1 0 2 2	1 st 2 nd 3 rd 4 th	3PT% FT% Dead Shooti FG% 3PT% FG% 3PT% FG% 3PT% FG% 3PT% FG% 3PT% FT% FG%	7-22 14-20 Ball Rebu 5-20 1-4 4-5 2-14 1-4 0-0 12-15 4-5 1-1 7-13 2-3 8-10 26-62	31.8° 70.09 ounds: 1 25.09 25.09 809 14.3° 25.09 80.09 80.09 80.09 53.8° 66.7° 809 41.9°
NO. 2 32 4 5 24 14 15 3	Name Janiah Barker Lauren Ware Kay Kay Green Aicha Coulibaly Sahara Jones Maliyah Johnson Solé Williams Tineya Hytton Sydney Bowles n	F G G	Min 34:24 30:07 27:56 35:53 24:28 03:40 15:59 11:59	FG M-A 4-10 1-5 3-8 4-8 5-9 0-2 4-10 2-5 3-5	3P M-A 1-1 0-0 1-2 0-1 1-2 0-0 3-6 0-2 2-2	FT M-A 7-9 0-0 0-0 3-3 0-0 2-2 0-0 0-0 1-2	OR 4 1 2 2 0 0 0 0 0 2	DR 11 6 2 5 5 0 1 2 0 1 2 0	TOT 15 7 3 7 7 7 0 1 2 0 3	PF 3 3 3 2 2 3 4 0	FD 7 2 1 3 0 1 0 0 1 0 1	16 2 7 11 11 2 11 4 9 0	3 0 5 2 1 1 1 1 0 1 14	0 3 2 1 1 0 0 3 0 0 10	2 0 2 0 0 0 0 0 0 0 0 0 0 4	BS 0 1 0 2 0 0 0 0 0 1	BA 1 2 1 1 0 0 2 0 0 0 7	11 -1 4 11 2 -1 0 2 2 6	1 st 2 nd 3 rd 4 th	3PT% FT% Dead Shooti FG% 3PT% FT% FG% 3PT% FT% FG% 3PT% FT% FT%	7-22 14-20 Ball Rebu 5-20 1-4 4-5 2-14 1-4 0-0 12-15 4-5 1-1 7-13 2-3 8-10	31.8 70.0 0 0 25.0 25.0 80 14.3 25.0 0 80.0 80.0 80.0 80.0 53.8 66.7 80

	ARK	TAMU									
			Points from	ARK	TAMU	Perio	d by	/ Per	iod :	Sco	rina
Biggest lead	14 (3 rd 9:01)	9 (4 th 5:51)	Turnovers	2	6						TOT
Best Scoring Run	15(3rd 9:46)	12(3rd 6:51)	Paint	32	32						
Lead Changes	1	3	Second Chance	13	6	ARK	13	17	18	19	67
Times Tied	Ę	5	Fast Breaks	0	6	тами	45	5	29	24	73
Time with Lead	18:16	16:42	Bench	2	26	IAMU	15	5	29	24	73

8-17 4-12 0-0 2-12 0-9 6-8 21-63 8-41 11-15 47.1% 33.3% 0% 16.7% 0.0% 75% 33.3% 19.5%

PT% 3PT% FT% MFG% 3PT% FT%

Dead Ball Ba

73.3%

#SIDEBYSIDE

 ∇

Team Totals

		7	7			c			ketbal												ime: 2:00 F uration: 2:
		\mathbf{V}	/			0			rbilt : d Walto				-							Attend	dance: 3,8
~		۰,	/				20)23-2	4 Wom	en's l	Baske	etbal					0114	iele: F	loy Gulbeyan, T	noi Potilo	loffrou Sm
/and	erbilt - 62		Re	cord: 20)-8 (7-7	5											Unic	ais: P	ioy Gubeyan, T	mi Patilo,	Jenrey Sm
				FG	3P	FT	Re	bou	inds	Fo	uls	тр	••	то	ST	Blo	ocks	,	Shooti	ng By P	eriod
NO.	Name		Min	M-A	M-A	M-A	OR	DR	тот	PF	FD	IP	AS	10	51	BS	BA	+/-	1 st FG%	3-17	17.6%
12	Khamil Pierre	F	18:02	1-5	0-0	6-6	2	4	6	3	3	8	0	2	0	0	0	3	3PT%	1-4	25.0%
35	Sacha Washington	F	25:59	5-10	0-0	1-1	4	4	8	2	2	11	1	4	0	0	0	2	FT%	5-5	100%
3	Jordyn Cambridge	G	36:37	0-12	0-6	1-2	2	6	8	4	2	1	4	2	4	0	0	18	2 nd FG%	3-15	20.0%
13	Justine Pissott	G	21:41	3-5	1-1	0-0	0	5	5	4	2	7	0	1	0	0	0	10	3PT%	2-10	20.0%
23	Iyana Moore	G	39:10	2-10	1-2	5-6	0	6	6	3	2	10	5	3	1	1	1	11	FT%	4-4	100%
5	Ryanne Allen		14:05	2-4	1-3	3-3	1	1	2	0	1	8	0	0	1	0	0	-3	3rd FG%	9-16	56.3%
24	Aga Makurat		06:09	0-2	0-2	0-0	1	1	2	1	0	0	0	2	0	0	0	-1	3PT%	1-2	50.0%
21	Bella LaChance		02:13	0-2	0-1	0-0	0	0	0	0	0	0	0	0	0	0	0	-8	FT%	5-6	83.3%
11	Jordyn Oliver		26:15	5-7	0-0	2-3	1	5	6	3	3	12	0	2	0	0	0	13	4th FG%	5-11	45.5%
14	Aiyana Mitchell		01:45	1-1	0-0	0-0	0	0	0	0	0	2	0	0	0	0	0	2	3PT%	0-0	0.0%
2	Jada Brown		08:04	1-1	1-1	0-0	0	0	0	0	0	3	0	0	0	0	0	-2	FT%	4-6	66.7%
Tear	n						0	3	3			0		0					GM FG%	20-59	33.9%
Tota	ls			20-59	4-16	18-21	11	35	46	20	15	62	10	16	6	1	1	9	3PT%	4-16	25.0%
									Tech	nica	al Fo	ouls:	Pierr	e 3 ^{ro}	5:15	Pier	re 3 ^{ro}	1:44	FT%	18-21	85.7%
												, a.o.			0.10	0			Dead	Ball Reb	ounds: 2,
Arkan	isas - 53		Re	cord: 18																	
	Name		Min	FG	3P	FT			nds		uls FD	ΤР	AS	то	ST	Blo		+/-	Shooti 1 st FG%	ng By P 4-15	eriod 26.7%
		F	27:18	M-A 1-6	M-A	M-A 0-0			TOT			•	0	•		BS	BA	10			
30	Maryam Dauda				1-4	4-7	2	2 5	4	4	1	3	0	6	1	1	0	-13	3PT% FT%	2-9 0-2	22.2% 0%
2	Samara Spencer	G	40:00	7-21			0		-		5	19	2	3		0		-9		• -	
4	Saylor Poffenbarger	G	32:07 28:12	1-8 2-5	1-8 1-4	1-2 2-4	0	12	12	3 4	3	4	1	3	1	0	0	-5 -5	2 nd FG%	5-9	55.6%
20 43	Karley Johnson Makayla Daniels	G	28:12 27:10	2-5 2-5	1-4	2-4	0	3	3	4	2	7	0	1	1	0	0	-5 -9	3PT%	2-5	40.0%
		G				3-3	~	1	1			5 13	_				~	~	FT%	1-2	50%
23 55	Carly Keats Emrie Ellis		29:50 12:42	4-9 0-0	2-3 0-0	2-2	0	1	1	0	1	13	0	0	1	0	0	-4 4	3rd FG%	4-14	28.6%
								1	2		-		-	-	-		0		3PT%	2-9	22.29
34	Jenna Lawrence		02:41	0-0	0-0	0-0	0	2	2	0	0	0	0	0	0	0	U	-4	FT%	6-7	85.7%
Tear	11						U	2	2			U		U					4 th FG%	4-16	25.0%

al Basketball Box Score - Final

riod 26.7% 22.2% 0% 55.6% 40.0% 50% 28.6% 22.2% 85.7% FT% 6-7 4th FG% 3PT% FT% GM FG% 3PT% FT% 4-16 1-7 5-7 17-54 7-30 12-18 25.0% 14.3% 71.4% 31.5% 23.3% 66.7% 17-54 7-30 12-18 3 28 31 18 18 53 5 14 7 1 1 -9 Technical Fouls: Coach 2nd 0:58 Daniels 3rd 5:15 Dauda 3rd 1:44 Daniels 3rd 1:44 Dead Ball Rei nds: 5, 1

Team

Totals

Game Time: 2:00 PM Game Duration: 2:05 Attendance: 3 839

	VANDY	ARK									
	VANDI	AUL	Points from	VANDY	ARK	Period	l by	Dori	od C	Coori	ina
Biggest lead	10 (3 rd 3:12)	3 (1 st 8:22)	Turnovers	13	15	Feriou					TOT
Best Scoring Run	8(3 rd 3:12)	7(2 nd 5:25)		26	16					-	
Lead Changes	7		Second Chance	14	5	VANDY	12	12	24	14	62
Times Tied	6	1	Fast Breaks	6	1	ARK	10	13	16	14	53
Time with Lead	28:25	05:18	Bench	25	15	AUL	10	13	10	14	55

NC	тад					03/0	(3/24 The	AI Sand	rkan y and	iketba ISAS John E 4 Worr	at C	Die I Pavili	Miss	3	ss, O	ford		Offic	ials: An	gelica Suffren,	Game Di Atteni	me: 3:00 PM uration: 1:4 dance: 3,35 Karen Preati
Arkar	nsas - 43			Rec	cord: 18																	
					FG	3P	FT		bour	nds	Fou	ıls	ΤР	AS	то	sт	Blo	cks	+/-		ing By P	eriod
NO.	Name			Min	M-A	M-A	M-A	OR	DR	тот		FD		~		۰.	BS	BA		1 st FG%	5-15	33.3%
30	Maryam Daud	la	F 2	21:50	4-11	0-3	3-5	1	1	2	3	4	11	1	0	0	2	1	-21	3PT%	1-4	25.0%
2	Samara Spend	cer	G	40:00	3-18	1-4	3-4	0	3	3	0	5	10	3	2	1	1	2	-44	FT%	0-0	0%
4	Saylor Poffent	barger	G	23:10	3-7	1-4	0-0	0	6	6	0	0	7	1	4	1	0	1	-23	2nd FG%	8-14	57.1%
23	Carly Keats		G	34:13	1-9	0-4	0-0	0	1	1	2	0	2	0	1	0	0	2	-45	3PT%	2-5	40.0%
43	Makayla Danie	els	G	38:21	4-14	1-4	2-2	1	1	2	3	3	11	3	2	2	0	2	-46	FT%	3-5	60%
34	Jenna Lawren	се	2	24:16	0-1	0-0	0-0	1	3	4	0	0	0	0	0	0	0	0	-18	ard FG%	1-18	5.6%
55	Emrie Ellis			13:51	0-1	0-0	0-0	1	0	1	3	0	0	0	0	1	2	0	-18	3PT%	0-7	0.0%
10	Cristina Sánch	nez Cerqueir	a	04:19	1-2	0-0	0-0	1	0	1	1	0	2	0	0	0	0	0	-5	FT%	2-2	100%
Tear								3	5	8			0		2					4 th FG%	2-16	12.5%
Tota					16-63	3-19	8-11	-	20	28	12	12	43	8	11	5	5	8	-44	4 FG% 3PT%	0-3	0.0%
1010	10				10.00	0-10	0-11	0	20	20	12	12	-10						ONE	3P1% FT%	0-3 3-4	0.0%
															ecnn	icai	Fou	ISCIN	ONE		16-63	
																				GM FG% 3PT%	3-19	25.4% 15.8%
																				3P1% FT%	3-19 8-11	
																						72.7%
	liaa 97			Ber		7 /10	•															72.7% ounds: 1, 0
Die N	liss - 87		_	Rec	cord: 22			B	hou	undo	E		1	-	-		PL	ooko		Dead	Ball Reb	ounds: 1, 0
			1		FG	3P	FT			inds		uls	ТР	AS	то	ST		ocks	+/-	Dead Shoot	Ball Reb	ounds: 1, 0 eriod
NO.	Name		_	Min	FG M-A	3P M-A	FT M-A	OR	DR	тот	PF	FD			-		BS	BA		Dead Shoot 1 st FG%	Ball Reb ing By P 11-16	ounds: 1, 0 eriod 68.8%
NO. 2	Name Marquesha Da		F 2	Min 20:35	FG M-A 5-12	3P M-A 0-1	FT M-A 2-2	0R	DR 2	тот 4	PF 0	FD 1	12	2	1	1	BS 2	ва 0	41	Dead Shoot 1 st FG% 3PT%	Ball Reb ing By P 11-16 3-3	eriod 68.8% 100.0%
NO. 2 5	Name Marquesha Da Snudda Collins	S	F 2 F 2	Min 20:35 22:21	FG M-A 5-12 8-12	3P M-A 0-1 2-5	FT M-A 2-2 0-0	0R 2 0	DR 2 1	тот 4 1	PF 0	FD 1 0	12 18	2	1	1 2	вs 2 0	ва 0 0	41 40	Dead Shoot 1 st FG% 3PT% FT%	Ball Reb ing By P 11-16 3-3 2-2	eriod 68.8% 100.0% 100%
NO. 2 5 24	Name Marquesha Da Snudda Collins Madison Scott	S	F 2 F 2 F 2	Min 20:35 22:21 24:17	FG M-A 5-12 8-12 5-9	3P M-A 0-1 2-5 0-0	FT M-A 2-2 0-0 4-5	0R 2 0 2	DR 2 1 11	тот 4 1 13	PF 0 0	FD 1 0 3	12 18 14	2 2 8	1 1 1	1 2 0	BS 2 0 0	ва 0 0	41 40 36	Dead Shoot 1 st FG% 3PT% FT% 2 nd FG%	Ball Reb ing By P 11-16 3-3 2-2 8-18	eriod 68.8% 100.0% 100% 44.4%
NO. 2 5 24 32	Name Marquesha Da Snudda Collins Madison Scott Rita Igbokwe	s t	F 2 F 2 F 1	Min 20:35 22:21 24:17 18:21	FG M-A 5-12 8-12 5-9 4-6	3P M-A 0-1 2-5 0-0 0-0	FT M-A 2-2 0-0 4-5 1-1	0R 2 0 2 2	DR 2 1 11 3	тот 4 1 13 5	PF 0 0 0	FD 1 0 3 2	12 18 14 9	2 2 8 1	1 1 1 0	1 2 0 1	BS 2 0 0 3	BA 0 0 0	41 40 36 32	Dead Shoot 1 st FG% 3PT% FT% 2 nd FG% 3PT%	Ball Reb 11-16 3-3 2-2 8-18 0-2	eriod 68.8% 100.0% 100% 44.4% 0.0%
NO. 2 5 24 32 3	Name Marquesha Da Snudda Collins Madison Scott Rita Igbokwe Kennedy Todd	s I-Williams	F 2 F 2 F 1 G 2	Min 20:35 22:21 24:17 18:21 26:56	FG M-A 5-12 8-12 5-9 4-6 5-9	3P M-A 0-1 2-5 0-0 0-0 1-1	FT M-A 2-2 0-0 4-5 1-1 4-4	0R 2 0 2 2 2 2	DR 2 1 11 3 4	тот 4 1 13 5 6	PF 0 0 1 3	FD 1 0 3 2 2	12 18 14 9 15	2 2 8 1 2	1 1 1 0 1	1 2 0 1	BS 2 0 0 0 3 1	BA 0 0 0 0 2	41 40 36 32 33	Dead Shoot 1 st FG% 3PT% FT% 2 nd FG% 3PT% FT%	Ball Reb ing By P 11-16 3-3 2-2 8-18	eriod 68.8% 100.0% 100% 44.4% 0.0% 83.3%
NO. 2 5 24 32 3 21	Name Marquesha Da Snudda Collins Madison Scott Rita Igbokwe Kennedy Todd Zakiya Stephe	s I-Williams Inson	F 2 F 2 F 1 G 2	Min 20:35 22:21 24:17 18:21 26:56 19:45	FG M-A 5-12 8-12 5-9 4-6 5-9 2-4	3P M-A 0-1 2-5 0-0 0-0 1-1 0-1	FT M-A 2-2 0-0 4-5 1-1 4-4 0-0	0R 2 0 2 2 2 1	DR 2 1 11 3 4 5	тот 4 13 5 6 6	PF 0 0 1 3 2	FD 1 3 2 2 0	12 18 14 9 15 4	2 2 8 1 2 2	1 1 1 0 1 2	1 2 0 1 1 0	BS 2 0 0 3 1 2	BA 0 0 0 0 2 1	41 40 36 32 33 6	Dead Shoot 1 st FG% 3PT% FT% 2 nd FG% 3PT%	Ball Reb 11-16 3-3 2-2 8-18 0-2	eriod 68.8% 100.0% 100% 44.4% 0.0%
NO. 2 5 24 32 3 21 22	Name Marquesha Da Snudda Collins Madison Scott Rita Igbokwe Kennedy Todd Zakiya Stephe Tyia Singleton	s I-Williams Inson	F 2 F 2 F 1 G 2 1	Min 20:35 22:21 24:17 18:21 26:56 19:45 17:05	FG M-A 5-12 8-12 5-9 4-6 5-9 2-4 2-3	3P M-A 0-1 2-5 0-0 0-0 1-1 0-1 0-1 0-0	FT M-A 2-2 0-0 4-5 1-1 4-4 0-0 0-0	0R 2 2 2 2 1 2	DR 2 1 11 3 4 5 3	TOT 4 13 5 6 6 5	PF 0 0 1 3 2 4	FD 1 3 2 2 0 0	12 18 14 9 15 4 4	2 2 8 1 2 2 1	1 1 1 0 1 2 2	1 2 0 1 1 0 0 0	BS 2 0 3 1 2 0	BA 0 0 0 2 1 0	41 40 36 32 33 6 19	Dead Shoot 1 st FG% 3PT% FT% 2 nd FG% 3PT% FT%	Ball Reb 11-16 3-3 2-2 8-18 0-2 5-6	eriod 68.8% 100.0% 100% 44.4% 0.0% 83.3%
NO. 2 5 24 32 3 21 22 23	Name Marquesha Da Snudda Collins Madison Scottl Rita Igbokwe Kennedy Todd Zakiya Stephe Tyia Singleton Elauna Eaton	s I-Williams Inson	F 2 F 2 F 1 G 2	Min 20:35 22:21 24:17 18:21 26:56 19:45 17:05 17:05	FG M-A 5-12 8-12 5-9 4-6 5-9 2-4 2-3 1-4	3P M-A 0-1 2-5 0-0 0-0 1-1 0-1	FT M-A 2-2 0-0 4-5 1-1 4-4 0-0 0-0 1-2	0R 2 2 2 2 1 2 0 0	DR 2 1 11 3 4 5 3 4 5 3 4	тот 4 13 5 6 6 5 4	PF 0 0 1 3 2 4 0	FD 1 3 2 2 0 0 1	12 18 14 9 15 4 4 4 4	2 2 8 1 2 2 1 0	1 1 1 0 1 2 2 0	1 2 0 1 1 0 0 0 0	BS 2 0 3 1 2 0 0 0 0	BA 0 0 0 2 1 0 0 0	41 40 36 32 33 6	Dead Shoot 1 st FG% 3PT% FT% 3PT% FT% 3 rd FG%	Ball Reb 11-16 3-3 2-2 8-18 0-2 5-6 5-18	eriod 68.8% 100.0% 100% 44.4% 0.0% 83.3% 27.8%
NO. 2 5 24 32 3 21 22 23 33	Name Marquesha Da Snudda Collins Madison Scott Rita Igbokwe Kennedy Todd Zakiya Stephe Tyia Singleton Elauna Eaton Kharyssa Rich	s I-Williams Inson	F 2 F 2 F 1 G 2 1	Min 20:35 22:21 24:17 18:21 26:56 19:45 17:05 17:08 17:24	FG M-A 5-12 8-12 5-9 4-6 5-9 2-4 2-3 1-4 2-7	3P M-A 0-1 2-5 0-0 0-0 1-1 0-1 0-1 0-0 1-4 0-1	FT M-A 2-2 0-0 4-5 1-1 4-4 0-0 0-0 0-0 1-2 3-4	0R 2 2 2 2 1 2 0 2 2 2 1 2 0 2 2 2 1 2 2 2 2	DR 2 1 11 3 4 5 3 4 3 4 3	TOT 4 13 5 6 6 5 4 5	PF 0 0 1 3 2 4 0 1	FD 1 0 3 2 2 0 0 1 3	12 18 14 9 15 4 4 4 7	2 2 8 1 2 2 1 0 1	1 1 1 1 2 2 0 0	1 2 0 1 1 0 0 0 0 0 0	BS 2 0 3 1 2 0 0 0 0 0 0	BA 0 0 0 2 1 0 0 0 1	41 40 36 32 33 6 19 4 4	Dead Shoot 1 st FG% 3PT% FT% 2 nd FG% 3PT% 3 rd FG% 3PT%	Ball Reb ing By P 11-16 3-3 2-2 8-18 0-2 5-6 5-18 0-5	eriod 68.8% 100.0% 100% 44.4% 0.0% 83.3% 27.8% 0.0%
NO. 2 5 24 32 3 21 22 23 33 13	Name Marquesha Da Snudda Collims Madison Scott Rita Igbokwe Kennedy Todd Zakiya Stephe Tyia Singleton Elauna Eaton Elauna Eaton Kharyssa Rich Mariyah Noel	s I-Williams Inson nardson	F 2 F 2 F 1 G 2 1 1	Min 20:35 22:21 24:17 18:21 26:56 19:45 17:05 17:08 17:24 11:23	FG M-A 5-12 8-12 5-9 4-6 5-9 2-4 2-3 1-4 2-7 0-2	3P M-A 0-1 2-5 0-0 0-0 1-1 0-0 1-4 0-1 0-0	FT M-A 2-2 0-0 4-5 1-1 4-4 0-0 0-0 1-2 3-4 0-0	0R 2 2 2 2 1 2 0 2 2 1 2 2 2 2 2 2 2 2 2 2	DR 2 1 11 3 4 5 3 4 3 4 3 1	TOT 4 1 13 5 6 6 5 4 5 4 5 3	PF 0 0 1 3 2 4 0 1 1	FD 1 3 2 2 0 0 1 3 0 1 3 0	12 18 14 9 15 4 4 4 7 0	2 2 8 1 2 2 1 0 1 0	1 1 1 1 2 2 0 0 2	1 2 0 1 1 0 0 0 0 0 0 0 0	BS 2 0 3 1 2 0 0 0 0 0 0 0	BA 0 0 0 2 1 0 0 1 1 1	41 40 36 32 33 6 19 4 4 3	Dead Shoot 1 st FG% 3PT% FT% 2 nd FG% 3PT% 3 rd FG% 3PT% FT%	Ball Reb ing By P 11-16 3-3 2-2 8-18 0-2 5-6 5-18 0-5 6-7	eriod 68.8% 100.0% 100% 44.4% 0.0% 83.3% 27.8% 0.0% 85.7%
NO. 2 5 24 32 3 21 22 23 33	Name Marquesha Da Snudda Collins Madison Scott Rita Igbokwe Kennedy Todd Zakiya Stephe Tyia Singleton Elauna Eaton Kharyssa Rich	s I-Williams Inson nardson	F 2 F 2 F 1 G 2 1 1	Min 20:35 22:21 24:17 18:21 26:56 19:45 17:05 17:08 17:24	FG M-A 5-12 8-12 5-9 4-6 5-9 2-4 2-3 1-4 2-7	3P M-A 0-1 2-5 0-0 0-0 1-1 0-1 0-1 0-0 1-4 0-1	FT M-A 2-2 0-0 4-5 1-1 4-4 0-0 0-0 0-0 1-2 3-4	0R 2 2 2 2 1 2 0 2 2 2 1 2 0 2 2 2 1 2 2 2 2	DR 2 1 11 3 4 5 3 4 3 4 3	TOT 4 1 13 5 6 6 5 4 5 4 5	PF 0 0 1 3 2 4 0 1	FD 1 0 3 2 2 0 0 1 3	12 18 14 9 15 4 4 4 7	2 2 8 1 2 2 1 0 1	1 1 1 1 2 2 0 0	1 2 0 1 1 0 0 0 0 0 0	BS 2 0 3 1 2 0 0 0 0 0 0	BA 0 0 0 2 1 0 0 0 1	41 40 36 32 33 6 19 4 4	Deac Shoot 1 st FG% 3PT% FT% 2 nd FG% 3 rd FG% 3 rd FG% 3 rd FG% 4 th FG%	Ball Reb ing By P 11-16 3-3 2-2 8-18 0-2 5-6 5-18 0-5 6-7 10-17	eriod 68.8% 100.0% 100% 44.4% 0.0% 83.3% 27.8% 0.0% 85.7% 58.8%
NO. 2 5 24 32 3 21 22 23 33 13	Name Marquesha Da Snudda Collims Madison Scott Rita Igbokwe Kennedy Todd Zakiya Stephe Tyia Singleton Elauna Eaton Elauna Eaton Kharyssa Rich Mariyah Noel	s I-Williams Inson nardson	F 2 F 2 F 1 G 2 1 1 1 1	Min 20:35 22:21 24:17 18:21 26:56 19:45 17:05 17:08 17:24 11:23	FG M-A 5-12 8-12 5-9 4-6 5-9 2-4 2-3 1-4 2-7 0-2	3P M-A 0-1 2-5 0-0 0-0 1-1 0-0 1-4 0-1 0-0	FT M-A 2-2 0-0 4-5 1-1 4-4 0-0 0-0 1-2 3-4 0-0	0R 2 2 2 2 1 2 0 2 2 1 2 2 2 2 2 2 2 2 2 2	DR 2 1 11 3 4 5 3 4 3 4 3 1	TOT 4 1 13 5 6 6 5 4 5 4 5 3	PF 0 0 1 3 2 4 0 1 1	FD 1 3 2 2 0 0 1 3 0 1 3 0	12 18 14 9 15 4 4 4 7 0	2 2 8 1 2 2 1 0 1 0	1 1 1 1 2 2 0 0 2	1 2 0 1 1 0 0 0 0 0 0 0 0	BS 2 0 3 1 2 0 0 0 0 0 0 0	BA 0 0 0 2 1 0 0 1 1 1	41 40 36 32 33 6 19 4 4 3	Deac Shoot 1 st FG% 3PT% FT% 2 nd FG% 3 rd FG% 3 rd FG% 3PT% 4 th FG% 3PT%	Ball Reb ing By P 11-16 3-3 2-2 8-18 0-2 5-6 5-18 0-5 6-7 10-17 1-3	eriod 68.8% 100.0% 100% 44.4% 0.0% 83.3% 27.8% 0.0% 85.7% 58.8% 33.3%
NO. 2 5 24 32 3 21 22 23 33 13 35	Name Marquesha Da Snudda Collins Madison Scott Rita Igbokwe Kennedy Todd Zakiya Stephe Tyia Singleton Elauna Eaton Kharyssa Rict Mariyah Noel Rhema Collins Ayanna Thom	s I-Williams Inson nardson	F 2 F 2 F 1 G 2 1 1 1 1	Min 20:35 22:21 24:17 18:21 26:56 19:45 17:05 17:08 17:24 11:23 03:38	FG M-A 5-12 8-12 5-9 4-6 5-9 2-4 2-3 1-4 2-7 0-2 0-1	3P M-A 0-1 2-5 0-0 0-0 1-1 0-1 0-0 1-4 0-1 0-0 0-0 0-0	FT M-A 2-2 0-0 4-5 1-1 4-4 0-0 0-0 1-2 3-4 0-0 0-0 0-0	OR 2 2 2 2 2 2 2 1 2 2 2 1 2 2 2 1 2 2 2 1 2 2 2 1 2 2 2 1 2 2 2 2 2 2 2 2 2 2 2 2 2 2 2 2 2 2 2 1 2 2 1 2 2 1 2	DR 2 1 11 3 4 5 3 4 3 4 3 1 0	TOT 4 1 13 5 6 6 5 4 5 4 5 3 1	PF 0 0 1 3 2 4 0 1 1 0	FD 1 0 3 2 2 0 0 0 1 3 0 0 0 0	12 18 14 9 15 4 4 4 7 0 0	2 2 8 1 2 2 1 0 1 0 1 0	1 1 1 2 2 0 0 2 0	1 2 0 1 1 1 0 0 0 0 0 0 0 0 0 0	BS 2 0 3 1 2 0 0 0 0 0 0 0 0 0 0	BA 0 0 0 2 1 0 0 1 1 1 0	41 40 36 32 33 6 19 4 4 3 2	Deac Shoot 1 st FG% 3PT% FT% 2 nd FG% 3PT% FT% 4 th FG% 3PT% FT%	Ball Reb ing By P 11-16 3-3 2-2 8-18 0-2 5-6 5-18 0-5 6-7 10-17 1-3 2-3	evinds: 1, 0 eriod 68.8% 100.0% 100% 44.4% 0.0% 83.3% 27.8% 0.0% 85.7% 58.8% 33.3% 66.7% 49.3%
NO. 2 5 24 32 3 21 22 23 33 13 35 20	Name Marquesha Da Snudda Collins Madison Scott Rita Igbokwe Kennedy Todd Zakiya Stephe Tyia Singleton Elauna Eaton Elauna Eaton Kharyssa Rich Mariyah Noel Rhema Collins Ayanna Thom, n	s I-Williams Inson nardson	F 2 F 2 F 1 G 2 1 1 1 1 1 1 1 1 1 1 1 1 1 1 1 1 1 1 1	Min 20:35 22:21 24:17 18:21 26:56 19:45 17:05 17:08 17:24 11:23 03:38	FG M-A 5-12 8-12 5-9 4-6 5-9 2-4 2-3 1-4 2-7 0-2 0-1	3P M-A 0-1 2-5 0-0 0-0 1-1 0-1 0-0 1-4 0-1 0-0 0-0 0-0	FT M-A 2-2 0-0 4-5 1-1 4-4 0-0 0-0 1-2 3-4 0-0 0-0 0-0	OR 2 2 2 2 2 2 1 2 2 2 1 2 2 2 1 2 2 1 0 2 2 1 0 2 2 1 0 2 2 1 0 2 2 2 1 0 2 2 2 1 0 0 2 2 1 0 0 0 2 1 0 0 0 0	DR 2 1 11 3 4 5 3 4 5 3 4 3 1 0 0 0 4	TOT 4 1 13 5 6 6 5 4 5 3 1 0	PF 0 0 1 3 2 4 0 1 1 1 0 0	FD 1 0 3 2 2 0 0 0 1 3 0 0 0 0	12 18 14 9 15 4 4 4 7 0 0 0 0	2 2 8 1 2 2 1 0 1 0 1 0	1 1 1 2 2 0 0 2 0 1	1 2 0 1 1 1 0 0 0 0 0 0 0 0 0 0	BS 2 0 3 1 2 0 0 0 0 0 0 0 0 0 0	BA 0 0 0 2 1 0 0 1 1 1 0	41 40 36 32 33 6 19 4 4 3 2	Deac Shoot 1 st FG% 3PT% FT% 2 nd FG% 3 rd FG% 3PT% FT% 4 th FG% 3PT% FT% GM FG%	Ball Reb ing By P 11-16 3-3 2-2 8-18 0-2 5-6 5-18 0-5 6-7 10-17 1-3 2-3 34-69	evinds: 1, 0 eriod 68.8% 100.% 100% 44.4% 0.0% 83.3% 27.8% 0.0% 85.7% 58.8% 33.3% 66.7%
NO. 2 5 24 32 21 22 23 33 13 35 20 Tear	Name Marquesha Da Snudda Collins Madison Scott Rita Igbokwe Kennedy Todd Zakiya Stephe Tyia Singleton Elauna Eaton Elauna Eaton Kharyssa Rich Mariyah Noel Rhema Collins Ayanna Thom, n	s I-Williams Inson nardson	F 2 F 2 F 1 G 2 1 1 1 1 1 1 1 1 1 1 1 1 1 1 1 1 1 1 1	Min 20:35 22:21 24:17 18:21 26:56 19:45 17:05 17:08 17:24 11:23 03:38	FG M-A 5-12 8-12 5-9 4-6 5-9 2-4 2-3 1-4 2-7 0-2 0-1 0-0	3P M-A 0-1 2-5 0-0 0-0 1-1 0-0 1-4 0-1 0-0 0-0 0-0 0-0 0-0	FT M-A 2-2 0-0 4-5 1-1 4-4 0-0 0-0 1-2 3-4 0-0 0-0 0-0 0-0	OR 2 2 2 2 2 1 2 2 1 2 2 1 2 2 1 2 2 1 1 0 2 2 1 1 0 1 1	DR 2 1 11 3 4 5 3 4 5 3 4 3 1 0 0 0 4	TOT 4 13 5 6 6 5 4 5 3 1 0 5	PF 0 0 1 3 2 4 0 1 1 1 0 0	FD 1 3 2 2 0 0 1 3 0 0 0 0 0 0 0 0	12 18 14 9 15 4 4 4 7 0 0 0 0 0	2 2 8 1 2 2 1 0 1 0 1 0 1 0 20	1 1 1 1 2 2 0 0 2 0 1 2 1 3	1 2 0 1 1 1 0 0 0 0 0 0 0 0 0 0 0 5	BS 2 0 3 1 2 0 0 0 0 0 0 0 0 0 8	BA 0 0 0 2 1 0 0 1 1 0 0 1 1 0 0 5	41 40 36 32 33 6 19 4 4 3 2 0 44	Deac Shoot 1st FG% 3PT% FT% 2nd FG% 3pT% FT% 4 th FG% 3PT% FT% GM FG% 3PT% FT%	Ball Reb ing By P 11-16 3-3 2-2 8-18 0-2 5-6 5-18 0-5 -5-7 10-17 1-3 2-3 34-69 4-13 15-18	evinds: 1, 0 eriod 68.8% 100.0% 100% 44.4% 0.0% 83.3% 0.0% 85.7% 58.8% 33.3% 66.7% 49.3% 30.8% 83.3%
NO. 2 5 24 32 21 22 23 33 13 35 20 Tear	Name Marquesha Da Snudda Collins Madison Scott Rita Igbokwe Kennedy Todd Zakiya Stephe Tyia Singleton Elauna Eaton Elauna Eaton Kharyssa Rich Mariyah Noel Rhema Collins Ayanna Thom, n	s I-Williams Inson nardson s pson	F 2 F 2 F 1 G 2 1 1 1 1 1 1 1 1 1 1 1 1 1 1 1 1 1 1 1	Min 20:35 22:21 24:17 18:21 26:56 19:45 17:05 17:08 17:24 11:23 03:38 01:07	FG M-A 5-12 8-12 5-9 4-6 5-9 2-4 2-3 1-4 2-7 0-2 0-1 0-0	3P M-A 0-1 2-5 0-0 0-0 1-1 0-0 1-4 0-1 0-0 0-0 0-0 0-0 0-0	FT M-A 2-2 0-0 4-5 1-1 4-4 0-0 0-0 1-2 3-4 0-0 0-0 0-0 0-0	OR 2 2 2 2 2 1 2 2 1 2 2 1 2 2 1 2 2 1 1 0 2 2 1 1 0 1 1	DR 2 1 11 3 4 5 3 4 5 3 4 3 1 0 0 0 4	TOT 4 13 5 6 6 5 4 5 3 1 0 5	PF 0 0 1 3 2 4 0 1 1 1 0 0	FD 1 3 2 2 0 0 1 3 0 0 0 0 0 0 0 0	12 18 14 9 15 4 4 4 7 0 0 0 0 0	2 2 8 1 2 2 1 0 1 0 1 0 1 0 20	1 1 1 1 2 2 0 0 2 0 1 2 1 3	1 2 0 1 1 1 0 0 0 0 0 0 0 0 0 0 0 5	BS 2 0 3 1 2 0 0 0 0 0 0 0 0 0 8	BA 0 0 0 2 1 0 0 1 1 0 0 1 1 0 0 5	41 40 36 32 33 6 19 4 4 3 2 0	Deac Shoot 1st FG% 3PT% FT% 2nd FG% 3pT% FT% 4 th FG% 3PT% FT% GM FG% 3PT% FT%	Ball Reb ing By P 11-16 3-3 2-2 8-18 0-2 5-6 5-18 0-5 -5-7 10-17 1-3 2-3 34-69 4-13 15-18	evinds: 1, 0 eriod 68.8% 100.0% 100% 44.4% 0.0% 83.3% 27.8% 0.0% 85.7% 58.8% 33.3% 66.7% 49.3% 30.8%
NO. 2 5 24 32 3 21 22 23 33 13 35 20 Tear Tota	Name Marquesha Da Snudda Collins Madison Scott Rita Igbokwe Kennedy Todd Zakiya Stephe Tyia Singleton Elauna Eaton Kharyssa Rich Mariyah Noel Rhema Collins Ayanna Thom n Is	s t-Williams innson nardson s pson UofA	F 2 F 2 F 1 G 2 1 1	Min 20:35 22:21 24:17 18:21 26:56 19:45 17:05 17:08 17:24 11:23 03:38 01:07 UM	FG M-A 5-12 8-12 5-9 4-6 5-9 2-4 2-3 1-4 2-7 0-2 0-1 0-0 34-69	3P M-A 0-1 2-5 0-0 0-0 1-1 0-0 1-4 0-1 0-0 0-0 0-0 0-0 0-0	FT M-A 2-2 0-0 4-5 1-1 4-4 0-0 0-0 1-2 3-4 0-0 0-0 0-0 15-18	OR 2 2 2 2 2 2 2 2 2 2 2 2 2 2 2 2 2 2 2	DR 2 1 11 3 4 5 3 4 5 3 4 3 1 0 0 0 4	TOT 4 1 13 5 6 6 5 4 5 3 1 0 5 58	PF 0 0 1 3 2 4 0 1 1 1 0 0 12	FD 1 0 2 2 0 0 1 3 0 0 1 3 0 0 0 1 2 12	12 18 14 9 15 4 4 4 4 7 0 0 0 0 0 87	2 2 8 1 2 2 1 0 1 0 1 0 1 0 20	1 1 1 2 2 0 0 2 0 1 2 1 3 echn	1 2 0 1 1 0 0 0 0 0 0 0 0 0 0 0 0 0 0 0	BS 2 0 3 1 2 0 0 0 0 0 0 0 0 0 5 7 0 0 0 5 7 7 7 8 7 7 7 7 7 7 7 7 7 7 7 7 7 7 7	BA 0 0 0 2 1 0 0 1 1 0 0 1 1 0 0 5 5	41 40 36 32 33 6 19 4 4 3 2 0 44	Deac Shoot 1st FG% 3PT% FT% 2nd FG% 3pT% FT% 4 th FG% 3PT% FT% GM FG% 3PT% FT%	Ball Reb ing By P 11-16 3-3 2-2 8-18 0-2 5-6 5-18 0-5 -5-7 10-17 1-3 2-3 34-69 4-13 15-18	evinds: 1, 0 eriod 68.8% 100.0% 100% 44.4% 0.0% 83.3% 0.0% 85.7% 58.8% 33.3% 66.7% 49.3% 30.8% 83.3%
NO. 2 5 24 32 3 21 22 23 33 13 35 20 Tear Tota	Name Marquesha Da Snudda Collins Madison Scott Rita Igbokwe Kennedy Todd Zakiya Stephe Tyia Singleton Elauna Eaton Kharyssa Rich Mariyah Noel Rhema Collins Ayanna Thom n Is	s I-Williams Inson nardson s pson	F 2 F 2 F 1 G 2 1 1	Min 20:35 22:21 24:17 18:21 26:56 19:45 17:05 17:08 17:24 11:23 03:38 01:07 UM	FG M-A 5-12 8-12 5-9 4-6 5-9 2-4 2-3 1-4 2-7 0-2 0-1 0-0 34-69	3P M-A 0-1 2-5 0-0 0-0 1-1 0-0 1-4 0-1 0-0 1-4 0-1 0-0 0-0 0-0 0-0 0-0 0-0 0-0	FT M-A 2-2 0-0 4-5 1-1 4-4 0-0 0-0 0-0 0-0 0-0 0-0 0-0 0-0 0-0	OR 2 2 2 2 2 2 2 2 2 2 2 2 2 2 2 2 2 2 2	DR 2 1 111 3 4 5 3 4 5 3 4 3 1 0 0 0 4 41 UofJ	TOT 4 1 13 5 6 6 5 4 5 3 1 0 5 5 8 A UI	PF 0 0 1 3 2 4 0 1 1 0 0 1 1 2 4 0 1 1 1 2 4 0 1 1 2 4 0 0 1 1 3 2 4 0 0 1 1 3 2 4 0 0 1 1 1 1 1 1 1 1 1 1 1 1 1 1 1 1 1	FD 1 0 2 2 0 0 1 3 0 0 1 3 0 0 0 1 2 12	12 18 14 9 15 4 4 4 7 0 0 0 0 0 87 riod	2 2 8 1 2 2 1 0 1 0 1 0 1 0 1 0 1 0 20 T	1 1 1 2 2 0 0 2 0 1 2 0 1 2 1 3 echn	1 2 0 1 1 0 0 0 0 0 0 0 0 0 0 0 5 5 ical	BS 2 0 3 1 2 0 0 0 0 0 0 0 0 0 0 0 0 8 Fou	BA 0 0 0 2 1 0 0 1 1 1 0 0 1 5 Is::N	41 40 36 32 33 6 19 4 4 3 2 0 44	Deac Shoot 1st FG% 3PT% FT% 2nd FG% 3pT% FT% 4 th FG% 3PT% FT% GM FG% 3PT% FT%	Ball Reb ing By P 11-16 3-3 2-2 8-18 0-2 5-6 5-18 0-5 -5-7 10-17 1-3 2-3 34-69 4-13 15-18	evinds: 1, 0 eriod 68.8% 100.0% 100% 44.4% 0.0% 83.3% 0.0% 85.7% 58.8% 33.3% 66.7% 49.3% 30.8% 83.3%
NO. 2 5 24 32 23 33 13 35 20 Tear Tota Bigg	Name Marquesha Da Snudda Collins Madison Scott Rita Igbokwe Kennedy Todd Zakiya Stephe Tyia Singleton Elauna Eaton Kharyssa Rich Mariyah Noel Rhema Collins Ayanna Thom n Is	s I-Williams inson nardson s pson UofA 0 (1 st 10:00)	F 2 F 2 F 1 G 2 I I I I I I I I I I I I I I I I I I I	Min 20:35 22:21 24:17 18:21 26:56 19:45 17:08 17:24 11:23 03:38 01:07 UM	FG M-A 5-12 8-12 5-9 4-6 5-9 2-4 2-3 1-4 2-7 0-2 0-1 0-0 34-69 34-69	3P M-A 0-1 2-5 0-0 0-0 1-1 0-0 1-4 0-1 0-0 1-4 0-1 0-0 0-0 0-0 0-0 0-0 0-0 0-0	FT M-A 2-2 0-0 4-5 1-1 4-4 0-0 0-0 0-0 0-0 0-0 0-0 0-0 0-0 0-0	OR 2 2 2 2 2 2 2 2 2 2 2 2 2 2 2 2 2 2 2	DR 2 1 11 3 4 5 3 4 5 3 4 3 1 0 0 0 4 4 1	TOT 4 1 13 5 6 6 5 4 5 3 1 0 5 58 A UI 1 1	PF 0 0 1 3 2 4 0 1 1 1 0 0 1 12 12	FD 1 0 2 2 0 0 1 3 0 0 0 1 2 Pee	12 18 14 9 15 4 4 4 7 0 0 0 0 0 87 riod	2 2 8 1 2 2 1 0 1 0 1 0 1 0 1 0 1 0 1 0 7 0 1 0 7 0 1 1 0 7 0 1 1 0 1 0 1 0 1 1 0 0 1 1 0 0 1 1 0 0 1 1 0 0 1 1 0 0 1 0 1 0 0 1 0 0 1 0 0 1 0 0 1 0 0 0 1 0	1 1 1 2 2 0 0 2 0 0 2 0 0 1 2 0 0 2 0 0 1 2 0 0 2 0 0 1 2 0 0 2 0 0 2 0 0 2 0 0 2 0 0 2 0 0 2 0 0 0 1 3 3 0 0 0 0 0 1 0 0 0 0 0 0 0 0	1 2 0 1 1 0 0 0 0 0 0 0 0 0 0 0 5 5 ical	BS 2 0 3 1 2 0 0 0 0 0 0 0 0 0 0 0 0 0 0 0 0 0 0	BA 0 0 0 2 1 0 0 2 1 0 0 1 1 0 0 1 1 0 0 5 1 5 1 5 1 5 1 5	41 40 36 32 33 6 19 4 4 3 2 0 44	Deac Shoot 1st FG% 3PT% FT% 2nd FG% 3pT% FT% 4 th FG% 3PT% FT% GM FG% 3PT% FT%	Ball Reb ing By P 11-16 3-3 2-2 8-18 0-2 5-6 5-18 0-5 -5-7 10-17 1-3 2-3 34-69 4-13 15-18	evinds: 1, 0 eriod 68.8% 100.0% 100% 44.4% 0.0% 83.3% 0.0% 85.7% 58.8% 33.3% 66.7% 30.8% 83.3%
10. 2 5 24 32 32 23 33 13 35 20 ear ota Bigg	Name Marquesha Dr. Snudda Collins Madison Scott Rila Igbokwe Kennedy Todd Zakiya Stephe Tylas Singleton Elauna Eaton Kharysas Rick Mariyah Noel Rhema Collins Ayanna Thom n Is Is	s t-Williams inson hardson s pson UofA 0 (1 st 10:00) 6(2 nd 1:37)	F 2 F 2 F 1 G 2 I I I I I I I I I I I I I I I I I I I	Min 20:35 22:21 24:17 18:21 26:56 19:45 17:05 17:08 17:24 11:23 03:38 01:07 UM	FG M-A 5-12 8-12 5-9 4-6 5-9 2-4 2-3 1-4 2-7 0-2 0-1 0-0 34-69	3P M-A 0-1 2-5 0-0 0-0 1-1 0-1 0-1 0-1 0-1 0-1	FT M-A 2-2 0-0 4-5 1-1 4-4 0-0 0-0 0-0 0-0 0-0 0-0 0-0 0-0 0-0	OR 2 2 2 2 2 2 1 2 2 2 2 1 2 2 2 1 2 2 2 1 1 2 2 2 1 1 7 1 7	DR 2 1 11 3 4 5 3 4 5 3 4 3 1 0 0 4 4 1 0 0 4 4 1 0 0 4 4 1	TOT 4 1 13 5 6 6 5 4 5 3 1 0 5 5 8 A UI	PF 0 0 0 1 3 2 4 0 1 1 1 0 0 1 12 12 12	FD 1 0 2 2 0 0 1 3 0 0 0 1 2 Pee	12 18 14 9 15 4 4 4 7 0 0 0 0 0 87 riod	2 2 8 1 2 2 1 0 1 0 1 0 1 0 1 0 1 0 0 1 0 0 1 0 0 1 0 0 1 0 0 1 0 0 1 0 0 1 0 0 1 0 0 1 0 0 0 1 0	1 1 1 2 2 0 0 2 0 0 2 0 0 1 2 0 0 2 0 0 1 2 0 0 2 0 0 1 2 0 0 2 0 0 2 0 0 2 0 0 2 0 0 2 0 0 2 0 0 0 1 3 3 0 0 0 0 1 0 0 0 0 0 0 0 0 0	1 2 0 1 1 1 0 0 0 0 0 0 0 0 0 0 0 0 0 0	BS 2 0 3 1 2 0 0 0 0 0 0 0 0 0 0 0 0 0 0 0 0 0 0	BA 0 0 0 2 1 0 0 1 1 1 0 0 1 5 Is::N	41 40 36 32 33 6 19 4 4 3 2 0 44	Deac Shoot 1st FG% 3PT% FT% 2nd FG% 3pT% FT% 4 th FG% 3PT% FT% GM FG% 3PT% FT%	Ball Reb ing By P 11-16 3-3 2-2 8-18 0-2 5-6 5-18 0-5 -5-7 10-17 1-3 2-3 34-69 4-13 15-18	eriod 68.8% 100.0% 100% 44.4% 0.0% 83.3% 27.8% 0.0% 85.7% 58.8% 33.3% 649.3% 30.8% 83.3%

	UofA	UM									
		-	Points from	UofA	UM	Perio	d b	v Pe	riod	Sco	rina
Biggest lead	0 (1 st 10:00)	46 (4 th 1:37)	Turnovers	6	11						TOT
Best Scoring Run	6(2nd 1:37)	17(3rd 2:28)	Paint	24	50			~ .			
Lead Changes	(Ó	Second Chance	2	16	UofA	11	21	4	1	43
Times Tied	(D	Fast Breaks	2	12	им	27	21	10	23	87
Time with Lead	00:00	39:42	Bench	2	19	OM	21	21	10	23	0/

NC	7	10				Sc	outh 2/29/2	n Ca 24 Bu	sketbal arolin d Walto 4 Wom	n Are	t Ar	kan ayette	sas	Offici	als: F	'ualani	Spurli	ock-We	ish, Ca	meron Inc	Game Du Attend	me: 8:00 P uration: 1:3 Jance: 3,89 garet Tiema
South	Carolina - 98		Re	cord: 28															_			
				FG	3P	FT			unds		uls	ΤР	AS	то	ST		cks	+/-			ng By Pe	
	Name		Min	M-A	M-A	M-A	-		TOT		FD					BS	BA		1 st	FG%	11-18	61.1%
20	Sania Feagin	F	22:24	3-4	0-0	1-2	4	5	9	1	2	7	3	1	0	0	0	12		3PT%	2-5	40.0%
10	Kamilla Cardoso	С	15:51	5-8	0-0	1-2	1	2	3	0	2	11	1	0	0	1	2	9		FT%	2-4	50%
0	Te-Hina Paopao	G	26:58	3-5	2-4	0-0	0	4	4	2	0	8	5	2	0	0	0	20	2nd	FG%	9-18	50.0%
23	Bree Hall	G	24:40	2-5	0-2	0-0	0	1	1	0	1	4	2	1	0	0	0	24		3PT%	2-4	50.0%
25	Raven Johnson	G	25:00	1-5	1-2	1-2	0	6	6	0	1	4	7	1	3	0	0	14		FT%	1-2	50%
2	Ashlyn Watkins		21:23	9-12	0-0	3-5	3	8	11	0	3	21	0	0	1	0	0	28	3rd	FG%	10-17	58.8%
12	MiLaysia Fulwiley		18:32	7-13	1-6	2-4	1	3	4	2	2	17	2	2	4	0	0	20	-	3PT%	1-5	20.0%
21	Chloe Kitts		17:18	4-6	0-0	2-2	2	3	5	2	2	10	2	1	1	0	0	25		FT%	3-7	42.9%
5	Tessa Johnson		19:35	4-5	4-5	0-0	1	4	5	2	0	12	1	4	0	0	0	25	⊿th	FG%	10-13	76.9%
35	Sakima Walker		08:19	2-3	0-0	0-0	1	1	2	2	1	4	0	2	0	0	1	8		3PT%	3-5	60.0%
ear	n						1	2	3			0		0						FT%	4-4	100%
Fota	ls			40-66	8-19	10-17	14	39	53	12	14	98	23	14	9	1	3	37		FG%	40-66	60.6%
															1. 5		a st.	0.00		3PT%	8-19	42.1%
												ecn	nica	FOL	IIS:E	sencr	11	0:00		FT%	10-17	58.8%
																				Dead	Rall Rebr	ounds: 3.
rkar	isas - 61		Re	cord: 18	-12 (6-	9)																
				FG	3P	FT	Re	bou	inds	Fo	uls	ΤР	AS	то		Blo	cks	,		Shootii	ng By Pe	ariod
NO.	Name		Min	M-A	M-A	M-A	OR	DR	тот	PF	FD	IP	AS	10	51	BS	ва	+/-	1 st	FG%	7-21	33.3%
30	Maryam Dauda	F	31:14	7-17	3-12	2-2	0	1	1	1	1	19	0	2	1	3	0	-26		3PT%	4-13	30.8%
2	Samara Spencer	G	35:48	2-12	1-8	6-8	0	1	1	2	5	11	3	4	3	0	0	-37		FT%	4-4	100%
4	Saylor Poffenbarger	G	23:56	2-7	0-4	0-0	0	1	1	5	0	4	2	1	0	0	0	-13	2nd	FG%	4-13	30.8%
23	Carly Keats	G	35:04	4-11	0-5	3-5	1	2	3	1	4	11	0	1	2	0	0	-27	-	3PT%	0-7	0.0%
43	Makayla Daniels	G	34:40	4-10	2-7	0-0	1	3	4	1	1	10	3	1	1	0	0	-38		FT%	1-3	33.3%
34	Jenna Lawrence		20:47	2-3	2-3	0-0	1	5	6	1	0	6	0	0	0	0	0	-22	ard	FG%	8-17	47.1%
55	Emrie Ellis		13:02	0-1	0-1	0-0	2	1	3	1	0	0	1	0	0	0	1	-14	~	3PT%	4-12	33.3%
10	Cristina Sánchez Cerque	eira	05:29	0-2	0-1	0-0	0	0	0	2	0	0	0	1	0	0	0	-8		FT%	0-0	0%
Tear	n				-		0	2	2			0		1						EC%	2.12	16 7%

 0
 2
 2
 0
 1

 21-63
 8-41
 11-15
 5
 16
 21
 14
 11
 61
 9
 11
 7
 3
 1
 -37

Technical Fouls::NONE

SC ARK
 Points from
 SC
 ARK

 Turnovers
 15
 8

 Paint
 56
 22

 Second Chance
 17
 2

 Fast Breaks
 14
 7

 Bench
 64
 6

 Ist
 Ist</th Biggest lead 37 (4th 0:27) 5 (1st 8:56) Best Scoring Run 14(2nd 3:15) 6(3rd 0:28) Lead Changes ARK 22 9 20 10 61 Times Tied Time with Lead 33:59 05:25 es:P1 10:00 change



Tea Totals

Official Basketball Box Score - Final Arkansas at Auburn 03/07/24 Bon Secours Wellness Arena, Greenvile 2023-24 Women's Basketbal

Game Time: 6:00 PM Game Duration: 1:42

Arkan	sas - 48	_	Rec	FG	-14 3P	FT	D.	eboi	mala	Fo	ula		_			Die	cks		_	01	na By P	and and
	Name		Min	M-A			1		TOT	PF		TP	AS	то	ST	BS	BA	+/-		Snootii FG%		
		-			M-A	M-A	-			-					0			0			6-14	42.9
30	Maryam Dauda	F	18:47	3-6	0-1	0-0	1	3	4	4	1	6	1	1	0	0	0	0		3PT%	1-4	25.0
34	Jenna Lawrence	F	34:51	5-7	3-5	0-0	1	4	5	1	0	13	1	2	0	1	0	-19		FT%	0-0	04
2	Samara Spencer	G	33:35	5-14	1-2	2-3	1	4	5	1	3	13	1	4	1	0	1	-16	2 nd	FG%	6-14	42.9
23	Carly Keats	G	29:22	0-8	0-5	0-0	1	2	3	1	0	0	4	2	0	0	0	-8		3PT%	2-3	66.7
43	Makayla Daniels	G	37:09	3-12	2-5	5-9	0	6	6	3	6	13	1	4	2	0	2	-20	1	FT%	0-2	04
55	Emrie Ellis		21:13	1-3	0-1	0-1	0	5	5	0	1	2	1	1	0	1	0	-19	3rd	FG%	2-14	14.39
20	Karley Johnson		23:30	0-3	0-1	1-4	0	3	3	1	2	1	0	2	0	0	1	-13		3PT%	2-9	22.29
10	Cristina Sánchez Cerque	eira	01:34	0-0	0-0	0-0	0	0	0	0	0	0	0	0	0	0	0	0	1	FT%	2-6	33.39
Tear	n						2	1	3			0		0					4 th	FG%	3-11	27.3
Tota	ls			17-53	6-20	8-17	6	28	34	11	13	48	9	16	3	2	4	-19	:	3PT%	1-4	25.0
													Т	echr	nical	Fou	Is::N	ONE	1	FT%	6-9	66.79
																			~	FG%	17-53	32.19
																			GM			
																				3PT%	6-20	30.09
																				3PT% FT%		30.0° 47.1°
Aubu	m - 67		Rec	cord: 20		-	Po	hou	ndo	For	10					Pla	oko		:	3PT% FT% Dead	6-20 8-17 Ball Rebi	30.0 47.1 ounds: 4
				FG	3P	FT		bou		For		ТР	AS	то	ST		ocks	+/-		3PT% FT% Dead Shootin	6-20 8-17 Ball Rebi	30.09 47.19 bunds: 4
NO.	Name	F	Min	FG M-A	3P M-A	M-A	OR	DR	тот	PF	FD		-		-	BS	ВА		1 st	3PT% FT% Dead Shootii FG%	6-20 8-17 Ball Rebi	30.09 47.19 bunds: 4 eriod 38.99
NO. 0	Name Yakiya Milton	F	Min 16:26	FG M-A 3-3	3P M-A 0-0	M-A	0R 2	DR 3	тот 5	PF 0	FD 1	6	0	2	0	BS 1	ва 0	-3	1 st	3PT% FT% Dead Shootii FG% 3PT%	6-20 8-17 Ball Rebo ng By Po 7-18 0-2	30.09 47.19 bunds: 4 eriod 38.99 0.09
NO. 0 14	Name Yakiya Milton Taylen Collins	F	Min 16:26 26:49	FG M-A 3-3 1-4	3P M-A 0-0 0-0	M-A 0-0	0R 2 2	DR 3 5	тот 5 7	PF 0 3	FD 1	6 2	0	2	0	вs 1 1	ва 0 0	-3 10	1 st	3PT% FT% Dead Shootii FG% 3PT% FT%	6-20 8-17 Ball Reb ng By P 7-18 0-2 0-0	30.0 47.1 ounds: 4 eriod 38.9 0.0 0
NO. 0 14 2	Name Yakiya Milton Taylen Collins JaMya Mingo-Young	F	Min 16:26 26:49 31:42	FG M-A 3-3 1-4 5-12	3P M-A 0-0 0-0 1-1	M-A 0-0 0-0 0-0	0R 2 2 0	DR 3 5 8	тот 5 7 8	PF 0 3 2	FD 1 1	6 2 11	0 1 8	2 2 1	0 1 3	BS 1 1 0	ва 0 0	-3 10 15	1 st 1 st 2 nd	3PT% FT% Dead Shootii FG% 3PT% FT% FG%	6-20 8-17 Ball Rebo 7-18 0-2 0-0 8-18	30.09 47.19 bunds: 4 eriod 38.99 0.09 09 44.49
NO. 0 14 2 5	Name Yakiya Milton Taylen Collins JaMya Mingo-Young Sydney Shaw	F G G	Min 16:26 26:49 31:42 29:31	FG M-A 3-3 1-4 5-12 4-8	3P M-A 0-0 0-0 1-1 3-6	M-A 0-0 0-0 0-0 0-0	0R 2 2 0	DR 3 5 8 2	тот 5 7 8 2	PF 0 3 2 1	FD 1 1 1	6 2 11 11	0 1 8 2	2 2 1	0 1 3 0	BS 1 1 0 2	BA 0 0 1	-3 10 15 15	1 st 1 2 nd	3PT% FT% Dead Shootin FG% 3PT% FG% 3PT%	6-20 8-17 Ball Reb 7-18 0-2 0-0 8-18 3-6	30.09 47.19 bunds: 4 eriod 38.99 0.09 0.09 0.99 44.49 50.09
NO. 0 14 2 5 23	Name Yakiya Milton Taylen Collins JaMya Mingo-Young Sydney Shaw Honesty Scott-Grayson	F G G	Min 16:26 26:49 31:42 29:31 28:35	FG M-A 3-3 1-4 5-12 4-8 3-11	3P M-A 0-0 0-0 1-1 3-6 0-2	M-A 0-0 0-0 0-0 0-0 0-0	0R 2 2 0 0 0	DR 3 5 8 2 5	TOT 5 7 8 2 5	PF 0 3 2 1 0	FD 1 1 1 1 1 0	6 2 11 11 6	0 1 8 2 4	2 2 1 1 2	0 1 3 0 1	BS 1 1 0 2 0	BA 0 0 1 0 0 0	-3 10 15 15 10	1 st 2 nd	3PT% FT% Dead Shootin FG% 3PT% FG% 3PT% FG% 3PT% FT%	6-20 8-17 Ball Reb 7-18 0-2 0-0 8-18 3-6 0-1	30.0° 47.1° ounds: 4 ariod 38.9° 0.0° 0° 44.4° 50.0°
NO. 0 14 2 5 23 12	Name Yakiya Milton Taylen Collins JaMya Mingo-Young Sydney Shaw Honesty Scott-Grayson Mar'shaun Bostic	F G G	Min 16:26 26:49 31:42 29:31 28:35 18:52	FG M-A 3-3 1-4 5-12 4-8 3-11 4-5	3P M-A 0-0 0-0 1-1 3-6 0-2 0-0	M-A 0-0 0-0 0-0 0-0 0-0 0-0 3-5	0R 2 2 0 0 0 0 0	DR 3 5 8 2 5 2	TOT 5 7 8 2 5 2	PF 0 3 2 1 0 2	FD 1 1 1 1 0 3	6 2 11 11 6 11	0 1 8 2 4 3	2 2 1 1 2 3	0 1 3 0 1 3	BS 1 1 0 2 0 0 0	BA 0 0 1 0 0 0 0	-3 10 15 15 10 7	1 st 2 nd	3PT% FT% Dead Shootin FG% 3PT% FG% 3PT% FT% FG%	6-20 8-17 Ball Reb 7-18 0-2 0-0 8-18 3-6 0-1 4-9	30.0° 47.1° bunds: 4 eriod 38.9° 0.0° 0° 44.4° 50.0° 0° 44.4°
NO. 0 14 2 5 23 12 4	Name Yakiya Milton Taylen Collins JaMya Mingo-Young Sydney Shaw Honesty Scott-Grayson Mar'shaun Bostic Katityn Duhon	F G G	Min 16:26 26:49 31:42 29:31 28:35 18:52 14:51	FG M-A 3-3 1-4 5-12 4-8 3-11 4-5 4-8	3P M-A 0-0 0-0 1-1 3-6 0-2 0-0 0-1	M-A 0-0 0-0 0-0 0-0 0-0 3-5 1-2	OR 2 2 0 0 0 0 0 1	DR 3 5 8 2 5 2 2 2	TOT 5 7 8 2 5 2 3	PF 0 3 2 1 0 2 2 2	FD 1 1 1 1 0 3 2	6 2 11 11 6 11 9	0 1 8 2 4 3 0	2 2 1 1 2 3 1	0 1 3 0 1 3 0	BS 1 1 0 2 0 0 0 0	BA 0 0 1 0 0 0 0 0	-3 10 15 15 10 7 12	1 st 2 nd 3 rd	3PT% FT% Dead Shootin FG% 3PT% FG% 3PT% FG% 3PT% FG% 3PT%	6-20 8-17 Ball Reb 7-18 0-2 0-0 8-18 3-6 0-1 4-9 0-0	30.0 47.1 50.0 50.0 44.4 50.0 0 44.4 0.0 0 0 0 0 0 0 0 0 0 0 0 0 0
NO. 0 14 2 5 23 12 4 30	Name Yakiya Milton Taylen Collins JaMya Mingo-Young Sydney Shaw Honesty Scott-Grayson Mar'shaun Bostic Kaitlyn Duhon Savannah Scott	F G G	Min 16:26 26:49 31:42 29:31 28:35 18:52 14:51 10:06	FG M-A 3-3 1-4 5-12 4-8 3-11 4-5 4-8 2-6	3P M-A 0-0 0-0 1-1 3-6 0-2 0-0 0-1 0-0	M-A 0-0 0-0 0-0 0-0 0-0 3-5 1-2 0-0	OR 2 2 0 0 0 0 1 2	DR 3 5 8 2 5 2 2 2 3	TOT 5 7 8 2 5 2 3 5	PF 0 3 2 1 0 2 2 0	FD 1 1 1 1 1 0 3 2 1	6 2 11 11 6 11 9 4	0 1 8 2 4 3 0 0	2 2 1 1 2 3 1 0	0 1 3 0 1 3 0 0 0	BS 1 1 0 2 0 0 0 0 0 0 0	BA 0 0 1 0 0 0 0 0 1	-3 10 15 15 10 7 12 8	1 st 2 nd 3 rd	3PT% FT% Dead Shootin FG% 3PT% FG% 3PT% FG% 3PT% FG% 3PT% FT% FG%	6-20 8-17 Ball Reb 7-18 0-2 0-0 8-18 3-6 0-1 4-9 0-0 3-4	30.0° 47.1° ounds: 4 38.9° 0.0° 0° 44.4° 50.0° 44.4° 0° 44.4°
NO. 0 14 2 5 23 12 4 30 3	Name Yakiya Milton Taylen Collins JaMya Mingo-Young Sydney Shaw Honesty Scott-Grayson Mar'shaun Bostic Kaitlyn Duhon Savannah Scott McKenna Eddings	F G G	Min 16:26 26:49 31:42 29:31 28:35 18:52 14:51 10:06 13:34	FG M-A 3-3 1-4 5-12 4-8 3-11 4-5 4-8 2-6 3-4	3P M-A 0-0 0-0 1-1 3-6 0-2 0-0 0-1 0-0 1-2	M-A 0-0 0-0 0-0 0-0 3-5 1-2 0-0 0-0	OR 2 2 0 0 0 0 1 2 0	DR 3 5 8 2 5 2 2 3 1	TOT 5 7 8 2 5 2 3 5 1	PF 0 3 2 1 0 2 2 0 3	FD 1 1 1 1 1 0 3 2 1 0	6 2 11 11 6 11 9 4 7	0 1 8 2 4 3 0 0 0 0	2 2 1 1 2 3 1 0 0	0 1 3 0 1 3 0 0 0 0	BS 1 1 0 2 0 0 0 0 0 0 0 0 0 0	BA 0 0 1 0 0 0 0 0 1 0	-3 10 15 15 10 7 12 8 14	1 st 2 nd 3 rd	3PT% FT% Dead Shootii FG% 3PT% FG% FG% FG% FG% FG% FG% FG% FG	6-20 8-17 Ball Reb 7-18 0-2 0-0 8-18 3-6 0-1 4-9 0-0 3-4 10-17	30.0° 47.1° bunds: 4 38.9° 0° 44.4° 50.0° 0° 44.4° 0° 44.4° 0.0° 75° 58.8°
NO. 0 14 2 5 23 12 4 30 3 1	Name Yakiya Milton Taylen Collins JaMya Mingo-Young Sydney Shaw Honesty Scott-Grayson Mar'shaun Bostic Katilyn Duhon Savarnah Scott McKenna Eddings Celia Sumbane	F G G	Min 16:26 26:49 31:42 29:31 28:35 18:52 14:51 10:06 13:34 06:54	FG M-A 3-3 1-4 5-12 4-8 3-11 4-5 4-8 2-6 3-4 0-1	3P M-A 0-0 0-0 1-1 3-6 0-2 0-0 0-1 0-0 1-2 0-0	M-A 0-0 0-0 0-0 0-0 0-0 3-5 1-2 0-0 0-0 0-0	OR 2 2 0 0 0 0 0 1 2 0 1 2 0	DR 3 5 8 2 5 2 2 3 1 3	TOT 5 7 8 2 5 2 3 5 2 3 5 1 4	PF 0 3 2 1 0 2 2 0 3 0 3	FD 1 1 1 1 1 1 1 0 3 2 1 0 1 1	6 2 11 11 6 11 9 4 7 0	0 1 8 2 4 3 0 0 0 0 1	2 2 1 1 2 3 1 0 0 0	0 1 3 0 1 3 0 0 0 0 0 0	BS 1 1 2 0 0 0 0 0 0 0 0 0 0 0 0	BA 0 0 1 0 0 0 0 0 1 0 0 0	-3 10 15 15 10 7 12 8 14 4	1 st 2 nd 3 rd	3PT% FT% Dead Shootii FG% 3PT% FG% 3PT% FG% 3PT% FG% 3PT% FG% 3PT% FG% 3PT%	6-20 8-17 Ball Reb 7-18 0-2 0-0 8-18 3-6 0-1 4-9 0-0 3-4 10-17 2-4	30.0° 47.1° bunds: 4 38.9° 0° 44.4° 50.0° 44.4° 0° 44.4° 0.0° 75° 58.8° 50.0°
NO. 0 14 2 5 23 12 4 30 3 1 21	Name Yakiya Milton Taylen Collins JaMya Mingo-Young Sydney Shaw Honesty Scott-Grayson Mar'shaun Bostic Kaitiyn Duhon Savannah Scott McKenna Eddings Celia Sumbane Audia Young	F G G	Min 16:26 26:49 31:42 29:31 28:35 18:52 14:51 10:06 13:34 06:54 00:54	FG M-A 3-3 1-4 5-12 4-8 3-11 4-5 4-8 2-6 3-4 0-1 0-0	3P M-A 0-0 0-0 1-1 3-6 0-2 0-0 0-1 0-0 1-2 0-0 0-0 0-0 0-0	M-A 0-0 0-0 0-0 0-0 3-5 1-2 0-0 0-0 0-0 0-0 0-0	0R 2 2 0 0 0 0 0 0 1 2 0 1 2 0 1 0	DR 3 5 8 2 5 2 2 3 1 3 0	TOT 5 7 8 2 5 2 3 5 2 3 5 1 4 0	PF 0 3 2 1 0 2 2 0 3 0 0 0 0	FD 1 1 1 1 1 1 1 1 0 3 2 1 0 1 0 1 0 1 0 1 0 0 1 0 0 0 0 0 0 0	6 2 11 11 6 11 9 4 7 0 0	0 1 8 2 4 3 0 0 0 1 0	2 2 1 1 2 3 1 0 0 0 0 0	0 1 3 0 1 3 0 0 0 0 0 0 0	BS 1 1 2 0 0 0 0 0 0 0 0 0 0 0 0 0 0	BA 0 0 1 0 0 0 0 0 1 0 0 0 0 0	-3 10 15 15 10 7 12 8 14 4 1	1 st 2 nd 3 rd 4 th	3PT% FT% Dead Shootin FG% 3PT% FT% FG% 3PT% FT% FG% 3PT% FT% FG% 3PT% FT% FG% 3PT% FT%	6-20 8-17 Ball Rebo 7-18 0-2 0-0 8-18 3-6 0-1 4-9 0-0 3-4 10-17 2-4 1-2	30.0° 47.1° bunds: 4 ariod 38.9° 0.0° 0° 44.4° 50.0° 0° 44.4° 0.0° 75° 58.8° 50.0° 50°
NO. 0 14 2 5 23 12 4 30 3 1 21 24	Yakiya Milton Taylen Collins JaMya Mingo-Young Sydney Shaw Honesty Scott-Grayson Mar'shaun Bostic Katilyn Duhon Savannah Scott McKenna Eddings Ceila Sumbane Audia Young Carsen McFadden	F G G	Min 16:26 26:49 31:42 29:31 28:35 18:52 14:51 10:06 13:34 06:54 00:54 00:54	FG M-A 3-3 1-4 5-12 4-8 3-11 4-5 4-8 2-6 3-4 0-1 0-0 0-0	3P M-A 0-0 0-0 1-1 3-6 0-2 0-0 0-1 0-0 1-2 0-0 0-0 0-0 0-0 0-0 0-0 0-0 0	M-A 0-0 0-0 0-0 0-0 3-5 1-2 0-0 0-0 0-0 0-0 0-0 0-0 0-0	0R 2 2 0 0 0 0 0 0 1 2 0 1 2 0 1 0 0 0	DR 3 5 8 2 5 2 2 3 1 3 0 0 0	TOT 5 7 8 2 5 2 3 5 1 4 0 0	PF 0 3 2 1 0 2 2 0 3 0 0 0 0 0	FD 1 1 1 1 1 1 1 0 3 2 1 0 1 0 1 0 0 0	6 2 11 11 6 11 9 4 7 0 0 0	0 1 8 2 4 3 0 0 0 1 0 1 0 0	2 2 1 1 2 3 1 0 0 0 0 0 0	0 1 3 0 1 3 0 0 0 0 0 0 0 0 0 0 0 0 0	BS 1 1 2 0 0 0 0 0 0 0 0 0 0 0 0 0 0 0 0 0	BA 0 0 1 0 0 0 0 0 1 0 0 0 0 0 0 0 0 0	-3 10 15 15 10 7 12 8 14 4 1 1	1 st 2 nd 3 rd 4 th	3PT% FT% Dead Shootin FG% 3PT% FT% FG% 3PT% FT% FG% 3PT% FT% FG% 3PT% FG% 3PT% FG% 3PT% FG%	6-20 8-17 Ball Rebo 7-18 0-2 0-0 8-18 3-6 0-1 4-9 0-0 3-4 10-17 2-4 1-2 29-62	30.0° 47.1° punds: 4 ariod 38.9° 0.0° 0° 44.4° 50.0° 0° 44.4° 50.0° 58.8° 50.0° 58.8° 50.0°
NO. 0 14 2 5 23 12 4 30 3 1 21 21 24 32	Yakiya Milton Taylen Collins JaMya Mingo-Young Sydney Shaw Honesty Scott-Grayson Marshaun Bostic Katilyn Duhon Savannah Scott McKenna Eddings Cella Sumbane Audia Young Carsen McFadden Timya Thurman	F G G	Min 16:26 26:49 31:42 29:31 28:35 18:52 14:51 10:06 13:34 06:54 00:54	FG M-A 3-3 1-4 5-12 4-8 3-11 4-5 4-8 2-6 3-4 0-1 0-0	3P M-A 0-0 0-0 1-1 3-6 0-2 0-0 0-1 0-0 1-2 0-0 0-0 0-0 0-0	M-A 0-0 0-0 0-0 0-0 3-5 1-2 0-0 0-0 0-0 0-0 0-0	0R 2 2 0 0 0 0 0 0 1 2 0 1 2 0 1 0 0 0 0 0	DR 3 5 8 2 5 2 2 3 1 3 0	тот 5 7 8 2 5 2 3 5 2 3 5 1 4 0 0 0	PF 0 3 2 1 0 2 2 0 3 0 0 0 0	FD 1 1 1 1 1 1 1 1 0 3 2 1 0 1 0 1 0 1 0 1 0 0 1 0 0 0 0 0 0 0	6 2 111 11 6 111 9 4 7 0 0 0 0 0 0	0 1 8 2 4 3 0 0 0 1 0	2 2 1 1 2 3 1 0 0 0 0 0 0 0 0 0	0 1 3 0 1 3 0 0 0 0 0 0 0	BS 1 1 2 0 0 0 0 0 0 0 0 0 0 0 0 0 0	BA 0 0 1 0 0 0 0 0 1 0 0 0 0 0	-3 10 15 15 10 7 12 8 14 4 1	1 st 1 2 nd 3 rd GM	3PT% FT% Dead Shootin FG% 3PT% FG% 3PT% FG% 3PT% FG% 3PT% FG% 3PT% FG% 3PT% FG% 3PT%	6-20 8-17 Ball Reb 7-18 0-2 0-0 8-18 3-6 0-1 4-9 0-0 3-4 10-17 2-4 1-2 29-62 5-12	30.0° 47.1° ounds: 4 38.9° 0.0° 0° 44.4° 50.0° 0° 44.4° 50.0° 58.8° 50.0° 50° 50.0° 50°
NO. 0 14 2 5 23 12 4 30 3 1 21 24	Name Yakiya Milton Taylen Collins JaMya Mingo-Young Sydney Shaw Honesty Scott-Grayson Mar'shaun Bostic Kailiyn Duhon Savannah Scott McKenna Eddings Celia Sumbane Audia Young Carsen McFadden Timya Thurman	F G G	Min 16:26 26:49 31:42 29:31 28:35 18:52 14:51 10:06 13:34 06:54 00:54 00:54	FG M-A 3-3 1-4 5-12 4-8 3-11 4-5 4-8 2-6 3-4 0-1 0-0 0-0	3P M-A 0-0 0-0 1-1 3-6 0-2 0-0 0-1 0-0 1-2 0-0 0-0 0-0 0-0 0-0 0-0 0-0 0	M-A 0-0 0-0 0-0 0-0 0-0 0-0 0-0 0-0 0-0 0	0R 2 2 0 0 0 0 0 0 1 2 0 1 2 0 1 0 0 0	DR 3 5 8 2 5 2 2 3 1 3 0 0 0	TOT 5 7 8 2 5 2 3 5 1 4 0 0	PF 0 3 2 1 0 2 2 0 3 0 0 0 0 0 0 0	FD 1 1 1 1 1 1 1 0 3 2 1 0 1 0 1 0 0 0	6 2 11 11 6 11 9 4 7 0 0 0	0 1 8 2 4 3 0 0 0 1 0 1 0	2 2 1 1 2 3 1 0 0 0 0 0 0	0 1 3 0 1 3 0 0 0 0 0 0 0 0 0 0 0 0 0	BS 1 1 2 0 0 0 0 0 0 0 0 0 0 0 0 0 0 0 0 0	BA 0 0 1 0 0 0 0 0 1 0 0 0 0 0 0 0 0 0	-3 10 15 15 10 7 12 8 14 4 1 1	1 st 1 2 nd 3 rd GM	3PT% FT% Dead Shootin FG% 3PT% FT% FG% 3PT% FT% FG% 3PT% FT% FG% 3PT% FG% 3PT% FG% 3PT% FG%	6-20 8-17 Ball Rebo 7-18 0-2 0-0 8-18 3-6 0-1 4-9 0-0 3-4 10-17 2-4 1-2 29-62	30.0 47.1 bunds: 4 eriod 38.9 0.0 0 44.4 50.0 0 44.4 50.0 0 44.4 558.8 50.0 50 50 46.8

29-62 5-12 4-7 8 35 43 13 11 67 19 12 8 4

								Te	chn	ical	Fouls
c	ARK	AU	Points from	ARK	AU	Perio	d b	v Do	riod	Sec	ring
Biggest lead	7 (1 st 7:48)	19 (4 th 2:56)	Turnovers	7	19						TOT
Best Scoring Run	7(1 st 7:48)	12(2 nd 1:05)	Paint	20	38						
Lead Changes		5	Second Chance	5	8	ARK	13	14	8	13	48
Times Tied		1	Fast Breaks	0	14	AU	14	10	11	22	67
Time with Lead	10:46	28:02	Bench	3	31	AU	14	19		23	07

2 19

- lease	nsas - 62	ĵ	P	cord: 18												omes	ais: D	Lynn S	chertz, Nicole	brannon, Tir	mothy Hes
rka	nsas - 62		Re	FG	3-15 3P	FT	Re	hou	nds	Fou	ıls					Blo	cks		Shoo	ting By Pe	eriod
NO	. Name		Min	M-A	M-A	M-A			тот		FD	TΡ	AS	то	ST	BS	BA	+/-	1 st FG%	3-17	17.69
30	Marvam Dauda	F	32:38	9-16	1-1	3-5	4	5	9	2	_	22	1	3	1	1	3	-21	3PT%		12.5%
34	Jenna Lawrence	E	31:36	0-7	0-7	0-0	2	6	8	4	0	0	1	2	1	1	1	-10	FT%	0-0	12.51
2	Samara Spencer	G	35:08	3-11	2-7	4-6	1	6	7	3	-	12	4	3	1	1	1	-15	2 nd FG%	5-11	45.5%
23	Carly Keats	G	28:07	2-10	0-5	0-0	0	2	2	2	0	4	1	3	0	0	0	-23	2"" PG %		
43	Makayla Daniels	G	34:22	5-12	1-4	3-6	0	2	2	4	-	4 14	2	1	0	0	0	-20	3PT% ET%	6 0-2 5-9	0.0%
43 20	Karley Johnson	G	25:24	3-12	2-3	0-0	1	1	2	4	0	8	2	0	0	0	1	-20			
20 55	Emrie Ellis		25.24	3-5	2-3 0-1	0-0	1	2	2	3	1	2	0	1	1	0	0	-3	3rd FG%	8-16	50.0%
10	Cristina Sánchez Cerou		01:32	0-0	0-0	0-0	0	1	1	0	0	0	0	0	0	0	0	5	3PT%		33.39
Геа		leira	01.32	0-0	0-0	0-0	0	2	2	U	U	0	U	0	U	U	U	5	FT%	4-6	66.7%
							÷	_	-				-	•					4 th FG%	7-19	36.8%
Γota	als			23-63	6-28	10-17	9	27	36	19	17	62	9	13	4	3	6	-18	3PT%	2-9	22.29
													Te	chn	ical	Fou	ls::N	ONE	FT%	1-2	50%
													Те	chn	ical	Fou	ls::N	ONE	GM FG%	23-63	36.5%
													Те	chn	ical	Fou	ls::N	ONE	GM FG% 3PT%	23-63 6-28	36.5% 21.4%
													Те	chn	ical	Fou	ls::N	ONE	GM FG%	23-63	36.5% 21.4%
													Te	chn	ical	Fou	ls::N	ONE	GM FG% 3PT% FT%	23-63 6-28	36.5% 21.4% 58.8%
ulsa	a - 80		Re	cord: 24	_	ET	D	sha	undo	5			Te	chn	ical		-	ONE	GM FG% 3PT% FT% Dea	23-63 6-28 10-17 d Ball Rebo	
				FG	3P	FT			unds		uls	ТР	Te	TO	ST	Blo	ocks	ONE +/-	GM FG% 3PT% FT% Dea	23-63 6 - 28 10-17 d Ball Rebo	36.59 21.49 58.89 ounds: 2, eriod
NO.	. Name		Min	FG M-A	3P M-A	M-A	OF	RDR	тот	PF	FD		AS	то	ST	Blo	ocks BA	+/-	GM FG% 3PT% FT% Dea Shoo 1 st FG%	23-63 6 6-28 10-17 d Ball Rebo ting By Pe 7-18	36.59 21.49 58.89 ounds: 2, eriod 38.99
NO. 2	. Name Temira Poindexter	F	Min 35:56	FG M-A 8-14	3P M-A 3-5	M-A 2-3	OF 0	DR 6	тот 6	PF 0	FD 4	21	AS 4	TO	ST	Blc BS 3	DCKS BA 0	+/-	GM FG% 3PT% FT% Dea Shoo 1 st FG% 3PT%	23-63 6-28 10-17 d Ball Rebo ting By Pe 7-18 5 2-8	36.5% 21.4% 58.8% ounds: 2 eriod 38.9% 25.0%
NO. 2 0	Name Temira Poindexter Katia Gallegos	G	Min 35:56 10:26	FG M-A 8-14 3-3	3P M-A 3-5 0-0	M-A 2-3 2-2	0F	6 2	тот 6 3	PF 0 3	FD 4 3	21 8	AS 4 3	TO 1 3	ST 0 0	BIC BS 3 0	DCKS BA 0 0	+/- 17 14	GM FG% 3PT% FT% Dea Shoo 1 st FG% 3PT% FT%	23-63 6 -28 10-17 d Ball Rebo ting By Pe 7-18 5 2-8 6-7	36.59 21.49 58.89 ounds: 2 eriod 38.99 25.09 85.79
NO. 2 0 5	Name Temira Poindexter Katia Gallegos Delanie Crawford	G	Min 35:56 10:26 33:52	FG M-A 8-14 3-3 6-16	3P M-A 3-5 0-0 3-8	M-A 2-3 2-2 2-2	0F 0 1 2	6 2 4	6 3 6	PF 0 3 3	FD 4 3 4	21 8 17	AS 4 3 1	TO 1 3 2	ST 0 0	Blc BS 3 0	0 BA 0 2	+/- 17 14 21	GM FG% 3PT% FT% Dea Shoo 1 st FG% 3PT% FT% 2 nd FG%	23-63 6 6-28 10-17 d Ball Rebo ting By Pe 7-18 6 2-8 6-7 8-16	36.59 21.49 58.89 ounds: 2 eriod 38.99 25.09 85.79 50.09
NO. 2 0 5 21	Name Temira Poindexter Katia Gallegos Delanie Crawford Hadley Periman	G G G	Min 35:56 10:26 33:52 27:24	FG M-A 8-14 3-3 6-16 2-6	3P M-A 3-5 0-0 3-8 1-5	M-A 2-3 2-2 2-2 0-0	0F 0 1 2 1	6 2 4 6	6 3 6 7	PF 0 3 3 1	FD 4 3 4 2	21 8 17 5	AS 4 3 1 6	TO 1 3 2 1	ST 0 0 0	BIC BS 3 0 0 3	0 BA 0 2 0	+/- 17 14 21 35	GM FG% 3PT% FT% Dea Shoo 1 st FG% 3PT% FT% 2 nd FG% 3PT%	23-63 6 6-28 10-17 d Ball Rebo tting By Pe 7-18 5 2-8 6-7 8-16 6 4-10	36.59 21.49 58.89 ounds: 2 eriod 38.99 25.09 85.79 50.09 40.09
NO. 2 0 5 21 22	Name Temira Poindexter Katia Gallegos Delanie Crawford Hadley Periman Mady Cartwright	G	Min 35:56 10:26 33:52 27:24 19:42	FG M-A 8-14 3-3 6-16 2-6 1-4	3P M-A 3-5 0-0 3-8 1-5 1-2	M-A 2-3 2-2 2-2 0-0 2-2	0F 0 1 2 1 0	6 2 4 6 2	6 3 6 7 2	PF 0 3 3 1 4	FD 4 3 4 2 1	21 8 17 5 5	AS 4 3 1 6	TO 1 3 2 1 2	ST 0 0 0 2	Blc BS 3 0 3 0 3 0	0 BA 0 2 0 0	+/- 17 14 21 35 18	GM FG% 3PT% FT% Dea Shoo 1 st FG% 3PT% FT% 2 nd FG% 3PT% FT%	23-63 6 -28 10-17 d Ball Rebo ting By Pa 7-18 5 -2-8 6-7 8-16 5 -4-10 3-4	36.5% 21.4% 58.8% ounds: 2 eriod 38.9% 25.0% 85.7% 50.0% 40.0% 75%
NO. 2 0 5 21 22 24	Name Temira Poindexter Katia Gallegos Delanie Crawford Hadley Periman Mady Cartwright Elise Hill	G G G	Min 35:56 10:26 33:52 27:24 19:42 31:11	FG M-A 8-14 3-3 6-16 2-6 1-4 6-12	3P M-A 3-5 0-0 3-8 1-5 1-2 3-5	M-A 2-3 2-2 2-2 0-0 2-2 3-4	0F 0 1 2 1 0 2	6 2 4 6 2 5	6 3 6 7 2 7	PF 0 3 3 1 4 1	FD 4 3 4 2 1 2	21 8 17 5 5 18	AS 4 3 1 6 1 0	TO 1 3 2 1 2 1	ST 0 0 0 2 3	Blc BS 3 0 0 3 0 0 0	0 BA 0 0 2 0 0 0 1	+/- 17 14 21 35 18 4	GM FG% 3PT% FT% Dea 1st FG% 3PT% FT% 2nd FG% 3PT% FT% 3rd FG%	23-63 6 6-28 10-17 d Ball Rebo 7-18 6 2-8 6-7 8-16 6 4-10 3-4 7-14	36.5% 21.4% 58.8% ounds: 2 eriod 38.9% 25.0% 85.7% 50.0% 40.0% 75% 50.0%
NO. 2 0 5 21 22 24 12	Name Temira Poindexter Katia Gallegos Delanie Crawford Hadley Periman Mady Cartwright Elise Hill Amira Brown	G G G	Min 35:56 10:26 33:52 27:24 19:42 31:11 19:26	FG M-A 8-14 3-3 6-16 2-6 1-4 6-12 1-2	3P M-A 3-5 0-0 3-8 1-5 1-2 3-5 1-2	M-A 2-3 2-2 2-2 0-0 2-2 3-4 0-0	0F 0 1 2 1 0 2 0	6 2 4 6 2 5 4	6 3 6 7 2 7 4	PF 0 3 1 4 1 1	FD 4 3 4 2 1 2 1 1	21 8 17 5 5 18 3	AS 4 3 1 6 1 0 1	TO 1 3 2 1 2 1 1 1	ST 0 0 0 2 3 0	Blc BS 3 0 0 3 0 0 0 0 0	BA 0 0 2 0 0 0 1 0	+/- 17 14 21 35 18 4 0	GM FG% 3PT% FT% Dea 1st FG% 3PT% 2nd FG% 3PT% 3rd FG% 3PT%	23-63 6 6-28 10-17 d Ball Rebo 7-18 6 2-8 6-7 8-16 6 4-10 3-4 7-14 6 4-8	36.5% 21.4% 58.8% ounds: 2 eriod 38.9% 25.0% 85.7% 50.0% 40.0% 75% 50.0% 50.0%
NO. 2 0 5 21 22 24 12 13	Name Temira Poindexter Katia Gallegos Delanie Crawford Hadley Periman Mady Cartwright Elise Hill Amira Brown Jessika Evans	G G G	Min 35:56 10:26 33:52 27:24 19:42 31:11 19:26 12:56	FG M-A 8-14 3-3 6-16 2-6 1-4 6-12 1-2 1-5	3P M-A 3-5 0-0 3-8 1-5 1-2 3-5 1-2 3-5 1-2 0-3	M-A 2-3 2-2 2-2 0-0 2-2 3-4 0-0 1-2	0F 0 1 2 1 0 2 0 1	6 2 4 6 2 5 4 3	6 3 6 7 2 7 4 4	PF 0 3 1 4 1 1 1	FD 4 3 4 2 1 2 1 2 1 2	21 8 17 5 5 18 3 3	AS 4 3 1 6 1 0 1 3	TO 1 3 2 1 2 1 1 0	ST 0 0 0 2 3 0 0	Blc BS 3 0 0 3 0 0 0 0 0 0 0	BA 0 0 2 0 0 0 1 0 0 0	+/- 17 14 21 35 18 4 0 -7	GM FG% 3PT% FT% Dea 1 st FG% 3PT% FT% 2 nd FG% 3PT% FT% 3 rd FG% 3PT%	23-63 6 6-28 10-17 d Ball Rebo 7-18 6 2-8 6-7 8-16 6 4-10 3-4 7-14	36.5% 21.4% 58.8% ounds: 2 eriod 38.9% 25.0% 85.7% 50.0% 40.0% 75% 50.0% 50.0%
NO. 2 0 5 21 22 24 12 13 1	Name Temira Poindexter Katia Gallegos Delanie Crawford Hadley Periman Mady Cartwright Elise Hill Amira Brown Jessika Evans Cam Mathews	G G G	Min 35:56 10:26 33:52 27:24 19:42 31:11 19:26 12:56 05:34	FG M-A 8-14 3-3 6-16 2-6 1-4 6-12 1-2 1-2 1-5 0-0	3P M-A 3-5 0-0 3-8 1-5 1-2 3-5 1-2 0-3 0-0	M-A 2-3 2-2 2-2 0-0 2-2 3-4 0-0 1-2 0-0	0 1 2 1 0 2 0 1 0 1 0 1 0 1 0 1 0 1 0 1 0 1 0 1 0 0 1 0 0 1 0 0 0 0 0 0 0 0 0 0 0 0 0	6 2 4 6 2 5 4 3 1	6 3 6 7 2 7 4 4 4	PF 0 3 1 4 1 1 1 0	FD 4 3 4 2 1 2 1 2 0	21 8 17 5 5 18 3 3 0	AS 4 3 1 6 1 0 1 3 1	TO 1 3 2 1 2 1 1 0 0	ST 0 0 0 2 3 0 0 0	Blc BS 3 0 0 3 0 0 0 0 0 0 0 0 0	DCks BA 0 0 2 0 0 0 1 0 0 0 0	+/- 17 14 21 35 18 4 0 -7 -3	GM FG% 3PT% FT% Dea 1st FG% 3PT% 2nd FG% 3PT% 3rd FG% 3PT%	23-63 6 6-28 10-17 d Ball Rebo 7-18 6 2-8 6-7 8-16 6 4-10 3-4 7-14 6 4-8	36.5% 21.4% 58.8% ounds: 2 eriod 38.9% 25.0% 85.7% 50.0% 40.0% 75% 50.0%
NO. 2 0 5 21 22 24 12 13 1 11	Name Temira Poindexter Katia Gallegos Delanie Crawford Hadley Periman Mady Cartwright Elise Hill Amira Brown Jessika Evans Carn Mathews Caranda Perea	G G G	Min 35:56 10:26 33:52 27:24 19:42 31:11 19:26 12:56 05:34 01:59	FG M-A 8-14 3-3 6-16 2-6 1-4 6-12 1-2 1-2 1-5 0-0 0-1	3P M-A 3-5 0-0 3-8 1-5 1-2 3-5 1-2 3-5 1-2 0-3 0-0 0-1	м-а 2-3 2-2 2-2 2-2 0-0 2-2 3-4 0-0 1-2 0-0 0-0 0-0	0F 0 1 2 1 0 2 0 1 0 0 1 0 0	6 2 4 6 2 5 4 3 1 1 1	1 TOT 6 3 6 7 2 7 4 4 4 1 1	PF 0 3 1 4 1 1 1 1 0 2	FD 4 3 4 2 1 2 1 2 0 0 0	21 8 17 5 5 18 3 3 0 0	AS 4 3 1 6 1 0 1 3 1 0	TO 1 3 2 1 2 1 1 0 0 0 1	ST 0 0 0 2 3 0 0 0 0 0 0	Blc BS 3 0 0 3 0 0 0 0 0 0 0 0 0 0 0	DCks BA 0 0 2 0 0 0 1 0 0 0 0 0 0 0 0	+/- 17 14 21 35 18 4 0 -7 -3 -6	GM FG% 3PT% FT% Dea 1 st FG% 3PT% FT% 2 nd FG% 3PT% FT% 3 rd FG% 3PT%	23-63 6 -28 10-17 d Ball Rebo 7-18 6 -28 7-18 6 -7 8-16 6 -4-10 3-4 7-14 6 -4-8 0-0 6-15	36.5% 21.4% 58.8% ounds: 2 eriod 38.9% 25.0% 85.7% 50.0% 75% 50.0% 50.0% 50.0% 0%
NO. 2 21 22 24 12 13 1 11 20	Name Temira Poindexter Katia Gallegos Delanie Crawford Hadley Periman Mady Cartwright Elise Hill Amira Brown Jessika Evans Caranda Perea Katelyn Levings	G G G	Min 35:56 10:26 33:52 27:24 19:42 31:11 19:26 12:56 05:34	FG M-A 8-14 3-3 6-16 2-6 1-4 6-12 1-2 1-2 1-5 0-0	3P M-A 3-5 0-0 3-8 1-5 1-2 3-5 1-2 0-3 0-0	M-A 2-3 2-2 2-2 0-0 2-2 3-4 0-0 1-2 0-0	OF 0 1 2 1 0 2 0 0 1 0 0 0 0 0 0 0 0 0 0 0	6 2 4 6 2 5 4 3 1 1 1	TOT 6 3 6 7 2 7 4 4 1 1 1	PF 0 3 1 4 1 1 1 0	FD 4 3 4 2 1 2 1 2 0	21 8 17 5 5 18 3 3 0 0 0 0	AS 4 3 1 6 1 0 1 3 1	TO 1 3 2 1 1 1 0 0 1 1 1	ST 0 0 0 2 3 0 0 0	Blc BS 3 0 0 3 0 0 0 0 0 0 0 0	DCks BA 0 0 2 0 0 0 1 0 0 0 0	+/- 17 14 21 35 18 4 0 -7 -3	GM FG% 3PT% FT% Dea 1 st FG% 3PT% FT% 2 nd FG% 3PT% FT% 3 rd FG% 3PT%	23-63 6 -28 10-17 d Ball Rebo 7-18 6 -28 7-18 6 -7 8-16 6 -4-10 3-4 7-14 6 -4-8 0-0 6-15	36.5% 21.4% 58.8% ounds: 2 eriod 38.9% 25.0% 85.7% 50.0% 50.0% 50.0% 50.0% 0% 40.0% 40.0%
NO. 2 0 5 21 22 24 12 13 1 11 20 Feat	Name Temira Poindexter Kaita Gallegos Delanie Crawford Hadley Periman Mady Cartwright Elise Hill Amira Brown Jessika Evans Caranda Perea Katelyn Levings m	G G G	Min 35:56 10:26 33:52 27:24 19:42 31:11 19:26 12:56 05:34 01:59	FG M-A 8-14 3-3 6-16 2-6 1-4 6-12 1-2 1-2 1-5 0-0 0-1 0-0 0-1 0-0	3P M-A 3-5 0-0 3-8 1-5 1-2 3-5 1-2 0-3 0-0 0-1 0-0	M-A 2-3 2-2 2-2 0-0 2-2 3-4 0-0 1-2 0-0 0-0 0-0 0-0	OF 0 1 2 1 0 2 1 0 2 0 1 0 0 0 0 0 0 0 0 0 0 0	B DR 6 2 4 6 2 5 4 3 1 1 1 1	TOT 6 3 6 7 2 7 4 4 1 1 1 2	PF 0 3 1 4 1 1 1 0 2 1	FD 4 3 4 2 1 2 1 2 1 2 0 0 0 0 0	21 8 17 5 5 18 3 3 0 0 0 0 0	AS 4 3 1 6 1 0 1 3 1 0 0	TO 1 3 2 1 2 1 1 0 0 1 1 1 0	ST 0 0 0 2 3 0 0 0 0 0 0 0	Blc BS 3 0 0 3 0 0 0 0 0 0 0 0 0 0 0	00000000000000000000000000000000000000	+/- 177 14 21 355 18 4 0 -7 -3 -6 -3	GM FG% 3PT% FT% Dea 1st FG% 3PT% FT% 2nd FG% 3PT% FT% 3rd FG% 3PT% FT% 4 th FG% 3PT%	23-63 6 -28 10-17 d Ball Rebo ting By Pr 7-18 5 2-8 6-7 8-16 6-7 8-15 6-7 8-15 8-5 8-5 8-5 8-5 8-5 8-5 8-5 8-	36.5% 21.4% 58.8% ounds: 2 eriod 38.9% 25.0% 85.7% 50.0% 50.0% 50.0% 50.0% 0% 40.0%
NO. 2 21 22 24 12 13 1 11 20	Name Temira Poindexter Kaita Gallegos Delanie Crawford Hadley Periman Mady Cartwright Elise Hill Amira Brown Jessika Evans Caranda Perea Katelyn Levings m	G G G	Min 35:56 10:26 33:52 27:24 19:42 31:11 19:26 12:56 05:34 01:59	FG M-A 8-14 3-3 6-16 2-6 1-4 6-12 1-2 1-2 1-5 0-0 0-1	3P M-A 3-5 0-0 3-8 1-5 1-2 3-5 1-2 3-5 1-2 0-3 0-0 0-1	м-а 2-3 2-2 2-2 2-2 0-0 2-2 3-4 0-0 1-2 0-0 0-0 0-0	OF 0 1 2 1 0 2 1 0 2 0 1 0 0 0 0 0 0 0 0 0 0 0	B DR 6 2 4 6 2 5 4 3 1 1 1 1	TOT 6 3 6 7 2 7 4 4 1 1 1 2	PF 0 3 1 4 1 1 1 1 0 2	FD 4 3 4 2 1 2 1 2 1 2 0 0 0 0 0	21 8 17 5 5 18 3 3 0 0 0 0	AS 4 3 1 6 1 0 1 3 1 0	TO 1 3 2 1 1 1 0 0 1 1 1	ST 0 0 0 2 3 0 0 0 0 0 0	Blc BS 3 0 0 3 0 0 0 0 0 0 0 0 0 0 0	DCks BA 0 0 2 0 0 0 1 0 0 0 0 0 0 0 0	+/- 17 14 21 35 18 4 0 -7 -3 -6	GM FG% 3PT% FT% Dea 1st FG% 3PT% FT% 2nd FG% 3PT% FT% 4th FG% 3PT% FT%	23-63 6 -28 10-17 d Ball Rebo ting By Pr 7-18 2-8 6-7 8-16 6-7 8-16 6-7 8-16 6-7 8-16 6-7 8-16 6-7 8-16 6-7 8-16 6-7 8-16 6-7 8-16 6-7 8-16 6-7 8-16 6-7 8-16 8-16 8-16 8-16 8-16 8-16 8-16 8-16	36.5% 21.4% 58.8% ounds: 2 eriod 38.9% 25.0% 85.7% 50.0% 50.0% 50.0% 50.0% 0% 40.0% 40.0% 40.0% 75%

	ARK	TLS	-								
	AUV	IL0	Points from	ARK	TLS	Perie	ما ام		ام م ا	Car	
Biggest lead	0 (1St 10-00)	28 (2 nd 6:20)			-						
	- (/	- (/	Turnovers	12	12		1st	2nd	3rd	4th	TOT
Best Scoring Run	5(2nd 3:12)	12(2nd 6:20)	Paint	32	30					-	
Lead Changes		0	Second Chance	8	13	ARK	7	15	23	17	62
Times Tied		0	Fast Breaks	2	8	TLS	00	00	10	17	00
Time with Lead	00:00	38:40	Bench	10	24	ILS	22	23	18	17	00







reer highs: II (2/10/22) 8 (2/13/22) 2 (16)/22) 2/ (2/10/22) Finished season w/ two points, three boards & one steal at Tulsa in WBIT Logged season-high three blocks at Florida State & Tennessee Has missed eight total games this year w/ elbow injury Splashed two 3-pointers for six points w/ +20 efficiency at A-State Played 28 games off the bench last season Logged five blocks vs. UAPB in 2021, which was the most by a freshman Hog since 2014



Todd Schaefer







Taliah Scott Fr. | 5-9 | G Orange Park, Fla.



Phoenix Stotijn Fr. | 5-9 | G Amsterdam, Netherlands



Jr. | 5-7 | G Fort Lauderdale, Fla.



Saylor Poffenbarger R-So. | 6-2 | G Middletown, Md.



Bea Franklin Gr. | 5-10 | G Seattle, Wash.

Maryam Dauda

R-So. | 6-4 | F

Bentonville, Ark.



Cristina Sánchez Cerqueira Fr. | 6-1 | G



Jenna Lawrence Fr. | 6-3 | F Farmington, Ark.

34



Karley Johnson So. | 5-9 | G Oklahoma City, Okla.

Makayla Daniels

Gr. | 5-9 | G

Frederick, Md.



Loren Lindsey So. | 5-11 | G Fayetteville, Ark.



Maryn Archer Fr. | 5-7 | G . Derby, Kan.



Carly Keats So. 5-8 G Choctaw, Miss.



Emrie Ellis Jr. | 6-3 | F Vanoss, Okla.



Mike Neighbors Head Coach Seventh Season



Todd Schaefer Seventh Season



Seventh Season



Lacey Goldwire Assistant Coach Fifth Season



Amber Shirey Director of Operations

44 - Social | @RazorbackWBB



Jayci Stone Director of SA Development



Evan Johnston Special Assistant to HC/Dir. of Video



Simone Rush Head Athletic Trainer



Tyler Beckman S&C Coach



Associate Head Coach





