RKANSAS SOCCER

Thursday, August 22 • 6 p.m. CT • Big 10 Network • DeMartin Soccer Complex (2,500) • East Lansing, Mich.

Info

Big 10 Network

Kylen Mills, Play-By-Play Jackie Manny, Analyst

Live Stats arkansas.statbroadcast.com

2024 Schedule (1-0-0, 0-0-0 SEC)

AUGUST

AU		
4	Kansas (Exh)	W, 5-1
9	Kansas State	W, 6-1
11	Seminole State (Exh)	W, 9-0
15	John Brown	7:00 p.m.
22	at #8 Michigan State	6:00 p.m.
25	Northwestern State	1:00 p.m.
29	Gonzaga	7:00 p.m.
	-	•

SEPTEMBER

1	Western Kentucky	1:00 p.m.
7	BYU	6:30 p.m.
19	LSU*	6:30 p.m.
22	Missouri*	1:00 p.m.
26	at Vanderbilt*	7:00 p.m.
29	South Carolina*	1:00 p.m.
001	OBER	

CIOREK

4	at Mississippi State*	6:00 p.m.
10	Tennessee*	6:30 p.m.
13	at Oklahoma*	2:00 p.m.
18	at Texas*	6:30 p.m.
22	Texas A&M*	6:30 p.m.
31	at Ole Miss*	6:30 p.m.

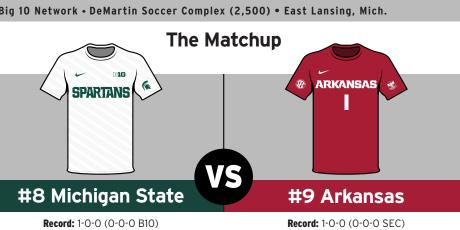
All times Central: Home games in BOLD * - SEC Game

Last Match's Starting XI

Thursday, 8/15 vs. John Brown - W, 7-1

3-4-3

Pos	#	Name	Note
GK	00	Whipple	First collegiate start
D	20	Oyler	Made her Arkansas debut
D	23	Riley	Played full 90
D	26	Brownlee	First collegiate start
MF	22	Erzen	2 shots in 60 minutes
MF	18	Wren	Career-high 2 assists
MF	3	Dulaney	Scored opening goal
MF	11	Doyle	1g, 6sh in Arkansas debut
F	7	Schultz	1st game since 2022, 1 goal
F	21	Tankersley	2 goals, 2 assists
F	5	Field	1 assist in 55 minutes



Head Coach: Jeff Hosler Overall Record: 275-80-27 Record at Michigan State: 42-13-9 Rankings: USC: 8 TDS: 12 RPI: -- KPI: --

Head Coach: Colby Hale **Overall Record: 159-78-26** Record at Arkansas: Same Rankings: USC: 9 TDS: 14 RPI: -- KPI: --

By The Numbers							
	2	1	15	7	3	5	4
		\\$					\\$
	GOALS FOR	GOALS Against	SHOTS	SOG	CORNER KICKS	FOULS	SAVES
Re	\$	\\$	8	\\$	\\$	8	
	7	1	39	18	15	14	1
	-		Game	Notes			0

Inside the Series

> Arkansas and Georgia are meeting for the second time. The Hogs won the first meeting, in 2022, 1-0. The match was played at Razorback Field.

> Arkansas' All-Time Record Against: 1-0-0

- > In Fayetteville: 1-0-0
- > In East Lansing: 0-0-0
- > Neutral: 0-0-0

Champs vs. Champs

 Arkansas clinched at least a share of its fourth SEC regular sesaon title in the last five seasons after defeating Ole Miss on October 22. The Hogs won the title outright after taking care of Mississippi State on October 26. In those four seasons, the Hogs have gone 32-4-2 in league play and have outscored league opponents 92-25.

• Michigan State, back-to-back Big 10 champs, has gone 23-5-4 in conference play during that span.

Road Hogs

• Since 2019, the Hogs are 22-10-5 on the road and have beaten four ranked teams. Arkansas is 4-6-2 in ranked road match es since 2019.

- > Ranked road wins since 2019:
 - > 2019 #22 Baylor, #18 Texas A&M
 - > 2021 #19 Auburn
 - > 2022 #8 South Carolina

Hogs are Goals

• Since 2019, Arkansas has netted the most goals in the SEC with 284.

> Tennessee sits at second with 197 and Alabama comes in third with 196.

• In DI, Arkansas ranks first, in front of Stanford (283) and North Carolina (271).

Quick Facts

GENERAL INFORMATION

Location	Fayetteville, Arkansas
Founded	
Enrollment	
Nickname	Razorbacks
School Colors	Cardinal (PMS 202) and White
Conference	Southeastern
Stadium (Capacity)	Razorback Field (1,500)
System PresidentDr. Dor	nald R. Bobbitt (Arkansas, 1980)
Chancellor	Dr. Charles Robinson (Houston)
Athletic DirectorHunter Yu	rachek (Guilford College, 1990)
SWAD	erita Dawkins (James Madison)
Faculty Athletic Rep	Dr. Paul Adams (LSU)
Sport AdministratorI	Kat Devenport (Arkansas, 2010)
Athletics Website	ArkansasRazorbacks.com
Ticket Office Phone	1-800-982-HOGS
Athletic Department Phone	

TEAM INFORMATION

Starters Returning/Lost	5/6
2023 Overall Record	15-5-2
2023 Conference Record/Finish	

PROGRAM HISTORY

All-Time Record	
All-Time SEC Record	121-188-24
SEC Championships	2019, 2020, 2021, 2023
NCAA Tournament Appearances	10 ('13, '14, '16-'23)
NCAA Tournament Record	
SEC Tournament Appearances	
SEC Tournament Record	

COACHING/SUPPORT STAFF

Head Coach	Colby Hale (Oral Roberts, '97)
Career Record	
Record at Arkansas	Same
Assoc. Head Coach	Sammy Scofield (Notre Dame)
Assoc. Head Coach	Jon Harvey (North Georgia)
Assistant Coach	Sandy Davison (Ashford)
Director of Operations	Hank Skolnick (Oklahoma)
Athletic Trainer	Dawn Didier (LSU)
Strength & Conditioning	Zane Whobrey (Oklahoma)
Video Analyst	Paul Kimbrough
Nutritionist	Ben Tarnowski (North Dakota)

COMMUNICATIONS

Communications A	st./Soccer:Fuller Birch
Cell Phone:	(501) 765-4946
Office Phone:	
Office Fax:	(479) 575-7481
Office E-mail:	fdbirch@uark.edu
Athletics Website:.	ArkansasRazorbacks.com
Mailing Address:	P.O. Box 7777, Fayetteville, AR 72702
Shinning Address:	350 N Razorback Rd Favetteville AR 72701



New Faces

• The 2024 squad has 11 new faces, including 6 freshmen and 5 transfers - Kate Doyle (Gonzaga), Jordan Hall (Arizona), Kelsey Oyler (Gonzaga), Ella Rogers (Xavier), and Audrey Shackelford (Utah).

- > 3 of the 6 freshmen joined the program in the spring. Lily Boydstun, Jailyn Brownlee and Kyndal Ewertz joined in the fall.
 - > Click here for more info on the 2024 freshmen class.

Home Field Advantage

- Arkansas has won 31 of the last 32 matches at Razorback Field, dating back to 2021.
 - > The Hogs have gone 29-1-2 at Razorback Field since beating No. 25 BYU on Aug. 30, 2021.
 - ightarrow The lone loss came on Nov. 17 against Pittsburgh in the NCAA Tournament second round.
 - > The Razorbacks have outscored opponents 105-24 during this stretch.
- > Since 2021, Razorback Field has seen six top 10 crowds, including the largest (3,660) against No. 9 Alabama on Sep tember 21, 2023.
- Dating back to 2016, Arkansas is 66-10-4 at Razorback Field.
- > 10 of the 65 wins have come against ranked teams, including No. 1 North Carolina in 2019.

#ProHogs

- The Hogs currently have five former players in the professional ranks.
 - > Katie Lund NWSL Racing Louisville FC
 - > Parker Goins NWSL Racing Louisville FC
 - > Taylor Malham...... NWSL Chicago Red Stars
 - > Bea Franklin..... NWSL Chicago Red Stars
 - > Taylor Beitz Division 1 Féminine Lille OSC

It Could Be Anybody

- Arkansas has had 6 different players score its 7 goals
 - > Of the 6, two have come off the bench and scored.

> During the three exhibitions, the Hogs combined for 20 goals in three matches. 15 different players scored with Ava Tankersley leading the way with three.

The Tank is Rolling

- Forward Ava Tankersley opened up her final season with a 6-point performance (2g, 2a) against John Brown
 - > The reigning SEC Forward of the Year has put up a total of 5 goals in four matches (including exhibitions)
 - > Tankersley inching closer to 100 career points. She currently sits at 84 with 28 goals and 28 assists, No. 7 on the program's all-time points list.

Pon de Replay

• For the first time in the history of Razorback Field and the SEC, a permanent replay system is in place for soccer using Sony Hawkeye technology.

- Reviewable plays (via NCAA Soccer Rulebook):
 - > Determining whether the entire ball passed over the goal line, which includes end of period timing issues
 - > Identifying players for disciplinary matters
- > Determining whether a fight occurred and identifying all participants
 - > Determining whether violent behavior I or II occurred and identifying all participants
 - > Correcting timing errors
 - >Determining if a direct free kick foul called against the defendingteam took place in the penalty area
 - > Determining if an offense punishable by a penalty kick has occurred
 - > Determining whether a straight red card (not a second caution) should have been issued (the referee can upgrade the call to a straight red card or downgrade it to a yellow card or a free kick

> Determining the proper punishment in cases of stopping a promising attack or denying an obvious goal scoring opportunity (the referee can examine the validity of the decision to call a foul or not and whether the play meets the criteria for denial of an obvious goal scoring opportunity or stopping a promising attack)

> Determining whether a goal should have been disallowed for an offside offense. This includes plays where the call on the field resulted in an offside call or a goal being awarded.

Note: If the referee has blown the whistle for an offside offense before the ball enters the goal, the play is then not reviewable.

Academic Majors

1	00	Peyton WhippleHuman Nutrition & Dietetics
1	1	Emma Parker Recreation & Sport Management
1	2	Keegan Smith Recreation & Sport Management
-	3	Kiley Dulaney Psychology
1	4	Jordan HallOperations Management
1	5	Bella Field Recreation & Sport Management
1	6	Cora Hair Food, Nutrition & Health
-	7	Macy SchultzCommunication
	8	Kate CarterMarketing
	9	Audrey King Recreation & Sport Management
1	10	Anaiyah RobinsonSociology & Criminology
1	11	Kate DoyleOperations Management
1	12	Ella Rogers Interdisciplinary Studies
1	14	Makenzie Malham Recreation & Sport Management
1	15	Sabrina Jones Pre-Business
	16	Audrey ShackelfordCommunication
-	17	Kennedy BallFood, Nutrition & Health
	18	Avery WrenFinance
-	19	Lily Boydstun
ł	20	Kelsey Oyler Exercise
1	20	
-	21	Ava TankersleyOperations Management
	22	Ainsley Erzen Political Science
-	23	Ella Riley Marketing
	24	Van FitchCommunication
-	25	Morgan HippeliAdvertising & Public Relations
1	26	Jailyn BrownleeBiology
1	27	Dejionee Anderson Economics
1	28	Kyndal EwertzBiology
1	31	Taliyah Spain Recreation & Sport Management
1	32	Mia RiddickPre-Dental
1	33	Sophia AragonAdvertising & Public Relations
-	36	Taylor Berman Recreation & Sport Management
	36 42	Taylor Tommack Marketing
	36 42 92	
	36 42 92 99	Taylor Tommack Marketing
	36 42 92 99	Taylor TommackMarketing Emma JohnsCriminology
		Taylor TommackMarketing Emma JohnsCriminology

Last Meeting's Box Score



Official Soccer Box Score - Final Michigan St. vs Arkansas

9/4/2022 Razorback Field, Fayetteville

2022-23 Women's Soccer

Goals by period

Spartans

Razorbacks

Match Time: 1:00 PM Match Duration: 02:07 Attendance: 1568

3

Officials: Jervis Atagana, Ryan Cook, Albert Kyei-Mensah, Jose Lara

2 Total

0

1

1

0 0

0 1

Michigan St. (4-1-1) vs. Arkansas (4-1-0) Date: 9/4/2022 • Attendance: 1568

Michigan St.

Pos ##		Player	Sh	SO	G	Α	Fo	Min
gk	00	Lauren Kozal	-	-	-	-	-	90
fwd	2	Lauren DeBeau	2	-	-	-	-	73
def	8	Raegan Cox	-	-	-	-	-	74
fwd	10	Camryn Evans	2	1	-	-	3	63
def	14	Bria Schrotenboer	1	-	-	-	-	81
mid	15	Celia Gaynor	-	-	-	-	2	88
def	16	Ruby Diodati	-	-	-	-	-	70
mid	18	Justina Gaynor	1	-	-	-	-	84
mid	19	Emerson Sargeant	-	-	-	-	2	77
mid	24	Courtney Koehler	1	-	-	-	1	64
def	31	Samantha White	3	-	-	-	-	59
		Substitutes						
	3	Kelly Severini	-	-	-	-	-	19
	5	Allyson Childers	-	-	-	-	-	16
	6	Emily Andrus	-	-	-	-	1	18
	12	Jordyn Wickes	2	2	-	-	-	27
	13	Mia Hansen	-	-	-	-	-	33
	22	Abby Gardiner	-	-	-	-	-	24
	26	Allie Mairn	-	-	-	-	-	24
	32	Maggie Illig	-	-	-	-	-	6
		Totals	12	3	-	-	9	
##	Goa	lkeepers	Dec	Min	GA	Sa	ves	
00	00 Lauren Kozal		LΘ	90:00	1		8	

Ark	Arkansas										
Pos	; ##	Player	Sh	SO	G	Α	Fo	Min			
gk	0	Grace Barbara	-	-	-	-	-	90			
mid	8	Bea Franklin	2	1	1	-	4	83			
mid	10	Ellie Podojil	-	-	-	-	1	73			
fwd	11	Jessica De Filippo	3	1	-	-	1	49			
mid	14	Makenzie Malham	-	-	-	-	-	48			
fwd	16	Anna Podojil	3	2	-	-	1	76			
def	18	Reagan Swindall	-	-	-	-	3	75			
def	20	Emilee Hauser	-	-	-	-	-	90			
fwd	21	Ava Tankersley	2	2	-	1	2	73			
def	23	Ella Riley	-	-	-	-	2	85			
mid	33	Sophia Aragon	1	-	-	-	-	36			
		Substitutes									
	7	Greer Maguire	-	-	-	-	-	30			
	9	Keller Matise	-	-	-	-	-	4			
	17	Shana Flynn	2	2	-	-	1	32			
	22	Ainsley Erzen	-	-	-	-	1	45			
	30	Zoe Shepherd	1	1	-	-	-	33			
	36	Taylor Berman	3	-	-	-	-	17			
	88	McKenna Saul	-	-	-	-	-	17			
	99	Zoe Susi	2	-	-	-	-	34			
		Totals	19	9	1	1	16				
##	Goa	Ikeepers	Dec	Min	GA	Sa	ves				

0 Grace Barbara W 90:00 0

Win-Barbara, Grace (4-1-0). Loss-Kozal, Lauren (4-1-1).

Shots by period	1	2	Total
Spartans	5	7	12
Razorbacks	10	9	19
Corner kicks	1	2	Total
Corner kicks Spartans	1	2 4	Total 6

Saves by period	1	2	Total
Spartans	4	4	8
Razorbacks	1	2	3
Fouls	1	2	Total
Fouls Spartans	1 5	2 4	Total 9

Description

Scoring summary:

No.	Time	Team	Goal scorer	Assist
1.	76:40	ARK	Bea Franklin (2)	Ava Tankersley

Cautions and ejections:

YC - Spartans #15 21:04; YC - Razorbacks #8 26:28; YC - Spartans #2 56:42; YC - Razorbacks #88 58:47; YC - Spartans #16 63:26; YC -Razorbacks #7 86:08

Stadium: Razorback Field Officials: Referee: Jervis Atagana; Asst. Referee: Ryan Cook; Albert Kyei-Mensah; Alt. Official: Jose Lara; Offsides: Michigan St. 4, Arkansas 3.

Arkansas Soccer Roster

No.	Name	Pos.	Class	Ht.	Hometown (Previous School)
00	Peyton Whipple	GK	Sr.	5-7	Flower Mound, Texas (Flower Mound HS)
1	Emma Parker	GK	Fr.	6-1	Eureka, Mo. (Eureka HS)
2	Keegan Smith	GK	Fr.	5-11	Bath, N.Y. (Haverling HS)
3	Kiley Dulaney	F	Gr.	5-9	Jacksonville, Ark. (Jacksonville HS)
4	Jordan Hall	F	Gr.	5-9	Dacula, Ga. (Archer HS/Arizona)
5	Bella Field	F	So.	5-10	Leawood, Kan. (Blue Valley West HS)
6	Cora Hair	D	So.	5-10	Broken Arrow, Okla. (Broken Arrow HS)
7	Macy Schultz	F	Gr.	5-11	Tinmath, Colo. (Fossil Ridge HS/Texas Tech)
8	Kate Carter	D	So.	5-6	Bentonville, Ark. (Bentonville West HS)
9	Audrey King	D	So.	5-8	Louisville, Ky. (South Oldham HS)
10	Anaiyah Robinson	F	Fr.	6-1	Cypress, Texas (Bridgeland HS)
11	Kate Doyle	F	Gr.	5-6	Seattle, Wash. (Roosevelt HS/Gonzaga)
12	Ella Rodgers	MF	Sr.	5-8	Granville, Ohio (Granville HS/Xavier)
14	Makenzie Malham	MF	Jr.	5-9	Broken Arrow, Okla. (Union HS)
15	Sabrina Jones	F	So.	5-8	Springfield, Mo. (Kickapoo HS)
16	Audrey Shackelford	MF	Fr.	5-6	Sacramento, Calif. (Rio Americano HS/Utah)
17	Kennedy Ball	MF	So.	5-9	Lookout Mountain, Ga. (Girls Preparatory School)
18	Avery Wren	D	So.	5-6	Plano, Texas (Plano West HS)
19	Lily Boydstun	MF	Fr.	5-7	Highlands Ranch, Colo. (Mountain Vista HS)
20	Kelsey Oyler	D	Sr.	5-7	Meridian, Idaho (Rocky Mountain HS/Gonzaga)
21	Ava Tankersley	F	Gr.	5-11	Saint Peters, Mo. (Ft. Zumwalt HS)
22	Ainsley Erzen	MF	Jr.	5-6	Des Moines, Iowa (Carlisle HS)
23	Ella Riley	D	Jr.	5-8	Murfreesboro, Tenn. (Oakland HS)
24	Van Fitch	MF	Sr.	5-9	Jenks, Okla. (Jenks HS)
25	Morgan Hippeli	F	R-Fr.	5-11	Norcross, Ga. (Norcross HS)
26	Jailyn Brownlee	D/MF	Fr.	5-9	O'Fallon, Mo. (Fort Zumwalt South HS)
27	Dejionee Anderson	D	Jr.	5-9	Passagefort, Jamaica (Excelsior HS/Daytona State)
28	Kyndal Ewertz	F	Fr.	5-9	Wichita, Kan. (Maize South HS)
31	Taliyah Spain	D	So.	5-6	Dripping Springs, Texas (Dripping Springs HS)
32	Mia Riddick	GK	So.	5-10	Roswell, Ga. (Roswell HS)
33	Sophia Aragón	F	Sr.	5-8	Escondido, Calif. (Cathedral Catholic HS)
36	Taylor Berman	F	Jr.	5-9	Overland Park, Kan. (Blue Valley West HS)
42	Taylor Tommack	D	Jr.	5-7	San Antonio, Texas (Tom C. Clark HS)
92	Emma Johns	F	So.	5-8	Euless, Texas (Trinity HS)
99	Zoe Susi	MF	Jr.	5-2	Wilkesboro, N.C. (Wilkes Central HS)

COACHES AND SUPPORT STAFF

Head Coach: Colby Hale, 13th Season Associate Head Coach: Sammy Scofield, 7th Season Associate Head Coach: Jon Harvey, 4th Season Assistant Coach: Sandy Davison, 2nd Season Director of Soccer Operations: Hank Skolnick, 2nd Season Athletic Trainer: Dawn Didier, 16th season

PRONUNCIATION GUIDE

#10 Anaiyah Robinson	uh-nye-uh
#14 Makenzie Malham	MAL (like pal)-umm
#20 Kelsey Oyler	oiler
#22 Ainsley Erzen	ERR-zen
#33 Sophia Aragon	eh-ruh-gone
#42 Taylor Tommack	TOE-mack
#99 Zoe Susi	SUH (like huh)-see

Player Awards	Goal Listing				
Preseason Honors	<u>No.</u> 1	Date 8/15	Player Kiley Dulaney (1)	Opp. JBU	Minute 12'
UNITED SOCCER COACHES PLAYERS TO WATCH • Kelsey OylerDefenders	2. 3.	8/15 8/15	Ava Tankersley (1) Zoe Susi (1)	JBU JBU	40' 45'
TOPDRAWERSOCCER PRESEASON TOP 100 • Anna PodojilNo. 26 • Kelsey OylerNo. 32	4. 5. 6. 7.	8/15 8/15 8/15 8/15	Kate Doyle (1) Ava Tankersley (2) Macy Schultz (1) Sabrina Jones (1)	JBU JBU JBU JBU	50' 53' 63' 89'
TOPDRAWERSOCCER PRESEASON BEST XI • Ava Tankersley		0/10		000	07
SEC PRESEASON WATCH LIST • Kennedy Ball .1st appearance • Kiley Dulaney .2nd appearance • Bella Field .1st appearance • Makenzie Malham .2nd appearance • Kelsey Oyler .1st appearance • Ella Riley .1st appearance • Ella Rogers .1st appearance • Macy Schultz					

In The 🕥 Standings											
	W-L-T	Pts	Home	Away	W-L-T	Pct.	Home	Away	Neutra	Str	SEC FINISHES YEAR-BY-YEAR
Arkansas	0-0-0	0	0-0-0	0-0-0	1-0-0	1.000	1-0-0	0-0-0	0-0-0	W1	2023 1st
Auburn	0-0-0	0	0-0-0	0-0-0	1-0-0	1.000	1-0-0	0-0-0	0-0-0	W1	20223rd
Florida	0-0-0	0	0-0-0	0-0-0	1-0-0	1.000	1-0-0	0-0-0	0-0-0	W1	2021 1st
Kentucky	0-0-0	0	0-0-0	0-0-0	2-0-0	1.000	2-0-0	0-0-0	0-0-0	W2	2020-21 1st
LSU	0-0-0	0	0-0-0	0-0-0	1-0-0	1.000	0-0-0	1-0-0	0-0-0	W1	20191st
Ole Miss	0-0-0	0	0-0-0	0-0-0	1-0-0	1.000	1-0-0	0-0-0	0-0-0	W1	2018T-4th
Mississippi State	0-0-0	0	0-0-0	0-0-0	2-0-0	1.000	2-0-0	0-0-0	0-0-0	W2	20178th
Oklahoma	0-0-0	0	0-0-0	0-0-0	2-0-0	1.000	1-0-0	1-0-0	0-0-0	W2	20163rd
South Carolina	0-0-0	0	0-0-0	0-0-0	1-0-0	1.000	1-0-0	0-0-0	0-0-0	W1	201513th
Texas	0-0-0	0	0-0-0	0-0-0	2-0-0	1.000	2-0-0	0-0-0	0-0-0	W2	20149th
Texas A&M	0-0-0	0	0-0-0	0-0-0	1-0-0	1.000	0-0-0	1-0-0	0-0-0	W1	20138th
Alabama	0-0-0	0	0-0-0	0-0-0	1-1-0	.500	0-0-0	1-1-0	0-0-0	W1	2012
Georgia	0-0-0	0	0-0-0	0-0-0	0-0-1	.500	0-0-1	0-0-0	0-0-0	T1	
Missouri	0-0-0	0	0-0-0	0-0-0	1-1-0	.500	1-1-0	0-0-0	0-0-0	L1	
Tennessee	0-0-0	0	0-0-0	0-0-0	1-1-0	.500	1-0-0	0-1-0	0-0-0	W1	
Vanderbilt	0-0-0	0	0-0-0	0-0-0	0-0-1	.500	0-0-0	0-0-1	0-0-0	T1	

In The Rankings Pre F USC TDS TDS NCAA, RPI n/a n/a

Poll

Record Rundown

· · · ·
Overall1-0-0
Home1-0-0
Away0-0-0
Neutral
SEC0-0-0
Home0-0-0
Away0-0-0
Non-Conference
Home
Away0-0-0
Neutral0-0-0
In overtime0-0-0
vs. ranked opponents0-0-0
vs. unranked opponents1-0-0
Shutouts
One-goal games
Two-goal games
Three-plus goal games1-0-0
Scoring first
Opponent scores first0-0-0
Leading at the half1-0-0
Trailing at the half0-0-0
Tied at half0-0-0
Outshooting opponent1-0-0
Outshot by opponent0-0-0
Same number of shots0-0-0
Taking more corner kicks1-0-0
Allowing more corner kicks0-0-0
Same number of corner kicks
Making more saves0-0-0
Allowing more saves1-0-0
Same number of saves0-0-0
Televised games0-0-0
Non-televised games1-0-0
Wearing white kits 100
Wearing white kits
Wearing red kits
Wearing polka dot kits0-0-0
Wearing anthracite kits0-0-0
Sunday0-0-0
Monday0-0-0
Tuesday0-0-0
Wednesday0-0-0
Thursday1-0-0
Friday0-0-0
Saturday0-0-0
August1-0-0
September0-0-0
October 0-0-0
November0-0-0

Last Time Arkansas...

TEAM	
	vs. Grambling (11/10/23)(NCAA Tournament 1st Round)
	vs. Auburn (SEC Tournament Quarterfinals) (10/31/23)
	vs. #7 Pittsburgh (11/17/23)(NCAA Tournament 2nd Round)
	vs. Mississippi State (SEC Tournament Semifinals) (11/2/23)
···· , · · · , · · · · · · · · · · · ·	vs. #21 Mississippi State (10/26/23)
	vs. Georgia (11/5/23) (SEC Tournament Finals)
Allowed 5-plus goals	6 at Nebraska (9/2/11)
	vs. #7 Pittsburgh (11/17/23)(NCAA Tournament 2nd Round)
	at #4 North Carolina (9/3/23)
	at Auburn (10/8/23)
	vs. Georgia (11/5/23) (SEC Tournament Finals)
Attempted 40-plus shots	
Attempted 30-plus shots	
Allowed 20-plus shots	
	vs. Duquesne (Penn State Invitational) (8/17/18)
	at Vanderbilt (10/10/21)
	vs. #3 North Carolina (8/22/21)
	vs. Georgia (10/27/19)
Lost a penalty kick shootout	vs. Vanderbilt (SEC Tournament Quarterfinals) (11/1/22)

INDIVIDUAL

:	INDIVIDUAL	
	Scored 3 goals in a half	Julie Williford vs. LSU (11/2/01)
	Scored 2 goals in a half	Morgan White vs. #9 Alabama (9/21/23)
5	Scored 4 goals in a match	Parker Goins vs. Abilene Christian (8/27/17)
	Scored 3 goals in a match	Jessica De Filippo vs. Missouri State (NCAA Tournament 1st Round) (11/11/22)
	Scored a goal in the first minute of a match.	Ava Tankersley (24 Seconds) vs. Missouri State (NCAA Tourn. 1st Round) (11/11/22)
		N/A
	Had 3 assists in a match	Ava Tankersley at Oklahoma (8/25/22)
	Took 10 shots in a match	
	Had 16-20 saves in a match	
	Had 10-15 saves in a match	11 by Taylor Beitz at Mississippi State (10/18/18
	Recorded a shutout	Phoebe Carver vs. Auburn (SEC Tournament Quarterfinals) (10/31/23)
	Had consecutive shutouts	Phoebe Carver against Auburn (10/31/23) and Mississippi State (11/2/23)

Starters Match-by-Match

2024 RECORD: 1-0-0 • HOME: 1-0-0 • AWAY: 0-0-0 • NEUTRAL: 0-0-0 • SEC: 0-0-0

 Opponent
 GK

 John Brown
 Whipple
 Brownlee
 Riley
 Oyler Wren
 Dulaney
 Erzen
 Doyle
 Field
 Tankersley
 Schultz
 Date 8/15



PERSONAL Born: Aug. 8, 1976 Alma Mater: Oral Roberts (1997) Wife: Brittany Children: Callen, Charlee, and Samantha Named Head Coach at Arkansas: Dec. 21, 2011

Colby Hale recently completed his 12th season as head soccer coach at the University of Arkansas after being named to the position on Dec. 21, 2011. Hale has compiled a record of 159-78-26 with the Razorbacks. He has led the Razorbacks to four SEC Championships (2019, 2020, 2021, 2023) and has been named SEC Coach of the Year twice (2019, 2020). Arkansas has reached the SEC Tournament final in six-consecutive seasons (2016-21).

Since taking over the program, Hale and the Razorbacks have reached the NCAA Tournament 10 times, the only times the program has ever reached the postseason. He's also overseen 23 all-region players, 32 all-conference selections, seven All-Americans, three Academic All-Americans, one scholar All-American, and 171 Fall SEC Academic Honor Roll selections.

The Hogs added another SEC regular season title to the trophy case in 2023. Led by midfielder Bea Franklin, the Razorbacks won 15 matches and scored 58 goals, good for seventh in the NCAA. After another SEC Tournament finals appearance, Arkansas earned its second No. 2 seed in the NCAA Tournament and hosted three rounds for the third straight season. Franklin racked up numerous awards, including United Soccer Coaches All-American, SEC Midfielder, Student-Athlete and Female Student-Athlete of the Year CSC DI Academic All-American of the Year, First Team All-SEC, and Top Drawer Soccer's Best XI.

The 2022 season was one for the record books as Arkansas reached the Elite Eight again. The squad finished the year ranked inside the top-12 for the fourth straight year (No. 8), one of only three teams to do so. Forward Anna Podojil became the program's all-time goals and points scorer and collected her third United Soccer Coaches All-American honor. The Razorbacks also notched five All-SEC selections. After dropping the opening match to Saint Louis, the Razorbacks rattled off a six-match unbeaten streak before the start of SEC play. In October, then No. 7 Arkansas and No. 2 Alabama played the SEC's first top-10 matchup since 2015, and the Hogs' earned their first top-10 road win in the Hale era at No. 9 South Carolina, November saw Razorback Field host the first three rounds of the NCAA Tournament for the second time in its history. Hale and the Hogs ended the season at 1-seed Florida State in the Elite Eight and finished ranked No. 8 in the final United Soccer Coaches poll.

The Razorbacks repeated in 2021 to win their third-straight SEC regular-season title. Arkansas won a programrecord 19 matches and earned a two-seed in the NCAA Tournament where Hale led the Razorbacks to their first Elite Eight appearance, finishing as No. 7 in the final rankings. The squad led the SEC in goals, goals per game, points, assists, assists per game, and shots, Bryana Hunter was named the program's 13th SEC Scholar-Athlete of the Year, she also garnered Academic All-American honors.

HALE'S CAREER NUMBERS								
Year	School	Record	Pct.	Conf.	Place	SEC Tourn	. NCAA	
2012	Arkansas	9-10-1	.475	6-6-1	3rd in West	0-1-0	DNQ	
2013	Arkansas	15-8-1	.646	5-6-0	4th in West	1-1-0	2-0-1 (Sweet 16)	
2014	Arkansas	9-7-6	.545	4-4-3	4th in West	0-0-1	1-1 (2nd Round)	
2015	Arkansas	6-11-1	.361	2-8-1	13th	DNQ	DNQ	
2016	Arkansas	18-5-1	.771	8-3-0	3rd	2-1-0 (Final)	1-0-1 (2nd Round)	
2017	Arkansas	11-11-2	.500	4-5-1	8th	2-1-1 (Final)	0-1-0 (1st Round)	
2018	Arkansas	14-5-4	.696	6-3-1	T-4th	2-0-1 (Final)	1-1-0 (2nd Round)	
2019	Arkansas	17-4-2	.783	8-1-1	1st	2-1-0 (Final)	1-1-0 (2nd Round)	
2020-21	Arkansas	12-4	.750	7-1-0	T-1st	2-1-0 (Final)	1-1-0 (2nd Round)	
2021	Arkansas	19-4-1	.813	9-1-0	1st	2-1-0 (Final)	3-0-1 (Elite 8)	
2022	Arkansas	13-4-5	.735	6-2-2	3rd	0-0-1	2-1-1 (Elite 8)	
2023	Arkansas	15-4-2	.889	8-1-1	1st	2-1-0 (Final) 1-1-0 (2nd Round)	
	Totals	159-78-26	.654	71-41-11		16-8-3	13-7-4	

Parker Goins was awarded the program's first SEC Midfielder of the Year, along with a First Team All-American selection. The record-setting team saw six Hogs earn All-SEC honors, and they advanced to their sixth-straight SEC Tournament championship game. For the first time, Razorback Field hosted the first three rounds of the NCAA Tournament and finished No. 5 in the country in attendance.

Hale's teams have shown a postseason prowess as the Razorbacks have been a force in November, especially over the last five seasons. Including reaching the SEC Tournament in nine of the last 10 seasons, Arkansas has reached the SEC Tournament final in seven of the last eight tournaments under Hale: 2016, 2017, 2018, 2019, 2020, 2021 and 2023,

During a challenging season that was split between Fall 2020 and Spring 2021, Hale and the Razorbacks repeated as SEC regular season champions, going 7-1 against conference opponents in the fall. Arkansas was ranked at an all-time high of No. 3 in back-to-back weeks (Oct. 6 -13) and reached its fifth-straight SEC Tournament title game. In the spring, the Razorbacks advanced to just the second Sweet 16 appearance in school history at the NCAA Tournament. Hale also repeated as SEC Coach of the Year while Anna Podojil was named SEC Forward of the Year.

During the 2019 season Hale led the Razorbacks to the program's first conference title, tying a program record with eight SEC wins. Arkansas reached as high as No. 6 in the USC poll, ultimately securing a top-10 finish at the end of the season. In a campaign that saw the Razorbacks knock off top-ranked North Carolina. Hale became the first Arkansas coach to be named SEC Coach of the Year.

In 2018 the Razorbacks recorded their third-straight 10+ win season, going undefeated at Razorback Field with wins over No. 2 Texas A&M and No. 21 Auburn.

The 2017 tournament run might have been the most improbable as the Razorbacks entered the conference tournament as the eight seed, but rolled off wins over nineseed Ole Miss (1-0), oneseed South Carolina (1-0), and fourseed Vanderbilt (1-1, 4-2 on PK's) before bowing out against two-seed Texas A&M (2-1).

Attendance at Razorback Field has also seen an uptick since Hale's arrival in Fayetteville. In 2013, the Hogs averaged 981 per match and totaled 10,786. 10 years later in 2023, Razorback Field ranked No. 5 in the nation in total attendance (25,783) and No. 4 in average attendance (2,344).

Prior to landing the top spot at Arkansas, Hale helped guide multiple programs to success on the field and in the classroom. He moved to Arkansas after nine seasons at the University of Central Florida (UCF), helping the Knights to 130 wins (130-50-22) with six conference championships, seven NCAA Tournament bids and eight wins in the postseason. In seven years at Conference USA, UCF was 56-11-9 with four league titles.

	,			
West Virginia	0-0-1			0-0-1
Western Michigan	1-0-0	1-0-0		
Yale	1-0-0		1-0-0	

HALE AGAIN				
Abilene Christian	<u>W-L-T</u> 2-0-0	Home 2-0-0	Away 	Neutral
Alabama	8-2-1	5-1-0	3-1-1	
Arkansas State Auburn	3-0-0 11-4-0	2-0-0 4-1-0	1-0-0 3-3-0	 5-0-0
Austin Peay	1-4-0	1-0-0	3-3-0	5-0-0
Baylor	2-0-0	1-0-0	1-0-0	
BYU	1-0-1	1-0-0	0-0-1	0-0-0
Clemson Duke	0-1-1 1-2-1	1-0-0	0-1-0 0-2-1	0-0-1
Duquesne	1-0-0			1-0-0
Eastern Washington	1-0-0			1-0-0
Florida Florida Atlantic	5-6-0 1-0-0	2-1-0 1-0-0	1-3-0	2-2-0
Florida State	0-2-0	0-1-0	0-1-0	
George Washington	0-1-0		0-1-0	
Georgia Grambling State	4-4-2 1-0-0	2-1-1 1-0-0	2-2-0	0-1-1
Grand Canyon	2-0-0	1-0-0	1-0-0	
James Madison	3-0-0	2-0-0	1-0-0	
John Brown	1-0-0	1-0-0 1-1-0		
Kansas Kennesaw State	1-1-0 0-1-0	0-1-0		
Kentucky	7-2-0	4-1-0	3-1-0	
Lamar	2-0-0	1-0-0		1-0-0
Lipscomb Little Rock	1-0-0 1-0-0	1-0-0 1-0-0		
LSU	6-4-4	2-2-1	3-2-2	2-0-1
McNeese State	1-1-0	1-0-0	0-1-0	
Memphis Michigan State	2-0-0	2-0-0 1-0-0		
Michigan State Milwaukee	1-0-0 1-0-0	1-0-0		
Minnesota	0-0-1			0-0-1
Mississippi State	10-2-1	5-1-0	4-1-1	1-0-0
Mississippi Valley St. Missouri	1-0-0 7-1-0	1-0-0 4-0-0	 2-1-0	 1-0-0
Missouri State	4-0-0	3-0-0	1-0-0	
NC State	0-2-0		0-1-0	0-1-0
Nebraska Nebraska-Omaha	1-0-0 1-0-0	1-0-0 1-0-0		
North Carolina	1-3-0	1-0-0	0-2-0	0-1-0
Northern Iowa	1-0-0	1-0-0		
North Texas	4-0-0	2-0-0	2-0-0	
Northwestern St. Notre Dame	1-0-0 1-0-1	1-0-0 1-0-0	0-0-1	
Ohio State	1-0-0	1-0-0		
Oklahoma	2-1-0	0-1-0	2-0-0	
Oklahoma State Ole Miss	2-0-0 8-5-2	1-0-0 4-3-0	1-0-0 1-2-2	3-0-0
Oral Roberts	1-0-0	1-0-0		
Oregon	1-0-0	1-0-0		
Penn State Pittsburgh	0-3-0 0-1-0	0-2-0 0-1-0	0-1-0	
Providence	0-1-1	0-0-1	0-1-0	
Rice	0-1-1	0-0-1	0-1-0	
Rutgers Santa Clara	0-1-0 0-1-0	 0-0-0	0-1-0 0-0-0	 0-1-0
Saint Louis	1-2-0	1-1-0	0-0-0	0-1-0
SMU	1-3-0	1-0-0	0-3-0	
South Carolina	3-7-2	0-2-2	1-3-0	2-2-0
Southeast Missouri State St. John's	1-0-0 1-0-0			1-0-0 1-0-0
Stanford	0-1-0		0-1-0	
Stephen F. Austin	3-0-0	2-0-0		1-0-0
TCU Tennessee	1-1-0 6-4-0	1-0-0 2-3-0	0-1-0 4-0-0	 0-1-1
Texas	1-0-1	1-0-0	0-0-1	
Texas A&M	6-6-0	3-2-0	3-3-0	0-1-0
Tulsa	1-0-0	1-0-0		
UConn UMKC	1-1-0 2-0-0	1-0-0 2-0-0	0-1-0 	
UNC-Greensboro	1-0-0	0-0-0	1-0-0	
Utah State	2-0-0	1-0-0	1-0-0	
Utah Valley UT Martin	1-0-0 1-0-0	 1-0-0		1-0-0
Vanderbilt	7-3-3	3-1-0	3-1-1	1-1-2
VCU	1-0-0			1-0-0
Virginia Tech	1-1-0	1-0-0		0-0-1

Ove	rall	Sta	Its

Date	Opponent		Score	Att.
08/15/2024	John Brown	W	7-1	1967
Feam statist	ICS		ARK	OPP
SHOT STATIS		-	ANN	UPP
			7-39	1-3
Goals-Shot			7-59	1-5
	ed per game		, .179	.333
Shot pct.	oal-Attempts		18-39	2-3
SOG pct.	bal-Attempts		.462	.667
Shots/Gam	0		.402	.007
Assists	e		9	1
GOAL BREAK		-	9	1
Total Goals			7	1
Penalty			0	
Unassisted			0	0
Overtime			0	0
Goals score	average		7	1
CORNER KICK		+	15	1
PENALTY KICK		+	0-1	0-0
OFFSIDES		+	2	2
PENALTIES		+		2
Fouls			14	10
Yellow card	ls		1	1
Red cards	5		0	
ATTENDANCE				
Total			1967	0
Dates/Avg	Per Date		1/1967	0/0
Neutral Site			0/0	0,0

Rec	ord		0	/er	all	ł	lome	4	way	/	Ne	eutral
All	Games		1	0-	0		1-0-0	(0-0-0)	0	-0-0
Cor	nference		C)-0-	0		0-0-0	(0-0-0)		-0-0
Nor	n-Conference		1	-0-	0		1-0-0	(0-0-0)	0	-0-0
#	Player	GP	G	٨	PTS	сц	с Ц0/	500	500	-0/ C	WG	PK-ATT
# 21	Tankersley, Ava	GP 1	2	A 2	6	<u>эп</u> 6	.333	4		67	1	0-0
99	Susi, Zoe	1	1	2	4	3	.333	1		33	0	0-0
11		1	1	0	2	6	.167	2		33	0	0-0
7	Schultz, Macy	1	1	0	2	4	.250	2		00	0	0-1
15	Jones, Sabrina	1	1	0	2	2	.500	1		00	0	0-0
3	Dulaney, Kiley	1	1	0	2	1	1.000	1	1.0	_	0	0-0
18		1	0	2	2	1	.000	0		00	0	0-0
5		1	0	1	1	4	.000	2	.5	00	0	0-0
22	Erzen, Ainsley	1	0	1	1	2	.000	1	.5	00	0	0-0
36	Berman, Taylor	1	0	1	1	0	.000	0	.0	00	0	0-0
33	Aragon, Sophia	1	0	0	0	2	.000	2	1.0	00	0	0-0
10	Robinson, Anaiyah	1	0	0	0	2	.000	1	.5	00	0	0-0
6	Hair, Cora	1	0	0	0	2	.000	1	.5	00	0	0-0
26	Brownlee, Jailyn	1	0	0	0	1	.000	0	.0	00	0	0-0
19	Boydstun, Lily	1	0	0	0	1	.000	0	.0	00	0	0-0
16	Shackelford, Audrey	1	0	0	0	1	.000	0	.0	00	0	0-0
92	Johns, Emma	1	0	0	0	1	.000	0	.0	00	0	0-0
1	Parker, Emma	1	0	0	0	0	.000	0	.0	00	0	0-0
2	Smith, Keegan	1	0	0	0	0	.000	0		00	0	0-0
23		1	0	0	0	0	.000	0	.0	00	0	0-0
24	Fitch, Van	1	0	0	0	0	.000	0		00	0	0-0
	Whipple, Peyton	1	0	0	0	0	.000	0	.0	00	0	0-0
20	Oyler, Kelsey	1	0	0	0	0	.000	0	.0	00	0	0-0
Tot	al	1	7	9	23	39	.179	18	.40	62	-	0-1
Ор	ponents	1	1	1	3	3	.333	2	.6	67	-	0-0
				_			1555	-	.00	07		
##	Goalie GP		/ /IN				GSAVI	ļ		- 1		HO/CBO
	Goalie GP Parker, Emma 1		1IN 2:27	I. G			GSAVI	ES I		- 1	-T S	
1		22		I. G	iA G/	AAV	g savi	IS 1 1.(РСТ	W-L	- T S 0	HO/CBO
1	Parker, Emma 1 Smith, Keegan 1	22 45 22	2:27 5:00 2:33	1 . G 7) 3	6 A G/ 0	AAV 0.00	G SAVI))	ES I 1 1.0 0 .0 0 .0	PCT 000 000 000	W-L 1-0- 0-0- 0-0-	- T S 0 0 0	HO/CBO 0/0
1 2	Parker, Emma1Smith, Keegan1Whipple, Peyton1	22 45 22	2:27 5:00	1 . G 7) 3	6 A G/ 0 1	0.00 2.00	G SAVI)))	ES I 1 1.0 0 .0 0 .0	PCT	W-L 1-0- 0-0-	- T S 0 0 0	HO/CBO 0/0 0/0
1 2 00 TM Tot	Parker, Emma 1 Smith, Keegan 1 Whipple, Peyton 1 TEAM - cal 1	22 45 22 00 90	2:27 5:00 2:33 0:00	1. G 7) 3)	6A G 0 1 0 0 0 1	0.00 2.00 0.00 0.00 1.00	G SAVI)))) D	ES I 1 1.0 0 .0 0 .0 1 .5	PCT 000 000 000 000 000 000	W-L 1-0- 0-0- 0-0- 0-0- 1-0-	-T S 0 0 0 0 0 0	HO/CBO 0/0 0/0 0/0 0/0 0/0
1 2 00 TM Tot	Parker, Emma1Smith, Keegan1Whipple, Peyton1TEAM-	22 45 22 00 90	2:27 5:00 2:33 2:00	1. G 7) 3)	6 A G 0 1 0 0	AAV 0.00 2.00 0.00	G SAVI)))) D	ES I 1 1.0 0 .0 0 .0 0 .0 1 .5	PCT 000 000 000 000	W-L 1-0- 0-0- 0-0- 0-0-	-T S 0 0 0 0 0 0	HO/CBO 0/0 0/0 0/0 0/0
1 2 00 TM Tot	Parker, Emma1Smith, Keegan1Whipple, Peyton1TEAM-tal1ponents1	22 45 22 00 90	2:27 5:00 2:33 0:00	1. G 7) 3)	6A G 0 1 0 0 0 1	0.00 2.00 0.00 0.00 1.00	G SAVI)))) D	ES I 1 1.0 0 .0 0 .0 1 .5	PCT 000 000 000 000 000 000	W-L 1-0- 0-0- 0-0- 0-0- 1-0-	-T S 0 0 0 0 0 0	HO/CBO 0/0 0/0 0/0 0/0 0/0
1 2 00 TM Tot	Parker, Emma1Smith, Keegan1Whipple, Peyton1TEAM-cal1ponents1Is by Periods	22 45 22 00 90	2:27 5:00 2:33 0:00	1. G 7 0 1 0	6A G 0 1 0 0 0 1	AAV 0.00 2.00 0.00 0.00 1.00 7.00	G SAVI)))) D	ES I 1 1.0 0 .0 0 .0 1 .5	PCT 000 000 000 000 000 000	W-L 1-0- 0-0- 0-0- 0-0- 1-0-	-T S 0 0 0 0 0	HO/CBO 0/0 0/0 0/0 0/0 0/0
1 2 00 TM Tot Op	Parker, Emma1Smith, Keegan1Whipple, Peyton1TEAM-cal1ponents1Is by PeriodsImmediate	22 45 22 00 90	2:27 5:00 2:33 0:00	1. G 7 0 1 0	6A G/ 0 1 0 0 0 1 7	AAV 0.00 2.00 0.00 0.00 1.00 7.00	G SAVI	ES I 1 1.0 0 .0 0 .0 1 .5 1 .6	PCT 000 000 000 000 000 000	W-L- 1-0- 0-0- 0-0- 1-0- 0-1-	-T S 0 0 0 0 0	HO/CBO 0/0 0/0 0/0 0/0 0 0 0
1 2 00 TM Tot Op Goa Ark	Parker, Emma1Smith, Keegan1Whipple, Peyton1TEAM-cal1ponents1Is by PeriodsImmediate	22 45 22 00 90	2:27 5:00 2:33 0:00	1. G 7 0 1 0	6A G/ 0 1 0 0 1 7 1 1 7	AAV 0.00 2.00 0.00 0.00 1.00 7.00	G SAVI))))))) 1 nd	ES I 1 1.0 0 .0 0 .0 1 .5 1 .6 OT1	PCT 000 000 000 000 000 000	W-L 1-0- 0-0- 0-0- 1-0- 0-1- 0-1-	-T S 0 0 0 0 0	HO/CBO 0/0 0/0 0/0 0/0 0 0 0 0
1 2 00 TM Tot Op Goa Ark Opp	Parker, Emma 1 Smith, Keegan 1 Whipple, Peyton 1 TEAM - cal 1 ponents 1 Is by Periods m	22 45 22 00 90	2:27 5:00 2:33 0:00	1. G 7 0 1 0	5A G 0 1 0 0 1 7 1st 3	AAV 0.00 2.00 0.00 0.00 1.00 7.00	G SAVI 0 - 0 - 0 - 0 - 0 - 0 - 1 - 1 - 1 - 1 - 1 - 1 -	ES I 1 1.0 0 .0 0 .0 1 .5 1 .6 OT1 0	PCT 000 000 000 000 000 000	W-L 1-0- 0-0- 0-0- 1-0- 0-1- 0-1- 0T2 0	-T S 0 0 0 0 0	HO/CBO 0/0 0/0 0/0 0 0 0 0 0 0 7
1 2 00 TM Tot Op Goa Ark Opp Sho	Parker, Emma 1 Smith, Keegan 1 Whipple, Peyton 1 TEAM - tal 1 ponents 1 Is by Periods m conents ts by Periods	22 45 22 00 90	2:27 5:00 2:33 0:00	1. G	5A G 0 1 0 0 1 1 7 1 1 3 0	AAV0 0.00 2.00 0.00 0.00 1.00 7.00	G SAVI))) 1 1 1 1 1 1	ES I 1 1.0 0 .0 0 .0 1 .5 1 .6 0T1 0 0	PCT 000 000 000 000 000 500 511	W-L· 1-0- 0-0- 0-0- 1-0- 0-1- 0-1- 0 0 0	-T S 0 0 0 0 0	HO/CBO 0/0 0/0 0/0 0 0 0 0 0 0 7 1
1 2 00 TM Tol Op Goaa Tea Ark Opp Sho Tea	Parker, Emma 1 Smith, Keegan 1 Whipple, Peyton 1 TEAM - tal 1 ponents 1 Is by Periods m conents ts by Periods m	22 45 22 00 90	2:27 5:00 2:33 0:00	1. G	5A G / 0 1 0 0 1 7 1 7 1 1 7 1 1 1 7 1 1 1 1 1 1 1 1 1 1	AAV0 0.00 2.00 0.00 0.00 1.00 7.00	G SAVI)))) 1 (nd 4 1 (nd 4 1 (nd 4 1 (nd 4 1 (nd 4 1 (nd)	 ES I 1.0 0 .0 0 .0 .0<	PCT 000 000 000 000 000 500 511	W-L· 1-0- 0-0- 0-0- 1-0- 0-1- 0-1- 0 0 0 0 0	-T S 0 0 0 0 0	HO/CBO 0/0 0/0 0/0 0 0 0 0 0 0 0 1 7 1 1
1 2 00 TM Tot Op Goa Ark Opp Sho Tea Ark	Parker, Emma 1 Smith, Keegan 1 Whipple, Peyton 1 TEAM - tal 1 ponents 1 Is by Periods ts by Periods ts by Periods	22 45 22 00 90	2:27 5:00 2:33 0:00	1. G	G 0 1 0 0 1 0 1 7 1 3 0 1st 1 16 1	AAV0 0.00 2.00 0.00 0.00 1.00 7.00	G SAVI)))) 1 (nd 4 1 (nd 23	ES 1 1 1.0 0 .0 0 .0 0 .0 1 .5 1 .6 0 0 0 0 0 0 0 0 0 0 0 0 0	PCT 000 000 000 000 000 500 511	W-L. 1-0- 0-0- 0-0- 1-0- 0-0- 0-0- 1-0- 0-1- 0 0 0 0 0 0 0 0 0 0 0 0 0	-T S 0 0 0 0 0	HO/CBO 0/0 0/0 0/0 0 0 0 0 0 0 0 0 0 1 7 1 1 7 1 2 7 1 39
1 2 00 TM Tot Op Goa Ark Opp Sho Tea Ark	Parker, Emma 1 Smith, Keegan 1 Whipple, Peyton 1 TEAM - tal 1 ponents 1 Is by Periods m conents ts by Periods m	22 45 22 00 90	2:27 5:00 2:33 0:00	1. G	5A G / 0 1 0 0 1 7 1 7 1 1 7 1 1 1 7 1 1 1 1 1 1 1 1 1 1	AAV0 0.00 2.00 0.00 0.00 1.00 7.00	G SAVI)))) 1 (nd 4 1 (nd 4 1 (nd 4 1 (nd 4 1 (nd 4 1 (nd)	 ES I 1.0 0 .0 0 .0 .0<	PCT 000 000 000 000 000 500 511	W-L· 1-0- 0-0- 0-0- 1-0- 0-1- 0-1- 0 0 0 0 0	-T S 0 0 0 0 0	HO/CBO 0/0 0/0 0/0 0 0 0 0 0 0 0 1 7 1 1
1 2 00 TM Tot Op Goa Ark Op Sho Tea Ark Op	Parker, Emma 1 Smith, Keegan 1 Whipple, Peyton 1 TEAM - tal 1 ponents 1 Is by Periods ts by Periods ts by Periods	22 45 22 00 90	2:27 5:00 2:33 0:00	1. G	G 0 1 0 0 1 0 1 7 1 3 0 1st 1 16 1	AAV0 0.00 2.00 0.00 0.00 1.00 7.00	G SAVI)))) 1 (nd 4 1 (nd 23	ES 1 1 1.0 0 .0 0 .0 0 .0 1 .5 1 .6 0 0 0 0 0 0 0 0 0 0 0 0 0	PCT 000 000 000 000 000 500 511	W-L. 1-0- 0-0- 0-0- 1-0- 0-0- 0-0- 1-0- 0-1- 0 0 0 0 0 0 0 0 0 0 0 0 0	-T S 0 0 0 0 0	HO/CBO 0/0 0/0 0/0 0 0 0 0 0 0 0 0 0 1 7 1 1 7 1 2 7 1 39
1 2 00 TM Tot Op Goa Ark Op Sho Tea Ark Op	Parker, Emma 1 Smith, Keegan 1 Whipple, Peyton 1 TEAM - tal 1 ponents 1 Is by Periods m conents ts by Periods m conents es by Periods	22 45 22 00 90	2:27 5:00 2:33 0:00	I. G 7 0 0 0	G 0 1 0 0 1 0 1 7 1 3 0 1st 1 16 1	AAV 0.00 2.00 0.00 0.00 1.00 7.00	G SAVI)))) 1 (nd 4 1 (nd 23	ES 1 1 1.0 0 .0 0 .0 0 .0 1 .5 1 .6 0 0 0 0 0 0 0 0 0 0 0 0 0	PCT 000 000 000 000 500 511	W-L. 1-0- 0-0- 0-0- 1-0- 0-0- 0-0- 1-0- 0-1- 0 0 0 0 0 0 0 0 0 0 0 0 0	-T S 0 0 0 0 0	HO/CBO 0/0 0/0 0/0 0 0 0 0 0 0 0 0 0 1 7 1 1 7 1 2 7 1 39
1 2 00 TM Tot Op Goa Ark Opp Sho Tea Ark Opp Sho Sav	Parker, Emma 1 Smith, Keegan 1 Whipple, Peyton 1 TEAM - tal 1 ponents 1 Is by Periods m conents ts by Periods m conents es by Periods m	22 45 22 00 90	2:27 5:00 2:33 0:00	I. G 7 0 0 0	iA G/ 0 1 0 0 1 1 7 7 1st 3 0 1 1st 1 1ct 1 1st 1 1st 1	AAV 0.00 2.00 0.00 0.00 1.00 7.00	G SAVI))))) 1 (nd 4 1 2 2 2	S I 1 1 1 1 1 1 5 1 6 0 1 5 1 6 0 1 1 6 1 1 6 6 1 1 5 1 1 6 1 1 1 1 1 1 1 1	PCT 000 000 000 000 500 511	W-L. 1-0- 0-0- 0-0- 1-0- 0-1- 0-1- 0 0 0 0 0 0 0 0 0 0 0 0 0	-T S 0 0 0 0 0	HO/CBO 0/0 0/0 0 0 0 0 0 0 0 0 0 0 0 0 0 0 0
1 2 00 TM Tot Op Goa Ark Op Sho Tea Ark Op Sav Tea Ark	Parker, Emma 1 Smith, Keegan 1 Whipple, Peyton 1 TEAM - tal 1 ponents 1 Is by Periods m conents ts by Periods m conents es by Periods m	22 45 22 00 90	2:27 5:00 2:33 0:00	I. G 7 0 0 0	iA G/ 0 1 0 0 1 7 1st 3 0 1 1st 1 16 1 11 1 11 1 11 1 11 1 11 1 11 1 11 1 11 1 11 1 11 1 11 1 11 1 11 1 11 1 12 1 13 1 14 1 15 1 16 1 17 1	AAV 0.00 2.00 0.00 0.00 1.00 7.00	G SAVI))))) 1 (nd 4 1 (nd 23 2 (nd 1 (nd 1) (S I 1 1 1 1 1 1 5 1 6 0 1 6 0 0 1 1 6 1 1 6 6 1 1 1 1 1 1 1 1	PCT 000 000 000 000 500 511	W-L- 1-0- 0-0- 0-0- 1-0- 0-1- 012 0 0 0 0 0 0 0 0 0 0 0 0 0	-T S 0 0 0 0 0	HO/CBO 0/0 0/0 0/0 0 0 0 0 0 0 0 0 0 1 1 7 1 1 7 1 1 39 3 3
1 2 00 TM Tot Op Goa Ark Op Sho Tea Ark Op Sav Tea Ark Op	Parker, Emma 1 Smith, Keegan 1 Whipple, Peyton 1 TEAM - tal 1 ponents 1 Is by Periods m conents ts by Periods m conents es by Periods m	22 45 22 00 90	2:27 5:00 2:33 0:00	I. G 7 0 0 0	iA G/ 0 1 0 0 1 1 7 7 1st 3 0 1 1st 1 1ct 1 1st 1 1st 1	AAV 0.00 2.00 0.00 0.00 1.00 7.00	G SAVI))))) 1 (nd 4 1 2 2 2	S I 1 1 1 1 1 1 5 1 6 0 1 5 1 6 0 1 1 6 1 1 6 6 1 1 5 1 1 6 1 1 1 1 1 1 1 1	PCT 000 000 000 000 500 511	W-L- 1-0- 0-0- 0-0- 1-0- 0-1- 012 0 0 0 0 0 0 0 0 0 0 0 0 0	-T S 0 0 0 0 0	HO/CBO 0/0 0/0 0 0 0 0 0 0 0 0 0 0 0 0 0 0 0
1 2 00 TM Tot Op Goa Ark Op Sho Tea Ark Op Sav Tea Ark Op	Parker, Emma 1 Smith, Keegan 1 Whipple, Peyton 1 TEAM - tal 1 ponents 1 Is by Periods m conents ts by Periods m conents es by Periods m conents m	22 45 22 00 90	2:27 5:00 2:33 0:00		iA G/ 0 1 0 0 1 1 7 7 1st 3 0 1 1st 1 1ct 1 1st 1 1st 1	AAV(0.00 2.00 0.00 1.00 7.00 2 2 2	G SAVI))))) 1 (nd 4 1 2 2 2	ES I 1 1.(0 .(0 .(0 .(1 .5 1 .€ 0 0 0 0 0 0 0 0 0 0 0 0 0	PCT 000 000 000 500 511 	W-L- 1-0- 0-0- 0-0- 1-0- 0-1- 012 0 0 0 0 0 0 0 0 0 0 0 0 0	-T S 0 0 0 0 0	HO/CBO 0/0 0/0 0 0 0 0 0 0 0 0 0 0 0 0 0 0 0
1 2 00 TM Tot Op Goa Ark Opp Sho Tea Ark Opp Sav Tea Ark Opp Cor	Parker, Emma 1 Smith, Keegan 1 Whipple, Peyton 1 TEAM - tal 1 ponents 1 Is by Periods m conents ts by Periods m conents es by Periods m conents m	22 45 22 00 90	2:27 5:00 2:33 0:00		iA G/ 0 1 0 0 1 1 7 7 1st 3 0 1 16 1 16 1 15 1	AAV(0.00 2.00 0.00 1.00 7.00 2 2 2	G SAVI 0 - 0 - 0 - 0 - 0 - 1 - 2:nd - 2:a - 2:a - 2:a - 0 - 6 -	S I 1 1 1 1 1 1 5 1 6 0 1 5 1 6 0 1 1 6 1 1 6 6 1 1 5 1 1 6 1 1 1 1 1 1 1 1	PCT 000 000 000 500 511 	W-L. 1-0- 0-0- 0-0- 1-0- 0-1- 0 0 0 0 0 0 0 0 0 0 0 0 0	-T S 0 0 0 0 0	HO/CBO 0/0 0/0 0 0 0 0 0 0 0 0 0 0 0 0 0 0 0
1 2 000 TM Tot Op Goa Ark Op Sho Tea Ark Op Sav Tea Ark Op Tea Ark Op	Parker, Emma 1 Smith, Keegan 1 Whipple, Peyton 1 TEAM - tal 1 ponents 1 Is by Periods m conents ts by Periods m conents es by Periods m conents m	22 45 22 00 90	2:27 5:00 2:33 2:33 0:00		ia G/ 0 1 0 0 1 1 7 7 1st 3 0 1 16 1 16 1 15 1 5 1 1st 1 1st 1 1st 1 1st 1 1st 1 1st 1	AAV(0.00 2.00 0.00 1.00 7.00 2 2 2	G SAVI D - D - D - D - D - D - O - I - <t< td=""><td>ES I 1 1 0 0 0 1 0 1 0 0 0 0 0 0 0 0 0 0 0 0 0</td><td>PCT 000 000 000 500 511 </td><td>W-L. 1-0- 0-0-0- 0-0-0- 0-0- 0-0-0- 0-0-0- 0-0-0- 0-0-0-0-</td><td>-T S 0 0 0 0 0 </td><td>HO/CBO 0/0 0/0 0 0 0 0 0 0 0 0 0 0 0 0 0 0 0</td></t<>	ES I 1 1 0 0 0 1 0 1 0 0 0 0 0 0 0 0 0 0 0 0 0	PCT 000 000 000 500 511 	W-L. 1-0- 0-0-0- 0-0-0- 0-0- 0-0-0- 0-0-0- 0-0-0- 0-0-0-0-	-T S 0 0 0 0 0	HO/CBO 0/0 0/0 0 0 0 0 0 0 0 0 0 0 0 0 0 0 0
1 2 000 TM Tot Op Goa Ark Op Sho Tea Ark Op Sho Tea Ark Op Tea Ark Op Tea Ark Op	Parker, Emma 1 Smith, Keegan 1 Whipple, Peyton 1 TEAM - tal 1 ponents 1 Is by Periods m conents ts by Periods m conents es by Periods m conents m conents m	22 45 22 00 90	2:27 5:00 2:33 2:33 0:00		iiiiiiiiiiiiiiiiiiiiiiiiiiiiiiiiiiii	AAV(0.00 2.00 0.00 1.00 7.00 2 2 2	G SAVI 0 0 0 0 0 0 0 1 23 2 23 2 0 0 0 6 9 9	ES I 1 1.0 0 .0 0 .0 1 .5 1 .6 OT1 0 0 0 0 0 0 0 0 0 0 0 0 0	PCT 000 000 000 500 511 	W-L. 1-0- 0-0-0- 0-0-0- 0-0- 0-0-0- 0-0-0- 0-0-0- 0-0-0-0-	-T S 0 0 0 0 0	HO/CBO 0/0 0/0 0 0 0 0 0 0 0 0 0 0 0 0 0 0 0
1 2 000 TM Tot Op Goa Ark Op Sho Tea Ark Op Sav Tea Ark Op Tea Ark Op Fou	Parker, Emma 1 Smith, Keegan 1 Whipple, Peyton 1 TEAM - tal 1 ponents 1 Is by Periods m conents ts by Periods m conents es by Periods m conents hers by Periods m conents Is by Periods	22 45 22 00 90	2:27 5:00 2:33 2:33 0:00		iiiiiiiiiiiiiiiiiiiiiiiiiiiiiiiiiiii	AAV(0.00 2.00 0.00 1.00 7.00 2 2 2 2 2	G SAVI 0 - 0 - 0 - 0 - 0 - 0 - 1 - 23 - 23 - 2 - nd - 0 - 6 - 9 - 0 -	ES I 1 1 0 0 1 0 1 0 1 0 0 0 0 0 0 0 0 0 0 0 0 0	PCT 000 000 000 500 511 	W-L. 1-0- 0-0- 0-0- 1-0- 0-1- 0-1- 0 0 0 0 0 0 0 0 0 0 0 0 0	-T S 0 0 0 0 0	HO/CBO 0/0 0/0 0/0 0 0 0 0 0 0 0 0 0 0 0 0 0
1 2 000 TM Tot Op Goa Ark Op Sho Tea Ark Op Sav Tea Ark Op Sav Tea Ark Op Tea Ark Op Tea Tea Tea Tea Tea Tea Tea Tea Tea Tea	Parker, Emma 1 Smith, Keegan 1 Whipple, Peyton 1 TEAM - tal 1 ponents 1 Is by Periods m conents es by Periods m conents es by Periods m conents by Periods m conents by Periods m conents by Periods m	22 45 22 00 90	2:27 5:00 2:33 2:33 0:00		iiiiiiiiiiiiiiiiiiiiiiiiiiiiiiiiiiii	AAV(0.00 2.00 0.00 1.00 7.00 2 2 2 2 2	G SAVI 0 0 0 0 0 0 0 0 0 0 1 0 23 2 nd 0 0 0 6 0 9 0 nd 0 nd 0 nd 0 10 0 10 0 10 0 10 0 10 0 10 0 11 0 12 0 13 0 14 0 15 0 16 0 17 0 18 0 19 0 10 0 10 0 10 0 10 0 10 0 10 0 10 0 10 0	ES I 1 1 1.0 0 .0 0 .0 1 .5 1 .€ OT1 0 0 0 0 0 0 0 0 0 0 0 0 0	PCT 000 000 000 500 511 	W-L. 1-0- 0-0-0- 0-0-0- 0-0-0- 0-0-0-0-	-T S 0 0 0 0 0	HO/CBO 0/0 0/0 0/0 0 0 0 0 0 0 0 0 0 0 0 0 0
1 2 000 TM Tot Op Goa Ark Op Sho Tea Ark Op Sav Tea Ark Op Corri Tea Ark Op Eou Tea Ark	Parker, Emma 1 Smith, Keegan 1 Whipple, Peyton 1 TEAM - tal 1 ponents 1 Is by Periods m conents es by Periods m conents es by Periods m conents by Periods m conents by Periods m conents by Periods m	22 45 22 00 90	2:27 5:00 2:33 2:33 0:00		iiiiiiiiiiiiiiiiiiiiiiiiiiiiiiiiiiii	AAV(0.00 2.00 0.00 1.00 7.00 2 2 2 2 2	G SAVI 0 - 0 - 0 - 0 - 0 - 0 - 1 - 23 - 23 - 2 - nd - 0 - 6 - 9 - 0 -	ES I 1 1 0 0 1 0 1 0 1 0 0 0 0 0 0 0 0 0 0 0 0 0	PCT 000 000 000 500 511 	W-L. 1-0- 0-0- 0-0- 1-0- 0-1- 0-1- 0 0 0 0 0 0 0 0 0 0 0 0 0	-T S 0 0 0 0 0	HO/CBO 0/0 0/0 0/0 0 0 0 0 0 0 0 0 0 0 0 0 0

Category Leaders

##	Points	GP	G	A	Pts	Shots
21	Tankersley, Ava	1	2	2	6	6
99	Susi, Zoe	1	1	2	4	3
7	Schultz, Macy	1	1	0	2	4
11	Doyle, Kate	1	1	0	2	6
3	Dulaney, Kiley	1	1	0	2	1
15	Jones, Sabrina	1	1	0	2	2

##	Shots	GP	G	A	Shots	Shot%
11	Doyle, Kate	1	1	0	6	.167
21	Tankersley, Ava	1	2	2	6	.333
7	Schultz, Macy	1	1	0	4	.250
5	Field, Bella	1	0	1	4	.000
99	Susi, Zoe	1	1	2	3	.333
33	Aragon, Sophia	1	0	0	2	.000
22	Erzen, Ainsley	1	0	1	2	.000
6	Hair, Cora	1	0	0	2	.000
15	Jones, Sabrina	1	1	0	2	.500
10	Robinson, Anaiyah	1	0	0	2	.000

##	Goals	GP	G	A	Pts	Shots
21	Tankersley, Ava	1	2	2	6	6
7	Schultz, Macy	1	1	0	2	4
11	Doyle, Kate	1	1	0	2	6
3	Dulaney, Kiley	1	1	0	2	1
99	Susi, Zoe	1	1	2	4	3
15	Jones, Sabrina	1	1	0	2	2

##	Shots On Goal	GP	G	Α	Shots	Sog	Sog%
21	Tankersley, Ava	1	2	2	6	4	.667
7	Schultz, Macy	1	1	0	4	2	.500
11	Doyle, Kate	1	1	0	6	2	.333
33	Aragon, Sophia	1	0	0	2	2	1.000
5	Field, Bella	1	0	1	4	2	.500
3	Dulaney, Kiley	1	1	0	1	1	1.000
22	Erzen, Ainsley	1	0	1	2	1	.500
99	Susi, Zoe	1	1	2	3	1	.333
6	Hair, Cora	1	0	0	2	1	.500
15	Jones, Sabrina	1	1	0	2	1	.500
10	Robinson, Anaiyah	1	0	0	2	1	.500

##	Assists	GP	G	A	Pts	Shots
21	Tankersley, Ava	1	2	2	6	6
99	Susi, Zoe	1	1	2	4	3
18	Wren, Avery	1	0	2	2	1
22	Erzen, Ainsley	1	0	1	1	2
36	Berman, Taylor	1	0	1	1	0
5	Field, Bella	1	0	1	1	4

Match Results

Date	Opponent		Score	Overall	Conf	Att.	Goals Scored
08/15/2024	John Brown	W	7-1	1-0-0	0-0-0	1967	Schultz, Macy
							Doyle, Kate
							Dulaney, Kiley
							Tankersley, Ava
							Tankersley, Ava
							Susi, Zoe
							Jones, Sabrina

Team Record	W-L-T	Attendance	Dates	Total	Avg.
Overall:	1-0-0	Total:	1	1967	1967
Conference:	0-0-0	Home:	1	1967	1967
Home:	1-0-0	Away:	0	0	0
Away:	0-0-0	Neutral:	0	0	0
Neutral:	0-0-0				
Overtime:	0-0-0				

	Team Rank	-	nmary		
Statistic	National C Rank	Conference Rank	Value National Leader	Value Conference Leader	Value
Assists Per Game (190 ranked)	2	1	9.00 Indiana St.	10.00 Arkansas	9.00
Corner Kicks Per Game (318 ranked)	2	1	15.00 Saint Louis	16.00 Arkansas	15.00
Fouls Per Game (327 ranked)	300	15	14.00 UConn	1.00 Texas Texas A&M	6.00 6.00
Goal Differential (286 ranked)	13	1	6 Florida St.	15 Arkansas	6
Goals-Against Average (327 ranked)	106	13	1.000 66 teams tied	0.000 10 teams tied	0.000
Penalty Kicks (49 ranked)	49	4	0.000 46 teams tied	1.000 Kentucky LSU Mississippi St.	1.000 1.000 1.000
Points Per Game (261 ranked)	2	1	23.00 Indiana St.	30.00 Arkansas	23.00
Red Cards (1 ranked)			9 teams tied	1	
Save Pct (316 ranked)	289	14	0.500 60 teams tied	1.000 9 teams tied	1.000
Saves Per Game (309 ranked)	292	12	1.00 ArkPine Bluff	20.00 LSU	6.00
Scoring Offense (228 ranked)	3	1	7.00 Indiana St.	10.00 Arkansas	7.00
Shot Accuracy (324 ranked)	162	7	0.462 Marist	1.000 Auburn	0.615
Shots Per Game (326 ranked)	3	1	39.00 Southern Miss.	43.00 Arkansas	39.00
Shots on Goal Per Game (322 ranked)	3	1	18.00 Indiana St.	24.00 Arkansas	18.00
Shutout Percentage (149 ranked)	149	14	0.000 66 teams tied	1.000 10 teams tied	1.000
Total Assists (166 ranked)	6	1	9 Illinois	13 Arkansas	9
Total Goals (189 ranked)	11	1	7 Florida St.	15 Arkansas	7
Total Points (248 ranked)	9	1	23 Florida St.	42 Arkansas	23
Non-Lost-Tied Percentage (248 ranked)	1	1	1.000 89 teams tied	1.000 11 teams tied	1.000
Yellow Cards (130 ranked)	130	8	1 Oral Roberts Samford	7 Tennessee 7	5

Statistic	Player	National	Conference	Value	National Leader	Value	Conference	Valu
	Flayer	Rank	Rank	value		value	Leader	valu
ssists Per Game (22 ranked)	Zoe Susi	1	1	2.00	16 players tied	2.00	5 players tied	2.0
	Ava Tankersley	1	1	2.00				
	Avery Wren	1	1	2.00				
	Taylor Berman	22	6	1.00				
	Ainsley Erzen	22	6	1.00				
	Bella Field	22	6	1.00				
ame-Winning Goals (6 ranked)	Ava Tankersley	6	1	1	5 players tied	2	16 players tied	
Goalie Minutes Played (147 ranked)					123 players tied	180:00	6 players tied	180:0
Goals Against Average (131 ranked)					97 players tied	0.000	13 players tied	0.00
Goals Per Game (34 ranked)	Ava Tankersley	6	3	2.00	4 players tied	3.00	Katie Shea Collins, South Carolina	3.0
	Kate Doyle	34	6	1.00			Kayla Keefer, Ole Miss	3.0
	Kiley Dulaney	34	6	1.00				
	Sabrina Jones	34	6	1.00				
	Macy Schultz	34	6	1.00				
	Zoe Susi	34	6	1.00				
enalty Kicks (49 ranked)	Macy Schultz	49	4	0.000	48 players tied	1.000	Ida Hermannsdottir, LSU	1.00
	,						Aitana Martinez-Montoya, Mississippi St.	1.00
							Makala Woods, Kentucky	1.00
oints Per Game (68 ranked)	Ava Tankersley	1	1	6.00	5 players tied	6.00	Katie Shea Collins, South Carolina	6.0
	Zoe Susi	12	5	4.00	o players lied	0.00	Kayla Keefer, Ole Miss	6.0
	Kate Doyle	68	8	2.00			Ava Tankersley, Arkansas	6.0
	Kiley Dulaney	68	8	2.00				0.0
	Sabrina Jones	68	8	2.00				
	Macy Schultz	68	8	2.00				
	Avery Wren	68	8	2.00				
ed Cards (1 ranked)					9 players tied	1		
					84 players tied		11 players tied	1.00
Save Pct (146 ranked)								
aves Per Game (129 ranked)					Makaila Riedel, ArkPine Bluff	20.00	Au?ur Scheving, LSU	6.0
Shot Accuracy (101 ranked)	Sophia Aragon	1	1	1.000	68 players tied	1.000	4 players tied	1.00
Shots Per Game (148 ranked)	Kate Doyle	14	1	6.00	Jen Blitchok, Western Mich.	10.00	Kate Doyle, Arkansas	6.0
	Ava Tankersley	14	1	6.00			Bella Leonard, Ole Miss	6.0
	Bella Field	68	10	4.00			Ava Tankersley, Arkansas	6.0
	Macy Schultz	68	10	4.00				
Shots on Goal Per Game (81 ranked) Ava Tankersley	4	1	4.00	Chioma Okafor, UConn	5.00	Sydney Becerra, Texas A&M	4.0
	Sophia Aragon	81	9	2.00	Abby Werthman, Western Mich.	5.00	Kayla Keefer, Ole Miss	4.0
	Kate Doyle	81	9	2.00			Ava Tankersley, Arkansas	4.0
	Bella Field	81	9	2.00				
	Macy Schultz	81	9	2.00				
Shutouts (13 ranked)					12 players tied	2	Maddy Anderson, Mississippi St. Mia Justus, Texas	
otal Assists (82 ranked)	Zoe Susi	8	1	2	Taylor Huff, Florida St.	4	9 players tied	
	Ava Tankersley	8	1	2	Mackenzie Muir, Duquesne	4		
	Avery Wren	8	1	2				
	Taylor Berman	82	10	1				
	Ainsley Erzen	82	10	1				
	Bella Field	82	10	1				
otal Goals (118 ranked)	Ava Tankersley	19	3	2	Nicole Dallin, Arizona	5	Katie Shea Collins, South Carolina	
	Kate Doyle	118	8	1			Kayla Keefer, Ole Miss	
	Kiley Dulaney	118	8	1				
	randy Danamoy		8	1				
	Sabrina Jones	118	0					
		118 118	8	1				
	Sabrina Jones			1 1				
otal Points (136 ranked)	Sabrina Jones Macy Schultz Zoe Susi	118 118	8	1	Nicole Dallin. Arizona	10	Katie Shea Collins. South Carolina	
otal Points (136 ranked)	Sabrina Jones Macy Schultz	118	8 8	1 6	Nicole Dallin, Arizona Taylor Hamlett, Miami (OH)		Katie Shea Collins, South Carolina Kavla Keefer, Ole Miss	
otal Points (136 ranked)	Sabrina Jones Macy Schultz Zoe Susi Ava Tankersley	118 118 6	8 8 1	1 6	Taylor Hamlett, Miami (OH)	10	Kayla Keefer, Ole Miss	
otal Points (136 ranked) otal Saves (124 ranked)	Sabrina Jones Macy Schultz Zoe Susi Ava Tankersley	118 118 6	8 8 1	1 6 4		10 10		1



OO PEYTON WHIPPLESR | GK | FLOWER MOUND, TEXAS | FLOWER MOUND HS DAME DV CAME STATS

				UA	ME-BI-GAMI	E SIA	19						,
Date	Opponent	SCORE	GP	GS	Minutes	GA	GAAVG	Saves	Save%	W	L	Т	SHO/CBO
08/15/2024	John Brown	7-1	*	*	22:33	0	0.00	0	.000	0	0	0	0/0
Totals			1	1	22:33	0	0.00	0	.000	0	0	0	0/0

SEASON HIGHS

> Minutes: 22:33 vs. John Brown (8/15)

> Saves:

> Goals Allowed:

> Shots Faced:

CAREER HIGHS > Minutes: 22:33 vs. John Brown (8/15/24)

> Saves:

> Goals Allowed:

> Shots Faced:

- onoto ruo

CAREER STATS

S	EASON	TEAM	GP-GS	Minutes	GA	GAAvg	Saves	Save%	W	L	Т	SHO/CBO
2	2022-23	Ark	1 - 0	10:27	0	0	0	.000	0	0	0	0/1
2	2024-25 Ark 1 - 1		1 - 1	22:33	0	0	0	.000	0	0	0	0/0
	ΤΟΤΑ	L	2 - 1	33:00	0	0	0	.000	0	0	0	0/1



> Minutes: 22:27 vs. John Brown (8/15)

MINULES: 22:27 VS. JOINI BIOWI

> Saves:

> Goals Allowed:

> Shots Faced:

CAREER HIGHS

> Minutes: 22:27 vs. John Brown (8/15/24)

> Saves:

> Goals Allowed:

> Shots Faced:

SEASON	TEAM	GP-GS	Minutes	GA	GAAvg	Saves	Save%	w	L	Т	SHO/CBO
2024-25	Ark	1 - 0	22:27	0	0	1	1.000	1	0	0	0/0
ΤΟΤΑ	L	1 - 0	22:27	0	0	1	1.000	1	0	0	0/0

EMMA PARKER
FR GK EUREKA, MO. EUREKA HS

				GAN	IE-BY-GAME	2141	2					
Date	Opponent	SCORE	GP	GS	Minutes	GA	GAAVG	Saves	Save%	WL	т	SHO/CBO
08/15/2024	John Brown	7-1	*		22:27	0	0.00	1	1.000	1 0	0	0/0
Totals			1	0	22:27	0	0.00	1	1.000	1 0	0	0/0



Date

Totals

08/15/2024

Opponent

John Brown

> Minutes: 45 vs. John Brown (8/15)

> Saves:

> Goals Allowed: 1 vs. John Brown (8/15)

> Shots Faced: 2 vs. John Brown (8/15)

CAREER HIGHS

> Minutes: 45 vs. John Brown (8/15/24)

> Saves:

> Goals Allowed: 1 vs. John Brown (8/15/24)

> Shots Faced: 2 vs. John Brown (8/15/24)

CAREER STATS

7-1

			Minutes								
SEASON	TEAM	GP-GS	Minutes	GA	GAAvg	Saves	Save%	W	L	Т	SHO/CBO
2024-25	Ark	1 - 0	45:00	1	2	0	.000	0	0	0	0/0
ТОТА	L	1 - 0	45:00	1	2	0	.000	0	0	0	0/0



> Minutes: 53 vs. John Brown (8/15) > Goals: 1 vs. John Brown (8/15) > Assists: > Shots: 1 vs. John Brown (8/15) > SOG: 1 vs. John Brown (8/15)

CAREER HIGHS

> Minutes: 90, 3 times (2021, 2023)
 > Goals: 1, 6 times
 > Assists: 2 vs. Missouri State (3/23/21)
 > Shots: 4, 2 times (2021)
 > SOG: 2 vs. Alabama (10/7/21)

CAREER STATS SEASON TEAM **GP-GS** Min. G A Pts Shot Shot% SOG SOG% GW PK-Att 2020-21 12 - 5 409:11 9 .000 2 .222 0 - 0 Ark 0 2 2 0 24 - 17 2021-22 Ark 1245:40 3 .100 12 .400 0 - 0 4 10 30 1 2023-24 Ark 22 - 20 1280:09 2 4 8 11 .182 5 .455 0 0 - 0 1 - 1 2024-25 Ark 53:34 2 1.000 1 1.000 0 - 0 1 0 1 0 2988:34 TOTAL 59 - 43 6 10 22 51 .118 20 .392 1 0-0

GR | F | JACKSONVILLE, ARK. | JACKSONVILLE HS

FR | GK | BATH, N.Y. | HAVERLING HS

GAAVG Saves

0

0

2.00

2.00

Save% W L T SHO/CBO

0/0

0/0

.000 0 0 0

.000 0 0 0

GAME-BY-GAME STATS

45:00 1

45:00

1

SCORE GP GS Minutes GA

*

1 0

					GAI	/E-	BY-G	AME	STATS							
Date	Opponent	SCORE	GP	GS	G	A	PTS	SH	SH%	SOG	SOG%	GW	PK-ATT	YC	RC	MIN
08/15/2024	John Brown	7-1	*	*	1	0	2	1	1.000	1	1.000	0	0-0	0	0	54
Totals		7-1	1	1	1	0	2	1	1.000	1	1.000	0	0-0	0	0	54





SO | F | LEAWOOD, KAN. | BLUE VALLEY WEST HS

 7-1
 *
 *
 0
 1
 1
 4
 .000
 2
 .500
 0
 0-0
 0
 55

 7-1
 1
 1
 0
 1
 1
 4
 .000
 2
 .500
 0
 0-0
 0
 0
 55

 7-1
 1
 1
 0
 1
 1
 4
 .000
 2
 .500
 0
 0-0
 0
 0
 55

GAME-BY-GAME STATS

Opponent SCORE GP GS G A PTS SH SH% SOG SOG% GW PK-ATT YC RC MIN

GAME-BY-GAME STATS

> Minutes: > Goals:

> Assists:

> Shots: > SOG:

300.

CAREER HIGHS

Minutes: 78 vs. Oregon (10/30/22)
 Goals: 2 vs. Oregon (10/30/22)

Assists: 2 vs. Oregon (10/30/22)

> Shots: 5 2 vs. Oregon (10/30/22)

> SOG: 4 vs. CSU-Northridge (9/5/21)

Г					0AIN	LLW	<u>STATS</u>						
	SEASON	TEAM	GP-GS	Min.	G	Α	Pts	Shot	Shot%	SOG	SOG%	GW	PK-Att
	2020-21	UA	15 - 5	630:20	0	2	2	12	.000	3	.250	0	0 - 0
	2021-22	UA	13 - 7	674:00	0	1	1	9	.000	4	.444	0	0 - 0
	2022-23	UA	15 - 10	865:02	4	2	10	22	.182	12	.545	2	0 - 0
	2023-24	UA	13 - 8	730:46	1	0	2	9	.111	2	.222	0	0 - 0
	TOTAL FO	R Ark	0 - 0	00:00	0	0	0	0	.000	0	.000	0	0 - 0
	ΤΟΤΑ	L	56 - 30	2900:08	5	5	15	52	.096	21	.404	2	0 - 0



SEASON HIGHS

> Minutes: 55 vs. John Brown (8/15)
 > Goals:
 > Assists: 1 vs. John Brown (8/15)
 > Shots: 4 vs. John Brown (8/15)
 > SOG: 2 vs. John Brown (8/15)

CAREER HIGHS

> Minutes: 55, 2 times (2023, 2024)
 > Goals: 3 vs. Grambling (11/10/23)
 > Assists: 1, 3 times (2023, 2024)
 > Shots: 6 vs. Grambling (11/10/23)
 > SOG: 5 vs. Grambling (11/10/23)

CAREER STATS

Date

Totals

08/15/2024 John Brown

SEASON	TEAM	GP-GS	Min.	G	Α	Pts	Shot	Shot%	SOG	SOG%	GW	PK-Att
2023-24	Ark	21 - 1	653:14	6	2	14	35	.171	15	.429	3	0 - 0
2024-25	Ark	1 - 1	54:17	0	1	1	4	.000	2	.500	0	0 - 0
ΤΟΤΑ	L	22 - 2	707:31	6	3	15	39	.154	17	.436	3	0 - 0



SO | D | BROKEN ARROW, OKLA. | BROKEN ARROW HS

					GAN	IF-I	3Y-GA	MF 21	AIS							
Date	Opponent	SCORE	GP	GS	G	A	PTS	SH	SH%	SOG	SOG%	GW	PK-ATT	YC	RC	MIN
08/15/2024	John Brown	7-1	*		0	0	0	2	.000	1	.500	0	0-0	0	0	39
Totals		7-1	1	0	0	0	0	2	.000	1	.500	0	0-0	0	0	39

SEASON HIGHS
> Minutes: 38 vs. John Brown (8/15/24)
> Goals:
> Assists:
> Shots: 2 vs. John Brown (8/15/24)
> SOG: 1 vs. John Brown (8/15/24)
CAREER HIGHS
> Minutes: 38 vs. John Brown (8/15/24)
> Goals:
> Assists:

> Shots: 2 vs. John Brown (8/15/24)

> SOG: 1 vs. John Brown (8/15/24)

CAREER STATS

SEASON	TEAM	GP-GS	Min.	G	Α	Pts	Shot	Shot%	SOG	SOG%	GW	PK-Att
2024-25	Ark	1 - 0	38:27	0	0	0	2	.000	1	.500	0	0 - 0
TOTA	L	1 - 0	38:27	0	0	0	2	.000	1	.500	0	0 - 0



> Minutes: 48 vs. John Brown (8/15/24)
> Goals: 1 vs. John Brown (8/15/24)
> Assists:

> Shots: 4 vs. John Brown (8/15/24)
> SOG: 2 vs. John Brown (8/15/24)

CAREER HIGHS

> Minutes: 90, 2 times (2020, 2019)
 > Goals: 2, 2 times (2021)
 > Assists: 1, 6 times (2019-21)
 > Shots: 7 vs. E. Washington (9/19/21)
 > SOG: 4 vs. E. Washington (9/19/21)

				CARE	ER	STATS						
SEASON	TEAM	GP-GS	Min.	G	A	Pts	Shot	Shot%	SOG	SOG%	GW	PK-Att
2019-20	TTU	22 - 0	744:55	3	1	7	15	.200	7	.467	2	0 - 0
2020-21	TTU	12 - 9	762:29	3	1	7	14	.214	6	.429	0	0 - 0
2021-22	TTU	20 - 14	1089:19	4	3	11	42	.095	20	.476	2	0 - 1
2022-23	TTU	19 - 19	1387:20	4	1	9	31	.129	12	.387	2	1 - 1
2024-25	Ark	1 - 1	48:57	1	0	2	4	.250	2	.500	0	0 - 1
TOTAL	FOR Ark	1 - 1	48:57	1	0	2	4	.250	2	.500	0	0 - 1
то	TAL	74 - 43	4033:01	15	6	36	106	.142	47	.443	6	1 - 3



					GAN	IE-E	BY-GA	ME S	TATS						
Date	Opponent	SCORE	GP	GS	G	A	PTS	SH	SH%	SOG	SOG%	GW	PK-ATT	YC RC	MIN
08/15/2024	John Brown	7-1	*	*	1	0	2	4	.250	2	.500	0	0-1	0 0	49
Totals		7-1	1	1	1	0	2	4	.250	2	.500	0	0-1	0 0	49





GAME-BY-GAME STATS

> Minutes: > Goals: > Assists:

> Shots:

> SOG:

CAREER HIGHS

> Minutes: 40 vs. Arkansas State (8/17/23)

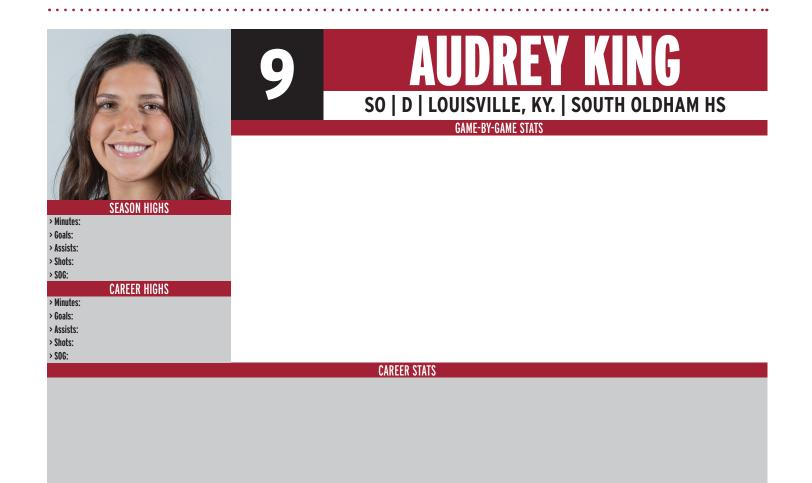
> Goals: 1 vs. Auburn (10/31/23)

> Assists:

> Shots: 2 vs. Grambling (11/10/23)

> SOG: 1 vs. Auburn (10/31/23)

SEASON	TEAM	GP-GS	Min.	G	Α	Pts	Shot	Shot%	SOG	SOG%	GW	PK-Att
2023-24	Ark	11 - 0	168:09	1	0	2	4	.250	1	.250	0	0 - 0
TOTA	L	11 - 0	168:09	1	0	2	4	.250	1	.250	0	0 - 0





10 ANAYAH ROBINSON FR | F | CYPRESS, TEXAS | BRIDGELAND HS

				U	JAIM	E-1	5Y-6A	ME 9	IAI2							
Date	Opponent	SCORE	GP	GS	G	A	PTS	SH	SH%	SOG	SOG%	GW	PK-ATT	YC	RC	MIN
08/15/2024	John Brown	7-1	*		0	0	0	2	.000	1	.500	0	0-0	0	0	36
Totals		7-1	1	0	0	0	0	2	.000	1	.500	0	0-0	0	0	36

 SEASON HIGHS

 > Minutes: 36 vs. John Brown (8/15/24)

 > Goals:

 > Assists:

 > Shots: 2 vs. John Brown (8/15/24)

 > SOG: 1 vs. John Brown (8/15/24)

 CAREER HIGHS

> Minutes: 36 vs. John Brown (8/15/24)

> Goals:

> Assists:

> Shots: 2 vs. John Brown (8/15/24)

> SOG: 1 vs. John Brown (8/15/24)

CAREER STATS

SEASON	TEAM	GP-GS	Min.	G	Α	Pts	Shot	Shot%	SOG	SOG%	GW	PK-Att
2024-25	Ark	1 - 0	35:43	0	0	0	2	.000	1	.500	0	0 - 0
ТОТА	\L	1 - 0	35:43	0	0	0	2	.000	1	.500	0	0 - 0



1

SEASON HIGHS

> Minutes: 52 vs. John Brown (8/15/24)
 > Goals: 1 vs. John Brown (8/15/24)
 > Assists:
 > Shots: 6 vs. John Brown (8/15/24)
 > SOG: 2 vs. John Brown (8/15/24)

CAREER HIGHS

> Minutes: 90, 2 times > Goals: 2 at Hawaii (8/20/23) > Assists: 2 vs. LMU (10/19/22) > Shots: 10 at CSU Bakersfield (9/12/22)

Snots: 10 at LSO Bakersfield (9/12/22)
 SOG: 5 at CSU Bakersfield (9/12/22)

				CAR	EER S	TATS						
SEASON	TEAM	GP-GS	Min.	G	Α	Pts	Shot	Shot%	SOG	SOG%	GW	PK-Att
2020-21	Gonz	11 - 9	757:57	2	2	6	19	.105	8	.421	0	0 - 0
2021-22	Gonz	10 - 9	555:53	4	2	10	36	.111	20	.556	3	0 - 0
2022-23	Gonz	12 - 8	718:22	3	6	12	27	.111	13	.481	0	0 - 0
2023-24	Gonz	6 - 6	358:36	7	2	16	15	.467	9	.600	3	0 - 0
2024-25	Ark	1 - 1	51:33	1	0	2	6	.167	2	.333	0	0 - 0
TOTAL FO	R Ark	1-1	51:33	1	0	2	6	.167	2	.333	0	0 - 0
ТОТА	L	40 - 33	2442:22	17	12	46	103	.165	52	.505	6	0 - 0
	2020-21 2021-22 2022-23 2023-24 2024-25 TOTAL FC	2020-21 Gonz 2021-22 Gonz 2022-23 Gonz 2023-24 Gonz	2020-21 Gonz 11 - 9 2021-22 Gonz 10 - 9 2022-23 Gonz 12 - 8 2023-24 Gonz 6 - 6 2024-25 Ark 1 - 1 TOTAL FOR Ark 1 - 1	2020-21 Gonz 11 - 9 757:57 2021-22 Gonz 10 - 9 555:53 2022-23 Gonz 12 - 8 718:22 2023-24 Gonz 6 - 6 358:36 2024-25 Ark 1 - 1 51:33 TOTAL FOR Ark 1 - 1 51:33	SEASON TEAM GP-GS Min. G 2020-21 Gonz 11 - 9 757:57 2 2021-22 Gonz 10 - 9 555:53 4 2022-23 Gonz 12 - 8 718:22 3 2023-24 Gonz 6 - 6 358:36 7 2024-25 Ark 1 - 1 51:33 1 TOTAL FOR Ark 1 - 1 51:33 1	SEASON TEAM GP-GS Min. G A 2020-21 Gonz 11-9 757:57 2 2 2021-22 Gonz 10-9 555:53 4 2 2022-23 Gonz 12-8 718:22 3 6 2023-24 Gonz 6-6 358:36 7 2 2024-25 Ark 1-1 51:33 1 0 TOTAL FOR Ark 1-1 51:33 1 0	2020-21 Gonz 11 - 9 757:57 2 2 6 2021-22 Gonz 10 - 9 555:53 4 2 10 2022-23 Gonz 12 - 8 718:22 3 6 12 2023-24 Gonz 6 - 6 358:36 7 2 16 2024-25 Ark 1 - 1 51:33 1 0 2 TOTAL FOR Ark 1 - 1 51:33 1 0 2	SEASON TEAM GP-GS Min. G A Pts Shot 2020-21 Gonz 11-9 757:57 2 2 6 19 2021-22 Gonz 10-9 555:53 4 2 10 36 2022-23 Gonz 12-8 718:22 3 6 12 27 2023-24 Gonz 6-6 358:36 7 2 16 15 2024-25 Ark 1-1 51:33 1 0 2 6 TOTAL FV-R Ark 1-1 51:33 1 0 2 6	SEASON TEAM GP-GS Min. G A Pts Shot Shot% 2020-21 Gonz 11-9 757:57 2 2 6 19 .105 2021-22 Gonz 10-9 555:53 4 2 10 36 .111 2022-23 Gonz 12-8 718:22 3 6 12 27 .111 2023-24 Gonz 6-6 358:36 7 2 16 15 .467 2024-25 Ark 1-1 51:33 1 0 2 6 .167 TOTAL FV 1-1 51:33 1 0 2 6 .167	SEASON TEAM GP-GS Min. G A Pts Shot Shot% SGG 2020-21 Gonz 11-9 757:57 2 2 6 19 .105 8 2021-22 Gonz 10-9 555:53 4 2 10 36 .111 20 2022-23 Gonz 12-8 718:22 3 6 12 27 .111 13 2023-24 Gonz 6-6 358:36 7 2 16 15 .467 9 2024-25 Ark 1-1 51:33 1 0 2 6 .167 2 TOTAL FV- 1-1 51:33 1 0 2 6 .167 2	SEASON TEAM GP-GS Min. G A Pts Shot Shot% SOG SOG% 2020-21 Gonz 11-9 757:57 2 2 6 19 .105 8 .421 2021-22 Gonz 10-9 555:53 4 2 10 36 .111 20 .556 2022-23 Gonz 12-8 718:22 3 6 12 27 .111 13 .481 2023-24 Gonz 6-6 358:36 7 2 16 15 .467 9 .6002 2024-25 Ark 1-1 51:33 1 0 2 6 .167 2 .333 2024-25 Ark 1-1 51:33 1 0 2 6 .167 2 .333 TOTAL F>res 1-1 51:33 1 0 2 6 .167 2 .333	SEASON TEAM GP-GS Min. G A Pts Shot Shot% SGG SGG% GW 2020-21 Gonz 11-9 757:57 2 2 6 19 .105 8 .421 0 2020-22 Gonz 10-9 555:53 4 2 10 36 .111 20 .556 3 2022-23 Gonz 12-8 718:22 3 6 12 27 .111 13 .481 0 2023-24 Gonz 6-6 358:36 7 2 16 15 .467 9 .600 3 2023-24 Gonz 6-6 358:36 7 2 16 15 .467 9 .600 3 2024-25 Ark 1-1 51:33 1 0 2 6 .167 2 .333 0 TOTAL FOR Ark 1-1 51:33 1 0 2

GR | F | SEATTLE, WASH. | GONZAGA

					GAN	IE-E	3Y-GA	ME ST	ATS						
Date	Opponent	SCORE	GP	GS	G	A	PTS	SH	SH%	SOG	SOG%	GW	PK-ATT	YC RC	MIN
08/15/2024	John Brown	7-1	*	*	1	0	2	6	.167	2	.333	0	0-0	0 0	52
Totals		7-1	1	1	1	0	2	6	.167	2	.333	0	0-0	0 0	52





GAME-BY-GAME STATS

> Minutes:
> Goals:
> Assists:
> Shots:

> SIIOLS: > SOG:

CAREER HIGHS

> Minutes: 110, 3 times

> Goals: 1, 8 times

> Assists: 1, 8 times

> Shots: 6 vs. Tennessee (11/11/23)

> SOG: 3 vs. Tennessee (11/11/23)

				CAR	EER	<u>STATS</u>						
SEASON	TEAM	GP-GS	Min.	G	Α	Pts	Shot	Shot%	SOG	SOG%	GW	PK-Att
2021-22	XU	20 - 20	1617:47	4	0	8	19	.211	7	.368	2	0 - 0
2022-23	XU	23 - 23	1829:22	3	5	11	32	.094	13	.406	0	0 - 0
2023-24	XU	22 - 22	1748:50	1	3	5	42	.024	19	.452	1	1 - 2
TOTAL FO	R Ark	0 - 0	00:00	0	0	0	0	.000	0	.000	0	0 - 0
ΤΟΤΑ	L	65 - 65	5195:59	8	8	24	93	.086	39	.419	3	1 - 2





GAME-BY-GAME STATS

> Minutes:

Goals:
Assists:
Shots:

> SOG:

CAREER HIGHS

> Minutes: 90, 14 times (2022, 2023)
 > Goals: 1 at Oklahoma (8/25/22)
 > Assists: 2, 2 times
 > Shots: 3 vs. WMU (9/1/22)

> SOG: 3 vs. WMU (9/1/22)

SEASON	TEAM	GP-GS	Min.	G	A	Pts	Shot	Shot%	SOG	SOG%	GW	PK-Att
2022-23	Ark	18 - 17	1243:43	2	4	8	14	.143	7	.500	2	0 - 0
2023-24	Ark	22 - 21	1820:20	0	3	3	11	.000	2	.182	0	0 - 0
ТОТА	L	40 - 38	3064:03	2	7	11	25	.080	9	.360	2	0 - 0



15 SABRINA JONES FR | F | SPRINGFIELD, MO. | KICKAPOO HS

					UAN		DI-GA	ME 2	INIS							
Date	Opponent	SCORE	GP	GS	G	Α	PTS	SH	SH%	SOG	SOG%	GW	PK-ATT	YC	RC	MIN
08/15/2024	John Brown	7-1	*		1	0	2	2	.500	1	.500	0	0-0	0	0	31
Totals		7-1	1	0	1	0	2	2	.500	1	.500	0	0-0	0	0	31

SEASON HIGHS

> Minutes: 31 vs. John Brown (8/15/24)
 > Goals: 1 vs. John Brown (8/15/24)
 > Assists:
 > Shots: 2 vs. John Brown (8/15/24)
 > SO6: 1 vs. John Brown (8/15/24)
 CAREER HIGHS

> Minutes: 78 vs. Grand Canyon (9/17/23)

> Goals: 1, 2 times (2023, 2024)
 > Assists: 2 vs. Ole Miss (10/22/23)
 > Shots: 2, 3 times (2023)
 > SOG: 1, 5 times (2023, 2024)

CAREER STATS

SEASON	TEAM	GP-GS	Min.	G	Α	Pts	Shot	Shot%	SOG	SOG%	GW	PK-Att
2023-24	Ark	21 - 3	666:26	1	2	4	10	.100	5	.500	0	0 - 0
2024-25	Ark	1 - 0	30:26	1	0	2	2	.500	1	.500	0	0 - 0
TOTA	L	22 - 3	696:52	2	2	6	12	.167	6	.500	0	0 - 0



16 AUDREY SHACKELFORD FR | MF | SACRAMENTO, CALIF. | UTAH

		_			GAN	IE-F	BY-GA	ME S1	TATS						
Date	Opponent	SCORE	GP	GS	G	Α	PTS	SH	SH%	SOG	SOG%	GW	PK-ATT	YC RC	MIN
08/15/2024	John Brown	7-1	*		0	0	0	1	.000	0	.000	0	0-0	0 0	27
Totals		7-1	1	0	0	0	0	1	.000	0	.000	0	0-0	0 0	27

> Minutes: 26 vs. John Brown (8/15/24) > Goals: > Assists: > Shots: 1 vs. John Brown (8/15/24) > SOG:

CAREER HIGHS

> Minutes: 26 vs. John Brown (8/15/24)

> Goals:

> Assists:

> Shots: 1 vs. John Brown (8/15/24)

> SOG:

SEASON	TEAM	GP-GS	Min.	G	Α	Pts	Shot	Shot%	SOG	SOG%	GW	PK-Att
2024-25	Ark	1 - 0	26:36	0	0	0	1	.000	0	.000	0	0 - 0
ΤΟΤΑ	L	1 - 0	26:36	0	0	0	1	.000	0	.000	0	0 - 0





GAME-BY-GAME STATS

SO | D | PLANO, TEXAS | PLANO WEST HS

SCORE GP GS G A PTS SH SH% SOG SOG% GW PK-ATT YC RC MIN

0

0

.000

.000

0

0 0-0

0-0

0 0

0 0 69

69

GAME-BY-GAME STATS

2

1 .000

2 1 .000

* * 0 2

1 1 0 2

SEASON HIGHS
> Minutes:
> Goals:
> Assists:
> Shots:
> SoG:
CADEED HIGHS

CAREER HIGHS > Minutes: 81 at Clemson (9/7/23)

> Goals: 1, 2 times (2023)
> Assists: 1, 2 times (2023)
> Shots: 4 vs. Mississippi State (10/26/23)

> SOG: 2 at Texas A&M (9/24/23)

CAREER STATS

	-											
SEASON	TEAM	GP-GS	Min.	G	Α	Pts	Shot	Shot%	SOG	SOG%	GW	PK-Att
2023-24	Ark	22 - 16	1107:04	2	3	7	26	.077	11	.423	1	0 - 0
TOTA	L.	22 - 16	1107:04	2	3	7	26	.077	11	.423	1	0 - 0

7-1

7-1



18

Date

Totals

08/15/2024

Opponent

John Brown

SEASON HIGHS

> Minutes: 68 vs. John Brown (8/15/24)
 > Goals:
 > Assists: 2 vs. John Brown (8/15/24)
 > Shots: 1 vs. John Brown (8/15/24)
 > SOG:

CAREER HIGHS

> Minutes: 90 vs. Mississippi State (10/26/23)
 > Goals: 1 vs Alabama (9/21/23)
 > Assists: 2 vs. John Brown (8/15/24)
 > Shots: 2, 2 times (2023)
 > SOG: 2 vs Alabama (9/21/23)

SEASON	TEAM	GP-GS	Min.	G	Α	Pts	Shot	Shot%	SOG	SOG%	GW	PK-Att
2023-24	Ark	22 - 18	1319:08	1	3	5	16	.063	5	.313	0	0 - 0
2024-25	Ark	1 - 1	68:20	0	2	2	1	.000	0	.000	0	0 - 0
ΤΟΤΑ	L	23 - 19	1387:28	1	5	7	17	.059	5	.294	0	0 - 0



9 FR | MF | HIGHLANDS RANCH, COLO. | MTN VISTA HS

					GAN	1-1	3Y-6A	MF 2	IAI 2							
Date	Opponent	SCORE	GP	GS	G	A	PTS	SH	SH%	SOG	SOG%	GW	PK-ATT	YC	RC	MIN
08/15/2024	John Brown	7-1	*		0	0	0	1	.000	0	.000	0	0-0	0	0	24
Totals		7-1	1	0	0	0	0	1	.000	0	.000	0	0-0	0	0	24

> Minutes: 23 vs. John Brown (8/15/24) > Goals: > Assists: > Shots: 1 vs. John Brown (8/15/24)

> SOG:

CAREER HIGHS > Minutes: 23 vs. John Brown (8/15/24)

> Goals:

> Assists:

Shots: 1 vs. John Brown (8/15/24)

> SOG:

> \$06:

CAREER STATS

SEASON	TEAM	GP-GS	Min.	G	Α	Pts	Shot	Shot%	SOG	SOG%	GW	PK-Att
2024-25	Ark	1 - 0	23:02	0	0	0	1	.000	0	.000	0	0 - 0
ΤΟΤΑ	L	1 - 0	23:02	0	0	0	1	.000	0	.000	0	0 - 0



I

SEASON HIGHS

> Minutes: 77 vs. John Brown (8/15/24)
 > Goals:

> Assists:

> Shots:

> SOG:

CAREER HIGHS

TOTAL

59 - 59

4562:40

> Minutes: 90, 17 times
> Goals: 1, 6 times
> Assists: 3, 2 times

> Assists: 3, 2 times
> Shots: 5, 2 times

SOG: 4 vs. Montana (9/5/21)

)													
					CAF	EER S	STATS						
	SEASON	TEAM	GP-GS	Min.	G	Α	Pts	Shot	Shot%	SOG	SOG%	GW	PK-Att
	2021-22	Gonz	20 - 20	1360:43	4	7	15	43	.093	23	.535	1	0 - 0
	2022-23	Gonz	18 - 18	1510:04	1	3	5	18	.056	13	.722	0	0 - 0
	2023-24	Gonz	20 - 20	1615:05	1	12	14	18	.056	9	.500	0	0 - 0
	2024-25	Ark	1 - 1	76:48	0	0	0	0	.000	0	.000	0	0 - 0
	TOTAL FO	OR Ark	1 - 1	76:48	0	0	0	0	.000	0	.000	0	0 - 0

6 22 34

79

.076

45

.570

1

0 - 0



					UAN		DI-OA	MES	IAIS							
Date	Opponent	SCORE	GP	GS	G	A	PTS	SH	SH%	SOG	SOG%	GW	PK-ATT	YC	RC	MIN
08/15/2024	John Brown	7-1	*	*	0	0	0	0	.000	0	.000	0	0-0	0	0	77
Totals		7-1	1	1	0	0	0	0	.000	0	.000	0	0-0	0	0	77



21 GR | F | SAINT PETERS, MO. | FT. ZUMWALT HS CAME DV CAME STATS

					GAN	15-1	SY-GA	MF 2	IAIS							
Date	Opponent	SCORE	GP	GS	G	Α	PTS	SH	SH%	SOG	SOG%	GW	PK-ATT	YC	RC	MIN
08/15/2024	John Brown	7-1	*	*	2	2	6	6	.333	4	.667	1	0-0	0	0	63
Totals		7-1	1	1	2	2	6	6	.333	4	.667	1	0-0	0	0	63

SEASON HIGHS

> Minutes: 62 vs. John Brown (8/15/24) > Goals: 2 vs. John Brown (8/15/24) > Assists: 2 vs. John Brown (8/15/24) > Shots: 6 vs. John Brown (8/15/24) > SOG: 4 vs. John Brown (8/15/24) **CAREER HIGHS**

> Minutes: 110 vs. Memphis (11/20/22)

> Goals: 2, 2 times (2022, 2024) > Assists: 3, 2 times (2021, 2022) > Shots: 6, 3 times > SOG: 6 at Grand Canyon (9/11/22)

				CA	REER	<u>STATS</u>						
SEASON	TEAM	GP-GS	Min.	G	Α	Pts	Shot	Shot%	SOG	SOG%	GW	PK-Att
2020-21	Ark	16 - 15	1087:51	4	3	11	35	.114	16	.457	2	0 - 0
2021-22	Ark	21 - 9	930:56	5	6	16	32	.156	17	.531	0	0 - 0
2022-23	Ark	22 - 22	1584:34	9	12	30	59	.153	37	.627	2	0 - 0
2023-24	Ark	22 - 22	1559:03	8	5	21	57	.140	25	.439	3	1 - 1
2024-25	Ark	1 - 1	62:20	2	2	6	6	.333	4	.667	1	0 - 0
TOTA	L	82 - 69	5224:43	28	28	84	189	.148	99	.524	8	1 - 1



22

SEASON HIGHS

> Minutes: 59 vs. John Brown (8/15/24) > Goals: > Assists: 1 vs. John Brown (8/15/24) > Shots: 2 vs. John Brown (8/15/24) > SOG: 1 vs. John Brown (8/15/24)

CAREER HIGHS

> Minutes: 73 vs. Ohio State (11/18/22) > Goals: 1, 3 times > Assists: 1, 3 times > Shots: 4 vs. WMU (9/1/22) > SOG: 2 vs. WMU (9/1/22)

JR | F | DES MOINES, IOWA | CARLISLE HS

					GAN	E-I	3Y-GA	ME S1	TATS							
Date	Opponent	SCORE	GP	GS	G	Α	PTS	SH	SH%	SOG	SOG%	GW	PK-ATT	YC	RC	MIN
08/15/2024	John Brown	7-1	*	*	0	1	1	2	.000	1	.500	0	0-0	0	0	60
Totals		7-1	1	1	0	1	1	2	.000	1	.500	0	0-0	0	0	60

					C	AREE	R STAT	S					
Γ	SEASON	TEAM	GP-GS	Min.	G	Α	Pts	Shot	Shot%	SOG	SOG%	GW	PK-Att
ŀ	2022-23	Ark	22 - 5	777:13	2	2	6	14	.143	5	.357	1	0 - 0
	2023-24	Ark	20 - 3	557:32	2	0	4	10	.200	4	.400	1	0 - 0
	2024-25	Ark	1 - 1	59:34	0	1	1	2	.000	1	.500	0	0 - 0
	ΤΟΤΑ	L	43 - 9	1394:20	4	3	11	26	.154	10	.385	2	0 - 0



23 JR | D | MURFREESBORO, TENN. | OAKLAND HS

	GAME-BY-GAME STATS															
Date	Opponent	SCORE	GP	GS	G	A	PTS	SH	SH%	SOG	SOG%	GW	PK-ATT	YC	RC	MIN
08/15/2024	John Brown	7-1	*	*	0	0	0	0	.000	0	.000	0	0-0	0	0	90
Totals		7-1	1	1	0	0	0	0	.000	0	.000	0	0-0	0	0	90

SEASON HIGHS

> Minutes: 90 vs. John Brown (8/15/24) > Goals:

> Assists:

> Shots:

> SOG:

CAREER HIGHS

> Minutes: 110, 2 times (2022)

> Goals:

> Assists:

> Shots: 1, 6 times (2022, 2023) > SOG:

CA	D	П	1		٩ī	٢٨	T٢
6A	III.	L	- 1	۱,	3	H	IЭ

SEASON	TEAM	GP-GS	Min.	G	Α	Pts	Shot	Shot%	SOG	SOG%	GW	PK-Att
2022-23	Ark	22 - 21	1877:56	0	0	0	4	.000	0	.000	0	0 - 0
2023-24	Ark	20 - 12	1257:27	0	0	0	2	.000	0	.000	0	0 - 0
2024-25	Ark	1 - 1	90:00	0	0	0	0	.000	0	.000	0	0 - 0
TOTA	L	43 - 34	3225:23	0	0	0	6	.000	0	.000	0	0 - 0



24

> Minutes	: 13	VS.	John	Brown	(8)	15/24
-----------	------	-----	------	-------	-----	-------

> Goals:

> Assists:

> Shots: > SOG:

CAREER HIGHS

> Minutes: 77 at Saint Louis (8/18/22) > Goals: 2 vs. Lamar (9/12/21) > Assists: 2 vs. Auburn (11/4/21) > Shots: 5 vs. Lamar (9/12/21) > SOG: 4 vs. Lamar (9/12/21)

	SEASON TEAM GP-GS Min. G A Pts Shot Shot% SOG SOG% GW PK-Att 2021-22 Ark 18-0 305:36 4 2 10 12 .333 7 .583 0 0-0 2022-23 Ark 1-1 77:02 0 0 0 0 .000 0 .000 0 0-0 2023-24 Ark 15-1 349:08 0 0 0 9 .0000 3 .333 0 0-0 2024-25 Ark 1-0 13:12 0 0 0 .000 0 .000 0 0-0 TOTA 35-2 744:57 4 2 10 21 190 10 476 0 0-0												
Γ	SEASON	TEAM	GP-GS	Min.	G	Α	Pts	Shot	Shot%	SOG	SOG%	GW	PK-Att
Γ	2021-22	Ark	18 - 0	305:36	4	2	10	12	.333	7	.583	0	0 - 0
	2022-23	Ark	1 - 1	77:02	0	0	0	0	.000	0	.000	0	0 - 0
	2023-24	Ark	15 - 1	349:08	0	0	0	9	.000	3	.333	0	0 - 0
	2024-25	Ark	1 - 0	13:12	0	0	0	0	.000	0	.000	0	0 - 0
	ΤΟΤΑ	L	35 - 2	744:57	4	2	10	21	.190	10	.476	0	0 - 0

	V	N	1	ſCŀ	
SR I	D/MF	JENK	S, OKL	A. JE	NKS HS

					GAN	E-I	BY-GA	ME S1	TATS							
Date	Opponent	SCORE	GP	GS	G	A	PTS	SH	SH%	SOG	SOG%	GW	PK-ATT	YC	RC	MIN
08/15/2024	John Brown	7-1	*		0	0	0	0	.000	0	.000	0	0-0	0	0	14
Totals		7-1	1	0	0	0	0	0	.000	0	.000	0	0-0	0	0	14



> Minutes: > Goals: > Assists: > Shots: > Soo: CAREER HIGHS > Minutes: > Goals: > Assists:

> Shots:

> SOG:

CAREER STATS

FR | F | NORCROSS, GA. | NORCROSS HS

FR | D/MF | O'FALLON, MO. | FT ZUMWALT SOUTH HS

SCORE GP GS G A PTS SH SH% SOG SOG% GW PK-ATT YC RC MIN

0

0

.000

.000

0 0-0

0 0-0

0 0

0 0 61

61

GAME-BY-GAME STATS

 *
 *
 0
 0
 0
 1
 .000

 1
 1
 0
 0
 0
 1
 .000

GAME-BY-GAME STATS



2

Date

Totals

08/15/2024

6

Opponent

John Brown

SEASON HIGHS > Minutes: 60 vs. John Brown (8/15/24) > Goals:

> Assists:

> Shots: 1 vs. John Brown (8/15/24)
> SOG:

CAREER HIGHS

> Minutes: 60 vs. John Brown (8/15/24)

> Goals: > Assists:

> Shots: 1 vs. John Brown (8/15/24)

> SOG:

CAREER STATS

7-1

7-1

SEASON			Min.	G	Α	Pts	Shot	Shot%	SOG	SOG%	GW	PK-Att
2024-25	2024-25 Ark 2		60:01	0	0	0	1	.000	0	.000	0	0 - 0
TOTAL		1 - 1	60:01	0	0	0	1	.000	0	.000	0	0 - 0

-- - - --- -



> Minutes: > Goals: > Assists: > Shots: > SOG: CAREER HIGHS > Minutes: > Goals: > Assists:

> Shots: > SOG:

/ 300.

CAREER STATS

JE

 $\left[\Lambda
ight]$


EE A

GAME-BY-GAME STATS

JR | D | PASSAGEFORT, JAMAICA | DAYTONA STATE

U'

2







> Shots:

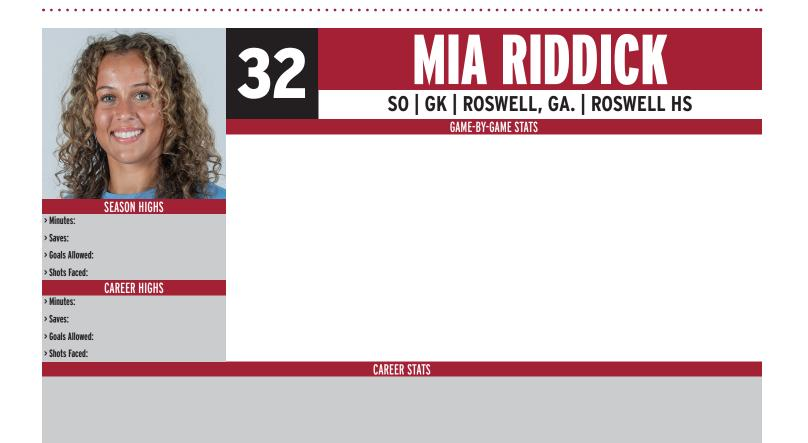
> SOG:

CAREER STATS

AH SPA

SO | D | DRIPPING SPRINGS, TEXAS | DRIPPING SPRINGS HS

GAME-BY-GAME STATS





33 SR | F | ESCONDIDO, CALIF. | CATHEDRAL CATHOLIC HS

					GAN	/IE-I	BY-GA	MF 2	IAIS							
Date	Opponent	SCORE	GP	GS	G	A	PTS	SH	SH%	SOG	SOG%	GW	PK-ATT	YC	RC	MIN
08/15/2024	John Brown	7-1	*		0	0	0	2	.000	2	1.000	0	0-0	0	0	24
Totals		7-1	1	0	0	0	0	2	.000	2	1.000	0	0-0	0	0	24

SEASON HIGHS > Minutes: 23 vs. John Brown (8/15/24)

> Goals: > Assists: > Shots: 2 vs. John Brown (8/15/24) > SOG: 2 vs. John Brown (8/15/24)

CAREER HIGHS

> Minutes: 76 vs. Alabama (10/7/21)
 > Goals: 1, 6 times (2021, 2023)
 > Assists: 2 vs. Notre Dame (11/21/21)
 > Shots: 6 vs. Ole Miss (9/26/21)
 > SOG: 3, 2 times (2021, 2023)

				CA	REE	<u>r stats</u>						
SEASON	TEAM	GP-GS	Min.	G	Α	Pts	Shot	Shot%	SOG	SOG%	GW	PK-Att
2021-22	Ark	24 - 8	990:24	1	7	9	44	.023	14	.318	0	0 - 0
2022-23	Ark	15 - 4	373:27	0	1	1	8	.000	2	.250	0	0 - 0
2023-24	Ark	22 - 11	871:21	6	1	13	24	.250	15	.625	1	0 - 0
2024-25	Ark	1 - 0	23:02	0	0	0	2	.000	2	1.000	0	0 - 0
тоти	AL	62 - 23	2258:14	7	9	23	78	.090	33	.423	1	0 - 0

.



SEASON HIGHS

> Minutes: 32 vs. John Brown (8/15/24)

> Goals:> Assists: 1 vs. John Brown (8/15/24)

> Shots:

> SOG:

CAREER HIGHS

> Minutes: 56 vs. Arkansas State (8/28/22)

> Goals:

> Assists: 1, 2 times

> Shots: 3, 2 times (2022)

> SOG: 1, 5 times (2022, 2023)

36	TAYLOR BERMAN
	JR F OVERLAND PARK, KAN. BLUE VALLEY WEST

	GAME-BY-GAME STATS															
Date	Opponent	SCORE	GP	GS	G	A	PTS	SH	SH%	SOG	SOG%	GW	PK-ATT	YC	RC	MIN
08/15/2024	John Brown	7-1	*		0	1	1	0	.000	0	.000	0	0-0	0	0	32
Totals		7-1	1	0	0	1	1	0	.000	0	.000	0	0-0	0	0	32

CAREER STATS														
SEASON	TEAM	GP-GS	Min.	G	A	Pts	Shot	Shot%	SOG	SOG%	GW	PK-Att		
2022-23	Ark	22 - 2	617:48	0	1	1	15	.000	5	.333	0	0 - 0		
2023-24	Ark	13 - 0	233:12	0	0	0	5	.000	2	.400	0	0 - 0		
2024-25	Ark	1 - 0	31:30	0	1	1	0	.000	0	.000	0	0 - 0		
TOTAL		36 - 2	882:30	0	2	2	20	.000	7	.350	0	0 - 0		



2	TAYLOR TOMMACK
	SO D SAN ANTONIO, TEXAS TOM C CLARK HS
	GAME-BY-GAME STATS

SCORE GP GS G A PTS SH SH% SOG SOG% GW PK-ATT YC RC MIN

0

0

.000

.000

0 0-0

0 0-0 0 0 12

0 0 12

FR | F | EULESS, TEXAS | TRINITY HS

.000

GAME-BY-GAME STATS

* 0 0 0 1

1 0 0 0 0 1 .000

SEASON HIGHS	
Minutes:	
Goals:	
Assists:	
Shots:	
SOG:	
CAREER HIGHS	
Minutes: 11 at Oklahoma (8/25/22)	

> > Goals:

>

> Assists:

> Shots:

> SOG:

CAREER STATS

SEASON	TEAM	GP-GS	Min.	G	Α	Pts	Shot	Shot%	SOG	SOG%	GW	PK-Att
2022-23	Ark	4 - 0	36:23	0	0	0	0	.000	0	.000	0	0 - 0
TOTA	L	4 - 0	36:23	0	0	0	0	.000	0	.000	0	0 - 0



Date

Totals

Opponent

08/15/2024 John Brown

SEASON HIGHS

> Minutes: 12 vs. John Brown (8/15/24) > Goals: > Assists: > Shots: 1 vs. John Brown (8/15/24) > SOG:

CAREER HIGHS

> Minutes: 44 vs. Arkansas State (8/17/23) > Goals: 1 vs. Oregon (8/24/23) > Assists: 1 vs. Milwaukee (8/31/23) > Shots: 2 vs. Arkansas State (8/17/23) > SOG: 1, 3 times

CAREER STATS

7-1

7-1

SEASON	TEAM	GP-GS	Min.	G	Α	Pts	Shot	Shot%	SOG	SOG%	GW	PK-Att
2023-24	Ark	8 - 0	155:44	1	1	3	4	.250	3	.750	0	0 - 0
2024-25	Ark	1 - 0	11:35	0	0	0	1	.000	0	.000	0	0 - 0
ΤΟΤΑ	L	9 - 0	167:19	1	1	3	5	.200	3	.600	0	0 - 0



•

ZOE SUSI SO | MF | WILKESBORO, N.C. | WILKES CENTRAL HS

	GAME-BY-GAME STATS															
Date	Opponent	SCORE	GP	GS	G	A	PTS	SH	SH%	SOG	SOG%	GW	PK-ATT	YC	RC	MIN
08/15/2024	John Brown	7-1	*		1	2	4	3	.333	1	.333	0	0-0	0	0	42
Totals		7-1	1	0	1	2	4	3	.333	1	.333	0	0-0	0	0	42

SEASON HIGHS

> Minutes: 41 vs. John Brown (8/15/24)
 > Goals: 1 vs. John Brown (8/15/24)
 > Assists: 2 vs. John Brown (8/15/24)
 > Shots: 3 vs. John Brown (8/15/24)
 > SOG: 1 vs. John Brown (8/15/24)
 CAREER HIGHS

> Minutes: 68 vs. Vanderbilt (11/1/22)
 > Goals: 1, 3 times (2022, 2024)
 > Assists: 2 vs. John Brown (8/15/24)

Shots: 2 vs. Ohio State (11/18/22)
 SOG: 3 vs. Missouri State (11/11/22)

CAREER STATS

	SEASON	TEAM	GP-GS	Min.	G	A	Pts	Shot	Shot%	SOG	SOG%	GW	PK-Att
Γ	2022-23	Ark	18 - 7	646:53	2	1	5	15	.133	8	.533	0	0 - 0
	2024-25	Ark	1 - 0	41:03	1	2	4	3	.333	1	.333	0	0 - 0
Γ	ΤΟΤΑ	L	19 - 7	687:56	3	3	9	18	.167	9	.500	0	0 - 0

. . . .

2024 Razorback Soccer Photo Roster

