ARKANSAS soccer

Sunday, August 25 • 1 p.m. CT • SEC Network+ • Razorback Field (1,500) • Fayetteville, Ark.

Info

E

SEC Network+

Brett Dolan, Play-By-Play Kelly Hellbusch, Analyst

Live Stats arkansas.statbroadcast.com

2024 Schedule (1-0-1, 0-0-0 SEC)

AUGUST

Kansas (Exh)	W, 5-1
Kansas State	W, 6-1
Seminole State (Exh)	W, 9-0
John Brown	W, 7-1
at #8 Michigan State	T, 2-2
Northwestern State	1:00 p.m.
Gonzaga	7:00 p.m.
	Seminole State (Exh) John Brown at #8 Michigan State Northwestern State

SEPTEMBER

1	Western Kentucky	1:00 p.m.
7	BYU	6:30 p.m.
19	LSU*	6:30 p.m.
22	Missouri*	1:00 p.m.
26	at Vanderbilt*	7:00 p.m.
29	South Carolina*	1:00 p.m.
OC1		

OCTOBER

4	at Mississippi State*	6:00 p.m.
10	Tennessee*	6:30 p.m.
13	at Oklahoma*	2:00 p.m.
18	at Texas*	6:30 p.m.
22	Texas A&M*	6:30 p.m.
31	at Ole Miss*	6:30 p.m.

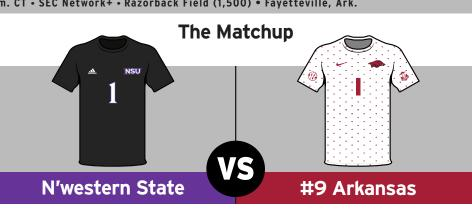
All times Central; Home games in **BOLD** * - SEC Game

Last Match's Starting XI

Thursday, 8/22 vs. Michigan State - T, 2-2

3-4-3

Pos	#	Name	Note
GK	2	Smith	6 saves in first collegiate start
D	14	Malham	81 mins in first appearance in 2024
D	23	Riley	Played full 90
D	18	Wren	Played 70 minutes
MF	26	Brownlee	Career-high 90 minutes
MF	20	Oyler	1 shot in 73 minutes
MF	3	Dulaney	Assisted in Susi's goal
MF	99	Susi	2nd goal in as many matches
F	7	Schultz	Played 31 minutes
F	21	Tankersley	1 shot in 90 minutes
F	11	Doyle	2nd goal in as many matches



Record: 0-2-0 (0-0-0 SLC) Head Coach: Ian Brophy Overall Record: 19-17-3 Record at N'western State: 6-12-3 Rankings: USC: NR TDS: NR RPI: -- KPI: -- Record: 1-0-1 (0-0-0 SEC) Head Coach: Colby Hale Overall Record: 159-78-27 Record at Arkansas: Same Rankings: USC: 9 TDS: 14 RPI: -- KPI: --

By The Numbers									
	0	7	6	1	3	16	18		
							\\$		
1	GOALS FOR	GOALS Against	SHOTS	SOG	CORNER KICKS	FOULS	SAVES		
E.	8	\\$	\\$	\\$	\\$	\\$			
	9	3	49	23	20	37	7		
			Game	Notes	•		-		

Inside the Series

> Arkansas and Northwestern State are meeting for the second time. The teams last met in the first round of the NCAA Tournament in 2021. The Hogs, a 2-seed, won the match 5-1

- > Arkansas' All-Time Record Against: 1-0-0
- > In Fayetteville: 1-0-0
- > In East Lansing: 0-0-0
- > Neutral: 0-0-0

Home Field Advantage

- Arkansas unbeaten in 32 of the last 33 matches at Razorback Field, dating back to 2021.
 - > The Hogs have gone 30-1-2 at Razorback Field since beating No. 25 BYU on Aug. 30, 2021.
 - > The lone loss came on Nov. 17 against Pittsburgh in the NCAA Tournament second round.
 - > The Razorbacks have outscored opponents 105-24 during this stretch.
 - > Since 2021, Razorback Field has seen six top 10 crowds, including the largest (3,660) against No. 9 Alabama on Sep tember 21, 2023.
- Dating back to 2016, Arkansas is 67-10-4 at Razorback Field.
 - > 10 of the 67 wins have come against ranked teams, including No. 1 North Carolina in 2019.

Road Hogs

- Since 2019, the Hogs are 22-10-6 on the road and have beaten four ranked teams. Arkansas is 4-6-3 in ranked road match es since 2019.
 - > Ranked road wins since 2019:
 - > 2019 #22 Baylor, #18 Texas A&M
 - > 2021 #19 Auburn
 - > 2022 #8 South Carolina
- Hogs are Goals

• Since 2019, Arkansas has netted the most goals in the SEC with 288.

4x SEC CHAMPS (2019, 2020, 2021, 2023) • 10 NCAA TOURNAMENT APPEARANCES • 3 SWEET SIXTEENS • 2 ELITE EIGHTS

Quick Facts

GENERAL INFORMATION

Location	Fayetteville, Arkansas
Founded	
Enrollment	
Nickname	Razorbacks
School Colors	Cardinal (PMS 202) and White
Conference	Southeastern
Stadium (Capacity)	Razorback Field (1,500)
System PresidentDr.	Donald R. Bobbitt (Arkansas, 1980)
Chancellor	Dr. Charles Robinson (Houston)
Athletic DirectorHunter	Yurachek (Guilford College, 1990)
SWA	Derita Dawkins (James Madison)
Faculty Athletic Rep	Dr. Paul Adams (LSU)
Sport Administrator	Kat Devenport (Arkansas, 2010)
Athletics Website	ArkansasRazorbacks.com
Ticket Office Phone	1-800-982-HOGS
Athletic Department Phone	e (479) 575-6533

TEAM INFORMATION

Starters Returning/Lost	5/6
2023 Overall Record	15-5-2
2023 Conference Record/Finish	

PROGRAM HISTORY

All-Time Record	
All-Time SEC Record	121-188-24
SEC Championships	2019, 2020, 2021, 2023
NCAA Tournament Appearances	10 ('13, '14, '16-'23)
NCAA Tournament Record	
SEC Tournament Appearances	
SEC Tournament Record	

COACHING/SUPPORT STAFF

Head Coach	Colby Hale (Oral Roberts, '97)
Career Record	
Record at Arkansas	Same
Assoc. Head Coach	Sammy Scofield (Notre Dame)
Assoc. Head Coach	Jon Harvey (North Georgia)
Assistant Coach	Sandy Davison (Ashford)
Director of Operations	Hank Skolnick (Oklahoma)
Athletic Trainer	Dawn Didier (LSU)
Strength & Conditioning	Zane Whobrey (Oklahoma)
Video Analyst	Paul Kimbrough
Nutritionist	Ben Tarnowski (North Dakota)

COMMUNICATIONS

Communications A	sst./Soccer:	Fuller Birch
Cell Phone:		(501) 765-4946
Office Phone:		(479) 575-2752
Office Fax:		(479) 575-7481
Office E-mail:		fdbirch@uark.edu
Athletics Website:.	Ark	ansasRazorbacks.com
Mailing Address:	P.O. Box 7777,	Fayetteville, AR 72702
Shinning Address:	350 N Razorback Ro	1 Favetteville AR 72701



> Tennessee sits at second with 198 and Alabama comes in third with 199.

In DI. Arkansas ranks first, in front of Stanford (286) and North Carolina (275).

New Faces

- The 2024 squad has 11 new faces, including 6 freshmen and 5 transfers Kate Doyle (Gonzaga), Jordan Hall (Arizona), Kelsey Oyler (Gonzaga), Ella Rogers (Xavier), and Audrey Shackelford (Utah).
 - > 3 of the 6 freshmen joined the program in the spring. Lily Boydstun, Jailyn Brownlee and Kyndal Ewertz joined in the fall
 - > Click here for more info on the 2024 freshmen class.

Road Hogs

• Since 2019, the Hogs are 22-10-6 on the road and have beaten four ranked teams. Arkansas is 4-6-3 in ranked road match es since 2019.

> Ranked road wins since 2019.

> 2019 - #22 Baylor, #18 Texas A&M

- > 2021 #19 Auburn
- > 2022 #8 South Carolina

#ProHogs

- The Hogs currently have five former players in the professional ranks.
 - > Katie Lund NWSL Racing Louisville FC
 - > Parker Goins NWSL Racing Louisville FC
 - > Taylor Malham...... NWSL Chicago Red Stars
 - > Bea Franklin..... NWSL Chicago Red Stars
 - > Taylor Beitz Division 1 Féminine Lille OSC

It Could Be Anybody

- Arkansas has had 6 different players score its 9 goals
 - > Of the 9, two have come off the bench and scored.
 - > During the three exhibitions, the Hogs combined for 20 goals in three matches. 15 different players scored with Ava Tankersley leading the way with three.

The Tank is Rolling

- Forward Ava Tankersley opened up her final season with a 6-point performance (2g, 2a) against John Brown
 - > The reigning SEC Forward of the Year has put up a total of 5 goals in four matches (including exhibitions) > Tankersley inching closer to 100 career points. She currently sits at 84 with 28 goals and 28 assists, No. 7 on the program's all-time points list.

Pon de Replav

· For the first time in the history of Razorback Field and the SEC, a permanent replay system is in place for soccer using Sony Hawkeye technology.

· Reviewable plays (via NCAA Soccer Rulebook):

- > Determining whether the entire ball passed over the goal line, which includes end of period timing issues
- > Identifying players for disciplinary matters
- > Determining whether a fight occurred and identifying all participants
- > Determining whether violent behavior I or II occurred and identifying all participants
- > Correcting timing errors
- >Determining if a direct free kick foul called against the defendingteam took place in the penalty area
- > Determining if an offense punishable by a penalty kick has occurred
- > Determining whether a straight red card (not a second caution) should have been issued (the referee can upgrade the call to a straight red card or downgrade it to a yellow card or a free kick

> Determining the proper punishment in cases of stopping a promising attack or denying an obvious goal scoring opportunity (the referee can examine the validity of the decision to call a foul or not and whether the play meets the criteria for denial of an obvious goal scoring opportunity or stopping a promising attack)

> Determining whether a goal should have been disallowed for an offside offense. This includes plays where the call on the field resulted in an offside call or a goal being awarded.

Note: If the referee has blown the whistle for an offside offense before the ball enters the goal, the play is then not reviewable.

Academic Majors

1	00	Peyton WhippleHuman Nutrition & Dietetics
1	1	Emma Parker Recreation & Sport Management
1	2	Keegan Smith Recreation & Sport Management
-	3	Kiley Dulaney Psychology
1	4	Jordan HallOperations Management
1	5	Bella Field Recreation & Sport Management
1	6	Cora Hair Food, Nutrition & Health
-	7	Macy SchultzCommunication
	8	Kate CarterMarketing
	9	Audrey King Recreation & Sport Management
1	10	Anaiyah RobinsonSociology & Criminology
1	11	Kate DoyleOperations Management
1	12	Ella Rogers Interdisciplinary Studies
1	14	Makenzie Malham Recreation & Sport Management
1	15	Sabrina Jones Pre-Business
	16	Audrey ShackelfordCommunication
-	17	Kennedy BallFood, Nutrition & Health
	18	Avery WrenFinance
-	19	Lily Boydstun
ł	20	Kelsey Oyler Exercise
1	20	
-	21	Ava TankersleyOperations Management
	22	Ainsley Erzen Political Science
-	23	Ella Riley Marketing
	24	Van FitchCommunication
-	25	Morgan HippeliAdvertising & Public Relations
1	26	Jailyn BrownleeBiology
1	27	Dejionee Anderson Economics
1	28	Kyndal EwertzBiology
1	31	Taliyah Spain Recreation & Sport Management
1	32	Mia RiddickPre-Dental
1	33	Sophia AragonAdvertising & Public Relations
	36	Taylor Berman Recreation & Sport Management
	36 42	Taylor Tommack Marketing
	36 42 92	
	36 42 92 99	Taylor Tommack Marketing
	36 42 92 99	Taylor TommackMarketing Emma JohnsCriminology
		Taylor TommackMarketing Emma JohnsCriminology

Last Meeting's Box Score



Official Soccer Box Score - Final

Northwestern St. vs Arkansas

11/12/21 Razorback Field, Fayetteville

Match Time: 7:30 PM Match Duration: 02:07 Attendance: 1097

2021-22 Division I NCAA Women's Soccer Tournament First Round

Officials: Jose Lara-Mancia, Matt Trotter, Velimir Stefanovic, Daniel Ortega

Northwestern St. (11-6-4) vs. Arkansas (17-4-0) Date: 11/13/21 • Attendance: 1097

Northwestern St.

Pos ##		Player	Sh	SO	G	Α	Fo	Min
gk	1	Acelya Aydogmus	-	-	-	-	-	90
def	4	Nicole Henry	-	-	-	1	2	90
def	5	Caroline Hilliard	-	-	-	-	2	90
mid	8	Kyle Nolen	-	-	-	-	-	90
fwd	9	Olivia Draguicevich	-	-	-	-	2	88
mid	12	Delaney Wells	-	-	-	-	1	90
def	13	Hallie Field	-	-	-	-	-	90
fwd	14	Jalen Donaldson	-	-	-	-	1	49
def	15	Kalee Williams	-	-	-	-	1	82
mid	17	Samantha Hanking	1	1	-	-	2	65
def	22	Natalee Henry	1	1	1	-	2	72
		Substitutes						
	6	Faith Adams	-	-	-	-	-	3
	7	Rachel Brandt	-	-	-	-	-	8
	11	Kaymi Wheeler	-	-	-	-	-	16
20		Jayme Haynes	-	-	-	-	-	67
		Totals	2	2	1	1	13	

##	Goalkeepers	Dec	Min	GA	Saves
1	Acelya Aydogmus	L	90:00	5	9

Win-Warner, Hannah (17-4-0). Loss-Aydogmus, Acelya (11-6-4).

Shots by period	1	2	Total
Lady Demons	0	2	2
Razorbacks	17	10	27
Corner kicks	1	2	Total
Corner kicks Lady Demons	1 0	2 1	Total 1

Goals by period	1	2	Total
Lady Demons	0	1	1
Razorbacks	4	1	5

Arkansas

Arkansas									
Pos	##	Player	S	h	SO	G	Α	Fo	Min
fwd	3	Kiley Dulaney		1	1	-	1	-	49
mid	8	Bea Franklin		1	-	-	-	2	68
mid	12	Kayla McKeon		1	1	-	-	1	49
fwd	14	Taylor Malham		2	1	1	-	-	23
fwd	16	Anna Podojil		2	2	1	-	-	25
def	20	Emilee Hauser		3	3	1	1	2	47
fwd	22	Parker Goins		-	-	-	2	-	49
def	26	Bryana Hunter		-	-	-	-	-	59
fwd	33	Sophia Aragon		4	-	-	-	1	45
gk	54	Hannah Warner		-	-	-	-	-	74
def	99	Haley VanFossen		2	-	-	-	-	36
		Substitutes							
	2	Ainsley Jeffrey		1	-	-	-	1	19
	4	Brooke Roberts		2	1	-	-	1	40
	7	Caroline Brooks		1	-	-	-	-	58
	18	Reagan Swindall		3	2	-	-	-	54
	21	Ava Tankersley		2	2	1	-	1	48
	24	Van Fitch		1	1	1	-	1	54
	25	Cora Duininck		-	-	-	-	-	63
	27	Kaelee Van Gundy		1	-	-	-	2	42
	30	Payton Woodward		-	-	-	-	-	16
	31	Ava Benedetti		-	-	-	-	2	44
	88	McKenna Saul		-	-	-	-	-	28
		Totals	2	7	14	5	4	14	
##	Goa	lkeepers	Dec		Min	GA	Sa	ves	
54	Han	nah Warner	W	7	'3:35	1		1	
30	Pay	ton Woodward	Ŷ	1	6:25	0		0	

Saves by period	1	2	Total
Lady Demons	4	5	9
Razorbacks	0	1	1
Fouls	1	2	Total
Fouls Lady Demons	1 8	2 5	Total 13

Arkansas Soccer Roster

No.	Name	Pos.	Class	Ht.	Hometown (Previous School)
00	Peyton Whipple	GK	Sr.	5-7	Flower Mound, Texas (Flower Mound HS)
1	Emma Parker	GK	Fr.	6-1	Eureka, Mo. (Eureka HS)
2	Keegan Smith	GK	Fr.	5-11	Bath, N.Y. (Haverling HS)
3	Kiley Dulaney	F	Gr.	5-9	Jacksonville, Ark. (Jacksonville HS)
4	Jordan Hall	F	Gr.	5-9	Dacula, Ga. (Archer HS/Arizona)
5	Bella Field	F	So.	5-10	Leawood, Kan. (Blue Valley West HS)
6	Cora Hair	D	So.	5-10	Broken Arrow, Okla. (Broken Arrow HS)
7	Macy Schultz	F	Gr.	5-11	Tinmath, Colo. (Fossil Ridge HS/Texas Tech)
8	Kate Carter	D	So.	5-6	Bentonville, Ark. (Bentonville West HS)
9	Audrey King	D	So.	5-8	Louisville, Ky. (South Oldham HS)
10	Anaiyah Robinson	F	Fr.	6-1	Cypress, Texas (Bridgeland HS)
11	Kate Doyle	F	Gr.	5-6	Seattle, Wash. (Roosevelt HS/Gonzaga)
12	Ella Rodgers	MF	Sr.	5-8	Granville, Ohio (Granville HS/Xavier)
14	Makenzie Malham	MF	Jr.	5-9	Broken Arrow, Okla. (Union HS)
15	Sabrina Jones	F	So.	5-8	Springfield, Mo. (Kickapoo HS)
16	Audrey Shackelford	MF	Fr.	5-6	Sacramento, Calif. (Rio Americano HS/Utah)
17	Kennedy Ball	MF	So.	5-9	Lookout Mountain, Ga. (Girls Preparatory School)
18	Avery Wren	D	So.	5-6	Plano, Texas (Plano West HS)
19	Lily Boydstun	MF	Fr.	5-7	Highlands Ranch, Colo. (Mountain Vista HS)
20	Kelsey Oyler	D	Sr.	5-7	Meridian, Idaho (Rocky Mountain HS/Gonzaga)
21	Ava Tankersley	F	Gr.	5-11	Saint Peters, Mo. (Ft. Zumwalt HS)
22	Ainsley Erzen	MF	Jr.	5-6	Des Moines, Iowa (Carlisle HS)
23	Ella Riley	D	Jr.	5-8	Murfreesboro, Tenn. (Oakland HS)
24	Van Fitch	MF	Sr.	5-9	Jenks, Okla. (Jenks HS)
25	Morgan Hippeli	F	R-Fr.	5-11	Norcross, Ga. (Norcross HS)
26	Jailyn Brownlee	D/MF	Fr.	5-9	O'Fallon, Mo. (Fort Zumwalt South HS)
27	Dejionee Anderson	D	Jr.	5-9	Passagefort, Jamaica (Excelsior HS/Daytona State)
28	Kyndal Ewertz	F	Fr.	5-9	Wichita, Kan. (Maize South HS)
31	Taliyah Spain	D	So.	5-6	Dripping Springs, Texas (Dripping Springs HS)
32	Mia Riddick	GK	So.	5-10	Roswell, Ga. (Roswell HS)
33	Sophia Aragón	F	Sr.	5-8	Escondido, Calif. (Cathedral Catholic HS)
36	Taylor Berman	F	Jr.	5-9	Overland Park, Kan. (Blue Valley West HS)
42	Taylor Tommack	D	Jr.	5-7	San Antonio, Texas (Tom C. Clark HS)
92	Emma Johns	F	So.	5-8	Euless, Texas (Trinity HS)
99	Zoe Susi	MF	Jr.	5-2	Wilkesboro, N.C. (Wilkes Central HS)

COACHES AND SUPPORT STAFF

Head Coach: Colby Hale, 13th Season Associate Head Coach: Sammy Scofield, 7th Season Associate Head Coach: Jon Harvey, 4th Season Assistant Coach: Sandy Davison, 2nd Season Director of Soccer Operations: Hank Skolnick, 2nd Season Athletic Trainer: Dawn Didier, 16th season

PRONUNCIATION GUIDE

#10 Anaiyah Robinson	uh-nye-uh
#14 Makenzie Malham	MAL (like pal)-umm
#20 Kelsey Oyler	oiler
#22 Ainsley Erzen	ERR-zen
#33 Sophia Aragon	eh-ruh-gone
#42 Taylor Tommack	TOE-mack
#99 Zoe Susi	SUH (like huh)-see

Player Awards			Goal Listi	ng	
Preseason Honors	No		Player	Opp.	Minute
	1. 2.	8/15 8/15	Kiley Dulaney (1) Ava Tankersley (1)	JBU JBU	12' 40'
UNITED SOCCER COACHES PLAYERS TO WATCH • Kelsey OylerDefenders	3.	8/15	Zoe Susi (1)	JBU	45'
TOPDRAWERSOCCER PRESEASON TOP 100	4.	8/15	Kate Doyle (1)	JBU	50'
• Anna PodojilNo. 26	5. 6.	8/15 8/15	Ava Tankersley (2) Macy Schultz (1)	JBU JBU	53' 63'
• Kelsey OylerNo. 32	7.	8/15	Sabrina Jones (1)	JBU	89'
TOPDRAWERSOCCER PRESEASON BEST XI	8.	8/22	Kate Doyle (2)	MSU	23'
• Ava Tankersley Third Team • Kelsey Oyler Third Team	9.	8/22	Zoe Susi (2)	MSU	50'
• Keegan Śmith Freshman Team	-				
SEC PRESEASON WATCH LIST					
Kennedy Ball					
• Bella FieldIst appearance					
Makenzie Malham	-				
Ella Riley Ella Rogers1st appearance Ella Rogers	-				
Macy Schultz Ist appearance	-				
Ava Tankersley2nd appearance					
	-				
	-				
	-				
	-				

				In '	The	A	A S	itai	ndi	na	S
	W-L-T	Pts	Home	Away	W-L-T	Pct.			Neutra	-	SEC FINISHES YEAR-BY-YEAR
Auburn	0-0-0	0	0-0-0	0-0-0	2-0-0	1.000	2-0-0	0-0-0	0-0-0	W2	20231st
Kentucky	0-0-0	0	0-0-0	0-0-0	3-0-0	1.000	3-0-0	0-0-0	0-0-0	W3	20223rd
LSU	0-0-0	0	0-0-0	0-0-0	1-0-0	1.000	0-0-0	1-0-0	0-0-0	W1	2021 1st
Ole Miss	0-0-0	0	0-0-0	0-0-0	2-0-0	1.000	2-0-0	0-0-0	0-0-0	W2	2020-21 1st
Mississippi State	0-0-0	0	0-0-0	0-0-0	3-0-0	1.000	2-0-0	1-0-0	0-0-0	W3	20191st
South Carolina	0-0-0	0	0-0-0	0-0-0	1-0-0	1.000	1-0-0	0-0-0	0-0-0	W1	2018T-4th
Texas	0-0-0	0	0-0-0	0-0-0	3-0-0	1.000	2-0-0	1-0-0	0-0-0	W3	20178th
Arkansas	0-0-0	0	0-0-0	0-0-0	1-0-1	.750	1-0-0	0-0-1	0-0-0	T1	20163rd
Florida	0-0-0	0	0-0-0	0-0-0	1-0-1	.750	1-0-0	0-0-1	0-0-0	T1	201513th
Vanderbilt	0-0-0	0	0-0-0	0-0-0	1-0-1	.750	1-0-0	0-0-1	0-0-0	W1	20149th
Alabama	0-0-0	0	0-0-0	0-0-0	2-1-0	.667	1-0-0	1-1-0	0-0-0	W2	20138th
Oklahoma	0-0-0	0	0-0-0	0-0-0	2-1-0	.667	1-0-0	1-1-0	0-0-0	L1	2012
Tennessee	0-0-0	0	0-0-0	0-0-0	2-1-0	.667	1-0-0	1-1-0	0-0-0	W2	
Texas A&M	0-0-0	0	0-0-0	0-0-0	2-1-0	.667	1-1-0	1-0-0	0-0-0	W1	
Missouri	0-0-0	0	0-0-0	0-0-0	1-1-1	.500	1-1-0	0-0-1	0-0-0	T1	
Georgia	0-0-0	0	0-0-0	0-0-0	0-1-1	.250	0-0-1	0-1-0	0-0-0	L1	

In The Rankings Poll Pre F USC TDS TDS NCAA, RPI n/a n/a

Last Time Arkansas...

Record Rundown

Overall1-0-1
Home1-0-0
Away0-0-1
Neutral0-0-0
SEC
Home
Away0-0-0
Non-Conference1-0-1
Home1-0-0
Away0-0-1
Neutral0-0-0
In overtime0-0-0
vs. ranked opponents0-0-1
vs. unranked opponents
vs. ununked opponents
Shutouts0-0-0
One-goal games0-0-0
Two-goal games
Three-plus goal games1-0-0
Scoring first1-0-0
Opponent scores first
Leading at the half1-0-0
Trailing at the half0-0-0
Tied at half0-0-1
Outshooting opponent1-0-0
Outshot by opponent0-0-1
Same number of shots0-0-0
Taking more corner kicks1-0-0
Allowing more corner kicks
Same number of corner kicks
Making more saves
Allowing more saves1-0-0
Same number of saves0-0-0
Televised games0-0-1
Non-televised games1-0-0
Wearing white kits1-0-0
Wearing red kits0-0-1
Wearing polka dot kits0-0-0
Wearing anthracite kits0-0-0
Sunday0-0-0
Monday0-0-0
Tuesday0-0-0
Wednesday
Thursday
Friday0-0-0
Saturday0-0-0
August 1-0-1
September0-0-0
October0-0-0
November0-0-0

TEAM	
Scored 6-plus goals	7 vs. John Brown (8/15/24)
Scored 5 goals	
Scored 4 goals	
Scored 3 goals	
Scored 2 goals	
Scored 1 goal	
Was shutout	vs. Georgia (11/5/23) (SEC Tournament Finals)
Allowed 5-plus goals	
Allowed 4 goals	vs. #7 Pittsburgh (11/17/23)(NCAA Tournament 2nd Round)
Allowed 3 goals	at #4 North Carolina (9/3/23)
Allowed 2 goals	at #8 Michigan State (8/22/24)
Allowed 1 goal	vs. Georgia (11/5/23) (SEC Tournament Finals)
Shutout an opponent	
Attempted 40-plus shots Attempted 30-plus shots	
Attempted 30-plus shots	
Attempted 20-29 shots	
Attempted 10-19 shots	
Allowed 20-plus shots	· · · · · · · · · · · · · · · · · · ·
Allowed 15-19 shots	······································
Allowed 10-14 shots	
Allowed 5-9 shots	
Allowed 1-4 shots	
Allowed 0 shots	
Won in overtime	
Lost in overtime	
Tied in overtime Had 15-20 corner kicks	
Had 10-14 corner kicks	
Won a penalty kick shootout	
Lost a penalty kick shootout	
. LOSE a penalty KICK SHOOLOUL	

INDIVIDUAL

INDIVIDUAL	
Scored 3 goals in a half	Julie Williford vs. LSU (11/2/01)
Scored 2 goals in a half	Morgan White vs. #9 Alabama (9/21/23)
	Parker Goins vs. Abilene Christian (8/27/17)
Scored 3 goals in a match	.Jessica De Filippo vs. Missouri State (NCAA Tournament 1st Round) (11/11/22)
Scored a goal in the first minute of a match Ava	Tankersley (24 Seconds) vs. Missouri State (NCAA Tourn. 1st Round) (11/11/22)
	N/A
	Ava Tankersley at Oklahoma (8/25/22)
Had 16-20 saves in a match	
Had 10-15 saves in a match	11 by Taylor Beitz at Mississippi State (10/18/18
Recorded a shutout	Phoebe Carver vs. Auburn (SEC Tournament Quarterfinals) (10/31/23)
Had consecutive shutouts	Phoebe Carver against Auburn (10/31/23) and Mississippi State (11/2/23)

Starters Match-by-Match

2024 RECORD: 1-0-1 • HOME: 1-0-0 • AWAY: 0-0-1 • NEUTRAL: 0-0-0 • SEC: 0-0-0

Date	Opponent	GK									
8/15	John Brown	Whipple	Brownlee	Riley	Oyler Wren	Dulaney	Erzen	Doyle	Field	Tankersley	Schultz
8/22	Michigan St.	Smith	Brownlee	Riley	Oyler Wren	Dulaney	Malham	Doyle	Susi	Tankersley	Schultz



PERSONAL Born: Aug. 8, 1976 Alma Mater: Oral Roberts (1997) Wife: Brittany Children: Callen, Charlee, and Samantha Named Head Coach at Arkansas: Dec. 21, 2011

Colby Hale recently completed his 12th season as head soccer coach at the University of Arkansas after being named to the position on Dec. 21, 2011. Hale has compiled a record of 159-78-26 with the Razorbacks. He has led the Razorbacks to four SEC Championships (2019, 2020, 2021, 2023) and has been named SEC Coach of the Year twice (2019, 2020). Arkansas has reached the SEC Tournament final in six-consecutive seasons (2016-21).

Since taking over the program, Hale and the Razorbacks have reached the NCAA Tournament 10 times, the only times the program has ever reached the postseason. He's also overseen 23 all-region players, 32 all-conference selections, seven All-Americans, three Academic All-Americans, one scholar All-American, and 171 Fall SEC Academic Honor Roll selections.

The Hogs added another SEC regular season title to the trophy case in 2023. Led by midfielder Bea Franklin, the Razorbacks won 15 matches and scored 58 goals, good for seventh in the NCAA. After another SEC Tournament finals appearance, Arkansas earned its second No. 2 seed in the NCAA Tournament and hosted three rounds for the third straight season. Franklin racked up numerous awards, including United Soccer Coaches All-American, SEC Midfielder, Student-Athlete and Female Student-Athlete of the Year CSC DI Academic All-American of the Year, First Team All-SEC, and Top Drawer Soccer's Best XI.

The 2022 season was one for the record books as Arkansas reached the Elite Eight again. The squad finished the year ranked inside the top-12 for the fourth straight year (No. 8), one of only three teams to do so. Forward Anna Podojil became the program's all-time goals and points scorer and collected her third United Soccer Coaches All-American honor. The Razorbacks also notched five All-SEC selections. After dropping the opening match to Saint Louis, the Razorbacks rattled off a six-match unbeaten streak before the start of SEC play. In October, then No. 7 Arkansas and No. 2 Alabama played the SEC's first top-10 matchup since 2015, and the Hogs' earned their first top-10 road win in the Hale era at No. 9 South Carolina, November saw Razorback Field host the first three rounds of the NCAA Tournament for the second time in its history. Hale and the Hogs ended the season at 1-seed Florida State in the Elite Eight and finished ranked No. 8 in the final United Soccer Coaches poll.

The Razorbacks repeated in 2021 to win their third-straight SEC regular-season title. Arkansas won a programrecord 19 matches and earned a two-seed in the NCAA Tournament where Hale led the Razorbacks to their first Elite Eight appearance, finishing as No. 7 in the final rankings. The squad led the SEC in goals, goals per game, points, assists, assists per game, and shots, Bryana Hunter was named the program's 13th SEC Scholar-Athlete of the Year, she also garnered Academic All-American honors.

		HALE'	S CARE	ER NUMI	BERS		
Year	School	Record	Pct.	Conf.	Place	SEC Tourn	. NCAA
2012	Arkansas	9-10-1	.475	6-6-1	3rd in West	0-1-0	DNQ
2013	Arkansas	15-8-1	.646	5-6-0	4th in West	1-1-0	2-0-1 (Sweet 16)
2014	Arkansas	9-7-6	.545	4-4-3	4th in West	0-0-1	1-1 (2nd Round)
2015	Arkansas	6-11-1	.361	2-8-1	13th	DNQ	DNQ
2016	Arkansas	18-5-1	.771	8-3-0	3rd	2-1-0 (Final)	1-0-1 (2nd Round)
2017	Arkansas	11-11-2	.500	4-5-1	8th	2-1-1 (Final)	0-1-0 (1st Round)
2018	Arkansas	14-5-4	.696	6-3-1	T-4th	2-0-1 (Final)	1-1-0 (2nd Round)
2019	Arkansas	17-4-2	.783	8-1-1	1st	2-1-0 (Final)	1-1-0 (2nd Round)
2020-21	Arkansas	12-4	.750	7-1-0	T-1st	2-1-0 (Final)	1-1-0 (2nd Round)
2021	Arkansas	19-4-1	.813	9-1-0	1st	2-1-0 (Final)	3-0-1 (Elite 8)
2022	Arkansas	13-4-5	.735	6-2-2	3rd	0-0-1	2-1-1 (Elite 8)
2023	Arkansas	15-4-2	.889	8-1-1	1st	2-1-0 (Final) 1-1-0 (2nd Round)
	Totals	159-78-26	.654	71-41-11		16-8-3	13-7-4

Parker Goins was awarded the program's first SEC Midfielder of the Year, along with a First Team All-American selection. The record-setting team saw six Hogs earn All-SEC honors, and they advanced to their sixth-straight SEC Tournament championship game. For the first time, Razorback Field hosted the first three rounds of the NCAA Tournament and finished No. 5 in the country in attendance.

Hale's teams have shown a postseason prowess as the Razorbacks have been a force in November, especially over the last five seasons. Including reaching the SEC Tournament in nine of the last 10 seasons, Arkansas has reached the SEC Tournament final in seven of the last eight tournaments under Hale: 2016, 2017, 2018, 2019, 2020, 2021 and 2023,

During a challenging season that was split between Fall 2020 and Spring 2021, Hale and the Razorbacks repeated as SEC regular season champions, going 7-1 against conference opponents in the fall. Arkansas was ranked at an all-time high of No. 3 in back-to-back weeks (Oct. 6 -13) and reached its fifth-straight SEC Tournament title game. In the spring, the Razorbacks advanced to just the second Sweet 16 appearance in school history at the NCAA Tournament, Hale also repeated as SEC Coach of the Year while Anna Podojil was named SEC Forward of the Year.

During the 2019 season Hale led the Razorbacks to the program's first conference title, tying a program record with eight SEC wins. Arkansas reached as high as No. 6 in the USC poll, ultimately securing a top-10 finish at the end of the season. In a campaign that saw the Razorbacks knock off top-ranked North Carolina. Hale became the first Arkansas coach to be named SEC Coach of the Year.

In 2018 the Razorbacks recorded their third-straight 10+ win season, going undefeated at Razorback Field with wins over No. 2 Texas A&M and No. 21 Auburn.

The 2017 tournament run might have been the most improbable as the Razorbacks entered the conference tournament as the eight seed, but rolled off wins over nineseed Ole Miss (1-0), oneseed South Carolina (1-0), and fourseed Vanderbilt (1-1, 4-2 on PK's) before bowing out against two-seed Texas A&M (2-1).

Attendance at Razorback Field has also seen an uptick since Hale's arrival in Fayetteville. In 2013, the Hogs averaged 981 per match and totaled 10,786. 10 years later in 2023, Razorback Field ranked No. 5 in the nation in total attendance (25,783) and No. 4 in average attendance (2,344).

Prior to landing the top spot at Arkansas, Hale helped guide multiple programs to success on the field and in the classroom. He moved to Arkansas after nine seasons at the University of Central Florida (UCF), helping the Knights to 130 wins (130-50-22) with six conference championships, seven NCAA Tournament bids and eight wins in the postseason. In seven years at Conference USA, UCF was 56-11-9 with four league titles.

	,			
West Virginia	0-0-1			0-0-1
Western Michigan	1-0-0	1-0-0		
Yale	1-0-0		1-0-0	

1 41 11	10 0			514
HALE AGAIN	IST AL		ONEN	rs
Abile a Obsisting	W-L-T	Home	Away	Neutral
Abilene Christian Alabama	2-0-0 8-2-1	2-0-0 5-1-0	 3-1-1	
Arkansas State	3-0-0	2-0-0	1-0-0	
Auburn	11-4-0	4-1-0	3-3-0	5-0-0
Austin Peay	1-0-0	1-0-0		
Baylor BYU	2-0-0 1-0-1	1-0-0 1-0-0	1-0-0 0-0-1	0-0-0
Clemson	0-1-1		0-0-1	0-0-0
Duke	1-2-1	1-0-0	0-2-1	
Duquesne	1-0-0			1-0-0
Eastern Washington	1-0-0			1-0-0
Florida Florida Atlantic	5-6-0 1-0-0	2-1-0 1-0-0	1-3-0	2-2-0
Florida State	0-2-0	0-1-0	0-1-0	
George Washington	0-1-0		0-1-0	
Georgia	4-4-2	2-1-1	2-2-0	0-1-1
Grambling State Grand Canyon	1-0-0 2-0-0	1-0-0 1-0-0	 1-0-0	
James Madison	3-0-0	2-0-0	1-0-0	
John Brown	1-0-0	1-0-0		
Kansas	1-1-0	1-1-0		
Kennesaw State	0-1-0	0-1-0		
Kentucky Lamar	7-2-0 2-0-0	4-1-0 1-0-0	3-1-0	 1-0-0
Lamar Lipscomb	2-0-0	1-0-0 1-0-0		1-0-0
Little Rock	1-0-0	1-0-0		
LSU	6-4-4	2-2-1	3-2-2	2-0-1
McNeese State	1-1-0	1-0-0	0-1-0	
Memphis Michigan State	2-0-0 1-0-1	2-0-0 1-0-0	 0-0-1	
Milwaukee	1-0-0	1-0-0		
Minnesota	0-0-1			0-0-1
Mississippi State	10-2-1	5-1-0	4-1-1	1-0-0
Mississippi Valley St.	1-0-0	1-0-0		
Missouri Missouri State	7-1-0 4-0-0	4-0-0 3-0-0	2-1-0 1-0-0	1-0-0
NC State	4-0-0 0-2-0	3-0-0	0-1-0	0-1-0
Nebraska	1-0-0	1-0-0		
Nebraska-Omaha	1-0-0	1-0-0		
North Carolina	1-3-0	1-0-0	0-2-0	0-1-0
Northern Iowa North Texas	1-0-0 4-0-0	1-0-0 2-0-0	 2-0-0	
Northwestern St.	1-0-0	1-0-0	2-0-0	
Notre Dame	1-0-1	1-0-0	0-0-1	
Ohio State	1-0-0	1-0-0		
Oklahoma	2-1-0	0-1-0	2-0-0	
Oklahoma State Ole Miss	2-0-0 8-5-2	1-0-0 4-3-0	1-0-0 1-2-2	 3-0-0
Oral Roberts	1-0-0	4-3-0 1-0-0	1-2-2	3-0-0
Oregon	1-0-0	1-0-0		
Penn State	0-3-0	0-2-0	0-1-0	
Pittsburgh	0-1-0	0-1-0		
Providence Rice	0-1-1 0-1-1	0-0-1 0-0-1	0-1-0 0-1-0	
Rice Rutgers	0-1-1	0-0-1	0-1-0	
Santa Clara	0-1-0	0-0-0	0-0-0	0-1-0
Saint Louis	1-2-0	1-1-0	0-1-0	
SMU South Constinue	1-3-0	1-0-0	0-3-0	
South Carolina Southeast Missouri State	3-7-2 1-0-0	0-2-2	1-3-0	2-2-0 1-0-0
Southeast Missouri State St. John's	1-0-0			1-0-0
Stanford	0-1-0		0-1-0	
Stephen F. Austin	3-0-0	2-0-0		1-0-0
TCU	1-1-0	1-0-0	0-1-0	
Tennessee Texas	6-4-0 1-0-1	2-3-0 1-0-0	4-0-0 0-0-1	0-1-1
Texas A&M	6-6-0	3-2-0	3-3-0	0-1-0
Tulsa	1-0-0	1-0-0		
UConn	1-1-0	1-0-0	0-1-0	
UMKC	2-0-0	2-0-0		
UNC-Greensboro	1-0-0 2-0-0	0-0-0	1-0-0	
Utah State Utah Valley	2-0-0	1-0-0	1-0-0	1-0-0
UT Martin	1-0-0	1-0-0		
Vanderbilt	7-3-3	3-1-0	3-1-1	1-1-2
VCU	1-0-0			1-0-0
Virginia Tech	1-1-0	1-0-0		0-0-1

Overall Stats

Date	Opponent		Score	Att.
08/15/2024	John Brown	W	7-1	1967
08/22/2024	at Michigan St.	Т	2-2	3180

Team statistics

	AR	OPP
SHOT STATISTICS		
Goals-Shot attempts	9-49	3-19
Goals scored per game	4.5	1.5
Shot pct.	.184	.158
Shots on goal-Attempts	23-49	10-19
SOG pct.	.469	.526
Shots/Game	24.5	9.5
Assists	11	3
GOAL BREAKDOWN		
Total Goals	9	3
Penalty	0	0
Unassisted	-	-
Overtime	0	0
Goals scored average	4.5	1.5
CORNER KICKS	20	12
PENALTY KICKS	0-1	0-1
OFFSIDES	4	2
PENALTIES		
Fouls	37	22
Yellow cards	6	2
Red cards	1	0
ATTENDANCE		
Total	1967	3180
Dates/Avg Per Date	1/1967	1/3180
Neutral Site #/Avg	0/0	-

Record			0	vera	II	Н	ome	4	way	N	eutral
All Games			1-0-1 1-0-0		0	0-0-1		0-0-0			
Conference)-0-0			-0-0		0-0-0		0-0-0
Non-Conference			1	-0-1		1	-0-0	()-0-1		0-0-0
# Player		GP	G	Α	PTS	SH	SH%	SOG	SOG%	GW	G PK-ATT
21 Tankersley, Ava		2	2	2	6	7	.286	5	.714		
99 Susi, Zoe		2	2	2	6	4	.500	2	.500	0	0-0
11 Doyle, Kate		2	2	0	4	10	.200	4	.400	0	0-0
3 Dulaney, Kiley		2	1	1	3	1	1.000	1	1.000	0	0-0
7 Schultz, Macy		2	1	0	2	5	.200	2	.400	0	0-1
15 Jones, Sabrina		2	1	0	2	2	.500	1	.500		0-0
5 Field, Bella		2	0	2	2	5	.000	2	.400		0-0
18 Wren, Avery		2	0	2	2	1	.000	0	.000		
22 Erzen, Ainsley		2	0	1	1	2	.000	1	.500		
36 Berman, Taylor		1	0	1	1	0	.000	0			
33 Aragon, Sophia		2	0	0	0	2	.000	2	1.000		
26 Brownlee, Jailyn		2	0	0	0	2	.000	1	.500	-	
6 Hair, Cora		2	0	0	0	2	.000	1	.500		
10 Robinson, Anaiya	n	2	0	0	0	2	.000	1		-	
19 Boydstun, Lily		1	0	0	0	1	.000	0	.000		
16 Shackelford, Audr	ey	1 2	0	0	0	1 1	.000	0	.000	-	
20 Oyler, Kelsey 92 Johns, Emma		2	0	0	0	1	.000 .000	0	.000 .000		
2 Smith, Keegan		2	0	0	0	1	.000	0	.000	-	
12 Rogers, Ella		2	0	0	0	0	.000	0	.000		
00 Whipple, Peyton		1	0	0	0	0	.000	0	.000	-	
24 Fitch, Van		1	0	0	0	0	.000	0	.000		
1 Parker, Emma		1	0	0	0	0	.000	0	.000		
23 Riley, Ella		2	0	0	0	0	.000	0	.000		
14 Malham, Makenzi	e	1	0	0	0	0	.000	0		-) 0-0
Total	-	2	9	11	29	49	.184	23	.469	-	- 0-1
Opponents		2	3	3	9	19	.158	10	.526		- 0-1
## Goalie	GP		м	N. G	ΔG	Δνα	SAVE	S		-I -T 9	SHO/CBO
	-		35:0		_		_	_			5110,000
2 Smith Keedan					2	2 00		6	667 0	-0-1	0/0
2 Smith, Keegan	2				3 N	2.00				-0-1	0/0 0/0
00 Whipple, Peyton	1	2	22:3	3 (0	0.00		0.	000 0	-0-0	0/0
00 Whipple, Peyton 1 Parker, Emma		2		3 7	0 0	0.00)	0 . 1 1.	000 0 000 1	-0-0	0/0 0/0
00 Whipple, Peyton	1 1 -	2 2 0	22:3 22:2	3 (7 (0 0 0	0.00		0 . 1 1. 0 .	000 0 000 1 000 0	-0-0	0/0 0/0 0/0
00 Whipple, Peyton 1 Parker, Emma TM TEAM	1 1	2 2 0 18	22:3 22:2 00:0	3 (7 (0 (0 0	0.00 0.00 0.00		0. 11. 0. 7.	000 0 000 1 000 0 700 1	-0-0 -0-0 -0-0	0/0 0/0
00 Whipple, Peyton 1 Parker, Emma TM TEAM Total Opponents	1 1 - 2	2 2 0 18	22:3 22:2 00:0 0:0	3 (7 (0 (0 0 0 3	0.00 0.00 0.00 1.50		0. 11. 0. 7.	000 0 000 1 000 0 700 1	-0-0 -0-0 -0-0 - 0-1	0/0 0/0 0/0 0
00 Whipple, Peyton 1 Parker, Emma TM TEAM Total Opponents Goals by Periods	1 1 - 2	2 2 0 18	22:3 22:2 00:0 0:0	3 (7 (0 (0 (9	0 0 3 9	0.00 0.00 1.50 4.50		0 . 1 1. 0 . 7 . 4 .0	000 0 000 1 000 0 700 1 509 0	-0-0 -0-0 -0-1 -1-1	0/0 0/0 0/0 0
00 Whipple, Peyton 1 Parker, Emma TM TEAM Total Opponents Goals by Periods Team	1 1 - 2	2 2 0 18	22:3 22:2 00:0 0:0	13 (1) 17 (1) 10 (1) 10 (1) 19 (1) 19 (1)	0 0 3 9	0.00 0.00 0.00 1.50))) 1 nd	0 . 1 1. 0 . 7 . 4 .0 0T1	000 0 000 1 000 0 700 1 509 0	-0-0 -0-0 -0-1 -1-1	0/0 0/0 0/0 0 0 0 0
00 Whipple, Peyton 1 Parker, Emma TM TEAM Total Opponents Goals by Periods	1 1 - 2	2 2 0 18	22:3 22:2 00:0 0:0	13 (1) 27 (1) 10 (1) 10 (1) 19 19	0 0 3 9	0.00 0.00 1.50 4.50		0 . 1 1. 0 . 7 . 4 .0	000 0 000 1 000 0 700 1 509 0	-0-0 -0-0 -0-1 -1-1	0/0 0/0 0/0 0
00 Whipple, Peyton 1 Parker, Emma TM TEAM Total Opponents Goals by Periods Team AR Opponents	1 1 - 2	2 2 0 18	22:3 22:2 00:0 0:0	13 (1) 27 (1) 10 (1) 10 (1) 19 19	0 0 3 9 st 4	0.00 0.00 1.50 4.50	1 1 1 1 1 1 1 1 1 1 1 1 1 1 1 1 1 1 1	0 . 1 1. 0 . 7 . 4 .0 0 0 0	000 0 000 1 000 0 700 1 509 0	-0-0 -0-0 -0-0 -0-1 -1-1 T2 0	0/0 0/0 0/0 0 0 0 0 9
00 Whipple, Peyton 1 Parker, Emma TM TEAM Total Opponents Goals by Periods Team AR Opponents Shots by Periods	1 1 - 2	2 2 0 18	22:3 22:2 00:0 0:0	3 (7 (00 (00 (1) 1)	0 0 3 9 5 t 4 1	0.00 0.00 1.50 4.50	1 1 1 1 1 1 1 1 1 1 1 1 1 1 1 1 1 1 1 1	0 . 1 1. 0 . 7 . 4 .0 0 0 0	000 0 000 1 000 0 700 1 509 0	-0-0 -0-0 -0-1 -0-1 -1-1 72 0 0	0/0 0/0 0 0 0 0 0 0 0 0 0 0 3
00 Whipple, Peyton 1 Parker, Emma TM TEAM Total Opponents Goals by Periods Team AR Opponents	1 1 - 2	2 2 0 18	22:3 22:2 00:0 0:0	3 (77 (100 (00 (190 (190)	0 0 3 9 5 t 1 1	0.00 0.00 1.50 4.50 2r	nd 1	0 . 1 1. 0 . 7 . 4 .0 0 0 0 0 0 0 0 0 0 0 0 0	000 0 000 1 000 0 700 1 509 0	-0-0 -0-0 -0-0 -0-1 -1-1 0 0 0	0/0 0/0 0 0 0 0 0 0 0 0 0 0 0 0 0 0 0 0
00 Whipple, Peyton 1 Parker, Emma TM TEAM Total Opponents Goals by Periods Team AR Opponents Shots by Periods Team	1 1 - 2	2 2 0 18	22:3 22:2 00:0 0:0	13 (1 77 (1 10 (1 0 (1 1 0 (1 1 1 1 1 1 1 1 1 1 1 1 1 1	0 0 3 9 5 t 1 1	0.00 0.00 1.50 4.50 2 r	1 1 1 1 1 1 1 1 1 1 1 1 1 1 1 1 1 1 1 1	0 . 1 1. 0 . 7 . 4 .0 0 0 0	000 0 000 1 000 0 700 1 509 0 0	-0-0 -0-0 -0-1 -0-1 -1-1 72 0 0	0/0 0/0 0 0 0 0 0 0 0 0 0 0 3
00 Whipple, Peyton 1 Parker, Emma TM TEAM Total Opponents Goals by Periods Team AR Opponents Shots by Periods Team AR Opponents	1 1 - 2	2 2 0 18	22:3 22:2 00:0 0:0	13 (1 77 (1 10 (1 0 (1 1 0 (1 1 1 1 1 1 1 1 1 1 1 1 1 1	0 0 3 9 5 1 4 1 1 1	0.00 0.00 1.50 4.50 2 r	nd 5 2	0 . 1 1. 0 . 7 . 4 .0 0 0 0 0 0 0 0 0 0 0 0 0 0	000 0 000 1 000 0 700 1 509 0 0	-0-0 -0-0 -0-0 -0-1 -1-1 -1-1 0 0 0	0/0 0/0 0 0 0 0 0 0 0 0 0 0 0 0 0 0 0 0
00 Whipple, Peyton 1 Parker, Emma TM TEAM Total Opponents Goals by Periods Team AR Opponents Shots by Periods Team AR Opponents Saves by Periods	1 1 - 2	2 2 0 18	22:3 22:2 00:0 0:0	13 1 77 1 10 1 0 1 1 1 1 5 2 2 2 2	0 0 0 3 3 9 9 4 1 1 1 5	0.00 0.00 1.50 4.50 2 r 2 r 2 r 1	ad 1 5522	0 . 1 1 1. 0 . 7 . 4 . 0 0 0 0 0 0 0 0 0 0 0 0 0	0000 0 0000 1 0000 0 7000 1 509 0 0 0 0 0	-0-0 -0-0 -0-0 -0-1 -1-1 -1-1 0 0 0 2 2 0 0 0 0	0/0 0/0 0 0 0 0 0 0 0 0 0 0 0 0 0 0 0 0
00 Whipple, Peyton 1 Parker, Emma TM TEAM Total Opponents Goals by Periods Team AR Opponents Shots by Periods Team AR Opponents Saves by Periods Team	1 1 - 2	2 2 0 18	22:3 22:2 00:0 0:0	13 (17) 10 (10) 10 (10) 10 (10) 11 11 11 11 11 11 11 11 11 11	0 0 0 0 0 0 0 0 0 0 0 0 0 0 0 0 0 0 0	0.00 0.00 1.50 4.50 2r 2r 2r 2 1	a b b c <t< td=""><td>0 . 1 1 1. 0 . 7 . 7 . 4 . 0 0 0 0 0 0 0 0 0 0 0 0 0</td><td>000 0 000 1 000 0 700 1 509 0 0</td><td>-0-0 -0-0 -0-0 -0-1 -1-1 -1-1 -1-1 -1-1</td><td>0/0 0/0 0 0 0 0 0 0 0 0 0 0 0 0 0 0 0 0</td></t<>	0 . 1 1 1. 0 . 7 . 7 . 4 . 0 0 0 0 0 0 0 0 0 0 0 0 0	000 0 000 1 000 0 700 1 509 0 0	-0-0 -0-0 -0-0 -0-1 -1-1 -1-1 -1-1 -1-1	0/0 0/0 0 0 0 0 0 0 0 0 0 0 0 0 0 0 0 0
00 Whipple, Peyton 1 Parker, Emma TM TEAM Total Opponents Goals by Periods Team AR Opponents Shots by Periods Team AR Opponents Saves by Periods	1 1 - 2	2 2 0 18	22:3 22:2 00:0 0:0	13 (1) 17 (1) 10 (1) 10 (1) 10 (1) 10 (1) 11 11 11 11 11 11 11 11 11	0 0 0 3 3 9 9 4 1 1 1 5	0.00 0.00 1.50 4.50 2r 2r 2 1 2 2 1	ad 1 5522	0 . 1 1 1. 0 . 7 . 4 . 0 0 0 0 0 0 0 0 0 0 0 0 0	0000 0 0000 1 0000 0 7000 1 509 0 0 0 0 0	-0-0 -0-0 -0-0 -0-1 -1-1 -1-1 0 0 0 2 2 0 0 0 0	0/0 0/0 0 0 0 70TAL 9 3 3 TOTAL 49 19
00 Whipple, Peyton 1 Parker, Emma TM TEAM Total Opponents Goals by Periods Team AR Opponents Shots by Periods Team AR Opponents Saves by Periods Team AR Opponents	1 1 - 2	2 2 0 18	22:3 22:2 00:0 0:0	13 (1) 17 (1) 10 (1) 10 (1) 10 (1) 10 (1) 11 11 11 11 11 11 11 11 11	0 0 0 0 0 0 0 0 0 0 0 0 0 0 0 0 0 0 0	0.00 0.00 1.50 4.50 2r 2r 2 1 2 2 1	a b b c c c c c c c c	0 . 1 1 1. 0 . 7 . 7 . 4 . 0 0 0 0 0 0 0 0 0 0 0 0 0	0000 0 0000 1 0000 0 7000 1 509 0 0 0 0 0	-0-0 -0-0 -0-0 -0-1 -1-1 -1-1 -1-1 -1-1	0/0 0/0 0 0 0 0 0 0 0 0 0 0 0 0 0 0 0 0
00 Whipple, Peyton 1 Parker, Emma TM TEAM Total Opponents Goals by Periods Team AR Opponents Shots by Periods Team AR Opponents Saves by Periods Team AR Opponents Soves by Periods Team AR Opponents Corners by Periods	1 1 - 2	2 2 0 18	22:3 22:2 00:0 0:0	33 (1) 77 (1) 10 (1) 0 (1) 0 (1) 0 (1) 10 (1) 11 11 11 11 11 11 11 11 11 11 11 11 1	0 0 0 0 0 0 0 0 0 0 0 0 0 0 0 0 0 0 0	0.00 0.00 1.50 4.50 2r 2r 2 1 1 2n	ad 1 b 1 b 1 b 2 ad 1 c 1 d 1 6 9 9 1	0 . 1 1 1. 0 . 7 . 4 . 0 0 0 0 0 0 0 0 0 0 0 0 0	000 0 000 1 000 0 700 1 509 0 0 0 0 0	-0-0 -0-0 -0-0 -0-1 -1-1 72 0 0 0 -2 -0 0 -0 -0-1 -1-1 -1 -1 -1 -1 -1 -1 -1 -1	0/0 0/0 0 0 TOTAL 9 3 TOTAL 49 19 19 TOTAL 7 14
00 Whipple, Peyton 1 Parker, Emma TM TEAM Total Opponents Goals by Periods Team AR Opponents Shots by Periods Team AR Opponents Saves by Periods Team AR Opponents Corners by Periods Team	1 1 - 2	2 2 0 18	22:3 22:2 00:0 0:0	13 (1) 17 (1) 10 (1) 19 (1)	0 0 0 0 0 0 0 0 0 0 0 0 0 0 0 0 0 0 0	0.00 0.00 1.50 4.50 2r 2r 2 2 1 2 n 2 n	Image: mail of the second s	0 . 1 1 1. 0 . 7 7 . 4 4 . 4 0 0 0 0 0 0 0 0 0 0 0 0 0	000 0 000 1 000 0 700 1 509 0 0 0 0 0 0 0	-0-0 -0-0 -0-0 -0-1 -1-1 72 0 0 0 -2 -0 0 0 -2 -2 -2 -2 -2 -2 -2 -2 -2 -2	0/0 0/0 0 0 707AL 9 3 3 707AL 7 19 19 19 19
00 Whipple, Peyton 1 Parker, Emma TM TEAM Total Opponents Goals by Periods Team AR Opponents Shots by Periods Team AR Opponents Saves by Periods Team AR Opponents Corners by Periods Team AR AR	1 1 - 2	2 2 0 18	22:3 22:2 00:0 0:0	13 17 10 19 19 19 19 19 19 19 19 19 19	0 0 0 3 3 9 5 1 4 1 1 5 5 5 5	0.00 0.00 1.50 4.50 2r 2r 2r 2n 2n 2n 1	Image: mail of the second s	0 . 1 1 1. 0 . 7 . 4 . 0 0 0 0 0 0 0 0 0 0 0 0 0	000 0 000 1 000 0 700 1 509 0 0 0 0 0 0 0 0 0	-0-0 -0-0 -0-0 -0-1 -1-1 72 0 0 0 -2 -0 0 -0 -0-1 -1-1 -1 -1 -1 -1 -1 -1 -1 -1	0/0 0/0 0 0 0 7 0 7 3 3 7 3 7 3 7 19 19 7 7 14 7 14 20
00 Whipple, Peyton 1 Parker, Emma TM TEAM Total Opponents Goals by Periods Team AR Opponents Shots by Periods Team AR Opponents Saves by Periods Team AR Opponents Corners by Periods Team AR Opponents	1 1 - 2	2 2 0 18	22:3 22:2 00:0 0:0	13 17 10 19 19 19 19 19 19 19 19 19 19	0 0 0 0 0 0 0 0 0 0 0 0 0 0 0 0 0 0 0	0.00 0.00 1.50 4.50 2r 2r 2r 2n 2n 2n 1	Image: mail of the second s	0 . 1 1 1. 0 . 7 7 . 4 4 . 4 0 0 0 0 0 0 0 0 0 0 0 0 0	000 0 000 1 000 0 700 1 509 0 0 0 0 0 0 0 0 0	-0-0 -0-0 -0-0 -0-1 -1-1 72 0 0 0 -2 -0 0 -0 -1 -1 -1 -1 -1 -1 -1 -1 -1 -1	0/0 0/0 0 0 0 0 0 0 0 0 0 0 0 0 0 0 0 0
00 Whipple, Peyton 1 Parker, Emma TM TEAM Total Opponents Goals by Periods Team AR Opponents Shots by Periods Team AR Opponents Saves by Periods Team AR Opponents Corners by Periods Team AR Opponents Corners by Periods Team AR Opponents Corners by Periods Team	1 1 - 2	2 2 0 18	22:3 22:2 00:0 0:0	13 17 10 10 15 15 15 15 15 15 15 15 15 15	0 0 0 0 0 0 0 0 0 0 0 0 0 0 0 0 0 0 0	0.00 0.00 1.50 4.50 2r 2r 2r 2 1 2 1 1 2n 1	0 1 0 1 0 2 0 2 0 2 0 3	0 . 1 1 1. 0 . 7 . 4 . 0 0 0 0 0 0 0 0 0 0 0 0 0	000 0 000 1 000 0 700 1 509 0 0 0 0 0 0 0 0 0 1 509 0	-0-0 -0-0 -0-0 -0-1 -1-1 72 0 0 0 -2 -2 -0 0 -0 -1 -1 -1 -1 -1 -1 -1 -1 -1 -1	0/0 0/0 0 0 TOTAL 9 3 TOTAL 49 19 19 TOTAL 7 14 TOTAL 20 12
00 Whipple, Peyton 1 Parker, Emma TM TEAM Total Opponents Goals by Periods Team AR Opponents Shots by Periods Team AR Opponents Saves by Periods Team AR Opponents Corners by Periods Team AR Opponents Fouls by Periods Team	1 1 - 2	2 2 0 18	22:3 22:2 00:0 0:0	13 1 17 1 10 1 10 1 11 1 12 1 13 1 14 1 15 1 15 1 15 1 15 1 15 1 15 1 15 1 15 1 15 1	0 0 0 3 3 3 3 4 4 1 1 5 5 5 5 5 5 5 5 5 5 5 5 5	0.00 0.00 1.50 4.50 2r 2r 2r 2r 2n 1 1	a 1 b 1 b 1 b 2 c 2 c 3 c 4 c 4 c 4 c 4 c 4 c 5 c	0 . 1 1 1. 0 . 7 . 4 . 0 0 0 0 0 0 0 0 0 0 0 0 0	000 0 000 1 000 0 700 1 509 0 0 0 0 0 0 0 0 0	-0-0 -0-0 -0-0 -0-1 -1-1 72 0 0 0 -2 -2 -2 -2 -2 -2 -2 -2 -2 -2	0/0 0/0 0 0 70 7 3 7 3 7 7 19 9 3 7 7 19 19 19 7 7 14 7 7 14 7 7 14 7 7 14
00 Whipple, Peyton 1 Parker, Emma TM TEAM Total Opponents Goals by Periods Team AR Opponents Shots by Periods Team AR Opponents Saves by Periods Team AR Opponents Corners by Periods Team AR Opponents Corners by Periods Team AR Opponents Corners by Periods Team	1 1 - 2	2 2 0 18	22:3 22:2 00:0 0:0	13 17 10 10 15 15 15 15 15 15 15 15 15 15	0 0 0 0 0 0 0 0 0 0 0 0 0 0 0 0 0 0 0	0.00 0.00 1.50 4.50 2r 2r 2r 2r 2n 1 1	0 1 0 1 0 2 0 2 0 2 0 3	0 . 1 1 1. 0 . 7 . 4 . 0 0 0 0 0 0 0 0 0 0 0 0 0	000 0 000 1 000 0 700 1 509 0 0 0 0 0 0 0 0 0 1 509 0	-0-0 -0-0 -0-0 -0-1 -1-1 72 0 0 0 -2 -2 -0 0 -0 -1 -1 -1 -1 -1 -1 -1 -1 -1 -1	0/0 0/0 0 0 TOTAL 9 3 TOTAL 49 19 19 TOTAL 7 14 TOTAL 20 12

Category Leaders

##	Points	GP	G	A	Pts	Shots
21	Tankersley, Ava	2	2	2	6	7
99	Susi, Zoe	2	2	2	6	4
11	Doyle, Kate	2	2	0	4	10
3	Dulaney, Kiley	2	1	1	3	1
7	Schultz, Macy	2	1	0	2	5
15	Jones, Sabrina	2	1	0	2	2

##	Shots	GP	G	A	Shots	Shot%
11	Doyle, Kate	2	2	0	10	.200
21	Tankersley, Ava	2	2	2	7	.286
7	Schultz, Macy	2	1	0	5	.200
5	Field, Bella	2	0	2	5	.000
99	Susi, Zoe	2	2	2	4	.500
33	Aragon, Sophia	2	0	0	2	.000
22	Erzen, Ainsley	2	0	1	2	.000
6	Hair, Cora	2	0	0	2	.000
15	Jones, Sabrina	2	1	0	2	.500
10	Robinson, Anaiyah	2	0	0	2	.000
26	Brownlee, Jailyn	2	0	0	2	.000

##	Goals	GP	G	A	Pts	Shots
11	Doyle, Kate	2	2	0	4	10
21	Tankersley, Ava	2	2	2	6	7
99	Susi, Zoe	2	2	2	6	4
7	Schultz, Macy	2	1	0	2	5
3	Dulaney, Kiley	2	1	1	3	1
15	Jones, Sabrina	2	1	0	2	2

##	Shots On Goal	GP	G	Α	Shots	Sog	Sog%
21	Tankersley, Ava	2	2	2	7	5	.714
11	Doyle, Kate	2	2	0	10	4	.400
7	Schultz, Macy	2	1	0	5	2	.400
33	Aragon, Sophia	2	0	0	2	2	1.000
99	Susi, Zoe	2	2	2	4	2	.500
5	Field, Bella	2	0	2	5	2	.400
3	Dulaney, Kiley	2	1	1	1	1	1.000
22	Erzen, Ainsley	2	0	1	2	1	.500
6	Hair, Cora	2	0	0	2	1	.500
15	Jones, Sabrina	2	1	0	2	1	.500
10	Robinson, Anaiyah	2	0	0	2	1	.500
26	Brownlee, Jailyn	2	0	0	2	1	.500

##	Assists	GP	G	Α	Pts	Shots
21	Tankersley, Ava	2	2	2	6	7
99	Susi, Zoe	2	2	2	6	4
5	Field, Bella	2	0	2	2	5
18	Wren, Avery	2	0	2	2	1
3	Dulaney, Kiley	2	1	1	3	1
22	Erzen, Ainsley	2	0	1	1	2
36	Berman, Taylor	1	0	1	1	0

Match Results

Date	Opponent		Score	Overall	Conf	Att.	Goals Scored
08/15/2024	John Brown	W	7-1	1-0-0	0-0-0	1967	Schultz, Macy
							Doyle, Kate
							Dulaney, Kiley
							Tankersley, Ava
							Tankersley, Ava
							Susi, Zoe
							Jones, Sabrina
08/22/2024	at Michigan St.	Т	2-2	1-0-1	0-0-0	3180	Doyle, Kate
							Susi, Zoe

Team Record	W-L-T	Attendance	Dates	Total	Avg
Overall:	1-0-1	Total:	2	5147	2574
Conference:	0-0-0	Home:	1	1967	1967
Home:	1-0-0	Away:	1	3180	3180
Away:	0-0-1	Neutral:	0	0	0
Neutral:	0-0-0		•		
Overtime:	0-0-0				

Team Ranking Summary												
Statistic	National Rank	Conference Rank	Value National Leader	Value Conference Leader	Value							
Assists Per Game (254 ranked)	1	1	5.50 Arkansas UCF Utah St.	5.50 Arkansas 5.50 5.50	5.50							
Corner Kicks Per Game (325 ranked)	5	2	10.00 Wake Forest	11.67 Kentucky	11.33							
Fouls Per Game (331 ranked)	330	16	18.50 ArkPine Bluff	3.00 Texas A&M	6.50							
Goal Differential (288 ranked)	22	4	6 Florida St.	18 Auburn	10							
Goals-Against Average (331 ranked)	196	13	1.500 37 teams tied	0.000 7 teams tied	0.000							
Penalty Kicks (70 ranked)	70	5	0.000 64 teams tied	1.000 Alabama Kentucky LSU	1.000 1.000 1.000							
Points Per Game (293 ranked)	4	1	14.50 Florida St.	17.33 Arkansas Auburn	14.50 14.50							
Red Cards (1 ranked)	1	1	1 16 teams tied	1 Arkansas	1							
Save Pct (329 ranked)	219	13	0.700 36 teams tied	1.000 6 teams tied	1.000							
Saves Per Game (329 ranked)	178	5	3.50 ArkPine Bluff	20.00 Georgia	7.00							
Scoring Offense (278 ranked)	8	3	4.50 Florida St. Indiana St.	6.00 Auburn 6.00 South Carolina	5.00 5.00							
Shot Accuracy (329 ranked)	154	6	0.469 Central Ark.	0.875 Auburn	0.559							
Shots Per Game (330 ranked)	11	3	24.50 Florida St.	33.00 Kentucky	26.33							
Shots on Goal Per Game (328 ranked)	8	2	11.50 Florida St. Monmouth	16.00 Texas 16.00	13.67							
Shutout Percentage (197 ranked)	197	14	0.000 34 teams tied	1.000 7 teams tied	1.000							
Total Assists (222 ranked)	7	2	11 Florida St.	16 Texas	14							
Total Goals (245 ranked)	15	3	9 Florida St.	18 Texas	11							
Total Points (283 ranked)	12	2	29 Florida St.	52 Texas	36							
Won-Lost-Tied Percentage (278 ranked)	70	8	0.750 53 teams tied	1.000 7 teams tied	1.000							
Yellow Cards (189 ranked)	8	2	6 Samford	8 Tennessee	7							

		National	Conference			Conference	
Statistic	Player	Rank		Value	National Leader	Value	Valu
Assists Per Game (81 ranked)	Bella Field	11	2	1.00	4 players tied	2.00 Lily Render, South Carolina	2.0
	Zoe Susi	11	2	1.00			
	Ava Tankersley Avery Wren	11 11	2	1.00 1.00			
Game-Winning Goals (13 ranked)	Ava Tankersley	13			12 players tied	2 Avery Clark, Texas	
Goalie Minutes Played (112 ranked)					Mikayla Kendall, Tarleton St.	315:00 6 players tied	270:0
Goals Against Average (122 ranked)					55 players tied	0.000 9 players tied	0.00
Goals Per Game (126 ranked)	Kate Doyle	25	4	1 00	Katie Shea Collins, South Carolina	3.00 Katie Shea Collins, South Carolina	3.0
	Zoe Susi	25		1.00	,		0.0
	Ava Tankersley	25	4	1.00			
Penalty Kicks (71 ranked)	Macy Schultz	71	5	0.000	69 players tied	1.000 4 players tied	1.00
Points Per Game (149 ranked)	Zoe Susi	14	4	3.00	Katie Shea Collins, South Carolina	6.00 Katie Shea Collins, South Carolina	6.0
	Ava Tankersley	14	4	3.00			
	Kate Doyle	54	9	2.00			
Red Cards (1 ranked)	Avery Wren	1	1	1	15 players tied	1 Avery Wren, Arkansas	
Save Pct (149 ranked)					52 players tied	1.000 8 players tied	1.00
Saves Per Game (125 ranked)					Makaila Riedel, ArkPine Bluff	20.00 Jordan Brown, Georgia	7.0
Shot Accuracy (149 ranked)	Ava Tankersley	83	5		16 players tied	1.000 Katie Shea Collins, South Carolina	1.00
Shots Per Game (131 ranked)	Kate Doyle Ava Tankersley	19 102		5.00 3.50	Ivey Crain, William & Mary	7.50 Ally Perry, Mississippi St.	6.0
Shots on Goal Per Game (66 ranked)	-	33		2.50	Carly Cross, Boise St.	4.00 Trinity Byars, Texas	3.3
	Kate Doyle	66	7	2.00	-	Lexi Missimo, Texas	3.3
Shutouts (35 ranked)					Maddy Anderson, Mississippi St.	3 Maddy Anderson, Mississippi St.	
					Ryan Campbell, UCLA	3	
					Grace Gordon, Oklahoma St.	3	
Shutouts (35 ranked)					Maddy Anderson, Mississippi St.	3 Maddy Anderson, Mississippi St.	
					Ryan Campbell, UCLA Grace Gordon, Oklahoma St.	3 3	
Total Assists (150 ranked)	Bella Field	20	4	2	4 players tied	4 Trinity Byars, Texas	
	Zoe Susi	20		2		Nedya Sawan, Alabama	
	Ava Tankersley	20	4	2		Jilly Shimkin, Texas	
	Avery Wren	20		2			
	Taylor Berman	150		1			
	Kiley Dulaney Ainsley Erzen	150 150		1			
Total Goals (51 ranked)	Kate Doyle	51	4	2	Trinity Byars, Texas	5 Trinity Byars, Texas	
	Zoe Susi	51	4		Nicole Dallin, Arizona	5	
	Ava Tankersley	51	4	2			
Total Points (102 ranked)	Zoe Susi	26	3	6	Trinity Byars, Texas	13 Trinity Byars, Texas	1
	Ava Tankersley	26		6			
	Kate Doyle	102	9	4			
Total Saves (146 ranked)					Sydney Bellamy, Southern U. Liliana Ribeiro, Alabama A&M	30 Jordan Brown, Georgia 30	1
Yellow Cards (36 ranked)	Jailyn Brownlee	36	4	1	Grace Eatz, ETSU	3 Kameran Bluette, Tennessee	
	Kate Doyle	36	4	1		Alexis Gutierrez, Mississippi St.	
	Kiley Dulaney	36		1		Kate Runyon, Tennessee	
	Makenzie Malham			1			
	Peyton Whipple Avery Wren	36 36		1			



OO PEYTON WHIPPLESR | GK | FLOWER MOUND, TEXAS | FLOWER MOUND HS DAME DV CAME STATS

GAME-BY-GAME SIAIS													
Date	Opponent	SCORE	GP	GS	Minutes	GA	GAAVG	Saves	Save%	W	L	Т	SHO/CBO
08/15/2024	John Brown	7-1	*	*	22:33	0	0.00	0	.000	0	0	0	0/0
Totals			1	1	22:33	0	0.00	0	.000	0	0	0	0/0

SEASON HIGHS

> Minutes: 22:33 vs. John Brown (8/15)

> Saves:

> Goals Allowed:

> Shots Faced:

CAREER HIGHS > Minutes: 22:33 vs. John Brown (8/15/24)

> Saves:

> Goals Allowed:

> Shots Faced:

- onoto ruo

CAREER STATS

S	EASON	TEAM	GP-GS	Minutes	GA	GAAvg	Saves	Save%	W	L	Т	SHO/CBO
2	2022-23	Ark	1 - 0	10:27	0	0	0	.000	0	0	0	0/1
2	2024-25	Ark	1 - 1	22:33	0	0	0	.000	0	0	0	0/0
	ΤΟΤΑ	L	2 - 1	33:00	0	0	0	.000	0	0	0	0/1



> Minutes: 22:27 vs. John Brown (8/15)

MINULES: 22:27 VS. JOINI BIOWI

> Saves:

> Goals Allowed:

> Shots Faced:

CAREER HIGHS

> Minutes: 22:27 vs. John Brown (8/15/24)

> Saves:

> Goals Allowed:

> Shots Faced:

CAREER STATS

SEASON	TEAM	GP-GS	Minutes	GA	GAAvg	Saves	Save%	w	L	Т	SHO/CBO
2024-25	Ark	1 - 0	22:27	0	0	1	1.000	1	0	0	0/0
ΤΟΤΑ	L	1 - 0	22:27	0	0	1	1.000	1	0	0	0/0

EMMA PARKER
FR GK EUREKA, MO. EUREKA HS

	GAME-BY-GAME STATS														
Date	Opponent	SCORE	GP	GS	Minutes	GA	GAAVG	Saves	Save%	WL	т	SHO/CBO			
08/15/2024	John Brown	7-1	*		22:27	0	0.00	1	1.000	1 0	0	0/0			
Totals			1	0	22:27	0	0.00	1	1.000	1 0	0	0/0			



6

SEASON HIGHS

> Minutes: 90 vs. Michigan State (8/22/24) > Saves: 6 vs. Michigan State (8/22/24)

> Goals Allowed: 2 vs. Michigan State (8/22/24)

> Shots Faced: 16 vs. Michigan State (8/22/24) **CAREER HIGHS**

> Minutes: 90 vs. Michigan State (8/22/24)

> Saves: 6 vs. Michigan State (8/22/24)

> Goals Allowed: 2 vs. Michigan State (8/22/24)

> Shots Faced: 16 vs. Michigan State (8/22/24)

EEGAN SM FR | GK | BATH, N.Y. | HAVERLING HS

GAME-BY-GAME STATS													
Date	Opponent	SCORE	GP	GS	Minutes	GA	GAAVG	Saves	Save%	W	L	Т	SHO/CBO
08/15/2024	John Brown	7-1	*		45:00	1	2.00	0	.000	0	0	0	0/0
08/22/2024	at Michigan St.	2-2	*	*	90:00	2	2.00	6	.750	0	0	1	0/0
Totals			2	1	135:00	3	2.00	6	.667	0	0	1	0/0

CAREER STATS

SEASON	TEAM	GP-GS	Minutes	GA	GAAvg	Saves	Save%	W	L	Т	SHO/CBO
2024-25	AR	2 - 1	135:00	3	2	6	.667	0	0	1	0/0
ТОТА	L	2 - 1	135:00	3	2	6	.667	0	0	1	0/0



SEASON HIGHS

> Minutes: 72 vs. Michigan State (8/22/24) > Goals: 1 vs. John Brown (8/15/24) > Assists: 1 vs. Michigan State (8/22/24) > Shots: 1 vs. John Brown (8/15/24) > SOG: 1 vs. John Brown (8/15/24)

CAREER HIGHS

> Minutes: 90, 3 times (2021, 2023) > Goals: 1, 6 times > Assists: 2 vs. Missouri State (3/23/21) > Shots: 4, 2 times (2021) > SOG: 2 vs. Alabama (10/7/21)

K	LEY	DU	LAN	EY	
GR F J/	ACKSONVILI	E, ARK.	JACKS	ONVILLE	HS

				٥P	IME	-B	1-GAN	NE 9	IAI2							
Date	Opponent	SCORE	GP	GS	G	A	PTS	SH	SH%	SOG	SOG%	GW	PK-ATT	YC	RC	MIN
08/15/2024	John Brown	7-1	*	*	1	0	2	1	1.000	1	1.000	0	0-0	0	0	54
08/22/2024	at Michigan St.	2-2	*	*	0	1	1	0	1.000	0	1.000	0	0-0	1	0	72
Totals		9-3	2	2	1	1	3	1	1.000	1	1.000	0	0-0	1	0	126

PAME DV CAME STAT

				<u> </u>	AREER	STATS									
SEASON	TEAM	GP-GS	Min.	G	Α	Pts	Shot	Shot%	SOG	SOG%	GW	PK-Att			
2020-21															
2021-22	2021-22 AR 24-17 1245:40 3 4 10 30 .100 12 .400 1 0-0														
2023-24	2021-22 AR 24 - 17 1245:40 3 4 10 30 .100 12 .400 1 0 - 0														
2024-25	AR	2 - 2	125:07	1	1	3	1	1.000	1	1.000	0	0 - 0			
ΤΟΤΑ	Ĺ	60 - 44	3060:07	6	11	23	51	.118	20	.392	1	0 - 0			

15/





SO | F | LEAWOOD, KAN. | BLUE VALLEY WEST HS

SCORE GP GS G A PTS SH SH% SOG SOG% GW PK-ATT YC RC MIN

2

0

2

.500 0 0-0

.400 0 0-0

.400 0

0 0 55

0 0 49

0-0

0 0 103

GAME-BY-GAME STATS

1 4 .000

1 1 .000

2 5 .000

GAME-BY-GAME STATS

> Minutes: > Goals:

> Assists:

> Shots:

> SOG:

CAREER HIGHS

Minutes: 78 vs. Oregon (10/30/22)
 Goals: 2 vs. Oregon (10/30/22)

Assists: 2 vs. Oregon (10/30/22)

> Shots: 5 2 vs. Oregon (10/30/22)

Sol: 4 vs. CSU-Northridge (9/5/21)

				CAK	EEK	<u>STATS</u>						
SEASON	TEAM	GP-GS	Min.	G	Α	Pts	Shot	Shot%	SOG	SOG%	GW	PK-Att
2020-21	UA	15 - 5	630:20	0	2	2	12	.000	3	.250	0	0 - 0
2021-22	UA	13 - 7	674:00	0	1	1	9	.000	4	.444	0	0 - 0
2022-23	UA	15 - 10	865:02	4	2	10	22	.182	12	.545	2	0 - 0
2023-24	UA	13 - 8	730:46	1	0	2	9	.111	2	.222	0	0 - 0
TOTAL FO	R Ark	0 - 0	00:00	0	0	0	0	.000	0	.000	0	0 - 0
ТОТА	L	56 - 30	2900:08	5	5	15	52	.096	21	.404	2	0 - 0
	2020-21 2021-22 2022-23 2023-24 TOTAL FO	2020-21 UA 2021-22 UA 2022-23 UA	2020-21 UA 15 - 5 2021-22 UA 13 - 7 2022-23 UA 15 - 10 2023-24 UA 13 - 8 TOTAL FOR Ark 0 - 0	2020-21 UA 15 - 5 630:20 2021-22 UA 13 - 7 674:00 2022-23 UA 15 - 10 865:02 2023-24 UA 13 - 8 730:46 TOTAL FOR Ark 0 - 0 00:00	SEASON TEAM GP-GS Min. G 2020-21 UA 15 - 5 630:20 0 2021-22 UA 13 - 7 674:00 0 2022-23 UA 15 - 10 865:02 4 2023-24 UA 13 - 8 730:46 1 TOTAL FOR Ark O - 0 00:00 0	SEASON TEAM GP-GS Min. G A 2020-21 UA 15 - 5 630:20 0 2 2021-22 UA 13 - 7 674:00 0 1 2022-23 UA 15 - 10 865:02 4 2 2023-24 UA 13 - 8 730:46 1 0 TOTAL FOR Ark O - 0 00:00 0 0	SEASON TEAM GP-GS Min. G A Pts 2020-21 UA 15 - 5 630:20 0 2 2 2021-22 UA 13 - 7 674:00 0 1 1 2022-23 UA 15 - 10 865:02 4 2 10 2023-24 UA 13 - 8 730:46 1 0 2 TOTAL FOR Ark 0 - 0 00:00 0 0 0	SEASON TEAM GP-GS Min. G A Pts Shot 2020-21 UA 15 - 5 630:20 0 2 2 12 2021-22 UA 13 - 7 674:00 0 1 1 9 2022-23 UA 15 - 10 865:02 4 2 10 22 2023-24 UA 13 - 8 730:46 1 0 2 9 TOTAL FOR Ark 0 - 0 00:00 0 0 0 0 1	SEASON TEAM GP-GS Min. G A Pts Shot Shot% 2020-21 UA 15 - 5 630:20 0 2 2 12 .000 2021-22 UA 13 - 7 674:00 0 1 1 9 .000 2022-23 UA 15 - 10 865:02 4 2 10 22 .182 2023-24 UA 13 - 8 730:46 1 0 2 9 .111 TOTAL FOR Ark 0 - 0 00:00 0 0 0 0 0 0.00	SEASON TEAM GP-GS Min. G A Pts Shot Shot% SOG 2020-21 UA 15 - 5 630:20 0 2 2 12 .000 3 2021-22 UA 13 - 7 674:00 0 1 1 9 .000 4 2022-23 UA 15 - 10 865:02 4 2 10 22 .182 12 2023-24 UA 13 - 8 730:46 1 0 2 9 .111 2 TOTAL FOR Ark 0 - 0 00:00 0 0 0 0 0 .000 0	SEASON TEAM GP-GS Min. G A Pts Shot Shot% SOG SOG% 2020-21 UA 15 - 5 630:20 0 2 2 12 .000 3 .250 2021-22 UA 13 - 7 674:00 0 1 1 9 .000 4 .444 2022-23 UA 15 - 10 865:02 4 2 10 22 .182 12 .545 2023-24 UA 13 - 8 730:46 1 0 2 9 .111 2 .222 TOTAL FOR Ark 0 - 0 00:00 0 0 0 0 0 0.000 0 .000	SEASON TEAM GP-GS Min. G A Pts Shot Shot% SOG SOG% GW 2020-21 UA 15 - 5 630:20 0 2 2 12 .000 3 .250 0 2021-22 UA 13 - 7 674:00 0 1 1 9 .000 4 .444 0 2022-23 UA 15 - 10 865:02 4 2 10 22 .182 12 .545 2 2023-24 UA 13 - 8 730:46 1 0 2 9 .111 2 .222 0 TOTAL FOR Ark 0 - 0 00:00 0



Date

08/15/2024

08/22/2024

Totals

Opponent

John Brown

at Michigan St.

SEASON HIGHS

> Minutes: 55 vs. John Brown (8/15/24)
 > Goals:
 > Assists: 1, 2 times
 > Shots: 4 vs. John Brown (8/15/24)
 > SOG: 2 vs. John Brown (8/15/24)

CAREER HIGHS

> Minutes: 55, 2 times (2023, 2024)
 > Goals: 3 vs. Grambling (11/10/23)
 > Assists: 1, 3 times (2023, 2024)
 > Shots: 6 vs. Grambling (11/10/23)
 > SOG: 5 vs. Grambling (11/10/23)

CAREER STATS

7-1

2-2

9-3

* 0 1

2 1 0 2

0 1

*

*

SEASON	TEAM	GP-GS	Min.	G	Α	Pts	Shot	Shot%	SOG	SOG%	GW	PK-Att
2023-24	AR	21 - 1	653:14	6	2	14	35	.171	15	.429	3	0 - 0
2024-25	AR	2 - 1	102:41	0	2	2	5	.000	2	.400	0	0 - 0
ΤΟΤΑ	L	23 - 2	755:54	6	4	16	40	.150	17	.425	3	0 - 0



SEASON HIGHS > Minutes: 39 vs. John Brown (8/15/24) > Goals: > Assists: > Shots: 2 vs. John Brown (8/15/24) > SOG: 1 vs. John Brown (8/15/24) **CAREER HIGHS** > Minutes: 39 vs. John Brown (8/15/24) > Goals:

> Assists:

> Shots: 2 vs. John Brown (8/15/24) > SOG: 1 vs. John Brown (8/15/24)

Date

Totals

08/15/2024

08/22/2024

Opponent

John Brown

at Michigan St.

7-1

2-2

9-3

*

*

SEASON	TEAM	GP-GS	Min.	G	Α	Pts	Shot	Shot%	SOG	SOG%	GW	PK-Att
2024-25	AR	2 - 0	41:34	0	0	0	2	.000	1	.500	0	0 - 0
ΤΟΤΑ	L	2 - 0	41:34	0	0	0	2	.000	1	.500	0	0 - 0



> Minutes: 49 vs. John Brown (8/15/24) > Goals: 1 vs. John Brown (8/15/24) > Assists: > Shots: 4 vs. John Brown (8/15/24) > SOG: 2 vs. John Brown (8/15/24)

CAREER HIGHS

> Minutes: 90, 2 times (2020, 2019) > Goals: 2, 2 times (2021) > Assists: 1, 6 times (2019-21) > Shots: 7 vs. E. Washington (9/19/21) > SOG: 4 vs. E. Washington (9/19/21)

					CARE	ER	STAT:	S					
[SEASON	TEAM	GP-GS	Min.	G	Α	Pts	Shot	Shot%	SOG	SOG%	GW	PK-Att
	2019-20	TTU	22 - 0	744:55	3	1	7	15	.200	7	.467	2	0 - 0
	2020-21	TTU	12 - 9	762:29	3	1	7	14	.214	6	.429	0	0 - 0
	2021-22	TTU	20 - 14	1089:19	4	3	11	42	.095	20	.476	2	0 - 1
	2022-23	TTU	19 - 19	1387:20	4	1	9	31	.129	12	.387	2	1 - 1
	2024-25	AR	2 - 2	79:40	1	0	2	5	.200	2	.400	0	0 - 1
	TOTAL F	OR AR	2 - 2	79:40	1	0	2	5	.200	2	.400	0	0 - 1
	тот	AL	75 - 44	4063:44	15	6	36	107	.140	47	.439	6	1 - 3

GR | F | TINMATH, COLO. | TEXAS TECH

SO | D | BROKEN ARROW, OKLA. | BROKEN ARROW HS

.000

SCORE GP GS G A PTS SH SH% SOG SOG% GW PK-ATT YC RC MIN

1

0

1

.500

.500 0 0-0

.500

0

0 0-0 0 0 39 0 0 4

0 0 42

0 0

0-0

GAME-BY-GAME STATS

0 2

0 2 .000

0 0 .000

0 0

0 0

2 0 0 0

				GA	MF-	BÅ-	GAMI	5 S I #	112							ļ ,
Date																MIN
08/15/2024	3/15/2024 John Brown 7-1 * * 1 0 2 4 .250 2 .500 0 0-1 0 0 49															49
08/22/2024	at Michigan St.	2-2	*	*	0	0	0	1	.200	0	.400	0	0-0	0	0	31
Totals		9-3	2	2	1	0	2	5	.200	2	.400	0	0-1	0	0	80

CAREER STATS





GAME-BY-GAME STATS

> Minutes: > Goals: > Assists:

> Shots:

> SOG:

CAREER HIGHS

> Minutes: 40 vs. Arkansas State (8/17/23)

> Goals: 1 vs. Auburn (10/31/23)

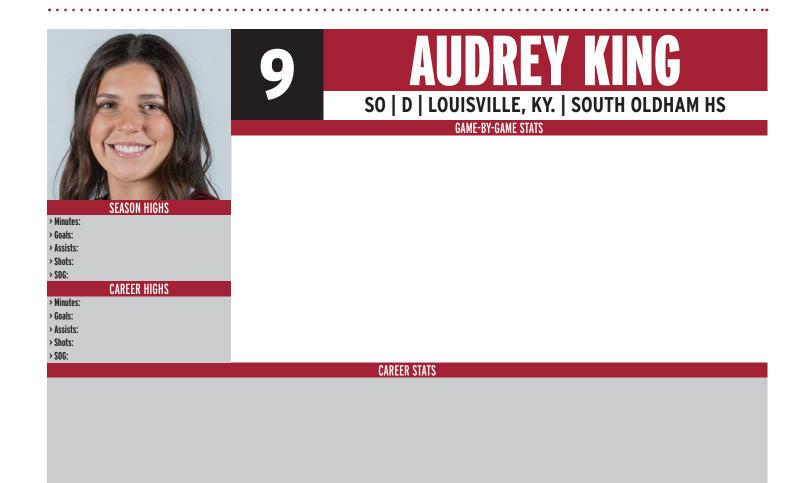
> Assists:

> Shots: 2 vs. Grambling (11/10/23)

> SOG: 1 vs. Auburn (10/31/23)

CAREER STATS

SEASON	TEAM	GP-GS	Min.	G	Α	Pts	Shot	Shot%	SOG	SOG%	GW	PK-Att
2023-24	Ark	11 - 0	168:09	1	0	2	4	.250	1	.250	0	0 - 0
TOTA	L	11 - 0	168:09	1	0	2	4	.250	1	.250	0	0 - 0





SEASON HIGHS

> Minutes: 36 vs. John Brown (8/15/24)
 > Goals:
 > Assists:
 > Shots: 2 vs. John Brown (8/15/24)
 > SOG: 1 vs. John Brown (8/15/24)
 CAREER HIGHS

> Minutes: 36 vs. John Brown (8/15/24)

> Goals:

> Assists:

> Shots: 2 vs. John Brown (8/15/24)

> SOG: 1 vs. John Brown (8/15/24)

CAREER STATS

7-1

2-2

9-3

*

Date

Totals

08/15/2024

08/22/2024

Opponent

John Brown

at Michigan St.

_													
	SEASON	TEAM	GP-GS	Min.	G	Α	Pts	Shot	Shot%	SOG	SOG%	GW	PK-Att
	2024-25	AR	2 - 0	70:08	0	0	0	2	.000	1	.500	0	0 - 0
	ΤΟΤΑ	L	2 - 0	70:08	0	0	0	2	.000	1	.500	0	0 - 0



> Minutes: 67 vs. Michigan State (8/22/24) > Goals: 1, 2 times > Assists: > Shots: 6 vs. John Brown (8/15/24) > SOG: 2, 2 times

CAREER HIGHS

> Minutes: 90, 2 times
 > Goals: 2 at Hawaii (8/20/23)
 > Assists: 2 vs. LMU (10/19/22)
 > Shots: 10 at CSU Bakersfield (9/12/22)
 > SOG: 5 at CSU Bakersfield (9/12/22)

b bunci silciu ()/ iL/LL/													
					CAR	EER S	STATS						
	SEASON	TEAM	GP-GS	Min.	G	Α	Pts	Shot	Shot%	SOG	SOG%	GW	PK-Att
	2020-21	Gonz	11 - 9	757:57	2	2	6	19	.105	8	.421	0	0 - 0
	2021-22	Gonz	10 - 9	555:53	4	2	10	36	.111	20	.556	3	0 - 0
	2022-23	Gonz	12 - 8	718:22	3	6	12	27	.111	13	.481	0	0 - 0
	2023-24	Gonz	6 - 6	358:36	7	2	16	15	.467	9	.600	3	0 - 0
	2024-25	AR	2 - 2	118:01	2	0	4	10	.200	4	.400	0	0 - 0
	TOTAL FO	R AR	2 - 2	118:01	2	0	4	10	.200	4	.400	0	0 - 0
	TOTA	L	41 - 34	2508:50	18	12	48	107	.168	54	.505	6	0 - 0



FR | F | CYPRESS, TEXAS | BRIDGELAND HS

0 2 .000

0 0 0 0 .000

SCORE GP GS G A PTS SH SH% SOG SOG% GW PK-ATT YC RC MIN

1

0

1 .500 0 0-0

.500

.500

0

0

0 0 36

0 0 35

0 0 71

0-0

0-0

GAME-BY-GAME STATS

2 0 0 0 0 2 .000

0 0

GR | F | SEATTLE, WASH. | GONZAGA

				Ur		וש	UAM	LJIA	113						
Date	Opponent	SCORE	GP	GS	G	A	PTS	SH	SH%	SOG	SOG%	GW	PK-ATT	YC RC	MIN
08/15/2024	John Brown	7-1	*	*	1	0	2	6	.167	2	.333	0	0-0	0 0	52
08/22/2024	at Michigan St.	2-2	*	*	1	0	2	4	.200	2	.400	0	0-0	1 0	67
Totals		9-3	2	2	2	0	4	10	.200	4	.400	0	0-0	1 0	119



ROGERS 12 Ą SR | MF | GRANVILLE, OHIO | XAVIER

				٥ŀ	AME	-Bi	-GAMI	E STAI	2							
Date																MIN
08/22/2024																
Totals		2-2	1	0	0	0	0	0	.000	0	.000	0	0-0	0	0	15

SEASON HIGHS

> Minutes: 15 vs. Michigan State (8/22/24) > Goals: > Assists:

> Shots: > SOG:

CAREER HIGHS

> Minutes: 110, 3 times

- > Goals: 1, 8 times
- > Assists: 1, 8 times
- > Shots: 6 vs. Tennessee (11/11/23) > SOG: 3 vs. Tennessee (11/11/23)

				CAR	EER	STATS)					
SEASON	TEAM	GP-GS	Min.	G	Α	Pts	Shot	Shot%	SOG	SOG%	GW	PK-Att
2021-22	XU	20 - 20	1617:47	4	0	8	19	.211	7	.368	2	0 - 0
2022-23	XU	23 - 23	1829:22	3	5	11	32	.094	13	.406	0	0 - 0
2023-24	XU	22 - 22	1748:50	1	3	5	42	.024	19	.452	1	1 - 2
2024-25	AR	1 - 0	14:32	0	0	0	0	.000	0	.000	0	0 - 0
TOTAL FO	OR AR	1 - 0	14:32	0	0	0	0	.000	0	.000	0	0 - 0
TOTA	L.	66 - 65	5210:31	8	8	24	93	.086	39	.419	3	1 - 2



SEASON HIGHS

> Minutes: 81 vs. Michigan State (8/22/24)

> Goals:

> Assists:

> Shots: > SOG:

CAREER HIGHS

> Minutes: 90, 14 times (2022, 2023) > Goals: 1 at Oklahoma (8/25/22) > Assists: 2, 2 times > Shots: 3 vs. WMU (9/1/22) > SOG: 3 vs. WMU (9/1/22)

Δ	Μ	AKE	NZ	EM	ALH	A
	J	R MF B	ROKEN A	ARROW, C)KLA. U	NION

	GAME-BY-GAME STATS Date Opponent SCORE GP GS G A PTS SH SH% SOG SOG% GW PK-ATT YC RC MIN															
Date	Opponent	SCORE	GP	GS	G	A	PTS	SH	SH%	SOG	SOG%	GW	PK-ATT	YC	RC	MIN
08/22/2024	at Michigan St.	2-2	*	*	0	0	0	0	.000	0	.000	0	0-0	1	0	81
Totals		2-2	1	1	0	0	0	0	.000	0	.000	0	0-0	1	0	81

SEASON	TEAM	GP-GS	Min.	G	Α	Pts	Shot	Shot%	SOG	SOG%	GW	PK-Att
2022-23	AR	18 - 17	1243:43	2	4	8	14	.143	7	.500	2	0 - 0
2023-24	AR	22 - 21	1820:20	0	3	3	11	.000	2	.182	0	0 - 0
2024-25	AR	1 - 1	80:18	0	0	0	0	.000	0	.000	0	0 - 0
ΤΟΤΑ	L	41 - 39	3144:21	2	7	11	25	.080	9	.360	2	0 - 0
	2022-23 2023-24 2024-25	2022-23 AR 2023-24 AR	2022-23 AR 18 - 17 2023-24 AR 22 - 21 2024-25 AR 1 - 1	2022-23 AR 18 - 17 1243:43 2023-24 AR 22 - 21 1820:20 2024-25 AR 1 - 1 80:18	2022-23AR18 - 171243:4322023-24AR22 - 211820:2002024-25AR1 - 180:180	2022-23 AR 18 - 17 1243:43 2 4 2023-24 AR 22 - 21 1820:20 0 3 2024-25 AR 1 - 1 80:18 0 0	2022-23 AR 18 - 17 1243:43 2 4 8 2023-24 AR 22 - 21 1820:20 0 3 3 2024-25 AR 1 - 1 80:18 0 0 0	2022-23 AR 18 - 17 1243:43 2 4 8 14 2023-24 AR 22 - 21 1820:20 0 3 3 11 2024-25 AR 1 - 1 80:18 0 0 0 0	2022-23 AR 18 - 17 1243:43 2 4 8 14 .143 2023-24 AR 22 - 21 1820:20 0 3 3 11 .000 2024-25 AR 1 - 1 80:18 0 0 0 0 .000	2022-23AR18 - 171243:4324814.14372023-24AR22 - 211820:2003311.00022024-25AR1 - 180:180000.0000	2022-23 AR 18 - 17 1243:43 2 4 8 14 .143 7 .500 2023-24 AR 22 - 21 1820:20 0 3 3 11 .000 2 .182 2024-25 AR 1 - 1 80:18 0 0 0 0 .000 0 .000	2022-23 AR 18 - 17 1243:43 2 4 8 14 .143 7 .500 2 2023-24 AR 22 - 21 1820:20 0 3 3 11 .000 2 .182 0 2024-25 AR 1 - 1 80:18 0 0 0 0 .000 0 .000 0

CAREER STATS



15 **SABRINA JONES** FR | F | SPRINGFIELD, MO. | KICKAPOO HS

				GA	IN C.	DI	GAME	: 31A	19							
Date	Opponent	SCORE	GP	GS	G	A	PTS	SH	SH%	SOG	SOG%	GW	PK-ATT	YC	RC	MIN
08/15/2024	John Brown	7-1	*		1	0	2	2	.500	1	.500	0	0-0	0	0	31
08/22/2024	at Michigan St.	2-2	*		0	0	0	0	.500	0	.500	0	0-0	0	0	33
Totals		9-3	2	0	1	0	2	2	.500	1	.500	0	0-0	0	0	63

SEASON HIGHS

> Minutes: 33 vs. Michigan State (8/22/24)
 > Goals: 1 vs. John Brown (8/15/24)
 > Assists:
 > Shots: 2 vs. John Brown (8/15/24)
 > SOG: 1 vs. John Brown (8/15/24)
 CAREER HIGHS

> Minutes: 78 vs. Grand Canyon (9/17/23)

> Goals: 1, 2 times (2023, 2024)
 > Assists: 2 vs. Ole Miss (10/22/23)
 > Shots: 2, 3 times (2023)
 > SOG: 1, 5 times (2023, 2024)

CAREER STATS

SEASON	TEAM	GP-GS	Min.	G	Α	Pts	Shot	Shot%	SOG	SOG%	GW	PK-Att
2023-24	AR	21 - 3	666:26	1	2	4	10	.100	5	.500	0	0 - 0
2024-25	AR	2 - 0	62:28	1	0	2	2	.500	1	.500	0	0 - 0
TOTA	L	23 - 3	728:54	2	2	6	12	.167	6	.500	0	0 - 0



16 AUDREY SHACKELFOR

		_		GAN	E-	BY-GA	ME SI	TATS							
Date	Opponent	SCORE	GP GS	G	A	PTS	SH	SH%	SOG	SOG%	GW	PK-ATT	YC	RC	MIN
08/15/2024	John Brown	7-1	*	0	0	0	1	.000	0	.000	0	0-0	0	0	27
Totals		7-1	1 0	0	0	0	1	.000	0	.000	0	0-0	0	0	27

SEASON HIGHS

> Minutes: 27 vs. John Brown (8/15/24) > Goals: > Assists: > Shots: 1 vs. John Brown (8/15/24) > SOG:

CAREER HIGHS

> Minutes: 26 vs. John Brown (8/15/24)

> Goals:

> Assists:

> Shots: 1 vs. John Brown (8/15/24)

> SOG:

CAREER STATS

SEASON	TEAM	GP-GS	Min.	G	Α	Pts	Shot	Shot%	SOG	SOG%	GW	PK-Att
2024-25	Ark	1 - 0	26:36	0	0	0	1	.000	0	.000	0	0 - 0
TOTA	L	1 - 0	26:36	0	0	0	1	.000	0	.000	0	0 - 0





GAME-BY-GAME STATS

SO | D | PLANO, TEXAS | PLANO WEST HS

SCORE GP GS G A PTS SH SH% SOG SOG% GW PK-ATT YC RC MIN

0

0

0 .000

.000

.000 0 0-0

0 0-0

0 0-0

0 0

1 1

1 1 139

69

70

GAME-BY-GAME STATS

0 0

2 1 .000

0 0 .000

2 1 .000

	SEASON I
Minutes:	
Goals:	
Assists:	
Shots:	
SOG:	

CAREER HIGHS > Minutes: 81 at Clemson (9/7/23)

> Goals: 1, 2 times (2023)
> Assists: 1, 2 times (2023)
> Shots: 4 vs. Mississippi State (10/26/23)

> SOG: 2 at Texas A&M (9/24/23)

CAREER STATS

	-											
SEASON	TEAM	GP-GS	Min.	G	Α	Pts	Shot	Shot%	SOG	SOG%	GW	PK-Att
2023-24	Ark	22 - 16	1107:04	2	3	7	26	.077	11	.423	1	0 - 0
TOTA	L.	22 - 16	1107:04	2	3	7	26	.077	11	.423	1	0 - 0



18

Date

Totals

08/15/2024

08/22/2024

Opponent

John Brown

at Michigan St.

SEASON HIGHS

> Minutes: 70 vs. Michigan State (8/22/24)
 > Goals:
 > Assists: 2 vs. John Brown (8/15/24)
 > Shots: 1 vs. John Brown (8/15/24)

CAREER HIGHS

> Minutes: 90 vs. Mississippi State (10/26/23)
 > Goals: 1 vs Alabama (9/21/23)
 > Assists: 2 vs. John Brown (8/15/24)
 > Shots: 2, 2 times (2023)
 > SOG: 2 vs Alabama (9/21/23)

CAREER STATS

7-1

2-2

9-3

* * 0 2

* *

2 2 0 2

SEASON	TEAM	GP-GS	Min.	G	Α	Pts	Shot	Shot%	SOG	SOG%	GW	PK-Att
2023-24	AR	22 - 18	1319:08	1	3	5	16	.063	5	.313	0	0 - 0
2024-25	AR	2 - 2	138:15	0	2	2	1	.000	0	.000	0	0 - 0
ΤΟΤΑ	L	24 - 20	1457:23	1	5	7	17	.059	5	.294	0	0 - 0

> SOG:



BOYD FR | MF | HIGHLANDS RANCH, COLO. | MTN VISTA HS

					GAN	It-t	5Y-6A	MF 2	IAI 2							
Date	Opponent	SCORE	GP	GS	G	A	PTS	SH	SH%	SOG	SOG%	GW	PK-ATT	YC	RC	MIN
08/15/2024	John Brown	7-1	*		0	0	0	1	.000	0	.000	0	0-0	0	0	24
Totals		7-1	1	0	0	0	0	1	.000	0	.000	0	0-0	0	0	24

> Minutes: 24 vs. John Brown (8/15/24) > Goals: > Assists: > Shots: 1 vs. John Brown (8/15/24)

> SOG:

CAREER HIGHS

> Minutes: 23 vs. John Brown (8/15/24)

> Goals:

> Assists:

> Shots: 1 vs. John Brown (8/15/24)

> SOG:

CAREER STATS

SEASON	TEAM	GP-GS	Min.	G	Α	Pts	Shot	Shot%	SOG	SOG%	GW	PK-Att
2024-25	Ark	1 - 0	23:02	0	0	0	1	.000	0	.000	0	0 - 0
ΤΟΤΑ	L	1 - 0	23:02	0	0	0	1	.000	0	.000	0	0 - 0



SEASON HIGHS

> Minutes: 77 vs. John Brown (8/15/24) > Goals: > Assists: > Shots: 1 vs. Michigan State (8/22/24) > SOG:

CAREER HIGHS

> Minutes: 90, 17 times > Goals: 1, 6 times > Assists: 3. 2 times > Shots: 5, 2 times > SOG: 4 vs. Montana (9/5/21)

				CA	REER	STATS						
SEASON	TEAM	GP-GS	Min.	G	Α	Pts	Shot	Shot%	SOG	SOG%	GW	PK-Att
2021-22	Gonz	20 - 20	1360:43	4	7	15	43	.093	23	.535	1	0 - 0
2022-23	Gonz	18 - 18	1510:04	1	3	5	18	.056	13	.722	0	0 - 0
2023-24	Gonz	20 - 20	1615:05	1	12	14	18	.056	9	.500	0	0 - 0
2024-25	AR	2 - 2	150:08	0	0	0	1	.000	0	.000	0	0 - 0
TOTAL FO	DR AR	2 - 2	150:08	0	0	0	1	.000	0	.000	0	0 - 0
ТОТА	L	60 - 60	4636:00	6	22	34	80	.075	45	.563	1	0 - 0

()) SR | D | MERIDIAN, IDAHO | GONZAGA

				GA	ME	BY	-GAM	E ST/	ITS							
Date	ate Opponent SCORE GP GS G A PTS SH SH% SOG SOG% GW PK-ATT YC RC MII															MIN
08/15/2024																77
08/22/2024	at Michigan St.	2-2	*	*	0	0	0	1	.000	0	.000	0	0-0	0	0	74
Totals		9-3	2	2	0	0	0	1	.000	0	.000	0	0-0	0	0	151



21 AVA TANKERSLEY GR | F | SAINT PETERS, MO. | FT. ZUMWALT HS

				GA	ME	-BÅ	-GAM	E ST/	ITS							
Date																
08/15/2024	John Brown	7-1	*	*	2	2	6	6	.333	4	.667	1	0-0	0	0	63
08/22/2024	at Michigan St.	2-2	*	*	0	0	0	1	.286	1	.714	0	0-0	0	0	87
Totals		9-3	2	2	2	2	6	7	.286	5	.714	1	0-0	0	0	150

 > Minutes: 87 vs. Michigan State (8/22/24)

 > Goals: 2 vs. John Brown (8/15/24)

 > Assists: 2 vs. John Brown (8/15/24)

 > Shots: 6 vs. John Brown (8/15/24)

 > SOG: 4 vs. John Brown (8/15/24)

 CAREER HIGHS

> Minutes: 110 vs. Memphis (11/20/22)
 > Goals: 2, 2 times (2022, 2024)
 > Assists: 3, 2 times (2021, 2022)
 > Shots: 6, 3 times
 > SOG: 6 at Grand Canyon (9/11/22)

					CA	REER	<u>STATS</u>						
	SEASON	TEAM	GP-GS	Min.	G	Α	Pts	Shot	Shot%	SOG	SOG%	GW	PK-Att
	2020-21	AR	16 - 15	1087:51	4	3	11	35	.114	16	.457	2	0 - 0
	2021-22	AR	21 - 9	930:56	5	6	16	32	.156	17	.531	0	0 - 0
2021-22 AR 21-9 930:56 5 6 16 32 .156 17 .531 0 0-0 2022-23 AR 22-22 1584:34 9 12 30 59 .153 37 .627 2 0-0													
	2023-24	AR	22 - 22	1559:03	8	5	21	57	.140	25	.439	3	1 - 1
	2024-25	AR	2 - 2	149:13	2	2	6	7	.286	5	.714	1	0 - 0
	ΤΟΤΑ	L	83 - 70	5311:36	28	28	84	190	.147	100	.526	8	1 - 1



> Minutes: 60 vs. John Brown (8/15/24)
 > Goals:
 > Assists: 1 vs. John Brown (8/15/24)
 > Shots: 2 vs. John Brown (8/15/24)

Soc: 1 vs. John Brown (8/15/24)
 Soc: 1 vs. John Brown (8/15/24)

CAREER HIGHS

> Minutes: 73 vs. Ohio State (11/18/22)
> Goals: 1, 3 times

> Assists: 1, 3 times

> Shots: 4 vs. WMU (9/1/22)

> SOG: 2 vs. WMU (9/1/22)

22 AINSLEY ERZEN JR | F | DES MOINES, IOWA | CARLISLE HS

				GA	ME-	BY	GAMI	E STA	TS							
Date	Opponent	SCORE	GP	GS	G	A	PTS	SH	SH%	SOG	SOG%	GW	PK-ATT	YC	RC	MIN
08/15/2024	John Brown	7-1	*	*	0	1	1	2	.000	1	.500	0	0-0	0	0	60
08/22/2024	at Michigan St.	2-2	*		0	0	0	0	.000	0	.500	0	0-0	0	0	23
Totals		9-3	2	1	0	1	1	2	.000	1	.500	0	0-0	0	0	82

CAREER STATS

		-											
	SEASON	TEAM	GP-GS	Min.	G	Α	Pts	Shot	Shot%	SOG	SOG%	GW	PK-Att
	2022-23	AR	22 - 5	777:13	2	2	6	14	.143	5	.357	1	0 - 0
	2023-24	AR	20 - 3	557:32	2	0	4	10	.200	4	.400	1	0 - 0
	2024-25	AR	2 - 1	81:44	0	1	1	2	.000	1	.500	0	0 - 0
ľ	ΤΟΤΑ	L	44 - 9	1416:29	4	3	11	26	.154	10	.385	2	0 - 0

24/



JR | D | MURFREESBORO, TENN. | OAKLAND HS

				GA	ME	-BY	-GAM	E STA	ITS							
Date	ate Opponent SCORE GP GS G A PTS SH SH% SOG SOG% GW PK-ATT YC RC MIN															MIN
08/15/2024	John Brown	7-1	*	*	0	0	0	0	.000	0	.000	0	0-0	0	0	90
08/22/2024	at Michigan St.	2-2	*	*	0	0	0	0	.000	0	.000	0	0-0	0	0	90
Totals		9-3	2	2	0	0	0	0	.000	0	.000	0	0-0	0	0	180

> Minutes: 90, 2 times

> Goals:

> Assists:

> Shots:

> SOG:

CAREER HIGHS > Minutes: 110, 2 times (2022)

> Goals:

> Assists:

> Shots: 1, 6 times (2022, 2023)

> SOG:

CAREER STATS

SEASON	TEAM	GP-GS	Min.	G	Α	Pts	Shot	Shot%	SOG	SOG%	GW	PK-Att
2022-23	AR	22 - 21	1877:56	0	0	0	4	.000	0	.000	0	0 - 0
2023-24	AR	20 - 12	1257:27	0	0	0	2	.000	0	.000	0	0 - 0
2024-25	AR	2 - 2	180:00	0	0	0	0	.000	0	.000	0	0 - 0
TOTA	L	44 - 35	3315:23	0	0	0	6	.000	0	.000	0	0 - 0



> Goals:

> Assists:

> Shots: > SOG:

CAREER HIGHS

> Minutes: 77 at Saint Louis (8/18/22) > Goals: 2 vs. Lamar (9/12/21) > Assists: 2 vs. Auburn (11/4/21) > Shots: 5 vs. Lamar (9/12/21)

>	SOG:	4	VS.	Lamar	(9/12/21)	

					CARE	ER STAT	S					
SEASON	TEAM	GP-GS	Min.	G	Α	Pts	Shot	Shot%	SOG	SOG%	GW	PK-Att
2021-22	Ark	18 - 0	305:36	4	2	10	12	.333	7	.583	0	0 - 0
2022-23	Ark	1 - 1	77:02	0	0	0	0	.000	0	.000	0	0 - 0
2023-24	Ark	15 - 1	349:08	0	0	0	9	.000	3	.333	0	0 - 0
2024-25	Ark	1 - 0	13:12	0	0	0	0	.000	0	.000	0	0 - 0
ΤΟΤΑ	L	35 - 2	744:57	4	2	10	21	.190	10	.476	0	0 - 0

SR | D/MF | JENKS, OKLA. | JENKS HS

									-							
					GAN	IE-I	BY-GA	ME S'	TATS							
Date	Opponent	SCORE	GP	GS	G	A	PTS	SH	SH%	SOG	SOG%	GW	PK-ATT	YC	RC	MIN
08/15/2024	John Brown	7-1	*		0	0	0	0	.000	0	.000	0	0-0	0	0	14
Totals		7-1	1	0	0	0	0	0	.000	0	.000	0	0-0	0	0	14



> Minutes: > Goals: > Assists: > Shots: > SoG: CAREER HIGHS > Minutes: > Goals: > Assists:

> Shots:

> SOG:

CAREER STATS



SEASON HIGHS

> Minutes: 90 vs. Michigan State (8/22/24)
 > Goals:

> Assists:

> Shots: 1, 2 times

> SOG: 1 vs. Michigan State (8/22/24)

CAREER HIGHS

> Minutes: 90 vs. Michigan State (8/22/24)

> Goals:

> Assists:

> Shots: 1, 2 times

> SOG: 1 vs. Michigan State (8/22/24)

26 JALYN BROWNLEE FR | D/MF | O'FALLON, MO. | FT ZUMWALT SOUTH HS GAME-BY-GAME STATS

FR | F | NORCROSS, GA. | NORCROSS HS

GAME-BY-GAME STATS

Date	Opponent	SCORE	GP	GS	G	A	PTS	SH	SH%	SOG	SOG%	GW	PK-ATT	YC	RC	MIN
08/15/2024	John Brown	7-1	*	*	0	0	0	1	.000	0	.000	0	0-0	0	0	61
08/22/2024	at Michigan St.	2-2	*	*	0	0	0	1	.000	1	.500	0	0-0	1	0	90
Totals		9-3	2	2	0	0	0	2	.000	1	.500	0	0-0	1	0	151

CAREER STATS

SEASON	TEAM	GP-GS	Min.	G	Α	Pts	Shot	Shot%	SOG	SOG%	GW	PK-Att
2024-25	AR	2 - 2	150:01	0	0	0	2	.000	1	.500	0	0 - 0
ΤΟΤΑ	L	2 - 2	150:01	0	0	0	2	.000	1	.500	0	0 - 0

-- - - --- -



> Minutes: > Goals: > Assists: > Shots: > SOG: CAREER HIGHS > Minutes: > Goals: > Assists:

> Shots: > SOG:

/ 300.

CAREER STATS

JE

 $\left[\Lambda
ight]$


EE A

GAME-BY-GAME STATS

JR | D | PASSAGEFORT, JAMAICA | DAYTONA STATE

U'

2







> Shots:

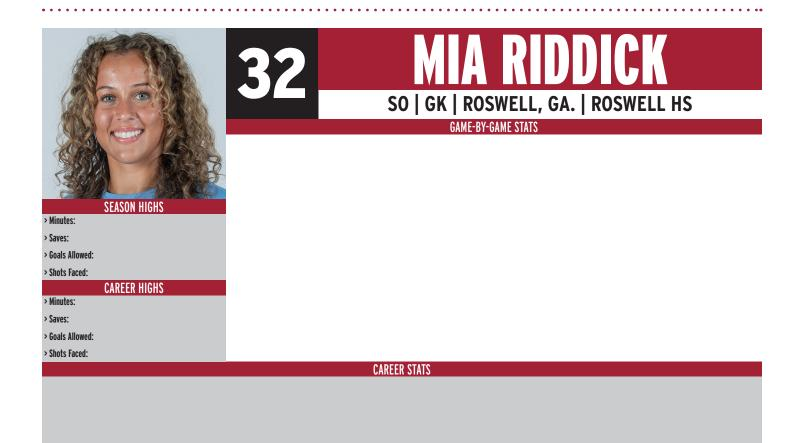
> SOG:

CAREER STATS

AH SPA

SO | D | DRIPPING SPRINGS, TEXAS | DRIPPING SPRINGS HS

GAME-BY-GAME STATS





33 SOPHIA ARAGON SR | F | ESCONDIDO, CALIF. | CATHEDRAL CATHOLIC HS

				6A	MF.	-BJ.	GAMI	5 3 I A	12							
Date	Opponent	SCORE	GP	GS	G	A	PTS	SH	SH%	SOG	SOG%	GW	PK-ATT	YC	RC	MIN
08/15/2024	John Brown	7-1	*		0	0	0	2	.000	2	1.000	0	0-0	0	0	24
08/22/2024	at Michigan St.	2-2	*		0	0	0	0	.000	0	1.000	0	0-0	0	0	10
Totals		9-3	2	0	0	0	0	2	.000	2	1.000	0	0-0	0	0	33

SCRSON 111013 > Minutes: 24 vs. John Brown (8/15/24) > Goals: > Assists: > Shots: 2 vs. John Brown (8/15/24) > SOG: 2 vs. John Brown (8/15/24)

CAREER HIGHS

> Minutes: 76 vs. Alabama (10/7/21)
 > Goals: 1, 6 times (2021, 2023)
 > Assists: 2 vs. Notre Dame (11/21/21)
 > Shots: 6 vs. Ole Miss (9/26/21)
 > SOG: 3, 2 times (2021, 2023)

				<u> </u>	AREE	<u>r stats</u>						
SEASON	TEAM	GP-GS	Min.	G	Α	Pts	Shot	Shot%	SOG	SOG%	GW	PK-Att
2021-22	AR	24 - 8	990:24	1	7	9	44	.023	14	.318	0	0 - 0
2022-23	AR	15 - 4	373:27	0	1	1	8	.000	2	.250	0	0 - 0
2023-24	AR	22 - 11	871:21	6	1	13	24	.250	15	.625	1	0 - 0
2024-25	AR	2 - 0	32:37	0	0	0	2	.000	2	1.000	0	0 - 0
ΤΟΤΑ	L	63 - 23	2267:49	7	9	23	78	.090	33	.423	1	0 - 0

.



SEASON HIGHS

> Minutes: 32 vs. John Brown (8/15/24)

> Goals: > Assists: 1 vs. John Brown (8/15/24)

> Shots:

> SOG:

CAREER HIGHS

> Minutes: 56 vs. Arkansas State (8/28/22)

> Goals:

> Assists: 1, 2 times

> Shots: 3, 2 times (2022)

> SOG: 1, 5 times (2022, 2023)

36	TAYLOR BERMAN
	JR F OVERLAND PARK, KAN. BLUE VALLEY WEST

					GAN	IE-I	BY-GA	MF 2	IAIS							
Date	Opponent	SCORE	GP	GS	G	A	PTS	SH	SH%	SOG	SOG%	GW	PK-ATT	YC	RC	MIN
08/15/2024	John Brown	7-1	*		0	1	1	0	.000	0	.000	0	0-0	0	0	32
Totals		7-1	1	0	0	1	1	0	.000	0	.000	0	0-0	0	0	32

						CARE	<u>ER STAT</u>	S					
[SEASON	TEAM	GP-GS	Min.	G	A	Pts	Shot	Shot%	SOG	SOG%	GW	PK-Att
	2022-23	Ark	22 - 2	617:48	0	1	1	15	.000	5	.333	0	0 - 0
	2023-24	Ark	13 - 0	233:12	0	0	0	5	.000	2	.400	0	0 - 0
	2024-25	Ark	1 - 0	31:30	0	1	1	0	.000	0	.000	0	0 - 0
ĺ	ΤΟΤΑ	L	36 - 2	882:30	0	2	2	20	.000	7	.350	0	0 - 0



2	TAYLOR TOMMACK
	SO D SAN ANTONIO, TEXAS TOM C CLARK HS
	GAME-BY-GAME STATS

GAME-BY-GAME STATS

0 1

0 0

0 0

2 0 0 0

FR | F | EULESS, TEXAS | TRINITY HS

.000

0 0 .000

0 1 .000

SCORE GP GS G A PTS SH SH% SOG SOG% GW PK-ATT YC RC MIN

0

0

0

.000

.000 0 0-0

.000

0

0 0-0

0-0

12

0 0

0 0 4

0 0 15

Date

Totals

Opponent

08/15/2024 John Brown

08/22/2024 at Michigan St.

> Minutes: > Goals: > Assists: > Shots: > SOG:

CAREER HIGHS

> Minutes: 11 at Oklahoma (8/25/22)

> Goals:

> Assists:

> Shots:

> SOG:

CAREER STATS

SEASON	TEAM	GP-GS	Min.	G	Α	Pts	Shot	Shot%	SOG	SOG%	GW	PK-Att
2022-23	Ark	4 - 0	36:23	0	0	0	0	.000	0	.000	0	0 - 0
ΤΟΤΑ	L	4 - 0	36:23	0	0	0	0	.000	0	.000	0	0 - 0



SEASON HIGHS

> Minutes: 12 vs. John Brown (8/15/24) > Goals: > Assists: > Shots: 1 vs. John Brown (8/15/24) > SOG:

CAREER HIGHS

> Minutes: 44 vs. Arkansas State (8/17/23) > Goals: 1 vs. Oregon (8/24/23) > Assists: 1 vs. Milwaukee (8/31/23) > Shots: 2 vs. Arkansas State (8/17/23) > SOG: 1, 3 times

CAREER STATS

7-1 *

2-2

9-3

*

SEASON	TEAM	GP-GS	Min.	G	Α	Pts	Shot	Shot%	SOG	SOG%	GW	PK-Att
2023-24	AR	8 - 0	155:44	1	1	3	4	.250	3	.750	0	0 - 0
2024-25	AR	2 - 0	14:42	0	0	0	1	.000	0	.000	0	0 - 0
ΤΟΤΑ	L	10 - 0	170:26	1	1	3	5	.200	3	.600	0	0 - 0



ZOE SUS SO | MF | WILKESBORO, N.C. | WILKES CENTRAL HS

				GA	ME	BÅ	GAME	: STA	TS							
Date	Opponent	SCORE	GP	GS	G	A	PTS	SH	SH%	SOG	SOG%	GW	PK-ATT	YC	RC	MIN
08/15/2024	John Brown	7-1	*		1	2	4	3	.333	1	.333	0	0-0	0	0	42
08/22/2024	at Michigan St.	2-2	*	*	1	0	2	1	.500	1	.500	0	0-0	0	0	54
Totals		9-3	2	1	2	2	6	4	.500	2	.500	0	0-0	0	0	95

SEASON HIGHS > Minutes: 54 vs. Michigan State (8/22/24) > Goals: 1, 2 times > Assists: 2 vs. John Brown (8/15/24) > Shots: 3 vs. John Brown (8/15/24) > SOG: 1, 2 times

CAREER HIGHS

> Minutes: 68 vs. Vanderbilt (11/1/22)
 > Goals: 1, 4 times (2022, 2024)
 > Assists: 2 vs. John Brown (8/15/24)
 > Shots: 4 vs. Ohio State (11/18/22)
 > SOG: 3 vs. Missouri State (11/11/22)

CAREER STATS

	SEASON	TEAM	GP-GS	Min.	G	Α	Pts	Shot	Shot%	SOG	SOG%	GW	PK-Att
	2022-23	AR	18 - 7	646:53	2	1	5	15	.133	8	.533	0	0 - 0
I	2024-25	AR	2 - 1	94:26	2	2	6	4	.500	2	.500	0	0 - 0
ľ	ΤΟΤΑ	L	20 - 8	741:19	4	3	11	19	.211	10	.526	0	0 - 0

31/

.

2024 Razorback Soccer Photo Roster

