

### GAME TWO • at Arkansas • November 8 • 10:30 a.m.



### EAST TEXAS A&M LIONS (1-0) **ARKANSAS RAZORBACKS (0-1)** Fri., November 8, 10:30 a.m. Fayetteville, Ark. • Bud Walton Arena



### AZORBACKS

- Arkansas hosted Fairfield in the season opener on Monday, falling 81-67 to the Stags, who advanced to the NCAA Tournament a year ago.
- The Razorbacks went 18-15 last season and 6-10 in the SEC. In the new-look SEC, the Hogs were picked to finish 16th in the SEC by the media.
- Izzy Higginbottom scored 22 points to lead the Razorbacks against Fairfield, while Jenna Lawrence picked up a double-double with 11 points and 10 rebounds.
- This is the first documented meeting between the two programs.

- The Lions led UNT Dallas by just two points after the first quarter in Monday's season opener, but went on a 20-5 run in the second quarter and rolled to a 75-50 win over the Trailblazers.
- Returners Jordyn Newsome, Cora Horvath, and Jasmine Payne led the Lions in scoring with Newsome totaling 18, Horvath scoring 12, and Payne adding 10.
- This is the first road game of the season for the Lions, who went 4-10 in true road games a year ago and is the program's first game against an SEC opponent since playing at Mississippi State in 2022-23.

#### Cora Horvath 5-7 • Guard • Sophomore

Oberwart, Austria

Jordyn Newsome

	ieo Rocii	octione C	numberg
Pts	Reb	Ast	3PT%
12.0	5.0	1.0	57.1



Scored 12 points with five rebounds in opene Enters second season with the Lions, played two

Sophomore from Austria, but previously played at

Played for under-16, under 18, under-20 Austrian

Played 27 games a year ago, starting 13 and averaged

Theo-Koch-Schule-Gruberg in Germany

National Teams

3.7 rebounds per game.

originally from The Netherlands

the season due to injury

ears at Coastal Carolina 5-8 • Guard • Senior 2023-24 SLC Newcomer of the Year Irving, Texas 2024-25 preseason second team all-Southland MacArthur HS

Led the team with 18 points and five rebounds in the season-opening win over UNT Dallas, making four three-pointers

Played six games a year ago before missing the rest of

Made season debut in the starting lineup against UNT Dallas, scoring two points in 13 minutes played

FG% Reb Ast 18.0 5.0 1.0 42.9

Jamy De Kock 5-11 • Guard/Forward • Junior Woudrichem, The Netherlands Laramie County CC

Pts	Reb	Ast	FG%
2.0	2.0	3.0	50.0

**Nykesha Sanders** 5-7 • Guard • Senior Detroit, Mich. Chandler Park Acad (Tarleton)

Pts	Reb	Stl	Blk
2.0	1.0	3.0	2.0

Alva Hedrich

6-2 • Forward • Junior

Muecke, Germany West Virginia Tech Pts Reb Ast FG% 9.0 14.0 1.0 80.0



aris Junior College prior to that Appeared in 27 games and started four games, totaling

28 points, 21 rebounds, 40 assists, and 11 steals at TSU Started the game against UNT Dallas, scoring two points, while recording two steals and three blocks in 33 minutes played.



- Junior transfer from West Virginia Tech, originally from Germany
- Two-time Riverstates Conference team honoree at WVU Tech
- Averaged 12.7 points, nine rebounds, and 2.2 assists

Totaled nine points and 14 rebounds in opener

### SCHEDULE/RESULTS

b	Date	Opponent	Time
	11/4/24	UNT DALLAS	W, 75-50
	11/8/24	at Arkansas	10:30 a.m.
_	11/12/24	LETOURNEAU	6:30 p.m.
	11/14/24	at Baylor	7 p.m.
	11/18/24	UT ARLINGTON	6:30 p.m.
٦	11/21/24	at Texas Southern	4 p.m.
		vs. Seattle%	Noon MST
1	11/30/24	at Grand Canyon%	2:30 p.m. MST
	12/7/24	at Abilene Christian	1 p.m.
	12/14/24	at Houston Christian*	1 p.m.
	12/20/24	at UIW*	1 p.m.
	1/2/25	NICHOLLS*	6:30 p.m.
	1/4/25	MCNEESE*	Noon
7	1/9/25	at UTRGV*	6:30 p.m.
	1/16/25	SOUTHEASTERN*	6:30 p.m.
	1/18/25	NEW ORLEANS*	Noon
-1	1/23/25		6:30 p.m.
	1/25/25	at Lamar*	3 p.m.
	1/30/25	A&M-CORPUS CHRISTI*	6:30 p.m.
	2/1/25	NORTHWESTERN STAT	E* Noon
١	2/6/25	at McNeese*	6 p.m.
	2/8/25	at Nicholls*	1 p.m.
		SFA*	6:30 p.m.
	2/15/25	LAMAR*	Noon
		at New Orleans*	6:30 p.m.
	ı	at Southeastern*	1 p.m.
	2/27/25	HOUSTON CHRISTIAN*	6:30 p.m.
	3/1/25	UIW*	Noon
	3/5/25	at Northwestern State*	6:30 p.m.
	3/10-13	SLC Tournament#	TBA
	l		

A&M-Commerce Quick Facts

# indicates Southland Tournament game (Lake Charles, La.)

ALL CAPS indicates home games at the Field House

& indicates GCU Thanksgiving Classic (Phoenix)

\* indicates Southland Conference game

Adii-Collillerce	- Guick Facts
Location	Commerce, TX
Founded	1889
Enrollment	11,580
Nickname	Lions
Colors	Blue and Gold
Abbreviation	TAMUC
Arena	The Field House
Affiliation	NCAA Division I
Conference	Southland
President	Dr. Mark Rudin
Athletic Director	Jim Curry

#### Media Contact

Avi Mehta • Assistant AD for Communications (732) 407-5640 Avi.Mehta@tamuc.edu

### **EAST TEXAS AGM**



### **WOMEN'S BASKETBALL**

### Head Coach Valerie King



Valerie King, a veteran collegiate coach at the Division I level was abbed as the next women's basketball coach at East Texas A&M by Director of Athletics Jim Curry in April 2023. She is the ninth head coach in program history.

King guided the Lions to 15 wins. which is the program record under a first-year coach, and continued long-standing streaks of playing in the postseason and advanced to

the SLC Tournament Semifinals for the second straight year.

She came to Commerce after spending the last seven seasons on the coaching staff at New Mexico, including serving as associate head coach for the Lobos in 2022-23.

King has had success at every level during her career as a player and coach. During her time at New Mexico the program went 141-78 (.644) and earned a postseason berth five times.

New Mexico won 20 games or more four times and won the on 2020-21 regular season title. The Lobo teams were exceptional on offense during her time in Albuquerque as UNM finished in the Top 20 nationally in three-pointers made in each of the last three seasons, finishing third in 2021-22.

Prior to New Mexico, King also worked with coach Mike Bradbury at Wright State for six years. The Raiders made five postseason appearances with King on the staff, including the NCAA Tournament in 2013-14.

Prior to Wright State, King spent three seasons on the staff at Morehead State. In 2009-10, Morehead State led the NCAA in three-pointers made per game (10.3). That year Morehead State finished 22-11.

As a player, King was a four-year starter for the University of Cincinnati from 2000-04. She ended her Bearcat career as the all-time leader in three-pointers made with 338, which was also the Conference USA record at the time and is second now.

A native of Washington Court House, Ohio, King graduated from Cincinnati with a degree in communication and earned a master's degree from Louisville in sports administration. King and her husband Brandon have two children, Camden and Emersyn.

### East Texas A&M Assistants





Trevor Move





Madi Washington

#### 

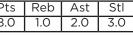
Facebook: East Texas A&M Lion Athletics Twitter: @Lion\_WBB, @Lion\_Athletics Instagram: @ETAMU\_WBB, @Lion\_Athletics Website: www.LionAthletics.com

YouTube: Lion Athletics

2024-25 East Texas A&M Women's Basketball

Nina Horvath 5-8 • Guard • Sophomore Obertwart, Austria **UNC** Greensboro

Pts Reb Ast Stl 8.0 3.0 1.0 2.0



Keiori Lee

5-10 • Guard • Senior Flint, Mich.

Avondale Senior HS (UT Arlington)

Pts	Reb	Ast	Sti
0.0	0.0	0.0	0.0

J'Unti Franklin 5-6 • Guard • Junior Natchitoches, La. Butler CC

Pts	Reb	Ast	DReb
0.0	2.0	1.0	2.0

Ahmya Boyce 5-6 • Guard • Senior Newport News, Va. Woodside HS (Moberly Area CC)

Pts	Reb	Ast	Stl
0.0	0.0	0.0	0.0

Makenna Armstrong 6-2 • Forward • Freshman Rockwall, Texas Rockwall HS

Pts	Reb	Ast	FG%
0.0	0.0	0.0	0.0
Jasmine Payne			

6-0 • Forward • Senior Montgomery, Ala. Sidney Lanier HS (Tyler JC)

l	Pts	Reb	Ast	Stl
I	10.0	5.0	0.0	0.0

Hannah Humphrey 5-7 • Guard • Senior Kendleton, Texas Lamar Consolidated (UTA)

Pts	Reb	Ast	DReb
3.0	5.0	0.0	3.0

34	Nyaluak Dak
	6-2 • Forward • Freshman Lincoln. Neb.
	Lincoln Southeast HS

Pts	Reb	Ast	FG%
9.0	4.0	0.0	80.0

	Ti	rinity N	4orela	nd
- 4	6-:	2 • Forwa	rd • Junio	or

-2-

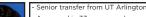
Pts 2.0

2 • Forwa narlotte, N nambers F	A SE		
Reb		FT%	
4.0	1.0	100.0	

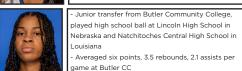
om Austria and twin sister with Cora Horvath. Appeared in 10 games and scored 23 points, one

block, four steals, four rebounds, and four assists at UNCG

Recorded eight points, three steals, and two assists in the opener against UNT Dallas



Appeared in 33 games and averaged 3.1 points, 2.6 rebounds per game, while totaling 29 assists, 16 steals, and eight blocks with the Mavericks



Enters second season with program, a transfer from Moberly Area CC (Missouri)

> - Started 43 games and appeared in 61 games at Moberly Area CC, averaging 6.1 points in junior college career

Played 18 minutes in the win over UNT Dallas

Started all games, scoring in double digits in 19 games, eigth in SLC in three-point percentage last year



Did not appear in the game against UNT Dallas

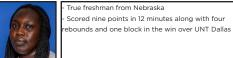


Scored 10 off the bench against UNT Dallas along with

five rebounds



- Scored three points along with five rebounds in the win over UNT Dallas





- Junior transfer from Gardner-Webb and played at Kansas City as well

- Played in 21 games and averaged 3.5 points at Gardner-Webb, played 23 games at Kansas City

Scored two points at the line in five minutes, while grabbing four rebounds in five minutes of action gainst UNT Dallas

# EAST TEXAS A&M



# **WOMEN'S BASKETBALL**

T	he Ki	ng File		
	ducatio			
С	ollege		Cincinnat	i, 2004
		RESUME		21.0
	<u>ear</u> 023-24	School East Texas A&	Overall M 15-16	<u>SLC</u> 8-10
_		East Texas A&		
T	otals	First Season	16-16	8-10
2	024-25	Southland Pr	eseason Po	<u></u>
1.	Lam	ar (19)		236
2	Sout	heastern (5)		213
3	Теха	s A&M-Corpus (	Christi	200
4	Step	hen F. Austin		193
6.	EAS	T TEXAS A&M		112
		olls		
		Orleans		
		GV		
		hwestern State.		
		eese		
_		ston Christian		
		SLC Preseason	All-Conferei	<u>ice</u>
E	IRST TEA	<u>4M</u>		
N	lame		Sc	hool
A	kasha D	avis		<u>amar</u>
<u>s</u>	abria De	an		<u>amar</u>
<u>L</u>	exi Alexa	ander	Southe	<u>astern</u>
M	lireia Ag	uado Texas A	&M-Corpus (	<u>Christi</u>
<u>P</u>	aige Alle	en Texas A	&M-Corpus (	<u>Christi</u>
<u>s</u>	ECOND	TEAM .		
В	ritiya Cu	rtis	Ni	cholls
A	shlyn Tra	aylor		SFA
T	aylor Bel	ı .	Southe	astern
J	alencia P	Pierre	Souther	astern
		NEWSOME		

No. Name	Pos.	Ht. Yr.	Hometown	High / Previous School
0 Cora Horva	th So.	G 5-7	Oberwart, Austria	Theo-Koch-Schule Grünberg
1 Keiori Lee	Sr.	G 5-10	Flint, Mich.	Avondale Senior HS/UT Arlington
2 Jordyn Nev	vsome Sr.	G 5-8	Irving, Texas	MacArthur HS/Coastal Carolina
3 Nina Horva	th So.	G 5-8	Oberwart, Austria	Theo-Koch-Schule Grünberg/UNC Greensboro
4 Jamy De Ko	ock Jr.	G/F 5-11	Woudrichem, The Ne	etherlands CS De Hoven Schans/Laramie County CC
5 Nykesha Sa	inders Sr.	G 5-7	Detroit, Mich.	Chandler Park Academy/Tarleton
7 J'Unti Franl	klin Jr.	G 5-6	Natchitoches, La.	Natchitoches Central HS/Lincoln HS/Butler CC
10 Ahmya Boy	rce Sr.	G 5-6	Newport News, V	a. Woodside HS/Moberly Area CC
11 Makenna A	rmstrong Fr.	F 6-2	Rockwall, Texas	Rockwall HS
21 Jasmine Pa	yne Sr.	F 6-0	Montgomery, Ala.	Sidney Lanier HS/Tyler JC
22 Hannah Hu	mphrey Sr.	G 5-7	Kendleton, Texas	Lamar Consolidated HS/UT Arlington
35 Nyaluak Da	k Fr.	F 6-2	Lincoln, Neb.	Lincoln Southeast HS
44 Trinity More	eland Jr.	F 6-2	Charlotte, N.C.	Julius L. Chambers HS/Gardner-Webb
54 Alva Hedric	ch Jr.	F 6-2	Muecke, Germany	Theo-Koch-Schule Grünberg/West Virginia Tech

#### **COACHING STAFF**

Head Coach: Valerie King (Second Season)

Assistant Coaches: Brechelle Beachum, Trevor Moyer

Jaedyn De La Cerda

Director of Basketball Operations: Madi Washington

**Pronunciation Guide** 

0 - hor-VATH

1 - key-AA-ree

3 - hor-VATH

4 | 1 | 1

4 - duh-coke 5 - NY-key-sha

7 - jay-ON-tee

10 - uh-MY-yeah 35 - ny-LOCK 54 - HEAD-rich

### EAST TEXAS A&M



### **WOMEN'S BASKETBALL**

2024-25 Southland Standings							
SCHOOL	CONF	PCT.	OVERALL	PCT.	STREAK		
A&M-Corpus Christi	0-0	.000	1-0	1.000	W1		
EAST TEXAS A&M	0-0	.000	1-0	1.000	W1		
Lamar	0-0	.000	1-0	1.000	W1		
McNeese	0-0	.000	1-0	1.000	W1		
Northwestern State	0-0	.000	1-0	1.000	W1		
SFA	0-0	.000	1-0	1.000	W1		
Southeastern	0-0	.000	1-0	1.000	W1		
UTRGV	0-0	.000	1-0	1.000	W1		
Nicholls	0-0	.000	0-0	.000			
HCU	0-0	.000	0-1	.000	L1		
New Orleans	0-0	.000	O-1	.000	L1		
UIW	0-0	.000	O-1	.000	L1		

### **Team Notes**

#### **Brand New Waters**

- The Lions are in the third season in NCAA Division I and the Southland Conference.
- This is the first time the Lions are changing conferences in program history.
- A&M-Commerce is eligible for the NCAA Tournament in the 2026-27 season.

#### Some New Threads

- On Thursday, Texas A&M University System Board of Regents approved a name change of A&M-Commerce to East Texas A&M University.
- The Lions will wear a special jersey against Arkansas in an East Texas theme.

#### Slow Start, Easy Win over UNT-D

- The Lions led by just two after the first quarter against UNT-Dallas, but a 20-5 favor in the second quarter pulled the Lions ahead on their first win of the season.
- East Texas A&M has now started 1-0 in each of the last six seasons.

#### Newsome Named Second Team Preseason All-SLC

- After being named the conference Newcomer of the Year last season, Jordyn Newsome was named to preseason second team all-Southland coming into the year.
- Newsome was one of the top scorers from outside the three-point arc in the conference a year ago.

#### A New-Look SLC

- The Southland Conference welcomes two new members to the conference this year in SFA and UTRGV.
- The Lions have played SFA just once, while having never played UTRGV.

#### Lions Picked Sixth In SLC Preseason Poll

- In the new-look Southland, the Lions were picked to finish sixth, after a fifth-place finish a year ago.
- The Lions have finished fifth or tied for fourth in both seasons in the SLC.

#### King Has Got It Done

- The first season under Valerie King was historic for the Lions.
- The win over UIW in the SLC Tournament gave the Lions the most wins under a first-year coach and are the most in the Division I era.

#### We Belong Here

- East Texas A&M has advanced to the semifinal round of the conference tournament for six straight seasons.
- The Lions have also won two postseason games for the fifth straight season.

#### Defied the odds

• In the preseason Southland poll, the Lions were picked eighth, but finished in a tie for fifth with a conference record of 8-10.

#### Top-Scoring Offense In the Southland

The Lions finished the season averaging 69.6 points per game, which was the top scoring offense in the conference.

### <u>Deck and Newsome earn All-South-land Recognition</u>

 Mia Deck was named to second team all-conference by the Southland on Saturday, it is the first all-conference recognition in her career.

• Jordyn Newsome, a junior transfer from Coastal Carolina, was named the Newcomer of the Year. She is the program's first Newcomer of the Year since Lion Athletics Hall of Famer, Britney Jordan in 2006-07.

• The two honorees on the all-conference honor roll are the most for the program in the Division I era.

#### A Rare Overtime Game

• The Lions went into overtime against New Orleans, which was just the second overtime game since November 2018, and first in the regular season.

#### Near-Comeback against SLU

- A&M-Commerce trailed by 30 against Southeastern, before making it a fivepoint game.
- The 30-point comeback would have been the second-biggest in NCAA Division I history.

#### Historic Win over the Cowgirls

- The Lions won by 24 points over McNeese last season on the road.
- The margin of victory is largest on the road in the Division I era and second biggest against a conference opponent.
- The margin was also the highest for the Lions since Feb. 8, 2022.

#### **Back-To-Back Last-Second Winners**

- The Lions have scored the goahead basket in the last minute in the wins over Idaho and Southern Utah.
- Mia Deck scored the game-winner

at Idaho, while Ahmya Boyce had the game-winner against Southern Utah.

#### Unprecented Start to the Season

- The Lions ended non-conference play with a record of 5-5 last season.
- The five wins are most in non-conference play during the Division I era.
  The Lions had three wins over
- The Lions had three wins over NCAA Division I opponents in non-conference play, which also surpassed the 2022-23 season.

#### Lions' rain threes to beat Trailblazers

- Despite trailing by double-digits in the first half, the Lions shot 14 three pointers to pick up the win over Utah Tech
- The win snapped a two-game losing streak and is the first win over a Division I team this season.
- Both Mary Delgado and Ahmya Boyce scored 19 in the game, with Boyce hitting six three pointers.

#### Just Fell Short at the Lobos

- Mia Deck's shot just fell short at the New Mexico in the 75-74 loss to the Lobos.
- The win for A&M-Commerce would have been the second over a Division I non-conference opponent and first on the road.

#### Started on a High Note

- The Lions' 2-0 to start the season was the fourth in the last five years and for the first time in the Division I era.
- The Lions last lost in the season-opening game to start the 2018-19 season.

#### **Ended on a High Note**

- The Lions ended their Division II era with four straight NCAA Tournament appearances and won a NCAA Tournament game in each of the last two seasons.
- East Texas A&M has five NCAA postseason appearances in program history, with four coming in the last four seasons of the Division II era.

#### Matchup By The Numbers Lions ......Category ..... Razorbacks 75.0.....Scoring Offense......67.0 50.0 ...... Scoring Defense............. 81.0 +25.0 ......14.0 36.1.....Field Goal Percentage......38.3 32.1 ..... Opponent Field Goal Pct.... 48.5 30.8......3-point Percentage.......33.3 78.6...... Free Throw Percentage......85.7 11.0...... Free Throws Att./Game..... 12.0 50.0 ....... Rebounds Per Game ....... 31.0 +14.0.......Rebounding Margin .......-9.0 18.0.....14.0 +4.0 .....-- Turnover Margin.....-- -2.0 25.0...... Points Off Turnovers....... 18.0 7.0.....Blocks Per Game......4.0

#### 2024-25 SLC Players of the Week

#### **All Time Record**

First Season: 1971-72 All-Time Games: 1,364 All-Time Record: 561-803 (.413) Record at the Field House: 246-197\* (.555) Record on the road: 138-320\* (.301) Record at neutral sites: 40-56\* (.417)

#### Lone Star Conference

First Season: 1982-83 Last Season: 2021-22 All-Time Lone Star Conference G ames: 572 All-Time Record: 247-325 (.432)

#### Southland Conference

First Season: 2022-23 All-Time Southland Games: 36 All-Time Record: 18-18 (.500)

\*Accurate records of which games were home, away and neutral were not kept until the 1987-88 season.

#### DOUBLE DOUBLES - 0



## LIONS IN THE NATIONAL LANDSCAPE

# AP POLL OCTOBER 15

Rk	School (1st Place Votes)	Record	Pts.	Prev.
1	South Carolina (27)	0-0	745	1
2	UConn (2)	0-0	708	3
3	Southern California (1)	0-0	697	1 3 5
	Texas	0-0	641	7
<u>4</u> <u>5</u> 6	UCLA	0-0	628	10
6	Notre Dame	0-0	614	11
7_	LSU	0-0	549	6
8	Iowa State	0-0	521	25
9	NC State	0-0	510	4
10	Oklahoma	0-0	441	21
11	Duke	0-0	439	17
12	Baylor	0-0	422	13
13	Kansas State	0-0	390	19
14	Ohio State	0-0	372	16
15	North Carolina	0-0	285	NR
16	West Virginia	0-0	277	24
17	Louisville	0-0	250	NR
18	Maryland	0-0	227	NR
19	Florida State	0-0	191	NR
20	Ole Miss	0-0	165	NR
21	Creighton	0-0	152	23
22	Kentucky	0-0	108	NR
<u>23</u>	Nebraska	0-0	106	NR
24	Alabama	0-0	67	NR
25	Indiana	0-0	46	12

Others receiving votes: Iowa 37, TCU 30, Utah 24, Illinois 23, Stanford 17, Michigan St. 16, Gonzaga 16, Vanderbilt 12, South Dakota St. 7, Miami 4, Tennessee 3, Fairfield 3, Middle Tennessee 3, Georgia Tech 2, Syracuse 1, Princeton 1.

#### USA TODAY/WBCA POLL OCTOBER 24

Rk	School (2023-24 record)	Pts	Prev.	1st-place
				votes
1_	South Carolina (38-0)	770	1	27
2_	Connecticut (33-6)	734	3	3
3	Southern California (29-6)	716	6	1
4	Texas (33-5)	670	5	0
<u>4</u> <u>5</u> 6	Notre Dame (28-7)	629	11	0
	UCLA (27-7)	612	9	0
7	LSU (31-6)	567	7	0
8	North Carolina State (31-7)	533	4	0
9	Iowa State (21-12)	487	NR	0
10	Oklahoma (23-10)	457	20	0
11	Duke (22-12)	449	21	0
12	Baylor (26-8)	434	15	0
13	Kansas State (26-8)	407	18	0
14	Ohio State (26-6)	405	14	0
15	West Virginia (25-8)	285	25	0
<u>16</u>	North Carolina (20-13)	263	NR	0
<u>17</u>	Louisville (24-10)	261	NR	0
18	Maryland (19-14)	254	NR	0
19	Florida State (23-11)	177	NR	0
20	Creighton (26-6)	150	19	0
21	Mississippi (24-9)	135	NR	0
22	Kentucky (12-20)	106	NR	0
23	Nebraska (23-12)	92	NR	0
24	Indiana (26-6)	75	12	0
25	Alabama (24-10)	57	NR	0

Dropped out: No. 2 Iowa (34-5); No. 8 Stanford (30-6); No. 10 Oregon State (27-8); No. 13 Gonzaga (32-4); No. 16 Colorado (24-10); No. 17 Virginia Tech (25-8); No. 22 Utah (23-11); No. 23 Syracuse (24-8); No. 24 UNLV (30-3)

Others receiving votes: Gonzaga (32-4) 49; TCU (21-12) 37; Stanford (30-6) 32; Tennessee (20-13) 32; Iowa (34-5) 28; Utah (23-11) 25; South Dakota State (27-6) 22; Oregon State (27-8) 21; Princeton (25-5) 18; Colorado (24-10) 15; Virginia Tech (25-8) 10; Illinois (19-15) 9; Middle Tennessee (30-5) 8; Fairfield (31-2) 7; California (19-15) 6; Richmond (29-6) 6; Auburn (20-12) 5; Florida Gulf Coast (29-5) 4; Miami (Fla.) (19-12) 4; UNLV (30-3) 4; South Florida (19-14) 3; George Mason (23-8) 2; Cleveland State (29-6) 1; Michigan (20-14) 1; Saint Joseph's (28-6) 1

#### MID MAJOR TOP-25 OCTOBER 29

Rk	School (1st Place Votes)	Record	IPts.	Prev.
1	Gonzaga (27)	0-0	768	
2	FGCU (2)	0-0	737	
3	Ball State (1)	0-0	689	
	Middle Tennessee (1)	0-0	673	
<u>4</u> <u>5</u> 6	Princeton	0-0	633	
6	Drake	0-0	559	
7	South Dakota State	0-0	543	
8	Cleveland State	0-0	541	
9	Columbia	0-0	526	
10	Green Bay	0-0	502	
11_	Fairfield	0-0	422	
12	Northern Iowa	0-0	420	
<u>13</u>	James Madison	0-	387	
14	Norfolk State	0-0	360	-
<u>15</u>	Belmont	0-0	322	
16	Kent State	0-0	288	
17	NC A&T	0-0	264	
18	Grand Canyon	0-0	225	
19	Hawaii	0-0	194	
<u>20</u>	Troy	0-0	139	
21	California Baptist	0-0	106	
22	Wofford	0-0	97	
23	Southern Indiana	0-0	93	
-	Lamar	0-0	79	
<u>25</u>	Northern Arizona	0-0	73	

Others receiving votes: Maine 51, Harvard 42, Portland 38, UT Martin 28, UC Irvine 24, Eastern Washington 22, Loyola MD 21, High Point 19, Central Arkansas 17, Chattanooga 17, Drexel 17, Grambling 17, Jackson State 15, Montana 14, Marshall 12, Southeastern 11, Stony Brook 11, Buffalo 10, ULM 9, Penn 7, Bowling Green 6, Fairleigh Dickinson 5, Liberty 7, Murray State 4, Texas A&M Corpus Christi 5, Lipscomb 2, Missouri State 2, Montana State 2, Albany 1, Siena 1

# EAST TEXAS A&M WOMEN'S BASKETBALL GAME BY GAME LOOK AT THE LIONS

			GAM	<u>E BY GAME STARTI</u>	<u>ERS</u>		
Date	Opponent	Result	G	G	G	G	<u> </u>
Nov. 4	UNT DALLAS	W, 75-50	Horvath	Newsome	De Kock	Sanders	Hedrich

#### **GAME BY GAME STATS LEADERS**

Date	Min	Pts	Reb.	Ast.	Stl.	Blk.	TO	PF
Nov 4	Sanders (33)	Newsome (18)	Hedrich (14)	Sanders (11)	Sanders & Horvath	(3)Sanders & Hedri	ch (2)Horvath (6)Sand	ers & Hedrich (2)



### **WOMEN'S BASKETBALL**

### THE LAST TIME IT HAPPENED

THE LAST TIME A&M-COMMERCE
SCORING
SCORING         Team record
71-80 points
91-99 points
Team record128 vs. Dallas Christian (128-33), 12/29/18
FIELD GOAL PERCENTAGE
Shot 20-29 percent
Shot 30-39 percent
Shot 40-49 percent
THREE-POINT SHOOTING
Shot less than 10 percent6.7 (1-15) at Washington State, 11/29/23
Shot 10-19 percent
Shot 20-29 percent
Shot 30-39 percent30.8 (12-39) vs. UNT Dallas, 11/4/24
Shot 40-49 percent40.0 (8-20) vs. Northwestern State, 3/6/24
Shot 50-59 percent52.6 (10-19) at Nicholls, 2/24/24
Shot over 60+ percent63.6 (7-11) at Midwestern State, 2/13/20
FREE THROW SHOOTING
Shot less than 50 percent 47.8 (11-23) at Northwestern State, 2/11/23
Shot 50-59 percent50.0 (6-12) at Houston Christian, 3/2/24
Shot 60-69 percent
Shot 70-79 percent78.6 (11-14) vs. UNT Dallas, 11/4/24
Shot 80-89 percent
Shot 90+ percent
Shot 100 percent(4-4) vs. Houston Christian, 1/13/24
<b>REBOUNDS</b> Had 20-29 rebounds
Had 30-39 rebounds
Had 40-49 rebounds
Had 50-59 rebounds
Had 60+ rebounds
Tidd 60 - Tebodilds
ASSISTS Less than 5 assists4 at Washington State, 11/29/23
5-10 assists
11-15 assists12 vs. Northwestern State, 3/6/24
16-20 assists
21-25 assists
26+ assists
Team Record36 vs. Dallas Christian, 12/29/18
STEALS
O stealsvs. Southeastern, 2/18/23
1-5 steals4 vs. Lamar, 3/11/24
6-10 steals
11-15 steals
16-19 steals
20+ steals
Team Record24 vs. Dallas Christian, 12/29/18
BLOCKS

**OPPONENT SCORING** Team record ......11 vs. Mountain View C.C. (11-92), 1974-75 50-60 points......50 vs. UNT Dallas (50-75), 11/4/23

■ THE LAST TIME AN A&M-COMMERCE OPPONENT...

61-70 points......63 at Houston Christian (63-78), 3/2/24 101+points......111 at Washington State (111-50), 11/29/23

Team record ......131 vs. Mississippi College (131-41), 1975-76

#### **OPPONENT FIELD GOAL PERCENTAGE**

Shot less than 20 percent......16.7 (10-60) at East Central, 12/16/15 Shot 30-39 percent ......32.1 (18-56) vs. UNT Dallas, 11/4/24 Shot 40-49 percent .......42.1 (24-57) at Houston Christian, 3/2/24 Shot 50+ percent ......51.6 (32-62) vs. Lamar, 3/13/24

#### **OPPONENT THREE-POINT SHOOTING**

Shot less than 10 percent......8.7 (2-23) vs. UIW, 3/12/24 Shot 50+ percent ...... 53.3 (8-15) vs. Boise State, 12/20/22

#### **OPPONENT FREE THROW SHOOTING**

Shot less than 50 percent.....44.4 (8-18) vs. Northwestern State, 3/6/24 Shot 70-79 percent .............. 72.4 (21-29) vs. Northwestern State, 3/11/24 

### **OPPONENT REBOUNDS**

Had 30-39 rebounds.......36 vs. UNT Dallas, 11/4/24 Had 40-49 rebounds.......47 vs. Lamar, 3/13/24 Had 55+ rebounds ......71 at Texas A&M, 12/31/23

#### **OPPONENT ASSISTS**

Less than 5 assists ....... 5 at McNeese, 2/1/24 

#### **OPPONENT STEALS**

1-5 steals .......3 vs. Northwestern State, 3/11/24 

#### OPPONENT BLOCKS

	OPPONENT BLOCKS
0 blocks	0 at Lamar, 1/18/24
1-5 blocks	1 vs. UNT Dallas, 11/4/24
6-10 blocks	8 vs. Northwestern State, 3/6/24

0 blocks ...... 0 vs. Lamar, 3/11/24 1-5 blocks.......4 vs. UIW, 3/12/24 6-10 blocks....... 7 vs. UNT Dallas, 11/4/24

# EAST TEXAS A&M



# WOMEN'S BASKETBALL

### **A&M-COMMERCE'S RECORD**

		_
At Home		
On the Road		
At a Neutral Site		
In overtime		
In games decided by 1-3 pts		
In games decided by 4-6 pts		
In games decided by 7-10 pts		
In games decided by 11-19 pts		
In games decided by 20 or more pts		
When winning the tip		
When opponent wins tip	1-0	11-13
When scoring first	0-0	6-4
When opponent scores first	1-0	10-12
When leading at the half	1-0	12-1
When tied at the half	0-0	2-0
When trailing at the half	0-0	1-15
Leading with 10:00 remaining	1-0	15-1
Tied with 10:00 remaining	0-0	0-0
Trailing with 10:00 remaining	0-0	1-15
Leading with 5:00 remaining (in reg)		
Tied with 5:00 remaining (in reg)		
Trailing with 5:00 remaining (in reg)		
TAMUC shoots better than opponent		
Opponent shoots better than TAMUC		
TAMUC out-rebounds opponent		
Opponent out-rebounds TAMUC		
Rebounds are tied		
TAMUC shoots 70% or better at foul line		
TAMUC has more FT attempts		
Opponent has more FT attempts FT attempts are tied		
TAMUC shoots 40% or better from three		
TAMUC shoots 40% of better from three		
Opponent forces more turnovers		
Turnovers are tied		
Turriovers are tied		0 2
TAMUC scores 90-plus	0-0	2-0
TAMUC scores 80-89	0-0	4-0
TAMUC scores 70-79		
TAMUC scores 60-69	0-0	4-6
TAMUC scores 59 or less		
Opponent scores 90-plus		
Opponent scores 80-89		
Opponent scores 70-79		
Opponent scores 60-69		
Opponent scores 59 or less	1-0	7-0
On Sunday	0-0	0-1
On Monday	1-0	3-0
On Tuesday	0-0	2-0
On Wednesday	0-0	1-3
On Thursday	0-0	2-6
On Friday		
On Saturday	0-0	5-4
In November	1-0	4-3
In December		
In January		
In February		
•		
In March	0-0	4-1

### **LEADS AND DEFICITS/SPECIALTY STATS**

	LG	LG	SP	SPECIALTY				1		
<u> </u>	_LEAD	DEF	PNT	то	2CH	FB	BN	LEADS	TIES	+/-
NOVEMBER										
4 UNT DALLAS	31	2	26	25	19	15	32	7	1	+25

-8-

# TOP FIVE SINGLE-GAME TEAM RECORDS

#### Points in a game

- 1) 128 vs. Dallas Christian, 12/29/2018
- 2) 113 vs. Arlington Baptist, 1/26/2016
- 3) 111 vs. Arlington Baptist, 1/16/2017
- 4) 110 vs. Midwestern State, 2/22/2021
- 5) 107 vs. Midwestern State, 1/4/2020

#### Points in a quarter

- 1) 39 vs. Dallas Christian, 1/22/2018
- 2) 38 at A&M-Kingsville, 1/31/2019
- 3) 37 vs. Dallas Christian, 12/29/2018 37 vs. Midwestern State, 2/22/2021
- 4) 35 vs. Midwestern State, 1/4/2020

#### Field Goals Made in a game

- 1) 53 vs. Dallas Christian, 12/29/2018
- 2) 48 vs. Arlington Baptist, 1/26/2016
- 3) 45 vs. Arlington Baptist, 1/16/2017
- 4) 42 vs. Arlington Baptist, 1/5/2015 42 vs. Midwestern State, 2/22/2021

#### Field Goals taken in a game

- 1) 100 at Southeastern Oklahoma, 11/12/2013
- 2) 95 vs. Dallas Christian, 12/29/2018
- 3) 92 vs. Midwestern State, 2/22/2021
- 4) 91 vs. Arlington Baptist, 1/5/2015
- 5) 90 at Eastern N.M., 1/19/2019

#### Three-pointers made in a game

- 1) 15 vs. Southwestern Oklahoma, 2/24/2007
- 2) 14 vs. LeTourneau, 11/22/2017
  - 14 vs. UNT-Dallas, 11/10/23
  - 14 vs. Utah Tech, 11/20/23
- 4) 12 at McNeese, 2/1/24
  - 12 vs. Tarleton State, 1/31/2015
  - 12 vs. Southeastern Oklahoma, 11/30/2015
  - 12 vs. Texas College, 11/15/2006

#### Three-pointers taken in a game

- 1) 33 vs. Midwestern State, 1/25/2018
- 2) 32 vs. Southwestern Oklahoma, 2/24/2007
- 3) 30 vs. Clayton State, 3/21/2007
- 4) 28 vs. Dallas Christian, 1/22/2018
- 5) 28 vs. Eastern N.M., 2/21,2019

#### Free throws made in a game

- 1) 35 at Eastern New Mexico, 12/8/2016 35 at Texas Woman's, 2/16/2017
- 3) 34 vs. Tarleton State, 2/27/2007
- 4) 33 vs. Cameron, 3/1/2018 33 at Cameron, 2/15/2020

#### Free throws taken in a game

- 1) 50 vs. Cameron, 3/1/2018
- 2) 45 vs. Southeastern Oklahoma, 1/27/2007
- 3) 44 at Eastern New Mexico, 12/8/2016
- 4) 43 at Texas Woman's, 2/16/2017
- 5) 42 at Texas Woman's, 2/10/2005

#### Rebounds in a game

- 1) 70 vs. Southern Arkansas, 11/26/2007
- 2) 63 at Southeastern Oklahoma, 11/12/2013
- 3) 62 vs. Cameron, 2/27/2008
- 4) 61 vs. Arlington Baptist, 1/16/2017 61 at A&M-Kingsville, 2/12/2005
  - 61 at Oklahoma Christian, 2/5/2022

#### Assists in a game

- 1) 36 vs. Dallas Christian, 12/29/2018
- 2) 30 vs. Wiley, 11/18/2004
  - 30 vs. Texas Woman's, 2/3/2005
- 4) 27 vs. Dallas Christian, 1/22/2018 27 vs. Arlington Baptist, 1/26/2016

#### Steals in a game

- 1) 24 vs. Dallas Christian, 12/29/2018 24 vs. Univ. of Texas-Dallas, 11/19/2005
- 3) 23 vs. North Georgia College, 11/4/2006
- 4) 22 at Texas Woman's, 12/19/2019
- 5) 21 vs. Rockhurst, 11/22/2007 21 vs. Dallas Christian, 1/22/2018

#### Blocks in a game

- 1) 10 vs. UAFS, 1/16/2020
- 2) 9 vs. St. Mary's, 2/19/22
  - 9 vs. Texas A&M International, 1/29/2022
  - 9 vs. LeTourneau, 11/16/2016
  - 9 vs. UT Tyler, 12/29/2007
  - 9 at Northwestern State, 11/21/2005
  - 9 vs. Wiley, 11/18/2004





#### Tex. A&M-Commerce Women's Basketball **Individual Career Summaries** All games

Page 1/7 as of Nov 08, 2024

#### **BOYCE, Ahmya**

	Field Goals					Field Goals 3-Point F-Throws						unds	5						Scoring	
SEASO	N TEAM	GP-GS	MIN/AVG	FG-FGA	FG%	3FG-3FGA	3FG%	FT-FTA	FT%	OFF	DEF	тот	AVG	PF-FO	Α	то	BLK S	STL	PTS	AVG
2023-2	4 TAMC	31-31	899/29.0	131-366	.358	33-103	.320	76-95	.800	9	69	78	2.5	88-2	77	102	10	43	371	12.0
TO	TAL	31-31	899/29.0	131-366	.358	33-103	.320	76-95	.800	9	69	78	2.5	88-2	77	102	10	43	371	12.0

#### Single Game Highs

Siligle Gaille Highs		
Statistic	Value	
Points	27	at Lamar University 01/18/24
Rebounds	6	vs Northwestern St. 03/06/24
Assists	7	at Nicholls 02/24/24, at Houston Christian 03/02/24
Steals	7	vs Southeastern La. 02/08/24
Blocks	2	vs UIW 01/11/24, vs New Orleans 02/10/24
FG Made	8	vs New Orleans 02/10/24
FG Attempts	18	at Nicholls 02/24/24, vs Northwestern St. 03/11/24
3FG Made	6	vs Utah Tech 11/20/23
3FG Attempts	9	vs Houston Christian 01/13/24
FT Made	10	at Lamar University 01/18/24
FT Attempts	11	vs New Orleans 02/10/24

#### DAK, Nyaluak

				Field G	oals	3-Poi	nt	F-Thr	ows	R	ebo	unds					Scoring
<b>SEASON</b>	TEAM	GP-GS	MIN/AVG	FG-FGA	FG%	3FG-3FGA	3FG%	FT-FTA	FT%	OFF D	EF	TOT AVG	PF-FO A	۱ To	) BLK	STL	PTS AVG
2024-25	TAMC	1-0	11/11.3	4-5	.800	0-0	.000	1-2	.500	2	2	4 4.0	2-0 (	) [	l 1	0	9 9.0
TOT	AL	1-0	11/11.3	4-5	.800	0-0	.000	1-2	.500	2	2	4 4.0	2-0 (	) 1	L 1	0	9 9.0

Single dulie inglis		
Statistic	Value	
Points	9	vs North Texas-Dallas 11/04/24
Rebounds	4	vs North Texas-Dallas 11/04/24
Blocks	1	vs North Texas-Dallas 11/04/24
FG Made	4	vs North Texas-Dallas 11/04/24
FG Attempts	5	vs North Texas-Dallas 11/04/24
FT Made	1	vs North Texas-Dallas 11/04/24
FT Attempts	2	vs North Texas-Dallas 11/04/24





#### Tex. A&M-Commerce Women's Basketball Individual Career Summaries All games

Page 2/7 as of Nov 08, 2024

#### DE KOCK, Jamy

				Field G	ioals	3-Poir	nt	F-Th	rows	F	Rebo	und	6						Sco	Scoring		
SEASON	TEAM	GP-GS	MIN/AVG	FG-FGA	FG%	3FG-3FGA	3FG%	FT-FTA	FT%	OFF	DEF	тот	AVG	PF-FO	Α	то	BLK	STL	PTS	AVG		
2023-24	TAMC	6-5	111/18.4	6-18	.333	2-3	.667	9-9	1.000	6	18	24	4.0	12-1	10	8	1	3	23	3.8		
2024-25	TAMC	1-1	13/13.1	1-2	.500	0-1	.000	0-0	.000	1	1	2	2.0	0-0	3	4	0	1	2	2.0		
TOT	AL	7-6	124/17.7	7-20	.350	2-4	.500	9-9	1.000	7	19	26	3.7	12-1	13	12	1	4	25	3.6		

#### **Single Game Highs**

Single dulie inglis		
Statistic	Value	
Points	14	vs LeTourneau 11/06/23
Rebounds	7	vs North Texas-Dallas 11/10/23
Assists	4	vs North Texas-Dallas 11/10/23, at New Mexico 11/15/23
Steals	2	vs LeTourneau 11/06/23
Blocks	1	at Texas Tech 11/17/23
FG Made	4	vs LeTourneau 11/06/23
FG Attempts	5	vs LeTourneau 11/06/23
3FG Made	1	vs LeTourneau 11/06/23, vs Utah Tech 11/20/23
3FG Attempts	1	4 times
FT Made	5	vs LeTourneau 11/06/23
FT Attempts	5	vs LeTourneau 11/06/23

#### FRANKLIN, J'unti

				Field G	ioals	3-Poi	nt	F-Thr	ows	R	ebo	unds	5						Scoring		
SEASON	TEAM	GP-GS	MIN/AVG	FG-FGA	FG%	3FG-3FGA	3FG%	FT-FTA	FT%	OFF I	)EF	тот	AVG	PF-FO	Α	то	BLK	STL	PTS	AVG	
2024-25	TAMC	1-0	17/16.7	0-8	.000	0-4	.000	0-0	.000	0	2	2	2.0	1-0	1	0	0	0	0	0.0	
TOT	AL	1-0	17/16.7	0-8	.000	0-4	.000	0-0	.000	0	2	2	2.0	1-0	1	0	0	0	0	0.0	

July July 1119115		
Statistic	Value	
Rebounds	2	vs North Texas-Dallas 11/04/24
Assists	1	vs North Texas-Dallas 11/04/24
FG Attempts	8	vs North Texas-Dallas 11/04/24
3FG Attempts	4	vs North Texas-Dallas 11/04/24





#### Tex. A&M-Commerce Women's Basketball Individual Career Summaries All games

Page 3/7 as of Nov 08, 2024

#### **HEDRICH, Alva**

				Field G	ioals	3-Poir	nt	F-Th	F-Throws Rebounds							Sco	ring		
SEASON	TEAM	GP-GS	MIN/AVG	FG-FGA	FG%	3FG-3FGA	3FG%	FT-FTA	FT%	OFF [	DEF TO	T AVG	PF-FO	Α	то	BLK	STL	PTS	AVG
2024-25	TAMC	1-1	23/23.4	4-5	.800	0-0	.000	1-1	1.000	5	9 1	4 14.0	3-0	1	1	2	0	9	9.0
TOTA	۸L	1-1	23/23.4	4-5	.800	0-0	.000	1-1	1.000	5	9 1	4 14.0	3-0	1	1	2	0	9	9.0

#### **Single Game Highs**

Statistic	Value	
Points	9	vs North Texas-Dallas 11/04/24
Rebounds	14	vs North Texas-Dallas 11/04/24
Assists	1	vs North Texas-Dallas 11/04/24
Blocks	2	vs North Texas-Dallas 11/04/24
FG Made	4	vs North Texas-Dallas 11/04/24
FG Attempts	5	vs North Texas-Dallas 11/04/24
FT Made	1	vs North Texas-Dallas 11/04/24
FT Attempts	1	vs North Texas-Dallas 11/04/24

#### **HORVATH**, Cora

				Field G	ioals	3-Poi	nt	F-Thr	ows	ı	Rebo	unds	;						Sco	ring
SEASON	TEAM	GP-GS	MIN/AVG	FG-FGA	FG%	3FG-3FGA	3FG%	FT-FTA	FT%	OFF	DEF	тот	AVG	PF-FO	Α	то	BLK	STL	PTS	AVG
2023-24	TAMC	27-13	611/22.6	41-109	.376	16-46	.348	3-6	.500	9	46	55	2.0	26-0	30	30	2	20	101	3.7
2024-25	TAMC	1-1	28/27.8	4-11	.364	4-7	.571	0-0	.000	3	2	5	5.0	2-0	1	6	0	2	12	12.0
тот	AL	28-14	638/22.8	45-120	.375	20-53	.377	3-6	.500	12	48	60	2.1	28-0	31	36	2	22	113	4.0

Statistic	Value	
Points	12	vs North Texas-Dallas 11/04/24
Rebounds	6	at A&M-Corpus Christi 02/17/24
Assists	4	vs A&M-Corpus Christi 01/25/24
Steals	3	vs LeTourneau 11/06/23, vs Southern Utah 12/05/23, at A&M-Corpus Christi 02/17/24
Blocks	1	at New Mexico 11/15/23, vs UIW 01/11/24
FG Made	4	5 times
FG Attempts	11	vs North Texas-Dallas 11/04/24
3FG Made	4	vs North Texas-Dallas 11/04/24
3FG Attempts	7	vs North Texas-Dallas 11/04/24
FT Made	1	vs Houston 12/08/23, at A&M-Corpus Christi 02/17/24, at Lamar University 01/18/24
FT Attempts	2	vs Houston 12/08/23, at Lamar University 01/18/24, at A&M-Corpus Christi 02/17/24





#### Tex. A&M-Commerce Women's Basketball Individual Career Summaries All games

Page 4/7 as of Nov 08, 2024

#### **HORVATH, Nina**

				Field G	oals	3-Point		F-Throws			Rebo	unds						Sco	ring
SEASON	TEAM	GP-GS	MIN/AVG	FG-FGA	FG%	3FG-3FGA	3FG%	FT-FTA	FT%	OFF	DEF	TOT AVG	PF-FO	Α	тο	BLK	STL	PTS	AVG
2023-24	UNCG	10-0	50/5.0	9-20	.450	3-11	.273	2-2	1.000	0	4	4 0.4	4-0	4	6	1	4	23	2.3
2024-25	TAMC	1-0	14/13.7	2-5	.400	1-2	.500	3-3	1.000	0	1	1 1.0	0-0	2	1	1	3	8	8.0
TOTAL FO	R TAMC	1-0	14/13.7	2-5	.400	1-2	.500	3-3	1.000	0	1	1 1.0	0-0	2	1	1	3	8	8.0
тот	<b>AL</b>	11-0	63/5.8	11-25	.440	4-13	.308	5-5	1.000	0	5	5 0.5	4-0	6	7	2	7	31	2.8

#### **Single Game Highs**

Siligle Gaille Highs		
Statistic	Value	
Points	10	vs Livingstone 01/04/24
Rebounds	2	vs Converse 12/29/23
Assists	2	vs Converse 12/29/23, vs North Texas-Dallas 11/04/24
Steals	3	vs North Texas-Dallas 11/04/24
Blocks	1	at App State 11/06/23, vs North Texas-Dallas 11/04/24
FG Made	4	vs Livingstone 01/04/24
FG Attempts	7	vs Livingstone 01/04/24
3FG Made	2	vs Livingstone 01/04/24
3FG Attempts	5	vs Livingstone 01/04/24
FT Made	3	vs North Texas-Dallas 11/04/24
FT Attempts	3	vs North Texas-Dallas 11/04/24

#### **HUMPHREY**, Hannah

				Field G	ioals	3-Point		F-Throws		l	Rebo	unds	;						Sco	ring
SEASON	TEAM	GP-GS	MIN/AVG	FG-FGA	FG%	3FG-3FGA	3FG%	FT-FTA	FT%	OFF	DEF	тот	AVG	PF-FO	Α	то	BLK	STL	PTS	AVG
2023-24	UTA	32-0	423/13.2	60-149	.403	23-70	.329	6-11	.545	9	33	42	1.3	26-0	14	22	2	18	149	4.7
2024-25	TAMC	1-0	13/12.8	1-8	.125	1-7	.143	0-0	.000	2	3	5	5.0	2-0	0	1	0	0	3	3.0
TOTAL FO	R TAMC	1-0	13/12.8	1-8	.125	1-7	.143	0-0	.000	2	3	5	5.0	2-0	0	1	0	0	3	3.0
TOTA	AL .	33-0	436/13.2	61-157	.389	24-77	.312	6-11	.545	11	36	47	1.4	28-0	14	23	2	18	152	4.6

Single Game riighs	1	
Statistic	Value	
Points	20	at Abilene Christian 11/29/23
Rebounds	5	at California Baptist 03/07/24, vs North Texas-Dallas 11/04/24
Assists	3	vs UTSA 11/18/23, vs N.C. A&T 11/25/23
Steals	3	at Abilene Christian 11/29/23
Blocks	1	at Abilene Christian 11/29/23, at Colorado 12/05/23
FG Made	8	at Abilene Christian 11/29/23
FG Attempts	13	at Abilene Christian 11/29/23
3FG Made	4	at South Fla. 11/06/23, at Abilene Christian 11/29/23
3FG Attempts	8	at Abilene Christian 11/29/23
FT Made	3	at California Baptist 03/07/24
FT Attempts	3	at California Baptist 03/07/24







#### Tex. A&M-Commerce Women's Basketball **Individual Career Summaries** All games

Page 5/7 as of Nov 08, 2024

#### LEE, Keiori

				Field G	Goals 3-Point			F-Thr	l	Rebo	unds							Sco	ring	
SEASON	TEAM	GP-GS	MIN/AVG	FG-FGA	FG%	3FG-3FGA	3FG%	FT-FTA	FT%	OFF	DEF	TOT A	١VG	PF-FO	Α	то	BLK	STL	PTS	AVG
2023-24	UTA	33-2	495/15.0	41-128	.320	3-23	.130	18-23	.783	37	48	85	2.6	44-1	29	19	8	16	103	3.1
TOTAL FO	R TAMC	0-0	0/0.0	0-0	.000	0-0	.000	0-0	.000	0	0	0	0.0	0-0	0	0	0	0	0	0.0
TOTA	AL	33-2	495/15.0	41-128	.320	3-23	.130	18-23	.783	37	48	85	2.6	44-1	29	19	8	16	103	3.1

#### Single Game Highs

Siligle Gaille High	13	
Statistic	Value	
Points	18	at Colorado 12/05/23
Rebounds	8	vs Southern Utah 03/13/24
Assists	3	vs SFA 01/06/24, vs Utah Tech 03/14/24
Steals	2	vs Utah Valley 03/02/24, vs Utah Tech 03/14/24
Blocks	2	vs Illinois St. 11/24/23
FG Made	6	at Colorado 12/05/23
FG Attempts	9	at Abilene Christian 11/29/23
3FG Made	1	at Colorado 12/05/23, vs SFA 01/06/24, at California Baptist 03/07/24
3FG Attempts	2	vs Illinois St. 11/24/23, at Colorado 12/05/23, vs California Baptist 03/15/24
FT Made	5	at Colorado 12/05/23
FT Attempts	6	at Colorado 12/05/23

#### **MORELAND, Trinity**

				Field Goals		3-Point		F-Throws			Rebo	und	5						Sco	ring
SEASON	TEAM	GP-GS	MIN/AVG	FG-FGA	FG%	3FG-3FGA	3FG%	FT-FTA	FT%	OFF	DEF	тот	AVG	PF-FO	Α	то	BLK	STL	PTS	AVG
2022-23	KC	23-0	120/5.2	15-27	.556	0-0	.000	14-25	.560	5	22	27	1.2	21-0	1	13	5	2	44	1.9
2023-24	GW	22-3	174/7.9	31-57	.544	2-5	.400	9-15	.600	13	30	43	2.0	39-1	3	27	9	1	73	3.3
2024-25	TAMC	1-0	5/5.3	0-0	.000	0-0	.000	2-2	1.000	1	3	4	4.0	1-0	1	0	0	0	2	2.0
TOTAL FO	R TAMC	1-0	5/5.3	0-0	.000	0-0	.000	2-2	1.000	1	3	4	4.0	1-0	1	0	0	0	2	2.0
TOTA	AL.	46-3	299/6.5	46-84	.548	2-5	.400	25-42	.595	19	55	74	1.6	61-1	5	40	14	3	119	2.6

Single Game riighs		
Statistic	Value	
Points	15	at Presbyterian 01/13/24
Rebounds	5	vs USC Upstate 01/27/24, at UNC Asheville 01/31/24
Assists	1	5 times
Steals	2	at North Dakota St. 02/16/23
Blocks	2	4 times
FG Made	6	at Presbyterian 01/13/24
FG Attempts	9	vs Longwood 01/24/24
3FG Made	1	at Presbyterian 01/13/24, at UNC Asheville 01/31/24
3FG Attempts	1	5 times
FT Made	3	vs St. Thomas (MN) 02/11/23, vs Omaha 03/06/23
FT Attempts	6	vs Omaha 03/06/23





#### Tex. A&M-Commerce Women's Basketball Individual Career Summaries All games

Page 6/7 as of Nov 08, 2024

#### **NEWSOME**, Jordyn

				Field G	oals	3-Poir	nt	F-Thr	ows		Rebo	unds							Sco	ring
SEASON	TEAM	GP-GS	MIN/AVG	FG-FGA	FG%	3FG-3FGA	3FG%	FT-FTA	FT%	OFF	DEF	TOT	AVG	PF-FO	Α	то	BLK	STL	PTS	AVG
2021-22	CCU	24-2	354/14.8	53-107	.495	7-29	.241	22-25	.880	13	15	28	1.2	36-1	23	35	4	14	135	5.6
2022-23	CCU	29-2	222/7.6	23-62	.371	9-34	.265	10-19	.526	5	12	17	0.6	18-0	11	12	0	4	65	2.2
2023-24	TAMC	31-31	1003/32.3	130-347	.375	65-171	.380	62-79	.785	17	91	108	3.5	80-2	55	61	7	20	387	12.5
2024-25	TAMC	1-1	25/25.3	6-14	.429	4-11	.364	2-2	1.000	0	5	5	5.0	2-0	1	2	1	0	18	18.0
TOTAL FO	R TAMC	32-32	1028/32.1	136-361	.377	69-182	.379	64-81	.790	17	96	113	3.5	82-2	56	63	8	20	405	12.7
TOT	AL	85-36	1604/18.9	212-530	.400	85-245	.347	96-125	.768	35	123	158	1.9	136-3	90	110	12	38	605	7.1

Statistic	Value	
Points	27	at Northwestern St. 02/03/24
Rebounds	8	at Nicholls 02/24/24
Assists	6	at Nicholls 02/24/24
Steals	4	vs Wesleyan (GA) 12/07/21, vs Utah Tech 11/20/23
Blocks	1	12 times
FG Made	9	at Ga. Southern 02/12/22
FG Attempts	17	at A&M-Corpus Christi 02/17/24
3FG Made	6	vs LeTourneau 11/06/23
3FG Attempts	13	vs North Texas-Dallas 11/10/23
FT Made	8	at Northwestern St. 02/03/24
FT Attempts	10	at Northwestern St. 02/03/24





#### Tex. A&M-Commerce Women's Basketball Individual Career Summaries All games

Page 7/7 **as of Nov 08, 2024** 

#### **PAYNE, Jasmine**

				Field G	ioals	3-Poii	nt	F-Thr	ows		Rebo	unds							Sco	ring
SEASON	TEAM	GP-GS	MIN/AVG	FG-FGA	FG%	3FG-3FGA	3FG%	FT-FTA	FT%	OFF	DEF	TOT	AVG	PF-FO	Α	то	BLK	STL	PTS	AVG
2022-23	TAMC	26-0	179/6.9	16-35	.457	3-10	.300	5-15	.333	6	20	26	1.0	20-0	9	14	2	5	40	1.5
2023-24	TAMC	31-16	547/17.6	60-123	.488	0-2	.000	28-47	.596	31	82	113	3.6	48-0	14	25	8	19	148	4.8
2024-25	TAMC	1-0	18/18.0	3-10	.300	2-5	.400	2-4	.500	1	4	5	5.0	0-0	0	1	0	0	10	10.0
тот	AL	58-16	744/12.8	79-168	.470	5-17	.294	35-66	.530	38	106	144	2.5	68-0	23	40	10	24	198	3.4

#### Single Game Highs

Single Game H	igns	
Statistic	Value	
Points	13	vs Houston Christian 01/28/23
Rebounds	11	at McNeese 02/01/24
Assists	4	vs Northwestern St. 03/06/24
Steals	3	vs LeTourneau 11/06/23
Blocks	3	vs Northwestern St. 03/06/24
FG Made	5	vs Houston Christian 01/28/23, at New Mexico 11/15/23, at McNeese 02/01/24
FG Attempts	10	vs North Texas-Dallas 11/04/24
3FG Made	2	vs Houston Christian 01/28/23, vs North Texas-Dallas 11/04/24
3FG Attempts	5	vs North Texas-Dallas 11/04/24
FT Made	3	vs Houston 12/08/23, vs A&M-Corpus Christi 01/25/24, at A&M-Corpus Christi 02/17/24
FT Attempts	4	7 times

#### SANDERS, Nykesha

				Field G	oals	3-Poi	nt	F-Thr	ows		Rebo	und	5						Sco	ring
SEASON	TEAM	GP-GS	MIN/AVG	FG-FGA	FG%	3FG-3FGA	3FG%	FT-FTA	FT%	OFF	DEF	тот	AVG	PF-FO	Α	то	BLK	STL	PTS	AVG
2023-24	TSU	27-4	325/12.0	9-39	.231	2-11	.182	8-14	.571	5	16	21	0.8	42-3	40	17	0	11	28	1.0
2024-25	TAMC	1-1	33/32.7	1-4	.250	0-2	.000	0-0	.000	1	0	1	1.0	3-0	11	1	2	3	2	2.0
TOTAL FO	R TAMC	1-1	33/32.7	1-4	.250	0-2	.000	0-0	.000	1	0	1	1.0	3-0	11	1	2	3	2	2.0
TOT	<b>AL</b>	28-5	357/12.8	10-43	.233	2-13	.154	8-14	.571	6	16	22	0.8	45-3	51	18	2	14	30	1.1

Siligle Gaille Highs		
Statistic	Value	
Points	5	at Texas Tech 11/10/23
Rebounds	5	vs UT Arlington 02/15/24
Assists	11	vs North Texas-Dallas 11/04/24
Steals	3	vs North Texas-Dallas 11/04/24
Blocks	2	vs North Texas-Dallas 11/04/24
FG Made	2	at Texas Tech 11/10/23
FG Attempts	5	at Texas Tech 11/10/23, vs UIW 12/10/23
3FG Made	1	vs California Baptist 01/11/24, vs Grand Canyon 01/13/24
3FG Attempts	2	4 times
FT Made	3	vs Howard Payne 11/06/23
FT Attempts	4	vs Howard Payne 11/06/23, at Northwestern St. 12/06/23

# LAST TIME THESE TEAMS MET



### **WOMEN'S BASKETBALL**

# **A&M-COMMERCE'S LAST GAME**



Official Basketball Box Score - Final

#### **UNT-Dallas at Texas A&M-Commerce**

11/04/24 Field House, Commerce, TX 2024-25 Lion Women's Basketball Game Time: 6:30 PM Game Duration: 1:42 Attendance: 242

Officials: Ed Collopy, Tammy Williams, Erica White

UNI-L	Dallas - 50		Re	cord: 0-	0													
				FG	3P	FT	Re	bou	nds	Fo	uls	TP	46	то	СТ	Blo	cks	+/-
NO.	Name		Min	M-A	M-A	M-A	OR	DR	TOT	PF	FD	IF	AS	10	31	BS	ВА	+/-
22	De'Asia Johnson	F	25:58	5-11	0-3	5-5	2	5	7	2	3	15	1	3	3	0	0	-12
5	Sky Dugan	G	31:37	6-17	2-8	2-4	1	4	5	2	4	16	2	7	3	0	0	-14
20	Eryka Patton	G	34:38	7-16	0-2	3-4	2	8	10	3	3	17	1	4	4	0	0	-21
23	Mya Bills	G	26:04	0-2	0-1	0-0	0	2	2	1	2	0	0	2	0	0	0	-14
32	Sanaa Murphy-Showers	G	27:01	0-4	0-0	2-2	0	4	4	3	3	2	0	2	0	0	4	-9
30	Alauna Moore		20:41	0-2	0-1	0-0	0	4	4	3	1	0	1	1	0	0	1	-27
1	Lauren Pete		17:02	0-2	0-1	0-0	0	0	0	3	0	0	1	2	2	1	1	-22
2	Kayli Carrisalez		08:27	0-1	0-0	0-0	0	0	0	0	0	0	0	0	0	0	0	-6
44	Kayln Minor		01:35	0-0	0-0	0-0	0	0	0	0	0	0	0	1	0	0	0	2
4	Ke'Liyah Anderson		06:57	0-1	0-0	0-0	0	1	1	0	0	0	0	0	0	0	1	-2
Tear	n						0	3	3			0		0				
Tota	ls			18-56	2-16	12-15	5	31	36	17	16	50	6	22	12	1	7	-25

Technical Fouls::NONE

	Shooti	ng By P	eriod
1 <sup>st</sup>	FG%	5-12	41.7%
	3PT%	1-2	50.0%
	FT%	0-0	0%
2 <sup>nd</sup>	FG%	2-9	22.2%
	3PT%	0-0	0.0%
	FT%	1-1	100%
3 <sup>rd</sup>	FG%	5-15	33.3%
	3PT%	1-8	12.5%
	FT%	2-2	100%
4 <sup>th</sup>	FG%	6-20	30.0%
	3PT%	0-6	0.0%
	FT%	9-12	75%
GM	FG%	18-56	32.1%
	3PT%	2-16	12.5%
	FT%	12-15	80.0%

Dead Ball Rebounds: 2, 0

Texas A&M-Commerce - 75 Record: 1	-0
-----------------------------------	----

			FG	3P	FT	Re	bou	nds	Fo	uls	TP	۸۵	то	ст	Blo	cks	+/-
NO.	Name	Min	M-A	M-A	M-A	OR	DR	тот	PF	FD	1	43	2	31	BS	ВА	+/-
4	Jamy De Kock F	13:07	1-2	0-1	0-0	1	1	2	0	2	2	3	4	1	0	0	8
54	Alva Hedrich F	23:24	4-5	0-0	1-1	5	9	14	3	3	9	1	1	0	2	0	26
0	Cora Horvath G	27:46	4-11	4-7	0-0	3	2	5	2	1	12	1	6	2	0	0	27
2	Jordyn Newsome G	25:16	6-14	4-11	2-2	0	5	5	2	3	18	1	2	0	1	0	32
5	Nykesha Sanders G	32:42	1-4	0-2	0-0	1	0	1	3	1	2	11	1	3	2	0	25
3	Nina Horvath	13:43	2-5	1-2	3-3	0	1	1	0	1	8	2	1	3	1	0	7
21	Jasmine Payne	18:00	3-10	2-5	2-4	1	4	5	0	2	10	0	1	0	0	0	2
22	Hannah Humphrey	12:47	1-8	1-7	0-0	2	3	5	2	1	3	0	1	0	0	0	-9
35	Nyaluak Dak	11:18	4-5	0-0	1-2	2	2	4	2	1	9	0	1	0	1	1	-3
7	J'Unti Franklin	16:39	0-8	0-4	0-0	0	2	2	1	0	0	1	0	0	0	0	8
44	Trinity Moreland	05:18	0-0	0-0	2-2	1	3	4	1	2	2	1	0	0	0	0	2
Tear	n					0	2	2			0		0				
Tota	ls		26-72	12-39	11-14	16	34	50	16	17	75	21	18	9	7	1	25

Technical Fouls::NONE

	Shoot	ing By Pe	riod
1 <sup>st</sup>	FG%	4-16	25.0%
	3PT%	2-12	16.7%
	FT%	3-3	100%
2 <sup>nd</sup>	FG%	8-19	42.1%
	3PT%	4-10	40.0%
	FT%	0-0	0%
3rd	FG%	9-18	50.0%
	3PT%	4-7	57.1%
	FT%	5-6	83.3%
4 <sup>th</sup>	FG%	5-19	26.3%
	3PT%	2-10	20.0%
	FT%	3-5	60%
GM	FG%	26-72	36.1%
	<b>3PT%</b>	12-39	30.8%
	FT%	11-14	78.6%

Dead Ball Rebounds: 2, 0

	UNT D	TAMUC
Biggest lead	2 (1 <sup>st</sup> 9:44)	31 (3 <sup>rd</sup> 0:04)
Best Scoring Run	8(2 <sup>nd</sup> 7:20)	18(2 <sup>nd</sup> 0:41)
Lead Changes		7
Times Tied		1
Time with Lead	02:47	36:57

Points from	UNT D	TAMUC
Turnovers	10	25
Paint	30	26
Second Chance	8	19
Fast Breaks	8	15
Bench	0	32

Period by Period Scoring											
	1st 2nd 3rd 4th										
UNT D	11	5	13	21	50						
TAMUC	13	20	27	15	75						



# **A&M-COMMERCE AT HOME**



#### 2024-25 Tex. A&M-Commerce Women's Basketball Combined Team Statistics Home games

Page 1/1 as of Nov 08, 2024

1 12 50 50.0

Game Records				
Record	Overall	Home	Away	Neutral
ALL GAMES	1-0	1-0	0-0	0-0
CONFERENCE	0-0	0-0	0-0	0-0
NON-CONFERENCE	1-0	1-0	0-0	0-0

Score by Periods						
Team	1st	2nd	3rd	4th	ОТ	TOT
Tex. A&M-Commerce	13	20	27	15	0	75
Opponents	11	5	13	21	0	50

#### **Team Box Score** Total 3-Point F-Throw Rebounds No. Player GP-GS MIN AVG FG-FGA FG% 3FG-3FGA 3FG% FT-FTA FT% OFF DEF TOT AVG PF DQ A TO BLK STL PTS AVG 2 NEWSOME, Jordyn 1-1 25:16 25.3 6-14 .429 4-11 .364 1.000 0 5 5 5.0 2 0 1 2 0 18 18.0 2-2 1 HORVATH, Cora 1-1 27:46 27.8 4-11 .364 4-7 .571 0-0 .000 3 2 5 5.0 2 0 1 6 0 2 12 12.0 21 PAYNE, Jasmine 18:00 18.0 1-0 3-10 .300 2-5 .400 2-4 .500 1 4 5 5.0 0 0 0 1 0 0 10 10.0 35 DAK, Nyaluak 1-0 11:18 11.3 4-5 .800 0-0 .000 1-2 .500 2 2 4 4.0 2 0 0 1 0 9.0 54 HEDRICH, Alva 1-1 23:24 23.4 4-5 .800 0-0 .000 1-1 1.000 9 14 14.0 3 0 1 1 2 9.0 3 HORVATH, Nina 1-0 13:43 13.7 2-5 .400 1-2 .500 3-3 1.000 0 1 1 1.0 0 0 2 1 8.0 22 HUMPHREY, Hannah 1-0 12:47 12.8 1-8 .125 1-7 .143 0-0 .000 2 3 5 5.0 2 0 0 1 0 3.0 44 MORELAND, Trinity 1-0 05:18 5.3 0-0 .000 0-0 .000 2-2 1.000 1 3 4 4.0 1 0 1 0 0 0 2 2.0 SANDERS, Nykesha 1-1 32:42 32.7 1-4 .250 0-2 .000 0-0 .000 1 0 1 1.0 3 0 11 1 2 3 2 2.0 4 DE KOCK, Jamy 1-1 13:07 13.1 1-2 .500 0-1 .000 0-0 .000 1 1 2 2.0 0 0 3 4 0 1 2 2.0 7 FRANKLIN, J'Unti 1-0 16:39 16.7 0-8 .000 0-4 .000 0-0 .000 0 2 2 2.0 1 0 1 0 0.0 Team 2 2 Total 1 200 26-72 .361 12-39 .308 11-14 .786 16 34 50 50.0 16 0 21 18 7 9 75 75.0

#### **Team Statistics**

Opponents

	TAMC	OPF
Scoring	75	50
Points per game	75.0	50.0
Scoring margin	+25.0	-
Field goals-att	26-72	18-56
Field goal pct	.361	.321
3 point fg-att	12-39	2-16
3-point FG pct	.308	.125
3-pt FG made per game	12.0	2.0
Free throws-att	11-14	12-15
Free throw pct	.786	.800
F-Throws made per game	11.0	12.0
Rebounds	50	36
Rebounds per game	50.0	36.0
Rebounding margin	+14.0	-
Assists	21	6
Assists per game	21.0	6.0
Turnovers	18	22
Turnovers per game	18.0	22.0
Turnover margin	+4.0	
Assist/turnover ratio	1.2	0.3
Steals	9	12
Steals per game	9.0	12.0
Blocks	7	1
Blocks per game	7.0	1.0
Winning streak	1	-
Home win streak	1	
Attendance	242	0
Home games-Avg/Game	1-242	0-0
Neutral site-Avg/Game		0-0

1

200

18-56 .321

2-16

#### **Team Results**

.800

.125 12-15

Date	Opponent		Score	Att.
11/04/2024	North Texas-Dallas	W	75-50	242

5 31 36 36.0 17 0 6 22



# **A&M-COMMERCE ON THE ROAD**



#### 2024-25 Tex. A&M-Commerce Women's Basketball Combined Team Statistics Away games

Page 1/1 as of Nov 08, 2024

Game Records

Gaine Necords				
Record	Overall	Home	Away	Neutral
ALL GAMES	0-0	0-0	0-0	0-0
CONFERENCE	0-0	0-0	0-0	0-0
NON-CONFERENCE	0-0	0-0	0-0	0-0

_	_	
Score	bv	Periods

Team	1st	2nd	3rd	4th	ОТ	тот
Tex. A&M-Commerce	0	0	0	0	0	0
Opponents	0	0	0	0	0	0

#### **Team Box Score**

No. Player				Tota	al	3-Poi	nt	F-Th	row		Rebo	unds									
No. Player	GP-GS	MIN	AVG	FG-FGA	FG%	3FG-3FGA	3FG%	FT-FTA	FT%	OFF	DEF	TOT A	٩VG	PF	DQ	Α	то	BLK	STL	PTS	AVG
Team																					
Total	0	0		0-0	.000	0-0	.000	0-0	.000	0	0	0	0.0	0	0	0	0	0	0	0	0.0
Opponents	0	0		0-0	.000	0-0	.000	0-0	.000	0	0	0	0.0	0	0	0	0	0	0	0	0.0

#### **Team Statistics**

	TAMC	OPP
Scoring	0	0
Points per game	0.0	0.0
Scoring margin	0.0	-
Field goals-att	0-0	0-0
Field goal pct	.000	.000
3 point fg-att	0-0	0-0
3-point FG pct	.000	.000
3-pt FG made per game	0.0	0.0
Free throws-att	0-0	0-0
Free throw pct	.000	.000
F-Throws made per game	0.0	0.0
Rebounds	0	0
Rebounds per game	0.0	0.0
Rebounding margin	0.0	-
Assists	0	0
Assists per game	0.0	0.0
Turnovers	0	0
Turnovers per game	0.0	0.0
Turnover margin	0.0	-
Assist/turnover ratio	0.0	0.0
Steals	0	0
Steals per game	0.0	0.0
Blocks	0	0
Blocks per game	0.0	0.0
Winning streak	0	-
Home win streak	0	-
Attendance	0	0
Home games-Avg/Game	0-0	0-0
Neutral site-Avg/Game	-	0-0

#### **Team Results**

	· ·		
Date	Opponent	Score	Att.



# **A&M-COMMERCE ON NEUTRAL SITES**



#### 2024-25 Tex. A&M-Commerce Women's Basketball Combined Team Statistics Neutral games

Page 1/1 as of Nov 08, 2024

**Game Records** 

Record	Overall	Home	Away	Neutral
ALL GAMES	0-0	0-0	0-0	0-0
CONFERENCE	0-0	0-0	0-0	0-0
NON-CONFERENCE	0-0	0-0	0-0	0-0

Score	h.	Dori	-
Score	υv	ren	ous

Team	1st	2nd	3rd	4th	ОТ	тот
Tex. A&M-Commerce	0	0	0	0	0	0
Opponents	0	0	0	0	0	0

#### **Team Box Score**

No. Plaver					Tota	al	3-Poi	nt	F-Th	row	Re	bou	nds								
NO.	Piayer	GP-GS	MIN	AVG	FG-FGA	FG%	3FG-3FGA	3FG%	FT-FTA	FT%	OFF D	EF T	OT AVG	PF	DQ	Α	то	BLK	STL	PTS	AVG
Tea	m																				
Tot	al	0	0		0-0	.000	0-0	.000	0-0	.000	0	0	0.0	0	0	0	0	0	0	0	0.0
Opp	onents	0	0		0-0	.000	0-0	.000	0-0	.000	0	0	0.0	0	0	0	0	0	0	0	0.0

#### **Team Statistics**

	TAMC	OPF
Scoring	0	0
Points per game	0.0	0.0
Scoring margin	0.0	
Field goals-att	0-0	0-0
Field goal pct	.000	.000
3 point fg-att	0-0	0-0
3-point FG pct	.000	.000
3-pt FG made per game	0.0	0.0
Free throws-att	0-0	0-0
Free throw pct	.000	.000
F-Throws made per game	0.0	0.0
Rebounds	0	0
Rebounds per game	0.0	0.0
Rebounding margin	0.0	
Assists	0	0
Assists per game	0.0	0.0
Turnovers	0	0
Turnovers per game	0.0	0.0
Turnover margin	0.0	
Assist/turnover ratio	0.0	0.0
Steals	0	0
Steals per game	0.0	0.0
Blocks	0	0
Blocks per game	0.0	0.0
Winning streak	0	-
Home win streak	0	-
Attendance	0	0
Home games-Avg/Game	0-0	0-0
Neutral site-Avg/Game	-	0-0

#### **Team Results**

Date Opponent Score
---------------------



# **2023-24 SEASON STATISTICS**



#### 2024-25 Tex. A&M-Commerce Women's Basketball Combined Team Statistics All games

Page 1/1 as of Nov 08, 2024

Game Records				
Record	Overall	Home	Away	Neutral
ALL GAMES	1-0	1-0	0-0	0-0
CONFERENCE	0-0	0-0	0-0	0-0
NON-CONFERENCE	1-0	1-0	0-0	0-0

_	Score by Periods						
I	Team	1st	2nd	3rd	4th	ОТ	тот
ı	Tex. A&M-Commerce	13	20	27	15	0	75
١	Opponents	11	5	13	21	0	50

#### **Team Box Score**

N	DI				Tota	al	3-Poi	nt	F-Th	row		Rebo	ound	S								
NO.	Player	GP-GS	MIN	AVG	FG-FGA	FG%	3FG-3FGA	3FG%	FT-FTA	FT%	OFF	DEF	тот	AVG	PF	DQ	Α	то	BLK	STL	PTS	AVG
2	NEWSOME, Jordyn	1-1	25:16	25.3	6-14	.429	4-11	.364	2-2	1.000	0	5	5	5.0	2	0	1	2	1	0	18	18.0
0	HORVATH, Cora	1-1	27:46	27.8	4-11	.364	4-7	.571	0-0	.000	3	2	5	5.0	2	0	1	6	0	2	12	12.0
21	PAYNE, Jasmine	1-0	18:00	18.0	3-10	.300	2-5	.400	2-4	.500	1	4	5	5.0	0	0	0	1	0	0	10	10.0
35	DAK, Nyaluak	1-0	11:18	11.3	4-5	.800	0-0	.000	1-2	.500	2	2	4	4.0	2	0	0	1	1	0	9	9.0
54	HEDRICH, Alva	1-1	23:24	23.4	4-5	.800	0-0	.000	1-1	1.000	5	9	14	14.0	3	0	1	1	2	0	9	9.0
3	HORVATH, Nina	1-0	13:43	13.7	2-5	.400	1-2	.500	3-3	1.000	0	1	1	1.0	0	0	2	1	1	3	8	8.0
22	HUMPHREY, Hannah	1-0	12:47	12.8	1-8	.125	1-7	.143	0-0	.000	2	3	5	5.0	2	0	0	1	0	0	3	3.0
44	MORELAND, Trinity	1-0	05:18	5.3	0-0	.000	0-0	.000	2-2	1.000	1	3	4	4.0	1	0	1	0	0	0	2	2.0
5	SANDERS, Nykesha	1-1	32:42	32.7	1-4	.250	0-2	.000	0-0	.000	1	0	1	1.0	3	0	11	1	2	3	2	2.0
4	DE KOCK, Jamy	1-1	13:07	13.1	1-2	.500	0-1	.000	0-0	.000	1	1	2	2.0	0	0	3	4	0	1	2	2.0
7	FRANKLIN, J'Unti	1-0	16:39	16.7	0-8	.000	0-4	.000	0-0	.000	0	2	2	2.0	1	0	1	0	0	0	0	0.0
Tea	m											2	2									
Tot	al	1	200		26-72	.361	12-39	.308	11-14	.786	16	34	50	50.0	16	0	21	18	7	9	75	75.0
Op	ponents	1	200		18-56	.321	2-16	.125	12-15	.800	5	31	36	36.0	17	0	6	22	1	12	50	50.0

#### Team Statistics

	TAMC	OPP
Scoring	75	50
Points per game	75.0	50.0
Scoring margin	+25.0	-
Field goals-att	26-72	18-56
Field goal pct	.361	.321
3 point fg-att	12-39	2-16
3-point FG pct	.308	.125
3-pt FG made per game	12.0	2.0
Free throws-att	11-14	12-15
Free throw pct	.786	.800
F-Throws made per game	11.0	12.0
Rebounds	50	36
Rebounds per game	50.0	36.0
Rebounding margin	+14.0	-
Assists	21	6
Assists per game	21.0	6.0
Turnovers	18	22
Turnovers per game	18.0	22.0
Turnover margin	+4.0	-
Assist/turnover ratio	1.2	0.3
Steals	9	12
Steals per game	9.0	12.0
Blocks	7	1
Blocks per game	7.0	1.0
Winning streak	1	-
Home win streak	1	-
Attendance	242	0
Home games-Avg/Game	1-242	0-0
Neutral site-Avg/Game	-	0-0

#### **Team Results**

Date	Opponent		Score	Att.
11/04/2024	North Texas-Dallas	W	75-50	242