		orbackMBB chcalark	RazorbackMBI	Www.ArkansasRazorbacks.com
	5 SCHEDULE	/ RES	ULTS	ARKANSAS RAZORBACKS
	ANK OPPONENT LIPSCOMB	TV SEC +	RESULT • <u>AILTIMES(GT)</u> W 76 60	GAME 10: ARKANSAS RAZORBACKS VS MICHIGAN WOLVERINES
Fayetteville, Ark.    Bud Walton Arei	na - Nolan Richardson Court		o • Live Stats • Final Stats	
Dallas, Texas    American Airlines C		Links to: Vide	o • Live Stats • Final Stats	#RV/RV ARKANSAS
ov. 13 Wed 18/21 -/- Fayetteville, Ark.    Bud Walton Arei	na - Nolan Richardson Court		W 65 49 o • Live Stats • Final Stats	OVERALL         7-2         Dan Shulman (PxP)           Jay Bilas (Analyst)         Jay Bilas (Analyst)         Jay Bilas (Analyst)           John Calipari (Clarion '82)         Watch ESPN         Watch ESPN
<b>OV. 18 MON</b> 20/24 -/- Fayetteville, Ark.    Bud Walton Arei		SEC + Links to: Vide	W 91 72 o • Live Stats • Final Stats	SEC 0-0 at UA: 7-2 (1st vr) Collegiate: 862-264 (33rd vr) RADIO: Learfield Razorback Sports Ne
<b>ov. 22 Fri</b> 20/24 -/- Fayetteville, Ark.    Bud Walton Area	LITTLE ROCK na - Nolan Richardson Court	SEC Netwo	o • Live Stats • Final Stats	
	MD-EASTERN SHORE	SEC +	W 109 35 • Live Stats • Final Stats	WOIVERINES SATELLITE RADIO: ((Sirius))
	CBS THANKSGIVING GA	AME		OVERALL 8-1 Dusty May (Indiana '00)
OV. 28 Thur 19/21 RV/R Kansas City, Mo.    T-Mobile Center			L 77 90 • Live Stats • Final Stats	Big Ten 2-0 at UM: 8-1 (1st yr) Career: 134-70 (6th yr) MORE: Live Stats • 2024-25 Arkansas Media G
ec. 3 Tues rv/rv -/-	ESPN SEC/ACC CHALLE	NGE ESPN2	W 76 73	Versus Michigan • Arkansas and Michigan have met on seven previous occasions with the VS MICHIGAN OVERALL
Miami, Fla.    Watsco Center ec. 7 Sat rv/rw -/-			o • Live Stats • Final Stats W 75 60	Wolverines holding a slight 4-3 advantage in the series. Both teams are 2-0 Home:
ayetteville, Ark.    Bud Walton Arei	na - Nolan Richardson Court		o • Live Stats • Final Stats	when playing at home in the series. Michigan is 2-1 against the Razorbacks in neutral site games. ALL-TIME MEETINGS:
ec. 10 Tues RV/RV 14/14		ESPN	8:00 pm	• One of the seven meetings came at Madison Square Garden in semifinais 12/30/1966 L 82-72 N (Los And
lew York City, N.Y.    Madison Squai ec. 14 Sat	vs Central Arkansas	SEC +	<u>o • Live Stats • Final Stats</u> 3:00 pm	^ Maurice Taylor led UM with 19 points as he was 1 of 4 Wolverines in 11/28/1981 18/- W 83-72
North Little Rock, Ark.    Simmons I ec. 21 Sat		Links to: Vide SEC Netwo	o • Live Stats • Final Stats	^ Statistically, Arkansas won two key categories. It out-rebounded UM, 43- 03/25/1997 L 77-62 N (NYC
ayetteville, Ark.    Bud Walton Arei ec. 30 Mon			o • Live Stats • Final Stats 7:00 pm	38, and had just 13 turnovers compared to 25 for UM. However, Michigan 01/21/2012 -/20 W 66-64 shot 45.8% from the field and Arkansas was just 23.9%. 12/08/2012 -/3 L 80-67
Fayetteville, Ark.    Bud Walton Arei	na - Nolan Richardson Court		o • Live Stats • Final Stats	Doc 9 2012 in App Arbor
Knoxville, Tenn.    Thompson-Boling		mitt Links to: Vide	NOON • Live Stats • Final Stats	^ Glenn Robinson III led UM with 17 points and Trey Burke added 16 as 03/30/2014 -/7 W 75-72 N (Indiana
a <b>n. 8 Wed</b> ayetteville, Ark.    Bud Walton Aren			6:00 pm • Live Stats • Final Stats	each of the starting five scored in double figures. Marshawn Powell led 12/04/2022 19/- W 73-69 N (Lo Arkansas with 18 points.
I <mark>II. 11 Sat</mark> ayetteville, Ark.    Bud Walton Arei			<b>3:00 pm</b> o • <u>Live Stats</u> • Final Stats	Hogs to Play in Jimmy V Classic
an. 14 Tues laton Rouge, La.    Pete Maravich Asser	at LSU * mbly Center - Dale Brown/Sue Gunter Court	SEC Netwo	o• Live Stats • Final Stats	For the first time since its inception (1995-96), Arkansas will play in the Jimmy V Classic.     79.4 102nd Scoring Off. 79.8 9
<b>an. 18 Sat</b> Columbia, Mo.    Mizzou Arena ·	at Missouri *	SEC Netwo	ork 5:00 pm o • Live Stats • Final Stats	Arkansas will face Michigan on Dec. 10 in historic Madison Square Garden. <u>64.2</u> 36th Scoring Def. 63.1 2     A Calipari-coached team has played in the Jimmy V Classic three previous <u>15.3</u> 46th Scoring Margin +16.7 3
an. 22 Wed ayetteville, Ark.    Bud Walton Arei	GEORGIA *	SEC Netwo		times (once at UMass and twic e at Memphis).
an. 25 Sat	OKLAHOMA *	ESPN/2/U	7:30 pm	12/22/95 <b>#2 UMass</b> vs #21 Ga Tech (Meadowlands) W, 75-67 <b></b>
ayetteville, Ark.    Bud Walton Arei 2 <b>b. 1 Sat</b>	na - Nolan Richardson Court at Kentucky *	ESPN	<u>• Live Stats • Final Stats</u> 8:00 pm	12/04/07 #2 Memphis vs #24 Southern Cal (MSG) W 62-58
exington, Ky.    Rupp Arena at C b. 5 Wed	Central Bank Center - Cawood's Court at Texas *	Links to: Vide	<u>• Live Stats</u> • Final Stats 8:00 pm	In the Garden Arkages has made two provious trips to the fourth and surrent version 304 91st 3PT Made/Gm 8.9 9
ustin, Texas    Moody Center b. 8 Sat	ALABAMA *		• Live Stats • Final Stats 7:00 pm	Arkansas has made two previous trips to the fourth and current version of World's Most Famous Arena – Madison Square Garden – and played six     18.0 250th FTA/Gm 19.4 1
ayetteville, Ark.    Bud Walton Aren b. 12 Wed		Links to: Vide	o • Live Stats • Final Stats 8:00 pm	
ayetteville, Ark.    Bud Walton Arei	na - Nolan Richardson Court	Links to: Vide	o • Live Stats • Final Stats	% 1948 0-1 vs Long Island University
eb. 15 Sat Bryan-College Station, Texas    14. 10 What			11:00 am <u>• Live Stats</u> • Final Stats	# 1997 NIT Final Four 0-2 Lost to Michigan, Lost to UConn +4.4 104th Reb. Margin +16.7 3
e <b>b. 19 Wed</b> Auburn, Ala.    Neville Arena	at Auburn *		8:00 pm • Live Stats • Final Stats	% 3rd version of MSG (8th between 49th & 50th from 1925-68) # - current version (at Penn Station - 8th between 31st & 33rd) 1.19 158th A/TO Ratio 1.13 1
e <mark>b. 22 Sat</mark> ayetteville, Ark. <u>  </u> Bud Walton Arei			7:00 pm • <u>Live Stats</u> • Final Stats	However, Coach Calipari has made 27 previous appearances in Madison Square Garden and is 15-12 all-time in the venue. A 1901     High To Margin     Out
e <b>b. 26 Wed</b> Fayetteville, Ark.    Bud Walton Arei	TEXAS * na - Nolan Richardson Court	ESPN2/U Links to: Vide	8:00 pm • Live Stats • Final Stats	^ 1991 NIT Final 4 0-2 <b>*2.0 05til 10 waigil *0.1 2</b>
ar. 1 Sat Columbia, S.C.    Colonial Life A	at South Carolina *	SEC Netwo	o • Live Stats • Final Stats	^ 2001 NIT Final 4 1-1 12.4 196th T0/6m 15.1 3
ar. 4 Tues Nashville, Tenn.    Memorial Gyr	at Vanderbilt *	SEC Netwo		^ 2002-04 Coaches vs Cancer Classic 2-2 9.4 38th Steals/Gm 7.0 1
ar. 8 Sat	MISSISSIPPI STATE *	ESPN/SEC N	letwork 11:00 am	^ 2005 NIT Final 4 0-1 401/011 1001/011 10.0 1
ayetteville, Ark.    Bud Walton Arei	SEC TOURNAMENT		o • Live Stats • Final Stats	^ 2007 2K Sports College Hoops Classic 2-0     * 2007 Jimmy V Classic 1-0     * 10
ar. 12-16 WED-SUN lashville, Tenn.    Bridgestone Aren	SEC TOURNAMENT	SEC Netwo	o• Live Stats • Final Stats	^ 2009 Big East/SEC Invitational 1-0 .568 33rd Effective F6% .573 2
NCA/ ar. 20 & 22	A TOURNAMENT 1st & 2n Lexington • Providence •	d Rounds Soattle e W	ichita	^ 2017-18 Citi Hoops Classic 1-1 10.1   10.1
ar. 21 & 23	Cleveland • Denver • Mil	waukee • Ra	leigh	^ 2019 & '21 Champions Classic 1-1     CBS Sports Classic 0-1
ar. 27 & 29	NCAA REGIONALS EAST: Newark • WEST: Sa	in Francisco		Second Effort
20 5 20	SOUTH: Atlanta • MIDWES		olis	Arkansas has won the last two games despite trailing at halftime.     At Miami, the Hurricane scores first, Arkansas briefly tied it at 3-3 then
lar. 28 & 30				
	INAL FOUR (San Antonio, Texa SEMIFINALS NCAA CHAMPIONSHIP	as    Alamodome		the 'Canes led from 16:47 in the first half until Arkansas tied the game with 2:25 left. The Hogs then took its first lead with 1:47 left and led the rest of

# THE DATODDACKS

E	THE RAZO	RBACKS						Wing	Standing	MAX
No.	Name		Pos.	Yr.	Ht.	Wt.	Hometown High School / Previous School	Span	Reach	Vertical
0	Jaden Karuletwa	Car-Rue-leh-Twah	G	Fr.	6-5	180	Sun Valley, Calif. / Village Christian HS	6-3	8-0	34"
1	Johnell "Nelly" Davis	john-ELL	G	Grad. Sr.	6-4	205	Gary, Ind. / 21st Century Charter HS / Florida Atlantic	6-8	8-4	32.5"
2	Boogie Fland		G	Fr.	6-2	180.	Bronx, N.Y. / Archbishop Stepinac HS	6-5.5	8-4	36"
3	Adou Thiero	uh-DEW thEErow (like Hero)	F	Jr.	6-8	220	Pittsburgh, Pa. / Quaker Valley HS / Kentucky	7-0	8-9	38.5"
4	Trevon Brazile	Trev-In "Brazil"	F	Jr.	6-10	230	Springfield, Mo. / Kickapoo HS / Missouri	7-3	9-1	41″
5	Casmir "Cash" Chavis	CASH-mere CHAY-vis	G	Fr.	6-0	180	Minneapolis, Minn.Park Center Senior HS	•	-	-
8	Melo Sanchez		G	Jr.	6-4	185	San Diego, Calif. / Veritas Academy / Hawai'i Pacific	•	-	-
9	Jonas Aidoo	AY-doo	F	Grad. Sr.	6-11	240	Durham, N.C. / Liberty Heights Athletic Institute / Tennessee	7-5	9-6	28"
11	Karter Knox		F	Fr.	6-6	220.	Tampa, Fla. / Overtime Elite – RWE	6-10	8-10	38.5"
14	Ayden Kelley		G	Fr.	5-10	170	Memphis, Tenn. / Northpoint (Miss.) Christian School	6-1.5	7-7	40″
21	D.J. Wagner		G	So.	6-4	195	Camden, N.J. / Camden HS / Kentucky	6-5.5	8-3	38"
24	Billy Richmond III		F	Fr.	6-5	205	Memphis, Tenn. / Camden (N.J.) HS	6-8.5	8-8	40″
25	Kareem Watkins		G	Grad. Sr.	5-8	175	Camden, N.J. / Kingsway Regional HS / Kentucky	5-7	6-9	39″
44	Zvonimir Ivišić	ZVON-uh-meer EE-Vee-sitch	F	So.	7-2	245	Vodice, Croatia / Kentucky	7-3.5	9-8	26"
	Lawson Blake		F	Sr.	6-10	245	Fayetteville, Ark. / Fayetteville HS / Link Year (Mo.) Prep	6' 6.5"	8' 8.5"	31.0"
Head Coach: John Calipari (Clarion, 1982) General Manager: Chris Woolard (UCLA,					A, 1997)					

Associate Head Coach: Kenny Payne (Louisville, 2003)

Associate Head Coach: Chin Coleman (Lamar, 1997)

Director of Operations: Riley Hall (Arkansas, 2016)

Dir. of Student-Athlete Devel./Mid-South Recruitingr:Ronnie Brewer (Arkansas, 2015)

Assistant Coach/Recruiting Coordinator: Chuck Martin (Monmouth, 1993) Assistant Coach/Dir. of On-Court Player Development: Brad Calipari (Kentucky, 2019)

Special Assistant to the Head Coach: Bruiser Flint (Saint Joseph's, 1987)

Basketballl Assistant: Tyler Ulis (Kentucky, Dec. 2024)

Video Coordinator: Kevin Butty (San Diego State, 2020)

Chief of Staff: Lunetha Pryor

Head Athletic Trainer: Matt Townsend (Idaho, 2017)

Head Strength Coach: Dave Richardson (Louisiana-Monroe, 1989)

Graduate Assistants: Tony Hall (Arkansas Tech '21) • Darin Minniefield (Our Lady of the Lake '22) • Timajh Parker-Rivera (Towson '16) • Ray Surratt (Kentucky '24)



Business



Johnell "Nelly" DAVIS FAU '24 (Business) • pursuing 2nd undergrad degree in Arts & Sciences



**Boogie FLAND** Arts & Sciences



Communications



Trevon BRAZILE Communications



Head Coach

Kenny PAYNE

Associate Head Coach



Casmir "Cash" CHAVIS **Recreation & Sport Management** 



Melo SANCHEZ Communications




Tenneessee '24 (Journalism & Electronic Media) • pursuing 2nd

undergrad degree in Arts & Sciences



Karter KNOX Communications



Ayden KELLEY Rusiness



Associate Head Coach



Chuck MARTIN Assistant Coach/ **Recruiting Coordinator** 



D.J. WAGNER Communications

Tyler ULIS

Basketball Assistant



Communications



Kareem WATKINS Kentucky '24 (Finance) • pursuing Master's in Adult & Lifelong Learning





Lawson BLAKE Exercise Science (Pre-Med)





Bruiser FLINT Special Assistant to the Head Coach



Matt TOWNSEND Head Athletic Trainer



Chris WOOLARD General Manager



**Riley HALL Director of Operations** 





Ronnie BREWER Director of Student-Athlete Development & Mid-South Recruiting







Kevin BUTTY

**Dave RICHARDON** Video Coordinator Head Strength & Conditioning Coach ^ Vs UTSA, Arkansas scored first. The Roadrunners used an 11-0 run to lead with 4:55 left in the first half. Arkansas opened the second half with an 8-0 run, tied the game with 18:27 left and took a lead with 16:36 left, a lead the Hogs would not surrender. NOTE: Arkansas did trail at the half, but led for 24:54, compared to UTSA leading for 6:15 and the game was tied for 8:57.

• Arkansas has out-scored its opponent in the second half in all nine games.

 Arkansas second half offensive stats are considerably better than its first half stats. MORE IMPORTANTLY, Arkansas' defense is considerably better in the second half compared to the fist.

13 CONSIDE	abiy beller	in the s	econu n	որ շօրքե	aleu		; iist.		
ARKANSAS	FG%	3PT%	FT	REBS	AST	TO	BLK	STL	PTS
<ul> <li>1st Half</li> </ul>	47.8%	29.6%	46-61	17.2	65	60	17	49	37.4
<ul> <li>2nd Half</li> </ul>	52.7%	<b>42.9%</b>	70-101	18.4	68	52	26	36	42.0
OPPONENT	FG%	3PT%	FT	REBS	AST	T0	BLK	STL	PTS
• 1st Half	41.9%	32.5%	38-50	16.2	50	71	11	34	32.4
<ul> <li>2nd Half</li> </ul>	38.9%	28.3%	42-62	15.0	49	66	10	27	31.6
Opponent	Largest UA I	Deficit, S	core at H	lalftime	2no	1 Half	Score		
Lipscomb	by 5 at 10:0	1 1st, Leo	1 39-28		AR	K "wc	on" 37	-32	
Baylor	by 11 at 7:46	5 1st, Tra	iled 42-3	3	AR	K "wc	on'' 34	-30	
Troy	by 6 at 13:5	8, Traile	d 27-26		AR	K "wo	on" 39	-22	
Illinois	by 17 at 1:01	1st, Trai	led 49-3	4	AR	K "wc	on'' 43	8-41	
Miami	by 11 at 7:33	1st, Tra	iled 40-3	32	AR	K "wc	on'' 44	1-33	
UTSA	by 8 at 0:25	5 1st, Tra	iled 32-2	7	AR	K "wo	on'' 48	3-28	

### Second Half Heroes

• IN THE 6 C	GAMES (above) ARKA	NSAS HAS TRAILED	AT ONE POINT,	the following	g are Arkan	sas' top second hal	f performers.
^ Adou Th	iero Scorin	ng Avg: 11.8	27-37 FG (72.9	1%) 1	5-27 FT		
^ Zvonimi	r Ivisic Scorin	ng Avg: 9.4	11-15 3PT (73.3	3%) 9	Blks		
^ Boogie I	Fland Scorin	ng Avg: 6.8	20 Assists				
^ Johnell	Davis Scorin	ng Avg: 6.8	7-15 3PT (46.7	%)			
• Overall (al	19 games), here are	some 1st Half to 2	nd Half Compa	risons/Impro	vements:		
^ Thiero	1st Half: 7.3 ppg	51.1 FG%	2.1 rpg	2nd Half: 11.	.2 ppg	71.4 FG%	4.0 rpg
^ Fland	1st Half: 6.8 ppg	22 AST	9 TO	2nd Half: 8.	2 ppg	25 AST	10 TO
^ Ivisic	1st Half: 4.6 ppg	7-13 3PT (53.8%)	6 BLK	2nd Half: 7.4	4 ppg	12-20 3PT (60%)	15 BLK
^ Wagner	1st Half: 4.7 ppg	10 AST	9 STL	2nd Half: 4.	4 ppg	15 AST	7 STL
^ Davis	1st Half: 3.8 ppg	5-18 3PT (27.8%)	8 AST	2nd Half: 5.	6 ppg	10-21 3PT (47.6%)	10 AST

### Much Adou About Something

• In his nine games at Arkansas, Adou Thiero is already having a career year.

• He tied or set career highs in every stat but rebounding and blocked shots in 8 of the 9 games this year. He has also led the team in scoring six times, rebounding six times, steals four times and blocked shots twice.

- ^ Career highs in:
- POINTS: Set career high with 26 points vs Illinois and tied that vs UTSA
- FIELD GOALS: Set career highs with 10 FG made and 15 FGA vs Baylor
- 3-POINTERS: Tied career highs with 2 3FG and 4 3FGA vs Troy and Baylor
- FREE THROWS: Set career highs with 12 FT made and 21 FTA vs Illinois
- ASSISTS: Set career high with 5 assists vs UMES then backed it up with five at Miami
- STEALS: Set career high with 6 steals vs Little Rock
- MINUTES: Set career high with 37:41 minutes played at Miami
- ^ Been a team leader in scoring five times, steals five times and rebounding five times.

### •SET OR TIED CAREER HIGHS ...

^ SCORING/FG/FT	Prior to this	year, his career	high was 16 p	ts at UK (vs Kansas)
-----------------	---------------	------------------	---------------	----------------------

- vs UTSA tied a career-high 26 points scored 17 in the 2nd half (5-5 FG and 7-7 FT) - vs Illinois

- posted career highs in FT (12) and FTA (21) scored a career-high 26 points
- scored a then career-high 24 points posted career highs in FG (10) and FGA (15)

- Scored 23 points in back-to-back games vs Pacific and Little Rock, set then career highs for FT and FTA in both games ^ STEALS He only had 26 total steals in 45 games in two years at UK ... has 20 in 9 games at ARK

### - vs Little Rock had a career-high 6 steals

- vs Lipscomb tied his career high with 3 steals

- vs Pacific Had a then career-high 4 steals

^ ASSISTS: He only had 36 total steals in 45 games in two years at UK ... has 20 in 9 games at ARK - vs UMFS had a career-high five assists

- at Miami tied a career-high five with assists
- ^ MINUTES.

- vs Baylor

- at Miami played a career-high 37:41

In nine games at Arkansas, he is destroying what he did in 45 games over two years at Kentucky.

		45 gms @ UK	9	gms at ARK					
Scored 16 poir	nts or more	0		6					
Scored Double	e-Digits	5		7					
Had 6 or more	e Rebounds	11		6					
Had 5+ Assist	S	0		2					
Had 3+ Steals		1		4					
Dunks		25		21					
	FG	3PT	FT	REB AVG	AST	BLK	STL	PTS	
45 gms at UK	75-161 (.466)	10-31 (.323)	57-88 (.761)	3.6	36	33	26	227	5.0 ppg
9 gms at ARK	59-96 (.615)	4-19 (.211)	45-67 (.672)	6.1	20	6	20	167	18.6 ppg

### **Thiero: Prince of Thieves**

• Adou Thiero has at least one steal in seven games (had zero at Miami and vs UTSA) and 20 for the season. •Thiero ranks 50th in the NCAA / 5th in the NCAA in steals (2.22 avg).

• He additionally ranks

^ In a 3-game span, had 14 with a then career-high 4 vs Pacific, a career-high 6 steals vs Little Rock and 4 vs UMES 1st SEC / 23rd NCAA in FTA (67) .... 5th SEC / 54th NCAA in FT made (49) 2nd SEC / 26th NCAA in FG% (.615) 6th SEC / 57th NCAA in PPG (18.6)

**A COMPARISON Coach Cal & Arkansas Histories** 

		IPARI (15 yrs SEC)		NSAS 33 yrs SEC)
National Championships	1	(1)	1	(1)
National Runners-Up	2	(1)	1	(1)
Final Fours	6	(4)	6	(2)
Elite 8	12	(7)	11	(4)
Sweet 16	15	(8)	14	(7)
All-Americans	24	(14)	33	(11)
NCAA Berths	23	(12)	36	(18)
Conf Reg-Season Titles	18	(6)	26	(4)
Conf Tourney Titles	15	(6)	7	(1)
NBA Draft Picks	61	(50)	44	(17)
NBA 1st Rd Picks	43	(37)	15	(10)
As AP #1 Team	<b>110-</b> 13	(69-8)	16-4	(15-3)
As a AP Top 5 Team	<b>299</b> -37	(162-24)	109-23	(43-7)
Vs AP #1 Team	6-6	(3-3)	3-11	(2-6)
In AP Top 25 Matchups	89-66	(60-41)	48-52	(28-30)

### Hogs Sign 3; Cal Gets 55th & 56th 5 Stars

• Arkansas has signed the #1 point guard (Darius Acuff Jr.), the #1 shooting guard (Meleek Thomas) and the top-rated player from Arkansas (Isaiah Sealy) for its class of 2025.

Arkansas is the only school to sign two players inside the ESPN Top 10 (#8 Acuff and #9 Thomas). ESPN rates Acuff the #1 point guard and Thomas #2.

Acuff and Thomas become the 55th and 56th ESPN fivestars to commit to Calipari since 2007 (as far back as records go). They are the 13th and 14th players to be rated

among the top two point guards by ESPN. Since 2007, Coach Calipari has landed at least one five-star point guard in every class except 2008, 2012 and 2019.

- Prior to Cal (2006-23 ... 18 years), Arkansas only had: ^ 9 247Sports 5 stars 5 ESPN 5 stars
- Since Cal (2 recruiting classes), Arkansas has signed: ^ 2 247Sports 5 stars 3 ESPN 5 stars
- THE CLASS CURRENTLY RANKS:

#3 overall	#1 SEC	0n3
#3 overall	#1 SEC	ESPN
#4 overall	#1 SEC	247Sports
#4 overall	#1 SEC	Rivals

### Darius Acuff Jr.

6-2, 180, G

### Detroit, Mich. || IMG Academy (Fla.)

<b>Publication</b>	Rating N	lational	Position	State
247Sports	****	5	1 PG	2 FLA
ESPN	****	8	1 PG	1 MICH
On3 Composite	****	9	1 PG	2 FLA
247 Composite	****	12	2 PG	3 FLA
Rivals	****	13	4 PG	-
0n3	****	22	4 PG	4 FLA

### **Meleek Thomas**

6-4. 180. G

### Pittsburgh, Pa. || Overtime Elite - City Reapers (Ga.)

Publication	Rating N	ational	Position	State
0n3	****	7	2 SG	2 GA
Rivals	****	7	2 SG	-
247 Composite	****	8	1 SG	2 GA
On3 Composite	****	8	2 SG	2 GA
ESPN	****	9	2 PG	1 PA
247Sports	****	11	1 SG	2 GA

### **Isaiah Sealy**

### 6-7, 200, F Springdale, Ark, II Springdale HS

Springuale, Ark. []	Springuale, Ark. II Springuale no				
Publication	Rating	National	Position	State	
ESPN	****	55	15 SF	1 ARK	
On3 Composite	****	69	17 SF	1 ARK	
247 Composite	****	70	15 SF	1 ARK	
0n3	****	82	17 SF	1 ARK	
Rivals	****	88	26 SG	-	
247Sports	****	98	25 SF	1 ARK	

### FAMILY AFFAIR

· Coach Calipari likes to describe is teams as family. This year, he has taken that to a new level as five Razorbacks had either their dad or brother also play for Coach Calipari.

### Karter Knox

- His brother, Kevin, played for Coach Cal at Kentucky
- ^ Kevin was the 2018 SEC Freshman of the Year
- ^ Kevin was 1st team All-SEC
- ^ Kevin was the 9th pick in the 2018 NBA Draft

### Adou Thiero

• His father, Almamy, played for Coach Cal at Memphis ^ "Al" was a member of the Tigers from 2002-06

### **D.J. Wagner (Kareem Watkins)**

- His father, Dajuan, played for Coach Cal at Memphis
- ^ Dajuan is also the stepfather of Kareem Watkins
- ^ Dajuan was an All-American and 1st team All-CUSA in 2002
- ^ Dajuan was a "1-and-done" at Memphis and was the 6th pick in the 2002 NBA Draft

^ D.J.'s grandfather, Milt Wagner, was a college teammate at Louisville of Kenny Payne and the two won a national championship in 1986.

### **Billy Richmond III**

• His father, Billy Jr., played for Coach Cal at Memphis ^ Billy Jr., was a member of the Tigers from 2002-04

### Avden Kelley

- · His father, Antonio Burks, played for Coach Cal at Memphis
- ^ Antonio was with the Tigers from 2001-04
- ^ Antonio was 2004 CUSA Player of the Year and two-time All-CUSA selection
- ^ Antonio was a 2nd Rd NBA Draft pick in 2004



Coach Calipari with Karter Knox (above) and Kevin Kknox (below)



### Jackpot 7-7-7-7

- Four times in nine games this season, Boogie Fland has dished out seven assists in a game.
- ^ Had 7 each in games versus Baylor, Troy, Little Rock and UTSA
- Fland has led the team in assists in 8 of the 9 games.
- Fland ranks 2nd in the SEC in assists (5.2 avg) and 7th in assist/turnover ratio (2.47)

### Nation's Top Frosh Helpers

• Fland is 64th in the NCAA in assists, but ranks 3rd nationally among freshmen (6.1) Illinois

	SAA III ussists, but <b>ruints</b>
#1 Fr. (#15 NCAA)	Kasparas Jakucionis (
#2 Fr. (#31 NCAA)	Egor Demin (5.8)
#3 Fr. (#52 NCAA)	Boogie Fland (5.2)
#4 Fr. (#80 NCAA)	Jeremiah Fears (4.7)
HE F. (HOC NOAA)	Defendent Material (A.C)
#5 Fr. (#86 NCAA)	Robert Wright (4.6)

 VS BAYLOR: Fland had 7 ASSISTS with ZERO TURNOVERS VS ILLINOIS: Fland had 1 assist and 2 turnovers

### **Boogie Wonder-Fland**

- Boogie Fland started his freshman season is fine fashion. He was THE ONLY Razorback
- ^ to score in double figures in each of the first 6 games.
- ^ to make a 3-pointer in each of the first 6 games.
- 1 LIP 3 BAY 2 TROY 2 PAC 3 LR 2 UMES ^ to have at least three assists in each of the first 6 games. 3 LIP • 7 AY • 7 TROY • 3 PAC • 7 LR • 6 UMES
- Then, he struggled versus Illinois going 2-of-12 from the field (0-of-3 3PT) and just one assist.
- · Undaunted, Fland was the hero in the Miami win.
- ^ Scored a team-best 18 points (making a season-best 4-of-9 from 3PT), led the team with 6 assists and added 4 rebounds, ^ With Arkansas down two (71-69), Fland scored the Hogs' final seven points and grabbed two rebounds to secure the win.
  - First, hit two free throws to tie the game at 71
    - Next possession, got a defensive rebound and drained a 3-pointer on the other end for a 74-71 lead - After a Miami basket, Fland answered with a jumper off the left elbow to provide the eventual final of 76-73.
  - On the next possession, Miami missed and Fland got the defensive rebound
- Fland was just 3-of-13 from the field versus for six points versus UTSA, but had seven assists and six rebounds.
- Fland ranks 18th in the SEC in scoring (15.0 avg) and 15th in FT made (32)

### **Davis Breaks Out**

Johnell Davis had a huge second half in the come-from-behind wins at Miami and vs UTSA.

### AT MIAMI

Scored 12 points in the game (11 in the second half) ... Was 3-of-6 from 3-point overall (3-of-5 in the second half) ^ Tied for the team lead with five rebounds and two steals

### VS UTSA

^ Scored 13 points in the game (10 in the second half) ... Was 5-7 FG / 3-5 3PT overall (4-5 FG / 2-3 3PT in the second half)

### Nelly Is Getting Hot In Here

- Johnell "Nelly" Davis is on numerous Player of the Year lists. He has had a good season despite outsiders seeing him averaging just 9.3 points and shooting "just" 38.5% from 3-point.
- Fact is. Davis led the team in Plus/Minus (by nine) in the Little Rock win at +25 and has been second in +/- versus Lipscomb. Baylor, Miami and UTSA. He has led the team in rebounding twice, steals twice and assists once.
- Davis battled a right wrist injury prior to the season and did get off to a slow start, but he is heating up over the last four/ GMS 1-5 4-of-18 (22.2%) from 3-point OVERALL FG: 16-of-40 (40.0%)
- GMS 6-9 11-of-20 (55.0%) from 3-point Also, over the last four games. Davis has dished out 13 of his 18 season assists
- Had two steals in each in four-straight games of late games (Little Rock, UMES, Illinois and Miami)

### Two Steps Forward, One Step Back....

- Trevon Brazile (rolled ankle) missed the Pacific and Little Rock games and only played 12 minutes vs UMES. Jonas Aidoo (offseason foot surgery) missed the Pacific, Little Rock and UMES games.
- ^ After the UTSA game, Coach Calipari singled out Aidoo and Brazile for how well they played.
- Brazile earned his second start of the season at Miami and tied for the team lead with five rebounds. Against UTSA, he had six points and four rebounds as well as momentum-changing steal and fast break dunk early in the second half. ^ Arkansas is 2-0 in games Brazile starts.
- Aidoo played a then season-high 12:19 with two dunks at Miami then started and played 26:34 vs UTSA with eight points, seven rebounds, two assists, two blocked shots and steal.
- ^ Arkansas is 1-0 in games Aidoo has started.
- It was a good thing the two big men are getting healthy as Zvonimir Ivisic only played 13:29 at Miami and did not play at all in the UTSA win after spraining his ankle in a practice leading up to the Miami game.
- ^ However, lvisic was key to the win at Miami as he scored 11 points, making 3-of-4 from 3PT with the team's only two rejections.

### **Getting Defensive**

- The Arkansas defense has been impressive in the early going ... even though the NCAA rankings may not necessarily show it now.
- The Razorbacks rank 11th in the nation in Raw Defensive Efficiency (90.5) and 19th in adjusted (95.0) by KenPom.
- Arkansas averages 9.4 steals per game, that is good for 38th nationally.
- Arkansas had double-digit steals in four games this year Lipscomb (11), Troy (16), Pacific (10)and Little Rock (15).
- Arkansas is forcing 15.2 turnovers per game, that is good for 49th nationally.
- ^ Arkansas forced 19 turnovers vs Lipscomb, 24 vs Troy, 17 vs Pacific, 18 vs Little Rock and 19 vs UMES

### **Few Whistles**

- · What's more impressive is that Arkansas is playing such good defense without fouling.
- ^ Arkansas ranks LEADS THE SEC / 16th in the NCAA in fewest fouls/gm (14.0).
- ^ Arkansas only committed one foul in first half vs UTSA and was only whistled seven times total for the game.
- ^ Arkansas committed just 11 fouls vs Lipscomb, 11 vs Troy and 10 vs UMES.
- FIVE TIMES, opponents attempted single-digit free throws ^ Lipscomb: 7-of-9 FT Troy: 4-of-7 FT UMES 3-of-8 FT Miami: 6-of-8 FT UTSA 5-of-5 FT
- Overall, opponents are averaging just 8.8 FT makes and 12.4 FT attempts.

Arkansas Oklahoma Baylor Wright had 2 assists and 2 turnovers

17 LIP • 17 BAY • 12 TROY • 20 PAC • 21 LR • 16 UMES

- Jakucionis had 4 assists and 5 turnovers

BYU

- OVERALL FG: 15-of-25 (60.0%)

### **Block Partv**

- Arkansas has blocked at least five shots five times this season and ranks 47th nationally in blocked shots, averaging 4.8 per game (and doing so with shot-blockers Trevon Brazile and Jonas Aidoo seeing limited action through due to injuries). ^ Arkansas combined for 11 blocked shots in the first two games then had 11 alone vs Troy.
- Individually....
- ^ Zvonimir lvisic has blocked at least one shot in all eight of his games and ranks 10th in the NCAA / 2nd SEC in blocked shots with an average of 2.63 per game.
- ^ He blocked five shots vs Troy and had three each vs Lipscomb, Pacific and UMES.
- Only only blocked two shots versus Illinois, but both came in attempts from his twin brother Tomislav.

### **Ivisic Makes NCAA History**

- · Zvonimir Ivisic made NCAA history in the win over Troy when he became the first player in recorded history to make six 3-pointers, have five blocked shots and have three steals in a single game - via Jonathan Wesserman (@NBADraftWass)
- Ivisic tied for the team lead with a career-high 19 points (going a career-high 6-of-7 from 3-point range) while adding career highs in both blocked shots (5) and steals (3).
- Ivisic played a key role in the Hogs second half dominance, out-scoring Troy 39-22 to erase a one-point halftime deficit. ^ Scored 16 of his 19 points in the second half.
- ^ Was 5-of-6 from the field all 3-pointers in the period.
- ^ Four of his blocked shots and two of his steals came in the second half.

### Just a Minute ... Or 30-Plus

- Razorback guards D.J. Wagner and Boogie Fland rank 1st and 5th in the SEC in minutes played.
- ^ Wagner ranks 1st in the SEC at 33:41 minutes per game
- ^ Fland ranks 5th in the SEC at 32:29 minutes per game
- ^ Wagner has played over 30 minutes in 8 of 9 games with the lone exception being the blowout win over UMES.
- ^ Fland has played over 30 minutes in 7 of 9 games with the exceptions being UMES and Illinois.. PLAYING 20 MINUTES OF A HALF
- Both Fland and Wagner played all 20 minutes of the second half versus Baylor.
- Fland also played all 20 minutes of the second half vs Little Rock.
- · Johnell Davis played all 20 minutes of the second half vs Lipscomb.
- Adou Thiero played all 20 minutes of the second half versus Troy.
- Thiero played all 20 minutes of the second half vs Illinois.

### 1-2 ... and 21 ... Punch

- · Kansas head coach Bill Self said after Arkansas' 85-69 victory over the Jayhawks in a charity exhibition game that Razorback guards #1 Johnell Davis, #2 Boogie Fland and #21 D.J. Wagner, "THAT'LL BE THE BEST TRIO OF GUARDS WE **PLAY AGAINST THIS YEAR."**
- Miami's Jim Larranaga said of Fland, "Boogie Fland's a pro. You can see that as a freshman. He really plays terrific at both ends, plays really hard."
- UTSA's Austin Claunch: "[Boogie] Fland and [D.J.] Wagner are a handful downhill."

### **Near Historic Win vs UMES**

- Arkansas used a 28-0 run in the first half and never looked back in a 109-35 victory over Maryland Eastern Shore Monday night at Bud Walton Arena.
- ^ The 74-point win tied for the 3rd-largest margin of victory in UA history.
- ^ It was the 146th time Arkansas reached the century mark all-time.
- ^ The 35 points by UMES ties three others for the third-lowest point total by a Razorback opponent. (Vanderbilt scored 33 on Jan. 12, 2013, and SMU scored 33 on Feb. 24, 1981.) The last time Arkansas held an opponent to as few as 35 points was Nov. 30,
- 200.5 by Southern Miss.

### • IN THE FIRST HALF

- ^ The 45-point lead (60-15) tied for the largest by Arkansas in its history. The Hogs also led Alcorn State by 45 at halftime, 71-26 on Nov 13 2009
- ^ The 60 points rank 20th-most in the first half.
- ^ The 15 points ties for the 8th-fewest by an opponent in the shot clock era.

### Illinois Loss Mirrored Bavlor Loss

- Arkansas is coming off a 90-77 loss to Illinois in Kansas City in what was the first ever college basketball game televised by CBS on Thanksgiving day.
- ^ Arkansas missed its first nine 3-point attempts vs Baylor
- ^ Arkansas was 5-of-20 from deep vs Baylor ^ Arkansas never led (but did tied the game 3x) vs Baylor
- and missed its first seven 3-point attempts vs Illinois and was 5-of-17 from deep vs Illinois and never led and never tied the game

### Recapping Win at Miami

- Miami scored first. Arkansas tied the game at 3-3 and Miami hit a 3-pointer to take a lead it would hold until Boogie Fland tied the game at 71-71 with 2:25 left. Fland then hit a 3-pointer to go up 74-71 with 1:47 and the Hogs did not give up the lead. ^ Overall, Arkansas used a 10-2 run over the final four minutes with Zvonimir Ivisic hitting a 3-pointer and Fland scoring the Hogs' final eight points.
- Arkansas shot 41.9% from the field (33.3% from 3PT) in the first half then shot 54.8% from the field in second half (57.1% 3PT).

### Hogs (and Calipari) Beat Miami in SEC/ACC Challenge

- Arkansas improved to 2-0 in the SEC/ACC Challenge thanks to a 76-73 win at Miami on Tuesday.
- ^ The Razorbacks never led until Boogie Fland drained a 3-pointer with 1:47 left in the game for a 74-71 cushion. (Note: Fland also made two free throws to tie the game at 71 and later, up one (74-73) hit a jumper to provide the final score of 76-73.) ^ The win helped the SEC go 14-2 in the 2024 Challenge.
- Last year, Arkansas defeated then #7 Duke, 80-75, in Bud Walton Arena for the inaugural SEC/ACC Challenge.
- John Calipari also improved to 2-0 in the Challenge. Specifically, he improved to 2-0 versus Miami in the Challenge. Last year, Coach Cal led then #12 Kentucky to a 95-73 win over then #8 Miami in Rupp Arena.

### **NBA OPENING DAY ROSTERS**

• For the second year in a row, a program-best 11 Razorbacks are on the 2024-25 NBA opening day rosters.

- Last year, the 11 #ProHogs were the most Razorbacks in the NBA in the same season. The previous best was nine players in the 1992-93 season and 1995-96 season.
- Arkansas is one of eight NCAA programs to have at least 11 players on NBA opening day rosters. Arkansas is also second among SEC programs.
- In addition to the 11 #ProHogs, Razorback head coach John Calipari has an NBA-best 29 players on NBA opening day rosters.

### **RAZORBACKS ON OPENING DAY ROSTERS (11)**

#0 Anthony Black, Orlando Magic #14 Ricky Council IV, Philadelphia 76ers #21 Daniel Gafford, Dallas Mavericks #11 Isaiah Joe, Oklahoma City Thunder #8 Mason Jones, Sacramento Kings - two-way contract #4 Moses Moody, Golden State Warriors #9 Bobby Portis, Milwaukee Bucks #8 Nick Smith Jr., Charlotte Hornets #17 Stanley Umude, Milwaukee Bucks - two-way contract #27 Jordan Walsh, Boston Celtics #6 Jaylin Williams, Oklahoma City Thunder

### **CALIPARI PLAYERS ON OPENING DAY ROSTERS (29)**

#13 Bam Adebayo, C/F, Miami Heat #1 Devin Booker, G. Phoenix Suns #4 Brandon Boston, G, New Orleans Pelicans – two-way contract #3 Anthony Davis, F/C, Los Angeles Lakers #4 Rob Dillingham, G, Minnesota Timberwolves #19 Justin Edwards, SF, Philadelphia 76ers – two-way contract #5 De'Aaron Fox, G, Sacramento Kings #2 Shai Gilgeous-Alexander, G, Oklahoma City Thunder #14 Tyler Herro, G. Miami Heat #22 Isaiah Jackson, F, Indiana Pacers #0 Keldon Johnson, F/G, San Antonio Spurs #7 Chris Livingston, F, Milwaukee Bucks #41 Trev Lyles, F. Sacramento Kings #0 Tyrese Maxey, PG, Philadelphia 76ers #0 Malik Monk, G, Sacramento Kings #27 Jamal Murray, G, Denver Nuggets #5 Immanuel Quickley, G, Toronto Raptors #30 Julius Randle, F/C, Minnesota Timberwolves #12 Antonio Reeves, G, New Orleans Pelicans #4 Nick Richards, C, Charlotte Hornets #17 Shaedon Sharpe, G, Portland Trail Blazers #15 Reed Sheppard, G, Houston Rockets #00 Jacob Toppin, F, New York Knicks – two-way contract #32 Karl-Anthony Towns, C/F, New York Knicks #44 Oscar Tshiebwe. F/C. Utah Jazz – two-way contract #2 Jarred Vanderbilt, F, Los Angeles Lakers #22 Cason Wallace, G, Oklahoma City Thunder #25 PJ Washington, F, Dallas Mavericks #23 TyTy Washington, Phoenix Suns - two-way contract MOST NBA PLAYERS ON OPENIG DAY ROSTER (including 2-way)

1.	Kentucky (Cal's Players)	29	
2.	Duke	24	
3.	UCLA	14	
4.	Arizona	12	
5.	Arkansas	11	
	Kansas	11	
	Gonzaga	11	
	USC	11	
SEC ON	LY		
1	Kentucky (Cal's Players)	29	
2	Arkansas	11	
3	Texas	10	
4	Alabama	7	
	LSU	7	
	Tennessee	7	
7	Texas A&M	5 5	
	Vanderbilt		
9	Auburn	4	
	Florida	4	
	Missouri	4	
12	Georgia	3	
	Oklahoma	3 3 2	
14	South Carolina	2	
15	Ole Miss	0	
	Mississippi State	0	

### PRESEASON HONORS JOHNELL DAVIS

- John R. Wooden Award Preseason Top 50 Watch List
- 1 of 50 on Lute Olson Player of the Year Watch list
- 1 of 20 on NABC Division I Player of the Year Watch List
- 1 of 50 on Naismith Trophy Player of the Year Watch List • 1 of 20 on Jerry West Shooting Guard of the Year Watch List
- All-America (3rd Team) by CBS Sports
- All-America (3rd Team) by Sports Illustrated
- All-America (3rd Team) by Fox Sports
- All-America (received votes) by AP \*
- All-American (received votes) by The Athletic
- All-SEC (2nd Team) by SE C Media
- All-SEC (2nd Team) by SEC Coaches
- All-SEC (2nd Team) by USA TODAY Sports Network
- #1 overall transfer by On3
- #1 "Impact Transfer" by Field of 68
- #2 overall transfer by NCAA.com
- #2 player in the CBS Sports transfer rankings
- 1 of 30 "Impact Transfers" by College Hoops Today
- #22 on ESPN List of Top 100 Players for 2024-25
- #49 on CBS Sports List of Top 100 Players for 2024-25
- \* AP only lists 1st team and those who received votes

### **JONAS AIDOO**

- 1 of 20 on Kareem Abdul-Jabbar Center of the Year Watch List
- All-SEC (2nd Team) by Media
- All-SEC (2nd Team) by Coaches
- All-SEC (2nd Team) by USA TODAY Sports Network
- #10 overall transfer by On3
- #11 player in the CBS Sports transfer rankings
- #23 "Impact Transfer" by Field of 68
- 1 of 30 "Impact Transfers" by College Hoops Today
- #59 on CBS Sports List of Top 100 Players for 2024-25
- #64 on ESPN List of Top 100 Players for 2024-25

### **D.J. WAGNER**

• 1 of 30 "Impact Transfers" by College Hoops Today • #38 player in the CBS Sports transfer rankings

• #92 on ESPN List of Top 100 Players for 2024-25

### **ADOU THIERO**

• #70 player in the CBS Sports transfer rankings

• 1 of 20 on Jerry West Shooting Guard of the Year Watch List • #8 "Impact Freshman" by Field of 68

• #9 "Impact Freshman" by Field of 68

# 15: 1512 15:

### **Good As Gold**

Did you know, Razobacks D.J. Wagner, Boogie Fland and Karter Knox were all on the U17 USA Basketball team that won gold in 2022 at the FIBA World Championships played Spain?

- ^ #5 Karter Knox 10.6 pts
- 3.6 rebs ^ #12 D.J. Wagner 2.9 assists 9.0 pts 31 reb ^ #7 Boogie Fland 4.6 pts 2.7 rebs 3.6 assists



### Acuff and Thomas on Naismith Player of the Year Watch List

- Razorback signees Darius Acuff Jr., and Meleek Thomas were two of 50 players named to the 2024-25 Jersey Mike's Naismith Trophy Boys High School Player of the Year Watch List, the Atlanta Tipoff Club announced.
- Acuff and Thomas are both listed among the nation's top 10 recruits by ESPN.com, ranking as the top two point guards in the country, respectively. Acuff is additionally considered the nation's top point guard by 247Sports and On3Composite. Thomas is the top-ranked shooting guard by 247Sports and the #2 shooting guard by On3, Rivals and 247Sports.
- Acuff and Thomas are the first Razorback signees to be listed among the national top 15 players by both 247Sports and ESPN in the same recruiting class. Additionally, Arkansas is the only program to sign two of the top 10 players on the ESPN100 list with Acuff ranking eighth and Thomas ninth.



**KARTER KNOX** 

**BOOGIE FLAND** 

### **RAZORBACK RECRUITING CLASS OF 2025**

## Darius Acuff Jr.

6-2, 180, G	Detroit, Mich.    IMG	Academy (Fla.)	

Publication	Rating	National	Position	State
247Sports	*****	5	1 PG	2 FLA
ESPN	****	8	1 PG	1 MICH
On3 Composite	****	9	1 PG	2 FLA
247 Composite	****	12	2 PG	3 FLA
Rivals	****	13	4 PG	-
0n3	****	22	4 PG	4 FI A

• Named to the 2024-25 Jersey Mike's Naismith Trophy Boys High School Player of the Year Top Watch List (1 of 50)

- · Listed 12th on the 2026 NBADraft.net Mock Draft and 14th on NBADraftRoom.com.
- · 2024-25 Preseason MaxPreps 2nd team All-America.
- 2024 FIBA Men's U18 AmeriCup: Tournament MVP and named to the All-Star Five ... Led the USA to a gold medal ... Averaged 17.8 points, 4.7 rebounds, and 4.0 assists ... In the championship game against Argentina, scored 26 points, had nine assists, six rebounds, and three steals.
- #11 on the USA TODAY High School Sports basketball rankings: Top 15 players in the 2025 class.
- · 2023-24 MaxPreps honorable mention All-America and second team Junior All-America.
- As a junior, averaged 20.4 points and 5.5 assists per game for IMG Academy, helping the Ascenders post a 20-9 record and rank sixth in the final MaxPreps poll ... Also in 2023-24, led all players with 21.4 scoring average while ranking second in assists (3.7 avg) in the 12 games of the EYBL Scholastic
- Averaged 23.9 points and 3.6 assists for The Family in the 2024 Nike EYBL spring circuit.
- Played at Cass Technical HS in Detroit before transferring to IMG Academy for his junior season ... As a sophomore, named the 2023 MaxPreps Michigan High School Basketball Player of the Year and second team MaxPreps Sophomore All-America. Averaged 21.4 points and 5.7 assists as a sophomore and led Cass Tech to the 2023 MHSAA Division 1 title.

# Meleek Thomas

6-4, 180, G    Pittsburgh	, Pa.    Overtime Elite	- City Reapers (Ga.)
---------------------------	-------------------------	----------------------

			only neuper	5 (04.)
Publication	Rating	National	Position	State
0n3	*****	7	2 SG	2 GA
Rivals	****	7	2 SG	-
247 Composite	****	8	1 SG	2 GA
On3 Composite	****	8	2 SG	2 GA
ESPN	****	9	2 PG	1 PA
247Sports	****	11	1 SG	2 GA

• Named to the 2024-25 Jersey Mike's Naismith Trophy Boys High School Player of the Year Top Watch List (1 of 50)

 Listed 10th on the NBADraftRoom.com 2026 Mock NBA Draft and 18th on NBADraft.net. •#8 on the USA TODAY High School Sports basketball rankings: Top 15 players in the 2025 class.

- 2023-24 MaxPreps honorable mention All-America and second team Junior All-America.
- In the summer of 2024, participated in The Program Classic Boys All-Star Game in
- New York City and the NBA Top 100 Camp this past week ... Played in the 2023 and 2024 SLAM Summer Classic.
- 2022-23 honorable mention Jersey Mike's Naismith HS All-America and first team MaxPreps All-Sophomore All-America. • Two-time Pittsburgh Tribune-Review Boys Basketball Player of the Year (2023 and 2024) ... Two-time first team 4A All-State ... Led Lincoln Park Performing Art Charter School I(Midland, Pa.) to back-to-back 4A PIAA Championships in 2023 and 2024.
- Averaged a double-double as a junior as a junior with 23.5 points and 10.8 rebounds while adding 5.8 assists and 3.3 steals per game. Lincoln Park went 28-3, winning WPIAL 4A titles.
- Scored 1,750 points in three years at Lincoln Park.

• Averaged 20.3 points (ninth best in the Nike EYBL), 6.1 rebounds and 3.1 assists for New Heights Lightning NYC in the spring of 2024.

### Isaiah Sealy 6-7, 200, F || Springdale, Ark. || Springdale HS

Publication	Rating	National	Position	State
ESPN	****	55	15 SF	1 ARK
On3 Composite	****	69	17 SF	1 ARK
247 Composite	****	70	15 SF	1 ARK
0n3	****	82	17 SF	1 ARK
Rivals	****	88	26 SG	-
247Sports	****	98	25 SF	1 ARK

- · As a junior, named to the Arkansas Democrat-Gazette All-Arkansas Preps second team.
- Named 2024 6A first team All-State and first team 6A-West All-Conference.
- · As a junior, averaged 28.2 points, 8 rebounds, 3 assists, 1.8 block shots and 1.3 steals.
- · As a sophomore, led the Bulldogs to the 6A state championship game as he averaged 17 points, 7 rebounds, 3 assists and 2 blocked shots.

· Named to the 2023 Arkansas Democrat-Gazette All-Arkansas Preps Underclassman Team and the Northwest Arkansas Democrat Gazette 6A Boys Basketball Team.

• During the first leg of the 2024 Nike EYBL summer circuit in Memphis, played for Pro Skills Elite and, in three games, averaged 16.3 points, 5.7 rebounds and 1.3 assists in just 18.0 minutes.



TEAM MISCELLANEOUS STATS           RECORD BREAKDOWN           At Bud Walton Arena         2024-25: 6-0         Cal Era: 6           On The Road         2024-25: 1-0         Cal Era: 1	
At Bud Walton Arena         2024-25: 6-0         Cal Era: 6           On The Road         2024-25: 1-0         Cal Era: 1	
On The Road <b>2024-25:</b> 1-0 Cal Era: 1	
Noutral Sito 2024-2E: 0-2 Cal Frat (	
Neutral Site         2024-25: 0-2         Cal Era: (           White "Razorbacks" Uni         2024-25: 6-0         Cal Era: (	_
White '94 "Razorbacks" Uni 2024-25: 0-1 Cal Era: (	
White "Hog" Uni 2024-25: 0-0 Cal Era: (	
Cardinal "Arkansas" Uni 2024-25: 1-1 Cal Era: 1 Cardinal '94 "Razorbacks" Uni 2024-25: 0-0 Cal Era: 0	
	00
STARTING THE GAME When ARK wins tip 2024-25: 6-2 Cal Era: 6	
When OPP wins tip         2024-25.         62         Cal Era.           When OPP wins tip         2024-25:         1-0         Cal Era:         1	
When ARK scores first 2024-25: 5-0 Cal Era: 5	5-0
When OPP scores first <b>2024-25:</b> 2-2 Cal Era: 2	2-2
LEADS AND DEFICITS	
Leading at the half 2024-25: 4-0 Cal Era: 4-0	
• 2024-25: home: 4-0   road: 0-0   neutral 0-0 Trailing at the half 2024-25: 3-2 Cal Era: 3-2	
• 2024-25: home: 2-0   road: 0-0   neutral 0-1	
Tied at the half 2024-25: 0-0 Cal Era: 0-0	
• 2024-25: home: 0-0   road: 0-0   neutral 0-0 '24-25 W/ 10:00 left Leading: 6-0   Trailing: 1-2   Tied: 0	-0
• Cal Era Leading: 6-0   Trailing: 1-2   Tied: 0-0	
'24-25 W/ 5:00 left Leading: 6-0   Trailing: 1-2   Tied: 0	-0
• Cal Era Leading: 6-0   Trailing: 1-2   Tied: 0-0	
• Cal Era Leading: 6-0   Trailing: 0-2   Tied: 1 Leading: 6-0   Trailing: 0-2   Tied: 1-0	
1 Possession GMS (3 pts or less) 2024-25: 1-0 Cal Era: 1	
GMS decided by 4-to-10 pts 2024-25: 0-1 Cal Era: (	
1 Possession GMS (3 pts or less)         2024-25: 1-0         Cal Era: 1           GMS decided by 4-to-10 pts         2024-25: 0-1         Cal Era: 1           GMS decided by 11-to-20 pts         2024-25: 5-1         Cal Era: 1           GMS decided by 21-plus pts         2024-25: 1-0         Cal Era: 1	
GMS decided by 21-plus pts         2024-25: 1-0         Cal Era: 1           Overtime games         2024-25: 0-0         Cal Era: 1	
· · ·	
OFFENSE Scoring less than 60 points 2024-25: 0-0 Cal Era: (	)-0
Scoring 60-69 points 2024-25: 1-1 Cal Era: 1	-1
Scoring 70-79 points 2024-25: 4-1 Cal Era: 4	<b>1-1</b>
Scoring 70-79 points         2024-25: 4-1         Cal Era: 4           Scoring 80-89 points         2024-25: 0-0         Cal Era: 0	1-1 )-0
Scoring 70-79 points         2024-25: 4-1         Cal Era: 4           Scoring 80-89 points         2024-25: 0-0         Cal Era: 0           Scoring 90-99 points         2024-25: 1-0         Cal Era: 0	4-1 )-0 -0
Scoring 70-79 points         2024-25: 4-1         Cal Era: 4           Scoring 80-89 points         2024-25: 0-0         Cal Era: 1           Scoring 90-99 points         2024-25: 1-0         Cal Era: 1           Scoring 100+ points         2024-25: 1-0         Cal Era: 1           Scoring 100+ points         2024-25: 1-0         Cal Era: 1           1-2 Hogs in Double Figures         2024-25: 1-1         Cal Era: 1	4-1 )-0 -0 <u>-0</u> -1
Scoring 70-79 points         2024-25: 4-1         Cal Era: 4           Scoring 80-89 points         2024-25: 0-0         Cal Era: 1           Scoring 90-99 points         2024-25: 1-0         Cal Era: 1           Scoring 100+ points         2024-25: 1-0         Cal Era: 1           Scoring 100+ points         2024-25: 1-0         Cal Era: 1           1-2 Hogs in Double Figures         2024-25: 1-1         Cal Era: 1           3 Hogs in Double Figures         2024-25: 2-1         Cal Era: 2	4-1 )-0 -0 <u>-0</u> -1 2-1
Scoring 70-79 points         2024-25: 4-1         Cal Era: 4           Scoring 80-89 points         2024-25: 0-0         Cal Era: 1           Scoring 90-99 points         2024-25: 1-0         Cal Era: 1           Scoring 100+ points         2024-25: 1-0         Cal Era: 1           1-2 Hogs in Double Figures         2024-25: 1-1         Cal Era: 1           3 Hogs in Double Figures         2024-25: 2-1         Cal Era: 2           4 Hogs in Double Figures         2024-25: 3-0         Cal Era: 2	4-1 )-0 -0 <u>-0</u> -1 2-1 3-0
Scoring 70-79 points         2024-25: 4-1         Cal Era: 4           Scoring 80-89 points         2024-25: 0-0         Cal Era: 1           Scoring 100+ points         2024-25: 1-0         Cal Era: 1           Scoring 100+ points         2024-25: 1-0         Cal Era: 1           1-2 Hogs in Double Figures         2024-25: 1-1         Cal Era: 1           3 Hogs in Double Figures         2024-25: 2-1         Cal Era: 1           4 Hogs in Double Figures         2024-25: 0-0         Cal Era: 2           5 Hogs in Double Figures         2024-25: 0-0         Cal Era: 2           6-7 Hogs in Double Figures         2024-25: 1-0         Cal Era: 1	4-1 )-0 -0 <u>-0</u> -1 2-1 3-0 )-0 -0
Scoring 70-79 points         2024-25: 4-1         Cal Era: 4           Scoring 80-89 points         2024-25: 0-0         Cal Era: 1           Scoring 90-99 points         2024-25: 1-0         Cal Era: 1           Scoring 100+ points         2024-25: 1-0         Cal Era: 1           Scoring 100+ points         2024-25: 1-1         Cal Era: 1           3 Hogs in Double Figures         2024-25: 2-1         Cal Era: 2           4 Hogs in Double Figures         2024-25: 3-0         Cal Era: 2           5 Hogs in Double Figures         2024-25: 0-0         Cal Era: 2           6-7 Hogs in Double Figures         2024-25: 1-0         Cal Era: 2           8+ Hogs in Double Figures         2024-25: 0-0         Cal Era: 2	4-1 )-0 -0 -1 2-1 3-0 )-0 -0 )-0 )-0
Scoring 70-79 points         2024-25: 4-1         Cal Era: 4           Scoring 80-89 points         2024-25: 0-0         Cal Era: 1           Scoring 90-99 points         2024-25: 1-0         Cal Era: 1           Scoring 100+ points         2024-25: 1-0         Cal Era: 1           Scoring 100+ points         2024-25: 1-1         Cal Era: 1           3 Hogs in Double Figures         2024-25: 1-1         Cal Era: 1           3 Hogs in Double Figures         2024-25: 2-1         Cal Era: 1           5 Hogs in Double Figures         2024-25: 3-0         Cal Era: 1           6-7 Hogs in Double Figures         2024-25: 1-0         Cal Era: 1           8+ Hogs in Double Figures         2024-25: 0-0         Cal Era: 1           At least 1 Hog Scores 20+         2024-25: 0-1         Cal Era: 2	4-1 )-0 -0 -1 2-1 2-1 3-0 )-0 -0 )-0 2-1
Scoring 70-79 points         2024-25: 4-1         Cal Era: 4           Scoring 80-89 points         2024-25: 0-0         Cal Era: 1           Scoring 90-99 points         2024-25: 1-0         Cal Era: 1           Scoring 100+ points         2024-25: 1-0         Cal Era: 1           Scoring 100+ points         2024-25: 1-0         Cal Era: 1           1-2 Hogs in Double Figures         2024-25: 2-1         Cal Era: 1           3 Hogs in Double Figures         2024-25: 2-1         Cal Era: 1           4 Hogs in Double Figures         2024-25: 3-0         Cal Era: 1           5 Hogs in Double Figures         2024-25: 0-0         Cal Era: 1           6-7 Hogs in Double Figures         2024-25: 1-0         Cal Era: 1           8+ Hogs in Double Figures         2024-25: 1-0         Cal Era: 1           8+ Hogs in Double Figures         2024-25: 1-0         Cal Era: 1           4t least 1 Hog Scores 20+         2024-25: 2-1         Cal Era: 2           2 Hogs Score 20+         2024-25: 2-0         Cal Era: 2	4-1 )-0 -0 -1 -1 2-1 3-0 )-0 -0 )-0 2-1 2-0
Scoring 70-79 points         2024-25: 4-1         Cal Era: 4           Scoring 80-89 points         2024-25: 0-0         Cal Era: 1           Scoring 90-99 points         2024-25: 1-0         Cal Era: 1           Scoring 100+ points         2024-25: 1-0         Cal Era: 1           3 Hogs in Double Figures         2024-25: 1-1         Cal Era: 1           3 Hogs in Double Figures         2024-25: 2-1         Cal Era: 1           4 Hogs in Double Figures         2024-25: 3-0         Cal Era: 1           5 Hogs in Double Figures         2024-25: 0-0         Cal Era: 1           6-7 Hogs in Double Figures         2024-25: 0-0         Cal Era: 1           8+ Hogs in Double Figures         2024-25: 0-0         Cal Era: 1           8+ Hogs Score 20+         2024-25: 0-0         Cal Era: 2           2 Hogs Score 20+         2024-25: 0-0         Cal Era: 2           3+ Hogs Score 20+         2024-25: 0-0         Cal Era: 2	4-1 )-0 -0 -1 -1 2-1 3-0 )-0 -0 )-0 2-1 2-0
Scoring 70-79 points         2024-25: 4-1         Cal Era: 4           Scoring 80-89 points         2024-25: 0-0         Cal Era: 1           Scoring 90-99 points         2024-25: 1-0         Cal Era: 1           Scoring 100+ points         2024-25: 1-0         Cal Era: 1           1-2 Hogs in Double Figures         2024-25: 1-1         Cal Era: 1           3 Hogs in Double Figures         2024-25: 2-1         Cal Era: 1           4 Hogs in Double Figures         2024-25: 2-1         Cal Era: 1           5 Hogs in Double Figures         2024-25: 0-0         Cal Era: 1           6-7 Hogs in Double Figures         2024-25: 0-0         Cal Era: 1           8+ Hogs in Double Figures         2024-25: 0-0         Cal Era: 1           8+ Hogs Score 20+         2024-25: 2-1         Cal Era: 2           2 Hogs Score 20+         2024-25: 2-0         Cal Era: 2           3+ Hogs Score 20+         2024-25: 0-0         Cal Era: 2           3+ Hogs Score 20+         2024-25: 0-0         Cal Era: 2           0PPONENTS' OFFENSE         0PPONENTS' OFFENSE         2024-25: 0-0	4-1 )-0 -0 -1 -1 2-1 3-0 )-0 2-1 2-0 )-0 2-1 2-0 )-0
Scoring 70-79 points         2024-25: 4-1         Cal Era: 4           Scoring 80-89 points         2024-25: 0-0         Cal Era: 1           Scoring 100+ points         2024-25: 1-0         Cal Era: 1           Scoring 100+ points         2024-25: 1-0         Cal Era: 1           214 Dogs in Double Figures         2024-25: 1-1         Cal Era: 1           3 Hogs in Double Figures         2024-25: 2-1         Cal Era: 1           4 Hogs in Double Figures         2024-25: 0-0         Cal Era: 1           5 Hogs in Double Figures         2024-25: 0-0         Cal Era: 1           6-7 Hogs in Double Figures         2024-25: 0-0         Cal Era: 2           8+ Hogs in Double Figures         2024-25: 0-0         Cal Era: 2           8+ Hogs in Double Figures         2024-25: 0-0         Cal Era: 2           2 Hogs Score 20+         2024-25: 2-0         Cal Era: 2           2 Hogs Score 20+         2024-25: 0-0         Cal Era: 2           3+ Hogs Score 20+         2024-25: 0-0         Cal Era: 2           3+ Hogs Score 20+         2024-25: 0-0         Cal Era: 2           3+ Hogs 3-39 points         2024-25: 0-0         Cal Era: 1           Scoring 30-39 points         2024-25: 1-0         Cal Era: 1           Scoring 40-49 points         2024-25: 1-0<	4-1 )-0 -0 -0 -1 2-1 3-0 )-0 -0 )-0 2-1 2-0 )-0 2-1 2-0 )-0 -0 -0 -0 -0
Scoring 70-79 points         2024-25: 4-1         Cal Era: 4           Scoring 80-89 points         2024-25: 0-0         Cal Era: 0           Scoring 90-99 points         2024-25: 1-0         Cal Era: 1           Scoring 100+ points         2024-25: 1-0         Cal Era: 1           2010+ points         2024-25: 1-0         Cal Era: 1           3 Hogs in Double Figures         2024-25: 1-1         Cal Era: 1           3 Hogs in Double Figures         2024-25: 1-1         Cal Era: 1           4 Hogs in Double Figures         2024-25: 1-0         Cal Era: 1           5 Hogs in Double Figures         2024-25: 1-0         Cal Era: 1           8+ Hogs in Double Figures         2024-25: 0-0         Cal Era: 1           8+ Hogs Score 20+         2024-25: 0-0         Cal Era: 1           2 Hogs Score 20+         2024-25: 0-0         Cal Era: 1           3+ Hogs Score 20+         2024-25: 0-0         Cal Era: 1           3+ Hogs Score 20+         2024-25: 0-0         Cal Era: 1           3+ Hogs Norg 20+         2024-25: 0-0         Cal Era: 1           3+ Hogs Score 20+         2024-25: 0-0         Cal Era: 1           3- Hogs Norg 30-39 points         2024-25: 1-0         Cal Era: 1           3- Scoring 30-39 points         2024-25: 1-0	4-1 )-0 -0 -1 2-1 2-1 3-0 )-0 -0 2-1 2-0 )-0 2-1 2-0 )-0 -0 -0 -0 -0 -0 0-0
Scoring 70-79 points         2024-25: 4-1         Cal Era: 4           Scoring 80-89 points         2024-25: 0-0         Cal Era: 1           Scoring 90-99 points         2024-25: 1-0         Cal Era: 1           Scoring 100+ points         2024-25: 1-0         Cal Era: 1           1-2 Hogs in Double Figures         2024-25: 1-1         Cal Era: 1           3 Hogs in Double Figures         2024-25: 1-1         Cal Era: 1           4 Hogs in Double Figures         2024-25: 0-0         Cal Era: 1           5 Hogs in Double Figures         2024-25: 0-0         Cal Era: 1           6-7 Hogs in Double Figures         2024-25: 0-0         Cal Era: 1           8+ Hogs in Double Figures         2024-25: 0-0         Cal Era: 1           8+ Hogs Score 20+         2024-25: 0-0         Cal Era: 1           2 Hogs Score 20+         2024-25: 0-0         Cal Era: 1           3+ Hogs Score 20+         2024-25: 0-0         Cal Era: 1           3+ Hogs Score 20+         2024-25: 0-0         Cal Era: 1           3+ Hogs Score 20+         2024-25: 0-0         Cal Era: 1           3- Hogs Score 20+         2024-25: 0-0         Cal Era: 1           3- Scoring 30-39 points         2024-25: 1-0         Cal Era: 1           Scoring 50-59 points         2024-25: 1-0	4-1 -0 -0 -1 2-1 3-0 -0 -0 2-1 2-0 -0 -0 -0 -0 -0 -0 -0 -0 -0
Scoring 70-79 points         2024-25: 4-1         Cal Era: 4           Scoring 80-89 points         2024-25: 0-0         Cal Era: 1           Scoring 100+ points         2024-25: 1-0         Cal Era: 1           Scoring 100+ points         2024-25: 1-0         Cal Era: 1           214 Pogs in Double Figures         2024-25: 1-1         Cal Era: 1           3 Hogs in Double Figures         2024-25: 2-1         Cal Era: 1           4 Hogs in Double Figures         2024-25: 0-0         Cal Era: 1           5 Hogs in Double Figures         2024-25: 0-0         Cal Era: 1           6-7 Hogs in Double Figures         2024-25: 0-0         Cal Era: 1           8+ Hogs in Double Figures         2024-25: 0-0         Cal Era: 2           8+ Hogs in Double Figures         2024-25: 0-0         Cal Era: 2           2 Hogs Score 20+         2024-25: 0-0         Cal Era: 2           2 Hogs Score 20+         2024-25: 0-0         Cal Era: 2           3+ Hogs Score 20+         2024-25: 0-0         Cal Era: 1           Scoring 30-39 points         2024-25: 1-0         Cal Era: 1           Scoring 30-39 points         2024-25: 0-0         Cal Era: 1           Scoring 30-39 points         2024-25: 0-0         Cal Era: 1           Scoring 50-59 points         2024-25:	4-1 -0 -0 -1 2-1 2-1 2-0 -0 -0 -0 -0 -0 -0 -0 -0 -0
Scoring 70-79 points         2024-25: 4-1         Cal Era: 4           Scoring 80-89 points         2024-25: 0-0         Cal Era: 1           Scoring 90-99 points         2024-25: 1-0         Cal Era: 1           Scoring 100+ points         2024-25: 1-0         Cal Era: 1           2000         2024-25: 1-0         Cal Era: 1           2000         2024-25: 1-0         Cal Era: 1           2000         2024-25: 1-1         Cal Era: 1           2001         Era: 1         Cal Era: 1           2002         25: 1-1         Cal Era: 1           2002         Era: 1         Cal Era: 1           2003         In Double Figures         2024-25: 1-0         Cal Era: 1           2003         In Double Figures         2024-25: 0-0         Cal Era: 1           2005         Scoring 10 Double Figures         2024-25: 0-0         Cal Era: 1           2005         Score 20+         2024-25: 0-0         Cal Era: 1           2005         Score 20+         2024-25: 0-0         Cal Era: 1           2003         Score 20+         2024-25: 1-0         Cal Era: 1           2003         Score 20+         2024-25: 0-0         Cal Era: 1           2003         Scoring 40-49 points         2024-25: 0-0<	4-1 )-0 -0 -1 2-1 3-0 )-0 -0 )-0 2-1 2-0 )-0 -0 -0 )-0 2-1 2-0 )-0 -0 -0 2-1 2-0 -0 2-1 -0 -0 -0 -0 -0 -0 -0 -0 -0 -0
Scoring 70-79 points         2024-25: 4-1         Cal Era: 4           Scoring 80-89 points         2024-25: 0-0         Cal Era: 1           Scoring 100+ points         2024-25: 1-0         Cal Era: 1           Scoring 100+ points         2024-25: 1-0         Cal Era: 1           Scoring 100+ points         2024-25: 1-1         Cal Era: 1           3 Hogs in Double Figures         2024-25: 2-1         Cal Era: 1           3 Hogs in Double Figures         2024-25: 0-0         Cal Era: 1           4 Hogs in Double Figures         2024-25: 0-0         Cal Era: 1           5 Hogs in Double Figures         2024-25: 0-0         Cal Era: 2           6-7 Hogs in Double Figures         2024-25: 0-0         Cal Era: 1           8+ Hogs in Double Figures         2024-25: 0-0         Cal Era: 2           8+ Hogs in Double Figures         2024-25: 0-0         Cal Era: 2           3+ Hogs Score 20+         2024-25: 0-0         Cal Era: 1           2 Hogs Score 20+         2024-25: 0-0         Cal Era: 1           2 Scoring 30-39 points         2024-25: 0-0         Cal Era: 1           3 Coring 40-49 points         2024-25: 0-0         Cal Era: 1           3 Scoring 50-59 points         2024-25: 0-0         Cal Era: 1           3 Scoring 80-89 points         2	4-1 )-0 -0 -1 2-1 3-0 )-0 -0 )-0 2-1 2-0 )-0 -0 -0 )-0 2-1 2-0 )-0 -0 -0 2-1 2-0 -0 2-1 -0 -0 -0 -0 -0 -0 -0 -0 -0 -0
Scoring 70-79 points         2024-25: 4-1         Cal Era: 4           Scoring 80-89 points         2024-25: 0-0         Cal Era: 1           Scoring 90-99 points         2024-25: 1-0         Cal Era: 1           Scoring 100+ points         2024-25: 1-0         Cal Era: 1           2000         2024-25: 1-0         Cal Era: 1           2000         2024-25: 1-0         Cal Era: 1           2000         2024-25: 1-1         Cal Era: 1           2001         2024-25: 1-1         Cal Era: 1           2003         Double Figures         2024-25: 1-0         Cal Era: 1           2003         Double Figures         2024-25: 1-0         Cal Era: 1           2003         Double Figures         2024-25: 0-0         Cal Era: 1           2004-25: 0-0         Cal Era: 1         Cal Era: 1         Cal Era: 1           2003         Score 20+         2024-25: 0-0         Cal Era: 1           2003         Score 20+         2024-25: 0-0         Cal Era: 1           2003         Score 20+         2024-25: 0-0         Cal Era: 1           2004-25: 0-0         Cal Era: 1         Scoring 40-49 points         2024-25: 0-0         Cal Era: 1           2003         Scoring 40-49 points         2024-25: 0-0         C	4-1 -0 -0 -1 2-1 3-0 -0 -0 -0 -0 -0 -0 -0 -0 -0
Scoring 70-79 points         2024-25: 4-1         Cal Era: 4           Scoring 80-89 points         2024-25: 0-0         Cal Era: 0           Scoring 100+ points         2024-25: 1-0         Cal Era: 1           Scoring 100+ points         2024-25: 1-0         Cal Era: 1           2000         Cal Era: 1         Cal Era: 1         Cal Era: 1           1-2 Hogs in Double Figures         2024-25: 1-1         Cal Era: 1           3 Hogs in Double Figures         2024-25: 1-1         Cal Era: 1           3 Hogs in Double Figures         2024-25: 0-0         Cal Era: 1           6-7 Hogs in Double Figures         2024-25: 0-0         Cal Era: 1           8+ Hogs in Double Figures         2024-25: 0-0         Cal Era: 1           8+ Hogs in Double Figures         2024-25: 0-0         Cal Era: 1           9 Hogs Score 20+         2024-25: 0-0         Cal Era: 1           2 Hogs Score 20+         2024-25: 0-0         Cal Era: 1           2 Scoring 30-39 points         2024-25: 0-0         Cal Era: 1           3 Coring 40-49 points         2024-25: 0-0         Cal Era: 1           3 Scoring 50-59 points         2024-25: 0-0         Cal Era: 1           3 Scoring 40-49 points         2024-25: 0-0         Cal Era: 1           3 Scoring 90-99 points	4-1 -0 -0 -0 -1 2-1 3-0 -0 -0 -0 -0 -0 -0 -0 -0 -0
Scoring 70-79 points         2024-25:         4-1         Cal Era:           Scoring 80-89 points         2024-25:         0-0         Cal Era:           Scoring 100+ points         2024-25:         1-0         Cal Era:           Scoring 100+ points         2024-25:         1-0         Cal Era:           Scoring 100+ points         2024-25:         1-1         Cal Era:         1           3 Hogs in Double Figures         2024-25:         1-1         Cal Era:         1           3 Hogs in Double Figures         2024-25:         2-1         Cal Era:         1           4 Hogs in Double Figures         2024-25:         0-0         Cal Era:         1           6-7 Hogs in Double Figures         2024-25:         0-0         Cal Era:         1           8+ Hogs in Double Figures         2024-25:         0-0         Cal Era:         1           8+ Hogs Score 20+         2024-25:         0-0         Cal Era:         1           2 Hogs Score 20+         2024-25:         0-0         Cal Era:         1           3 + Hogs Score 20+         2024-25:         0-0         Cal Era:         1           3 Coring 30-39 points         2024-25:         1-0         Cal Era:         1           3	4-1 -0 -0 -1 2-1 -0 -0 -0 -0 -0 -0 -0 -0 -0 -0
Scoring 70-79 points         2024-25: 4-1         Cal Era: 4           Scoring 80-89 points         2024-25: 0-0         Cal Era: 1           Scoring 90-99 points         2024-25: 1-0         Cal Era: 1           Scoring 100+ points         2024-25: 1-0         Cal Era: 1           3 Hogs in Double Figures         2024-25: 1-1         Cal Era: 1           3 Hogs in Double Figures         2024-25: 1-1         Cal Era: 1           4 Hogs in Double Figures         2024-25: 0-0         Cal Era: 1           5 Hogs in Double Figures         2024-25: 0-0         Cal Era: 1           6-7 Hogs in Double Figures         2024-25: 0-0         Cal Era: 1           8+ Hogs in Double Figures         2024-25: 0-0         Cal Era: 1           8+ Hogs in Double Figures         2024-25: 0-0         Cal Era: 1           9 Hogs Score 20+         2024-25: 0-0         Cal Era: 1           2 Hogs Score 20+         2024-25: 0-0         Cal Era: 1           2 Koring 30-39 points         2024-25: 0-0         Cal Era: 1           2 Scoring 30-39 points         2024-25: 0-0         Cal Era: 1           2 Scoring 60-69 points         2024-25: 0-0         Cal Era: 2           2 Scoring 60-69 points         2024-25: 0-0         Cal Era: 2           2 Scoring 10-9 points <td< td=""><td>4-1 -0 -0 -1 2-1 -0 -0 -0 -0 -0 -0 -0 -0 -0 -0</td></td<>	4-1 -0 -0 -1 2-1 -0 -0 -0 -0 -0 -0 -0 -0 -0 -0
Scoring 70-79 points         2024-25:         4-1         Cal Era:           Scoring 80-89 points         2024-25:         0-0         Cal Era:           Scoring 100+ points         2024-25:         1-0         Cal Era:           Scoring 100+ points         2024-25:         1-0         Cal Era:           1-2 Hogs in Double Figures         2024-25:         1-1         Cal Era:         1           3 Hogs in Double Figures         2024-25:         1-1         Cal Era:         1           3 Hogs in Double Figures         2024-25:         0-1         Cal Era:         1           5 Hogs in Double Figures         2024-25:         0-0         Cal Era:         1           6-7 Hogs in Double Figures         2024-25:         0-0         Cal Era:         1           8+ Hogs in Double Figures         2024-25:         0-0         Cal Era:         1           2 Hogs Score 20+         2024-25:         0-0         Cal Era:         1           2 Hogs Score 20+         2024-25:         0-0         Cal Era:         1           3 Hogs Score 20+         2024-25:         1-0         Cal Era:         1           3 Kogs 0-39 points         2024-25:         1-0         Cal Era:         1	4-1 -0 -0 -1 2-1 -0 -0 -0 -0 -0 -0 -0 -0 -0 -0
Scoring 70-79 points         2024-25:         4-1         Cal Era:           Scoring 80-89 points         2024-25:         0-0         Cal Era:           Scoring 100+ points         2024-25:         1-0         Cal Era:           Scoring 100+ points         2024-25:         1-0         Cal Era:           3 Hogs in Double Figures         2024-25:         1-1         Cal Era:         1           3 Hogs in Double Figures         2024-25:         1-1         Cal Era:         1           3 Hogs in Double Figures         2024-25:         1-0         Cal Era:         1           5 Hogs in Double Figures         2024-25:         1-0         Cal Era:         1           6-7 Hogs in Double Figures         2024-25:         1-0         Cal Era:         1           8+ Hogs in Double Figures         2024-25:         1-0         Cal Era:         1           8+ Hogs Score 20+         2024-25:         2-0         Cal Era:         1           2 Hogs Score 20+         2024-25:         1-0         Cal Era:         1           3 Hogs Score 20+         2024-25:         1-0         Cal Era:         1           3 Kogs 10-39 points         2024-25:         1-0         Cal Era:         1	4-1 )-0 -0 -0 -1 2-1 3-0 )-0 -0 )-0 2-1 2-0 )-0 2-1 2-0 )-0 2-1 2-0 )-0 2-1 2-0 )-0 2-1 2-0 )-0 2-1 2-0 )-0 2-1 3-0 0 -0 0 -0 0 -0 0 -0 0 0 0 0 0 0 0 0 0 0 0 0 0
Scoring 70-79 points         2024-25:         4-1         Cal Era: 4           Scoring 80-89 points         2024-25:         0-0         Cal Era: 1           Scoring 100+ points         2024-25:         1-0         Cal Era: 1           Scoring 100+ points         2024-25:         1-1         Cal Era: 1           2 Hogs in Double Figures         2024-25:         1-1         Cal Era: 1           3 Hogs in Double Figures         2024-25:         1-1         Cal Era: 1           3 Hogs in Double Figures         2024-25:         1-0         Cal Era: 1           6-7 Hogs in Double Figures         2024-25:         1-0         Cal Era: 1           8+ Hogs in Double Figures         2024-25:         1-0         Cal Era: 1           8+ Hogs in Double Figures         2024-25:         1-0         Cal Era: 1           8+ Hogs Score 20+         2024-25:         1-0         Cal Era: 1           9         Scoring 30-39 points         2024-25:         1-0         Cal Era: 1           Scoring 30-39 points         2024-25:         1-0         Cal Era: 1         1-0           Scoring 30-39 points         2024-25:         1-0         Cal Era: 1         1-0           Scoring 40-49 points         2024-25:         1-0         Cal Er	4-1 0 0 0 1 2-1 3-0 0 0 0 0 0 0 0
Scoring 70-79 points         2024-25:         4-1         Cal Era:           Scoring 80-89 points         2024-25:         0-0         Cal Era:           Scoring 100+ points         2024-25:         1-0         Cal Era:           Scoring 100+ points         2024-25:         1-0         Cal Era:           3 Hogs in Double Figures         2024-25:         1-1         Cal Era:         1           3 Hogs in Double Figures         2024-25:         1-1         Cal Era:         1           3 Hogs in Double Figures         2024-25:         1-0         Cal Era:         1           5 Hogs in Double Figures         2024-25:         1-0         Cal Era:         1           6-7 Hogs in Double Figures         2024-25:         1-0         Cal Era:         1           8+ Hogs in Double Figures         2024-25:         1-0         Cal Era:         1           8+ Hogs Score 20+         2024-25:         2-0         Cal Era:         1           2 Hogs Score 20+         2024-25:         1-0         Cal Era:         1           3 Hogs Score 20+         2024-25:         1-0         Cal Era:         1           3 Kogs 10-39 points         2024-25:         1-0         Cal Era:         1	4-1 -0 -0 -0 -1 2-1 3-0 -0 -0 -0 -0 -0 -0 -0 -0 -0

### **REBOUNDING/TURNOVERS**

In February

In March

In April

Out-rebounding opponent	2024-25: 5-1	Cal Era: 5-1
Out-rebounded by opp.	2024-25: 1-1	Cal Era: 1-1
Rebounds are even	2024-25: 1-0	Cal Era: 1-0
Grabbing 10+ off reb	2024-25: 0-2	Cal Era: 0-2
Forcing 15+ turnovers	2024-25: 5-0	Cal Era: 5-0
Committing less than 15 TO	2024-25: 4-2	Cal Era: 4-2
BY MONTH		
In November	2024-25: 5-2	Cal Era: 5-2
In December	2024-25: 2-0	Cal Era: 2-0
In January	2024-25: 0-0	Cal Era: 0-0

2024-25: 0-0

2024-25: 0-0

2024-25: 0-0

Cal Era: 0-0

Cal Era: 0-0

Cal Era: 0-0





### PLAYER MISCELLANEOUS STATS Indicates played in some games but redshirted that sea

LED HIS TE	AM IN	SCORI	NG (INC	LUDES T	TES)	
Player	20-21	21-22	22-23	23-24	24-25	Career
Aidoo	-	1	0	4	0	5
Brazile	-	0	2 *	0	0	2
Davis	0	1	11	15	0	27
Fland	-	-	-	-	2	2
lvisic	-	-	-	0	1	1
Knox	-	-	-	-	1	1
Richmond III	-	-	-	-	0	0
Sanchez	-	-	7	10	0	17
Thiero	-	-	0	0	6	6
Wagner	-	-	-	2	0	2

LED HIS TE	AM IN	REBOU	NDING	(INCLU	DES TIE.	S)
Player	20-21	21-22	22-23	23-24	24-25	Career
Aidoo	-	0	9	17	0	26
Brazile	-	7	5 *	12	2	26
Davis	0	5	6	10	2	23
lvisic	-	-	-	3	1	4
Knox	-	-	-	-	0	0
Richmond III	-	-	-	-	1	1
Sanchez	-	-	3	9	0	12
Thiero	-	-	0	8	6	14
Wagner	-	-	-	2	0	2

LED HIS 1	FEAM IN	ASSIS	<b>IS</b> (INCL	LUDES T	IES)	
Player	20-21	21-22	22-23	23-24	24-25	Career
Brazile	-	0	0	0	0	0
Davis	0	1	5	12	1	19
Fland	-	-	-	-	7	7
Sanchez	-	-	4	4	0	8
Thiero	-	-	0	1	0	1
Wagner	-	-	-	7	1	8

<b>DOUBLE-FI</b>	<b>GURE</b> 9	SCORIN	IG GAM	ES		
Player	20-21	21-22	22-23	23-24	24-25	Career
Aidoo	-	0	4	22	0	26
Brazile	-	4	6 *	9	0	9
Davis	0	6	24	31	4	65
Fland	-	-	-	-	7	7
lvisic	-	-	-	4	7	11
Knox	-	-	-	-	1	1
Richmond III	-	-	-	-	2	2
Sanchez	-	-	21	20	0	41
Thiero	-	-	0	5	7	12
Wagner	-	-	-	13	4	17

DOUBLE	FIGURE R	EBOU	DING	GAMES	;	
Player	20-21	21-22	22-23	23-24	24-25	Career
Aidoo	-	0	2	10	0	12
Brazile	-	1	2 *	4	0	7
Davis	0	0	3	3	0	6
lvisic	-	-	-	0	0	0
Sanchez	-	-	1	2	0	3
Thiero	-	-	0	1	1	2

DOUBLE	FIGURE A	SSIST	S GAMI	ES		
Player	20-21	21-22	22-23	23-24	24-25	Career
Wagner	-	-	-	1	0	1

Player	20-21	21-22	22-23	23-24	24-25	Career
Aidoo	-	0	1	8	0	9
Brazile	-	0	2 *	4	0	6
Davis	0	0	3	3	0	6
lvisic	-	-	-	0	0	0
Sanchez	-	-	1	1	0	2
Thiero	-	-	0	1	1	2
Wagner	-	-	-	1	0	1

 TRIPLE-DOUBLES

 Player
 20-21
 21-22
 22-23
 23-24
 24-25
 Career

# IN MEMORY OF BOB HOLT

Sept. 21, 1959 - Dec. 4, 2024 Bob was a long-time sports writer at the Arkansas Democrat-Gazette, AP MBB voter and member of the USBWA Board of Directors. He was part owner of the Green Bay Packers (owned one share) and fan of the Detroit Tigers. He was universally liked and respected by media, coaches, players and administrators across the country. More importantly, he was a friend of everyone that crossed his path.

20+ POINT	SCORI	NG GA	MES						
Player	20-21	21-22	22-23	23-24	24-25	Career			
Aidoo	-	0	0	3	0	3			
Brazile	-	0	3 *	0	0	3			
Davis	0	0	4	12	0	16			
Fland	-	-	-	-	2	21			
lvisic	-	-	-	0	0	0			
Knox	-	-	-	-	1	1			
Richmond III	-	-	-	-	0	0			
Sanchez	-	-	6	5	0	11			
Thiero	-	-	0	0	5	5			
Wagner	-	-	-	2	0	2			

30+/40+	POINT S	CORIN	G GAM	ES		
Player	20-21	21-22	22-23	23-24	24-25	Career
Davis	0/0	0/0	1/0	3/0	0/0	4/0
Sanchoz	-	-	1/0	3/0	0/0	4/0

1+/3+ THR	EE-POI	NTERS	MADE	IN A G	AME	
Player	20-21	21-22	22-23	23-24	24-25	Career
Aidoo	-	0/0	4/0	2/0	0/0	6/0
Brazile	-	10/0	5/3 *	15/2	1/0	31/5
Davis	5/0	20/0	24/4	27/7	6/3	82/14
Fland	-	-	-	-	7/3	7/3
lvisic	-	-	-	4/1	7/4	11/5
Knox	-	-	-	-	3/1	3/1
Richmond III	-	-	-	-	0/0	0/0
Sanchez	-	-	27/13	28/14	0/0	55/27
Thiero	-	-	3/0	7/0	3/0	13/0
Wagner	-	-	-	16/3	5/2	21/5

5+ REBOU		A CAM	-			
Player	20-21	21-22	22-23	23-24	24-25	Career
Aidoo	-	5	16	27	2	50
Brazile	-	16	6 *	15	3	40
Davis	7	16	24	25	4	76
Fland	-	-	-	-	3	3
lvisic	-	-	-	5	4	9
Knox	-	-	-	-	1	1
Richmond III	-	-	-	-	1	1
Sanchez	-	-	9	13	0	22
Thiero	-	-	3	16	6	25
Wagner	-	-	-	2	3	5

3+/5+ AS	SISTS I	N A GA	ME			
Player	20-21	21-22	22-23	23-24	24-25	Career
Davis	3/3	4/3	9/5	18/11	3/1	37/23
Aidoo	-	0/0	1/0	4/0	0/0	5/0
Fland	-	-	-	-	8/6	8/6
lvisic	-	-	-	0/0	1/0	1/0
Кпох	-	-	-	-	0	0
Sanchez	-	-	4	10	0	14
Thiero	-	-	0/0	3/0	3/2	6/2
Wagner	-	-	-	20/7	5/4	25/11

3+ BLOC	KS IN A O	GAME				
Player	20-21	21-22	22-23	23-24	24-25	Career
Aidoo	-	3	6	11	0	20
Brazile	-	5 *	1	4	0	10
lvisic	-	-	-	4	4	8
Thiero	-	-	0	4	0	4
Wagner	-	-	-	0	0	0

3+ STEAL	LS IN A G	AME				
Player	20-21	21-22	22-23	23-24	24-25	Career
Aidoo	-	0	1	1	0	3
Davis	0	4	9	6	0	19
Fland	-	-	-	-	2	2
lvisic	-	-	-	0	0	0
Sanchez	-	-	1	1	0	2
Thiero	-	-	0	1	4	5
Wagner	-	-	-	3	1	4

DUNKS						
Plaver	20-21	21-22	22-23	23-24	24-25	Caree
Aidoo	-	3	21	47	3	74
Brazile	-	NA	12 *	28	10	50
Davis	NA	NA	NA	NA	2	
Fland	-	-	-	-	0	0
lvisic	-	-	-	15	4	19
Knox	-	-	-	-	2	2
Richmond III	-	-	-	-	3	3
Sanchez	-	-	NA	NA	0	NA
Thiero	-	-	2	23	21	46
Wagner	-	-	-	1	1	2

### Razorbacks Picked to Flnish 4th; Aidoo and Davis Honored as Preseason All-SEC

### • MEDIA •

MEDIA PRESEASON FIRST TEAM ALL-SEC Mark Sears - Alabama Johni Broome - Auburn Walter Clayton Jr. - Florida Zakai Zeigler - Tennessee Wade Taylor IV - Texas A&M

### MEDIA PRESEASON SECOND TEAM ALL-SEC

Grant Nelson - Alabama Jonas Aidoo - Arkansas Johnell Davis - Arkansas Matthew Murrell - Ole Miss

Josh Hubbard - Mississippi State

### MEDIA PRESEASON THIRD TEAM ALL-SEC

Chad Baker-Mazara - Auburn Alex Condon - Florida Jaxson Robinson - Kentucky Collin Murray-Boyles - South Carolina Tramon Mark - Texas

### MEDIA PRESEASON SEC PLAYER OF THE YEAR Mark Sears - Alabama

MEDIA PREDICTED ORDER OF FINISH

Alabama Auburn Tennessee Arkansas Texas A&M Florida Texas Kentucky Ole Miss Mississippi State South Carolina Georgia Missouri LSU Oklahoma Vanderbilt

# • COACHES •

COACHES PRESEASON FIRST TEAM ALL-SEC Mark Sears - Alabama Johni Broome - Auburn Walter Clayton Jr. - Florida Zakai Zeigler - Tennessee Wade Taylor IV - Texas A&M

### COACHES PRESEASON SECOND TEAM ALL-SEC

Grant Nelson - Alabama Jonas Aidoo - Arkansas Johnell Davis - Arkansas Matthew Murrell - Ole Miss Josh Hubbard - Mississippi State

### COACHES PRESEASON THIRD TEAM ALL-SEC

Chad Baker-Mazara - Auburn Jaxson Robinson - Kentucky Collin Murray-Boyles - South Carolina Tre Johnson - Texas Tramon Mark - Texas

### COACHES PRESEASON SEC PLAYER OF THE YEAR

Mark Sears - Alabama

### The Slobbering Hog Returns

- After a 17-year absence, the beloved "Slobbering Hog" logo has returned to center court for Razorback basketball.
- The "Slobbering Hog" return was made possible after Arkansas AD Hunter Yurachek set out a challenge to Razorback fans to raise money for NIL to bring the logo back. Arkansas Edge, the



school's NIL collective, raised \$500,000, thanks in part from a late donation and proceeds from a Justin Moore concert at the Walmart Arkansas Music Pavilion, to reach the goal.

QUICK FACTS

^ Best research indicates the "Slobbering Hog" made its first appearance for the 1974-75 season in Barnhill Arena for Eddie Sutton's first season.

^ Made the transition to Bud Walton Arena for the 1993-94 season.


^ The last men's game played in Bud Walton Arena – prior to 2024-25 – with the "Slobbering Hog" was Feb. 28, 2007, a 67-58 win over Mississippi State.

^ For the start of the 2007-08 season – and start of the John Pelphrey era – the current Razorback-branded logo was installed at Bud Walton Arena.

^ Oct. 9, 2024, the "Slobbering Hog" logo at Bud Walton Arena was officially reintroduced to the public via social media posts.

### ^ Including a 6-0 mark this year, Arkansas is 389-65 (.857) alltime with the "Slobbering Hog" at midcourt.

NOTE: Arkansas paid homage to the "Slobbering Hog" in Bud Walton Arena from 2019-20 until 2023-34 as part of the "Nolan Richardson Court" logos





# ARKANSAS IN 2024-25 RANKINGS

Thru Dec. 8			
TEAM IN THE NCAA/SEC	NCAA	SEC	NO.
Assist/Turnover Ratio (355 ranked)	158	13	1.19
Assists Per Game (355 ranked)	136	11	14.8
Bench Points per game (355 ranked)	292	16	18.11
Blocks Per Game (355 ranked)	47	9	4.8
Effective FG pct (355 ranked)	33	5	0.568
Fastbreak Points (355 ranked)	17	3	16.67
Field Goal Percentage (355 ranked)	17	4	50.1
Field Goal Percentage Defense (355 ranked)	71	9	40.4
Fouls Per Game (355 ranked)	16	1	14
Free Throw Attempts Per Game (355 ranked)	250	16	18
Free Throw Percentage (355 ranked)	168	12	71.6
Free Throws Made Per Game (355 ranked)	245	16	12.9
Rebound Margin (355 ranked)	104	9	4.4
Rebounds (Defensive) Per Game (355 ranked)	78	7	27.33
Rebounds (Offensive) Per Game (355 ranked)	326	16	8.33
Rebounds Per Game (355 ranked)	223	13	35.67
Scoring Defense (355 ranked)	36	3	64.2
Scoring Margin (355 ranked)	46	11	15.2
Scoring Offense (355 ranked)	102	13	79.4
Steals Per Game (355 ranked)	38	6	9.4
Three Point Attempts Per Game (355 ranked)	234	15	21.8
Three Point Percentage (355 ranked)	94	6	36.2
Three Point Percentage Defense (355 ranked)	91	9	30.4
Three Pointers Per Game (355 ranked)	171	12	7.9
Turnover Margin (355 ranked)	69	8	2.8
Turnovers Forced Per Game (355 ranked)	49	5	15.22
Turnovers Per Game (355 ranked)	196	13	12.4
Winning Percentage (351 ranked)	52	13	77.8

RAZORBACKS IN THE NCAA/SEC	PLAYER	NCAA	SEC	<u>NO.</u>
Assist/Turnover Ratio (350 ranked)	Boogie Fland	85	7	2.47
Assists (327 ranked)	Boogie Fland	58	2	47
Assists Per Game (346 ranked)	Boogie Fland	52	2	5.2
Blocks (310 ranked)	Zvonimir Ivisic	15	2	21
Blocks Per Game (322 ranked)	Zvonimir Ivisic	10	2	2.63
Double Doubles (203 ranked)	Adou Thiero	203	12	1
Field Goal Attempts (345 ranked)	Boogie Fland	320	14	102
Field Goal Percentage (349 ranked)	Adou Thiero	26	2	61.5
Field Goals (347 ranked)	Adou Thiero	91	5	59
Free Throw Attempts (332 ranked)	Adou Thiero	23	1	67
	Boogie Fland	306	19	39
Free Throw Percentage (350 ranked)	Boogie Fland	202	16	82.1
Free Throws (313 ranked)	Adou Thiero	54	5	45
	Boogie Fland	231	15	32
Minutes Per Game (350 ranked)	D.J. Wagner	102	1	33:41
	Boogie Fland	163	5	32:29
Points (349 ranked)	Adou Thiero	94	5	167
	Boogie Fland	309	18	135
Points Per Game (346 ranked)	Adou Thiero	57	6	18.6
	Boogie Fland	249	18	15
Rebounds (330 ranked)				
Rebounds (Defensive) Per Game (349 ranked)	Adou Thiero	265	13	4.56
Rebounds (Offensive) Per Game (306 ranked)				
Rebounds Per Game (331 ranked)	Adou Thiero	316	23	6.1
Steals (348 ranked)	Adou Thiero	50	5	20
	D.J. Wagner	170	15	16
	Boogie Fland	276	19	14
Steals Per Game (346 ranked)	Adou Thiero	47	7	2.22
	D.J. Wagner	157	15	1.78
	Boogie Fland	253	19	1.56
Three Point Attempts (335 ranked)				
Three Point Percentage (148 ranked)				
Three Pointers Per Game (349 ranked)	Zvonimir Ivisic	169	13	2.38
Total 3-point FGM (319 ranked)	Zvonimir Ivisic	271	17	19
Triple Doubles (2 ranked)				
Total 3-point FGM (319 ranked)				

LSU

1

# FINAL 2023-24 SEC STANDINGS

W9

W9

W8

W3

W1

W3

W1

W4

W2

W2

Thru Dec. 8, 2024 SEC PCT. HOME AWAY OVERALL PCT. HOME ROAD NEUTRAL STRK Florida 0-0 0-0 0-0 9-0 1.000 5-0 1-0 3-0 Oklahoma 0-0 0-0 0-0 9-0 1.000 6-0 0-0 3-0 0-0 0-0 0-0 8-0 1.000 5-0 1-0 2-0 Tennessee 0-0 0-0 0-0 9-1 .900 5-0 3-1 Vanderbilt 1-0 0-0 Auburn 0-0 0-0 8-1 .889 4-0 0-1 4-0 Georgia 0-0 0-0 0-0 8-1 .889 6-0 1-0 0-1 -0-0 Kentucky -0-0 0-0 8-1 .889 6-0 0-1 2-0 0-0 .889 1-0 0-0 0-0 8-1 6-0 1-1 -.889 Ole Miss 0-0 \_ 0-0 0-0 8-1 5-0 1-0 2-1 Mississippi State 0-0 -0-0 0-0 8-1 .889 5-0 1-0 2-1

1	<b>TENNESSEE (5</b>	8)	8-0	1544	1	1 TEI	NN	ESSEE	(26)	8	3-0	770
	AP (Dec. 9)						C	DACH	ES (	Dec.	9)	
	South Carolina	0-0	-	0-0	0-0	6	-3	.667	4-1	1-1	1-1	W3
	Texas	0-0	-	0-0	0-0	7	-2	.778	4-1	1-0	2-1	L1
	Arkansas	0-0		0-0	0-0	7	-2	.778	6-0	1-0	0-2	W2
	Alabama	0-0	-	0-0	0-0	7	-2	.778	3-0	1-1	3-1	W1
	Texas A&M	0-0	-	0-0	0-0	8	-2	.800	5-0	0-1	3-1	W4
	Missouri	0-0	-	0-0	0-0	8	-1	.889	8-0	0-1	0-0	W8

			19-1-1		LEHHEAAFF (FA)		
2	AUBURN (3)	8-1	1438	2	AUBURN (5)	8-1	732
3	Iowa State	7-1	1424	3	Iowa State	7-1	697
4	Duke	7-2	1295	4	Marquette	9-1	655
5	KENTUCKY	8-1	1284	5	KENTUCKY	8-1	651
6	Marquette	9-1	1274	6	Duke	7-2	628
7	ALABAMA	7-2	1126	7	FLORIDA	9-0	548
8	Gonzaga	7-2	1082	8	ALABAMA	7-2	545
9	FLORIDA	9-0	1030	9	Gonzaga	7-2	474
10	Kansas	7-2	940	10	Kansas	7-2	468
11	Purdue	8-2	840	11	Purdue	8-2	440
12	Oregon	9-1	784	12	Oregon	9-1	385
13	OKLAHOMA	9-0	567	13	Houston	5-3	304
14	MICHIGAN	8-1	522	14	MICHIGAN	8-1	275
15	Houston	5-3	514	15	OLE MISS	8-1	258
16	Clemson	9-1	491	16	Clemson	9-1	237
17	TEXAS A&M	8-2	415	17	OKLAHOMA	9-0	233
18	UConn	7-3	394	18	TEXAS A&M	8-2	197
19	OLE MISS	8-1	379	19	Michigan State	8-2	177
20	Wisconsin	8-2	307	20	UConn	7-3	165
21	Michigan State	8-2	292	21	UCLA	8-1	151
22	Cincinnati	7-1	288	22	Wisconsin	8-2	139
23	San Diego State	6-2	276	23	Cincinnati	7-1	124
24	UCLA	8-1	229	24	San Diego State	6-2	105

179

8-1

**25 BAYLOR** 

RECEIVING VOTES: BAYLOR 150, Arizona St 143, Memphis 123, MISSOURI 119, Penn St. 90, ARKANSAS 89, Drake 67, Pittsburgh 62, Utah St. 57, ILLINOIS 47, St. John's 43, Maryland 39, Dayton 38, Creighton 32, Indiana 30, West Virginia 30, North Carolina 24, GEOR-GIA 21, Saint Mary's 20, TEXAS 8, Rhode Island 3, Loyola Chicago 1.

25 MISSISSIPPI STATE

### **SEC SCHEDULE**

TUESDAY, DECEMBER 10	тν	СТ
Tennessee vs Miami (Jimmy V)	ESPN	5:30p
Arkansas vs Michigan (Jimmy V)	ESPN	8:00p
WEDNESDAY, DECEMBER 11	TV	ст
WEDNESDAY, DECEMBER 11 Colgate at Kentucky	TV ESPN2	<u>CT</u> 7:00p

RECEIVING VOTES: MISSISSIPPI STATE 93; IL-LINOIS 72; St. John's 51; Pittsburgh 50; Arizona State 45; Maryland 42; Memphis 39; Drake 35; Utah State 32; Penn State 30; Saint Mary's 28; MISSOURI 21: Creighton 20: GEORGIA 18.: West Virginia 11; ARKANSAS 10; UC Irvine 5; TEXAS 5; Dayton 4; Texas Tech 2; North Carolina 2; Loyola Chicago 2; LSU 1.

5-3

99

### **HOGS RANKING BY WEEK**

WEEK	AP	COACH	NET
Preseason	16	16	No Poll
Nov. 11	18	21	No Poll
Nov. 18	20	24	No Poll
Nov. 25	19	21	No Poll
Dec. 2	RV (#27)	RV (#33)	51
Dec. 9	RV (#31)	RV (X)	49

							-
						ARKANSAS IN THE POLL	
	_					Poll unless " * " indicating <u>only ranked</u> in	
As		verall	H	A	N	Last Meeting	Last Win
As #		16-4	8-0	6-2	2-2	W, 97-79 vs #14 Georgetown @MEM (11/27/94)	Same
As #	-	38-4	17-1	7-0	14-3	W, 76-72 vs #2 Duke @NCAA (4/4/94)	Same
As #		29-5	13-0	10-5	6-0	W, 97-79 vs Tennessee (1/7/95)	Same
As #		13-2	8-0	3-2	2-0	W, 94-71 at Missouri (12/3/94)	Same
As #		13-8	1-1	2-4	10-3	L (OT), 95-93 vs #3 Kentucky @SEC (3/12/95)	
As #		18-3	6-0	5-0	7-3	L, 89-78 vs #1 UCLA @NCAA (4/3/95)	75-68 vs #4 N. Carolina @NCAA (4/1/95
As #		18-1	4-0	7-0	7-1	W, 68-66 vs Auburn (3/4/95)	Same
As #		9-10	6-1	1-5	2-4	L, 78-71 vs LSU @SEC (3/13/21)	70-64 vs Missouri @SEC (3/12/21)
As #		27-7	7-1	6-2	15-4	L, 60-57 at LSU (12/28/22)	88-78 vs Oklahoma (12/10/22) @ Tulsa
As #		20-4	11-1	2-1	7-2	W, 85-51 vs UNC Asheville (12/21/22)	Same
		22-6	12-2	6-4	4-0	W, 99-58 vs San Jose St (12/03/22)	Same
		22-9	11-0	8-5	2-4	L, 88-66 vs Oklahoma (12/11/21)	86-66 vs Charlotte (12/8/21)
		18-6	12-1	3-5	3-0	L, 72-59 at #22 Auburn (1/7/23)	74-68 vs #20 Missouri (1/4/23)
		32-6	16-1	8-2	8-3	L, 78-72 vs UNCG (11/17*23)	86-77 vs Old Dominion (11/13/23)
		16-6	4-2	9-2	3-2	L, 97-84 at Vanderbilt (1/14/23)	90-68 vs Tennessee State (11/17/00)
		18-6	13-0	3-4	2-2	L, 72-67 vs Baylor @ Dallas (11/09/24)	Same
As #		18-9	5-0		***8-7	W, 69-78 vs #9 Duke @NCAA (3/26/22)	74-68 vs #1 Gonzaga @NCAA (3/24/22)
As #		21-9	*11-4	8-4	2-1	W, 65-49 vs Troy (11/13/24)	Same
As #		17-8	9-2	3-3	5-3	L, 90-77 vs Illinois @KC (11/28/24)	109-35 vs UMES (11/25/24)
			**13-0		***13-6	W, 79-67 vs Little Rock (11/22/24)	Same
As #		6-4	3-0	0-1	3-3	L, 87-78 vs #15 N. Carolina @NCAA (3/21/15)	
As #		8-5	4-1	2-3	2-1	L, 78-77 at Auburn (1/6/18)	84-79 (OT) vs Miss State @SEC (3/6/99)
As #		7-1	5-0	2-1	0-0	W, 58-48 vs #16 Tennessee (2/19/22)	Same
As #		7-1	4-0	3-0	0-1	L, 89-81 vs Hofstra @ NLR (12/18/21)	Same
		6-4	6-0	0-3	0-1	W, 69-57 vs Ole Miss (01/21/23)	Same
TOT.	4	146-134	209-18	110-60	127-56	L, 90-77 vs Illinois @ KC (11/28/24)	109-35 vs UMES (11/28/24)
	_						

### ARKANSAS VERSUS THE POLLS

			Rankin	g in AP	Poll unless "*" indicating only ranked in	the Coaches Poll
Vs (	Overall	H	A	Ń	Last Meeting	Last Win
Vs #1	3-11	1-2	0-2	2-7	W, 74-68 vs Gonzaga @NCAA (03/24/22)	Same
Vs #2	6-9	5-2	0-6	1-1	L, 86-83 at Alabama (2/25/23)	Same
Vs #3	0-15	0-1	0-3	0-11	L, 81-72 vs Baylor @ NCAA (3/29/21)	
Vs #4	6-13	2-3	1-7	3-3	W, 72-71 vs Kansas @ NCAA (3/18/23)	Same
Vs #5	4-4	4-1	0-1	0-2	W, 74-71 vs Texas A&M (1/27/16)	Same
Vs #6	7-12	4-4	0-5	3-3	L, 63-57 vs Kentucky (1/27/24)	75-73 vs Kentucky (2/26/22)
Vs #7	2-5	2-0	0-1	0-4	W, 80-75 vs Duke *11/29/23)	Same
Vs #8	3-6	2-1	1-3	0-2	L, 72-67 vs Baylor @ Dallas (11/9/24)	88-61 vs Alabama (1/6/07)
Vs #9	2-6	0-0	1-4	1-2	L, 78-69 vs Duke @NCAA (3/26/22)	91-82 vs Arizona @NCAA (4/2/94)
Vs #10	5-6	2-2	2-1	1-3	L, 88-65 vs UConn @NCAA (03/23/23)	(OT), 86-81 at Missouri (2/13/21)
Vs #11	5-8	2-2	1-4	2-2	L (OT), 79-76 vs Auburn (2/4/20)	104-93 vs Missouri (12/5/95)
Vs #12	7-10	2-2	2-5	*3-3		Same
Vs #13	6-4	3-0	0-2	3-2	L, 78-74 at Tennessee (3/5/22)	87-85 vs Kentucky (1/14/14)
Vs #14		3-2	0-3	2-3	L, 87-72 vs North Carolina (11/24/24)	
Vs #15	3-5	3-0	0-2	0-3	L, 87-78 vs N. Carolina @NCAA (3/21/15)	98-88 vs Mississippi State (1/7/12)
Vs #16	4-9	2-2	0-6	2-1	L, 92-88 OT at Alabama (3/9/24)	Same
Vs #17	4-4	1-2	1-1	2-1	L, 67-64 at Baylor (1/28/23)	(OT), 78-74 vs San Diego St (11/23/22)
Vs #18	5-8	1-2	2-3	2-3	L, 67-61 vs Texas A&M @SEC (3/10/23)	80-73 at Ole Miss (1-31-10)
Vs #19	8-4	3-1	3-1	2-2	L, 79-70 vs Oklahoma @ Tulsa (12/9/23)	90-89 at LSU (2/2/19)
Vs #20		5-2	1-2	5-1	W, 74-68 vs Missouri (1/5/23)	Same
Vs #21	5-3	2-1	1-0	2-2	W, 68-66 vs TX Tech @NCAA (3/21/21)	Same
Vs #22		4-1	0-2	0-0	L, 72-59 at Auburn (1/7/23)	(OT), 77-76 vs Kentucky (2/23/11)
Vs #23		1-2	0-3	2-2	L, 88-79 vs Kentucky (3/4/23)	Same
Vs #24		1-2	*0-1	*1-1	*L, 90-59 at Alabama (1/16/21)	*86-72 vs Indiana @NCAA (3/21/08)
<u>Vs #25</u>		*3-3	*0-1	1-2	L, 83-51 vs Auburn (1/6/24)	82-74 vs Vanderbilt (1/31/12)
TOT.	114-176	58-40	16-69	40-6/	L, 72-67 vs #8 Baylor @ Dallas (11/9/24)	80-75 vs #7 Duke (11/29/23)

### RANKED ARKANSAS VERSUS RANKED OPPONENT

Overall H A N 48-52 18-5 4-16 26-31 LAST TIME: #16 ARK vs #8 Baylor - L, 72-67 (11/09/24) LAST W: 74-68 v #20 M/2 (01/04/23) LAST W at Home: #13 ARK v #20 M/2 - W, 74-68 (01/04/23) LAST W on Road: #10 ARK at #18 BAMA - W, 86-80 (2/15/95) LAST W vs Neutral: #9 ARK vs #17 AZTECS - W, 78-74 (ot) (11/23/22)

	AST TI	ME H(	DGS W	ON /:	S TOP	25		AST T	IME H	OGS W	ON 🛛	<b>S</b> TOP	25
	• HON	E •	• R0/		• NEUTR	AL •		• HO	ME •	• R0/	4D • -	• NEUTR	AL •
#1:	Miss State	3/5/94	LSU	3/2/94	Georgetown	11/27/94		Auburn	2/9/22		(0-2)	Gonzaga	3/124/22
#2:	NW (La) St	12/4/93	Baylor	1/26/91	Duke	4/4/94	#2:	Florida	2/5/13		(0-6)	UCLA	3/16/78
#3:	Tennessee	1/7/95	Ole Miss	1/4/95	lowa	12/30/94	#3:		(0-1)		(0-3)		(0-11)
#4:	Jackson St.	11/30/94	Missouri	12/03/94	SMU	3/2/78	#4:	Oklahoma	12/30/08	Kentucky	2/9/94	Kansas	3/18/23
#5:	Miss State	1/11/95	Tennessee	1/29/94	Alabama	3/11/95	#5:	Texas A&M	1/27/16	-	(0-1)		(0- <u>2</u> )
#6:	Montevallo	2/5/94	UAB	1/27/90	N. Carolina	4/1/95	#6:	Kentucky	2/26/22		(0-5)	Duke	4/4/94
#7:	Auburn	3/4/95	Florida	2/28/95	Texas	3/24/90	#7:	Duke	11/29-23		(0-1)		(0-4)
#8	Montevallo	2/25/95	LSU	2/22/95	Missouri	3/12/21	#8	Alabama	1/6/07	Kentucky	1/25/92		(0-1)
#9:	Oklahoma	12/10/22	S. Carolina	1/21/95	San Diego St.	. 11/23/22	#9:			Arizona	12/6/92	Arizona	4/2/94
#10	: UNCA	12/21/22	Alabama	2/15/95	<b>Oral Roberts</b>	3/27/21	#10:	Florida	2/18/06	Missouri	2/13/21	LSU	3/11/00
#11:	San Jose St	12/03/22	S. Alabama	11/29/89	Alabama St.	12/2/91	#11:	Missouri	12/5/95	Texas	2/1/79	Missouri	11/28/80
#12	: Charlotte	12/7/21	S. Carolina	3/2/21	St. Louis	12/26/97		Texas	2/6/82	LSU	(2-4)	Fresno St.	11/29/97
#13	: Missouri	01/04/23	S. Carolina	1/9/93	San Diego St	12/3/81	#13:	Kentucky	1/14/14		(0-1)	Virginia	3/26/95
#14	: Old Dominion	11/13/23	Alabama	2/13/93	St. John's	3/20/93		Auburn	2/27/18		(0-3)	Georgetown	11/27/94
#15	: Tenn State	11/27/00	Miss State	1/31/98	LSU	03/11/22	#15:	Miss State			(0-2)		(0-3)
#16	: Lipscomb	11/07/24	S. Alabama		Tennessee	3/6/98		Tennessee				Florida	3/10/06
#17	: SE Mo. State	11/27/82	Florida	2/6/93	Gonzaga	3/24/22	#17:	Ole Miss	2/5/10	Kentucky	2/27/14	San Diego St	11/23/22
#18	: Troy	11/13/24	Florida	2/22/22	VCU	11/18/07	#18:	Vanderbilt		Ole Miss	1/31/10	Vanderbilt	3/14/08
#19	: UMES	11/25/07	Wake Forest		N. Mexico St.	11/21/98	#19:	Auburn	3/5/00	LSU		Alabama	3/21/91
#20	: Little Rock	11/18/24	LSU	1/2/99	Stanford	11/22/23	#20:	Missouri	1/05/23	Alabama	2/28/01	Marquette	3/16/96
#21	: North Texas	12/05/00		(0-1)	Wofford	3/19/15	#21:	Texas A&M	2/17/18	S. Carolina	2/15/17	<b>Texas Tech</b>	3/21/21
#22	: Providence	1/23/99	Memphis	1/10/98	Miss State	3/6/99	#22:	Kentucky	2/23/11		(0-1)		
#23	: Tennessee	2/19/22	Missouri	2/15/22		(0-1)	#23:	LSU	3/3/92	Texas	3/3/91	Florida	3/9/18
#24	: Florida	2/16/21	Ole Miss	2/14/15			#24:	UAB	1/2/00		(0-1*)	Indiana *	3/21/08
#25	: Iona	11/30/14		(0-1)	-	(0-1)	#25:	Vanderbilt	1/31/12		(0-0)	Syracuse	3/19/95

# VERSUS 2024-25 OPPONENTS

NON-CONFERENCE

School	Gms	Series Record	Strk	Н	A	N	Last Meeting
Baylor	146	Arkansas Leads, 96-50	L4	53-11	37-33	6-6	N - L, 72-67 (11/09/24)
Central Arkansas	8	Arkansas Leads, 8-0	W8	5-0	3-0		H - W, 97-60 (12.01.21)
Illinois	7	Arkansas Trails, 1-6	L1		0-1	1-5	N - L, 90-77 (11/28/24)
Little Rock	2	Arkansas Leads, 2-0	W2	2-0			H - W, 79-67 (11/22/24)
Lipscomb	5	Arkansas Leads, 4-0	W4	3-0		1-0	H - W, 76-60 (11/06/24)
UMES	2	Arkansas Leads, 2-0	W2	2-0			H - W, 109-35 (01/02/01)
Miami	2	Series Tied, 1-1	W1		1-0	0-1	A - W, 76-73 (12/03/24)
Michigan	7	Arkansas Trails, 3-4	L1	2-0	0-2	1-2	A - L, 89-67 (12/08/12)
North Carolina A&T	3	Arkansas Leads, 3-0	W3	2-0		1-0	H - W, 87-59 (12/29/10)
Oakland	2	Arkansas Leads, 2-0	W2	2-0			H - W, 91-68 (11/16/11)
Pacific	1	Arkansas Leads, 2-0	W1	1-0			H - W, 91-72 (11/18/24)
UTSA	7	Arkansas Leads, 7-0	W7	4-0	1-0	2-0	H - W, 75-60 (12/07/24)
Troy	7	Arkansas Leads, 6-1	W5	4-1		2-0	H - W, 65-49 (11/13/24)

### SOUTHEASTERN CONFERENCE

SUUTILAST							
School	Gms	Series Record	Strk	H	A	N	Last Meeting
Alabama	68	Arkansas Leads, 36-32	L3	20-7	8-23		A - L, 86-83 (02/25/23)
<ul> <li>SEC Only</li> </ul>	58	Series Tied, 29-29		20-7	8-21	1-1	
Auburn	60	Arkansas Leads, 38-22	L1	23-6	13-15	2-1	H - L, 83-51 (01/06/24)
<ul> <li>SEC Only</li> </ul>	59	Arkansas Leads, 38-21		23-6	13-15	2-0	
Florida	42	Arkansas Trails, 15-27	L1	10-7	3-15	2-5	A - L, 90-68 (01/13/24)
<ul> <li>SEC Only</li> </ul>	SAME						
Georgia	44	Arkansas Leads, 27-17	W1	14-3	6-11	6-3	H - W, 78-75 (02/10/24)
<ul> <li>SEC Only</li> </ul>	SAME						
Kentucky	50	Arkansas Trails, 14-36	L3	8-10	5-16		A - L, 111-102 (03/02/24)
<ul> <li>SEC Only</li> </ul>	45	Arkansas Trails, 14-31		8-10	5-14	1-8	
LSU	79	Arkansas Leads, 43-36	W1	24-8	13-21		H - L, 94-834 (03/06/24)
<ul> <li>SEC Only</li> </ul>	70	Arkansas Leads, 39-31		23-8	12-20	3-3	
Ole Miss	86	Arkansas Leads, 52-34	L1	18-11	10-21	24-2	A - L, 51-77 (01/24/24)
SEC Only	57	Arkansas Leads. 30-28		18-10	10-19	1-0	
Mississippi State	69	Arkansas Leads, 35-34	L2	23-9	7-24	5-1	A - L, 77-67 (02/18/24)
SEC Only	60	Series Tied, 30-30		22-8	6-22	2-0	
Missouri	62	Arkansas Leads, 35-27	W2	19-10	13-17	2-0	A - W, 91-84 (01/31/24)
SEC Only	25	Arkansas Leads, 16-9		9-2	5-7	1-0	
Oklahoma	31	Arkansas Leads, 17-14	L1	8-4	3-8	6-2	N - L, 79-70 (12/09/23)
SEC Only	-			-	-	-	
South Carolina	39	Arkansas Leads, 23-16	L1	12-6	8-8	3-2	H - L, 77-64 (01/20/24)
SEC Only	SAME						
Tennessee	48	Arkansas Trails, 22-26	L1	12-5	4-16	6-5	H - L, 92-63 (02/14/24)
SEC Only	44	Arkansas Trails, 19-25		12-5	4-16	3-4	
Texas	169	Arkansas Leads. 87-68	L1	46-22	27-42	14-4	N - L, 73-71 OT (11/09/18)
SEC Only	-			-	-	-	
Texas A&M	169	Arkansas Leads. 108-61	W2	62-15	39-40	7-6	A - W. 78-71 (02/20/24)
SEC Only	23	Arkansas Leads 13-10		10-1	3-7	0-2	
Vanderbilt	44	Arkansas Leads. 29-15	L3	16-5	8-9	5-1	H - L, 85-82 (02/27/24)
SEC Only	42	Arkansas Leads 28-14		15-5	8-8	5-1	
/							

### AT THE SEC TOURNEY

Overall:		
1st Rd:		4-10
2nd Rd:		2-2
Quarterfi	nal:	
RECORD	BY	OPPONENT
Opponent		Last Meeting
Alabama	1-1	1995, W, 69-58 (Semis)
Auburn	2-0	2023, W, 76-73 (2nd)
Florida	2-5	2019, L, 66-50 (2nd)
Georgia	6-3	2015, W, 60-49 (Semis)
Kentucky	1-9	2017, L, 82-65 (Final)
LSU	3-3	2022, W, 79-67 (Semis)
Ole Miss	1-0	2017, W, 73-72 (Quart)
Mississippi State	2-0	2007, W, 81-72 (Semis)
Missouri	1-0	2021, W, 70-64 (Quart)
Oklahoma		
South Carolina	3-2	2018, W, 69-64 (2nd)
Tennessee	3-4	2018, L, 84-66 (Semis)
Texas		
Texas A&M	0-2	2023, L, 67-61 (Quart)
Vanderbilt	5-1	2020, W, 86-73 (1st)

Opponent Alabama

Arizona

Bavlor

Bucknell Butler

Cal St-Fuller

Cincinnati Colgate

Connecticu Davton

Georaetowr

Georgia Sta

Holy Cross

Indiana Indiana Stat

Kansas Stat Kentucky

Louisville

Lovola-Mar

Marquette

Memphis

Miami (Fla.)

1-0

0-1 1-0

Mercer

Michigan

UMass

Gonzaga

Illinois

lowa Kansas

1 SU

Duke

Arizona Sta





28-14		LJ	15-5		5-1		L, UJ	02 ((	,,,,,	1/ 24	'	
0		ll:		NCA							5	
	- D	ample	JIISIIIP	- al Con		tion						
- Regional/Final Consolations:												
RECORD BY OPPONENT Record Last Meeting Opponent Record Last Meeting												
R						onent						
			93-70 (Si			ray St	ate	1-0		W, 80		
			, 91-82 (Fi			raska		1-0		W, 74		
ite	1-0 0-1		97-90 (2) 81-72 (Eli			re Dan	co State	1-0		, W, 53 W, 71		
	0-1		. 59-55 (1)			te Dali th Car		1=0 2-4		W, TP L. 72-		
	0-1		79-62 (1s			A&T	UIIIId	1-0		W. 94		
rton	1-0		, 61-58 (El				State	0-2		L. 65		
	0-1			nal 4 con)		l Robe		1-0		W, 72		
	1-0		85-68 (1		Ore			1-0		W, 79		
t	0-1		88-65 (S			qon St	ate	0-1		L, 56		
	1-0		, 86-84 (2		Pen	n Stat	е	1-0	1996,	W, 86	o-8	
	1-2		, 78-69 (E			iceton		1-0	1990,	W, 68	6-6	
n	1-1		63-61 (1s		Pur			1-0		W, 78		
	1-0		117-76 (1s			John's		1-1		W, 80		
	1-0		I, 74-68 (S			on Hal	I	1-0		W, 77		
	1-0		, 94-64 (1		Sier			1-0		W, 94		
	1-0 1-0		I, 73-74 (1: I. 86-72 (1			thern	Cal	0-1 1-0		L, 77		
te	0-1		73-71 (Eli		Texa	acuse		1-0		W, 96 W, 88		
lle	1-1		82-72 (2r			15 35 Sou	thorn	1-0		W. 79		
	1-1		1, 72-71 (2)			13 300 35 Tec		1-0		W, 68		
te			65-64 (2)		Tuls			1-0		W, 10		
			64-59 (Fi		UCL			1-1		L. 89		
	0-1		75-56 (Sv		Uta			0-1		L. 69		
	2-2	1989, L,	93-74 (2r	id)		mont		1-0	2022	, W, 75	j-7	
ymount	1-0	1989, W	, 120-101 (	1st)		anova		0-1	1988,	L, 82	-74	
	1-0		, 65-56 (2			inia		1-1		W, 68		
	0-1		79-63 (Si			e Fore		0-1		L, 86 <sup>.</sup>		
	1-1	1995, W	96-91 OT	(Sweet 16)	Was	hingto	on State	0-1	1941.	L, 64-	53	



2-0

Wvomina



### **Draft Picks** Selections **PROHOGS AROUND THE WORLD**

All-NBA

# Adrio Bailey

**First Round** 

Coty Clarke

El Ellis

Chris Lykes

JD Notae

Jalen Tate

Jaylen Barford Reggio Emilia (Italy) Patrick Beverley Hapoel Shlomo (Israel) Jeremiah Davenport Tamis PN'(Serbia) Jabril Durham Iowa Wolves (G League) Courtney Fortson Sigortam (Turkey) Daryl Macon Delvon Johnson Kamani Johnson Memphis Hustle Triplets (USA BIG3) Joe Johnson Jalen Graham Bora (Kosovo) Rashad Madden Doxa Lefkadas (Greece) Keyon Menifield Triplets (USA BIG3) Janerro Pargo Michael Qualls Borneo (Indonesia) Justin Smith Castello (Spain) Charles Thomas Regatas (Argentina) Dustin Thomas Haremspor (Turkey) Kolossos HH (Greece) Au'Diese Toney Sonny Weems Shenzhen Leopards (China)

NH Ostrava (Czech Republic) Shimane Susanoo Magic (Japan) AMW Arka Gdynia (Poland) Denain ASC Voltaire (France) Maccabi Playtika Tel-Aviv (Israel) Arkadia Traiskirchen (Australia) Texas Legends (G League) Sportinvest Trapani (Italy) Hapoel Bank Yahav (Israel)



NBA

Champions



### **ON-COURT SUCCESS**

A "players-first" coach whose biggest goal is helping people reach their dreams, John Calipari, a Naismith Memorial Basketball Hall of Famer, has guided six teams to the Final Four, led one to a national championship and helped 58 players earn selection in the NBA Draft during his 32-year college coaching career

Calipari took UMass to the Final Four in 1996, guided Memphis to the National Championship game in 2008 and led Kentucky to four Final Fours - including the 2012 National Championship, to become only the second coach in NCAA history to lead three different schools to the Final Four. He has racked up more than 850 on-court victories, 23 NCAA Tournament appearances, six Final Fours and numerous National Coach of the Year honors

At every collegiate stop, Calipari's career has been successful throughout, but his 10-year stretch at Kentucky (2009-19) was among the best decades in NCAA history, reaching four Final Fours (with a 2012 championship and 2014 national runner-up), seven Elite 8 berths and nine trips to the Sweet 16.

The 2015 campaign was highlighted by Coach Cal directing the first ever college basketball team to own a 38-0 record (before falling in the Final Four) and became one of just three coaches to make four Final Fours in a five-year span. At the end of that 2015 season, Calipari became the 96th coach to join the Naismith Memorial Basketball Hall of Fame.

Coach Cal bas led three teams to an NCAA-record 38 wins on the court in a season (once at Memphis and twice at Kentucky) led the NCAA in wins six times (at least once at UMass, Memphis and Kentucky) and tallied 29, 20-win seasons (including 11 30-win campaigns). With his sustained success, Coach Cal received the John R. Wooden Award Legends of Coaching honor in 2024.

While building a program out of obscurity at UMass and returning Memphis and Kentucky to national contenders, he has totaled the second-most wins in NCAA history in the first 20 years of a college coaching career.

### PLAYER SUCCESS

Quite honestly, though, Calipari's on-court success overshadows a much more significant picture.

In his goal to lead a players-first program, he has helped 61 young men realize their dreams by earning NBA Draft selections. He has had four No. 1 overall picks, which are more than any other coach, and a total of 43 first-round picks. In 2010, he had a record five first-round draft picks. Two years later, six of his players heard their names called at the 2012 draft, the most in the two-round draft era. Them in 2015, Cal would have six picks again, including a record-tying four lottery selections.

Calipari's players have entered the league NBA-ready. His players have garnered 39 All-Star selections, including a record-breaking seven in 2024, with Anthony Davis winning the game's MVP honor in 2017. Derrick Rose was named NBA MVP in 2011. Nine of his players have been tabbed All-NBA (16 times), three have been named NBA Rookie of the Year and 18 players have made the NBA All-Rookie teams. He is the only coach in history to have a player win each of the NBA's major honors: MVP, Rookie of the Year, Most Improved Player, Sixth Man of the Year and Clutch Player of the Year

While producing top-noth talent, Calipari has stressed academics at each of his stops. At UMass, nearly 80% of his players graduated. Seventeen of his last 20 seniors at Memphis earned their bachelor's degrees. All 33 players at UK who were eligible to graduate by the end of their senior years walked away with a diploma in hand, including five players who earned their degree in just three years. Calipari's teams routinely have posted a combined team grade-point average of 3.0 or better.

### COMMUNITY SUCCESS

Calipari has raised millions of dollars to help the lives of those in need. He has had a particular passion to assist those impacted by natural disasters. For instance, in 2010, he used a telethon to raise more than \$1 million for victims of the devastating earthquake in Haiti. He followed that up with telethons in 2012, raising \$1 million for victims of Superstorm Sandy, in 2017 for victims of Hurricane Harvey, played a leading role in the "Kentucky United" efforts that generated more than \$5 million for victims of devastating tornadoes in Western Kentucky in 2021, and raised nearly \$4 million with the Kentucky Flood Relief Telethon and open practice at Rupp Arena in 2022.

Calipari launched his THE CALIPARI FOUNDATION in 2012 and has worked with several key partners to donate more than \$1.5 million, a figure that does not include matching funds that have been contributed from individuals and corporations. In 2013, Calipari initiated hosting an annual alumni weekend around his basketball fantasy experience with the intent to raise money for charity. After generating \$350,000 for selected organizations and charities during the inaugural game, the weekend has generated millions of dollars for charity since its inception.

In 2019, when federal workers were without pay due to a government shutdown, he, his wife and his foundation assisted workers with financial help and grocery gift cards. He and his wife, Ellen, teamed up with Fayette County Public Schools to help families in need during the COVID-19 pandemic.

Additional efforts include spearheading the creation of the JOHN MCLENDON MINORITY LEADERSHIP INITIATIVE, a nationwide coach-driven initiative to provide minorities a jump-start to their careers through practical experiences, opportunities to build their network and instilling the values of John McLendon: integrity, education, leadership and mentorship. Participants in the initiative will be known as MITE Future Leaders

He was awarded the Jefferson Award for Outstanding Public Service in Sports by Multiplying Good in 2022. For more than 50 years, Multiplying Good has honored those who put others first. Those receiving the Jefferson Award are empowered to do more, while their stories of ex traordinary public service inspire others to action. It is an award that underscores impact. He earned the Race Amity Medal of Honor in 2023. **OTHER SUCCESS** 

In 2017, Coach Cal was named the head coach of the 2017 USA Basketball Men's U19 World Cup Team, which finished third at the 2017 FIBA U19 World Cup in Cairo. Also, he won gold as head coach of the 2012Dominican Republic team at the Centrobasket Championship.

Author of five books, including the New York Times Best Seller "Players First: Coaching from the Inside Out," Calipari is a master of communication and maximizing talent. He lives by the motto that "it's never a matter of how far you have fallen, but instead it's about how high you bounce back."

### CALIPARI COMPOSITE COACHING RECORD

			uverali	LUIII.
COLLEGIATE		32 Years	862-264	406-131
UMass	1988-96	8 years	193-71	91-41
Memphis	2000-09	9 years	252-69	117-25
Kentucky	2009-24	15 years	410-122	196-65
ARKANSAS	2024-pres.	1st year	7-2	
PROFESSIONAL		3 Years	72-112	
New Jersey	1996-99	3 years	72-112	
INTERNATIONAL		3 Years	20-8	
Dominican Republic	2011-12	2 years	15-7	
USA U-19	2017	1 year	5-1	
		NI EU E		

Hometown: Moon Township, Pa. (Moon Area HS, 1978) Collegiate Career: UNC Wilmington (1978-80); Clarion (1980-82) Alma Mater: Clarion State, 1982 (Business Marketing) Family: Wife: Ellen. Children: Erin, Megan, Brad

### **COACHING CAREER**

- Kansas (Associate Assistant Coach) 1982-85
- 1985-88 Pittsburgh (Assistant Coach)
- 1988-96 UMass (Head Coach)
- New Jersey Nets (Head Coach & Exec. VP of BB Ops) 1996-99
- 1999-00 Philadelphia 76ers (Assistant Coach)
- 2000-09 Memphis (Head Coach)
- 2000-24 Kentucky (Head Coach) 2024-pres. Arkansas (Head Coach)

### **COACHING AWARDS**

- 2024 John R. Wooden Award "Legends of Coaching" honor President of the NABC Board of Directors (2024-25)
- 2023 Race Amity Medal of Honor
- 2022 Jefferson Award for Outstanding Public Service in Sports
- 2022 Conference USA Hall of Fame
- 2021 NABC Guardians of the Game Pillar Award Inclusion NABC District 20 Coach of the Year USBWA District IV Coach of the Year
- 2020 SEC Coach of the Year (Coaches)
- 2019 The Sporting News Coach of the Decade
- 2018 Naismith Hall of Fame 'Service Above Self' Honoree NABC Metropolitan Award
- 2015 Naismith Memorial Basketball Hall of Fame Inductee AP National Coach of the Year Naismith National Coach of the Year NABC National Coach of the Year The Sporting News National Coach of the Year Adolph Rupp National Coach of the Year SEC Coach of the Year (AP/Coaches) USBWA District IV Coach of the Year
- 2012 Nell & John Wooden Coach of the Year Leadership Award Naismith National Coach of the Year Finalist SEC Coach of the Year (AP/Coaches)
- 2010 Adolph Rupp National Coach of the Year Naismith National Coach of the Year Finalist SEC Coach of the Year (AP) Sporting News SEC Coach of the Year Yahoo! Sports SEC Coach of the Year USBWA District IV Coach of the Year
- 2009 NABC National Co-Coach of the Year Sports Illustrated National Coach of the Year Phelan National Coach of the Year Iba National Coach of the Year Finalist C-USA Coach of the Year
- 2008 Naismith National Coach of the Year C-USA Coach of the Year Iba National Coach of the Year Finalist Phelan National Coach of the Year Finalist
- 2007 Phelan National Coach of the Year Finalist USBWA District IV Coach of the Year Basketball Times South Region Coach of the Year
- 2006 C-USA Coach of the Year 2004 NABC District 7 Coach of the Year
- 1996 Naismith National Coach of the Year NABC National Coach of the Year The Sporting News National Coach of the Year Atlantic 10 Coach of the Year
- 1995 Naismith National Coach of the Year Finalist 1994 Naismith National Coach of the Year Finalist Atlantic 10 Coach of the Year
- 1993 USBWA District I Coach of the Year Atlantic 10 Coach of the Year
- 1992 Eastern Basketball Coach of the Year



# **CALIPARI BY YEAR**

- CONFERENCE-						
Year	School	Reg Season		Postseason	Final Rank AP/Coach	
1988-89	UMass	8th				
1989-90	UMass	6th	Won	NIT 1st Rd		
1990-91	UMass	T-3rd		NIT Final Four (4th)	(	
1991-92	UMass	1st	Won	NCAA SWEET 16	17 / 21	
1992-93	UMass	1st	Won	NCAA Rd of 32	14 / 22	
1993-94	UMass	1st	Won	NCAA Rd of 32	8 / 15	
1994-95	UMass	1st	Won	NCAA ELITE 8	7/7	
1995-96	UMass	1st	Won	NCAA FINAL FOUR	₹ 1/1	
2000-01	Memphis	2nd (Nationa	l)	NIT Final Four (3rd)	(	
2001-02	Memphis	1st (Nationa	l)	NIT Champion		
2002-03	Memphis	1st (Nationa	l)	NCAA Rd of 64	19 /	
2003-04	Memphis	T-1st		NCAA Rd of 32	24 /	
2004-05	Memphis	T-6th		NIT Final Four		
2005-06	Memphis	1st	Won	NCAA ELITE 8	4/6	
2006-07	Memphis	1st	Won	NCAA ELITE 8	5/7	
2007-08	Memphis	1st	Won	NCAA RUNNER-UP	<b>2</b> /2	
2008-09	Memphis	1st	Won	NCAA SWEET 16	3/9	
2009-10	Kentucky	1st (East)	Won	NCAA ELITE 8	2/5	
2010-11	Kentucky	2nd (East)	Won	NCAA FINAL FOUR	₹ 11/3	
2011-12	Kentucky	1st		NCAA CHAMPION	1/1	
2012-13	Kentucky	T-2nd		NIT First Rd		
2013-14	Kentucky	T-2nd		NCAA RUNNER-UF	<b>)</b> /2	
2014-15	Kentucky	1st	Won	NCAA FINAL FOUR	₹ 1/3	
2015-16	Kentucky	T-1st	Won	NCAA Rd of 32	10 / 16	
2016-17	Kentucky	1st	Won	NCAA ELITE 8	6/5	
2017-18	Kentucky	T-4th	Won	NCAA SWEET 16	18 / 17	
2018-19	Kentucky	T-2nd		NCAA ELITE 8	7/7	
2019-20	Kentucky		& NCAA	Postseason Canceled	• 8/7	
2020-21	Kentucky	8th				
2021-22	Kentucky	T-2nd		NCAA Rd of 64	7 / 16	
2022-23	Kentucky	3rd		NCAA Rd of 32	RV / RV	
2023-24	Kentucky	T-2nd		NCAA Rd of 64	20 / 19	
2024-25	Arkansas	-		-	-	

2024-25 Arkansas

- 1 NCAA National Championship
- 1 NIT Championship (4 total NIT Final Fours)
- 3 NCAA National Title Games
- 6 Final Fours
- 12 NCAA Elite 8's
- 15 NCAA Sweet 16's • 15 Conference Tournaments Titles Won
- 18 Regular Season Conference Titles Won or Shared
- 23 NCAA Tournament Berths
- 29 Combined NCAA and NIT Berths

- 72.2 winning percentage (57-22) in NCAA Tourney
  78.4 winning percentage (58-16) in Conference Tourneys
  130 Total Postseason Wins (130-42 75.6%) ^ Including Conference Tourneys, NIT and NCAA

	-		,					
CAREER	33 YRS	OVERALL 862-264		A 216-131		CONF. 406-131	H 232-35	A 174-96
UMASS	8 YRS	193-71	86-14		53-15		54-11	
• UM	9 YRS	252-69	153-19	69-28	30-22	117-25	63-8	54-17
• UK	15 YRS	410-122	234-25	92-61	84-36	198-65	115-16	83-49
• ARK	1 YR	7-2	6-0	1-0	0-2	0-0	0-0	0-0

-				
	All-Time On-Court	Divisio	on I Win	<b>Totals</b>
	<ol> <li>Mike Krzyzewski</li> </ol>			1,202
	2. Jim Boeheim			1,116
	3. Roy Williams			903
	4. Bob Knight			902
	5. Dean Smith			879
	6. Jim Calhoun			877
	7. Adolph Rupp			876
	8. Bob Hu ggins			863
	9. JOHN CÁLIPAF	l (activ	e)	862
	10. Rick Pitino (acti	ve)		861
	11. Cliff Ellis			833
	12. Rick Barnes (ac	tive)		814
-	13. Bill Self (active)			813
	14. Eddie Sutton			806
J.				
	ACTIVE BEST ON-	CODT W		C DCT
				o r 61.
e.	NCAA Division I			
4	<ol> <li>Mark Few</li> </ol>			26th yr
	2. JOHN CALIPARI			33rd yr
	3. Bill Self			32nd yr
	<ol><li>Rick Pitlno</li></ol>	861-308	.737	37th yr

1.00	J. DIII J	-11	010 200	.105	JLIIU YI
	4. Rick I	Pitlno	861-308	.737	37th yr
R.	5. Thad	Matta	478-189	.717	20th yr
-	6. Bruce	Pearl	670-265	.717	30th ýr
n	7. Rand	y Bennett	542-217	.714	24th yr
	8. Tom I	ZZO	715-297	.707	30th yr
	9. Chris	Beard	265-111	.705	13th yr
	10. Grant	McCasland	241-101	.703	11th yr

# DID YOU KNOW

UIU YUU KNUW	Bra
Calipari Record in Conference Games:	
Calipari's April Record:	Jo:
Calipari's NCAA Tournament Record:	De
Record in Conference Tournaments:	AN
Calipari's players have earned:	Mic
^ 4 National Players of the Year (3 UK, 1 UMass)	Ter
^ 2 National Freshmen of the Year (1 UK, 1 MEM)	Ма
<ul> <li>12 Conference Players of the Year (6 UK, 3 MEM, 3 UMass)</li> <li>20 Conference Frosh/Newcomers of the Year (12 UK, 6 MEM, 2 UMass)</li> </ul>	Do
^ 25 All-American Honors (14 UK, 8 MEM, 3 UMass)	Da
^ 80 All-Conference Selections (36 UK, 22 MEM, 22 UMass)	_
• Calipari has won an NCAA, single-season record 38 games three times	Ne
in his career Memphis in '08, UK in '12 and UK in 2015. Also, his 35	Arc
wins at UMass in '96 led the NCAA and are a UMass record.	Ju
<ul> <li>Calipari's teams have led the NCAA in wins six times.</li> <li>38 – '08 (MEM) • '12 (UK) • '15 (UK)</li> </ul>	Jai
^ 35 – '10 tied (UK) • '96 (UMass)	KA
^ 33 – '06 tied (Memphis)	Wil
Calipari is the winningest coach in NCAA Division I history for a five-	Tre
year span with 173 victories from 2008-12. • Calipari is the first coach in NCAA Division I history to record five	De
straight 30-win seasons.	An
Calipari is one of only two coaches (Rick Pitino) to lead three different	Da
schools to a Final Four.	_
Calipari is one of only three coaches (John Wooden, Mike Kzryzewski)	Jai
to go to four Final Fours in a five-season span.	Ska
<ul> <li>Calipari has advanced to the Sweet 16 in 12 of the last 18 NCAA Tour- naments played and the Elite Eight 10 times.</li> </ul>	Tyl
Calipari has helped 61 players earn selection in the NBA Draft, includ-	De
ing 43 first-round picks, and has had at least two players selected	Ма
in 18 straight years (since 2007) with 11 times having three players	Ba
drafted including five times with at least four.	Key
<ul> <li>Calipari had seven players make the 2024 NBA All-Star game rosters. The next closest was Duke with two. Also, Calipari had a nation's best</li> </ul>	Sh
22 players on 2024 NBA Playoff rosters (on 13 of the 22 teams).	
<ul> <li>Calipari had seven players on the Olympic rosters in 2024, the most</li> </ul>	Jai
of any coach.	Ha
^ USA: Bam Adebayo, Anthony Davis and Devin Booker	PJ
^ CANADA: Shai Gilgeous-Alexander, Jamal Murray and Trey Lyles	Tyl
<ul> <li>SOUTH SUDAN: Wenyen Gabriel</li> <li>In his career, his players have won each of the six NBA major awards:</li> </ul>	Ke
^ 1 NBA Player of the Year	Tyr
^ 1 NBA Defensive Player of the Year	Im
^ 1 NBA Sixth Man of the Year	Nic
^ 2 NBA Most Improved Players	_
^ 3 NBA Rookies of the Year	lsa
<ul> <li>Calipari had more wins in a 10-year period than any other coach in college basketball history with 327 from 2006-15.</li> </ul>	Bra
Calipari was the fourth-fastest coach to 800 on-court wins, behind	Sh
Adolph Rupp, Roy Williams and Dean Smith.	Ty
Calipari was the eighth-fastest NCAA Division I men's basketball	Ca
coach to reach 400 victories at a single school (516 games at UK)	

- coach to reach 400 victories at a single school (516 games at UK). Calipari's 31 combined regular season and tournament league titles
- trail only Mark Few (41) of Gonzaga for most among active coaches. Calipari's 57 NCAA Tournament wins ties for the most by any active coach.

All-Time Calipa	ari	Draf	t Dicks
61 PLAYERS (43 1st			
\$ - 29 NBA L			
Player (School)		Year	Rd (Overall)
Lou Roe (UMass)		1995	Second (30)
Marcus Camby (UMASS)	\$	1996	First (2)
UMASS		ayers	1 1st Rd • 1 2nd Rd
Dajuan Wagner (MEM)	\$	2002	First (6)
Antonio Burks (MEM) Rodney Carney (MEM)		2004	Second (36) First (16)
Shawne Williams (MEM)		2006 2006	First (16) First (17
DERRICK ROSE (MEM)	Ś	2008	FIRST (1)
Joey Dorsey (MEM)	¥	2008	Second (33)
Chris Douglas-Roberts (MEM)		2008	Second (40)
Tyreke Evans (MEM)	\$	2009	First (4)
Robert Dozier (MEM)		2009	Second (60)
• MEMPHIS	9 PI	ayers	5 1st Rd • 4 2nd R
JOHN WALL (UK)	\$	2010	FIRST (1)
DeMarcus Cousins (UK)	\$	2010	First (5)
Patrick Patterson (UK)	\$	2010	First (14)
Eric Bledsoe (UK)		2010	First (18)
Daniel Orton (UK)		2010	First (29)
Enes Kanter (UK)	\$	2011	First (3)
Brandon Knight (UK)	\$	2011	First (8)
Josh Harrellson (UK)		2011	Second (45)
DeAndre Liggins (UK)	*	2011	Second (53) FIRST (1)
ANTHONY DAVIS (UK) Michael Kidd-Gilchrist (UK)	\$ \$	<b>2012</b> 2012	First (2)
Terrence Jones (UK)	Ş	2012	First (2)
Marquis Teague (UK)		2012	First (10)
Doron Lamb (UK)		2012	Second (42)
Darius Miller (UK)		2012	Second (46
Nerlens Noel (UK)	\$	2013	First (6)
Archie Goodwin (UK)	-	2013	First (29)
Julius Randle (UK)	\$	2014	First (7)
James Young (UK)		2014	First (17)
KARL-ANTHONY TOWNS (UK	)\$	2015	FIRST (1)
Willie Cauley-Stein (UK)	\$	2015	First (6)
Trey Lyles (UK)	\$	2015	First (12)
Devin Booker (UK)	\$	2015	First (13)
Andrew Harrison (UK)		2015	Second (44)
Dakari Johnson (UK)	•	2015	Second (48)
Jamal Murray (UK)	\$	2016	First (7)
Skal Labissière (UK)		2016	First (28)
Tyler Ulis (UK)	ć	2016	Second (34)
De'Aaron Fox (UK) Malik Monk (UK)	\$ \$	2017	First (5) First (11)
Malik Monk (UK) Bam Adebayo (UK)	\$ \$	2017 2017	First (11) First (14)
Kevin Knox (UK)	\$	2017	First (14)
Shai Gilgeous-Alexander (UK)	ş	2018	First (9) First (11)
Jarred Vanderbilt (UK)	Ŷ	2018	Second (41)
Hamidou Diallo (UK)		2018	Second (45)
PJ Washington (UK)	\$	2019	First (12)
Tyler Herro (UK)	\$	2019	First (13)
Keldon Johnson (UK)		2019	First (29
Tyrese Maxey (UK)		2020	First (21)
Immanuel Quickley (UK)		2020	First (25)
Nick Richards (UK)		2020	Second (42)
Isaiah Jackson (UK)		2021	First (22)
Brandon Boston Jr. (UK)		2021	Second (51)
Shaedon Sharpe (UK)	\$	2022	First (7)
TyTy Washington Jr. (UK)		2022	First (29)
Cason Wallace (UK)	\$	2023	First (10)
Chris Livingston (UK)		2023	Second (58)
Reed Sheppard (UK)	\$	2024	First (3)
Rob Dillingham (UK)	\$	2024	First (8)
		2024	Second (47)
Antonio Reeves (UK)  • KENTUCKY	-	ayers	37 1st Rd • 13 2nd R

### **CALIPARI REACHES 800 CAREER VICTORIES**

With Kentucky's overtime win over Mississippi State on Jan. 25, 2022, John Calipar <u>Opponent</u> reached 800 on-court wins. At the time he was one of just 22 coaches, regardless of NCAA level of classification, to reach that barrier. Only 14 coaches have done it with at least 19 seasons at the Division I level. Calipari was the fourth-fastest coach to 800 on-court wins at 1,037 games. Only Adolph

Rupp (972 games), Roy Williams (1.012 games) and Dean Smith (1.029 games) did it faster. Although Calipari is still climbing the charts, he is doing it nearly as fast as anyone else

in NCAA history. When he defeated Mississippi State on Jan. 17, 2024, Calipari became the third-fastest active head coach to 400 wins at a single program, trailing only Bill Self (Kan sas - 484) and Mark Few (Gonzaga - 499). Overall, Calipari needed just 516 games to react 400 wins while at UK to rank the eighth fastest in Division I history.

All-Time Coaching On-Court Wir at the Division I Level (thru 202		Cal	ipari's Milestone On-Cou	rt Wins
<ol> <li>Mike Krzyzewski</li> </ol>	1,202	1	Southern Connecticut	11/26/88
2. Jim Boeheim	1,116	100	Temple	03/11/93
<ol><li>Roy Williams</li></ol>	903	200	at Houston	01/06/01
4. Bob Knight	899	300	at #9 Louisville	02/09/05
5. Dean Smith	879	400	at Tulane	02/20/08
6. Jim Calhoun	877	500	#13 Florida	02/26/11
7. Adolph Rupp	876	600	vs #5 Kansas	11/148/14
8. Bob Huggins	863	700	Illinois-Chicago	11/26/17
9. JOHN CALIPARI (active)	860	800	Mississippi State	01/25/22
Rick Pitino (active)	860			
11. Cliff Ellis	833			
12. Rick Barnes (active)	813			
Bill Self (active)	813			
14. Eddie Sutton	806			

### **PRESIDENT CALIPARI**

University of Arkansas head coach John Calipari will serve as the President of the NABC Board of Directors for the 2024-25 season. Calipari's term as President will run through the 2025 Men's Final Four.

In his role as NABC President, Calipari will provide strategic leadership for the NABC Board of Directors on its advocacy work and initiatives that support the coaching community and the game of basketball.

"John Calipari is one of basketball's most impactful leaders, and he has a passion for addressing issues that impact the sport and the coaching profession," said NABC Executive Director Craig Robinson, "Coach Calipari has long been a vocal advocate for coaches from all levels, and I'm confident our entire NABC membership will benefit from his service ir this role.

Calipari first joined the NABC Board of Directors in 2013, and served as its First Vice President last season (2-23-24).

### FIRST BALLOT HALL OF FAMER

John Calipari joined basketball's fraternity of legends in September of 2015 after being elected to the Naismith Memorial Basketball Hall of Fame on the first ballot. Calipar joined an elite group of basketball players and coaches in the Naismith Hall of Fame, considered to be one of the ultimate honors in the sport.

The Class of 2015 included Calipari, Dick Bevetta, Louie Dampier, Lindsay Gaze, Tom Hein sohn, John Isaacs, Spencer Haywood, Lisa Leslie, Dikembe Mutombo, George Raveling and JoJo White. Calipari was inducted in Springfield, Mass., and nearly 70 of his former players joined him on stage during his acceptance speech.

### COACH CAL IMMORTALIZED AT UMASS, CLARION, CONFERENCE USA

John Calipari's Hall of Fame rise began at **UMass**, and the school honored his program's breakthrough in the 1990s by unveiling a statue of Calipari on the Amherst campus in Sep tember 2021. Calipari was one of four icons synonymous with UMass basketball to earn the honor. Calipari's statue was unveiled next to Marcus Camby, Julius Erving and the late Jack Leaman outside the Mullins Center.

At UMass. Calibari led the Minutemen to a 193-71 on-court record in his eight seasons as head coach from 1989-96. His .731 career winning percentage remains the best in schoo history. Calipari led UMass to five straight NCAA Tournament appearances from 1992 to 1996 after UMass had gone to the NCAAs only once in the first 81 years of the program His Minutemen made the Atlantic 10's first and only Final Four appearance during the 1996 season, during which they went 35-2 overall and spent 10 weeks ranked No. 1 in the nation Following the 1996 season, Calipari was named National Coach of the Year by the National Association of Basketball Coaches. The Sporting News and Naismith.

Clarion honored Calipari by having a statue erected and naming the basketball court in his honor. Tippin Gymnasium's floor was officially renamed the John V. Calipari Court in September 2021 and is better known as "Coach Cal Court." Calipari started his college playing career at UNC Wilmington before transferring to Clarion in 1981, helping the Golder Eagles reach their first NCAA Division II Tournament in program history that year

In the summer of 2022, Calipari was enshrined into the Conference USA Hall of Fame Calipari was honored by the league for his impressive tenure as head men's basketbal coach at the University of Memphis, where he coached from the 2000-09. Calipari led the Tigers to the 2008 NCAA title game, including an NCAA, single-seasonn record 38 wins. As a result, he earned his second Naismith National Coach of the Year honor, becoming only the second coach to earn the honor multiple times since its inception in 1987. Calipari, the 2009 Sports Illustrated National Coach of the Year, led the Tigers to nine straight 20-wir campaigns and nine consecutive postseason appearances, the only Memphis coach to do that. He posted 252 on-court wins - 28.0 wins per season - as the Tigers' head coach, mak ing him the winningest coach in school history. From 2006-08, the Tigers won 104 games making Calipari the winningest head coach in NCAA Division I history in a three-year span

### A WOODEN AWARD LEGEND OF COACHING

On Oct. 3, 2023, it was announced that John Calipari would receive the John R. Wooder Award "Legends of Coaching" honor. On April 12, 2024, the newly named Razorback head basketball coach was on hand for the trophy presentation at the Los Angeles Athletic Club

The "Legends of Coaching" honor recognizes coaches who exemplify Coach Wooden's high standard of coaching success and personal integrity. The award was adopted by the Wooden Award Steering Committee in 1999. The honorees are selected based on charac ter, success on the court, graduation rate of student-athletes in their basketball program coaching philosophy, and identification with the goals of the John R. Wooden Award. He will be presented the honor along with the 2024 Wooden Award winners on April 12, 2024. Chairman of the Wooden Award Steering Committee Sam Lagana said, "Coach John Cali pari has been a significant part of the Wooden Award experience, dating back to his first

20-7 Alabama Alabama-Birmingham (UAB) 15-3 Albany 2-0 Arizona 1-1 Arizona State 2-1 16-9 Arkansas Arkansas-Little Rock 4-0 1-0 Arkansas-Pine Bluff 1-0 Arkansas State 4-0 Auburn 15-6 --Austin Peay 6-1 1-3 0-1 Baylor Bellarmine 1-0 2-0 Belmont Boise Stat 1-0 7-1 Boston Boston College 2-0 5/22 1-0 Bradlev Bucknell 1-0 3-0 Buffalo BYU 1-0 Cal State-Northridge 1-0 Canisius 1-0 **Central Arkansas** 0-0 Central Connecticut State 2-0 Central Florida (UCF) 5-0 Central Michigan 1-0 Charlotte 2-3 Chattanooga 2-0 Christian Brothers 2-0 Cincinnati 6-7 Cleveland State 4-0 Coastal Carolina 1-0 Colorado 1-1 Colorado State 0-1 1-0 Columbia Connecticu 2-5 Coppin State 1-0 1-0 Cornell Dartmouth 1-0 Davidson 1-0 Davton DePaul 4-2 Detroit 1-0 Drexel 2-0 Duke 1-4 13-4 Duquesne 7-0 East Carolina East Tennessee State 4-0 Eastern Kentucky 4-0 Eastern Michigan 2-0 Evansville 0-1 1-0 Fairfield Fairleigh Dickinson 1-0 25-10 Florida ---Florida A&M 1-0 Florida State Florida Tech 0-1 5-0 Fordham Fort Wayne 1-0 Furman George Mason 1-0 George Washington 8-9 2-1 Georaetown 22-4 Georgia Georgia Tech 2-2 Gonzaga 4-2 Grand Canvon 1-0 Hampton 1-0 Hartford 2-0 Harvard 2-0 High Poin Hofstra 1-0 4-1 Holy Cross Houston 17-3 2-0 Howard Illinois 0-1 1-2 Illinois-Chicago (UIC) 1-0 Illinois State Indiana 3-2 0-1 lowa lowa State 2-0 Jackson State Kansas 5-9

at ARK

Overall

1-0

Abilene Christian

### CALIPARI VS. ALL OPPONENTS <u>Opponen</u>t Overall at ARK Kansas State 2-2 Keene State 1-0 Kentucky 2-4 ---La Salle 3-0 Lafayette (Pa.) 1-0 5-0 Lamar LIU-Brooklyn 1-0 Lipscomb 2-0 1-0 Long Beach State 1-0 Louisiana State (LSU) 15-5 Louisiana Tech 1-1 Louisville 19-8 Loyola (Md.) 1-0 Manhattan 2-0 Marist 2-0 Marquette 3-1 Marshall 7-0 Marvland Maryland-Eastern Shore 1-0 1-0 Massachusetts 1-0 Massachusetts-Lowell 2-1 Memphis 1-0 Miami (Fla.) 2-1 1-0 Miami (Ohio) Michigan 2-0 Michigan State 3-2 Middle Tennesse 3-0 Milwaukee 1-0 Mississippi (Ole Miss) 19-5 Mississippi State 20-1 Mississippi Valley State 1-0 Missouri 12-5 Monmouth 2-0 Montana State 1-0 Morehead State 3-0 Mount St. Mary's 2-0 Murray State 1-0 Nevada 1-0 New Hampshire 5-0 New Mexico 1-0 New Mexico State 1-0 New Orleans 1-0 N.IIT 1-0 North Carolina 9-4 UNC-Asheville 2-0 UNC-Greensboro 2-0 UNC-Wilmington 1-1 North Carolina A&T 0-0 North Carolina State 1-0 North Dakota 1-0 North Florida 2-0 North Texas 1-0 Northeastern 3-1 Northern Kentucky 2-0 Northwestern State 1-0 Notre Dame 2-3 Oakland 1-1 Ohio 1-0 Ohio State 1-3 Oklahoma 5-1 Oklahoma State 0-2 Old Dominion Oral Roberts 1-0 Oregon State 1-0 Pacific 1-0 1-0 4-0 Penn 4-4 Penn State Pepperdine 1-0 2-1 Pittsburah Portland 3-0 Princeton Providence 4-1

2-1

1-0

16-2

4-0

1-1

1-0

2-1

11-4

4-3

0-1

1-0

3-0

1-0

Purdue

Radford

Rice

Rider

Rutgers

Samford

Santa Clara

Saint Louis

Saint Peter's

Sam Houston State

Rhode Island

Robert Morris

Richmond

ENTS				
Opponent		Ov	erall	at ARK
Savannah State			-0	-
Seton Hall			1-1	-
Siena			-0	-
South Carolina			6-6	
South Carolina State			-0	-
South Florida (USF)			0-1	-
Southern Southern Cal			-0	-
Southern Cal			2-0	-
SMU South Connecticut			7-0 -0	
South connecticut Southeastern Louisia	ana		-0  -0	-
Southern Illinois	4110		-0	-
Southern Miss			5-4	-
Southwest Texas St.			-0	-
St. Bonaventure			7-1	-
St. John's		1	-0	-
Saint Joseph's		10	6-5	-
Saint Mary's College		1	-0	-
Saint Peter's			-0	-
Stanford			3-2	-
Stephen F. Austin			-0	-
Stonehill			-0	-
Stony Brook			-0	-
Syracuse TCU			3-2 7-1	-
Temple			7-1 3-11	
Tennessee			2-16	
Tennessee-Martin			i-10	-
Tennessee State			-0	-
Tennessee Tech			-0	-
Texas			-2	
Texas-Arlington			-0	-
Texas-El Paso (UTEP)			i-0	-
Texas-San Antonio			-0	1-0
Texas A&M			2-5	
Texas A&M-Commerc	е		-0	-
Texas Tech			-0	-
Towson			-0	-
<b>Troy</b> Tulane			<b>-0</b> 5-0	1-0
Tulane Tulsa			5-0 1-1	
UCLA			1-1 1-5	
Utah			2-2	-
Utah Valley			2-0	-
Valparaiso			-0	-
Vanderbilt			7-6	
Vermont			1-0	-
Villanova			2-0	-
Virginia			)-1	-
VMI			-0	-
Virginia Tech			1-0	-
Wake Forest			2-1	-
Washington West Virginia			-0	-
West Virginia Western Kentucky			3-7 1-0	
Wichita State			2-0	-
Winthrop			. 0 1-0	-
Wisconsin			1-1	-
Wofford			2-0	-
Wright State			-0	-
Xavier			2-2	-
Yale			2-0	-
Totals		862	-26	4 7-2
CAL AT S		: A	R	NAS
	TOTAL	MASS	UM -	UK ARK
Coleman Coliseum	5-5	0-0	1-0	4-5 0-0
Bud Walton Arena	8-5	0-0	1-1	7-4 (0-0)
Neville Arena ^ O'Connoll Contor	4-6	0-0	0-0	4-6 0-0
O'Connell Center Stegman Colilseum	10-5 7-4	0-0 0-0	0-0 0-0	10-5 0-0 7-4 0-0
Rupp Arena	0-1	0-0 0-1		248-26) 0-0
Maravich Center	6-4	0-0	0-0	6-4 0-0
Black Pavilion #	3-1	0-0	0-0	3-1 0-0
Humphrey Coliseum Mizzou Arona *	9-0	0-0	0-0	9-0 0-0
Mizzou Arena * Lloyd Noble Center	4-2 1-1	0-0 1-1	0-0 0-0	4-2 0-0 0-0 0-0
Colonial Life Arena	5-6	0-0	0-0 0-0	5-6 0-0
Thompson-Boling Arena	9-9	0-0	1-2	8-7 0-0
Moody Center	0-0	0-0	0-0	0-0 0-0
Reed Arena Momorial Cym	6-3	0-0	0-0	6-3 0-0
Memorial Gym	<u>13-2</u> 90-54	<u>0-0</u> 1-2	0-0 3-3	<u>13-2 0-0</u> 86-49 0-0
		· -		

Neville Arena ^	4-6	0-0	0-0	4-6	0-0
O'Connell Center	10-5	0-0	0-0	10-5	0-0
Stegman Colilseum	7-4	0-0	0-0	7-4	0-0
Rupp Arena	0-1	0-1	0-0	(248-26)	0-0
Maravich Center	6-4	0-0	0-0	6-4	0-0
Black Pavilion #	3-1	0-0	0-0	3-1	0-0
Humphrey Coliseum	9-0	0-0	0-0	9-0	0-0
Mizzou Arena *	4-2	0-0	0-0	4-2	0-0
Lloyd Noble Center	1-1	1-1	0-0	0-0	0-0
Colonial Life Arena	5-6	0-0	0-0	5-6	0-0
Thompson-Boling Arena	9-9	0-0	1-2	8-7	0-0
Moody Center	0-0	0-0	0-0	0-0	0-0
Reed Arena	6-3	0-0	0-0	6-3	0-0
Memorial Gym	13-2	0-0	0-0	13-2	0-0
	90-54	1-2	3-3	86-49	0-0
	TOT	MASS	UM	UK	ARK
^ AUB Beard-Eaves-Memorial	1-0	0-0	0-0	1-0	0-0
# OM Tad Smith Coliseum	3-2	0-0	H	2-1	0-0
* MIZ Hearnes Center	0-1	0-0	0-0	0-1	-

head coaching assignment at UMass. He has supported the Award and stood with his candidates and winners every step of the way. Coach Wooden had an appreciation for Coach Cal that carried through the years and Coach Calipari has demonstrated great reverence for Coach Wooden as both shared a 'players first' mentality, with emphasis on care for the student-athlete and in the value of competitive greatness. John Calipari is a wonderful addition to the fraternity of Wooden Award 'Legends of Coaching' recipients.'

Calipari's on-court success is well publicized and culminted with the highest honor in the sport by being inducted into the Naismith Hall of Fame. Off the court, Coach Calipari's impact has been felt in his community and abroad. In 2012, he founded the John Calipari Foundation which has partnered with many organizations, including: Samaritan's Feet, 4 Paws for Ability, One Parent Scholar House and Team Focus. He has partnered with the American Red Cross to raise millions of dollars to help people affected by disasters such as the 2010 Haitian earthquake, 2012 Superstorm Sandy, and the 2022 flooding in Eastern Kentucky. He helped spearhead the creation of the John McLendon Minority Leadership Initiative, a national coach-driven initiative to provide minorities with a jump-start to their careers.

### **CALIPARI RECEIVES JEFFERSON AWARD**

John Calipari received the Jefferson Award for Outstanding Public Service in Sports by Multiplying Good on Nov. 2, 2022. For more than 50 years, Multiplying Good has honored those who put others first. Those receiving the Jefferson Award are empowered to do more, while their stories of extraordinary public service inspire others to action. It is an award that underscores impact.

Founded over 50 years ago by Jackie Kennedy Onassis, Sen. Bob Taft Jr., and Sam Beard, Multiplying Good is the world's most foremost and highly celebrated organization focused on and honoring public service.

Other recipients of the Jefferson Award include Arthur Ashe, Tom Brokaw, Larry Fitzgerald, Betty Ford, John Glenn, Bob Hope, Steve Jobs, Shaquille O'Neal, General Colin Powell, John D. Rockefeller and Oprah Winfrey. Calipari is the first men's college basketball coach to receive the honor

### **CALIPARI NAMED SPORTING NEWS' COACH OF THE DECADE**

Underscored by more victories than any other coach or program, more Final Four appearances, a record number of NBA Draft picks and the 2012 national championship, John Calipari was named the College Basketball Coach of the Decade by Sporting News in January 2020. In a piece penned by national writer Mike DeCourcy, Sporting News credited Calipari for changing the college basketball landscape. Detailing Calipari's success - what DeCourcy described as a "college basketball revolution" - DeCourcy wrote that "no one defined the 2010s in the same way as Calipari ... nor achieved the same degree of consistent success.'

### **CALIPARI UNRIVALED IN CONFERENCE**

John Calipari has won a combined 16 league regular-season championships in his career (including six Southeastern Conference titles). That is seven more than the next-closest coach in the SEC (Bruce Pearl has nine). Calipari has won a combined 15 conference tournament titles in his career (six in the SEC), 10 more than his closest competitor (Nate Oats with five). Calipari has tallied a 406-131 (75.6%) all-time record within conference play as a head coach and owns a 198-65 (75.3%) record since joining the SEC.

Although he's been publicly outspoken against conference tournaments - only because he doesn't favor playing three or more games on consecutive days to win the tournament - his teams have gotten up for them. Calipari's teams at UMass, Memphis and Kentucky have been to 19 conference championship games in his career, winning a remarkable 15 of them. Calipari is 58-16 (78.4%) all-time in conference tournaments, including 24-8 (75.0%) in the SEC. Calipari ranks third in SEC Tournament wins all-time.

### THERE'S NO PLACE LIKE HOME

John Calipari-coached teams have posted an all-time record of 473-58 (88.7%) record at home.

Calipari's best home winning streak came when he began his career at UK with a 54-game home win streak at Rupp Arena. He additionally had a 42-game home win streak at UK (2014-17).

He has gone undefeated at home 10 times overall – adding seven times with just one loss – while going undefeated at home in league play 14 times.

### LIFE AWAY FROM HOME ISN'T SO BAD EITHER

As good as John Calipari's team's have been at home, they're pretty good in hostile environments on the road. His teams are 215-131 (62.1%) overall on the road. However, dating back to the 2005-06 season, Calipari has recorded a 131-65 (66.8%) record on the road. At neutral-site venues, his teams are 167-73 (69.6%) including six seasons with at least 10 neutral-site wins.

### CALIPARI IN ELITE COMPANY WITH CONFERENCE CHAMPIONSHIPS

When Kentucky clinched a share of the 2017 Southeastern Conference championship, John Calipari became the first NCAA Division I coach to lead three different programs (UMass, Memphis, Kentucky) to five on-court regular-season league titles three different times. ^ UMass won five Atlantic 10 titles (1992, '93, '94, '95 and '96).

- ^ Memphis claimed five Conference USA crowns (2004, '06, '07, '08 and '09).
- ^ Kentucky captured the SEC Championship six times (2010, '12, '15, '16, '17 and '20).

Perhaps more impressive is that Calipari has 31 combined regular-season and tournament championships. That trails only Mark Few of Gonzaga (41 titles) and Kentucky's Adolph Rupp (41) for the most combined championships. Bill Self (Kansas) also has 31 combined titles.

### CALIPARI AT No. 1

John Calipari is one of just two coaches (Frank McGuire) to lead three programs to a No. 1 ranking in the Associated Press Top 25. Calipari has led 10 of his teams to a No. 1 AP ranking.

- ^ His teams are 110-13 (89.4%) as when ranked #1 by AP #1, including 69-8 at UK, 32-4 at UMass and 9-1 at Memphis
- ^ His 110 victories are the most among active coaches with victories at No. 1
- ^ Has coached 123 career games as #1, 4th-most in NCAA history, trailing Mike Krzyzewski (255), John Wooden (228) and Adolph Rupp (127) ^ Among coaches who have owned a #1 ranking in at least 119 games, Calipari's winning percentage of 89.4% trails only Wooden (95.2%)
- ^ Calipari is 6-5 all-time when playing an AP #1 team

### DREAM MAKER

As someone who prides himself on helping young men reach their dreams, John Calipari has helped 61 players earn selection in the NBA Draft during his college coaching career, more than any other coach.

- ^ Four No. 1 overall picks (Derrick Rose, John Wall, Anthony Davis and Karl-Anthony Towns) from 2008-16. No other coach had more than 3 ^ In 2010, five of his players were selected in the first round for the first time in NBA history
- ^ His six players in both the 2012 and 2015 NBA drafts are the most in the two-round era
- ^ Churned out 43 first-rounders and 29 lottery picks
- ^ While at Kentucky, 58 of his 73 full-time scholarship players (79.5 success rate) who finished their college careers under Calipari (did not transfer or leave the program early) were either drafted or made an NBA roster This does not include the late Terrence Clarke. ^ Only coach to produce the top two picks in the same draft (2012, Anthony Davis and Michael Kidd-Gilchrist)
- ^ Produced 20 top-10 picks including at least one in 12 straight drafts from 2008-19, the only school to do so during that time period ^ He is the only coach in history to have a former player win each of the following NBA awards: Player of the Year, Rookie of the Year,

Sixth Man of the Year, Most Improved Player of the Year and Clutch Player of the Year ^ Eleven of his former players have combined ot earn 39 NBA All-Star honors, 10 have been tabbed All-NBA (19 times), three were named

NBA Rookie of the Year, and 19 players have made the NBA All-Rookie teams. Rose was named NBA MVP in 2011 and Davis won NBA All-Star MVP honors in 2017.

### CHANGING FAMILIES LIVES

John Calipari hasn't just signed the best talent in the country; he's been the best at developing that talent, making those players better prepared than anyone else and getting them ready for all things at the next level. The proof is in the numbers.

Entering the 2024-25 NBA season, Calipari's NBA pros have amassed almost \$4 billion in career NBA contracts, which doesn't include endorsement deals and players on overseas contracts. His former players that were on NBA rosters made nearly \$2.3 billion in their career while players on currrent NBA rosters are signed to make \$1.9 billion under current contracts. For the 2024-25 NBA season alone, Cal's players are set to earn over \$475 million.

### **#LaFamilia NBA Awards**

NBA PLAYER OF THE YEAR Derrick Ros

### NBA ROOKIE OF THE YEAR

2009 Derrick Rose 2010 Tyreke Evans

2016 Karl-Anthony Towns

NBA DEFENSIVE PLAYER OF THE YEAR 2007 Marcus Camby

NBA MOST IMPROVED PLAYER 2021 Julius Randle

2024 Tyrese Maxey

NBA SIXTH MAN OF THE YEAR 2022 Tyler Herro

NBA CLUTCH PLAYER OF THE YEAR 2023 De'Aaron Fox

### NBA CARES COMMUNITY ASSIST AWARD

Devin Booke 2021 2017 DeMarcus Cousins (offseason) 2016 John Wall

NBA SOCIAL JUSTICE CHAMPION

2024 Karl-Anthony Towns

NBA SPORTSMANSHIP AWARD 2024 Tyrese Maxey

NBA CHAMPION 2020 Anthony Davis 2023 Jamal Murrav

### ALI-NRA TFAM

- Derrick Rose (1st) 2011
- Derrick Rose (1st) 2012 2015
- Anthony Davis (1st) DeMarcus Cousins (2nd) 2016 DeMarcus Cousins (2nd)
- 2017 Anthony Davis (1st) John Wall (3rd)
- 2018 Anthony Davis (1st)
- Karl-Anthony Towns (3rd) 2020 Anthony Davis (1st)
- 2021 Julius Randle (2nd) 2022 Devin Booker (1st)
- Karl-Anthony Towns (3rd) 2023 Shai Gilgeous-Alexander (1st) De'Aaron Fox (3rd)
- Julius Randle (3rd) 2024 Shai Gilgeous-Alexander (1st) Anthony Daivs (2nd) Devin Booker (3rd)

### ALL-NBA ROOKIE TEAM

- Marcus Camby (1st) 1997 2010 Tvreke Evans (1st)
- Derrick Rose (1st) 2011 DeMarcus Cousins (1st) John Wall (1st)
- Eric Bledsoe (2nd) 2012 Brandon Knight (1st) 2012
- 2013 Anthony Davis (1st) Michael Kidd-Gilchrist (2nd)
- Nerlens Noel (1st) 2015 Karl-Anthony Towns (1st) 2016 Devin Booker (1st)
- Willie Cauley-Stein (2nd) 2017 Jamal Murray (2nd)
- 2019 Shai Gilgeous-Alexander (2nd) Tyler Herro (2nd) 2020
- PJ Washington (2nd) 2021 Immanuel Quickley (2nd)
- 2024 Cason Wallace (2nd)

JOHN CALIPARI

- 2008 Marcus Camby (1st) 2015 Anthony Davis (2nd) John Wall (2nd) 2017 Anthony Davis (2nd) 2018 Anthony Davis (1st) 2019 Eric Bledsoe (1st) 2020 Anthony Davis (1st) Eric Bledsoe (2nd) Bam Adebayo (2nd) 2021 Bam Adebayo (2nd) Bam Adebayo (2nd) 2022 Bam Adebayo (2nd) 2023
- Anthony Davis (1st) Bam Adebayo (1st) 2024

### NBA ALL-STAR TEAM

2010 Derrick Rose 2011 Derrick Rose

ALL-NBA DEFENSIVE TEAM

2005 Marcus Camby (2nd) 2006 Marcus Camby (2nd)

2007 Marcus Camby (1st)

- 2012 Derrick Rose
- 2014 Anthony Davis
- John Wall 2015 DeMarcus Cousins
- Anthony Davis John Wall 2016 DeMarcus Cousins
- Anthony Davis John Wall
- 2017 DeMarcus Cousins Anthony Davis
- John Wall DeMarcus Cousins 2018 Anthony Davis Karl-Anthony Towns
- John Wall Anthony Davis 2019 Karl-Anthony Towns
- Bam Adebayo 2020 Devin Booker Anthony Davis
- Devin Booker 2021 Anthony Davis
- Julius Randle 2022 Devin Booker
- Karl-Anthony Towns 2023 Bam Adebavo
- De'Aaron Fox Shai Gilgeous-Alexander Julius Randle
- Bam Adebayo 2024 Devin Booker Anthony Davis Shai Gilgeous-Alexander Tyrese Maxey Julius Randle Karl-Anthony Towns

### ALL-STAR GAME MVP

2017 Anthony Davis

### RISING STARS CHALLENGE MVP

SLAM DUNK CONTEST WINNER

2010 Tyreke Evans 2011 John Wall 2017 Jamal Murray

2014 John Wall

2019 Hamidou Diallo

**3-POINT CONTEST WINNER** 

2018 Devin Booker 2022 Karl-Anthony Towns

SKILLS CHALLENGE WINNER

2016 Karl-Antony Towns

2009 Derrick Rose

2020 Bam Adebavo

### CALIPARI VS RANKED OPPONENTS (AP RANKING)

TOTALS Overall:         Overall:         Totals Profiles         Anapy Profiles         21-37 Profiles         Neutral:         53-45 Profiles         Totals Profiles           Verall:         P-27 Profiles         Profiles         Profiles <th><b>UA</b></th> <th>IFANI VƏ</th> <th>NANNED</th> <th>UT T UNL</th> <th>119 (Ar II</th> <th>ANNINU/</th> <th></th>	<b>UA</b>	IFANI VƏ	NANNED	UT T UNL	119 (Ar II	ANNINU/	
··LM. W.         Overall: 20-33 (747)         Home: (747)         0-7         Away: Away: (747)         3/2 (747)         Neutral: Neutral: (747)         0-7           Ys. #1         Overal: (747)         0-7         Mass: (747)         0-7         Neutral: (747)         0-7         Away: (747)         3/2 (747)         Neutral: (747)         0-7         Away: (747)         3/2 (747)         Neutral: (747)         0-7         Away: (747)         3/2 (747)         Neutral: (747)         0-7         Away: (747)         3/2 (747)         Neutral: (747)         0-7         Neutral: (747)         0-7         Away: (747)         3/2 (747)         Neutral: (747)         0-7         Away: (747)         0-7	TOTALS						TOTALS
- ARK         Overall:         0-1         Home:         0-0         Away:         0-0         Neutral:         0-1         ARK           Vs. H1         Overall:         0-0 <th>- UM</th> <th>Overall: 20-33</th> <th>Home: 1</th> <th>0-6 Away:</th> <th>3-12 Net</th> <th>itral: 7-15</th> <th>- UM</th>	- UM	Overall: 20-33	Home: 1	0-6 Away:	3-12 Net	itral: 7-15	- UM
Anome         10         10         00							
Amaric         0-00         <	Vs. #1			-0 UM: 0-2			As #1
VS. #2         Overall: F-6         UHAss: C-1         UK: C-1         UK: C-1         A #2           Mapp:         D-2         0-0         0-1         0-0		Away: 0-1	0	-0 0-0	0-1	0-0	
Auery         0-2         0-0         0-7         0-0         Ans.         0-0 </td <th>Vs. #2</th> <td></td> <td></td> <td></td> <td></td> <td></td> <td>As #2</td>	Vs. #2						As #2
Vs. #3         Overall: 3-3         UMass: 1-1         UM: 1-0         UK: 1-2         ARK: 0-0         As #3           Amag:         0-0							
Home:         H         0-0         0-0         H         0-0         0-0         H         0-0         0-0         H         0-0	Ve #3	Neutral: 1-2					Ac #3
Neutral:         22         H         FO         OI         OI <t< td=""><th>13. <del>H</del>J</th><td>Home: 1-1</td><td>0</td><td>-0 0-0</td><td>1-1</td><td>0-0</td><td><b>Π3 Π3</b></td></t<>	13. <del>H</del> J	Home: 1-1	0	-0 0-0	1-1	0-0	<b>Π3 Π3</b>
Home:         Index         Index <th< td=""><th>И. ДА</th><td>Neutral: 2-2</td><td>1</td><td>-1 1-0</td><td>0-1</td><td>0-0</td><td>1. 114</td></th<>	И. ДА	Neutral: 2-2	1	-1 1-0	0-1	0-0	1. 114
Neutral:         1-0         0-2         0-0         0-2         0-0         As #5           Home:         2-0         0-0         2-0         0-0         2-0         0-0           Neutral:         3-4         0-0         0-0         2-0         0-0         0-0           Neutral:         3-4         0-0         0-1         2-2         UK: 3-2         ARK: 0-0         As #6           Home:         1-0         0-0         1-1         UK: 4-4         ARK: 0-0         As #7           Mome:         1-0         0-0         1-0         0-0	VS. #4	Home: 1-0	0	-0 0-0	1-0	0-0	AS #4
Home         2-1         0-0         0-0         0-0         0-0         0-0           Neutral:         3-4         0-0         0-3         3-1         0-0         0-0           VS.         #6         Overall:         5-6         UMass:         0-2         UK:         2-2         UK:         3-2         0-0         As #6           Home         3-1         0-0         1-1         UK:         4-4         ARK:         0-0         As #7           Neutral:         2-3         0-0         1-0         1-1         UK:         4-4         ARK:         0-0         As #7           Neutral:         1-3         0-0         1-0         0-0         2-0         2-0         0-0         2-0         0-0         2-0         0-0         2-0         0-0         2-0         0-0         0-0         2-0         0-0         0-0         2-0         0-0         0-0         2-0         0-0 <th></th> <td>Neutral: 1-3</td> <td>1-</td> <td>-0 0-1</td> <td></td> <td></td> <td></td>		Neutral: 1-3	1-	-0 0-1			
Amage:         2-0         0-0         0-3         3-4         0-0         0-3         3-4         0-0         As         #16           Vs. #6         Overall: 5-6         UMass: 0-2         UK: 2-2         UK: 3-2         ARK: 0-0         As         #16           Mange:         0-1         0-0         0-1         0-0         0-0         As         #16           Mange:         0-1         0-0         0-0         0-0         0-0         As         #16           Mange:         0-1         0-0         0-0         0-0         0-0         As         #16           Mange:         0-1         0-0         0-0         0-0         0-0         As         #17           Vs. #8         Overall: 5-7         UMass:         0-0         0-1         0         0-0         0-0         As         #18           Vs. #10         UMass:         0-0	Vs. #5						As #5
Vs. #6       Overall: 5-6       UMass: 0-2       UK: 2-2       UK: 3-2       ARK: 0-0       As #6         Awar       0-0       0-1       0-0		Away: 2-0	0	-0 0-0	2-0	0-0	
Away:         Otherall:         Otherall: <thotherall:< th=""> <thotherall:< th=""> <thother< td=""><th>Vs. #6</th><td>Overall: 5-6</td><td>UMass: 0</td><td>-2 UM: 2-2</td><td>UK: 3-2</td><td>ARK: 0-0</td><td>As #6</td></thother<></thotherall:<></thotherall:<>	Vs. #6	Overall: 5-6	UMass: 0	-2 UM: 2-2	UK: 3-2	ARK: 0-0	As #6
Vs. #7       Overall: 5-6 Home: 1-3 Meetral: 3-3       UMass: 0-1 0       UMass: 0-		Away: 0-1	0	-0 0-1	0-0	0-0	
Amap:         I - 3         0 - 0         0 - 1         3 - 0 - 0         0 - 0         1 - 0         US:         With a - 1         A - 0	Vs. #7	Overall: 5-6	UMass: 0	)-1 UM: 1-1	UK: 4-4	ARK: 0-0	As #7
Neutral:         33         01         01         31         00           VS. #8         Overall: 6-9         UMass: 2-0         UM: 1-0         UK: 4-1         ARK: 0-0         As #8           World:         2-2         00         0-0         0-0         2-1         Ark: 0-0         As #9           Vs. #9         Overall: 6-9         UMass: 0-0         UM: 2-3         UK: 4-6         ARK: 0-0         As #9           Nume:         F2         0-0         H         0-0         0-0         Col         Ark: 0-0         As #10           Vs. #10         Overall: 7-2         UMass: 2-0         UM: 1-4         UK: 1-2         ARK: 0-0         As #11           Mome:         2-0         H0         0-0         0-0         0-0         0-0           Vs. #10         Overall: 7-8         UMass: 1-2         UM: 1-4         UK: 2-2         ARK: 0-0         As #11           Mome:         2-0         H0         0-1         1-0         0-0         0-0         0-0           Vs. #11         Overall: 5-3         UMass: 1-1         UM: 0-3         UK: 6-1         ARK: 0-0         As #12           Mome:         2-0         H0         0-1         0-0 <th< td=""><th></th><td>Home: 1-0 Away: 1-3</td><td>0</td><td>-0 0-0</td><td></td><td>0-0</td><td></td></th<>		Home: 1-0 Away: 1-3	0	-0 0-0		0-0	
Home:         400 Neutral:         100 22         100 00         200 24         000 04         230 04         000 04         241 04         000 04         0	Vc #8	Neutral: 3-3					As #8
Neutral:         22         00         00         21         01           Vs. #9         Overall:         69         UMass:         00         UK:         46         ARK:         00           Neutral:         46         00         H         01         00         H         00           Neutral:         46         00         H         01         01         01         01           Neutral:         00         00         00         00         00         00         00         00           Vs. #10         Overall:         48         UMass:         12         H         00         02         00	10. 110	Home: 4-0	1-	0 1-0	2-0	0-0	
Home         H         00         00         H         00         A         S         H         00         A         S         H         00         00         00         00         00         00         00         A         S         H         00         00         00         00         A         S         H         00	Vo #0	Neutral: 2-2	0	-0 0-0	2-1	0-1	Ac #0
Neutral:         4-6         0-0         1-2         3-4         0-0           Vs. #10         Overall: 4-2         UMass: 2-0         UM: 1-0         UK: 1-2         ARK: 0-0         As #10           Awar:         1-2         1-0         0-0         0-2         0-0         0-0           Mear:         0-3         0-2         0-1         1-2         0-0         0-0           Maray:         0-3         0-2         0-1         1-0         0-0         0-0           Maray:         0-3         0-0	VS. #9	Home: 1-1	0	-0 0-0	1-1	0-0	AS #9
Home:       3-0       HO       HO       HO       HO       PO       O-0       O-0 <tho-0< th=""> <tho-0< th=""> <tho-0< td="" th<=""><th></th><td>Neutral: 4-6</td><td>0</td><td>-0 1-2</td><td>3-4</td><td>0-0</td><td></td></tho-0<></tho-0<></tho-0<>		Neutral: 4-6	0	-0 1-2	3-4	0-0	
Away:       12       10       0-0       0-0       0-0       0-0         Vs. #11       Overall: 4-8       UMass: 1-2       UM: 1-4       UK: 2-2       ARK: 0-0       As #11         Home:       2-4       0-0       1-2       1-2       0-0       0-0       0-0         Neutral:       2-1       0-0	Vs. #10						As #10
Vs. #11       Overall: 4-8       UMass: 1-2       UM: 1-4       UK: 2-2       ARK: 0-0       As #11 $home: 2-4$ $0-0$ $1-2$ $1-2$ $0-0$		Away: 1-2	1-	-0 0-0	0-2	0-0	
Away:         0-3         0-2         0-1         0-0         0-0         0           Neutral:         2-1         1-0         0-1         1-0         0-0<	Vs. #11	Overall: 4-8	UMass: 1	-2 UM: 1-4	UK: 2-2	ARK: 0-0	As #11
Vs. #12       Overall: 5-0       UMass: 1-0       UM: 0-0       UK: 4-0       ARK: 0-0       As #12 $Home:$ 20       1-0       0-0 <td< td=""><th></th><td>Away: 0-3</td><td>0</td><td>-2 0-1</td><td>0-0</td><td>0-0</td><td></td></td<>		Away: 0-3	0	-2 0-1	0-0	0-0	
Home:         20         10         0.00         10         00 <t< td=""><th>Vs. #12</th><td>Overall: 5-0</td><td>UMass: 1</td><td>-0 UM: 0-0</td><td>UK: 4-0</td><td>ARK: 0-0</td><td>As #12</td></t<>	Vs. #12	Overall: 5-0	UMass: 1	-0 UM: 0-0	UK: 4-0	ARK: 0-0	As #12
Vs. #13       Overall: 8-4 Home:       UMass: 1-1 0       UM: 0-3 0       UK: 7-0 30       ARK: 0-0 0       As #13         Numar:       1- Neutral:       0- 2       0- 0       0-		Away: 0-0	0	-0 0-0	0-0	0-0	
Home:         3-1         Home:         3-1         Home:         3-0         Home:         1-0         Home:         1-0 <th< td=""><th>Vs #13</th><td></td><td></td><td></td><td></td><td></td><td>4. #19</td></th<>	Vs #13						4. #19
Neutral:         1-0         0-2         3-0         0-0           Vs. #14         Overall:         3-6         UMass:         1-3         UM:         0-1         UK:         2-2         ARK:         0-0           Mame:         1-3         0-2         0-1         1-0         0-0	13. 110	Home: 3-1	0	-1 0-0	3-0	0-0	AS #13
Home:         0-0 </td <th>Vo #14</th> <td>Neutral: 4-2</td> <td>1-</td> <td>-0 0-2</td> <td>3-0</td> <td>0-0</td> <td></td>	Vo #14	Neutral: 4-2	1-	-0 0-2	3-0	0-0	
Neutral:         2/3         1/1         0/0         1/2         0/0           Vs. #15         Overall:         C4         UMass:         0-0         UM         2/2         UK:         2/2         ARX:         0-0         ARX:         0-0         0-0         1-1         0-0	vs. #14	Home: 0-0	0	-0 0-0	0-0	0-0	As #14
Home:         1-2         0-0         0-1         1-1         0-0         As #13           Neutral:         2-1         0-0         1-0         1-0         0-0 <t< td=""><th></th><td>Neutral: 2-3</td><td>1</td><td>-1 0-0</td><td>1-2</td><td>0-0</td><td></td></t<>		Neutral: 2-3	1	-1 0-0	1-2	0-0	
Neutral:         2-1         0-0         1-0         1-1         0-0           Vs. #16         Overall: 5-3         UMass: 0-1         UM: 1-0         UK: 42         ARK: 0-0         As #16           May:         2-1         0-0         0-0         2-1         0-0           Neutral:         2-2         0-1         1-0         UK: 3-1         ARK: 0-0         As #17           Nume:         1-0         0-0         0-0         1-0         0-0         0-0         As #17           Mome:         1-0         0-0         0-0         1-0         0-0         0-0         As #18           Mare:         1-0         0-0         0-0         1-0         0-0	Vs. #15	Home: 1-2	0	-0 0-1	1-1	0-0	As #15
Home:         1-0         0-0         0-0         1-0         0-0         Amay:         2-1         0-0         0-0         2-1         0-0         Amay:         2-1         0-0         0-0         2-1         0-0         0-0         1-1         0-0         1-1         0-0         1-1         0-0         0-0         0-0         0-0         0-0         1-1         0-0         0-0         0-0         1-1         0-0         0-0         0-0         1-1         0-0         0-0         0-0         1-1         0-0         0-0         0-0         0-0         1-1         0-0         0		Neutral: 2-1	0	-0 1-0	1-1		
$\begin{array}{c ccccccccccccccccccccccccccccccccccc$	Vs. #16						As #16
Vs. #17       Overall: 4-1 Home: 1-0 Neutral: 2-0       UMass: 0-0 0-0       UM: 1-0 0-0       UM: 3-1 0-0       ARX: 0-0 0-0       As #17         As #17 $0 - 0$		Away: 2-1	0	-0 0-0	2-1	0-0	
Amage         1-1         0-0         0-0         1-1         0-0         0-0         1-1         0-0         0-0         1-1         0-0 </td <th>Vs. #17</th> <td>Overall: 4-1</td> <td>UMass: O</td> <td>-0 UM: 1-0</td> <td>UK: 3-1</td> <td>ARK: 0-0</td> <td>As #17</td>	Vs. #17	Overall: 4-1	UMass: O	-0 UM: 1-0	UK: 3-1	ARK: 0-0	As #17
Vs. #18       Overall: 3-4 Home: 1-0 Away: 2-3       UMass: 0-0 0-0       UM: 0-0 0-0       UM: 3-4 1-0       ARK: 0-0 0-0       As #18         Nume: 1-0 Neutral: 0-1       0-0<		Away: 1-1	0	-0 0-0	1-1	0-0	
Home:         1-0         0-0         0-0         1-0         0-0           Awar:         2.3         0-0         0-0         2.3         0-0           Neutral:         0-1         0-0         0-0         0-1         0-0           Neutral:         0-1         0-0         0-0         0-0         0-0         0-0         0-0           Neutral:         1-1         0-0	Vs. #18	Overall: 3-4	UMass: 0	-0 UM: 0-0	UK: 3-4	ARK: 0-0	As #18
Neutral:         0-1         0-0         0-1         0-0         0-1         0-0           Ys. #19         Overall: 5-4         UMass: 1-0         UM: 1-2         UK: 3-2         ARK: 0-0         As #19           Home:         0-1         0-0         0-0         0-1         0-0		Away: 2-3	0	-0 0-0	2-3	0-0	
Home:         0-1         0-0         0-1         0-0         0-1         0-0         0-1         N.S. #7           Neutral:         4-1         1-0         1-1         20         0-0 <td< td=""><th>Vs. #19</th><td>Neutral: 0-1</td><td></td><td></td><td>0-1</td><td></td><td>Ac #10</td></td<>	Vs. #19	Neutral: 0-1			0-1		Ac #10
Neutral:         4-1         1-0         1-1         2-0         0-0           Home:         0-0         0-		Home: 0-1	0	-0 0-0	0-1	0-0	AS #19
Home:         O-O         As         #21           Vs. #21         Overall: 6-3         UMass: 0-O         UM: 1-2         UK: 5-1         ARK: 0-O         As #22         O-O         O-O         O-O         O-O         O-O         O-O         As         #22         O-O	Vo #90	Neutral: 4-1	1-	-0 1-1	2-0	0-0	
Neutral:         22         00         11         11         0-0           Vs. #21         Overall: 7-3         UMass: 3-0         UM: 0-2         UK: 41         ARK: 0-0         As #21           Mam:         1-3         1-0         0-2         0-1         0-0         0-0           May:         1-3         1-0         0-2         0-1         0-0         0-0           Vs. #22         Overall: 6-3         UMass: 0-0         UM: 1-2         UK: 5-1         ARK: 0-0         As #22           Vs. #22         Overall: 6-3         UMass: 0-0         UM: 1-2         UK: 5-1         ARK: 0-0         As #22           Maw:         1-0         0-0         1-1         2-0         0-0         0-0         As #22           Mawa:         1-0         0-0         UM: 1-2         UK: 5-1         ARK: 0-0         As #23           Away:         1-0         0-0         0-0         0-0         0-0         0-0         As #23           Away:         1-0         0-0         0-0         0-0         0-0         As #24           Mawa:         0-1         0-0         0-0         0-0         0-0         As #24           Away:         0-1 <th>vs. #20</th> <td>Home: 0-0</td> <td>0</td> <td>-0 0-0</td> <td>0-0</td> <td>0-0</td> <td>As #20</td>	vs. #20	Home: 0-0	0	-0 0-0	0-0	0-0	As #20
Home:         3-0         0-0         0-0         3-0         0-0         0-0         3-0         0-0         0-0         As #21           Maray:         1-3         1-0         0-2         0-1         0-0         0		Neutral: 2-2	0	-0 1-1	1-1	0-0	
Away:         1-3         1-0         0-2         0-1         0-0           Neutral:         3-0         20         0-0         1-0         0-0         As #22           Vs. #22         Overall:         6-3         UMass:         0-0         III:         20         0-0         As #22           Mome:         3-1         0-0         III:         20         0-0         III:         20         0-0         As #22           Mome:         1-0         0-0         III:         20         0-0         III:         0-0         III:         20         0-0         0-0         0-0         0-0         As #22           Vs. #23         Overall: 2-2         UMass: 1-0         UM: 0-0         UK: 1-2         ARK: 0-0         As #23           Away:         1-2         1-0         0-0         0-0         0-0         0-0         0-0         As #23           Metral:         1-0         0-0         0-0         0-0         0-0         0-0         As #24           Marg:         1-1         0-0         0-0         0-0         0-0         As #24           Marg:         0-1         0-0         0-0         0-0         0-0 <t< td=""><th>Vs. #21</th><td></td><td></td><td></td><td></td><td></td><td>As #21</td></t<>	Vs. #21						As #21
Vs. #22       Overall: 6-3 Home:       UMass: 0-0 0       UM: 1-2 0       UK: 5-1 20       ARK: 0-0 0-0 0       As #22         Away:       1-0       0-0       1-1       2-0       0		Away: 1-3	1-	-0 0-2	0-1	0-0	
Away:         1-0         0-0         0-0         1-0         0-0         No           Neutral:         2-2         0-0         0-1         2-1         0-0         As #23           Vs. #23         Overall:         2-2         UMass:         1-0         UM: 0-0         UK: 1-2         ARK:         0-0         As #23           Home:         1-0         0-0         0-0         0-0         0-0         0-0         0-0         Ns         #24         0         As #23           Maray:         1-2         1-0         0-0         As #25         Wetrat:	Vs. #22	Overall: 6-3	UMass: O	-0 UM: 1-2	UK: 5-1	ARK: 0-0	As #22
Vs. #23         Overall: 2-2         UMass: 1-0         UM: 0-0         UK: 1-2         ARK: 0-0         As #23           Home:         1-0         0-0		Away: 1-0	0	-0 0-0	1-0	0-0	
Home: 1-0 0-0 0-0 0-0 0-0 Away: 1-2 1-0 0-0 0-2 0-0 Neutral: 1-0 0-0 0-0 1-0 0-0 Ys. #24 Overali: 2-1 UMass: 0-0 UM: 0-0 UK: 2-1 ARK: 0-0 Amay: 0-1 0-0 0-0 1-0 0-0 Neutral: 1-0 0-0 0-0 1-0 0-0 As #25 As #25	Vs. #23	Overall: 2-2	UMass: 1	-0 UM: 0-0	UK: 1-2	ARK: 0-0	As #23
Vs. #24         Overall: 2-1 Home:         UMass: 0-0 0-0         UM: 0-0 0-0         UK: 2-1 0-0         ARK: 0-0 0-0         As #24           Amay:         0-1         0-0         0-0         1-0         0-0         As #24           Neutral:         1-0         0-0         0-0         1-0         0-0         As #24           Vs. #25         Overall: 4-1         UMass: 1-0         UM: 1-1         UK: 2-0         ARK: 0-0 As #25           Home:         4-0         1-0         1-0         2-0         0-0 As #25		Away: 1-2	1-	-0 0-0	0-2	0-0	
Home: 1-0 0-0 0-0 1-0 0-0 Away: 0-1 0-0 0-0 1-0 0-0 Away: 0-1 0-0 0-0 0-0 0-0 0-0 0-0 0-0 0-0 0-0	Vs. #24						Ac #24
Neutral:         1-0         0-0         0-0         1-0         0-0           Vs. #25         Overali:         4-1         UMass:         1-0         UM:         1-1         UK:         2-0         ARK:         0-0           Home:         4-0         1-0         1-0         0-0         0-1         0-0         0-0         0-0		Home: 1-0	0	-0 0-0	1-0	0-0	на #24
Home: 4-0 1-0 1-0 2-0 0-0 Away: 0-1 0-0 0-1 0-0 0-0	Ve #95	Neutral: 1-0	0	-0 0-0	1-0	0-0	
	vs. #23	Home: 4-0	1-	-0 1-0	2-0	0-0	As #25

	CALIPARI V	WHEN RAN	KED (	AP RANI	(ING)
ALS Mass	<b>Overall: 620-143</b> Overall: 110-22	Home: 338-23	<b>Away:</b> Away:	28-11	Neutral: 140-55 Neutral: 41-8
И ( Р <b>К</b>	Overall: 148-25 Overall: 357-94 Overall: 5-2	Home: 85-4 Home: 207-16 <b>Home: 5-0</b>	Away: Away: <b>Away:</b>	39-7 75-47 <b>0-0</b>	Neutral: 24-14 Neutral: 75-31 Neutral: 0-2
<b>‡</b> 1	<b>Overall: 110-13</b> Home: 50-4	UMass: 32-4	UM: 9-1 5-1	<b>UK: 69</b>	-2 <b>0-0</b>
<b>‡</b> 2	Away: 32-4 Neutral: 28-5 Overall: 63-4	12-1 9-2 UMass: 6-0	4-0 0-0 UM: <b>23-1</b>	16 19 UK: 34	-3 <b>0-0</b>
	Home: 28-0 Away: 12-1	1-0 1-0	11-0 6-0	16 5	-0 <b>0-0</b> -1 <b>0-0</b>
<b>‡</b> 3	Neutral: 23-3 Overall: 41-4 Home: 27-0	4-0 UMass: 4-0 2-0	6-1 UM: 16-2 8-0	13 UK: 21 17	-2 ARK: 0-0
	Away: 6-1 Neutral: 8-3	0-0 2-0	4-1 4-1	2- 2-	0 <b>0-0</b> -2 <b>0-0</b>
<b>‡</b> 4	Overall: 36-10 Home: 23-2 Away: 6-4	UMass: 4-0 0-0 2-0	UM: 15-2 11-1 1-0	UK: 17 12 3	-1 <b>0-0</b>
<b>‡</b> 5	Neutral: 7-4 Overall: 49-6	2-0 UMass: 10-2	3-1 UM: 18-1	24 UK: 21	-3 0-0 -3 ARK: 0-0
	Home: 24-2 Away: 10-1 Neutral: 15-3	4-1 1-1 5-0	10-0 5-0 3-1	10 4- 7-	-0 <b>0-0</b>
<b>‡6</b>	Overall: 18-8 Home: 9-1	UMass: 2-1 2-0	UM: 2-0 0-0	<b>UK: 14</b> 7'	-7 ARK: 0-0 1 0-0
<b>‡</b> 7	Away: 7-5 Neutral: 2-2 Overall: 17-5	0-1 0-0 UMass: 5-1	2-0 0-0 UM: <b>3-0</b>	5. 2 <sup>.</sup> UK: 9-	-2 <b>0-0</b>
*1	Home: 6-0 Away: 5-0	1-0 1-0	2-0 1-0	3- 3-	0 0-0 0 0-0
<b>‡8</b>	Neutral: 6-5 Overall: 40-6 Home: 21-1	3-1 UMass: 11-2 4-0	0-0 UM: 6-0 2-0	3. UK: 23 15	-4 ARK: 0-0
	Away: 10-3 Neutral: 9-2	4-1 3-1	4-0 0-0	2. 6	-2 <b>0-0</b> -1 <b>0-0</b>
<b>‡9</b>	<b>Overall: 17-3</b> Home: 9-0 Away: 5-1	UMass: 5-0 1-0 1-0	UM: 3-0 2-0 1-0	UK: 9- 6- 3	•0 <b>0-0</b>
<b>‡10</b>	Neutral: 3-2 Overall: 20-12	3-0	0-0 UM: 0-0	0 UK: 18	-2 <b>0-0</b>
	Home: 17-3 Away: 2-7 Neutral: 1-2	2-0 0-1 0-0	0-0 0-0 0-0	15 2- 1-	-6 <b>0-0</b>
<b>‡11</b>	Overall: 21-6 Home: 10-0		UM: 5-1 3-0	<b>UK: 11</b>	-3 ARK: 0-0
	Away: 5-3 Neutral: 6-3	1-1 1-1	1-0 1-1	3. 4	-1 <b>0-0</b>
<b>‡12</b>	Overall: 19-7 Home: 9-1 Away: 7-2	UMass: 0-0 0-0 0-0	UM: 8-3 5-0 1-0	<b>UK: 11</b> 4 6'	-1 0-0
<b>‡13</b>	Neutral: 3-4 Overall: 16-5	0-0 UMass: 2-0	2-3 UM: 5-1	۱۰ UK: 9۰	-1 <b>0-0</b>
	Home: 12-0 Away: 2-3 Neutral: 2-2	1-0 1-0 0-0	3-0 0-0 2-1	8- 1- 0	-3 <b>0-0</b>
<b>‡14</b>	Overall: 16-4 Home: 9-1	UMass: 1-1 0-0	UM: 4-0 2-0	<b>UK: 11</b> - 7	-3 ARK: 0-0 1 0-0
<b>‡</b> 15	Away: 5-2 Neutral: 2-1 Overall: 12-0	0-0 1-1 UMass: 0-0	2-0 0-0 UM: 0-0	3. 1- UK: 12:	0 <b>0-0</b>
ŦIJ	Home: 5-0 Away: 4-0	0-0 0-0	0-0 0-0	5- 4-	-0 <b>0-0</b> -0 <b>0-0</b>
<b>‡16</b>	Neutral: 3-0 Overall: 20-5 Home: 13-0	0-0 UMass: 0-0 0-0	0-0 UM: 3-2 2-0	3- UK: 16 10	-2 ARK: 1-1
	Away: 2-4 Neutral: 5-1	0-0 0-0	0-2 1-0	2 4	-2 <b>0-0</b> -0 <b>0-1</b>
<b>‡</b> 17	<b>Overall: 12-8</b> Home: 6-2 Away: 3-4	UMass: 2-1 0-0 0-0	UM: 2-1 1-0 1-1	UK: 8- 5- 2-	-2 <b>0-0</b>
<b>‡18</b>	Neutral: 3-2 Overall: 23-6	2-1 UMass: 2-1	0-0 UM: 6-1	1 <sup>.</sup> UK: 14	-1 0-0 -4 ARK: 1-0
	Home: 13-1 Away: 6-3 Neutral: 4-2	0-0 1-0 1-1	3-0 3-1 0-0	9 2 3	-2 <b>0-0</b>
<b>‡19</b>	Overall: 13-6 Home: 10-0	UMass: 2-2 1-0	UM: 2-2 2-0	UK: 8- 6-	-1 ARK: 1-1 0 1-0
<b>‡20</b>	Away 1-4 Neutral: 2-2 Overall: 14-5	1-2 0-0 UMass: 2-0	0-1 0-1 UM: 5-1	0 2- UK: 5-	•0 <b>0-1</b>
	Home: 10-0 Away: 3-3	1-0 0-0	3-0 2-1	4- 1-	-0 <b>2-0</b> 2 <b>0-0</b>
<b>‡21</b>	Neutral: 1-2 Overall: 4-2 Home: 2-0	1-0 UMass: 0-1 0-0	0-0 UM: 0-0 0-0	0- <b>UK: 4</b> - 2-	-1 ARK: 0-0
	Away: 1-2 Neutral 1-0	0-1 0-0	0-0 0-0	1- 1-	-1 <b>0-0</b> 0 <b>0-0</b>
‡22	Overall: 19-3 Home: 12-1 Away: 6-2	UMass: 7-1 4-0 2-1	UM: 4-1 3-1 1-0	UK: 8 <sup>.</sup> 5 <sup>.</sup> 3	-0 <b>0-0</b>
<b>‡23</b>	Neutral: 1-0 Overall: 10-6	1-0 UMass: 4-1	0-0 UM: 2-2	0. UK: 4-	•0
	Home: 6-2 Away: 2-2 Neutral: 2-2	2-0 0-1 2-0	2-1 0-0 0-1	2 2 0	-1 <b>0-0</b>
<b>‡24</b>	Overall: 6-4 Home: 4-1	UMass: 0-0 0-0	UM: 6-2 4-0	<b>UK: 0</b>	<b>ARK: 0-0</b>
<b>‡25</b>	Away: 0-1 Neutral: 2-2 Overall: 4-5	0-0 0-0 UMass: 2-1	0-0 2-2 UM: 1-1	0 0- <b>UK: 1-</b>	-0 <b>0-0</b>
TLJ	Home: 3-1 Away: 0-3	1-1 0-0	1-0 0-0	1- 0-	0 0-0 -3 0-0
	Neutral: 1-1	1-0	0-1	0-	

Awa	ne:	<b>)2-69</b> 32-9	UMass: 17-9 4-0	3-3	25-6	0-0
		14-23 46-37	4-2 9-7	1-5 8-11	9-16 29-18	0-0 0-1
Calir	bari	i's Te	ams in	Top 10	) Mate	ch-Ups
Over	all:	26-23	UMass: 5-2	UM: 5-5	UK: 16-16	ARK: 0-0
	Гор 10: Тор 10:	10-5 5-3	2-2 0-0	0-1 3-1	8-2 2-2	0-0 0-0
#3 vs	Top 10:	3-2 1-5	2-0 0-0	0-1 1-1	1-1 0-4	0-0
	Тор 10: Тор 10:	5-3	0-0 1-0	1-1	0-4 3-2	0-0 0-0
	Тор 10: Тор 10:		0-0 0-0	0-0 0-0	1-2 0-1	0-0 0-0
#8 vs	Top 10:	1-0	0-0	0-0	1-0	0-0
	Top 10: : Top 10:		0-0 0-0	0-0 0-0	0-0 0-2	0-0 0-0
	19	• •	hu	1 1		1.1.8.17
Ca	lipa	ari As	s/Vs Ra	inked	eam a	IT AKK
AS RAN			5-2	H: 5-0	A: 0-0	N: 0-2
VS RAN	KED 1	FEAM:	0-1	H: 0-0	A: 0-0	N: 0-1
RANK: A	P/CO	ACH				
ARK	OPP	OPPON		DAT		RESULT
16/16 16/16	 8/8	LIPSCOI	ив or (Dallas)	11/0 11/0	6/24 0/24	W 76 6
10/10	0/0	TROY	ui (vaiias)	11/13		W 65 4
18/21		PACIFIC		11/18		W 91 7
18/21 20/24		LITTLE I		11/2		W 796
20/24 20/24			ND EASTERN S	HORE 11/2	5/24	W 109 3
20/24			bis (Kansas Cit			1 77 9

# Active Coaches Record as AP Top-Ranked Coach

Thru 12/01/24			
		(Schools)	Records
1.	John (	Calipari (UMass, UM, UK, ARK)	110-13
2.	Mark Few (Gonzaga)		68-8
3.		f (Kansas) (7-2 this year)	60-13
4.		latta (Ohio State, Butler)	22-3
5.		Sampson (Houston)	17-4
6.		irley (UConn)	16-1
		Irew (Baylor)	16-4
8.		zo (Michigan State)	15-5
		ainter (Purdue)	15-6
10.	Sean N	liller (Arizona)	12-1
CA	I IPARI	<b>MILESTONE ON-COURT COLLEGI</b>	ATF WINS
	ERALL		
	11/26/8	38 SOUTHERN CONNECTICUT	84-61
100	03/11/9		69-61
200	01/06/		86-78
300	02/09		85-68
400	02/20	/08 at Tulane	97-71
500	02/26	'11 #13 FLORIDA	76-68
600	11/18/1		72-40
700	11/26/1		107-73
800	01/25/	22 MISSISSIPPI STATE	(OT) 82-74
#1 at	UMass:	SOUTHERN CONNECTICUT 11/26/88 GM1 at UMass • Amherst, Mass.	8 84-61
#1 at	UM:	vs Miami (OH) 11/23/00 GM2 at UM • Puerto Rico Shootout	60-59
#1 at	UK:	SAM HOUSTON 11/19/09	102-92
		GM1 at UK • Rupp Arena	
#1 at	AKK:	LIPSCOMB 11/06/24 GM1 at ARK • Bud Walton Arena	76-60
AT	ARKA	NSAS	
1	11/06/2	24 LIPSCOMB	76-60

11/06/24	LIPSCOMB	76-60
----------	----------	-------

### CALIPARI'S ALL-TIME COLLEGIATE PL VED UNNADC CONFERENCE PI UMASS

	GALIPARI
	IAL PLAYER OF THE YEAR4
<u>UMASS</u> 1996	1 Marcus Camby AP, UPI, USBWA, Wooden, Naismith, NABC,
KENTUC	Rupp, Basketball Times, Sporting News, CBS
2010	John Wall
2012	Adolph Rupp, Yahoo!, Rivals Anthony Davis
LUIL	Adolph Rupp, AP, CBS, Basketball Times,
2022	
	AP, CBS, College Hoops Today, NABC, Naismith, Sporting News, The Athletic, Field of 68, USBWA, USA Today, Wooden
	IAL FRESHMAN OF THE YEAR2
2009	Tyreke Evans
KENTUC	USBWA , CBS, ESPN, Fox, Sporting News
	Reed Sheppard USBWA, NABC, CBS, SI
ALL-AM	ERICANS 25
UMASS	3
1994	Lou Roe Sporting News (2), Basketball Weekly (2) NABC (3)
1995	Lou Roe Wooden (1), Sporting News (1) AP (2), USBWA (2), NABC (2), UPI (2)
1996	Basketball Times (2) Marcus Camby AP (1), USBWA (1), Wooden, NABC (1), UPI (1)
MEMPH	Basketball Times (1), Basketball Weekly (1)
	Dajuan Wagner
2003	AP (HM) Chris Masse
2004	Fox (3), CNNSI (HM) Antonio Burks
2006	AP (HM) Rodney Carney
2007	USBWA (2), ESPN (2) Chris Douglas-Roberts
2008	AP (HM) Chris Douglas-Roberts Wooden, USBWA (1), AP (1), NABC (1), ESPN (1)
	Sporting News (1), Basketball Times (2) Derrick Rose
2009	Wooden, AP (3), NABC (3), Basketball Times (3) Tyreke Evans
KENTUC	ĊBS (3), SI (3), AP (HM)
2010	DeMarcus Cousins
	AP (1), NABC (2), USBWA (2), SN (2) John Wall
2012	AP (1), NABC (1), USBWA (1), SN (1) Anthony Davis
	AP (1), ŃABC (1), USBWA (1), SN (1) Michael Kidd-Gilchrist
2014	USBWA (2), SN (2), AP (3), NABC (3)
	Julius Randle AP (3), NABC (3)
2015	Willie Cauley-Stein AP (1), NABC (1), USBWA (1), SN (1)
	Karl-Anthony Towns AP (2), NABC (2), SN (3)
2016	Jamal Murray AP (3)
	Tyler Ulis AP (1), SN (1), USBWA (2), NABC (2)
2017	Malik Monk
2019	SN (2), USBWA (2), NABC (2), AP (2) PJ Washington
2022	SN (3), USBWA (3), NABC (3), AP (3) Oscar Tshiebwe
2023	SN (1) , USBWA (1), NABC (1), AP (1) Oscar Tshiebwe
2024	SN (3), USBWA (2), NABC (2), AP (2) Antonio Reeves
	SN (3)
<b>COSID/</b> 2016	ACADEMIC ALL-AMERICA

CONFE	ERENCE PLAYER OF TH	HE YEAR	12	ALL-CO	NFERENCE
UMASS			3	UMASS	
1992	Harper Williams			1989	Jim McCoy
	Lou Roe			1990	
MEMPH	Marcus Camby		3	1991	William Herndon Jim McCoy
	Antonio Burks			1771	Harper Williams
2004	Rodney Carney			1992	Jim McCoy
2008	Chris Douglas-Rober	ts			Harper Williams
KENTU			6	1993	
2010	John Wall	Coaches	AP		Harper Williams
	Anthony Davis	Coaches	AP		Tony Barbee
	Tyler Ulis	Coaches	AP	1994	
	Malik Monk Immanuel Quickley	Coaches	AP		Marcus Camby Mike Williams
	Oscar Tshiebwe	Coaches	AP	1995	
2022		0000000			Lou Roe
CONF.	FROSH/NEWCOMER O	OF THE YEAR	20		Donta Bright
UMASS			2		Derek Kellog
1989	Jim McCoy Marcus Camby	Fre	eshman	1996	
		Freshman & Nev			Donta Bright
2002	Dajuan Wagner	Fr	<u>6</u> eshman		Edgar Pailla Carmelo Travieso
2002	Sean Bankes		eshman		Dana Dingle
	Darius Washington		eshman	MEMPH	
	Shawne Williams		eshman		Kelly Wise
2008	Derrick Rose	Fre	eshman		Dajuan Wagner
	Tyreke Evans		eshman		Kelly Wise
	CKY (Coaches - Fros			2003	Chris Massie
	DeMarcus Cousins	C	oaches	2004	Antonio Burks
2010 2011	John Wall Terrence Jones	Coach	AP ies / AP	2004	Sean Banks
	Anthony Davis		ies / AP ies / AP	2005	Antonio Burks Rodney Carney
	Nerlens Noel		ies / AP	2005	Darius Washington Jr.
2014	Julius Randle	Coach	ies / AP	2006	Rodney Carney
2015	Karl-Anthony Towns	Coach	ies / AP		Darius Washington Jr.
2017	манк мопк	Coacr	ies / AP		Shawne Williams
	Kevin Knox	C	oaches	2007	Joey Dorsey
	Tyler Herro		AP		Chris Douglas-Roberts
	Keldon Johnson Reed Sheppard		oaches oaches	2008	Jeremy Hunt Chris Douglas-Roberts
2024	Reeu Sheppulu	C	Juciles	2000	Derrick Rose
CONFE	ERENCE SIXTH MAN O	F THE VEAR	7		Joey Dorsey
UMASS	(A10 Did Not Selec	t a Sixth Man of th	e Year)		Robert Dozier
MEMPH	lis		2	2009	Tyreke Evans
2007	Jeremy Hunt				Antonio Anderson
	Wesley Witherspoon		-	KENTU	Robert Dozier
KENTU			5		DeMarcus Cousins
2012	Darius Miller Kyle Wiltjer		oaches oaches	2010	Patrick Patterson
	Devin Booker		oaches		John Wall
	Antonio Reeves	-	oaches	2011	Terrence Jones
	Rob Dillingham		oaches		Brandon Knight
				2012	
	RENCE DEFENSIVE PL				Michael Kidd-Gilchrist
UMASS Memph		ect a Defensive POY			Terrence Jones Doron Lamb
	Joey Dorsey		3	2013	Nerlens Noel
2007	Joey Dorsey			2013	Julius Randle
2009	Antonio Anderson				James Young
KENTU	CKY		6	2015	Willie Cauley-Stein
2010	John Wall	Coad	ches/AP		Karl-Anthony Towns
	Anthony Davis		ches/AP		Aaron Harrison
	Tyler Ulis	Coad	:hes/AP	2016	Devin Booker Jamal Murray
	Malik Monk		AP	2016	Tyler Ulis
	Immanuel Quickley Oscar Tshiebwe		oaches ches/AP	2017	De'Aaron Fox
2022	Oscal Isliebwe	CUal	,IIES/AF	2011	Malik Monk
					Bam Adebayo
				2018	
				0010	Shai Gilgeous-Alexander
				2019	
					Tyler Herro Keldon Johnson
				2020	Nick Richards
				LULU	Immanuel Quickley
					Tyrese Maxey
				2022	Oscar Tshiebwe
					TyTy Washington Jr.
				2022	Sahvir Wheeler
				2023	Oscar Tshiebwe Antonio Reeves
				2024	Reed Sheppard

2024 Reed Sheppard

Rob Dillingham

2nd Coaches

PLAYER	HONORS	
	CONFERENCE ALL-DEFENSIVE TEAM	
22 3rd	UMASS (A10 Did Not Select an All-Defens MEMPHIS (C-USA Started Team in 2007)	<u>ive leam)</u> 6
1st 3rd	2007 Antonio Anderson Joey Dorsey	
1st	2008 Antonio Anderson	
3rd 1st	Joey Dorsey 2009 Antonio Anderson	
1st	Robert Dozier	12
1st 1st	2010 Patrick Patterson	13
2nd 1st	2011 DeAndre Liggins 2012 Anthony Davis	
3rd	Michael Kidd-Gilchrist	
3rd 1st	2013 Nerlens Noel 2014 Willie Cauley-Stein	
1st	2015 Willie Cauley-Stein	
2nd 2nd	2016 Tyler Ulis 2019 Ashton Hagans	
1st	2020 Ashton Hagans	
1st 2nd	Nick Richards 2021 Isaiah Jackson	
2nd 3rd	2022 Oscar Tshiebwe	
22	CONFERENCE ALL-ROOKIE/FRESHMAN TI	EAM 51
1st 1st	INASS 1990 Tony Barbee	1
1st	Harper Williams	
1st 3rd	1992 Lou Roe 1993 Dana Dingle	
1st	1994 Marcus Camby	
1st 2nd	1995 Derek Kellogg 1996 Gary Lumpkin	
3rd 1st	MEMPHIS	10
1st	2001 Scooter McFadgon 2002 Dajuan Wagner	
3rd 1st	2003 Rodney Carney 2004 Sean Banks	
1st	2005 Joey Dorsey	
2nd 1st	Darius Washington 2006 Chris Douglas-Roberts	
1st 2nd	Shawne Williams	
2110 3rd	2008 Derrick Rose 2009 Tyreke Evans	
1st 2nd	<b>KENTUCKÝ</b> 2010 Eric Bledsoe	34
2nd	DeMarcus Cousins	
36 1st Coaches 1st AP	John Wall 2011 Brandon Knight	
1st Coaches 2nd AP 1st Coaches 1st AP	Terrence Jones	
1st Coaches 1st AP	Doron Lamb 2012 Anthony Davis	
1st Coaches 2nd AP 1st Coaches 1st AP	Michael Kidd-Gilchrist	
1st Coaches 1st AP	2013 Willie Cauley-Stein Archie Goodwin	
2nd Coaches 2nd AP 2nd Coaches	Nerlens Noel Alex Poythress	
1st Coaches 1st AP	2014 Julius Randle	
1st Coaches 1st AP 2nd Coaches	James Young 2015 Devin Booker	
1st Coaches 1st AP 1st Coaches 1st AP	Trey Lyles	
2nd Coaches 2nd AP	Karl-Anthony Towns Tyler Ulis	
2nd Coaches 1st Coaches 1st AP	2016 Jamal Murray 2017 Bam Adebayo	
1st Coaches 1st AP	De'Aaron Fox	
1st Coaches 1st AP 1st Coaches 1stAP	Malik Monk 2018 Shai Gilgeous-Alexander	
2nd Coaches 2nd AP 1st Coaches	Kevin Knox	
r 2nd Coaches	2019 Tyler Herro Keldon Johnson	
1st Coaches 1st AP 2nd Coaches	2020 Tyrese Maxey 2021 Isaiah Jackson	
2nd Coaches	2022 TyTy Washington Jr.	
1st Coaches 1st AP 1st Coaches 1st AP	2023 Chris Livingston Cason Wallace	
2nd Coaches 1st Coaches 1stAP	2024 Rob Dillingham	
2nd Coaches	Reed Sheppard D.J. Wagner	
2nd Coaches 1st Coaches 1st AP		
1st Coaches 1st AP		
2nd Coaches 2nd AP 2nd Coaches		

### **MOST POINTS BY..**

CAL	'S COLLE	GE TEAMS	(46 gms)	46-0
	TEAM	OPPONENT	DATE	RESULT
118	Kentucky	Marshall	11/24/23	W, 118-82
117	Kentucky	Alabama	02/24/24	W, 1147-95
115	Kentucky	vs Arizona State (Atlantis)	11/28/16	W, 115-69
112	Memphis	Howard	01/03/01	W, 112/42
111	Kentucky	Arkansas	03/02/24	W, 111-102
111	Kentucky	Tennessee-Martin	11/25/16	W, 111-76
111	Memphis	Jackson State	11/16/06	W, 111-69
111	Memphis	Eastern Kentucky	12/01/01	W, 111-74
110	Kentucky	Auburn	02/21/15	W, 110-75
109	Arkansas	Maryland Eastern Shore	11/25/24	W, 109-35
109	Kentucky	at Vanderbilt	02/06/24	W, 109-77
109 108	Memphis	Austin Peay Marist	02/22/01	W, 109-68 W. 108-58
108	Kentucky Memphis	Lamar	11/11/11 01/03/09	W, 108-56 W, 108-75
108	Memphis	Lamar	11/28/05	W, 108-83
107	Kentucky	Tennessee	01/15/22	W, 107-79
107	Kentucky	UIC	11/26/17	W, 107-73
106	Kentucky	South Carolina State	11/17/22	W, 106-63
106	UMass	vs Rutgers (A-10)	03/08/92	W, 106-94
105	Kentucky	Georgia	01/20/24	W, 105-96
105	Kentucky	Texas-Arlington	11/19/13	W, 105-76
105	Memphis	at Tulane	02/18/06	W, 105-65
105	UMass	Rutgers	01/28/89	W, 105-89
104	Kentucky	Long Island	11/23/12	W, 104-75
104	Kentucky	Hartford	12/29/09	W, 104-61
104	Memphis	Austin Peay	11/27/07	W, 104-82
104	UMass	vs Arkansas (Tipofff Classic)	11/25/94	W, 104-80
104	UMass	St, Bonaventure	02/22/92	W, 104-67
103	Kentucky	vs. North Carolina (Brooklyn)	12/17/16	W, 103-100
103 103	Memphis	Tulane	02/12/05	W, 103-71
103	UMass Kentucky	at Dugesne vs Indiana (NCAA)	11/25/64 03/23/12	W, 103-53 W, 102-90
102	Kentucky	Sam Houston	11/19/09	W, 102-90 W, 102-92
102	Memphis	Siena	01/03/08	W, 102-58
102	Memphis	Tennessee-Martin	11/05/07	W, 102-71
102	Memphis	Savannah State	11/11/04	W, 102-40
102	Memphis	UAB	01/23/02	W. 102-81
101	Kentucky	Stonehill	11/17/23	W, 101-67
101	Kentucky	Clevelnad State	11/23/16	W, 101-70
101	Kentucky	Lafayette	11/16/12	W, 101-49
101	Kentucky	Arkansas	01/23/10	W, 101-70
100	Kentucky	Robert Morris	11/12/21	W, 100-60
100	Kentucky	Texas A&M	01/03/17	W, 100-58
100	Kentucky	vs etsu (NCAA)	03/18/10	W, 100-71
100	Memphis	Marist	12/02/08	W, 100-61
100	Memphis	at South Florida	02/07/01	W, 100-89
CAL		GE OPPONENTS	(12 gms)	2-10
PTS	TEAM	OPPONENT	DATE	RESULT
118	Kentucky	vs Duke	11/06/18	L, 84-118
109	UMass	at Penn State	01/05/89	L, 79-109
105	UMass	at Duquesne	02/18/89	L, 74-105
104	UMass	at UConn	01/30/89	L, 75-104
103	Kentucky	Tennessee	02/03/24	L, 92-103
103	UMass	at Rutgers	02/24/91	L, 96-103
103	UMass	at George Washington	01/21/89	L, 77-103
102	Kentukcy	Arkansas	03/02/24	W, 111-102
102	Memphis	vs Missouri	03/26/09	L, 91-102
101	UMass	at George Washington	02/15/90	L, 95-101
100	Kentcuky		12/17/16	W, 103-100
100	UMass	at Rhode Island	02/09/89	L, 76-100

### **FEWEST POINTS BY....**

### CAL'S COLLEGE TEAMS

PTS	TEAM	OPPONENT	DATE	RESULT
44	Memphis	Louisville	02/26/05	L, 44-53
44	UMass	at Temple	01/09/93	L, 44-52
45	Memphis	vs UCLA	03/25/06	L, 45-50
46	Memphis	at UAB	02/08/02	L, 46-64
48	Kentucky	vs Vanderbilt	03/15/13	L, 48-64
50	Kentucky	at Notre Dame	11/29/12	L, 50-64
50	UMass	at Marvland	12/02/95	W. 50-47

### **CAL'S COLLEGE OPPONENTS**

PTS	TEAM	OPPONENT	DATE	RESULT
28	Kentucky	Montana State	11/23/14	W, 86-28
35	Arkansas	Maryland Eastern Shore	11/25/24	W, 109-35
35	UMass	at Temple	01/01/96	W, 59-35
37	Kentucky	Missouri	01/13/15	W, 86-37
37	Memphis	Tulsa	02/11/09	W, 63-37
38	Kentucky	Providence	11/30/14	W, 58-38
39	Kentucky	vs West Virginia	03/26/15	W, 78-39
39	Memphis	Tulsa	03/14/09	W, 64-39

ARKANSA	S PLAYER GAME HIGHS • CAL ERA:
	MOST POINTS:
26	Adou Thiero vs UTSA 12/07/24
26	Adou Thiero vs Illinois 11/28/24
24	Adou Thiero vs Baylor 11/09/24
23	Adou Thiero vs Little Rock 11/22/24
23	Adou Thiero vs Pacific 11/18/24
Season Opener:	17, Boogie Fland vs Lipscomb 11/06/24
SEC Opener:	
SEC Game:	
SEC Tourney:	
NCAA Tourney:	
Bud Walton:	26, Adou Thiero vs UTSA 12/07/24
Road Game:	18, Boogie Fland at Miami 12/03/24
Neutral Site:	26, Adou Thiero vs Illinois 11/28/24
Ranked Opp:	24, Adou Thiero vs Baylor 11/09/24
Freshman:	21, Boogie Fland vs Little Rock 11/22/24
Sophomore:	19, Zvonimir Ivisic vs Troy 11/13/24
Junior:	26 (2x), Adou Thiero vs Illinois and UTSA
Senior:	8, Jonas Aidoo vs UTSA 12/07/24
5th-Yr SR/Grad:	16 Johnell Davis vs UMES 11/25/24

### **MOST POINTS IN AN SEC GAME:**

	MOST POINTS IN A HALF:
18	Adou Thiero (2nd) vs Illinois 11/28/24
17	Adou Thiero (2nd) vs UTSA 12/07/24
16	Adou Thiero (2nd) vs Little Rock 11/22/24
16	Zvonimir Ivisic (2nd) vs Troy 11/13/24
14	Adou Thiero (2nd) vs Baylor 11/09/24

	MOST POINTS OFF THE BENCH:
21	Karter Knox vs UMES 11/25/24
19	Zvonimir Ivisic (2nd) vs Troy 11/13/24
14	Billy Richmond III vs UMES 11/25/24
12	Billy Richmond III vs Illinois 11/28/24

MOST FIELD GOALS MADE:					
10	(10-15)	Adou Thiero vs Baylor 11/09/24			
8	(8-10)	Adou Thiero vs UTSA 12/07/24			
8	(8-14)	Karter Knox vs UMES 11/25/24			
8	(8-15)	Adou Thiero vs Troy 11/13/214			
	BEST	FIFLD GOAL PERCENTAGE:			

		VVAL I LINULINIAUL.		
10-15 FGA	.800 (8-10)	Adou Thiero vs UTSA 12/07/24		
	.667 (10-15)	Adou Thiero vs Baylor 11/09/24		
	.571 (8-14)	Karter Knox vs UMES 11/25/24		
16-20 FGA				
20 PLUS FGA				
MOST 3-POINTERS MADE:				
6 (6-	6 (6-7) Zvonimir Ivisic vs Troy 11/13/24			

(4-9) Boogie Fland at Miami 12/03/24 4 (4-7) Johnell Davis vs UMES 11/25/24

BEST 3-POINT PERCENTAGE:			
MIN 5 3PTA	.857 (6-7)	Zvonimir Ivisic vs Troy 11/13/24	
	.600 (3-5)	Johnell Davis vs UTSA 12/07/24	
	.600 (3-5)	Boogie Fland vs Little Rock 11/22/24	
	.600 (3-5)	Boogie Fland vs Baylor 11/09/24	
10 PLUS 3PTA			

	MOST FREE THROWS MADE:	
12	(12-21) Adou Thiero vs Illinois 11/28/24	
10	(10-13) Adou Thiero vs UTSA 12/07/24	
9	(9-10) Adou Thiero vs Little Rock 11/22/24	
	MOST FREE THROWS ATTEMPTED:	
21	(12-21) Adou Thiero vs Illinois 11/28/24	
13	(10-13) Adou Thiero vs UTSA 12/07/24	
10	(9-10) Adou Thiero vs Little Rock 11/22/24	
	BEST FREE THROW PERCENTAGE:	
6-9 FTA	1.000 (6-6) Boogie Fland vs Pacific 11/18/24	
10-15 FTA	.900 (9-10) Boogie Fland vs Little Rock 11/22/24	1
	.769 (10-13) Adou Thiero vs UTSA 12/07/24	
16 PLUS FTA	A .571 (12-21) Adou Thiero vs Illinois 11/28/24	
	; ; ;	
	MOST REBOUNDS:	
10	Adou Thiero vs UTSA 12/07/24	
9	Billy Richmond III vs UMES 11/25/24	
8	Adou Thiero vs Little Rock 11/22/24	
8	Trevon Brazile vs Lipscomb 11/06/24	
Season Ope		
SEC Opener		
SEC Game		

### 10, Adou Thiero vs UTSA 12/07/24 5, Brazile and Davis at Miami 12/03/24 6 (3x), LAST Thiero and Ivisic vs Illinois 11/28/24 Road Game: Neutral Site: 6, Adou Thiero vs Baylor 11/09/24 Ranked Opp: 9, Billy Richmond III vs UMES 11/25/24 . Freshman: Sophomore: 6 (4x), LAST D.J. Wagner vs UTSA 12/07/24 Junior: 10, Adou Thiero vs UTSA 12/07/24 Senior: 7, Jonas Aidoo vs UTSA 12/07/24 5th-Yr SR/Grad: 6 (2x), LAST: Johnell Davis vs Pacific 11/18/24 **MOST OFFENSIVE REBOUNDS:** Adou Thiero vs UTSA 12/07/24 3 3 Billy Richmond III vs UMES 11/25/24 3 Zvonimir Ivisic vs Baylor 11/09/24 **MOST DEFENSIVE REBOUNDS:** Adou Thiero vs UTSA 12/07/24 Trevon Brazile vs Lipscomb 11/06/24 LAST: Billy Richmond III vs UMES 11/25/24 6 (4x) MOST ASSISTS: Boogie Fland vs UTSA 12/07/24 Boogie Fland vs Little Rock 11/22/24 Boogie Fland vs Troy 11/13/24 Boogie Fland vs Baylor 11/09/24 Season Opener: 3, Boogie Fland vs Lipscomb 11/06/24 SEC Opener: SEC Game: SEC Tourney: NCAA Tourney: Bud Walton: 7 (3x), Boogie Fland vs Troy, Little Rock & UTSA Road Game: 6, Boogie Fland at Miami 12/03/24 7, Boogie Fland vs Baylor 11/09/24 7, Boogie Fland vs Baylor 11/09/24 Neutral Site: Ranked Opp: 7 (3x), Boogie Fland Freshman: 5, (3x) LAST D.J. Wagner at Miami 12/03/24 Sophomore: Junior: 5 (2x), LAST Adou Thiero at Miami 12/03/24 Senior: 2, Jonas Aidoo vs UTSA 12/07/24 <u>5th-Yr SR/</u>Grad: 6, Johnell Davis vs Illinois 11/28/24 MOST POINTS-REBOUNDS-ASSISTS: (26-10-3) Adou Thiero vs UTSA 12/07/24 39 33 (26-6-1) Adou Thiero vs Illinois 11/28/24 (24-6-2) Adou Thiero vs Baylor 11/09/24 32

NCAA Tourney:

Bud Walton:

	MOST STEALS:
6	Adou Thiero vs Little Rock 11/22/24
4	Adou Thiero vs UMES 11/25/24
4	Adou Thiero vs Pacific 11/18/24
4	Boogie Fland vs Pacific 11/18/24
4	D.J. Wagner vs Troy 11/13/24
	3, Adou Thiero vs Lipscomb 11/06/24
SEC Opener:	
SEC Game:	
SEC Tourney:	
NCAA Tourney:	
Bud Walton:	6, Adou Thiero vs Little Rock 11/22/24
Road Game:	2 (2x), LAST Davis and Wagner at Miami 12/03/24
Neutral Site:	2, by three vs Illinois 11/28/24
Ranked Opp:	1, by five vs Baylor 11/09/24
Freshman: Sophomore:	4, Boogie Fland vs Pacific 11/18/24 4, D.J. Wagner vs Troy 11/13/24
Junior:	4, 0.J. Wagner VS 1109 11/13/24 6. Adou Thiero vs Little Rock 11/22/24
Senior:	1. Jonas Aidoo vs UTSA 12/07/24
5th-Yr SR/Grad:	
	MOST BLOCKED SHOTS:
5	Zvonimir Ivisic vs Troy 11/13/24
3	Zvonimir Ivisic vs UMES 11/25/24
3	Zvonimir Ivisic vs Pacific 11/18/24
3	Zvonimir Ivisic vs Lipscomb 11/06/24
	3, Zvonimir Ivisic vs Lipscomb 11/06/24
SEC Opener:	
SEC Game:	
SEC Tourney:	
NCAA Tourney:	
Bud Walton:	5, Zvonimir Ivisic vs Troy 11/13/24
Road Game: Neutral Site:	2, Zvonimir Ivisic at Miami 12/03/24
	2 (2x), LAST: Zvonimir Ivisic vs Illinois 11/28/24
Ranked Opp:	2, Adou Thiero vs Baylor 11/09/24
Ranked Opp: Freshman:	2, Adou Thiero vs Baylor 11/09/24 2, Billy Richmond III vs Troy 11/13/24
Ranked Opp: Freshman: Sophomore:	2, Adou Thiero vs Baylor 11/09/24 2, Billy Richmond III vs Troy 11/13/24 5, Zvonimir Ivisic vs Troy 11/13/24
Ranked Opp: Freshman: Sophomore: Junior:	2, Adou Thiero vs Baylor 11/09/24 2, Billy Richmond III vs Troy 11/13/24 5, Zvonimir Ivisic vs Troy 11/13/24 2 (2x) LAST, Trevon Brazile vs Troy 11/13/24
Ranked Opp: Freshman: Sophomore: Junior: Senior:	2, Adou Thiero vs Baylor 11/09/24 2, Billy Richmond III vs Troy 11/13/24 5, Zvonimir Ivisic vs Troy 11/13/24

SEC Game: SEC Tourney:

### MOST MINUTES:

39:01	Boogie Fland vs Baylor 11/09/24
38:22	D.J. Wagner vs Little Rock 11/22/24
38:03	Boogie Fland vs Little Rock 11/22/24
37:50	D.J. Wagner vs Baylor 11/09/24
37:41	Adou Thiero at Miami 12/03/24
Season Opener:	36:15, Johnell Davis vs Lipscomb 11/06/24
SEC Opener:	
SEC Game:	
SEC Tourney:	
NCAA Tourney:	
Bud Walton:	38:22, D.J. Wagner vs Little Rock 11/22/24
Road Game:	27:41, Adou Thiero at Miami 12/03/24
Neutral Site:	39:01, Boogie Fland vs Baylor 11/09/24
Ranked Opp:	39:01, Boogie Fland vs Baylor 11/09/24
Freshman:	39:01, Boogie Fland vs Baylor 11/09/24
Sophomore:	38:22, D.J. Wagner vs Little Rock 11/22/24
Junior:	37:41, Adou Thiero at Miami 12/03/24
Senior:	26:34, Jonas Aidoo vs UTSA 12/07/24
5th-Yr SR/Grad:	36:15, Johnell Davis vs Lipscomb 11/06/24

KANSAS	TEAM HIGHS/L	0WS • CAI	FRA
INANOAU	MOST POIN		
9	vs UMES 11/25/24	13.	W, 109-35
1	vs Pacific 11/18/24		W, 91-72
)	vs Little Rock 11/22/24		W, 79-67
,	vs Illinois 11/28/24		L, 77-90
	FEWEST POI	NTS:	
	vs Troy 11/13/24		W, 65-49
•	vs Baylor 11/09/24		L, 67-72
LAI	RGEST MARGIN O		
	vs UMES 11/25/24	i vicioni.	W, 109-35
)	vs Pacific 11/18/24		W, 91-72
)	vs Lipscomb 11/06/24		W, 76-60
SEC -	LARGEST MARGI	N OF VICTO	RY:
	ST MARGIN OF V	CTORY @ B	
	vs UMES 11/25/24		W, 109-35
)	vs Pacific 11/18/24 vs Lipscomb 11/06/24		W, 91-72 W, 76-60
			11,10 00
SEC - LAR	GEST MARGIN OI	<b>VICTORY</b> (	BWA:
LARGE	EST MARGIN IN R	OAD VICTO	
	at Miami 12/03/24		W, 76-73
SEC - LA	RGEST MARGIN II	N ROAD VIC	TORY:
ARGEST N	MARGIN OF VICTO	ORY SEC TO	URNEY:
DOLCT M			
ARGEST M	ARGIN OF VICTO	KY NGAA IU	JURNET:
LA	RGEST MARGIN (	OF DEFEAT:	
3 5	vs Illinois 11/28/24 vs Baylor 11/09/24		L, 77-90 L, 67-72
	VS Day101 11/09/24		L, 01 12
SEC -	LARGEST MARGI	N OF DEFE/	AT:
SEC -	LARGEST MARGI	N OF DEFE/	AT:
LARGE	ST MARGIN OF D	EFEAT @ B\	NA:
SEC - 1 AE	RGEST MARGIN O	E DEEEAT (A	BWA
JLU - LAI	IVEST MARVIN U		JIIA.
LARGEST I	MARGIN OF DEFE	AT IN ROAD	GAME:

I ARGEST	MARGIN	OF DEFEAT	SEC TOURNEY:

### LARGEST MARGIN OF DEFEAT NCAA TOURNEY

		MOCT FIELD		
40	(40-72)	vs UMES 11/25/24	GOALS MADE:	
34	(34-63)	vs Lipscomb 11/0		
31	(31-52)	vs Pacific 11/18/24	1	
70		VS UMES 11/25/24	ALS ATTEMPTED:	
72 63	(40-72) (34-63)	vs UMES 11/25/24 vs Lipscomb 11/0	6/24	
	(0.00)		-1	
	BE	ST FIELD GO	AL PERCENTAGE:	
30-49				
50-PL	US FGA	.596 (31-52) .528 (28-53)	vs Pacific 11/18/24 vs UTSA 12/07/24	
60-PL	US FGA	.556 (40-72)	vs UMES 11/25/24	
		.540 (34-63)	vs Lipscomb 11/06/24	
		.484 (30-62)	at Miami 12/03/24	
		FFWFST FIFI I	) GOALS MADE:	
24	(24-56)	vs Troy 11/13/24	VOALS MADE.	
24	(24-58)	vs Baylor 11/09/2		
25	(25-53)	vs Little Rock 11/	22/24	
	EEM		DALS ATTEMPTED:	
52	(31-52)	vs Pacific 11/18/2		
53	(28-53)	vs UTSA 12/07/24		
53	(25-53)	vs Little Rock 11/	22/24	
	WO		DAL PERCENTAGE:	
.414	(24-58)	vs Baylor 11/09/2		
.429	(24-56)	vs Troy 11/13/24		
14	(14.2.4)	MOST 3-POI vs UMES 11/25/24	NTERS MADE:	
14 11	(14-34) (11-23)	at Miami 12/03/24		
10	(10-23)	vs Troy 11/13/24		
24		VS UMES 11/25/24	ERS ATTEMPTED:	
34 24	(14-34) (7-24)	vs UMES 11/25/24 vs Little Rock 11/2	22/24	
23	(11-23)	at Miami 12/03/24		
23	(11-23) (10-23)	at Miami 12/03/24 vs Troy 11/13/24	1	
23 23	(11-23) (10-23)	at Miami 12/03/24 vs Troy 11/13/24 BEST 3-POIN1	PERCENTAGE:	
23	(11-23) (10-23) 3PTA	at Miami 12/03/24 vs Troy 11/13/24 BEST 3-POINT .429 (9-21) .478 (11-23)	PERCENTAGE: vs Pacific 11/18/24 at Miami 12/03/24	
23 23 10-19 3 20-29	(11-23) (10-23) 3PTA 3PTA	at Miami 12/03/2 <sup>i</sup> vs Troy 11/13/24 BEST <b>3-POINT</b> .429 (9-21) .478 (11-23) .435 (10-23)	4 <b>PERCENTAGE:</b> vs Pacific 11/18/24 at Miami 12/03/24 vs Troy 11/13/24	
23 23 10-19 3 20-29	(11-23) (10-23) 3PTA	at Miami 12/03/24 vs Troy 11/13/24 BEST 3-POINT .429 (9-21) .478 (11-23)	PERCENTAGE: vs Pacific 11/18/24 at Miami 12/03/24	
23 23 10-19 3 20-29	(11-23) (10-23) BPTA 3PTA US 3PTA	at Miami 12/03/2 vs Troy 11/13/24 BEST 3-POINT .429 (9-21) .478 (11-23) .435 (10-23) .441 (15-34)	PERCENTAGE: vs Pacific 11/18/24 at Miami 12/03/24 vs Troy 11/13/24 vs UMES 11/25/24	
23 23 10-19 3 20-29 <u>30-PLI</u> 4	(11-23) (10-23) 3PTA 3PTA US 3PTA US 3PTA (4-19)	at Miami 12/03/2 vs Troy 11/13/24 BEST 3-POINT 429 (9-21) .478 (11-23) .435 (10-23) .441 (15-34) FEWEST 3-PO vs Lipscomb 11/0	PERCENTAGE: vs Pacific 11/18/24 at Miami 12/03/24 vs Troy 11/13/24 vs UMES 11/25/24 VINTERS MADE:	
23 23 10-19 3 20-29 <u>30-PLI</u> 4 5	(11-23) (10-23) 3PTA 3PTA US 3PTA US 3PTA (4-19) (5-15)	at Miami 12/03/2 vs Troy 11/13/24 BEST 3-POIN1 .429 (9-21) .478 (11-23) .435 (10-23) .441 (15-34) FEWEST 3-PO vs Lipscomb 11/0 vs UTSA 12/07/24	PERCENTAGE: vs Pacific 11/18/24 at Miami 12/03/24 vs Troy 11/13/24 vs UMES 11/25/24 VINTERS MADE: 6/24	
23 23 10-19 3 20-29 <u>30-PLI</u> 4 5 5	(11-23) (10-23) 3PTA 3PTA US 3PTA (4-19) (5-15) (5-17)	at Miami 12/03/2 vs Troy 11/13/24 BEST 3-POINT .429 (9-21) .478 (11-23) .435 (10-23) .435 (10-23) .441 (15-34) FEWEST 3-POO vs Lipscomb 11/0 vs UTSA 12/07/24 vs Illinois 11/28/2	PERCENTAGE:           vs Pacific 11/18/24           at Miami 12/03/24           vs Troy 11/13/24           vs UMES 11/25/24           INTERS MADE:           6/24           4	
23 23 10-19 3 20-29 <u>30-PLI</u> 4 5	(11-23) (10-23) 3PTA 3PTA US 3PTA US 3PTA (4-19) (5-15)	at Miami 12/03/2 vs Troy 11/13/24 BEST 3-POIN1 .429 (9-21) .478 (11-23) .435 (10-23) .441 (15-34) FEWEST 3-PO vs Lipscomb 11/0 vs UTSA 12/07/24	PERCENTAGE:           vs Pacific 11/18/24           at Miami 12/03/24           vs Troy 11/13/24           vs UMES 11/25/24           INTERS MADE:           6/24           4	
23 23 10-19 3 20-29 <u>30-PLI</u> 4 5 5 5	(11-23) (10-23) 3PTA 3PTA US 3PTA (4-19) (5-15) (5-15) (5-17) (5-20) <b>FEV</b>	at Miami 12/03/2 vs Troy 11/13/24 BEST 3-POINT 429 (9-21) .478 (11-23) .435 (10-23) .441 (15-34) FEWEST 3-PO vs Lipscomb 11/0 vs UTSA 12/07/24 vs Illinois 11/28/2 vs Baylor 11/09/2 VEST 3-POINT	PERCENTAGE:           vs Pacific 11/18/24           at Miami 12/03/24           vs Troy 11/13/24           vs UMES 11/25/24           INTERS MADE:           6/24           4	
23 23 10-19 3 20-29 30-PLI 4 5 5 5 5	(11-23) (10-23) 3PTA 3PTA US 3PTA (4-19) (5-15) (5-17) (5-20) <b>FEV</b> (5-15)	at Miami 12/03/2 vs Troy 11/13/24 BEST 3-POINT 429 (9-21) .478 (11-23) .435 (10-23) .441 (15-34) FEWEST 3-PO vs Lipscomb 11/0 vs UTSA 12/07/24 vs Baylor 11/09/2 VEST 3-POINT vs UTSA 12/07/24	PERCENTAGE:           vs Pacific 11/18/24           at Miami 12/03/24           vs Troy 11/13/24           vs UMES 11/25/24           VINTERS MADE:           6/24           4           4           FIERS ATTEMPTED:	
23 23 10-19 3 20-29 <u>30-PLI</u> 4 5 5 5	(11-23) (10-23) 3PTA 3PTA US 3PTA (4-19) (5-15) (5-15) (5-17) (5-20) <b>FEV</b>	at Miami 12/03/2 vs Troy 11/13/24 BEST 3-POINT 429 (9-21) .478 (11-23) .435 (10-23) .441 (15-34) FEWEST 3-PO vs Lipscomb 11/0 vs UTSA 12/07/24 vs Illinois 11/28/2 vs Baylor 11/09/2 VEST 3-POINT	Image: Percentage:           vs Pacific 11/18/24           at Miami 12/03/24           vs Troy 11/13/24           vs UMES 11/25/24           VINTERS MADE:           6/24           4           TERS ATTEMPTED:           4	
23 23 10-19 3 20-29 30-PLI 4 5 5 5 5 15 17	(11-23) (10-23) BPTA 3PTA US 3PTA (4-19) (5-15) (5-17) (5-20) FEV (5-17) (5-17)	at Miami 12/03/2 vs Troy 11/13/24 BEST 3-POINT .429 (9-21) .478 (11-23) .435 (10-23) .441 (15-34) FEWEST 3-POINT vs UTSA 12/07/24 vs Baylor 11/09/2 VEST 3-POINT vs UTSA 12/07/24 vs UIISA 12/07/24	Image: Percentage:           vs Pacific 11/18/24           at Miami 12/03/24           vs Troy 11/13/24           vs UMES 11/25/24           VINTERS MADE:           6/24           4           TERS ATTEMPTED:           4	
23 23 10-19 3 20-29 <u>30-PLI</u> 4 5 5 5 5 15 17 19	(11-23) (10-23) 3PTA 3PTA US 3PTA (4-19) (5-15) (5-17) (5-20) <b>FEV</b> (5-15) (5-17) (4-19) (4-19)	at Miami 12/03/2 vs Troy 11/13/24 BEST 3-POINT 429 (9-21) .478 (11-23) .435 (10-23) .441 (15-34) FEWEST 3-POO vs Lipscomb 11/0 vs UTSA 12/07/24 vs Illinois 11/28/2 vs Baylor 11/09/2 VEST 3-POINT vs UTSA 12/07/24 vs Illinois 11/28/2 vs Baylor 11/09/2 IORST 3-POINT	Image: Percentage:         vs Pacific 11/18/24         at Miami 12/03/24         vs Troy 11/13/24         vs UMES 11/25/24         INTERS MADE:         6/24         4         IERS ATTEMPTED:         4         T PERCENTAGE:	
23 23 10-19 3 20-29 30-PLI 4 4 5 5 5 5 15 17 19 .211	(11-23) (10-23) 3PTA 3PTA US 3PTA (4-19) (5-15) (5-17) (5-20) <b>FEV</b> (5-15) (5-17) (5-17) (4-19) W (4-19)	at Miami 12/03/2 vs Troy 11/13/24 BEST 3-POINT 429 (9-21) .478 (11-23) .435 (10-23) .441 (15-34) FEWEST 3-PO vs Lipscomb 11/0 vs UTSA 12/07/24 vs Baylor 11/09/2 VEST 3-POINT vs UTSA 12/07/24 vs Baylor 11/09/2 VORST 3-POINT vs Lipscomb 11/0	Image: Percentage:         vs Pacific 11/18/24         at Miami 12/03/24         vs Troy 11/13/24         vs UMES 11/25/24         INTERS MADE:         6/24         4         IERS ATTEMPTED:         4         TPERCENTAGE:         6/24	
23 23 10-19 3 20-29 30-PLI 4 5 5 5 5 15 17 19 .211 .250	(11-23) (10-23) 3PTA 3PTA US 3PTA US 3PTA (4-19) (5-15) (5-17) (5-17) (5-17) (4-19) (4-19) (5-20)	at Miami 12/03/2 vs Troy 11/13/24 BEST 3-POINT 429 (9-21) 478 (11-23) 435 (10-23) 441 (15-34) FEWEST 3-POINT vs UTSA 12/07/24 vs Baylor 11/09/2 VEST 3-POINT vs UTSA 12/07/24 vs Baylor 11/09/2 IORST 3-POINT vs Lipscomb 11/0 vs Baylor 11/09/2	I       PERCENTAGE:         vs Pacific 11/18/24         at Miami 12/03/24         vs Troy 11/13/24         vs UMES 11/25/24         VINTERS MADE:         6/24         4         1         1ERS ATTEMPTED:         4         4         5         6/24         4         4         5         6/24	
23 23 10-19 3 20-29 30-PLI 4 4 5 5 5 5 15 17 19 .211	(11-23) (10-23) 3PTA 3PTA US 3PTA (4-19) (5-15) (5-17) (5-20) <b>FEV</b> (5-15) (5-17) (5-17) (4-19) W (4-19)	at Miami 12/03/2 vs Troy 11/13/24 BEST 3-POINT 429 (9-21) .478 (11-23) .435 (10-23) .441 (15-34) FEWEST 3-PO vs Lipscomb 11/0 vs UTSA 12/07/24 vs Baylor 11/09/2 VEST 3-POINT vs UTSA 12/07/24 vs Baylor 11/09/2 VORST 3-POINT vs Lipscomb 11/0	PERCENTAGE:           vs Pacific 11/18/24           at Miami 12/03/24           vs Troy 11/13/24           vs UMES 11/25/24   INTERS MADE:           6/24           4   IERS ATTEMPTED:           4           T PERCENTAGE:           6/24           4	
23 23 10-19 3 20-29 30-PLI 4 4 5 5 5 5 15 17 17 19 .211 .250 .292	(11-23) (10-23) 3PTA 3PTA US 3PTA (4-19) (5-15) (5-17) (5-17) (5-17) (5-17) (5-17) (5-17) (5-17) (4-19) (5-20) (7-24) (5-17)	at Miami 12/03/2 vs Troy 11/13/24 BEST 3-POINT 429 (9-21) .478 (11-23) .435 (10-23) .441 (15-34) FEWEST 3-POO vs Lipscomb 11/0 vs UTSA 12/07/24 vs Illinois 11/28/2 vs Baylor 11/09/2 VEST 3-POINT vs UTSA 12/07/24 vs Illinois 11/28/2 vs Baylor 11/09/2 IORST 3-POINT vs Lipscomb 11/0 vs Baylor 11/09/2 vs Little Rock 11/, vs Illinois 11/28/2	PERCENTAGE:           vs Pacific 11/18/24           at Miami 12/03/24           vs Troy 11/13/24           vs UMES 11/25/24   INTERS MADE: 6/24 4 4 5 FERS ATTEMPTED: 4 4 5 FERS EXTEMPTED: 6/24 4 5 FERS EXTERMATE: 6/24 6 FERS EXTERMATE: 6/24	
23 23 10-19 3 20-29 30-PLI 4 5 5 5 5 15 17 19 .291 .294	(11-23) (10-23) 3PTA 3PTA US 3PTA US 3PTA (4-19) (5-15) (5-17) (5-20) (5-17) (4-19) (5-20) (7-24) (5-17)	at Miami 12/03/2 vs Troy 11/13/24 BEST 3-POINT 429 (9-21) .478 (11-23) .435 (10-23) .441 (15-34) FEWEST 3-POO vs Lipscomb 11/0 vs UTSA 12/07/24 vs Illinois 11/28/2 vs Baylor 11/09/2 VEST 3-POINT vs UTSA 12/07/24 vs Illinois 11/28/2 VST 3-POINT vs Lipscomb 11/0 vs Baylor 11/09/2 vs Little Rock 11/ vs Illinois 11/28/2 MOST FREE T	PERCENTAGE:           vs Pacific 11/18/24           at Miami 12/03/24           vs Troy 11/13/24           vs UMES 11/25/24   INTERS MADE:           6/24           4   IERS ATTEMPTED:           4   IPERCENTAGE:           6/24           4   HROWS MADE:	
23 23 10-19 3 20-29 30-PLI 4 4 5 5 5 5 15 17 19 .211 .250 .292 .294 22	(11-23) (10-23) 3PTA 3PTA US 3PTA US 3PTA (4-19) (5-15) (5-15) (5-17) (5-17) (4-19) (4-19) (5-20) (7-24) (5-17) (5-27)	at Miami 12/03/2 vs Troy 11/13/24 BEST 3-POINT 429 (9-21) 478 (11-23) 435 (10-23) 435 (10-23) 441 (15-34) FEWEST 3-POIN vs UTSA 12/07/24 vs Baylor 11/09/2 VEST 3-POINT vs UTSA 12/07/24 vs Baylor 11/09/2 vs Baylor 11/09/2 vs Lisscomb 11/0 vs Lipscomb 11/0 vs Lipscomb 11/0 vs Lipscomb 11/0 vs Lipscomb 11/0 vs Lipscomb 11/0 vs Little Rock 11/ vs Ullinois 11/28/2 MOST FREE T vs Little Rock 11/	Image: Percentage:         vs Pacific 11/18/24         at Miami 12/03/24         vs Troy 11/13/24         vs Troy 11/14/24         vs Troy 11/14/24         vs Troy 11/14/24         vs Troy 11/14/24 <td></td>	
23 23 10-19 3 20-29 30-PLI 4 5 5 5 5 15 17 19 .291 .294	(11-23) (10-23) 3PTA 3PTA US 3PTA US 3PTA (4-19) (5-15) (5-17) (5-20) (5-17) (4-19) (5-20) (7-24) (5-17)	at Miami 12/03/2 vs Troy 11/13/24 BEST 3-POINT 429 (9-21) .478 (11-23) .435 (10-23) .441 (15-34) FEWEST 3-POO vs Lipscomb 11/0 vs UTSA 12/07/24 vs Illinois 11/28/2 vs Baylor 11/09/2 VEST 3-POINT vs UTSA 12/07/24 vs Illinois 11/28/2 VST 3-POINT vs Lipscomb 11/0 vs Baylor 11/09/2 vs Little Rock 11/ vs Illinois 11/28/2 MOST FREE T	Image: Percentage:         vs Pacific 11/18/24         at Miami 12/03/24         vs Troy 11/13/24         vs Troy 11/14/24         vs Troy 11/14/24         vs Troy 11/14/24         vs Troy 11/14/24 <td></td>	
23 23 10-19 3 20-29 30-PLI 4 4 5 5 5 5 15 17 19 .211 .250 .292 .294 22	(11-23) (10-23) 3PTA 3PTA US 3PTA (4-19) (5-15) (5-17) (5-20) (4-19) (4-19) (5-20) (4-19) (5-20) (5-21) (5-20) (5-22) (5-22) (5-22) (22-27) (22-27)	at Miami 12/03/2 vs Troy 11/13/24 BEST 3-POINT 429 (9-21) .478 (11-23) .435 (10-23) .441 (15-34) FEWEST 3-POIN vs Lipscomb 11/0 vs UTSA 12/07/24 vs Baylor 11/09/2 VEST 3-POINT vs UTSA 12/07/24 vs Baylor 11/09/2 VEST 3-POINT vs UTSA 12/07/24 vs Baylor 11/09/2 VS Baylor 11/09/2 VS Baylor 11/09/2 VS Baylor 11/09/2 VS Baylor 11/09/2 Vs Little Rock 11/, vs Ulinois 11/28/2 MOST FREE T vs Little Rock 11/, vs Pacific 11/18/2	Image: Percentage:         vs Pacific 11/18/24         at Miami 12/03/24         vs Troy 11/13/24         vs Troy 11/14/24         vs Troy 11/14/24         vs Troy 11/14/24         vs Troy 11/14/24 <td></td>	
23 23 10-19 3 20-29 30-PLI 4 4 5 5 5 5 5 5 15 17 19 .291 .292 .294	(11-23) (10-23) 3PTA 3PTA US 3PTA (4-19) (5-15) (5-15) (5-17) (5-17) (5-17) (5-17) (5-17) (5-17) (5-17) (5-17) (5-17) (5-17) (5-20) (7-24) (5-17) (20-25) (20-25) (16-27)	at Miami 12/03/2 vs Troy 11/13/24 BEST 3-POINT .429 (9-21) .478 (11-23) .435 (10-23) .441 (15-34) FEWEST 3-POIN vs Lipscomb 11/0 vs UTSA 12/07/24 vs Baylor 11/09/2 VEST 3-POINT vs UTSA 12/07/24 vs Illinois 11/28/2 VS Baylor 11/09/2 vs Lipscomb 11/0 vs Lipscomb 11/0 vs Lipscomb 11/0 vs Lipscomb 11/0 vs Lipscomb 11/0 vs Baylor 11/09/2 vs Little Rock 11/ vs UTISA 12/07/24 ST FREE THR vs Illinois 11/28/2	Image: Percentage:         vs Pacific 11/18/24         at Miami 12/03/24         vs Troy 11/13/24         vs UMES 11/25/24         VINTERS MADE:         6/24         4	
23 23 10-19 3 20-29 30-PLI 4 4 5 5 5 5 15 17 19 292 .294 222 20	(11-23) (10-23) (10-23) 3PTA 3PTA US 3PTA (4-19) (5-17) (5-17) (5-17) (5-17) (5-17) (5-17) (5-17) (5-17) (5-17) (5-17) (5-17) (5-17) (2-27) (22-27) (22-27)	at Miami 12/03/2 vs Troy 11/13/24 BEST 3-POINT 4/29 (9-21) 4/78 (11-23) 4/35 (10-23) 4/35 (10-23) 4/41 (15-34) FEWEST 3-POIN vs Lipscomb 11/0 vs UTSA 12/07/24 vs Baylor 11/09/2 VEST 3-POINT vs UTSA 12/07/24 vs Baylor 11/09/2 VEST 3-POINT vs LITSA 12/07/24 vs Baylor 11/09/2 vs Baylor 11/09/2 vs Lipscomb 11/0 vs baylor 11/09/2 vs Little Rock 11/ vs Ultinois 11/28/2 MOST FREE T vs Little Rock 11/ vs Pacific 11/18/2 ST FREE THR	Image: Percentage:         vs Pacific 11/18/24         at Miami 12/03/24         vs Troy 11/13/24         VINTERS MADE:         6/24         4         22/24         4         PERCENTAGE:         6/24         4         22/24         4         22/24         4         22/24	
23 23 10-19 3 20-29 30-PLI 4 4 5 5 5 5 5 5 15 17 19 .291 .292 .294	(11-23) (10-23) 3PTA 3PTA US 3PTA (4-19) (5-15) (5-15) (5-17) (5-17) (5-17) (5-17) (5-17) (5-17) (5-17) (5-17) (5-17) (5-17) (5-20) (7-24) (5-17) (20-25) (20-25) (16-27)	at Miami 12/03/2 vs Troy 11/13/24 BEST 3-POINT .429 (9-21) .478 (11-23) .435 (10-23) .441 (15-34) FEWEST 3-POIN vs Lipscomb 11/0 vs UTSA 12/07/24 vs Baylor 11/09/2 VEST 3-POINT vs UTSA 12/07/24 vs Illinois 11/28/2 VS Baylor 11/09/2 vs Lipscomb 11/0 vs Lipscomb 11/0 vs Lipscomb 11/0 vs Lipscomb 11/0 vs Lipscomb 11/0 vs Baylor 11/09/2 vs Little Rock 11/ vs UTISA 12/07/24 ST FREE THR vs Illinois 11/28/2	Image: Percentage:         vs Pacific 11/18/24         at Miami 12/03/24         vs Troy 11/13/24         VINTERS MADE:         6/24         4         22/24         4         PERCENTAGE:         6/24         4         22/24         4         22/24         4         22/24	
23 23 10-19 3 20-29 30-PLI 4 4 5 5 5 5 15 17 19 292 .294 222 20	(11-23) (10-23) 3PTA 3PTA US 3PTA (4-19) (5-15) (5-17) (5-17) (5-20) (4-19) (4-19) (5-20) (4-19) (2-27) (20-25) (16-27) (22-27) (20-25)	at Miami 12/03/2 vs Troy 11/13/24 BEST 3-POINT 4/29 (9-21) 4/78 (11-23) 4/35 (10-23) 4/41 (15-34) FEWEST 3-POIN vs Lipscomb 11/0 vs UTSA 12/07/24 vs Baylor 11/09/2 VEST 3-POINT vs UTSA 12/07/24 vs Baylor 11/09/2 VEST 3-POINT vs Lipscomb 11/0 vs Baylor 11/09/2 VS Baylor 11/09/2 VS Baylor 11/09/2 VS Little Rock 11/ vs Little Rock 11/ vs Pacific 11/18/2/ ST FREE THR vs Little Rock 11/ vs Pacific 11/18/2/ ST FREE THR	4         VS Pacific II/18/24         at Miami 12/03/24         vs Troy II/13/24         vs UMES 11/25/24         VINTERS MADE:         6/24         4         1         FERS ATTEMPTED:         4         4         1         PERCENTAGE:         6/24         4         4         4         4         4         4         4         4         4         WOWS MADE:         22/24         4         4         0WS ATTEMPTED:         4         4         0W PERCENTAGE:         0W PERCENTAGE:	
23 23 10-19 3 20-29 30-PLI 4 4 5 5 5 5 15 17 19 292 .294 222 20	(11-23) (10-23) 3PTA 3PTA US 3PTA US 3PTA (4-19) (5-15) (5-15) (5-17) (5-20) (7-24) (5-17) (20-25) (20-25) (20-25) MO (16-27) (20-25) BE	at Miami 12/03/2 vs Troy 11/13/24 BEST 3-POINT 429 (9-21) .478 (11-23) .435 (10-23) .441 (15-34) FEWEST 3-POINT vs Lipscomb 11/0 vs UTSA 12/07/24 vs Baylor 11/09/2 WEST 3-POINT vs UTSA 12/07/24 vs Baylor 11/09/2 WEST 3-POINT vs UTSA 12/07/24 vs Baylor 11/09/2 WEST 3-POINT vs Lipscomb 11/0 vs Baylor 11/09/2 vs Little Rock 11/ vs Pacific 11/18/2 vs Little Rock 11/ vs Pacific 11/18/2	PERCENTAGE:         vs Pacific 11/18/24         at Miami 12/03/24         vs Troy 11/13/24         vs UMES 11/25/24    INTERS MADE:          6/24         4         1ERS ATTEMPTED:         4         1T PERCENTAGE:         6/24         4         1ERS ATTEMPTED:         4         1ERS MADE:         22/24         4         1ERS MADE:         22/24         4         0WS ATTEMPTED:         4	

	WORST FREE THROW PERCENTAGE
500 .556	(7-14) vs Troy 11/13/24 (5-9) at Miami 12/03/24
.556 .571	(3-9) at Miani 12/03/24 (4-7) vs Lipscomb 11/06/24
.593	(16-27) vs Illinois 11/28/24
	MOST REBOUNDS:
49	vs UMES 11/25/24
38	vs UTSA 12/07/24
38 37	vs Little Rock 11/22/24 vs Baylor 11/09/24
	MOST OFFENSIVE REBOUNDS:
12	vs Baylor 11/09/24
10 9 (4x)	vs IIIinois 11/28/24 LAST vs UTSA 12/07/24
7 (47)	
	MOST DEFENSIVE REBOUNDS:
40 30	vs UMES 11/25/24 vs Little Rock 11/22/24
29	vs UTSA 12/07/24
29	vs Lipscomb 11/06/24
	FEWEST REBOUNDS:
30 30	vs Pacific 11/18/24
30 31	vs Troy 11/13/24 vs Illinois 11/28/24
	FEWEST OFFENSIVE REBOUNDS:
3	vs Pacific 11/18/24
6	vs Lipscomb 11/06/24
	FEWEST DEFENSIVE REBOUNDS:
21 21	vs Illinois 11/28/24
21	vs Troy 11/13/24
	MOST ASSISTS:
23 17	vs UMES 11/25/24 at Miami 12/03/24
17	vs Pacific 11/18/24
	FEWEST ASSISTS:
10	vs Lipscomb 11/06/24
12 12	vs Illinois 11/28/24 vs Little Rock 11/22/24
12	VS LILLE NOCK II/LL/L4
16	MOST STEALS:
16 15	vs Troy 11/13/24 vs Little Rock 11/22/24
11	vs Lipscomb 11/06/24
10	vs Pacific 11/18/24
	FEWEST STEALS:
	I ENEOI OI EREO.
5	vs UTSA 12/07/24
5 5 7	UTCA 10/07/04
5	vs UTSA 12/07/24 vs Baylor 11/09/24
5 7	vs UTSA 12/07/24 vs Baylor 11/09/24 at Miami 12/03/24
5 7 7	vs UTSA 12/07/24 vs Baylor 11/09/24 at Miami 12/03/24 vs Illinois 11/28/24 MOST BLOCKED SHOTS: vs Troy 11/13/24
5 7 7	vs UTSA 12/07/24 vs Baylor 11/09/24 at Miami 12/03/24 vs Illinois 11/28/24 MOST BLOCKED SHOTS:
5 7 7 11 6	vs UTSA 12/07/24 vs Baylor 11/09/24 at Miami 12/03/24 vs Illinois 11/28/24 MOST BLOCKED SHOTS: vs Troy 11/13/24 vs Baylor 11/09/24 FEWEST BLOCKED SHOTS:
5 7 7 11 6 2	vs UTSA 12/07/24 vs Baylor 11/09/24 at Miami 12/03/24 vs Illinois 11/28/24 MOST BLOCKED SHOTS: vs Troy 11/13/24 vs Baylor 11/09/24 FEWEST BLOCKED SHOTS: at Miami 12/03/24
5 7 7 11 6	vs UTSA 12/07/24 vs Baylor 11/09/24 at Miami 12/03/24 vs Illinois 11/28/24 MOST BLOCKED SHOTS: vs Troy 11/13/24 vs Baylor 11/09/24 FEWEST BLOCKED SHOTS:
5 7 7 11 6 2 2	vs UTSA 12/07/24 vs Baylor 11/09/24 at Miami 12/03/24 vs Illinois 11/28/24 <b>MOST BLOCKED SHOTS:</b> vs Troy 11/13/24 vs Baylor 11/09/24 <b>FEWEST BLOCKED SHOTS:</b> at Miami 12/03/24 vs Illinois 11/28/24
5 7 7 11 6 2 2 3	vs UTSA 12/07/24 vs Baylor 11/09/24 at Miami 12/03/24 vs Illinois 11/28/24 MOST BLOCKED SHOTS: vs Troy 11/13/24 vs Baylor 11/09/24 FEWEST BLOCKED SHOTS: at Miami 12/03/24 vs Illinois 11/28/24 vs Pacific 11/18/24
5 7 7 7 11 6 2 2 3 4 19	vs UTSA 12/07/24 vs Baylor 11/09/24 at Miami 12/03/24 vs Illinois 11/28/24 MOST BLOCKED SHOTS: vs Troy 11/13/24 vs Baylor 11/09/24 FEWEST BLOCKED SHOTS: at Miami 12/03/24 vs Illinois 11/28/24 vs Pacific 11/18/24 vs Little Rock 11/22/24
5 7 7 11 6 2 2 3 4	vs UTSA 12/07/24 vs Baylor 11/09/24 at Miami 12/03/24 vs Illinois 11/28/24 MOST BLOCKED SHOTS: vs Troy 11/13/24 vs Baylor 11/09/24 FEWEST BLOCKED SHOTS: at Miami 12/03/24 vs Illinois 11/28/24 vs Pacific 11/18/24 vs Little Rock 11/22/24
5 7 7 11 6 2 2 3 4 19 15	vs UTSA 12/07/24 vs Baylor 11/09/24 at Miami 12/03/24 vs Illinois 11/28/24 MOST BLOCKED SHOTS: vs Troy 11/13/24 vs Baylor 11/09/24 FEWEST BLOCKED SHOTS: at Miami 12/03/24 vs Billinois 11/28/24 vs Pacific 11/18/24 vs Little Rock 11/22/24 vs Little Rock 11/22/24 vs Little Rock 11/22/24 vs UTSA 12/07/24 vs Pacific 11/18/24
5 7 7 11 6 2 2 3 4 19 15	vs UTSA 12/07/24 vs Baylor 11/09/24 at Miami 12/03/24 vs Illinois 11/28/24 MOST BLOCKED SHOTS: vs Troy 11/13/24 vs Baylor 11/09/24 FEWEST BLOCKED SHOTS: at Miami 12/03/24 vs Illinois 11/28/24 vs Pacific 11/18/24 vs Little Rock 11/22/24 MOST TURNOVERS: vs Little Rock 11/22/24
5 7 7 11 6 2 2 3 4 19 15 15	vs UTSA 12/07/24 vs Baylor 11/09/24 at Miami 12/03/24 vs Illinois 11/28/24 MOST BLOCKED SHOTS: vs Troy 11/13/24 vs Baylor 11/09/24 FEWEST BLOCKED SHOTS: at Miami 12/03/24 vs Baylor 11/09/24 FEWEST TURNOVERS: vs Little Rock 11/22/24 vs Dacific 11/18/24 vs Dacific 11/18/24 vs Pacific 11/18/24 FEWEST TURNOVERS:

 FEWEST FREE THROWS ATTEMPTED:

 7
 (4-7)
 vs Lipscomb 11/06/24

 9
 (5-9)
 at Miami 12/03/24

			ESI FREE IMR	UW PERCENTAGE
Μ	IIN 10	FTA	.824 (14-17)	vs Baylor 11/09/24
2	0-29	FTA	.800 (20-25)	vs Pacific 11/18/24
3	0-PLl	JS FTA		
			<b>FEWEST FREE</b>	THROWS MADE:
	4	(4-7)	vs Lipscomb 11/0	)6/24
	5	(5-9)	at Miami 12/03/2	4
	7	(7-14)	vs Troy 11/13/24	

OPPONE	NT	PLAYER GAME HIGHS • CAL ERA:
POINTS	23	Kasparas Jakucionis vs Illinois 11/28/24
	23	Elijah Fisher vs Pacific 11/18/24
	22 21	Nijel Pack at Miami 12/03/24 Tomislav Ivisic vs Illinois 11/28/24
FIELD GOALS	9	Nijel Pack at Miami 12/03/24
FIELD GUALS	8	Primo Spears vs UTSA 12/07/24
	8	Elijah Fisher vs Pacific 11/18/24
7 (	(4x)	LAST: Kasparas Jakucionis vs Illinois 11/28/24
FG ATT	19	Primo Spears vs UTSA 12/07/24
	16 16	Nijel Pack at Miami 12/03/24 Lamar Washington vs Pacific 11/18/24
	15	Myles Rigsby vs Troy 11/13/24
3-POINTERS	6	Tomislav Ivisic vs Illinois 11/28/24
	4	Jalen Blackmon at Miami 12/03/24
	4	Jefferson Kouilbaly vs Pacific 11/18/24
	4	Jayden Nunn vs Baylor 11/09/24
3PT ATT	9 9	Marcus Millender vs UTSA 12/07/24 Tomislav Ivisic vs Illinois 11/28/24
	9	Elias Ralph vs Pacific 11/18/24
	8	Mwani Wilkinson vs Little Rock 11/22/24
	8	Johnathan Lawson vs Little Rock 11/22/24
FREE THROWS	7	Kasparas Jakucionis vs Illinois 11/28/24
	6 6	Ante Beljan vs Little Rock 11/22/24 Mwani Wilkinson vs Little Rock 11/22/24
	ь 5	Elias Ralph vs Pacific 11/18/24
	5	Jacob Ognacevic vs Lipscomb 11/06/24
FT ATT	10	Ante Beljan vs Little Rock 11/22/24
	8	Kasparas Jakucionis vs Illinois 11/28/24
	6 6	Mwani Wilkinson vs Little Rock 11/22/24
	6	Elias Ralph vs Pacific 11/18/24 V.J. Edgecombe vs Baylor 11/09/24
	6	Jacob Ognacevic vs Lipscomb 11/06/24
REBOUNDS	12	Johnathan Lawson vs Little Rock 11/22/24
	12	Norchad Omier vs Baylor 11/09/24
	10 10	Matthew Cleveland at Miami 12/03/24 Tomislav Ivisic vs Illinois 11/28/24
	10	Elias Ralph vs Pacific 11/18/24
OFF REB	4	Elias Ralph vs Pacific 11/18/24
	4	Jackson Fields vs Troy 11/13/24
	3	5x
DEF REB	10 9	Tomislav Ivisic vs Illinois 11/28/24
	9	Johnathan Lawson vs Little Rock 11/22/24 Norchad Omier vs Baylor 11/09/24
	8	Matthew Cleveland at Miami 12/03/24
ASSISTS	6	Nijel Pack at Miami 12/03/24
	6	Kylan Boswell vs Illinois 11/28/24
	6 5	Tayton Conerway vs Troy 11/13/24 Johnathan Lawson vs Little Rock 11/22/24
	5	Lamar Washington vs Pacific 11/18/24
	5	V.J. Edgecombe vs Baylor 11/09/24
TURNOVERS	7	Lamar Washington vs Pacific 11/18/24
	7	Marcus Rigsby Jr. vs Troy 11/13/24
	6 6	Isaiah Lewis vs Little Rock 11/22/24 Victor Baldes vs Troy 11/13/24
BLK SHOTS	4	Mo Nije vs UTSA 12/07/24
DEI/ 311013	3	Tomislav Ivisic vs Illinois 11/28/24
STEALS	3	Tai'Reon Joseph vs UTSA 12/07/24
	3	Tayton Conerway vs Troy 11/13/24
	3	Jayden Nunn vs Baylor 11/09/24
	3	Joe Anderson vs Lipscomb 11/06/24

		MOST POINTS:	
90		vs Illinois 11/28/24	L. 77-90
73		at Miami 12/03/24	W. 76-73
72		vs Pacific 11/18/24	W. 91-72
72		vs Baylor 11/09/24	L. 67-72
<u> </u>			_/ = · · · =
		FEWEST POINTS	•
35	(109-35)		
49	(65-49)	vs Troy 11/13/24	
		MOST FIELD GOALS N	IADE:
30	(30-57)	vs Illinois 11/28/24	
30 29	(30-57) (29-60)		

### MOST FIELD GOALS ATTEMPTED: 61 (14-61) vs UMES 11/25/24

	Miami 12/03/24 Pacific 11/18/24
4-001 VS	FdUIIU II/10/24

	DE		
MIN 3		ST FIELD GO	AL PERCENTAGE:
	US FGA	.520 (30-57)	vs Illinois 11/28/24
		.466 (27-58)	vs Baylor 11/09/24
60-PL	US FGA	.483 (29-60)	at Miami 12/03/24
		.400 (24-60)	vs Pacific 11/18/24
	F	<b>EWEST FIEL</b>	D GOALS MADE:
14	(14-61)	vs UMES 11/25/2	4
21	(21-55)	vs Troy 11/13/24	122 124
22 22	(22-59) (22-58)	vs Little Rock 11 vs Lipscomb 11/	
	(LL 30)		50/21
	FEW	EST FIELD G	OALS ATTEMPTED:
55	(21-55)	vs Troy 11/13/24	~
58 58	(27-58) (22-58)	vs Baylor 11/09/ vs Lipscomb 11/	
	(LL 30)	V3 Elp3comb n/	50/24
	WO	RST FIELD G	OAL PERCENTAGE:
.230	(14-61)	vs UMES 11/25/24	4
.373	(22-59)	vs Little Rock 11	
.379	(22-58)	vs Lipscomb 11/	J6/24
		MOST 3-PO	INTERS MADE:
15	(15-31)	vs Illinois 11/28/	
12	(12-35)	vs Pacific 11/18/2	24
9 9	(9-29)	at Miami 12/03/2	
9	(9-27)	vs Lipscomb 11/	J0/24
	M	OST 3-POINT	ERS ATTEMPTED:
35	(12-35)	vs Pacific 11/18/2	
31	(15-31)	vs Illinois 11/28/	24
29	(9-29)	at Miami 12/03/	24
		EST 2-DOIN	T PERCENTAGE:
10-19 3		.333 (9-27)	vs Lipscomb 11/06/24
20-29		.310 (9-29)	at Miami 12/03/24
30-PL	US 2PTA	.484 (15-31)	vs Illinois 11/28/24
		.343 (12-35)	vs Pacific 11/18/24
		FFWFST 3-P	DINTERS MADE:
4	(4-26)	vs UMES 11/25/2	
3	(3-19)	vs Troy 11/13/24	
6	(6-22)	vs Little Rock 11	/22/24
	FFV	FST 3-POIN	TERS ATTEMPTED:
19	(3-19)	vs Troy 11/13/24	TENJ ATTEMITED.
24	(7-24)	vs UTSA 12/07/2	
24	(7-24)	vs Baylor 11/09/	24
	W	UBST 3-DUI	NT PERCENTAGE:
.154	(4-26)	vs UMES 11/25/2	
.158	(3-19)	vs Troy 11/13/24	
.273	(6-22)	vs Little Rock 11	/22/24
		MOCT EDEE	
17	(17-23)	VS Little Rock 11	THROWS MADE:
15	(15-22)	vs Illinois 11/28/	
12	(12-13)	vs Pacific 11/18/2	24
22		ST FREE THE vs Little Rock 11	ROWS ATTEMPTED:
23	(17-23) (15-22)	vs Little Rock II vs Illinois 11/28/	
		vs Baylor 11/09/	
22 17	(11-17)		
17	BE		OW PERCENTAGE:
17 10-19 F	BE	.923 (12-13)	vs Pacific 11/18/24
17 10-19 F 20-29	BE		
17 10-19 F 20-29	BE: FTA FTA	.923 (12-13)	vs Pacific 11/18/24
17 10-19 F 20-29 30 PL	BES FTA FTA US FTA FT	.923 (12-13) .739 (17-23)  EWEST FREE	vs Pacific 11/18/24 vs Little Rock 11/22/24 THROWS MADE:
17 10-19 F 20-29 30 PLI	BE FTA FTA US FTA (3-8)	.923 (12-13) .739 (17-23)  EWEST FREE vs UMES 11/25/2	vs Pacific 11/18/24 vs Little Rock 11/22/24 THROWS MADE:
17 10-19 F 20-29 <u>30 PL1</u> 3 4	BE FTA FTA US FTA US FTA (3-8) (4-7)	.923 (12-13) .739 (17-23)  EWEST FREE vs UMES 11/25/2 vs Troy 11/13/24	vs Pacific 11/18/24 vs Little Rock 11/22/24 THROWS MADE: 4
17 10-19 F 20-29 30 PLI	BE FTA FTA US FTA (3-8)	.923 (12-13) .739 (17-23)  EWEST FREE vs UMES 11/25/2	vs Pacific 11/18/24 vs Little Rock 11/22/24 THROWS MADE: 4
17 10-19 F 20-29 <u>30 PL1</u> 3 4 5	BES FTA FTA US FTA (3-8) (4-7) (5-5_	.923 (12-13) .739 (17-23)  EWEST FREE vs UMES 11/25/2 vs Troy 11/13/24 vs UTSA 12/07/2	vs Pacific 11/18/24 vs Little Rock 11/22/24 THROWS MADE: 4

### FEWEST FREE THROWS ATTEMPTED:

		MEAL LUNCH
5	(5-5)`	vs UTSA 12/07/24
7	(4-7)	vs Troy 11/13/24
8	(6-8)	at Miami 12/03/24
8	(3-8)	vs UMES 11/25/24
9	(7-9)	vs Lipscomb 11/06/24

### WORST FREE THROW PERCENTAGE:

.375	(3-8)	vs UMES 11/25/24
.571	(4-7)	vs Troy 11/13/24
.647	(11-17)	vs Baylor 11/09/24

	MOST REBOUNDS:
37 36	vs Troy 11/13/24 vs Little Rock 11/22/24
34	vs Illinois 11/28/24
	MOST OFFENSIVE REBOUNDS:
13	vs Little Rock 11/22/24
13	vs Troy 11/13/24
28	MOST DEFENSIVE REBOUNDS: vs Illinois 11/28/24
25	at Miami 12/03/24
24	vs Troy 11/13/24
24	vs Lipscomb 11/06/24
22	FEWEST REBOUNDS: vs UTSA 12/07/24
28	vs Pacific 11/18/24
29	vs Lipscomb 11/06/24
	FEWEST OFFENSIVE REBOUNDS:
4	vs UTSA 12/07/24
5 6	vs Lipscomb 11/06/24 vs Illinois 11/28/24
	FEWEST DEFENSIVE REBOUNDS:
18	vs UTSA 12/07/24
20	vs Pacific 11/18/24
23 23	vs UMES 11/25/24 vs Baylor 11/09/24
23	VS Day101 11/07/24
	MOST ASSISTS:
16	vs Illinois 11/28/24
14	at Miami 12/03/24
14	vs Pacific 11/18/24
-	
	EEWECT ACCIETC.
3	FEWEST ASSISTS: vs IMFS 11/25/24
3 7	FEWEST ASSISTS: vs UMES 11/25/24 vs UTSA 12/07/24
	vs UMES 11/25/24
7	vs UMES 11/25/24 vs UTSA 12/07/24 vs Lipscomb 11/06/24
7 8	vs UMES 11/25/24 vs UTSA 12/07/24 vs Lipscomb 11/06/24 MOST STEALS:
7 8 10	vs UMES 11/25/24 vs UTSA 12/07/24 vs Lipscomb 11/06/24 <b>MOST STEALS:</b> vs Pacific 11/18/24
7 8	vs UMES 11/25/24 vs UTSA 12/07/24 vs Lipscomb 11/06/24 MOST STEALS:
7 8 10 8	vs UMES 11/25/24 vs UTSA 12/07/24 vs Lipscomb 11/06/24 <b>MOST STEALS:</b> vs Pacific 11/18/24 vs UTSA 12/07/24
7 8 10 8 8	vs UMES 11/25/24 vs UTSA 12/07/24 vs Lipscomb 11/06/24 <b>MOST STEALS:</b> vs Pacific 11/18/24 vs UTSA 12/07/24 vs Troy 11/13/24 vs Lipscomb 11/06/24
7 8 10 8 8 8	vs UMES 11/25/24 vs UTSA 12/07/24 vs Lipscomb 11/06/24 <b>MOST STEALS:</b> vs Pacific 11/18/24 vs UTSA 12/07/24 vs Troy 11/13/24 vs Lipscomb 11/06/24 FEWEST STEALS:
7 8 10 8 8 8 3	vs UMES 11/25/24 vs UTSA 12/07/24 vs Lipscomb 11/06/24 ws Pacific 11/18/24 vs UTSA 12/07/24 vs Troy 11/13/24 vs Lipscomb 11/06/24 FEWEST STEALS: at Miami 12/03/24
7 8 10 8 8 8	vs UMES 11/25/24 vs UTSA 12/07/24 vs Lipscomb 11/06/24 <b>MOST STEALS:</b> vs Pacific 11/18/24 vs UTSA 12/07/24 vs Troy 11/13/24 vs Lipscomb 11/06/24 FEWEST STEALS:
7 8 10 8 8 8 3 4	vs UMES 11/25/24 vs UTSA 12/07/24 vs Lipscomb 11/06/24 <b>MOST STEALS:</b> vs Pacific 11/18/24 vs UTSA 12/07/24 vs Troy 11/13/24 vs Lipscomb 11/06/24 <b>FEWEST STEALS:</b> at Miami 12/03/24 vs UMES 11/25/24 vs Baylor 11/09/24
7 8 10 8 8 8 8 8 9 9 9 9 9 9 9 9 9 9 9 9 9 9	vs UMES 11/25/24 vs UTSA 12/07/24 vs Lipscomb 11/06/24 <b>MOST STEALS:</b> vs Pacific 11/18/24 vs UTSA 12/07/24 vs Troy 11/13/24 vs Lipscomb 11/06/24 <b>FEWEST STEALS:</b> at Miami 12/03/24 vs UMES 11/25/24 vs Baylor 11/09/24 <b>MOST BLOCKED SHOTS:</b>
7 8 10 8 8 8 3 4 6	vs UMES 11/25/24 vs UTSA 12/07/24 vs Lipscomb 11/06/24 ws Pacific 11/18/24 vs UTSA 12/07/24 vs Troy 11/13/24 vs Lipscomb 11/06/24 FEWEST STEALS: at Miami 12/03/24 vs UMES 11/25/24 vs Baylor 11/09/24 MOST BLOCKED SHOTS: vs Troy 11/13/24
7 8 10 8 8 8 8 4 6	vs UMES 11/25/24 vs UTSA 12/07/24 vs Lipscomb 11/06/24 ws Pacific 11/18/24 vs UTSA 12/07/24 vs Troy 11/13/24 vs Lipscomb 11/06/24 FEWEST STEALS: at Miami 12/03/24 vs UMES 11/25/24 vs Baylor 11/09/24 MOST BLOCKED SHOTS: vs Troy 11/13/24 vs UTSA 12/07/24
7 8 10 8 8 8 3 4 6	vs UMES 11/25/24 vs UTSA 12/07/24 vs Lipscomb 11/06/24 ws Pacific 11/18/24 vs UTSA 12/07/24 vs Troy 11/13/24 vs Lipscomb 11/06/24 FEWEST STEALS: at Miami 12/03/24 vs UMES 11/25/24 vs Baylor 11/09/24 MOST BLOCKED SHOTS: vs Troy 11/13/24
7 8 10 8 8 8 8 6	vs UMES 11/25/24 vs UTSA 12/07/24 vs Lipscomb 11/06/24 ws Pacific 11/18/24 vs UTSA 12/07/24 vs Troy 11/13/24 vs Lipscomb 11/06/24 FEWEST STEALS: at Miami 12/03/24 vs UMES 11/25/24 vs Baylor 11/09/24 MOST BLOCKED SHOTS: vs Troy 11/13/24 vs UTSA 12/07/24 at Miami 12/03/24 vs UISA 12/07/24 at Miami 12/03/24 vs Illinois 11/28/24
7 8 10 8 8 8 3 4 6 5 4 4 4 4	vs UMES 11/25/24 vs UTSA 12/07/24 vs Lipscomb 11/06/24 <b>MOST STEALS:</b> vs Pacific 11/18/24 vs UTSA 12/07/24 vs Troy 11/13/24 vs Lipscomb 11/06/24 <b>FEWEST STEALS:</b> at Miami 12/03/24 vs UMES 11/25/24 vs Baylor 11/09/24 <b>MOST BLOCKED SHOTS:</b> vs Troy 11/13/24 vs UTSA 12/07/24 at Miami 12/03/24 vs UTSA 12/07/24 at Miami 12/03/24 vs UTSA 12/07/24 <b>FEWEST BLOCKED SHOTS:</b>
7 8 10 8 8 8 3 4 6 5 4 4 4 4 4 0	vs UMES 11/25/24 vs UTSA 12/07/24 vs Lipscomb 11/06/24 <b>MOST STEALS:</b> vs Pacific 11/18/24 vs UTSA 12/07/24 vs Lipscomb 11/06/24 <b>FEWEST STEALS:</b> at Miami 12/03/24 vs UMES 11/25/24 vs Baylor 11/09/24 <b>MOST BLOCKED SHOTS:</b> vs Troy 11/13/24 vs UTSA 12/07/24 at Miami 12/03/24 vs UTSA 12/07/24
7 8 10 8 8 8 3 4 6 5 4 4 4 4	vs UMES 11/25/24 vs UTSA 12/07/24 vs Lipscomb 11/06/24 <b>MOST STEALS:</b> vs Pacific 11/18/24 vs UTSA 12/07/24 vs Troy 11/13/24 vs Lipscomb 11/06/24 <b>FEWEST STEALS:</b> at Miami 12/03/24 vs UMES 11/25/24 vs Baylor 11/09/24 <b>MOST BLOCKED SHOTS:</b> vs Troy 11/13/24 vs UTSA 12/07/24 at Miami 12/03/24 vs UTSA 12/07/24 at Miami 12/03/24 vs UTSA 12/07/24 <b>FEWEST BLOCKED SHOTS:</b>
7 8 10 8 8 8 3 4 6 5 4 4 4 4 4 0	vs UMES 11/25/24 vs UTSA 12/07/24 vs Lipscomb 11/06/24 <b>MOST STEALS:</b> vs Pacific 11/18/24 vs UTSA 12/07/24 vs Troy 11/13/24 vs Lipscomb 11/06/24 <b>FEWEST STEALS:</b> at Miami 12/03/24 vs Baylor 11/09/24 <b>MOST BLOCKED SHOTS:</b> vs Troy 11/13/24 vs UTSA 12/07/24 at Miami 12/03/24 vs UTSA 12/07/24 at Miami 12/03/24 vs Illinois 11/28/24 <b>FEWEST BLOCKED SHOTS:</b> vs Pacific 11/18/24 LAST vs UMES 11/25/24
7 8 10 8 8 8 3 4 6 5 4 4 4 4 0 1 (4x) 24	vs UMES 11/25/24 vs UTSA 12/07/24 vs Lipscomb 11/06/24 <b>MOST STEALS:</b> vs Pacific 11/18/24 vs UTSA 12/07/24 vs Troy 11/13/24 vs Lipscomb 11/06/24 <b>FEWEST STEALS:</b> at Miami 12/03/24 vs UMES 11/25/24 vs Baylor 11/09/24 <b>MOST BLOCKED SHOTS:</b> vs Troy 11/13/24 vs UTSA 12/07/24 at Miami 12/03/24 vs UTSA 12/24
7 8 10 8 8 8 3 4 6 5 4 4 4 4 4 0 1 (4x) 24 19	vs UMES 11/25/24 vs UTSA 12/07/24 vs Lipscomb 11/06/24 <b>MOST STEALS:</b> vs Pacific 11/18/24 vs UTSA 12/07/24 vs Troy 11/13/24 vs Lipscomb 11/06/24 <b>FEWEST STEALS:</b> at Miami 12/03/24 vs Baylor 11/09/24 <b>MOST BLOCKED SHOTS:</b> vs Troy 11/13/24 vs UTSA 12/07/24 at Miami 12/03/24 vs UTSA 12/07/24 at Miami 12/03/24 vs Illinois 11/28/24 <b>FEWEST BLOCKED SHOTS:</b> vs Pacific 11/18/24 LAST vs UMES 11/25/24
7 8 10 8 8 8 8 6 5 4 4 4 4 4 0 1 (4x) 24 19 19	vs UMES 11/25/24 vs UTSA 12/07/24 vs Lipscomb 11/06/24 <b>MOST STEALS:</b> vs Pacific 11/18/24 vs UTSA 12/07/24 vs Troy 11/13/24 vs Lipscomb 11/06/24 <b>FEWEST STEALS:</b> at Miami 12/03/24 vs Baylor 11/09/24 <b>MOST BLOCKED SHOTS:</b> vs Troy 11/13/24 vs UTSA 12/07/24 at Miami 12/03/24 vs UTSA 12/07/24 at Miami 12/03/24 vs UTSA 12/07/24 at Miami 12/03/24 vs Illinois 11/28/24 <b>FEWEST BLOCKED SHOTS:</b> vs Pacific 11/18/24 LAST vs UMES 11/25/24 vs Troy 11/13/24 vs UMES 11/25/24 vs UMES 11/25/24 vs Little Rock 11/22/24
7 8 10 8 8 8 3 4 6 5 4 4 4 4 4 0 1 (4x) 24 19	vs UMES 11/25/24 vs UTSA 12/07/24 vs Lipscomb 11/06/24 <b>MOST STEALS:</b> vs Pacific 11/18/24 vs UTSA 12/07/24 vs Troy 11/13/24 vs Lipscomb 11/06/24 <b>FEWEST STEALS:</b> at Miami 12/03/24 vs Baylor 11/09/24 <b>MOST BLOCKED SHOTS:</b> vs Troy 11/13/24 vs UTSA 12/07/24 at Miami 12/03/24 vs UTSA 12/07/24 at Miami 12/03/24 vs Illinois 11/28/24 <b>FEWEST BLOCKED SHOTS:</b> vs Pacific 11/18/24 LAST vs UMES 11/25/24
7 8 10 8 8 8 8 6 5 4 4 4 4 4 0 1 (4x) 24 19 19	vs UMES 11/25/24 vs UTSA 12/07/24 vs Lipscomb 11/06/24 <b>MOST STEALS:</b> vs Pacific 11/18/24 vs UTSA 12/07/24 vs Troy 11/13/24 vs Lipscomb 11/06/24 <b>FEWEST STEALS:</b> at Miami 12/03/24 vs UMES 11/25/24 vs Baylor 11/09/24 <b>MOST BLOCKED SHOTS:</b> vs Troy 11/13/24 vs UTSA 12/07/24 at Miami 12/03/24 vs UTSA 12/07/24 at Miami 12/03/24 vs Illinois 11/28/24 <b>FEWEST BLOCKED SHOTS:</b> vs Pacific 11/18/24 LAST vs UMES 11/25/24 <b>MOST TURNOVERS:</b> vs Troy 11/13/24 vs UMES 11/25/24 vs UMES 11/25/24 vs Libtle Rock 11/22/24 vs Lipscomb 11/06/24
7 8 10 8 8 8 8 6 5 4 4 4 4 4 0 1 (4x) 24 19 19	vs UMES 11/25/24 vs UTSA 12/07/24 vs Lipscomb 11/06/24 <b>MOST STEALS:</b> vs Pacific 11/18/24 vs UTSA 12/07/24 vs Troy 11/13/24 vs Lipscomb 11/06/24 <b>FEWEST STEALS:</b> at Miami 12/03/24 vs Baylor 11/09/24 <b>MOST BLOCKED SHOTS:</b> vs Troy 11/13/24 vs UTSA 12/07/24 at Miami 12/03/24 vs UTSA 12/07/24 at Miami 12/03/24 vs UTSA 12/07/24 at Miami 12/03/24 vs Illinois 11/28/24 <b>FEWEST BLOCKED SHOTS:</b> vs Pacific 11/18/24 LAST vs UMES 11/25/24 vs Troy 11/13/24 vs UMES 11/25/24 vs UMES 11/25/24 vs Little Rock 11/22/24
7 8 10 8 8 8 8 6 5 4 4 4 4 4 4 0 1 (4x) 24 19 19 19 19 19 19	vs UMES 11/25/24 vs UTSA 12/07/24 vs Lipscomb 11/06/24 <b>MOST STEALS:</b> vs Pacific 11/18/24 vs UTSA 12/07/24 vs Troy 11/13/24 vs Lipscomb 11/06/24 <b>FEWEST STEALS:</b> at Miami 12/03/24 vs Baylor 11/09/24 <b>MOST BLOCKED SHOTS:</b> vs Troy 11/13/24 vs UTSA 12/07/24 at Miami 12/03/24 vs Pacific 11/18/24 LAST vs UMES 11/25/24 <b>MOST TURNOVERS:</b> vs Troy 11/13/24 vs UMES 11/25/24 vs Troy 11/13/24 vs UMES 11/25/24 vs Troy 11/13/24 vs UMES 11/25/24 vs Lipscomb 11/06/24 <b>FEWEST TURNOVERS:</b> vs Baylor 11/09/24 vs UMES 11/20/24
7 8 10 8 8 8 8 3 4 6	vs UMES 11/25/24 vs UTSA 12/07/24 vs Lipscomb 11/06/24 ws Pacific 11/18/24 vs UTSA 12/07/24 vs Troy 11/13/24 vs Lipscomb 11/06/24 FEWEST STEALS: at Miami 12/03/24 vs UMES 11/25/24 vs Baylor 11/09/24 MOST BLOCKED SHOTS: vs Troy 11/13/24 vs UTSA 12/07/24 at Miami 12/03/24 vs UTSA 12/07/24 at Miami 12/03/24 vs UTSA 12/07/24 at Miami 12/03/24 vs UMES 11/25/24 vs Pacific 11/18/24 LAST vs UMES 11/25/24 vs Troy 11/13/24 vs UMES 11/25/24 vs Little Rock 11/22/24 vs Little Rock 11/22/24 vs Little Rock 11/22/24 vs Little Rock 11/22/24 vs Lipscomb 11/06/24

### COUNTDOWN TO 200 STEALS 0036



6-4, 205, G, Grad. Sr. || Gary, Ind. || 21st Century Charter HS || Florida Atlantic

- First Name is Pronounced: john-ELL ... Known as "Nelly"
   Graduated from FAU in the summer of 2024 with a degree in Business ... Is pursuing a second undergraduate degree in Arts & Sciences at Arkansas
- Son of John and Lucresia Davis ... Older siblings: Sister Jaunesia ... Brothers Jonathan and Jeffrey.
- · 2024 NABC All-District 24 first team || · 2024 AAC co-Player of the Year || · 2024 All-AAC first team || • 2023 NABC All-District 17 first team || • 2023 Conference USA Sixth Player of the Year || • 2023 All-C-USA first team || • 2023 C-USA All-Tournament Team

•1st 5 GAMES	4-19 3PT	.211
LAST 4 GAMES	11-20 3PT	.555

### 2024-25 HIGHLIGHTS

- LIPCOMB: 2nd on the team with 15 points and 2nd in six rebounds
- PACIFIC: Tied for the team lead with six rebounds and made 2-of-3 from deep.
- LITTLE ROCK: Was a team-best +20 in his 31:21 played with two assists and two steals
- UMES: Got on track, hitting his first 3-point attempt and finishing 4-of-7 from deep for 16 points ... Added five rebounds, four assists and two steals.
- •vs ILLINOIS: Dished out a season-high six assists (6 of the team's 12 for the game)
- at MIAMI: Tied for the team lead with five rebounds and twp steals ... Sank 3-of-6 from deep and scored 11 of his 12 points in the second half in the come-from-behind win.
- •vs UTSA: Once again had a strong second half to help the Hogs in the come-from-behind win ... Scored 13 points, 10 in the second half ... Was 4-of-5 from the field (2-of-3 3PT) in the period.

### **PRESEASON HONORS**

 John R. Wooden Award Preseason Top 50 List • 1 of 20 on NABC Division I Player of the Year List • 1 of 50 on Naismith Trophy Player of the Year List 1 of 50 on Lute Olson Player of the Year Watch List

- 1 of 20 on Jerry West Shooting Guard of the Year List
- All-America (3rd Team) CBS Sports • All-America (3rd Team) - Sports Illustrated
- All-America (3rd Team) Fox Sports
- All-America (HM) AP
- All-American (votes) by The Athletic
- All-SEC (2nd Team) SEC Media
- All-SEC (2nd Team) SEC Coaches
- All-SEC (2nd Team) USA TODAY Network
- #1 overall transfer On3
- #1 "Impact Transfer" by Field of 68
- #2 overall transfer NCAA.com
- #2 overall transfer CBS Sports
- 1 of 30 "Impact Transfers" College Hoops Today • #22 on Top 100 Players for '24-25 - ESPN
- #49 on Top 100 Players for '24-25 CBS Sports



11.5

AWARD

FG AT	TEMPT	ED
Season:	12	vs Lipscomb (11/06/24)
Career:	27	vs Arizona (12/03/23)
SEC:		
3-P01	NT FG	MADE
Season:	4	vs UMES (11/25/24)
Career:	6 (2x)	LAST vs North Texas (01/28/24)
SEC:		
3-PT	FG ATT	EMPTS
Season:	7	vs UMES (11/25/24)
Career:	9 (3x)	LAST vs North Texas (01/28/24)
SEC:		
FT MA	DE	
Season:	4	vs Baylor (11/09/24)
Career:	10	vs UAB (01/05/23)
SEC:		
FT AT	TEMPT	
Season:	4	vs Baylor (11/09/24)
Career:	11	vs UAB (01/05/23)
SEC:		
REBO		
Season:	6 (2x)	LAST vs Pacific (11/18/24)
Career:	12 (2x)	LAST vs Bryant (11/19/23)
SEC:		
ASSIS	TS	
Season:	6	vs Illinois (11/28/24)
Career:	8	vs Tulane (01/11/24)
SEC:		
STEAI	.s	
Season:	2 (3x)	LAST at Miami (12/03/24)
Career:	5	vs Fairleigh Dickinson (03/19/23)
SEC:		
BLOCI	(ED SH	
Season:		LAST vs UTSA (12/07/24)
Career:	2 (2x)	LAST vs La. Tech (02/03/22)
SEC:		
MINUT	ES	
Season:	36:15	vs Lipscomb (11/06/24)
Career:	48:32	vs Arizona (12/23/23)

				J	UHN		19:11	15	2024	-25	9.	WE S		L S									
Opponent	Date	GS	Min	FG	FGA	Pct	3FG	3A	Pct	FT	FTA	Pct	0	D	Tot	Avg	PF	FO	A	TO	Blk	Stl	Pts
LIPSCOMB	11/06/24	*	36	7	12	.583	1	4	.250	0	0	.000	1	5	6	6.0	0	0	1	2	1	1	15
vs Baylor	11/09/24	*	22	2	9	.222	0	5	.000	4	4	1.000	2	1	3	4.5	3	0	1	1	0	0	8
TROY	11/13/24	*	32	3	9	.333	1	4	.250	0	0	.000	1	4	5	4.7	3	0	0	1	0	0	7
PACIFIC	11/18/24	*	33	3	5	.600	2	3	.667	0	0	.000	0	6	6	5.0	3	0	1	3	0	0	8
LITTLE ROCK	11/22/24	*	31	1	5	.200	0	3	.000	0	0	.000	1	2	3	4.6	2	0	2	2	0	2	2
UMES	11/25/24	*	26	5	8	.625	4	7	.571	2	2	1.000	0	6	6	4.8	0	0	4	1	0	2	16
vs Illinois	11/28/24	*	32	1	3	.333	1	2	.500	0	0	.000	1	1	2	4.4	2	0	6	1	0	2	3
at Miami (FL)	12/03/24	*	27	4	7	.571	3	6	.500	1	2	.500	1	4	5	4.5	4	0	0	1	0	2	12
UTSA	12/07/24	*	34	5	7	.714	3	5	.600	0	0	.000	0	1	1	4.1	1	0	3	4	1	0	13
Totals		9	273	31	65	.477	15	39	.385	7	8	.875	7	30	37	4.1	18	0	18	16	2	9	84

### COUNTDOWN TO 300 ASSISTS 0062 **@KOBNelly**



10 **ORACKS** 

# **DOUBLE-DOUBLES (6)**

JUNIUR (dl FAU)		(3)
11/14/22 • at Florida	19 pts	10 reb
12/17/22 • FIU	13 pts	10 reb
03/19/23 • vs Fairleigh-Dickinson	29 pts	12 reb
SENIOR (at FAU)		(3)
SENIOR (at FAU) 11/18/23 • BYRANT	17 pts	(3) 12 reb
	17 pts 24 pts	
11/18/23 • BYRANT		12 reb

02/00/2	24 • dl U/	
D	AVIS	PERSONAL BESTS
POINT		
Season:	16	vs UMES (11/25/24)
Career:	35	vs Arizona (12/03/23)
SEC:		
FG MA	DE	
Season:	7	vs Lipscomb (11/06/24)
Career:	15	vs Arizona (12/03/23)
SEC:		
FG AT	TEMPT	ED
Season:	12	vs Lipscomb (11/06/24)
Career:	27	vs Arizona (12/03/23)
SEC:		
3-POII	NT FG	MADE
Season:	4	vs UMES (11/25/24)
Career:	6 (2x)	LAST vs North Texas (01/28/24)
SEC:		
3-PT		EMPTS
Season:	7	vs UMES (11/25/24)
Career:	9 (3x)	LAST vs North Texas (01/28/24)
SEC:		
FT MA	DE	
Season:	4	vs Baylor (11/09/24)
Career:	10	vs UAB (01/05/23)
SEC:		
FT AT		
Season:	4	vs Baylor (11/09/24)
Career:	11	vs UAB (01/05/23)
SEC:		
REBOL		
Season:	6 (2x)	LAST vs Pacific (11/18/24)
Career:	12 (2x)	LAST vs Bryant (11/19/23)
SEC:		
ASSIS		III: : (11/00/04)
Season:	6	vs Illinois (11/28/24)
Career:	8	vs Tulane (01/11/24)
SEC:	~	
STEAL		LACT -+ Ni
Season:	2 (3x)	LAST at Miami (12/03/24)
Career:	5	vs Fairleigh Dickinson (03/19/23)
SEC:		
	LED SH	
Season:	1 (2x)	LAST vs UTSA (12/07/24)
Season: Career:		LAST VS UTSA (12/01/24) LAST vs La. Tech (02/03/22)
Season: Career: SEC:	1 (2x) <b>2 (2x)</b>	
Season: Career: SEC: MINUT	1 (2x) 2 (2x) ES	LAST vs La. Tech (02/03/22)
Season: Career: SEC: MINUT Season:	1 (2x) 2 (2x) ES 36:15	LAST vs La. Tech (02/03/22) vs Lipscomb (11/06/24)
Career: SEC: MINUT	1 (2x) 2 (2x) ES	LAST vs La. Tech (02/03/22)

JOHNELL DAVIS CAREER STATISTICS																									
Year	GP	GS	Min	Avg	FG	FGA	Pct	3FG	3FGA	Pct	FT	FTA	Pct	0ff	Def	Tot	Avg	PF	F0	Ast	T0	Blk	Stl	Pts	Avg
2020-21 (FAU)	23	0	224	9.7	29	61	.475	6	26	.231	10	13	.769	25	39	64	2.8	27	0	24	17	4	13	74	3.2
2021-22 (FAU)	34	3	646	19.0	81	175	.463	23	69	.333	45	56	.804	37	106	143	4.2	70	0	34	44	7	37	230	6.8
2022-23 (FAU)	37	16	962	26.0	176	362	.486	45	126	.357	112	131	.855	43	158	201	5.4	66	- 1	61	68	5	56	509	13.8
2023-24 (FAU)	34	34	1098	32.3	214	443	.483	58	140	.414	132	154	.857	47	166	213	6.3	96	1	100	97	7	49	618	18.2
2024-25 (ARK)	9	9	273	30.3	31	65	.477	15	39	.385	7	8	.875	7	30	37	4.1	18	0	18	16	2	9	84	9.3
TOTAL	137	62	3203	23.4	531	1106	.480	147	400	.368	306	362	.845	159	499	658	4.8	277	2	237	242	25	164	1515	11.1

NAISM#TH TROPHY

6-2, 185, G, Fr. || Bronx, N.Y. | Archbishop Stepinac HS

BOOGIE FLAND

• First name is Johnuel (pronounced JOHN-well) but has been called "Boogie" since he was six as he was always dancing ... Major: Arts & Sciences

- Son of Johnuel Fland and Shakima Smith
- Has three younger siblings, Brother, RJ Archer, and Sisters Aly Fland and Riley Archer.
- HIGH SCHOOL: 2024 McDonald's All-American || 2024 Jordan Brand Classic || 2024 USA Basketball Nike Hoop Summit selection || • Voted Mr. New York Basketball
- TEAM USA: 2024 USA Basketball Men's Junior National Select Team || Played for 2022 USA Basketball U17 National Team and helped team to a gold medal at the 2022 FIBA

### **PRESEASON HONORS**

 1 of 20 on Jerry West Shooting Guard of the Year Watch List #8 "Impact Freshman" by Field of 68

💥 @boogiefland 👩 @boogieee

U17 World Cup

### IN THE SEC:

• 2nd in assists (5.0) • 5th in minutes (32.65) • 7th in AST/TO (2.67) • 18th in scoring (15.0)

### 2024-25 HIGHLIGHTS

- LIPSCOMB: In his collegiate debut, led the Hogs in scoring with 17 while adding a team-best three assists.
- vs BAYLOR: Pumped in 17 points, making 3-of-5 from deep and 4-of-4 at the line) with a team-best seven assists ... His five rebounds were second best on the team ... Five of his assist and four of his rebounds were in the second half.
- TROY: Scored 12 points, going 2-of-3 from deep) with seven assists and three steals ... Had five second-half assists ... In a decisive 7-0 run, Fland had two assists, a steal and capped the run with a 3-pointer.
- PACIFIC: Scored a season-high 20-points, going 2-of-4 from deep and 6-of-6 at the line ... Added a season-high four steals.
- LITTLE ROCK: For the second game in a row, eclipsed 20 points with a season-high 21, scoring 13 in the first half (5-of-5 FG, 2-of-2 3PT) ... For the third time, dished out a season-high seven assists while adding three steals.
- UMES: Led the team with six assists and scored 16 points (second-best on the team) with five rebounds ... Was 5-of-7 from the field (2-od-2 from 3PT) and 4-of-4 at the line.
- at MIAMI: Led Arkansas with 18 points and six assists in the come-from behind win ... Had 10 points and four assists in the second half ... More specifically, he scored five points in a decisive 8-0 run at the end of the game to help secure the win including two free throws with 2:25 left to tie the game at 71 and, after getting a key defensive rebound, sank a 3-pointer with 1:47 left to give the Hogs a lead it wouldn't surrender ... After Miami scored to get within one, Fland drilled a jumper off the left elbow to provide the 76-73 final score.
- vs UTSA: For the fourth time, dished out a season-best seven assists ... Added a season-best six rebounds with six points.

				:	800	GIE	FLAN	D	2024	-25	GA	ME S		S										
Opponent	Date	GS	Min	FG	FGA	Pct	3FG	3A	Pct	FT	FTA	Pct	0	D	Tot	Avg	PF	FO	A	TO	Blk	Stl	Pts	Avg
LIPSCOMB	11/06/24	*	36	7	18	.389	1	8	.125	2	2	1.000	0	3	3	3.0	0	0	3	1	0	1	17	17.0
vs Baylor	11/09/24	*	39	5	13	.385	3	5	.600	4	4	1.000	1	4	5	4.0	2	0	7	0	0	1	17	17.0
TROY	11/13/24	*	33	3	7	.429	2	3	.667	4	8	.500	0	0	0	2.7	0	0	7	4	0	3	12	15.3
PACIFIC	11/18/24	*	31	6	10	.600	2	4	.500	6	6	1.000	1	2	3	2.8	3	0	3	2	0	4	20	16.5
LITTLE ROCK	11/22/24	*	38	6	11	.545	3	5	.600	6	7	.857	1	3	4	3.0	3	0	7	4	0	3	21	17.4
UMES	11/25/24	*	27	5	7	.714	2	2	1.000	4	4	1.000	0	5	5	3.3	1	0	6	0	0	1	16	17.2
vs Illinois	11/28/24	*	25	2	12	.167	0	3	.000	4	5	.800	0	4	4	3.4	4	0	1	2	0	0	8	15.9
at Miami (FL)	12/03/24	*	33	6	13	.462	4	9	.444	2	2	1.000	0	4	4	3.5	3	0	6	2	0	0	18	16.1
UTSA	12/07/24	*	31	3	11	.273	0	3	.000	0	1	.000	1	5	6	3.8	1	0	7	4	0	1	6	15.0
Totals		9	293	43	102	.422	17	42	.405	32	- 39	.821	4	30	- 34	3.8	17	0	47	19	0	14	135	15.0



ERRY WEST AWARD

								BO	DOGIE	FLAN	D CAI	REER	<b>STATI</b> S	STICS	;									
Year	GP	GS	Min	Avg	FG	FGA	Pct	3FG	3FGA	Pct	FT	FTA	Pct	0ff	Def	Tot	Avg	PF F(	) Ast	T0	Blk	Stl	Pts	Avg
2024-25	9	9	293	32.6	43	102	.422	17	42	.405	32	39	.821	4	30	34	3.8	17 (	) 47	19	0	14	135	15.0

# **ADOU THIERO** 6-8, 220, F, Jr. || Pittsburgh, Pa. || Quaker Valley HS || Kentucky

<u> @Adou\_Thiero</u>

### 👩 @adou\_thiero

• Name is Pronounced: uh-DEW thEErow (like Hero) ... Major: Communications ... Son of Almamy Thiero and Mariam Sy, both natives of Mali ... Has three sisters, Oumou, Yassa, Nudiya ... Chose No. 3 because it was the same number his father wore ... His father played for Coach Calipari at Memphis (2002-06) ... His mother was a star at NAIA Oklahoma City University before being drafted No. 33 overall in the 2006 WNBA Draft by the Washington Mystics.

•Has tied or set a career-bests in almost every stat in each of the 9 games this season

### **PRESEASON HONORS**

• #70 player - CBS Sports transfer rankings

• IN THE SEC/NCAA: 1st / 23rd in FT Made (67) 2nd / 26th in FG% (.615) 6th / 57th in scoring (18.6 avg) 7th / 47th in Steals (2.22 avg) / 5th / 50th in total steals (20)

### 2024-25 HIGHLIGHTS

• LIPSCOMB: Tied his then career high with three steals

- vs BAYLOR: Had a then career-high 24 points, making career-highs with 10 FG and 3 3PT ... Also led the team with six rebounds while adding two assists and two blocked shots ... Scored six of Arkansas' 11 points in an 11-2 run to start the second half to tie the game at 42.
- TROY: Tied for the team lead with 19 points and led the team with seven rebounds ... 12 of the points and six of the rebounds came in the second half ... During a decisive 7-0 run, Thiero had an alley-oop dunk, a fastbreak layup and assist on a Boogie Fland 3-pointer.
- PACIFIC: Led the team with 23 points and tied for the team lead with six rebounds and four steals ... The four steals were then a career high
- Was 8-of-10 from the field with six dunks and going 1-of-2 from 3-point range ... Was 6-of-7 from the line.
- LITTLE ROCK: Led the team with 23 points thanks to career-highs in free throws made (9) and attempts (10) ... Also led the team with eight rebounds and a career-high six steals ... Was 7-of-9 from the field with four dunks ... Scored 16 of his points in the second half, • UMES: Dished out a career-high five assists with four steals and 11 points ... Was a team-best +66 in 26:01 played.
- vs ILLINOIS: Scored a career-high 26 points, including 18 in the second half ... Also made a career-high 12 free throws while attempting a career-high 21 free throws ... Also tied for the team lead with six rebounds ... Tied his career-high with five assists ... Played all 20 minutes of the second half.
- vs UTSA: Led an impressive second-half charge in the come-from-behind win ... Recorded his first double-double of the season as he tied his career high with 26 points while grabbing 10 rebounds ... Did not miss a shot in the second half (5-of-5 FG and 7-of-7 FT) while scoring 17 of his 26 points ... Added six rebounds and two assists in the second half.

					ADO	U TI	HER	<u>0 2</u>	024-	25 (	GAI	ME SI	$I\Lambda$	S										
Opponent	Date	GS	Min	FG	FGA	Pct	3FG	3A	Pct	FT	FTA	Pct	0	D	Tot	Avg	PF	FO	A	TO	Blk	Stl	Pts	Avg
LIPSCOMB	11/06/24	*	19	4	6	.667	0	1	.000	0	2	.000	1	3	4	4.0	3	0	1	0	0	3	8	8.0
vs Baylor	11/09/24	*	31	10	15	.667	2	4	.500	2	4	.500	2	4	6	5.0	4	0	2	2	2	1	24	16.0
TROY	11/13/24	*	33	8	15	.533	1	4	.250	2	4	.500	2	5	7	5.7	2	0	1	3	1	1	19	17.0
PACIFIC	11/18/24	*	29	8	10	.800	1	2	.500	6	7	.857	1	5	6	5.8	3	0	2	1	0	4	23	18.5
LITTLE ROCK	11/22/24	*	29	7	9	.778	0	1	.000	9	10	.900	2	6	8	6.2	4	0	0	5	2	6	23	19.4
UMES	11/25/24	*	26	4	8	.500	0	2	.000	3	3	1.000	1	3	4	5.8	1	0	5	1	0	4	11	18.0
vs Illinois	11/28/24	*	35	7	13	.538	0	2	.000	12	21	.571	1	5	6	5.9	3	0	1	2	0	1	26	19.1
at Miami (FL)	12/03/24	*	37	3	10	.300	0	2	.000	1	3	.333	1	3	4	5.6	0	0	5	1	0	0	7	17.6
UTSA	12/07/24	*	30	8	10	.800	0	1	.000	10	13	.769	3	7	10	6.1	1	0	3	2	1	0	26	18.6
Totals		0	269	50	96	615	4	10	211	45	67	672	14	41	55	61	21	0	20	17	6	20	167	18 6

# 2024-25 DUNK METER 021



### **DOUBLE-DOUBLES (2)**

		-
SOPHOMORE (at Kentucky)		(1)
1/14/23 • vs Kansas	16 pts	13 rebs
JUNIOR (at Arkansas)		(1)
2/07/24 • vs UTSA	26 pts	10 rebs

### **THIERO'S PERSONAL BESTS**

POINT		
Season:	26 (2x)	LAST vs UTSA (12/07/24)
Career:		LAST vs UTSA (12/07/24)
SEC:	14	at Auburn (02/17/24)
FG MA		
Season:	10	vs Baylor (11/09/24)
Career:	10	vs Baylor (11/09/24)
SEC:	5 (2x)	LAST at Miss State (02/27/24)
FG AT		
Season:	15 (2x)	LAST vs Troy (11/13/24)
Career:	15 (2x)	
SEC:	9 (2x)	LAST at Miss State (02/27/24)
3-POI		MADE
Season:	2	vs Baylor (11/09/24)
Career:	2	vs Baylor (11/09/24)
SEC:	1(6x)	LAST at Miss State (02/27/24)
		EMPTS
Season:	4 (2x)	LAST vs Troy (11/13/24)
Career:	4 (2x)	LAST at Troy (11/13/24)
SEC:	4	LAST at Miss State (02/27/24)
FT MA		
Season:	12	vs Illinois (11/28/24)
Career:	12	vs Illinois (11/28/24)
SEC:	7	vs Tennessee (02/03/24)
FT AT	TEMPT	'ED
Season:	21	vs Illinois (11/28/24)
Career:	21	vs Illinois (11/28/24)
Career: SEC:	<b>21</b> 8	
Career: SEC: REBOU	21 8 JNDS	vs Illinois (11/28/24) vs Tennessee (02/03/24)
Career: SEC: REBOU Season:	<b>21</b> 8 <b>JNDS</b> 10	vs Illinois (11/28/24) vs Tennessee (02/03/24) vs UTSA (12/07/24)
Career: SEC: REBOU Season: Career:	<b>21</b> 8 <b>JNDS</b> 10 13	vs Illinois (11/28/24) vs Tennessee (02/03/24) vs UTSA (12/07/24) vs Kansas (11/14/23)
Career: SEC: REBOU Season: Career: SEC:	<b>21</b> 8 <b>JNDS</b> 10 <b>13</b> 9	vs Illinois (11/28/24) vs Tennessee (02/03/24) vs UTSA (12/07/24)
Career: SEC: REBOU Season: Career: SEC: ASSIS	<b>21</b> 8 <b>JNDS</b> 10 13 9 <b>TS</b>	vs Illinois (11/28/24) vs Tennessee (02/03/24) vs UTSA (12/07/24) vs Kansas (11/14/23) at LSU (02/21/24)
Career: SEC: REBOU Season: Career: SEC: ASSIS Season:	<b>21</b> 8 <b>JNDS</b> 10 <b>13</b> 9 <b>TS</b> 5 (2x)	vs Tennessee (02/03/24) vs Tennessee (02/03/24) vs UTSA (12/07/24) vs Kansas (11/14/23) at LSU (02/21/24) LAST at Miami (12/03/24)
Career: SEC: REBOU Season: Career: SEC: ASSIS Season: Career:	<b>21</b> 8 <b>JNDS</b> 10 13 9 <b>TS</b> 5 (2x) <b>5 (2x)</b>	vs Illinois (11/28/24) vs Tennessee (02/03/24) vs UTSA (12/07/24) vs Kansas (11/14/23) at LSU (02/21/24) LAST at Miami (12/03/24) LAST at Miami (12/03/24)
Career: SEC: REBOU Season: Career: SEC: ASSIS Season: Career: SEC:	<b>21</b> 8 <b>JNDS</b> 10 <b>13</b> 9 <b>TS</b> 5 (2x) <b>5 (2x)</b> <b>5 (2x)</b> 3 (3x)	vs Tennessee (02/03/24) vs Tennessee (02/03/24) vs UTSA (12/07/24) vs Kansas (11/14/23) at LSU (02/21/24) LAST at Miami (12/03/24)
Career: SEC: REBOU Season: Career: SEC: Season: Career: SEC: STEAL	21 8 JNDS 10 13 9 5 (2x) 5 (2x) 5 (2x) 3 (3x) .S	vs Illinois (11/28/24) vs Tennessee (02/03/24) vs UTSA (12/07/24) vs Kansas (11/14/23) at LSU (02/21/24) LAST at Miami (12/03/24) LAST at Miami (12/03/24) LAST vs Arkansas (03/02/24)
Career: SEC: REBOU Season: Career: SEC: Season: Career: SEC: STEAL Season:	<b>21</b> 8 <b>JNDS</b> 10 <b>13</b> 9 <b>5</b> (2x) <b>5</b> (2x) <b>5</b> (2x) 3 (3x) <b>S</b> 4	vs Illinois (11/28/24) vs Tennessee (02/03/24) vs UTSA (12/07/24) vs Kansas (11/14/23) at LSU (02/21/24) LAST at Miami (12/03/24) LAST at Miami (12/03/24) LAST vs Arkansas (03/02/24) vs Pacific (11/18/24)
Career: SEC: REBOU Season: Career: SEC: ASSIS Season: Career: SEC: STEAL Season: Career:	<b>21</b> 8 <b>JNDS</b> 10 <b>13</b> 9 <b>TS</b> 5 (2x) <b>5 (2x)</b> <b>3 (3x)</b> <b>S</b> 4 <b>4</b>	vs Illinois (11/28/24) vs Tennessee (02/03/24) vs UTSA (12/07/24) vs Kansas (11/14/23) at LSU (02/21/24) LAST at Miami (12/03/24) LAST at Miami (12/03/24) LAST vs Arkansas (03/02/24) vs Pacific (11/18/24) vs Pacific (11/18/24)
Career: SEC: REBOU Season: Career: SEC: ASSIS Season: Career: SEC: STEAL Season: Career: SEC:	<b>21</b> 8 <b>JNDS</b> 10 <b>13</b> 9 <b>TS</b> 5 (2x) <b>5 (2x)</b> <b>3 (3x)</b> <b>S</b> 4 <b>4</b> <b>4</b> 2 (3x)	vs Illinois (11/28/24) vs Tennessee (02/03/24) vs UTSA (12/07/24) vs Kansas (11/14/23) at LSU (02/21/24) LAST at Miami (12/03/24) LAST at Miami (12/03/24) LAST vs Arkansas (03/02/24) vs Pacific (11/18/24) vs Pacific (11/18/24) LAST at Mis State (02/27/24)
Career: SEC: REBOU Season: Career: SEC: ASSIS Season: Career: SEC: STEAL Season: Career: SEC: BLOCH	21 8 JINDS 10 13 9 5 (2x) 5 (2x) 3 (3x) S 4 4 2 (3x) ED SH	vs Tennessee (02/03/24) vs Tennessee (02/03/24) vs UTSA (12/07/24) vs Kansas (11/14/23) at LSU (02/21/24) LAST at Miami (12/03/24) LAST at Miami (12/03/24) LAST at Miami (12/03/24) LAST at Miami (12/03/24) vs Pacific (11/18/24) vs Pacific (11/18/24) LAST at Miss State (02/27/24) IOTS
Career: SEC: REBOU Season: Career: SEC: ASSIS Season: Career: SEC: SEC: BLOCH Season:	21 8 JINDS 10 13 9 5 (2x) 5 (2x) 5 (2x) 3 (3x) S 4 4 2 (3x) (ED SH 2 (2x)	vs Illinois (11/28/24) vs Tennessee (02/03/24) vs UTSA (12/07/24) vs Kansas (11/14/23) at LSU (02/21/24) LAST at Miami (12/03/24) LAST at Miami (12/03/24) LAST at Miami (12/03/24) LAST at Miami (12/03/24) LAST at Miss State (02/27/24) US Pacific (11/18/24) LAST at Miss State (02/27/24) USTS LAST vs Little Rock (11/22/24)
Career: SEC: REBOU Season: Career: SEC: SEC: SEC: SEC: SEC: SEC: BLOCK Season: Career: SEC: SEC: BLOCK	21 8 JNDS 10 13 9 5 (2x) 5 (2x) 5 (2x) 3 (3x) S 4 2 (3x) ED SH 2 (2x) 4 (2x)	vs Illinois (11/28/24) vs Tennessee (02/03/24) vs UTSA (12/07/24) vs Kansas (11/14/23) at LSU (02/21/24) LAST at Miami (12/03/24) LAST at Miami (12/03/24) LAST at Arkansas (03/02/24) vs Pacific (11/18/24) vs Pacific (11/18/24) LAST at Miss State (02/27/24) IAST at Sittle Rock (11/22/24) LAST vs Little Rock (11/22/24)
Career: SEC: REBOI Season: Career: SEC: ASSIS Season: Career: SEC: BLOCH Season: Career: SEC: BLOCH Season: Career: SEC: SEC: SEC: SEC: SEC: SEC: SEC: SEC	21 8 JNDS 10 13 9 5 (2x) 5 (2x) 3 (3x) S 4 2 (3x) ED SH 2 (2x) 4 (2x)	vs Illinois (11/28/24) vs Tennessee (02/03/24) vs UTSA (12/07/24) vs Kansas (11/14/23) at LSU (02/21/24) LAST at Miami (12/03/24) LAST at Miami (12/03/24) LAST at Miami (12/03/24) LAST at Miami (12/03/24) LAST at Miss State (02/27/24) US Pacific (11/18/24) LAST at Miss State (02/27/24) USTS LAST vs Little Rock (11/22/24)
Career: SEC: REBOO: Career: SEC: ASSIS Season: Career: SEC: SEC: BLOCE Season: Career: SEC: BLOCE Season: Career: SEC: MINUT	21 8 JNDS 10 13 9 TS 5 (2x) 5 (2x) 3 (3x) S 4 4 2 (3x) 4 (2x) 4 (2x) 4 (2x) ES	vs Illinois (11/28/24) vs Tennessee (02/03/24) vs UTSA (12/07/24) vs Kansas (11/14/23) at LSU (02/21/24) LAST at Miami (12/03/24) LAST at Miami (12/03/24) LAST at Miami (12/03/24) LAST at Miami (12/03/24) Vs Pacific (11/18/24) vs Pacific (11/18/24) LAST at Miss State (02/27/24) IOTS LAST vs Little Rock (11/22/24) LAST at LSU (02/21/24) at LSU (02/21/24)
Career: SEC: REBOU Season: Career: SEC: SEASIS SEC: STEAL Season: Career: SEC: BLOCK Season: Career: SEC: BLOCK Season: Career: SEC: SEC: SEC: SEC: SEC: SEC: SEC: SEC	21 8 JNDS 10 13 9 TS 5 (2x) 5 (2x) 3 (3x) S 4 4 2 (3x) (ED SH 2 (2x) 4 (2x) 4 (2x) 4 (2x) 4 (2x) 5 (2x)	vs Illinois (11/28/24) vs Tennessee (02/03/24) vs UTSA (12/07/24) vs Mansas (11/14/23) at LSU (02/21/24) LAST at Miami (12/03/24) LAST at Miami (12/03/24) LAST at Miami (12/03/24) LAST at Miss State (02/27/24) LAST at Miss State (02/27/24) LAST at LSU (02/21/24) at LSU (02/21/24) at LSU (02/21/24) at Miami (12/03/24)
Career:         SEC:           REBOR:         Season:           Career:         SEC:           ASSIS         Season:           Career:         SEC:           SEASON:         Career:           SEC:         SEASON:           Career:         SEC:           BLOCK         Career:           SEC:         BLOCK           Career:         SEC:           SEC:         MINUT           Season:         Career:           SEC:         MINUT	21 8 JNDS 10 13 9 5 (2x) 5 (2x) 3 (3x) 5 (2x) 3 (3x) 5 (2x) 4 (2x) 4 (2x) 4 (2x) 4 (2x) 4 (2x) 3 (3x)	vs Illinois (11/28/24) vs Tennessee (02/03/24) vs UTSA (12/07/24) vs Wansas (11/14/23) at LSU (02/21/24) LAST at Miami (12/03/24) LAST at Miami (12/03/24) LAST at Miami (12/03/24) LAST at Miss State (02/27/24) LAST at Miss State (02/27/24) LAST at SL SU (02/21/24) LAST at SU (02/21/24) at LSU (02/21/24) at Miami (12/03/24) at Miami (12/03/24)
Career: SEC: REBOU Season: Career: SEC: SEASIS SEC: STEAL Season: Career: SEC: BLOCK Season: Career: SEC: BLOCK Season: Career: SEC: SEC: SEC: SEC: SEC: SEC: SEC: SEC	21 8 JNDS 10 13 9 TS 5 (2x) 5 (2x) 3 (3x) S 4 4 2 (3x) (ED SH 2 (2x) 4 (2x) 4 (2x) 4 (2x) 4 (2x) 5 (2x)	vs Illinois (11/28/24) vs Tennessee (02/03/24) vs UTSA (12/07/24) vs Mansas (11/14/23) at LSU (02/21/24) LAST at Miami (12/03/24) LAST at Miami (12/03/24) LAST at Miami (12/03/24) LAST at Miss State (02/27/24) LAST at Miss State (02/27/24) LAST at LSU (02/21/24) at LSU (02/21/24) at LSU (02/21/24) at Miami (12/03/24)

ADOU	RO CAI	REER S	TATISTIC

										111-11	0.041														
Year	GP	GS	Min	Avg	FG	FGA	Pct	3FG	3FGA	Pct	FT	FTA	Pct	Off	Def	Tot	Avg	PF F	0	Ast	T0	Blk	Stl	Pts	Avg
2022-23 (UK)	20	0	190	9.5	10	29	.345	3	9	.333	23	33	.697	16	21	37	1.9	26	0	8	13	6	9	46	2.3
2023-24 (UK)	25	19	536	21.4	65	132	.492	7	22	.318	44	55	.800	38	86	124	5.0	52	0	28	17	27	17	181	7.2
2024-25 (ARK)	9	9	269	29.9	59	96	.615	4	19	.211	45	67	.672	14	41	55	6.1	21	0	20	17	6	20	167	18.6
TOTAL	54	28	995	18.4	134	257	.521	14	50	.280	112	155	.723	68	148	216	4.0	99	0	56	47	39	46	394	7.3

### TREVON BRAZILE Δ

6-10, 230, F, Jr. || Springfield, Mo. || Kickapoo HS || Missouri

• Name is Pronounced: **Trev-In "Brazil"** ... Major: Communications • The son of Phillip Brazile and Melissa Baldwin

- Siblings: Phillip Brazile II, Brittany Brazile, Reece Winn, Tamia Brazile, Mariah Fuller, Prince Fuller.
- Only played nine games in 2022-23 before suffering a season-ending knee injury to redshirt • PARTICIPATED IN THE 2024 NBA DRAFT COMBINE
- · Missed two-plus games after rolling his ankle early int he Troy win ... Returned vs UMES. • Team is 2-0 in his two starts (Troy and Miami)

### 2024-25 HIGHLIGHTS

- LIPSCOMB: Led the team with eight rebounds ... Added two steals
- vs BAYLOR: Only Razorback with a positive plus/minus at 1 in 21:46 played.
- vs TROY: Got his first start of the season but only played 9:25 before exiting with an ankle injury in the first half .. Still managed to grab five rebounds, get two steals and block two shots.
- at MIAMI: In his second start of the season, tied for the team with five rebounds, adding six points (3-of-4 shooting) and a steal.

### <u>@trevonbrazile2</u> @thetrevonbrazile

### **CAREER DOUBLE-DOUBLES (6)**

1/07/22 • NORTH DAKOTA STATE 21 nts 12 ro	SOPHOMORE (at ARK)		(2)
	1/07/22 • NORTH DAKOTA STATE	21 pts	12 reb
	1/16/22 • South Dakota State	13 pts	10 reb

R-SOPHOMORE (at ARK)		(4)
11/22/23 • vs Stanford	# 14 pts	17 reb
11/23/23 • vs Memphis	# 13 pts	10 reb
11/29/23 • DUKE	19 pts	11 reb
03/13/24 • vs Vanderbilt (SEC)	13 pts	12 reb
# - back-to-back games		

# RAZORBACKS



POINT	S	
Season:	6	vs Lipscomb (11/06/24)
Career:	23	vs San Jose State (12/03/22)
SEC:	11 (2x)	LAST vs Auburn (01/06/24)
FG MA		
Season:	3	vs Lipscomb (11/06/24)
Career:	8	vs San Jose State (12/03/22)
SEC:	6	at Alabama (013/09/24)
FG AT	TEMPT	'ED
Season:	5	vs Lipscomb (11/06/24)
Career:	14 (2x)	
SEC:	12	at Alabama (013/09/24)
3-P01		MADE
Season:	1	vs Illinois (11/28/24)
Career:	4	vs Duke (11/29/23)
SEC:	1 (9x)	LAST vs Vanderbilt (02/27/24)
Season:	1(2x)	LAST vs Illinois (11/28/24)
Career:	8	vs San Diego State (11/23/22)
SEC:	5	vs Auburn (01/06/24)
FT MA	DE	
Season:		
Career:	6 (3x)	LAST vs Texas A&M (01/16/24)
SEC:	6	vs Texas A&M (01/16/24)
	TEMPT	
Season:	1	vs Baylor (11/09/24)
Career:	8 (2x)	LAST vs Texas A&M (01/16/24)
SEC:	8	vs Texas A&M (01/16/24)
REBO		
Season:	8	vs Lipscomb (11/06/24)
Career:	17	vs Stanford (11/22/23)
SEC:	10	vs Georgia (03/05/22)
ASSIS		
Season:	1(4x)	LAST vs Illinois (11/28/24)
Career:	3	vs Alabama (01/08/22)
SEC:	3	vs Alabama (01/08/22)
STEAL		
Season:	2 (2x)	LAST vs Troy (11/13/24)
Career:	2 (9x)	LAST vs Troy (11/13/24) vs Texas A&M (01/15/22)
SEC:	2	
	(ED SH	
Season:	2	vs Troy (11/13/24)
Career:	6	vs Illinois (12/22/21)
SEC:	4 (2x)	LAST vs Georgia (03/05/22)
MINUT		
Season:	22:23	vs Lipscomb (11/06/24)
Career:	45:52	vs Stanford (11/22/23)
SEC:	34:20	vs Texas A&M (01/16/24)

### TREVON BRAZILE CAREER STATISTICS GP GS FGA De PF F0 Stl Pts Year Avg FG Pct 3FG Tot Ast Avg 3FG Pct FTA 0ff **T**0 FT Pct 2021-22 (MIZZOU) 24 22 507 21.1 57 105 .543 10 31 .323 27 46 .587 28 92 120 5.0 30 0 18 27 46 10 151 6.3 9 17 6.0 0 9 106 11.8 2022-23 (ARK) \* 9 243 27.0 37 77 .481 11 29 .379 21 31 .677 9 45 54 23 20 11 1 79 24 109 5.9 12 39 223 2023-24 (ARK) 26 23 665 25.6 162 .488 68 .353 41 59 .695 44 153 61 3 32 8.6 2024-25 (ARK) 106 15.1 24 .667 333 0 000 27 28 4.0 12 0 33 4.7 16 6 23.0 TOTAL 66 47 1521 189 368 514 46 131 351 89 137 87 268 255 54 126 4 43 34 513 78 650

\* - Received a medical redshirt

							DAZ		202	<b>A-2</b>	5 G/			TS										
Opponent	Date	GS	Min	FG	FGA	Pct	3FG	3A	Pct	FT	FTA	Pct	0	D	Tot	Ava	PF	FO	A	TO	Bik	Stl	Pts	Av
LIPSCOMB	11/06/24		23	3	5	.600	0	0	.000	0	0	.000	1	7	8	8.0	2	0	1	1	0	2	6	6.
vs Baylor	11/09/24		22	2	3	.667	0	1	.000	0	1	.000	1	2	3	5.5	3	0	1	1	1	1	4	5.
TROY	11/13/24	*	9	2	4	.500	0	1	.000	0	0	.000	2	3	5	5.3	0	0	0	0	2	2	4	4.
PACIFIC	11/18/24	D	NP-Inj																					
LITTLE ROCK	11/22/24	D	NP-Inj																				-	
UMES	11/25/24		12	1	2	.500	0	0	.000	0	0	.000	0	1	1	4.3	2	0	1	0	1	0	2	4.
vs Illinois	11/28/24		6	2	2	1.000	1	1	1.000	0	0	.000	1	1	2	3.8	2	0	1	0	0	0	5	4.
at Miami (FL)	12/03/24	*	19	3	4	.750	0	0	.000	0	0	.000	1	4	5	4.0	2	0	0	1	0	1	6	4.
UTSA	12/07/24		15	3	4	.750	0	0	.000	0	0	.000	0	4	4	4.0	1	0	0	0	1	1	6	4.
Totals		2	106	16	24	.667	1	3	.333	0	1	.000	6	22	28	4.0	12	0	4	3	5	7	33	4.

### 2024-25 DUNK METER 010

5	CASMIR	CHAVIS

@casmirchavis11 \_\_\_\_\_ @jiggy.cash11

6-0, 185, G, Fr. || Minneapolis, Minn. || Park Center Senior HS

Name is pronounced **CASH-mere CHAY-vis** ... Likes to be called "Cash" ... Originally signed with Washington (Fall 2023) but was released from his NLI.
 Major: Recreation and Sport Management
 Son of Tiarra Chavisi • Ssiblings, Chrisette Chambers and Chaing Ring

2024-25 HIGHLIGHTSUMES: Saw his first game action and scored two points with a rebound in 5:44 played.



				C	SM	IIR C	HAV	IS	2024	-25	GA	ME S	17.	S										
Opponent	Date	GS	Min	FG	FGA	Pct	3FG	3A	Pct	FT	FTA	Pct	0	D	Tot	Avg	PF	FO	A	TO	Blk	Stl	Pts	Avg
LIPSCOMB	11/06/24		DNP																					
vs Baylor	11/09/24		DNP																					
TROY	11/13/24		DNP																					
PACIFIC	11/18/24		DNP																					
LITTLE ROCK	11/22/24		DNP																					
UMES	11/25/24		6	1	3	.333	0	0	.000	0	0	.000	0	1	1	1.0	0	0	0	1	0	0	2	2.0
vs Illinois	11/28/24		DNP																					
at Miami (FL)	12/03/24		DNP																					
UTSA	12/07/24		DNP																					
Totals		0	6	1	3	.333	0	0	.000	0	0	.000	0	1	1	1.0	0	0	0	1	0	0	2	2.0

C	HAVE	5' PERSONAL BESTS
POINT	S	
Career:	2	vs UMES (11/25/24)
SEC:		
FG MA	DE	
Career:	1	vs UMES (11/25/24)
SEC:		
FG AT	TEMP	
Career:	3	vs UMES (11/25/24)
SEC:		
	NT FG	MADE
Career:	••	
SEC:		
		TEMPTS
Career:		
SEC:		
FT MA		
Career: SEC:		
FT AT Career:	IEMP	IED
SEC:		
REBO	INDE	
Career:	1	vs UMES (11/25/24)
SEC:	•	V3 OME3 (11/23/24)
ASSIS	TS	
Career:		
SEC:		
STEAL	S	
Career:		
SEC:		
BLOCI	CED SI	HOTS
Career:		
SEC:		
MINUT	TES	
Career:	5:44	vs UMES (11/25/24)
SEC:		

								CA	SMIR	CHAV	IS CA	REER	STATI	STIC	5										
Year	GP	GS	Min	Avg	FG	FGA	Pct	3FG	3FGA	Pct	FT	FTA	Pct	Off	Def	Tot	Avg	PF F	)   A	st T	1 O	Blk	Stl	Pts	Avg
2024-25	1	0	6	6.0	1	3	.333	0	0	.000	0	0	.000	0	1	1	1.0	0	וו	0	1	0	0	2	2.0

### COUNTDOWN TO 1,000 PONITS 0355

# JONAS AIDOO

6-11, 240, F, Grad Sr. || Durham, N.C. || Liberty Heights Athletic Institute || Tennessee

- Last is pronounced **AY-doo** Graduated from Tennessee in August 2024 (B.S. in Journalism & Electronic Media) ... Is pursuing a second undergraduate degree in Arts & Sciences from Arkansas. • The son of Regina Parker-Aidoo and Tony Aidoo ... Brother: Billy
- 2024 NABC 2nd Team All-District || 2024 1st Team All-SEC (AP) || 2024 2nd Team All-SEC (Coaches) || • 2024 SEC All-Defensive Team
- 2022-23 Winter SEC Academic Honor Roll || 2021-22 First-Year SEC Academic Honor Roll
- Missed most the summer and preseason with a right foot injury.

### 2024-25 HIGHLIGHTS

- vs ILLINOIS: Played his first extended minutes of the season, playing 10:54 ... Scored two points off an offensive rebound ... Finished with three rebounds.
- at MIAMI: Extended those minutes to 12:19 and was the first sub off the bench ... Scored four points, both dunks.
- vs UTSA: Got his first start of the year ... Just missed a double-double with seven points and eight rebounds .. Had two blocked shots, two assists and a steal in 26:34.

### **PRESEASON HONORS**

💥 @Jonasaidooo 👩 @jonasaidooo

• 1 of 20 on Kareem Abdul-Jabbar Center of the Year List • All-SEC (2nd Team) - SEC Media • All-SEC (2nd Team) - SEC Coaches • All-SEC (2nd Team) - USATODAY Sports Net • #10 overall transfer - On3 • #11 player - CBS Sports transfer rankings • #23 "Impact Transfer" - Field of 68 • 1 of 30 "Impact Transfers" - College Hoops Today • #59 - CBS Sports Top 100 Players for '24-25 • #64 - ESPN Top 100 Players for '24-25



### DOUBLE-DOUBLES (9)

SUPHUMUKE (at lennessee)			(1)
02/15/23 • at Alabama		12 pts	11 reb
JUNIOR (at Tennessee)			(8)
11/20/23 • vs Syracuse		14 pts	11 reb
12/12/23 • GA SOUTHERN		29 pts	11 reb
01/06/24 • OLE MISS		24 pts	10 reb
01/13/24 • at Georgia	#	10 pts	15 reb
01/16/24 • FLORIDA	#	19 pts	10 reb
02/03/24 • at Kentucky		11 pts	11 reb
02/114/24 • at Arkansas		23 pts	12 reb
02/24/24 • TEXAS A&M		18 pts	14 reb
# - back-to-back games			

AAIG DEDGANAL DEGTO

A	ID00'	S PERSONAL BESTS
POINT	S	
Season:	8	vs UTSA(12/07/24)
Career:	29	vs Georgia Southern (12/12/23)
SEC:	24	vs Ole Miss (01/06/24)
FG MA	\DE	
Season:	3	vs UTSA(12/07/24)
Career:	11	at Arkansas (02/15/24)
SEC:	11	at Arkansas (02/15/24)
FG AT	TEMP1	ſED
Season:	9	vs UTSA(12/07/24)
Career:	19	vs Ole Miss (01/06/24)
SEC:	19	vs Ole Miss (01/06/24)
3-P01	NT FG	MADE
Season:		
Career:	2 (2x)	LAST vs George Mason (12/05/23)
SEC:	2	at South Carolina (01/07/23)
	FG AT1	TEMPTS
Season:		
Career:	3 (2x)	LAST vs Ga Southern (12/12/23)
SEC:	2	at South Carolina (01/07/23)
FT MA		and the factor of the factor o
Season:	2	vs UTSA(12/07/24)
Career:	8	vs Georgia Southern (12/12/23)
SEC:	6	at Alabama (03/02/24)
	TEMPI	
Season:	2	vs UTSA(12/07/24)
Career:	11	vs Georgia Southern (12/12/23)
SEC:	9	at Alabama (03/02/24)
REBO		
Season: Career:	7 15	vs UTSA(12/07/24)
SEC:	15	at Georgia (01/13/24) at Georgia (01/13/24)
ASSIS	-	at ucui yia (UI/IJ/24)
ASSIS Season:	2	vs UTSA(12/07/24)
Career:	4 (4x)	LAST vs Georgia Mason (12/05/23)
SEC:	4 (4)	vs Mississippi State (01/02/23)
STEAL		vs mississippi state (01/02/25)
Season:	1(2x)	LAST vs UTSA(12/07/24)
Career:	3 (2x)	LAST vs UTSA(12/01/24)
SEC:	2 (2x)	LAST at South Carolina (03/06/24)
Season:	2	vs UTSA(12/07/24)
Career:	5 (3x)	LAST vs Kentucky (03/09/24)
SEC:	5 (2x)	LAST vs Kentucky (03/09/24)
MINUT		
Season:		vs UTSA(12/07/24)
Season: Career:	26:34 34:04	vs UTSA(12/07/24) at Georgia (01/13/24)
Season: Career: SEC:	26:34	vs UTSA(12/07/24) at Georgia (01/13/24) at Georgia (01/13/24)

								J	DNAS	AIDO	O CAR	EER	STATIS	TICS											
Year	GP	GS	Min	Avg	FG	FGA	Pct	3FG	3FGA	Pct	FT	FTA	Pct	Off	Def	Tot	Avg	PF	F0	Ast	T0	Blk	Stl	Pts	Avg
2021-22 (TENN)	19	0	148	7.8	13	40	.325	0	0	.000	14	17	.824	19	23	42	2.2	19	0	3	5	10	4	40	2.1
2022-23 (TENN)	25	9	637	18.2	76	150	.507	5	18	.278	21	28	.750	63	108	171	4.9	69	1	33	28	44	17	178	5.1
2023-24 (TENN)	36	36	895	24.9	173	336	.515	3	15	.20	62	99	.626	100	163	263	7.3	78	4	35	36	66	26	411	11.4
2024-25 (ARK)	6	1	70	11.7	7	18	.389	0	0	.000	2	2	1.000	4	12	16	2.7	0	0	2	3	2	2	16	2.7
TOTAL	86	46	1750	20.3	269	544	.494	8	33	.242	99	146	.678	186	306	492	5.7	166	5	73	72	122	49	645	7.5

					JON	AS I	lDO	02	024	-25	GAI	ME SI	L	S										
Opponent	Date	GS	Min	FG	FGA	Pct	3FG	3A	Pct	FT	FTA	Pct	0	D	Tot	Avg	PF	FO	A	TO	Blk	Stl	Pts	Avg
LIPSCOMB	11/06/24		7	1	2	.500	0	0	.000	0	0	.000	1	2	3	3.0	0	0	0	2	0	0	2	2.0
vs Baylor	11/09/24		9	0	1	.000	0	0	.000	0	0	.000	0	1	1	2.0	0	0	0	1	0	0	0	1.0
TROY	11/13/24		4	0	0	.000	0	0	.000	0	0	.000	0	0	0	1.3	0	0	0	0	0	0	0	0.7
PACIFIC	11/18/24	DN	P-Inj																					
LITTLE ROCK	11/22/24	DN	P-Inj																					
UMES	11/25/24	DN	P-Inj																					
vs Illinois	11/28/24		11	1	1	1.000	0	0	.000	0	0	.000	1	2	3	1.8	0	0	0	0	0	0	2	1.0
at Miami (FL)	12/03/24		12	2	5	.400	0	0	.000	0	0	.000	0	2	2	1.8	0	0	0	0	0	1	4	1.6
UTSA	12/07/24	*	27	3	9	.333	0	0	.000	2	2	1.000	2	5	7	2.7	0	0	2	0	2	1	8	2.7
Totals		1	70	7	18	.389	0	0	.000	2	2	1.000	4	12	16	2.7	0	0	2	3	2	2	16	2.7

# KARTER KNOX

<u>@thekarterknkox</u>

@akarterknox

**PRESEASON HONORS** 

• #9 "Impact Freshman" by Field of 68

6-6, 220, F, Fr. || Tampa, Fla. || Overtime Elite - RWE

• Major: Communications ... Son of Kevin and Michell Knox ... Siblings are Kevin and Kobe ... His father, Kevin Sr., played wide receiver at Florid State and later with the Arizona Cardinals ... His older brother, Kevin II, was the ninth pick of the 2018 draft and played for Calipari at Kentucky where he was the 2018 SEC Freshman of the Year ... His older brother, Kobe, plays basketball at South Florida.

### • HIGH SCHOOL: 2024 McDonald's All-American

- ^ 5 Star by 247 Composite (#22 national)
- ^ Consensus top 30 player in the 2024 recruiting class.

### • TEAM USA: Played for 2022 USA Basketball U17 National Team and helped team to a gold medal at the 2022 FIBA U17 World Cup.

### 2024-25 HIGHLIGHTS

• LIPSCOMB: Only scored five points, but it came in the final 1:08 of the first half with a 3-pointer and a dunk to turn a six-point lead into an 11-point lead at the break.

- vs BAYLOR: Grabbed four boards.
- LITTLE ROCK: Tied a season-high four rebounds.

• UMES: Had a breakout game, leading the team in scoring with a career-best 21 points ... Was 8-of014 from the field including 3-of-8 from 3-point ... Added a career-best six rebounds ... Also got his first career blocked shot ... Was +44 in 24:10 played.

				Ĺ		TER	KNO	) (	024	-25	GA	ME S'	1.1	<u>'S</u>										
Opponent	Date	GS	Min	FG	FGA	Pct	3FG	3A	Pct	FT	FTA	Pct	0	D	Tot	Avg	PF	FO	A	TO	Blk	Stl	Pts	Avg
LIPSCOMB	11/06/24		11	2	4	.500	1	3	.333	0	0	.000	1	1	2	2.0	1	0	0	0	0	1	5	5.0
vs Baylor	11/09/24		10	0	3	.000	0	2	.000	0	0	.000	1	3	4	3.0	2	0	1	1	0	0	0	2.5
TROY	11/13/24		15	0	5	.000	0	2	.000	0	0	.000	2	0	2	2.7	2	0	0	1	0	1	0	1.7
PACIFIC	11/18/24		22	0	2	.000	0	2	.000	2	2	1.000	0	3	3	2.8	3	0	2	0	0	0	2	1.8
LITTLE ROCK	11/22/24		18	2	11	.182	0	6	.000	2	4	.500	0	4	4	3.0	2	0	1	2	0	0	6	2.6
UMES	11/25/24		24	8	14	.571	3	8	.375	2	2	1.000	1	5	6	3.5	2	0	1	0	1	0	21	5.7
vs Illinois	11/28/24		7	0	0	.000	0	0	.000	0	0	.000	0	1	1	3.1	1	0	0	1	0	0	0	4.9
at Miami (FL)	12/03/24		8	1	3	.333	0	0	.000	0	0	.000	1	0	1	2.9	1	0	0	1	0	0	2	4.5
UTSA	12/07/24		19	2	4	.500	1	3	.333	2	3	.667	0	2	2	2.8	0	0	0	1	0	1	7	4.8
Totals		0	134	15	46	.326	5	26	.192	8	11	.727	6	19	25	2.8	14	0	5	7	1	3	43	4.8

RAZORBACKS

K	NOX"	S PERSONAL BESTS
POINT		
Career:	21	vs UMES (11/25/24)
SEC:		
FG MA	DE	
Career:	9	vs UMES (11/25/24)
SEC:		
FG AT		
Career:	14	vs UMES (11/25/24)
SEC:		
3-POII Career:	3	wade vs UMES (11/25/24)
SEC:	3	VS UMES (11/25/24)
	C ATT	EMPTS
Career:	8	vs UMES (11/25/24)
SEC:	•	13 OMES (11/25/24)
FT MA	DE	
Career:	2 (3x)	LAST vs UMES (11/25/24)
SEC:		
FT AT	ГЕМРТ	
Career:	4	vs Little Rock (11/22/24)
SEC:		
REBOL		
Career:	6	vs UMES (11/25/24)
SEC:		
ASSIS <sup>®</sup> Career:	2	vs Pacific (11/18/24)
SEC:	2	VS Facilic (11/10/24)
STEAL	5	
Career:		LAST vs Troy (11/13/24)
SEC:	. (0.1)	
BLOCK	ED SH	IOTS
Career:	1	vs UMES (11/25/24)
SEC:		
MINUT		
Career:	24:10	vs UMES (11/25/24)
SEC:		

									ARTER	r Kno	X CAF	REER	STATIS	STICS										
Year	GP	GS	Min	Avg	FG	FGA	Pct	3FG	3FGA	Pct	FT	FTA	Pct	0ff	Def	Tot	Avg	PF FO	Ast	T0	Blk	Stl	Pts	Avg
2024-25	9	0	134	14.9	15	46	.326	5	26	.192	8	11	.727	6	19	25	2.8	14 0	5	7	1	3	43	4.8

# D.J. WAGNER



• Major: Communications ... Son of Syreeta Brittingham and Dajuan Wagner ... His father played college basketball at Memphis for John Calipari and was drafted sixth overall by the Cleveland Cavaliers in 2002 ... Grandfather is Milt Wagner who won a national championship at Louisville in 1986 (with Kenny Payne) and was a second round pick by the Dallas Mavericks in 1986 ... Siblings are Dayonni Wagner and current Razorback Kareem Watkins.

- TEAM USA: Played for 2022 USA Basketball U17 National Team and helped team to a gold medal at the 2022 FIBA U17 World Cup .
- 2024 SEC All-Freshman Team || Three-Time SEC Freshman of the Week in 2023-24

### • Leads in the SEC in minutes (33:41)

### 2024-25 HIGHLIGHTS

- •vs BAYLOR: Played a career-high 37:50 vs Baylor and grabbed four rebounds.
- TROY: Had a career-high four steals while adding five assists and a blocked shot.
- PACIFIC: Posted a season-high in points (14) while tying season-highs in rebounds (4) and assists (5).
- LITTLE ROCK: Had season high in 3-pointers made (3) and rebounds (5) ... Made two 3's inside the final seven minutes to put the Hogs up 13 and later 17.
- UMES: Had 13 points, making a season-best 5-of-11 from the field and season-best 3-of-7 from 3-point ... Had a career-high six rebounds ... Added two steals.
- at MIAMI: Tied his season high with 14 points while making and attempting season highs in field goals (6) and attempts (12) ... Scored nine of his 14 points in the second half, including a 3-pointer to start the frame, in the come-from-behind win ... Finished with five assists and two steals with four assists and both steals coming in the second half.
- vs UTSA: Tied his career high with six rebounds.

					<b>D.J</b>		GNE	R 2	024-	25 (	<u> </u>	IE ST	<u> :\{</u>	5									L ,	
Opponent	Date	GS	Min	FG	FGA	Pct	3FG	3A	Pct	FT	FTA	Pct	0	D	Tot	Avg	PF	FO	A	TO	Blk	Stl	Pts	Avg
IPSCOMB	11/06/24	*	32	3	7	.429	0	1	.000	1	1	1.000	0	2	2	2.0	2	0	2	3	0	1	7	7.0
vs Baylor	11/09/24	*	38	4	10	.400	0	3	.000	0	0	.000	0	4	4	3.0	3	0	1	3	1	1	8	7.5
TROY	11/13/24	*	37	0	4	.000	0	2	.000	0	0	.000	0	2	2	2.7	0	0	5	1	1	4	0	5.0
PACIFIC	11/18/24	*	35	5	9	.556	2	4	.500	2	3	.667	1	3	4	3.0	0	0	5	1	0	2	14	7.3
LITTLE ROCK	11/22/24	*	39	4	10	.400	3	6	.500	0	0	.000	0	5	5	3.4	1	0	1	3	0	3	11	8.0
UMES	11/25/24	*	25	5	11	.455	3	7	.429	0	0	.000	1	5	6	3.8	0	0	3	0	0	2	13	8.8
vs Illinois	11/28/24	*	30	4	9	.444	0	1	.000	0	0	.000	0	0	0	3.3	2	0	3	2	0	0	8	8.7
at Miami (FL)	12/03/24	*	36	6	12	.500	1	2	.500	1	2	.500	0	2	2	3.1	0	0	5	1	0	2	14	9.4
UTSA	12/07/24	*	33	3	7	.429	1	3	.333	0	0	.000	1	5	6	3.4	2	0	0	3	0	1	7	9.1
Totals		9	305	34	79	.430	10	29	.345	4	6	.667	3	28	31	3.4	10	0	25	17	2	16	82	9.1

### PRESEASON HONORS

1 of 30 "Impact Transfers" - College Hoops Today
 #38 player - CBS Sports transfer rankings
 #92 - ESPN Top 100 Players for 2024-25



FG MA	DE	
Season:	6	at Miami (12/03/24)
Career:	10	vs Marshall (11/24/23)
SEC:	8	vs Georgia (01/20/24)
FG AT	TEMP	
Season:	12	at Miami (12/03/24)
Career:	15	at Texas A&M (01/13/24)
SEC:	15	at Texas A&M (01/13/24)
<b>3-POI</b>	NT FG	MADE
Season:	3	vs UMES (11/25/24)
Career:	4	vs Arkansas (03/02/24)
SEC:	4	vs Arkansas (03/02/24)
3-PT	FG AT	rempts
Season:	7	vs UMES (11/25/24)
Career:	8	vs Stonehill (11/17/23)
SEC:	5 (3x)	LAST vs Vanderbilt (03/06/24)
FT MA	DE	
Season:	2	vs Pacific (11/18/24)
Career:	7	vs St. Joseph's (11/20/23)
SEC:	6	at Auburn (02/17/24)
FT AT	TEMP1	ſED
Season:	3	vs Pacific (11/18/24)
Career:	8	vs St. Joseph's (11/20/23)
SEC:	7	vs Missouri (01/09/24)
REBO	UNDS	
Season:	6 (2x)	LAST vs UTSA (12/07/24)
Career:	6 (3x)	LAST vs UTSA (12/07/24)
SEC:	4 (2x)	LAST vs Texas A&M (03/15/24)
ASSIS	TS	
Season:	5 (2x)	LAST vs Pacific (11/18/24)
Career:	10	vs Georgia (01/20/24)
SEC:	10	vs Georgia (01/20/24)
STEAL	.s	
Season:	4	vs Troy (11/13/24)
Career:	4	vs Troy (1/13/24)
SEC:	3	at South Carolina (01/23/24)
BLOCI	KED SI	HOTS
Season:	1 (2x)	vs Troy (11/13/24)
Career:	2	vs Stonehill (11/17/23)
SEC:	-	
MINUT	res	
Season:	37:50	vs Baylor (11/09/24)
Career:	37:50	vs Baylor (11/09/24)
SEC:	36:02	at Florida (01/06/24)
-		

								D.	.J. W	AGNE	R CAR	EER S	TATIS	TICS											
Year	GP	GS	Min	Avg	FG	FGA	Pct	3FG	3FGA	Pct	FT	FTA	Pct	0ff	Def	Tot	Avg	PF	F0	Ast	TO	Blk	Stl	Pts	Avg
2023-24 (UK)	29	28	748	25.8	105	259	.405	28	96	.292	49	64	.766	5	49	54	1.7	45	1	96	43	5	24	287	9.9
2024-25 (ARK)	9	9	305	33.9	34	79	.430	10	29	.345	4	6	.667	3	28	31	3.4	10	0	25	17	2	16	82	9.1
TOTAL	38	37	1053	27.7	139	338	.411	38	98	.388	53	70	.757	8	77	85	2.2	55	1	121	60	7	40	369	9.7

# **247 BILLY RICHMOND III**

6-5, 205, F, Fr. || Memphis, Tenn. || Camden (N.J.) HS

Major: Communications ... • Son of Billy Richmond Jr. and Kimberly Thomas ... Siblings: Brother, Trevor Richmond ... Sisters: Kristian Richmond and McKenzie Thomas
 His father, Billy Jr., began his career at Vanderbilt before transferring to Memphis and playing for John Calipari with the Tigers (2002-04).

- HIGH SCHOOL: 2024 Jordan Brand Classic National Team || 2024 Iverson Classic
- ^ 5 Star by 247 Composite (#25 national)
- ^ Consensus top 40 player in the 2024 recruiting class.
- Stat sheet doesn't show his impact through his high energy

### 2024-25 HIGHLIGHTS

- TROY: Had three rebounds, two steals, two blocked shots and an assist in 14:47 played.
- PACIFIC: Had a breakout game with 9 points, including an alley-oop dunk.
- LITTLE ROCK: Was 2-of-2 from the field and 2-of-2 at the line ... Grabbed a season-high six rebounds.
- UMES: Led the team with a career-high nine rebounds (had three of the team's nine offensive boards) ... Also scored in double figures for the first time with 14 points (6-of-8 FG and 2-of-4 FT).
- vs ILLINOIS: For the second straight game, scored double figures with 12 on 6-of-9 shooting ... Added four rebounds.

				51 L	1 1	Gil	MUN	וע	120	49	5	9: WI		L	5									
Opponent	Date	GS	Min	FG	FGA	Pct	3FG	3A	Pct	FT	FTA	Pct	0	D	Tot	Avg	PF	FO	A	TO	Blk	Stl	Pts	Avg
LIPSCOMB	11/06/24		15	2	3	.667	0	0	.000	0	0	.000	0	2	2	2.0	1	0	2	1	1	1	4	4.0
vs Baylor	11/09/24		12	1	11	.000	0	0	.000	2	2	1.000	0	2	2	2.0	2	0	0	1	1	0	4	4.0
TROY	11/13/24		15	2	4	.500	0	0	.000	0	0	.000	1	2	3	2.3	0	0	1	1	2	2	4	4.0
PACIFIC	11/18/24		23	4	7	.571	0	1	.000	1	3	.333	0	3	3	2.5	0	0	1	1	0	0	9	5.3
LITTLE ROCK	11/22/24		20	2	2 1	.000	0	0	.000	2	2	1.000	1	5	6	3.2	4	0	1	0	0	0	6	5.4
UMES	11/25/24		21	6	8	.750	0	0	.000	2	4	.500	3	6	9	4.2	2	0	1	1	0	0	14	6.8
vs Illinois	11/28/24		32	6	9	.667	0	2	.000	0	1	.000	2	2	4	4.1	3	0	0	1	0	2	12	7.6
at Miami (FL)	12/03/24		14	1	3	.333	0	0	.000	0	0	.000	1	1	2	3.9	2	0	0	1	0	1	2	6.9
UTSA	12/07/24		11	1	11	.000	0	0	.000	0	0	.000	0	0	0	3.4	1	0	0	0	0	0	2	6.3
Totals		0	163	25	38	658	0	3	000	7	12	583	8	23	31	34	15	0	6	7	Δ	6	57	63

ILLY DIALMAND III 9494 SE AAME C

### **RICHMOND'S PERSONAL BESTS**

RIG		D'S PERSONAL BESTS
POINT	S	
Career:	14	vs UMES (11/25/24)
SEC:		
FG MA	DE	
Career:	6 (2x)	LAST vs Illinois (11/28/24)
SEC:		
FG AT	ТЕМРТ	'ED
Career:	9	vs Illinois (11/28/24)
SEC:	•	
3-POI	NT EG	MADE
Career:		
SEC:		
	6 AT1	EMPTS
Career:	2	vs Illinois (11/28/24)
SEC:	-	
FT MA	DE	
Career:	2 (3x)	LAST vs UMES (11/25/24)
SEC:	L (JA)	ER31 V3 0ME3 (11/23/24)
	TEMDT	ED
FT AT		
FT AT Career:	<b>TEMP1</b> 4	<b>'ED</b> vs UMES (11/25/24)
FT AT Career: SEC:	4	
FT AT Career: SEC: REBOU	4 JNDS	vs UMES (11/25/24)
FT AT Career: SEC: REBOU Career:	4	
FT AT Career: SEC: REBOU Career: SEC:	4 JNDS 9	vs UMES (11/25/24)
FT AT Career: SEC: REBOU Career: SEC: ASSIS	4 JNDS 9 TS	vs UMES (11/25/24) vs UMES (11/25/24)
FT AT Career: SEC: REBOU Career: SEC: ASSIS Career:	4 JNDS 9	vs UMES (11/25/24)
FT AT Career: SEC: REBOU Career: SEC: ASSIS Career: SEC:	4 JNDS 9 TS 2	vs UMES (11/25/24) vs UMES (11/25/24)
FT AT Career: SEC: REBOU Career: SEC: SEC: SEC: STEAL	4 JNDS 9 TS 2 .S	vs UMES (11/25/24) vs UMES (11/25/24) vs Lipscomb (11/06/24)
Career: SEC: REBOU Career: SEC: ASSIS Career: SEC: STEAL Career:	4 JNDS 9 TS 2	vs UMES (11/25/24) vs UMES (11/25/24) vs Lipscomb (11/06/24)
FT AT Career: SEC: REBOU Career: SEC: ASSIS Career: SEC: STEAL Career: SEC:	4 <b>JNDS</b> 9 <b>TS</b> 2 <b>S</b> 2 (2x)	vs UMES (11/25/24) vs UMES (11/25/24) vs Lipscomb (11/06/24) LAST vs Illinois (11/28/24)
FT AT Career: SEC: REBOU Career: SEC: ASSIS Career: SEC: STEAL Career: SEC: BLOCH	4 9 TS 2 2 (2x) ED SH	vs UMES (11/25/24) vs UMES (11/25/24) vs Lipscomb (11/06/24) LAST vs Illinois (11/28/24)
FT AT Career: SEC: REBOU Career: SEC: ASSIS Career: SEC: STEAL Career: SEC: BLOCH Career:	4 <b>JNDS</b> 9 <b>TS</b> 2 <b>S</b> 2 (2x)	vs UMES (11/25/24) vs UMES (11/25/24) vs Lipscomb (11/06/24) LAST vs Illinois (11/28/24)
FT AT Career: SEC: REBOU Career: SEC: SEC: SEC: BLOCH Career: SEC: SEC: SEC:	4 9 <b>TS</b> 2 <b>S</b> 2 (2x) <b>(ED SF</b> 2	vs UMES (11/25/24) vs UMES (11/25/24) vs Lipscomb (11/06/24) LAST vs Illinois (11/28/24)
FT AT Career: SEC: REBOU Career: SEC: SEC: SEC: BLOCE Career: SEC: BLOCE Career: SEC: MINUT	4 <b>JNDS</b> 9 <b>TS</b> 2 <b>S</b> 2 (2x) <b>(ED SF</b> 2 <b>(ES SF</b> )	vs UMES (11/25/24) vs UMES (11/25/24) vs Lipscomb (11/06/24) LAST vs Illinois (11/28/24) <b>IOTS</b> vs Troy (11/13/24)
FT AT Career: SEC: REBOU Career: SEC: SEC: SEC: BLOCH Career: SEC: SEC: SEC:	4 9 <b>TS</b> 2 <b>S</b> 2 (2x) <b>(ED SF</b> 2	vs UMES (11/25/24) vs UMES (11/25/24) vs Lipscomb (11/06/24) LAST vs Illinois (11/28/24)

								BILL	Y RIC	HMON	D III (	ARE	R STA	TIST	CS										
Year	GP	GS	Min	Avg	FG	FGA	Pct	3FG	3FGA	Pct	FT	FTA	Pct	Off	Def	Tot	Avg	PF	F0	Ast	TO	Blk	Stl	Pts	Avg
2024-25	9	0	163	18.1	25	38	.658	0	3	.000	7	12	.583	8	23	31	3.4	15	0	6	7	4	6	57	6.3











• Name is pronounced ZVON-uh-meer EE-Vee-sitch ... Major: Communications ... Son of Mladenko and Marina Ivisic • Has three siblings, Nikola, Jelena and Tomislav ... His twin (younger by four minutes) brother, Tomislav, plays at Illinois and is his life's greatest influence.

• THE FIRST PLAYER (on record) IN NCAA HISTORY to make six 3-pointers, have five blocked shots and have three steals in a single game (vs Troy) - according to Jonathan Wesserman (@NBADraftWass)

 Has at least one blocked shot in all eight games and scored double-figures (with at least one 3-pointer) in 7 of 8 games. ^ His 2.63 blocks per game ranks 10th in the NCAA / 2nd in the SEC

### 2024-25 HIGHLIGHTS

- LIPCOMB: Scored 12 points, including a personal 8-0 run that helped turn a four-point lead to an 11-Opoint cushion late int he game ... Specifically, hot a 3-pointer and later converted an old-fashioned 3-point play to start the run.
- TROY: Tied for the team lead with a career-high 19 points (going a career-high 6-of-7 from 3-point range) while adding career highs in both blocked shots (5) and steals (3) ... Played a key role in the Hogs second half dominance, out-scoring Troy 39-22 to erase a one-point halftime deficit) ... Scored 16 of his 19 points in the second half, going 5-of-6 from the field - all 3-pointers ... Also, four of his blocked shots and two of his steals came in the second half.
- PACIFIC: Dished out a career-high three assists ... Had 15 points and three blocked shots .... 10 points (2 3-pointers) came in the first half to keep the Hogs close at the break.
- UMES: Had 14 points, making 3-of-6 from deep, with a season-high six rebounds, three blocked shots and two assists.
- vs ILLINOIS: Facing his twin brother Tomislav, played a strong game with 13 points, making 3-of-6 from 3-point, with two blocked shots (both against Tomislav) and two steals ... Also tied for the team lead with six rebounds.
- at MIAMI: Scored 11 points off the bench and was 3-of-3 from the field (2-of-2 3PT in the second half ... Made a key 3-pointer with 3:59 left to start an 8-0 run that gave Arkansas its first lead and a lead it would not relinquish.

				2	ON	IM R		SIC	2024	-25	6	ME	11	15										
Opponent	Date	GS	Min	FG	FGA	Pct	3FG	3A	Pct	FT	FTA	Pct	0	D	Tot	Avg	PF	FO	A	TO	Blk	Stl	Pts	Avg
LIPSCOMB	11/06/24	*	21	5	6	.833	1	2	.500	1	2	.500	1	2	3	3.0	2	0	0	2	3	1	12	12.0
vs Baylor	11/09/24	*	17	0	3	.000	0	0	.000	2	2	1.000	3	2	5	4.0	0	0	0	1	1	1	2	7.0
TROY	11/13/24		22	6	8	.750	6	7	.857	1	2	.500	0	2	2	3.3	4	0	0	3	5	3	19	11.0
PACIFIC	11/18/24	*	27	5	9	.556	2	5	.400	3	4	.750	0	5	5	3.8	2	0	3	7	3	0	15	12.0
LITTLE ROCK	11/22/24	*	25	3	5	.600	1	3	.333	3	4	.750	0	3	3	3.6	4	0	0	3	2	1	10	11.6
UMES	11/25/24	*	27	5	8	.625	3	6	.500	1	2	.500	1	5	6	4.0	2	0	2	0	3	0	14	12.0
vs Illinois	11/28/24	*	22	5	9	.556	3	6	.500	0	0	.000	2	4	6	4.3	3	0	0	2	2	2	13	12.1
at Miami (FL)	12/03/24		14	4	5	.800	3	4	.750	0	0	.000	1	1	2	4.0	2	0	1	2	2	0	11	12.0
UTSA	12/07/24	DI	NP-Inj																					
Totals		6	175	33	53	.623	19	33	.576	11	16	.688	8	24	32	4.0	19	0	6	20	21	8	96	12.0



IV	ISIC'	S PERSONAL BESTS
POINT	S	
Season:	19	vs Troy (11/13/24)
Career:	19	vs Troy (11/13/24)
SEC:	18	vs Alabama (02/24/24)
FG MA	DE	
Season:	6	vs Troy (11/13/24)
Career:	7	vs Alabama (02/24/24)
SEC:	7	vs Alabama (02/24/24)
FG AT	TEMPT	
Season:	8	vs Troy (11/13/24)
Career:	11	vs Alabama (02/24/24)
SEC:	11	vs Alabama (02/24/24)
3-POI		
Season:	6 FU	vs Troy (11/13/24)
	6	vs Troy (11/13/24)
Career: SEC:	3	vs Georgia (01/20/24)
Season:	7	vs Troy (11/13/24)
Career:	7	vs Troy (11/13/24)
SEC:	4	vs Georgia (01/20/24)
FT MA		
Season:	2	vs Baylor (11/09/24)
Career:	6	vs Arkansas (03/02/24)
SEC:	6	vs Arkansas (03/02/24)
FT AT		
Season:	2 (3x)	LAST vs Troy (11/13/24)
Career:	7	vs Arkansas (03/02/24)
SEC:	7	vs Arkansas (03/02/24)
REBOU	JNDS	
Season:	6	vs UMES (11/25/24)
Career:	9	vs Arkansas (03/02/24)
SEC:	9	vs Arkansas (03/02/24)
ASSIS	TS	
Season:	3	vs Pacific (11/18/24)
Career:	3	vs Pacific (11/18/24)
SEC:	2 (2x)	LAST at Vanderbilt (01/06/24)
STEAL	.S	
Season:	3	vs Troy (11/13/24)
Career:	3	vs Troy (11/13/24)
SEC:	2	vs Georgia (01/20/24)
BLOCK	ED SH	
Season:	5	vs Troy (11/13/24)
Career:	5	vs Troy (11/13/24)
SEC:	4	vs Alabama (02/24/24)
MINUT	· ·	
Season:	27:19	vs Pacific (11/18/24)
Career:	27:19 27:19	vs Pacific (11/18/24)
SEC:	21:25	at Mississippi State (02/27/24)
JLU.	7177J	

								ZVO	DNIMI	R IVIS	SIC CA	REER	STAT	STIC	5									
Year	GP	GS	Min	Avg	FG	FGA	Pct	3FG	3FGA	Pct	FT	FTA	Pct	Off	Def	Tot	Avg	PF F0	Ast	T0	Blk	Stl	Pts	Avg
2023-24 (UK)	15	0	1476	11.7	30	52	.577	6	16	.375	17	22	.723	16	33	49	3.3	23 1	9	15	20	5	83	5.5
2024-25 (ARK)	8	6	175	21.9	33	53	.623	19	33	.576	11	16	.688	8	24	32	4.0	19 0	6	20	21	8	96	12.0
TOTAL	23	6	351	15.3	63	105	.600	25	49	.510	28	38	.737	24	57	81	3.5	42 1	15	35	41	13	179	7.8

# JADEN KARULETWA

6-5, 185, G, Fr. || Sun Valley, Calif. || Village Christian HS

First Name is Pronounced: Car-RUE-leh-Twah
Son of Arthur and Amy Karuletwa ... His dad played basketball at Master's University in Ventura, Calif. ... Has a younger sister, Zuri

				JAD	N .	JAR	ULE	ΤW	A 20	24-	25 (	JAM	e St	A	S									
Opponent	Date	GS	Min	FG F	GA	Pct	3FG	3A	Pct	FT	FTA	Pct	0	D	Tot	Avg	PF	FO	A	TO	Blk	Stl	Pts	Avg
LIPSCOMB	11/06/24	DI	NP-Inj																					
vs Baylor	11/09/24	DI	NP-Inj																					
TROY	11/13/24		NP-Inj																					
PACIFIC	11/18/24	DI	NP-Inj																					
LITTLE ROCK	11/22/24	DI	NP-Inj																					
UMES	11/25/24	DI	NP-Inj																					
vs Illinois	11/28/24	DI	NP-Inj																					
at Miami (FL)	12/03/24	DI	NP-Inj																					
UTSA	12/07/24	DI	NP-Inj																					
Totals																								

### KARULETWA'S PERSONAL BESTS

POINTS	
Career:	
SEC:	
FG MADE	
Career:	
SEC:	
FG ATTEMPTED	
Career:	
SEC:	
<b>3-POINT FG MADE</b>	
Career:	
SEC:	
<b>3-PT FG ATTEMPT</b>	5
Career:	
SEC:	
FT MADE	
Career:	
SEC:	
FT ATTEMPTED	
Career:	
SEC:	
REBOUNDS	
Career:	
SEC:	
ASSISTS	
Career:	
SEC:	
STEALS	
Career:	
SEC:	
BLOCKED SHOTS	
Career:	
SEC:	
MINUTES	
Career:	
SEC:	

								JAD	EN K	AR	ULET	WA	CA	REER	STAT	STI	CS										
Year (2024-25 (ARK)	GP GS	Min	Avg	FG	FGA	P	ct	3FG	3FG	A	Pct	FI	Γ	FTA	Pct	Off	Def	Tot	: Av	/g	PF FO	Ast	T0	Blk	Stl	Pts	Avg
															$\sim$	2	eloS elo.	anch	ez2	3	FRESH					<b>S (2)</b>	(1)
6-4	l, 185, G, Jr.	San Die	go, Ca	a <i>lit.</i>	verit	as Ac	aaer	ny    I	lawal	'l Pa	CITIC					-					07/03/2	3 • CON	NCORDI	A-IRVIN	E	16 pts 12	rebs
<ul> <li>First Name is Emili</li> <li>Son of Javier and I</li> </ul>									m for 2	2024-	25 FIBA	comp	etitio	on							<u>SOPHO</u> 02/08/2					16 pts 10	<u>(1)</u> rebs
				MEL	O SA	NCH	74	2024	-25	GA	ME S	14	S								CAN						
Opponent	Date	GS M	in FG	G FGA	Pct	3FG	3A	Pct	FT	FTA	Pct	0	D	Tot Avg	PF FO	A	TO B	k Stl	Pts	Avg			2.2	PEKS	SUNA	L BEST	5
LIPSCOMB	11/06/24	DI	IP																		POINT			e	D (. /11	101 100	_
vs Baylor	11/09/24	DI																			Career:		VS 5	iippery i	KOCK (II	/26/23)	
TROY	11/13/24	DI																			FG MA		-4 11	ahu Nam	··· /01/	1/221	_
PACIFIC	11/18/24	DI																			Career:			oly Nam	nes (01/2	26/23)	
LITTLE ROCK	11/22/24	DI																			FG AT			D.:		101/05/04	
UMES	11/25/24		2 (	) 1	000. 1	0	1	.000	0	0	.000	0	0	0 0.0	0 0	0	0	00	0	0.0					nt Loma	(01/25/24)	)
<u>vs Illinois</u>	11/28/24	DI																			3-POI					-1- 111 120 12	121
at Miami (FL)	12/03/24	DI																							регу ко	ck (11/26/2	.3)
UTSA	12/07/24	DI	(P			•			•	•		•	•			•	•		•		3-PT I					10111101	_
Totals		0	2 (	)	000. 1	0		.000	<u> </u>	U	.000	<u> </u>	U	0 0.0	0 0	0	0	<u>0 0</u>	0	0.0			) LAS	I VS ACA	ID OF AFT	: (01/11/24)	
																					FT MA				ICD /10	47/222	_
																					Career:			I VS COL	N2R (15)	1//23)	
																					FT AT				ICD /10	47/222	_
																					Career:			I VS COL	N2R (15)	1//23)	
																					REBOL					101/00/000	_
																					Career:		VS C	oncordia	a-irvine	(01/03/23)	
																					ASSIS			nuca Pa	aifia (At	122/241	
																					Career:		VS A	zusa Pa	CINC (UI	/23/24)	
																					STEAL				ICD /10	47/222	_
																					Career:				USB (12)	11/23)	
																					BLOCK					o. lo . loc.	_
																							at A	cademy	or Art (	01/24/23)	
																					MINUT	"EC					

MINUTES Career: 41:37 vs Lincoln (CA) (12/18/23)

								M	LO S	ANCH	Z CA	REER	STATI	STICS	;										
Year	GP	GS	Min	Avg	FG	FGA	Pct	3FG	3FGA	Pct	FT	FTA	Pct	0ff	Def	Tot	Avg	PF F	0	Ast	T0	Blk	Stl	Pts	Avg
2022-23 (HPU)	28	28	1964	34.4	144	293	.491	74	158	.468	42	55	.764	21	90	111	4.0	60	0	40	49	17	29	404	14.4
2023-24 (HPU)	29	29	996	34.3	130	361	.360	73	211	.346	91	114	.798	14	126	140	4.8	60	0	49	46	9	26	424	14.6
2024-25 (ARK)	1	0	2	2.0	0	1	.000	0	1	.000	0	0	.000	0	0	0	0.0	0	0	0	0	0	0	0	0.0
Total	58	57	1962	34.3	274	655	.417	147	370	.396	133	169	.787	35	216	251	4.4	120	0	89	95	26	55	828	14.3

# **AYDEN KELLEY**



### **KELLEY'S PERSONAL BESTS** POINTS

5-10, Iajor: Busineess der John Calipari a	, 170, G, Fr.    M		Town II No.	the sint /1/:				$\sim$	Ayuciinciid		Career:	
							11:- 6-46	A	14	-6.146:-	SEC: FG MADE	
									d three seasons	at mempnis	Career:	
	it weinpillo nom 200							•			SEC:	
					<u>2024-25 G/</u>						FG ATTEM Career: 2	VS UMES (11/25/24)
ent IMB		<u>GS Min</u>	FG FGA P	ct 3FG 3A	Pct FT FT	A Pct O	D Tot Avg	PF FO	A TO BIK Sti	Pts Avg	SEC:	15 GM20 (11/20/24/
NR MR	11/06/24 11/09/24	DNP DNP									<b>3-POINT F</b>	G MADE
	11/13/24	DNP									Career:	
;	11/18/24	DNP									SEC: 3-PT FG A	TTEMDTS
ROCK	11/22/24	DNP	0 0 0		000 0	0 000 1		• •		0 0 0	Career: 1	vs UMES (11/25/24)
ois	<u>11/25/24</u> 11/28/24	2 DNP	0 2 .0	<u>00 0 1</u>	.000 0	0.000 1	0 1 1.0	00	0 0 0 0	0 0.0	SEC:	
ni (FL)	12/03/24	DNP									FT MADE	
	12/07/24	DNP									Career: SEC:	
		0 2	0 2.0	0 0 1	.000 0	0.000 1	0 1 1.0	00	0000	0 0.0	FT ATTEM	PTED
											Career:	
											SEC:	-
											REBOUNDS Career: 1	vs UMES (11/25/24)
											SEC:	V3 0mE3 (1/E3/E4)
											ASSISTS	
											Career:	
											SEC: STEALS	
											STEALS Career:	
											SEC:	
											BLOCKED	SHOTS
											Career: SEC:	
											MINUTES	
											Career: 2	vs UMES (11/25/24)
									C			
		lin Av		GA Pct	3FG 3FGA	Pct FT	FTA	ATISTIC Pct Off	Def Tot		PF FO Ast	
-25	1 0	2 2.0	Ó O	2 .000	3FG 3FGA 0 1		FTA	Pct   Off 000   1	Def Tot O	Avg 1.0	0 0 0	0 0 0 0
25	1 0	2 2.0	Ó O	2 .000	3FG 3FGA 0 1	Pct FT	FTA	Pct   Off 000   1	Def Tot		0 0 0	0 0 0 0
²⁵ <b>₹</b> K		2 2.0 M	o o WA1	2 .000	3FG 3FGA 0 1	Pct FT .000 0	FTA	Pct   Off 000   1	Def Tot O		0 0 0 WATK POINTS Career:	0 0 0 0
-25 <b>K</b> 5-8,	1 0 <b>AREE</b> 175, G, Grd. Sr	2 2.0 EM // Cam	б 0 <b>WA1</b> den, N.J. // 1	2 .000 <b>Kingsway Re</b>	3FG 3FGA 0 1 S egional HS    K	Pct FT .000 0	FTA O.(	Pct 0ff 000   1	Def Tot O reemwat	1.0	0 0 0 WATK POINTS Career: SEC:	0 0 0 0
25 <b>Frank</b> 5-8, er is Syreeta Bi	1 0 AREE 175, G, Grd. Sr rittingham and his s	2 2.0 EM :. // Cam tepfather is	0 <b>WAT</b> den, N.J. // 1 s Dajuan Wagner,	2 .000 <b>Kingsway Re</b>	3FG 3FGA 0 1 S egional HS    K	Pct FT .000 0	FTA O.(	Pct 0ff 000   1	Def Tot O reemwat	1.0	0 0 0 WATK POINTS Career:	0 0 0 0
25 <b>S</b> <b>K</b> 5-8, er is Syreeta Bl	1 0 <b>AREE</b> 175, G, Grd. Sr	2 2.0 EM :. // Cam tepfather is	0 <b>WAT</b> den, N.J. // 1 s Dajuan Wagner,	2 .000 <b>Kingsway Re</b>	3FG 3FGA 0 1 S egional HS    K	Pct FT .000 0	FTA O.(	Pct 0ff 000   1	Def Tot O reemwat	1.0	0 0 0 0 WATK( POINTS Career: SEC: FG MADE Career: SEC:	0 0 0 0 NS' PERSONAL BESTS
25 <b>S</b> <b>K</b> 5-8, er is Syreeta Bl	1 0 AREE 175, G, Grd. Sr rittingham and his s	2 2.0 EM :. // Cam tepfather is	Ó 0 WAAT den, N.J. // 1 s Dajuan Wagner, Dajuan (D.J.) Wa KAREEM	2 .000 Kingsway Re who played at 1 agner Jr.	3FG 3FGA 0 1 S egional HS    K Kemphis for John 0 3 2024-25	Pct FT .000 0 entucky calipari and was dr	FTA O .(	Pct 0ff 000   1	Def Tot O reemwat	1.0	0 0 0 0 WATK( POINTS Career: SEC: FG MADE Career: SEC: FG ATTEM	0 0 0 0 0
25 <b>5</b> K 5-8, er is Syreeta Bi s are Dayonni I	1 0 AREE 175, G, Grd. Sr rittingham and his s Wagner and current Date	2 2.0 EM // Cam tepfather is Razorback GS Min	Ó 0 WAAT den, N.J. // 1 s Dajuan Wagner, Dajuan (D.J.) Wa KAREEM	2 .000 <b>Kingsway Re</b> who played at I agner Jr.	3FG 3FGA 0 1 S egional HS    K Kemphis for John 0 3 2024-25	Pct FT .000 0 entucky GAME STAT	FTA O .(	Pct Off 200 1 © @ erall by the Cl	Def Tot O reemwat	1.0	0 0 0 0 WATK( POINTS Career: SEC: FG MADE Career: SEC: FG ATTEM	0 0 0 0 NS' PERSONAL BESTS PTED ) Last at Vanderbilt (02/06/24)
25 <b>3</b> K 5-8, er is Syreeta Bi sa re Dayonni V nt MB	1 0 AREE 175, G, Grd. Sr rittingham and his s Wagner and current Date 11/06/24	2 2.0 EM :. // Cam tepfather is Razorback GS Min DNP	Ó 0 WAAT den, N.J. // 1 s Dajuan Wagner, Dajuan (D.J.) Wa KAREEM	2 .000 Kingsway Re who played at 1 agner Jr.	3FG 3FGA 0 1 S egional HS    K Kemphis for John 0 3 2024-25	Pct FT .000 0 entucky GAME STAT	FTA O.( afted sixth ov	Pct Off 200 1 © @ erall by the Cl	Def Tot O t reemwat eveland Cavaliers	1.0	0 0 0 0 <b>POINTS</b> Career: <b>FG MADE</b> Career: <b>FG ATTEMI</b> Career: 1(4x) SEC: <b>FG ATTEMI</b> Career: 1(4x) SEC:	0 0 0 0 NS' PERSONAL BESTS PTED ) Last at Vanderbilt (02/06/24) Last at Vanderbilt (02/06/24)
-25 <b>5 K</b> 5-8, ter is Syreeta Bi ts are Dayonni V nt MB	1 0 AREE 175, G, Grd. Sr rittingham and his s Wagner and current Date 11/06/24 11/09/24	2 2.0 EM :. // Cam tepfather is Razorback GS Min DNP DNP	Ó 0 WAAT den, N.J. // 1 s Dajuan Wagner, Dajuan (D.J.) Wa KAREEM	2 .000 Kingsway Re who played at 1 agner Jr.	3FG 3FGA 0 1 S egional HS    K Kemphis for John 0 3 2024-25	Pct FT .000 0 entucky GAME STAT	FTA O.( afted sixth ov	Pct Off 200 1 © @ erall by the Cl	Def Tot O t reemwat eveland Cavaliers	1.0	0 0 0 0 V/ATIXC POINTS Career: SEC: FG MADE Career: SEC: FG ATTEM Career: Career: Career:	0 0 0 0 NS' PERSONAL BESTS PTED ) Last at Vanderbilt (02/06/24) Last at Vanderbilt (02/06/24)
25 <b>5-</b> 8, Is are Dayonni I Int MB Dor	1 0 AREE 175, G, Grd. Sr rittingham and his s Wagner and current Date 11/06/24	2 2.0 EM :. // Cam tepfather is Razorback GS Min DNP	Ó 0 WAAT den, N.J. // 1 s Dajuan Wagner, Dajuan (D.J.) Wa KAREEM	2 .000 Kingsway Re who played at 1 agner Jr.	3FG 3FGA 0 1 S egional HS    K Kemphis for John 0 3 2024-25	Pct FT .000 0 entucky GAME STAT	FTA O.( afted sixth ov	Pct Off 200 1 © @ erall by the Cl	Def Tot O t reemwat eveland Cavaliers	1.0	0 0 0 0 WATK POINTS Career: SEC: FG MADE Career: SEC: Gareer: 1 (4x SEC: 1 (2x) 3-POINT F Career: SEC:	0 0 0 0 NS' PERSONAL BESTS PTED ) Last at Vanderbilt (02/06/24) Last at Vanderbilt (02/06/24) G MADE
25 <b>5</b> K 5-8, ter is Syreeta Bi s are Dayonni I nt MB or	1 0 <b>AREE</b> 175, G, Grd. Sr rittingham and his s Wagner and current Date 11/06/24 11/09/24 11/13/24 11/18/24 11/18/24	2 2.0 EM :// Cam tepfather is Razorback GS Min DNP DNP DNP DNP	Ó 0 O O O O O O O O O O O O O	2 .000 Kingsway Re who played at I gner Jr. XIATKINS ct 3F6 3A	3FG 3FGA 0 1 Segional HS    K Memphis for John ( 2024-25 Pct FT FT	Pct     FT       .000     0       entucky       calipari and was dr       GAME STAT       A     Pct       0	FTA O ( afted sixth ov S D Tot Avg	Pct Off DOO 1 1 Co Q erall by the Cl PF F0	Def Tof O f reemwat eveland Cavaliers A TO BIK Sti	1.0	0 0 0 0 <b>V/ATK</b> <b>POINTS</b> <b>Career:</b> <b>FG MADE</b> <b>Career:</b> <b>FG ATTEM</b> <b>Career:</b> 1 (4x) <b>3-POINT F</b> <b>Career:</b> <b>3-PT FG A</b>	0 0 0 0 NS' PERSONAL BESTS PTED Last at Vanderbilt (02/06/24) Last at Vanderbilt (02/06/24) G MADE TTEMPTS
-25 <b>Source Serve</b> <b>Source S</b>	1 0 <b>AREE</b> 175, G, Grd. Sr 175, G, Grd. Sr Wagner and current 11/06/24 11/09/24 11/09/24 11/13/24 11/12/24 11/12/24	2 2.0 EM : // Cam tepfather is Razorback GS Min DNP DNP DNP DNP 2	Ó 0 WAAT den, N.J. // 1 s Dajuan Wagner, Dajuan (D.J.) Wa KAREEM	2 .000 Kingsway Re who played at I gner Jr. XIATKINS ct 3F6 3A	3FG 3FGA 0 1 Segional HS    K Memphis for John ( 2024-25 Pct FT FT	Pct FT .000 0 entucky GAME STAT	FTA O ( afted sixth ov S D Tot Avg	Pct Off DOO 1 1 Co Q erall by the Cl PF F0	Def Tot O t reemwat eveland Cavaliers	1.0	0 0 0 0 W/ATIKC POINTS Career: SEC: FG MADE Career: SEC: SEC: 1(2x) 3-POINTS Career: SEC:	0 0 0 0 NS' PERSONAL BESTS PTED 1 Last at Vanderbilt (02/06/24) Last at Vanderbilt (02/06/24) FTEMPTS 1 Last at Vanderbilt (02/06/24)
-25 -25 -25 -25 -27 -27 -27 -27 -27 -27 -27 -27	1 0 <b>AREE</b> 175, G, Grd. Sr rittingham and his s Wagner and current 11/06/24 11/03/24 11/13/24 11/13/24 11/12/24 11/25/24 11/28/24	2 2.0 EM :// Cam tepfather is Razorback GS Min DNP DNP DNP DNP	Ó 0 <b>WAN</b> <i>den, N.J.    1</i> s Dajuan Wagner, Dajuan (D.J.) Wa <b>KAREEM</b> FG FGA P	2 .000 Kingsway Re who played at I gner Jr. XIATKINS ct 3F6 3A	3FG 3FGA 0 1 Segional HS    K Memphis for John ( 2024-25 Pct FT FT	Pct     FT       .000     0       entucky       calipari and was dr       GAME STAT       A     Pct       0	FTA O ( afted sixth ov S D Tot Avg	Pct Off DOO 1 1 Co Q erall by the Cl PF F0	Def Tof O f reemwat eveland Cavaliers A TO BIK Sti	1.0	0 0 0 <b>W/ATK</b> <b>POINTS</b> <b>Career:</b> <b>FG MADE</b> <b>Career:</b> <b>FG ATTEM</b> <b>Career:</b> 1(4x) <b>SEC:</b> <b>SEC:</b> <b>SEC:</b> <b>SEC:</b> <b>SEC:</b> <b>SEC:</b> <b>SEC:</b> <b>SEC:</b> <b>SEC:</b> <b>SEC:</b> <b>SEC:</b> <b>SEC:</b> <b>SEC:</b> <b>SEC:</b> <b>SEC:</b> <b>SEC:</b> <b>SEC:</b> <b>SEC:</b> <b>SEC:</b> <b>SEC:</b> <b>SEC:</b> <b>SEC:</b> <b>SEC:</b> <b>SEC:</b> <b>SEC:</b> <b>SEC:</b> <b>SEC:</b> <b>SEC:</b> <b>SEC:</b> <b>SEC:</b> <b>SEC:</b> <b>SEC:</b> <b>SEC:</b> <b>SEC:</b> <b>SEC:</b> <b>SEC:</b> <b>SEC:</b> <b>SEC:</b> <b>SEC:</b> <b>SEC:</b> <b>SEC:</b> <b>SEC:</b> <b>SEC:</b> <b>SEC:</b> <b>SEC:</b> <b>SEC:</b> <b>SEC:</b> <b>SEC:</b> <b>SEC:</b> <b>SEC:</b> <b>SEC:</b> <b>SEC:</b> <b>SEC:</b> <b>SEC:</b> <b>SEC:</b> <b>SEC:</b> <b>SEC:</b> <b>SEC:</b> <b>SEC:</b> <b>SEC:</b> <b>SEC:</b> <b>SEC:</b> <b>SEC:</b> <b>SEC:</b> <b>SEC:</b> <b>SEC:</b> <b>SEC:</b> <b>SEC:</b> <b>SEC:</b> <b>SEC:</b> <b>SEC:</b> <b>SEC:</b> <b>SEC:</b> <b>SEC:</b> <b>SEC:</b> <b>SEC:</b> <b>SEC:</b> <b>SEC:</b> <b>SEC:</b> <b>SEC:</b> <b>SEC:</b> <b>SEC:</b> <b>SEC:</b> <b>SEC:</b> <b>SEC:</b> <b>SEC:</b> <b>SEC:</b> <b>SEC:</b> <b>SEC:</b> <b>SEC:</b> <b>SEC:</b> <b>SEC:</b> <b>SEC:</b> <b>SEC:</b> <b>SEC:</b> <b>SEC:</b> <b>SEC:</b> <b>SEC:</b> <b>SEC:</b> <b>SEC:</b> <b>SEC:</b> <b>SEC:</b> <b>SEC:</b> <b>SEC:</b> <b>SEC:</b> <b>SEC:</b> <b>SEC:</b> <b>SEC:</b> <b>SEC:</b> <b>SEC:</b> <b>SEC:</b> <b>SEC:</b> <b>SEC:</b> <b>SEC:</b> <b>SEC:</b> <b>SEC:</b> <b>SEC:</b> <b>SEC:</b> <b>SEC:</b> <b>SEC:</b> <b>SEC:</b> <b>SEC:</b> <b>SEC:</b> <b>SEC:</b> <b>SEC:</b> <b>SEC:</b> <b>SEC:</b> <b>SEC:</b> <b>SEC:</b> <b>SEC:</b> <b>SEC:</b> <b>SEC:</b> <b>SEC:</b> <b>SEC:</b> <b>SEC:</b> <b>SEC:</b> <b>SEC:</b> <b>SEC:</b> <b>SEC:</b> <b>SEC:</b> <b>SEC:</b> <b>SEC:</b> <b>SEC:</b> <b>SEC:</b> <b>SEC:</b> <b>SEC:</b> <b>SEC:</b> <b>SEC:</b> <b>SEC:</b> <b>SEC:</b> <b>SEC:</b> <b>SEC:</b> <b>SEC:</b> <b>SEC:</b> <b>SEC:</b> <b>SEC:</b> <b>SEC:</b> <b>SEC:</b> <b>SEC:</b> <b>SEC:</b> <b>SEC:</b> <b>SEC:</b> <b>SEC:</b> <b>SEC:</b> <b>SEC:</b> <b>SEC:</b> <b>SEC:</b> <b>SEC:</b> <b>SEC:</b> <b>SEC:</b> <b>SEC:</b> <b>SEC:</b> <b>SEC:</b> <b>SEC:</b> <b>SEC:</b> <b>SEC:</b> <b>SEC:</b> <b>SEC:</b>	0 0 0 0 0  NS' PERSONAL BESTS  PTED 1 Last at Vanderbilt (02/06/24) Last at Vanderbilt (02/06/24)  FTEMPTS 1 Last at Vanderbilt (02/06/24)
25 <b>5</b> K 5-8, tr is Syreeta Bi sare Dayonni I nt MB or ROCK ois	1 0 <b>AREE</b> 175, G, Grd. Sr 175, G, Grd. Sr Wagner and current 11/06/24 11/09/24 11/09/24 11/13/24 11/12/24 11/12/24	2 2.0 2 0 2 0 2 0 2 0 2 0 2 0 2 0 2	Ó 0 OMAT den, N.J. // 1 s Dajuan (D.J.) Wa KAREEM FG FGA P 0 0 .00	2 .000 Kingsway Re who played at I ggner Jr. VIATICINE tot 3FG 3A	3FG 3FGA 0 1 Segional HS    K Memphis for John ( 2024-25 Pct FI FI .000 0	Pct     FT       .000     0       entucky       calipari and was dr       GAME STAT       A     Pct       0     .000       0	FTA O ( afted sixth ov D Tot Avg 1 1 1.0	Pct Off DOO 1 1 Co Q erall by the Cl PF F0 0 0	Def Tot O f reemwat eveland Cavaliers A TO Blk Stl	1.0   in 2002 Pts Avg 0 0.0	0 0 0 V/ATIX POINTS Career: FG MADE Career: FG ATTEM Career: 1 (4x) SEC: SE	0 0 0 0 NS' PERSONAL BESTS PTED 1 Last at Vanderbilt (02/06/24) Last at Vanderbilt (02/06/24) FTEMPTS 1 Last at Vanderbilt (02/06/24)
-25 -25 -25 -25 -25 -25 -25 -25	1 0 <b>AREE</b> 175, G, Grd. Sr rittingham and his s Wagner and current Date 11/06/24 11/09/24 11/13/24 11/12/24 11/25/24 11/25/24 11/28/24 12/03/24	2 2.0 EM : // Cam tepfather is Razorback GS Min DNP DNP DNP DNP DNP DNP DNP DNP	Ó 0 <b>WAN</b> <i>den, N.J.    1</i> s Dajuan Wagner, Dajuan (D.J.) Wa <b>KAREEM</b> FG FGA P	2 .000 Kingsway Re who played at I ggner Jr. VIATICINE tot 3FG 3A	3FG 3FGA 0 1 Segional HS    K Memphis for John ( 2024-25 Pct FI FI .000 0	Pct     FT       .000     0       entucky       calipari and was dr       GAME STAT       A     Pct       0     .000       0     .000	FTA O ( afted sixth ov D Tot Avg 1 1 1.0	Pct Off DOO 1 1 Co Q erall by the Cl PF FO 0 0	Def Tof O f reemwat eveland Cavaliers A TO BIK Sti	1.0   in 2002 Pts Avg 0 0.0	0 0 0 V/ATK POINTS Career: SEC: FG ATTEMI Career: 1 (4x) SEC: FG ATTEMI Career: 1 (4x) SEC:	0 0 0 0 NS' PERSONAL BESTS PTED Last at Vanderbilt (02/06/24) Last at Vanderbilt (02/06/24) G MADE TTEMPTS Last at Vanderbilt (02/06/24) Last at Vanderbilt (02/06/24)
-25 -25 -25 -25 -25 -25 -25 -25	1 0 <b>AREE</b> 175, G, Grd. Sr rittingham and his s Wagner and current Date 11/06/24 11/09/24 11/13/24 11/12/24 11/25/24 11/25/24 11/28/24 12/03/24	2 2.0 2 0 2 0 2 0 2 0 2 0 2 0 2 0 2	Ó 0 OMAT den, N.J. // 1 s Dajuan (D.J.) Wa KAREEM FG FGA P 0 0 .00	2 .000 Kingsway Re who played at I ggner Jr. VIATICINE tot 3FG 3A	3FG 3FGA 0 1 Segional HS    K Memphis for John ( 2024-25 Pct FI FI .000 0	Pct     FT       .000     0       entucky       calipari and was dr       GAME STAT       A     Pct       0     .000       0	FTA O ( afted sixth ov D Tot Avg 1 1 1.0	Pct Off DOO 1 1 Co Q erall by the Cl PF F0 0 0	Def Tot O f reemwat eveland Cavaliers A TO Blk Stl	1.0   in 2002 Pts Avg 0 0.0	0 0 0 V/ATK POINTS Career: FG MADE Career: FG ATTEM Career: 1 (2x) SEC: SEC	0 0 0 0 NS' PERSONAL BESTS PTED Last at Vanderbilt (02/06/24) Last at Vanderbilt (02/06/24) G MADE TTEMPTS Last at Vanderbilt (02/06/24) Last at Vanderbilt (02/06/24)
-25 -25 -25 -25 -25 -25 -25 -25	1 0 <b>AREE</b> 175, G, Grd. Sr rittingham and his s Wagner and current Date 11/06/24 11/09/24 11/13/24 11/12/24 11/25/24 11/25/24 11/28/24 12/03/24	2 2.0 2 0 2 0 2 0 2 0 2 0 2 0 2 0 2	Ó 0 OMAT den, N.J. // 1 s Dajuan (D.J.) Wa KAREEM FG FGA P 0 0 .00	2 .000 Kingsway Re who played at I ggner Jr. VIATICINE tot 3FG 3A	3FG 3FGA 0 1 Segional HS    K Memphis for John ( 2024-25 Pct FI FI .000 0	Pct     FT       .000     0       entucky       calipari and was dr       GAME STAT       A     Pct       0     .000       0	FTA O ( afted sixth ov D Tot Avg 1 1 1.0	Pct Off DOO 1 1 Co Q erall by the Cl PF F0 0 0	Def Tot O f reemwat eveland Cavaliers A TO Blk Stl	1.0   in 2002 Pts Avg 0 0.0	0 0 0 V/ATIXC POINTS Career: FG MADE Career: SEC: FG ATTEMI Career: 1 (4x SEC: 1 (2x) FT MADE Career: 1 (3x SEC: 1 (2x) FT MADE Career: SEC: SE	0 0 0 0 NS' PERSONAL BESTS PTED 1 Last at Vanderbilt (02/06/24) Last at Vanderbilt (02/06/24) G MADE FTEMPTS 1 Last at Vanderbilt (02/06/24) Last at Vanderbilt (02/06/24) PTED
-25 -25 -25 -25 -25 -25 -25 -25	1 0 <b>AREE</b> 175, G, Grd. Sr rittingham and his s Wagner and current Date 11/06/24 11/09/24 11/13/24 11/12/24 11/25/24 11/25/24 11/28/24 12/03/24	2 2.0 2 0 2 0 2 0 2 0 2 0 2 0 2 0 2	Ó 0 OMAT den, N.J. // 1 s Dajuan (D.J.) Wa KAREEM FG FGA P 0 0 .00	2 .000 Kingsway Re who played at I ggner Jr. VIATICINE tot 3FG 3A	3FG 3FGA 0 1 Segional HS    K Memphis for John ( 2024-25 Pct FI FI .000 0	Pct     FT       .000     0       entucky       calipari and was dr       GAME STAT       A     Pct       0     .000       0	FTA O ( afted sixth ov D Tot Avg 1 1 1.0	Pct Off DOO 1 1 Co Q erall by the Cl PF F0 0 0	Def Tot O f reemwat eveland Cavaliers A TO Blk Stl	1.0   in 2002 Pts Avg 0 0.0	0 0 0 V/ATIXC POINTS Career: FG MADE Career: SEC: FG ATTEMI Career: -1 (4x SEC: -1 (4x) SEC: -1 (4x) SEC: -1 (4x) SEC: -1 (4x) SEC: -1 (4x) SEC: -1 SEC:	0 0 0 0 NS' PERSONAL BESTS PTED Last at Vanderbilt (02/06/24) Last at Vanderbilt (02/06/24) G MADE TTEMPTS Last at Vanderbilt (02/06/24) Last at Vanderbilt (02/06/24) PTED S
-25 <b>5</b> K 5-8, her is Syreeta Bi 5-8, her is Syreeta Bi 5-8,	1 0 <b>AREE</b> 175, G, Grd. Sr rittingham and his s Wagner and current Date 11/06/24 11/09/24 11/13/24 11/12/24 11/25/24 11/25/24 11/28/24 12/03/24	2 2.0 2 0 2 0 2 0 2 0 2 0 2 0 2 0 2	Ó 0 OMAT den, N.J. // 1 s Dajuan (D.J.) Wa KAREEM FG FGA P 0 0 .00	2 .000 Kingsway Re who played at I ggner Jr. VIATICINE tot 3FG 3A	3FG 3FGA 0 1 Segional HS    K Memphis for John ( 2024-25 Pct FI FI .000 0	Pct     FT       .000     0       entucky       calipari and was dr       GAME STAT       A     Pct       0     .000       0	FTA O ( afted sixth ov D Tot Avg 1 1 1.0	Pct Off DOO 1 1 Co Q erall by the Cl PF F0 0 0	Def Tot O f reemwat eveland Cavaliers A TO Blk Stl	1.0   in 2002 Pts Avg 0 0.0	0 0 0 V/ATIXC POINTS Career: FG MADE Career: SEC: FG ATTEMI Career: 1 (4x SEC: 1 (2x) FT MADE Career: 1 (3x SEC: 1 (2x) FT MADE Career: SEC: SE	0 0 0 0 0 0 0 0 0 0 0 0 0 0 0 0 0 0 0
-25 <b>5</b> K 5-8, her is Syreeta Bi	1 0 <b>AREE</b> 175, G, Grd. Sr rittingham and his s Wagner and current Date 11/06/24 11/09/24 11/13/24 11/12/24 11/25/24 11/25/24 11/28/24 12/03/24	2 2.0 2 0 2 0 2 0 2 0 2 0 2 0 2 0 2	Ó 0 OMAT den, N.J. // 1 s Dajuan (D.J.) Wa KAREEM FG FGA P 0 0 .00	2 .000 Kingsway Re who played at I ggner Jr. VIATICINE tot 3FG 3A	3FG 3FGA 0 1 Segional HS    K Memphis for John ( 2024-25 Pct FI FI .000 0	Pct     FT       .000     0       entucky       calipari and was dr       GAME STAT       A     Pct       0     .000       0	FTA O ( afted sixth ov D Tot Avg 1 1 1.0	Pct Off DOO 1 1 Co Q erall by the Cl PF F0 0 0	Def Tot O f reemwat eveland Cavaliers A TO Blk Stl	1.0   in 2002 Pts Avg 0 0.0	0 0 0 0 V/ATIXC POINTS Career: SEC: FG MADE Career: SEC:	0 0 0 0 0 0 0 0 0 0 0 0 0 0 0 0 0 0 0

SEC:		
STEAL	.s	
Career:	1 (2x)	Last vs High Point (12/31/21)
SEC:		-
BLOCI	(ED SI	HOTS
Career:		
SEC:		
MINUT	TES	
Career:	2:14	vs North Florida (11/23/22)
SEC:	2:02	vs Auburn (01/25/23)

EC:			_
AINUT	ΓES		
areer:	2:14	vs North Florida (11/23/22)	
EC:	2:02	vs Auburn (01/25/23)	

								KAR	EEM	WATK	INS C	AREE	R STAT	ISTIC	S										
Year	GP	GS	Min	Avg	FG	FGA	Pct	3FG	3FGA	Pct	FT	FTA	Pct	0ff	Def	Tot	Avg	PF	F0	Ast	T0	Blk	Stl	Pts	Avg
2020-21 (UK)	1	0	2	2.0	0	0	.000	0	0	.000	0	0	.000	0	0	0	0.0	0	0	0	0	0	0	0	0.0
2021-22 (UK)	9	0	13	1.4	0	1	.000	0	0	.000	0	0	.000	1	2	3	0.3	2	0	2	3	0	2	0	0.0
2022-23 (UK)	4	0	8	2.0	0	1	.000	0	1	.000	0	0	.000	0	0	0	0.0	0	0	1	1	0	0	0	0.0
2023-24 (UK)	5	1	5	0.8	0	2	.000	0	2	.000	0	0	.000	0	1	1	0.0	0	0	1	0	0	0	0	0.0
2024-25 (ARK)	1	0	2	2.0	0	0	.000	0	0	.000	0	0	.000	0	1	1	1.0	0	0	0	0	0	0	0	0.0
TOTAL	20	1	30	1.5	0	4	.000	0	3	.000	0	0	.000	1	4	5	0.3	2	0	4	4	0	2	0	0.0

# **ARKANSAS RAZORBACKS** 2024-25 SEASON RESULTS & LEADERS

RECORD:	OVERALL	HOME	AWAY	NEUTRAL
ALL GAMES	7-2	6-0	1-0	0-2
CONFERENCE	0-0	0-0	0-0	0-0
NON-CONFERENCE	7-2	6-0	1-0	0-2

DATE	TIME (CT)	R	ANK	OPPONENT	ти		RESULT	ATTEND	RECORD	(SEC)	HIGH POINTS	HIGH REBOUNDS
11/06/24	7:00 pm	16/	6 -/	LIPSCOMB	SEC Network Plus	W	76-60	19200	1-0		(17)Boogie Fland	(8)Trevon Brazile
11/09/24	6:30 pm	^ 16/	6 8/	3 vs Baylor	ESPNU		67-72 L	10207	1-1		(24)Adou Thiero	(6)Adou Thiero
11/13/24	7:00 pm	18/	21 -/	TROY	SEC Network Plus	W	65-49	19200	2-1		(19)Adou Thiero (19)Zvonimir Ivisic	(7)Adou Thiero
11/18/24	7:00 pm	20/	24 -/	PACIFIC	SEC Network Plus	W	91-72	19200	3-1		(23)Adou Thiero	(6)Adou Thiero (6)Johnell Davis
11/22/24	8:00 pm	20/	24 -/	· LITTLE ROCK	SEC Network	W	79-67	19200	4-1		(23)Adou Thiero	(8)Adou Thiero
11/25/24	7:00 pm	19/	21 -/	MD-EASTERN SHORE	SEC Network Plus	W	109-35	19200	5-1		(21)Karter Knox	(9)Billy Richmond III
11/28/24	3:00 pm	@ <b>19/</b> 3	21 RV/	RV vs Illinois	CBS		77-90 L	5707	5-2		(26)Adou Thiero	(6)Adou Thiero (6)Zvonimir Ivisic
12/03/24	6:00 pm	% <b>RV/</b>	/- N	• at Miami (Fla.)	ESPN2	W	76-73	6389	6-2		(18)Boogie Fland	(5)Johnell Davis (5)Trevon Brazile
12/07/24	1:00 pm	RV/	RV -/	UTSA	SEC Network Plus	W	75-60	19200	7-2		(26)Adou Thiero	(10)Adou Thiero
12/10/24	8:00 pm	! RV/	<b>XV 14/</b>	4 vs Michigan	ESPN							
12/14/24	3:00 pm	&		vs Central Arkansas	SEC Network Plus							
12/21/24	1:30 pm			NORTH CAROLINA A&T	SEC Network							
12/30/24	7:00 pm			OAKLAND	ESPNU							
01/04/25	Noon	*		at Tennessee	ESPN							
01/08/25	6:00 pm	*		OLE MISS	ESPN2/U							
01/11/25	3:00 pm	*		FLORIDA	ESPN/2							
01/14/25	8:00 pm	*		at LSU	SEC Network							
01/18/25	5:00 pm	*		at Missouri	SEC Network							
01/22/25	8:00 pm	*		GEORGIA	SEC Network							
01/25/25	7:30 pm	*		OKLAHOMA	ESPN/2/U							
02/01/25	8:30 pm	*		at Kentucky	ESPN							
02/05/25	8:00 pm	*		at Texas	ESPN2							
02/08/25	7:00 pm	*		ALABAMA	ESPN							
02/12/25	8:00 pm	*		LSU	ESPN2/U							
02/15/25	11:00 am	*		at Texas A&M	ESPN/2							
02/19/25	8:00 pm	*		at Auburn	ESPN/2							
02/22/25	7:00 pm	*		MISSOURI	ESPN/2							
02/26/25	8:00 pm	*		TEXAS	ESPN2/U							
03/01/25	Noon	*		at South Carolina	SEC Network							
03/04/25	9:00 pm	*		at Vanderbilt	SEC Network							
03/08/25	11:00 am	*		MISSISSIPPI STATE	ESPN/SEC							
03/12-16/2	25	٨		SEC Tournament								

Home Games in CAPS | \* - Southeastern Conference game | ^ played in Dallas (American Airlines Center) | @ - played in Kansas City (T-Mobile Center) | % - SEC/ACC Challenge | ! - Jimmy V Classic (New York - Madison Square Gardner) | & - played in North Little Rock (Simmons Bank Arena) | ^ - SEC Tournament (Nashville, Tenn. - Bridgestone Arena) |

ATTENDANCE SUMMARY	GAMES	TOTALS	AVG/GAME
HOME	6	115200	19200
AWAY	1	6389	6389
NEUTRAL	2	15914	7957
TOTAL	9	137503	15278

# **ARKANSAS RAZORBACKS** 2024-25 COMBINED REPORT

						<u> </u>		-4		50				ער	1 -	r U										
		RE	COF	RD:					OVE	RALL			НОМ	E		AWAY		NE	UTRA	L						
		AL	L G/	AMES					7	7-2			6-0			1-0			0-2							
				REN						)-0			0-0			0-0			0-0							
		NO	N-C	ONFE	ERENC	Έ			7	7-2			6-0			1-0			0-2							
						• 1	OTA	L •	•	3 - P	TS•				• R	EBO	UND	• S						[		
##	Player	GP	GS	Min	Avg	FG	FGA	Pct	3FG	FGA	Pct	FT	FTA	Pct	Off	Def	Tot	Avg	PFI	FO	Α	TO	Blk	Stl	Pts	Avg
3	Adou Thiero	9	9	269	29.9	59	96	.615	4	19	.211	45	67	.672	14	41	55	6.1	21	0	20	17	6	20	167	18.6
2	Boogie Fland	9	9	293	32.6	43	102	.422	17	42	.405	32	39	.821	4	30	34	3.8	17	0	47	19	0	14	135	15.0
44	Zvonimir Ivisic	8	6	175	21.9	33	53	.623	19	33	.576	11	16	.688	8	24	32	4.0	19	0	6	20	21	8	96	12.0
1	Johnell Davis	9	9	273	30.3	31	65	.477	15	39	.385	7	8	.875	7	30	37	4.1	18	0	18	16	2	9	84	9.3
21	D.J. Wagner	9	9	305	33.9	34	79	.430	10	29	.345	4	6	.667	3	28	31	3.4	10	0	25	17	2	16	82	9.1
24		9	0	163	18.1	25	38	.658	0	3	.000	7	12	.583	8	23	31	3.4	15	0	6	7	4	6	57	6.3
11	Karter Knox	9	0	134	14.9	15	46	.326	5	26	.192	8	11	.727	6	19	25	2.8	14	0	5	7	1	3	43	4.8
4	Trevon Brazile	7	2	106	15.1	16	24	.667	1	3	.333	0	1	.000	6	22	28	4.0	12	0	4	3	5	7	33	4.7
9	Jonas Aidoo	6	1	70	11.7	7	18	.389	0	0	.000	2	2	1.000	4	12	16	2.7	0	0	2	3	2	2	16	2.7
5	Casmir Chavis	1	0	6	6.0	1	3	.333	0	0	.000	0	0	.000	0	1	1	1.0	0	0	0	1	0	0	2	2.0
25	Kareem Watkins	1	0	2	2.0	0	0	.000	0	0	.000	0	0	.000	0	1	1	1.0	0	0	0	0	0	0	0	0.0
8	Melo Sanchez	1	0	2	2.0	0	1	.000	0	1	.000	0	0	.000	0	0	0	0.0	0	0	0	0	0	0	0	0.0
14	Ayden Kelley	1	0	2	2.0	0	2	.000	0	1	.000	0	0	.000	1	0	1	1.0	0	0	0	0	0	0	0	0.0
	TEAM														14	15	29	3.2	0			2			0	
	THE HOGS	9				264	527	.501	71	196	.362	116	162	.716	75	246	321	35.7	126	0	133	112	43	85	715	79.4
	Opponents	9				213	527	.404	72	237	.304	80	112	.714	73	208	281	31.2	143	-	99	137	21	61	578	64.2

Team Statistics		ARK		OPP
SCORING		715		578
Points per game		79.4		64.2
Scoring margin		+15.2		-
FIELD GOALS-ATT		264-52	7	213-527
Field goal pct		.501		.404
3 POINT FG-ATT		71-19	6	72-237
3-point FG pct		.362		.304
3-pt FG made per game		7.9		8.0
FREE THROWS-ATT		116-16	2	80-112
Free throw pct		.716		.714
F-Throws made per game		12.9		8.9
REBOUNDS		321		281
Rebounds per game		35.7		31.2
Rebounding margin		+4.4		-
ASSISTS		133		99
Assists per game		14.8		11.0
TURNOVERS		112		137
Turnovers per game		12.4		15.2
Turnover margin		+2.8		-
Assist/turnover ratio		1.2		0.7
STEALS		85		61
Steals per game		9.4		6.8
BLOCKS		43		21
Blocks per game		4.8		2.3
ATTENDANCE		11520	-	22303
Home games-Avg/Game		6-1920	0	1-6389
Neutral site-Avg/Game		-		2-7957
SCORE BY PERIODS:	1st	2nd	Total	
Arkansas	337	378	715	
Opponents	294	284	578	

		Ark.				
	Date	Rank	Opponent	Result	Score	Attend
	11/06/24	16/16	LISPCOMB	W	76-60	19200
۸	11/09/24	16/16	vs 8/8 Baylor	L	67-72	10207
	11/13/24	18/21	TROY	W	65-49	19200
	11/18/24	20/24	PACIFIC	W	91-72	19200
	11/22/24	20/24	LITTLE ROCK	W	79-67	19200
	11/25/24	19/21	UMES	W	109-35	19200
@	11/28/24	19/21	vs Illinois	L	77-90	5707
%	12/03/24	RV/RV	at Miami (FL)	W	76-73	6389
	12/07/24	RV/RV	UTSA	W	75-60	19200

\* = SEC game || ^ played in Dallas (American Airlines Center) | @ - played in Kansas City (T-Mobile Center) | % - SEC/ACC Challenge | ! - Jimmy V Classic (New York - Madison Square Gardner) | & - played in North Little Rock (Simmons Bank Arena) | ^ - SEC Tournament (Nashville, Tenn. - Bridgestone Arena) |

# ARKANSAS RAZORBACKS 2024-25 SEASON STATISTICS • ALL GAMES



RECORD: ALL GAMES CONFERENCE NON-CONFERENCE	<u>0VERALL</u> 7-2 0-0 7-2	HOME 6-0 0-0 6-0	AWAY 1-0 0-0 1-0	<u>NEUT</u> 0-1 0-1	2 ) 2															ų		~		
				• T	OTAI	•	• 3	3 - P T	S •				• R	EBO	UND	S •								
## Player	GPGS	Mir	n Avg	FG	FGA	Pct	3FG	FGA	Pct	FT	FTA	Pct	Off	Def	Tot	Avg	PF	FO	Α	то	Blk	St	Pts	Avg
3 Adou Thiero	99	269	29.9	59	96	.615	4	19	.211	45	67	.672	14	41	55	6.1	21	0	20	17	6	20	167	18.6
2 Boogie Fland	99	293	3 32.6	43	102	.422	17	42	.405	32	39	.821	4	30	34	3.8	17	0	47	19	0	14	135	15.0
44 Zvonimir Ivisic	86	17	5 21.9	33	53	.623	19	33	.576	11	16	.688	8	24	32	4.0	19	0	6	20	21	8	96	12.0
1 Johnell Davis	99	273	3 30.3	31	65	.477	15	39	.385	7	8	.875	7	30	37	4.1	18	0	18	16	2	9	84	9.3
21 D.J. Wagner	99	30	5 33.9	34	79	.430	10	29	.345	4	6	.667	3	28	31	3.4	10	0	25	17	2	16	82	9.1
24 Billy Richmond III	9 0	163	3 18.1	25	38	.658	0	3	.000	7	12	.583	8	23	31	3.4	15	0	6	7	4	6	57	6.3
11 Karter Knox	9 0	134	14.9	15	46	.326	5	26	.192	8	11	.727	6	19	25	2.8	14	0	5	7	1	3	43	4.8
4 Trevon Brazile	72	10	6 15.1	16	24	.667	1	3	.333	0	1	.000	6	22	28	4.0	12	0	4	3	5	7	33	4.7
9 Jonas Aidoo	6 1	7(	) 11.7	7	18	.389	0	0	.000	2	2	1.000	4	12	16	2.7	0	0	2	3	2	2	16	2.7
5 Casmir Chavis	1 0	(	6.0	1	3	.333	0	0	.000	0	0	.000	0	1	1	1.0	0	0	0	1	0	0	2	2.0
25 Kareem Watkins	1 0	2	2 2.0	0	0	.000	0	0	.000	0	0	.000	0	1	1	1.0	0	0	0	0	0	0	0	0.0
8 Melo Sanchez	1 0	2	2 2.0	0	1	.000	0	1	.000	0	0	.000	0	0	0	0.0	0	0	0	0	0	0	0	0.0
14 Ayden Kelley	1 0	2	2 2.0	0	2	.000	0	1	.000	0	0	.000	1	0	1	1.0	0	0	0	0	0	0	0	0.0
TEAM													14	15	29	3.2	0			2			0	
ARKANSAS	9			264	527	.501	71	196	.362	116	<b>162</b>	.716	75	246	321	35.7	126	0	133	112	43	85	715	79.4
Opponents	9			213	527	.404	72	237	.304	80	112	.714	73	208	281	31.2	143	-	99	137	21	61	578	64.2
SCORE BY PERIODS: Arkansas Opponents DEADBALL REBOUNDS: Arkansas Opponents	1st 337 294 0FF 16 22	2nd 378 284 DEF 5 9	Total 715 578 TOTAL 21 31																					

# **2024-25 RAZORBACK GAME-BY-GAME STATISTICS**

				• TC	TAL •		• 3-P	TRS •	•				•	REBO	UNDS	•							
Opponent	Date	Score	W/L	FG	FGA	Pct	3FG	FGA	Pct	FT	FTA	Pct	Off	Def	Tot	Avg	PF	A	TO	Blk	Stl	Pts	Avg
LIPSCOMB	11/06/24	76-60	W	34	63	.540	4	19	.211	4	7	.571	6	29	35	35.0	11	10	12	5	11	76	76.0
vs Baylor	11/09/24	67-72	L	24	58	.414	5	20	.250	14	17	.824	12	25	37	36.0	19	13	11	6	5	67	71.5
TROY	11/13/24	65-49	W	24	56	.429	10	23	.435	7	14	.500	9	21	30	34.0	11	14	14	11	16	65	69.3
PACIFIC	11/18/24	91-72	W	31	52	.596	9	21	.429	20	25	.800	3	27	30	33.0	14	17	15	3	10	91	74.8
LITTLE ROCK	11/22/24	79-67	W	25	53	.472	7	24	.292	22	27	.815	8	30	38	34.0	20	12	19	4	15	79	75.6
UMES	11/25/24	109-35	W	40	72	.556	15	34	.441	14	17	.824	9	40	49	36.5	10	23	4	5	9	109	81.2
vs Illinois	11/28/24	77-90	L	28	58	.483	5	17	.294	16	27	.593	10	21	31	35.7	20	12	11	2	7	77	80.6
at Miami (FL)	12/03/24	76-73	W	30	62	.484	11	23	.478	5	9	.556	9	24	33	35.4	14	17	11	2	7	76	80.0
UTSA	12/07/24	75-60	W	28	53	.528	5	15	.333	14	19	.737	9	29	38	35.7	7	15	15	5	5	75	79.4
Arkansas		715		264	527	.501	71	196	.362	116	162	.716	75	246	321	35.7	126	133	112	43	85	715	79.4
Opponents		578		213	527	.404	72	237	.304	80	112	.714	73	208	281	31.2	143	99	137	21	61	578	64.2

Games played: 9 Points/game: 79.4 FG Pct: 50.1 3FG Pct: 36.2 FT Pct: 71.6

Rebounds/game: 35.7 Assists/game: 14.8 Turnovers/game: 12.4 Assist/turnover ratio: 1.2 Steals/game: 9.4 Blocks/game: 4.8

# **2023-24 OPPONENT GAME-BY-GAME STATISTICS**

				• TO	TAL •		• 3-P	TRS •	•				•	REBO	UNDS	•							
Opponent	Date	Score	W/L	FG	FGA	Pct	3FG	FGA	Pct	FT	FTA	Pct	Off	Def	Tot	Avg	PF	A	TO	Blk	Stl	Pts	Avg
LIPSCOMB	11/06/24	76-60	W	22	58	.379	9	27	.333	7	9	.778	5	24	29	29.Ŏ	12	8	19	1	8	60	60.Ŏ
vs Baylor	11/09/24	67-72	L	27	58	.466	7	24	.292	11	17	.647	9	23	32	30.5	16	12	8	1	6	72	66.0
TROY	11/13/24	65-49	W	21	55	.382	3	19	.158	4	7	.571	13	24	37	32.7	16	12	24	5	8	49	60.3
PACIFIC	11/18/24	91-72	W	24	60	.400	12	35	.343	12	13	.923	8	20	28	31.5	20	14	17	0	10	72	63.2
LITTLE ROCK	11/22/24	79-67	W	22	59	.373	6	22	.273	17	23	.739	13	23	36	32.4	19	13	19	1	7	67	64.0
UMES	11/25/24	109-35	W	14	61	.230	4	26	.154	3	8	.375	7	23	30	32.0	9	3	19	1	4	35	59.2
vs Illinois	11/28/24	77-90	L	30	57	.526	15	31	.484	15	22	.682	6	28	34	32.3	22	16	11	4	7	90	63.6
at Miami (FL)	12/03/24	76-73	W	29	60	.483	9	29	.310	6	8	.750	8	25	33	32.4	12	14	11	4	3	73	64.8
UTSA	12/07/24	75-60	W	24	59	.407	7	24	.292	5	5	1.000	4	18	22	31.2	17	7	9	4	8	60	<u>64.2</u>
Opponents		578		213	527	.404	72	237	.304	80	112	.714	73	208	281	31.2	143	99	137	21	61	578	64.2
Arkansas		715		264	527	.501	71	196	.362	116	162	.716	75	246	321	35.7	126	133	112	43	85	715	79.4

Games played: 9 Points/game: 64.2 FG Pct: 40.4 3FG Pct: 30.4 FT Pct: 71.4

Rebounds/game: 31.2 Assists/game: 11.0 Turnovers/game: 15.2 Assist/turnover ratio: 0.7 Steals/game: 6.8 Blocks/game: 2.3

# **2024-25 ARKANSAS RAZORBACKS GAME HIGHS AND LEADERS**

Opponent	DATE	SCORE	RESULT	POINTS	REBOUNDS	ASSISTS	STEALS	BLOCKED SHOTS
LIPSCOMB	11/06/24	76-60	W	17-Boogie Fland	8-Trevon Brazile	3-Boogie Fland	3-Adou Thiero	3-Zvonimir Ivisic
vs Baylor	11/09/24	67-72	L	24-Adou Thiero	6-Adou Thiero	7-Boogie Fland	1-Trevon Brazile Adou Thiero Boogie Fland Zvonimir Ivisic D.J. Wagner	2-Adou Thiero
TROY	11/13/24	65-49	w	19-Zvonimir Ivisic Adou Thiero	7-Adou Thiero	7-Boogie Fland	4-D.J. Wagner	5-Zvonimir Ivisic
PACIFIC	11/18/24	91-72	w	23-Adou Thiero	6-Adou Thiero Johnell Davis	5-D.J. Wagner	4-Boogie Fland Adou Thiero	3-Zvonimir Ivisic
LITTLE ROCK	11/22/24	79-67	W	23-Adou Thiero	8-Adou Thiero	7-Boogie Fland	6-Adou Thiero	2-Zvonimir Ivisic Adou Thiero
UMES	11/25/24	109-35	W	21-Karter Knox	9-Billy Richmond III	6-Boogie Fland	4-Adou Thiero	3-Zvonimir Ivisic
vs Illinois	11/28/24	77-90	L	26-Adou Thiero	6-Zvonimir Ivisic Adou Thiero	6-Johnell Davis	2-Billy Richmond III Zvonimir Ivisic Johnell Davis	2-Zvonimir Ivisic
at Miami (FL)	12/03/24	76-73	W	18-Boogie Fland	5-Trevon Brazile Johnell Davis	6-Boogie Fland	2-D.J. Wagner Johnell Davis	2-Zvonimir Ivisic
UTSA	12/07/24	75-60	W	26-Adou Thiero	10-Adou Thiero	7-Boogie Fland	1-Boogie Fland Karter Knox Trevon Brazile D.J. Wagner Jonas Aidoo	2-Jonas Aidoo

LED TEAM I _(includir		LED TEAM IN (including		LED TEAM IN _(includin		LED TEAM II _(includin			<u>IN BLKS</u> ing ties)
Thiero	6	Thiero	6	Fland	7	Thiero	5	lvisic	7
Fland	2	Brazile	2	Wagner	1	Wagner	4	Thiero	2
lvisic	1	Davis	2	Davis	1	Fland	4	Aidoo	1
Knox	1	lvisic	1			Davis	2		
		Richmond	1			Brazile	1		
						lvisic	1		
						Richmond	1		
						lvisic	1		
						Knox	1		
						Brazile	1		
						Aidoo	1		

# **ARKANSAS RAZORBACKS** 2024-25 GAME-BY-GAME POINTS-ASSISTS-REBOUNDS

				0	1	2	3	4	5	8	9	11	14	21	24	25	44	45
Opponent	Date	Score	WL	Karuletwa	Davis	Fland	Thiero	Brazile	Chavis	Sanchez	Aidoo	Knox	Kelley	Wagner	Richmond	Watkins	lvisic	Blake
LIPSCOMB	11/06/24	76-60	W	DNP-Inj	15-6-1	17-3-3	8-4-1	6-8-1	DNP	DNP	2-3-0	5-2-0	DNP	7-2-2	4-2-2	DNP	12-3-0	DNP-Inj
vs Baylor	11/09/24	67-72	L	DNP-Inj	8-3-1	17-5-7	24-6-2	4-3-1	DNP	DNP	0-1-0	0-4-1	DNP	8-4-1	4-2-0	DNP	2-5-0	DNP-Inj
TROY	11/13/24	65-49	W	DNP-Inj	7-5-0	12-0-7	19-7-1	4-5-0	DNP	DP	0-0-0	0-2-0	DNP	0-2-5	4-3-1	DNP	19-2-0	DNP-Inj
PACIFIC	11/18/24	91-72	W	DNP-Inj	8-6-1	20-3-3	23-6-2	DNP-Inj	DNP	DNP	DNP-Inj	2-3-2	DNP	14-4-5	9-3-1	DNP	15-5-3	DNP-Inj
LITTLE ROCI	< 11/22/24	79-67	W	DNP-Inj	2-3-2	21-4-7	23-8-0	DNP-Inj	DNP	DNP	DNP-Inj	6-4-1	DNP	11-5-1	6-6-1	DNP	10-3-0	DNP-Inj
UMES	11/25/24	109-35	W	DNP-Inj	16-6-4	16-5-6	11-4-5	2-1-1	2-1-0	0-0-0	DNP	21-6-1	0-1-0	13-6-3	14-9-1	0-1-0	14-6-2	DNP-Inj
vs Illinois	11/28/24	77-90	L	DNP-Inj	3-2-6	8-4-1	26-6-1	5-2-1	DNP	DNP	2-3-0	0-1-0	DNP	8-0-3	12-4-0	DNP	13-6-0	DNP-Inj
at Miami	12/03/24	76-73	W	DNP-Inj	12-5-0	18-4-6	7-4-5	6-5-0	DNP	DNP	4-2-0	2-1-0	DNP	14-2-5	2-2-0	DNP	11-2-1	DNP-Inj
UTSA	12/07/24	75-60	W	DNP-Inj	13-1-3	6-6-7	26-10-3	6-4-0	DNP	DNP	8-7-2	7-2-0	DNP	7-6-0	2-0-0	DNP	DNP-Inj	DNP-Inj

# **ARKANSAS RAZORBACKS**

2024-	25 STARTING LINEUPS	
1ct CUR(C)		

Date Opponent						1st SUB(S)	Outcome	RECORD B	Y LINEUP:					RECORD BY	START	ER
Nov. 6 Lipscomb	Fland	Wagner	Davis	Thiero	lvisic	Brazile/Aidoo	W, 76-60	Fland	Wagner	Davis	Thiero	lvisic	4-2	Fland	9	7-2
Nov. 9 vs Baylor	Fland	Wagner	Davis	Thiero	lvisic	Knox	L, 67-72	Fland	Wagner	Davis	Thiero	Brazile	2-0	Wagner	9	7-2
Nov. 13 Troy	Fland	Wagner	Davis	Thiero	Brazile	Knox	W, 65-49	Fland	Wagner	Davis	Thiero	Aidoo	1-0	Davis	9	7-2
Nov. 18 Pacific	Fland	Wagner	Davis	Thiero	lvisic	Richmond/Knox	W, 91-72							Thiero	9	7-2
Nov. 22 Little Rock	Fland	Wagner	Davis	Thiero	lvisic	Knox	W, 79-67							lvisic	6	4-2
Nov. 25 UMES	Fland	Wagner	Davis	Thiero	lvisic	Brazile/Richmond	W, 109-35							Brazile	2	2-0
Nov. 28 vs Illinois	Fland	Wagner	Davis	Thiero	lvisic	Richmond	L, 77-90							Aidoo	1	1-0
Dec. 3 at Miami	Fland	Wagner	Davis	Thiero	Brazile	Aidoo	W, 76-73									
Dec. 7 vs UTSA	Fland	Wagner	Davis	Thiero	Aidoo	Knox/Brazile	W, 75-60							RECORD BY	<b>IST SU</b>	JB
														(includi		
														Knox	5	4-1
														Richmond	3	2-1
														Brazile	3	3-0
														Aidoo	2	2-0
															-	

# **ARKANSAS RAZORBACKS**

2024-25 SPECIALTY STATS (ARKANSAS/OPPONENT)

	Pts Off	Pts In	2nd	Fast		Lead					Best Ark				Best Opp	Ark	Орр	
Opponent	TO	Paint	Chance	Break	Bench	Chng	Ties	<b>Ark La</b>	argest Lea	d	Run	OppL	.argest Le	ad	Run	Led	Led	<b>Gm Tied</b>
LIPSCOMB	25/13	<b>54</b> / 22	6/ <b>18</b>	<b>23</b> /5	17 / 11	2	5	17	2:04	2nd	11-0	5	10:01	1st	11-0	30:50	5:25	3:45
vs Baylor	10 / 10	28 / <b>38</b>	10 / 11	15/ <b>13</b>	8/13	0	3				9-0	11 3x (	last 11:18	3 2nd)	6-0	-	38:07	1:41
TROY	24 / 15	22 / 34	4 / 12	15/8	<b>23</b> /11	3	7	17	4:05	2nd	8-0	6	13:58	1st	5-0	16:59	16:47	6:40
PACIFIC	22/9	40 / 20	2/6	20 / 10	11 / 0	0	0	22	0:34	2nd	10-0	-			11-0	39:02		0:58
LITTLE ROCK	28/17	32 / 24	12 / 11	22 / 9	12 / 11	0	0	22	3:46	2nd	9-0				10-0	37:10		1:07
UMES	31/0	46 / 20	15/8	18/5	39 / 18	0	0	74	6:32	2nd	29-0	-			4-0	39:44		0:16
vs Illinois	11/9	42 / 28	<b>18</b> /9	16/9	19 / 19	0	0			-	6-0	17	1:01	1st	11-0		39:18	0:42
at Miami	11/17	36 / 30	11 / 8	9 / 11	19/ <b>29</b>	1	2	3	1:47	2nd	8-0	11	7:33	1st	8-0	1:47	36:15	1:58
vs UTSA	18 / 12	40 / 22	13/0	12 / <b>13</b>	15 / 11	4	6	16	4:59	2nd	11-0	8	0:25	1st	8-0	24:54	6:15	8:57

BOLD INDICATES SEASON HIGHS ELACKEOX LARGEST UA LEAD IN A LOSS REDBOX INDICATES LARGEST UA DEFICIT

# LAST TIME AN ARKANSAS PLAYER...

SCORING •

Scored 30 Points: 34 Khalif Battle at Kentucky (03/02/24) Scored 40 Points: 42 Khalif Battle vs Missouri (02/24/24) Scored 50 Points: 51 Rotnei Clarke vs. Alcorn State (11/13/09) RECORD: 51 Rotnei Clarke vs. Alcorn State (11/13/09)

### • FIELD GOALS MADE •

Made 15 Field Goals: 15 (15-21) Rotnei Clarke vs. Alcorn State (11/13/09) Made 20 Field Goals: 20 (2-30) Dean Tolson vs. Texas A&M (03/02/74) RECORD: 20 (20-30) Dean Tolson vs. Texas A&M (03/02/74)

### FIELD GOALS ATTEMPTED •

Attempted 20 Field Goals: 20 (10-20) Tramon Mark at Kentucky (03/02/24) Attempted 25 Field Goals: 26 (11-26) JD Notae vs Mercer (11/09/21) RECORD: 30 (20-30) Dean Tolson vs. Texas A&M (03/02/74)

### FIELD GOAL PERCENTAGE •

Shot 100% FG (Min. 8 att): 100% Moses Kingsley (8-8) at Missouri (01/12/16) RECORD (min 10 att): 100% Daryll Saulsberry (10-10) (01/14/75)

### 3-POINTERS MADE

Made 7 3-pointers: 8 (8-11) Mason Jones at Texas A&M (03/07/20) Made 10 3-pointers: 10 (10-13) by Isaiah Joe vs. FIU (12/01/18) Made 11-Plus 3-pointers: 13 (13-17) by Rotnei Clarke vs. Alcorn State (11/13/09) RECORD: 13 (13-17) by Rotnei Clarke vs. Alcorn State (11/13/09) (SEC record)

### • 3-POINTERS ATTEMPTED •

Attempted 15 3-Pointers: 15 (6-15) Isaiah Joe at Texas A&M (03/07/20) Attempted 20 3-Pointers: 24 (10-24) Pat Bradley vs. North Texas (12/30/98) RECORD: 24 (10-24) Pat Bradley vs. North Texas (12/30/98) (SEC record)

### • FREE THROWS MADE •

Made 10 Free Throws: 12 (12-21) Adou Thiero vs Illinois (11/28/24) Made 15 Free Throws: 17 (17-18) Khalif Battle (03/02/24) Made 20 Plus Free Throws: 22 (22-24) Martin Terry vs. Texas A&M (01/22/72) RECORD: 22 (22-24) by Martin Terry vs. Texas A&M (01/22/72)

### FREE THROWS ATTEMPTED •

Attempted 15 Free Throws: 18 (17-18) Khalif Battle at Kentucky (03/02/24) Attempted 20 Free Throws: 21 (12-21) Adou Thiero vs Illinois (11/28/24) Attempted 24 Plus Free Throws: 24 (22-24) Martin Terry vs. Texas A&M (01/22/72) RECORD: 24 (22-24) Martin Terry vs. Texas A&M (01/22/72)

### FREE THROW PERCENTAGE •

Shot 94% FT (min 15 att): 94.4% (17-18) Khalif Battle at Kentucky (03/02/24) Shot 100% FT (min 10 att): 100% (11-11) Khalif Battle at Alabama (03/09/24) RECORD (min. 11 att): 9x - Best: Tommy Boyer (18-18) in 1963

REBOUNDS •

Grabbed 15-19 Rebounds: 17 Trevon Brazile vs Stanford (11/22/23) Grabbed 20-Plus Rebounds: 23 Nick Davis vs. Jackson State (11/21/97) RECORD: 23 by Nick Davis vs. Jackson State (11/21/97) Grabbed 10 Offensive Rebounds: 111 Justin Smith vs Oral Roberts (03/27/21)
 Grabbed 10 Defensive Rebounds: 14 Khi Mltchell & Devo Davis vs UNCG (12/06/22)

### ASSISTS •

Had 10 Assists: 10 by Jalen Tate vs Georgia (01/09/21) Had 15 Assists: 15 by Dontell Jefferson vs. Portland State (11/18/05) RECORD: 15 by Dontell Jefferson vs. Portland State (11/18/05)

### STEALS •

Had 5 Steals: 5 Anthony Black vs UConn (03/23/23) Had 6-7 Steals: 6 Adou Thiero vs Little Rock (11/22/24) Had 8-9 Steals: 8 JD Notae vs New Mexico State (03/19/22) RECORD: 9 by Robert Shepard at Arizona (12/06/92)

### BLOCKED SHOTS

Had 5 Blocks: 5 Zvonimir Ivisic vs Troy (11/13/24 Had 6-9 Blocks: 7 Makhel Mitchell vs Texas A&M (01/31/23) Had 10 Blocks: 10 Steven Hill vs. Texas State (12/06/05) RECORD: 10 Steven Hill vs. Texas St. (12/06/05) & Oliver Miller vs. Texas (02/04/90)

### • TURNOVERS •

Committed 5-9 Turnovers: 7 Zvonimir Ivisic vs Pacific (11/18/24) Committed 10 Plus Turnovers: 10 Courtney Fortson at South Carolina (02/21/09)

### • MINUTES PLAYED •

40 Minutes (Regulation): 40:00 Khalif Battle vs South Carolina (03/14/24) 40+ Min w/OT: 42:17 Trevon Brazile & 40:24 Khalif Battle vs Vandy (03/13/24) 45+ Minutes: 2 vs Stanford (11/22/23) - Brazile (45:52) - Davis (45:14)

### MISCELLANEOUS •

2 Players Scored 20+ Pts In Same Game: Adou Thiero (23) & Boogie Fland (21) vs Little Rock (11/22/24) 3 Players Scored 20+ Pts in Same Game: at Alabama (02/25/23) Nick Smith Jr. (24), Davonte Davis (21) and Ricky Council IV (20) 2 Players Scored 20+ Pts In Back-To-Back Gms: Nick Smith Jr. (26/24) & Ricky Council IV (22/20) vs Georgia (02/21/23) and at Alabama (02/25/23) vs Georgia (02/21/23) and at Anabana (02/23/23) 2 Players Scored 20+ Pts In 3 Straight: Mason Jones (41/20/21) & Isaiah Joe (20/21/24) vs Tulsa (12/14/19), Valpo (12/21/19) and Indiana (12/29/19) 8 Players Scored in Double Digits: Mississippi Valley State (11/25/20) Connor Vanover (25), Desi Sills (19), Moses Moody (16), Vance Jackson (15) Khalen Robinson (15), Justin Smith (13), JD Notae (13), Jalen Tate 12) Scored 20-Plus in 5+ Consecutive Gens: (7) Khalif Battle 42, 36, 34, 29, 22, 24, 20 (02/24 to 03/14/24) Scored 20 or More Points in 10-Plus Consecutive Games: (11) Todd Day 20, 23, 26, 26, 22, 31, 23, 21, 27, 21, 20 (12/01/90 to 01/12/91) Most Pts 4-Straight: 141 Khalif Battle 2024 - 43 vs MIZ (2/24), 36 vs VU (2/27), 34 at UK (3/2), 29 vs LSU (3/6) Consecutive Free Throws Made: 48 Ricky Medlock (20 gms; 12/21/, 34 to 03/04/75) Double-Double: Pts/Rebs: Trevon Brazile (13 & 12) vs Vanderbilt (03/13/24) Double-Double: Pts/Assists: Jalen Tate (15 & 10) vs Georgia (01/09/21) Two Players with Double-Double in Same Game: vs UNC Greensboro (12/06/22) Khi Mitchell (13 pts & 14 rebs) and Devo Davis (10 pts & 10 rebs) 5 Straight Double-Doubles: (7) Jaylin Williams 13 & 11 vs AUB); 22 & 10 at BAMA; 13 & 11 at MIZ; 13 & 16 vs TENN; 15 & 10 at FLA; 16 & 12 vs UK; 19 & 10 vs LSU 3+ Straight Double-Doubles in SEC: (5) Jaylin Williams (AUB/@Bama/@MIZ/TEN/@FLA/UK/LSU) Most Consecutive Double-Doubles: 9 Dean Tolson (1973-74) and 6 by Derek Hood (1998-99) Three Players with Double-Double in Same Game: vs Alabama (01/16/10) - Marshawn Powell Hage Fragers with Double Double in Same Game: VS Alabama (UI/16/10) – Marshawh Po 18 pts, 10 rebs), Mike Washington (17 pts, 13 rebs) and Courtney Fortson (12 pts, 10 assists)
 Had 5-Plus Assists in 5-Plus Consecutive Games: (6) Jalen Harris 11, 6, 10, 12, 7, 10 (11/21/81 thru 12/15/18) Had 10 or More Assists in Back-to-Back Games: Jalen Harris 10 vs. FIU (12/01/18) and 12 at Colorado State (12/05/18) Three-Plus Players with 5-Plus Assists in a Game: vs. Montana State (11/21/18) Jalen Harris (11), Isaiah Joe (5) and Desi Sills (5) Had 5 or More Steals in Back-to-Back Games: Ronnie Brewer 5 vs. Western Illinois (01/01/06) and 5 vs. Mississippi State (01/07/06) LAST TIME AN OPPONENT PLAYER... SCORING • Scored 30 Points: 33 Shawn East II vs Missouri (02/24/24) Scored 40 Points: 41 Wade Taylor IV vs Texas A&M (01/16/24) Scored 50 Points: 56 Oscar Robertson vs. Cincinnati (03/15/58) (most on record) • FIELD GOALS MADE • Made 15 Field Goals: 17 (17-24) Jodie Meeks vs. Kentucky (02/14/09) Made 20 Field Goals: 21 Oscar Robertson vs. Cincinnati (03/15/58) (most on record) FIELD GOALS ATTEMPTED • Att 30 Field Goals: 32 (13-32) Wade Taylor IV vs Texas A&M (01/16/24) (record) Attempted 35 Field Goals: 36 Oscar Robertson vs. Cincinnati (03/15/58) (most on record) • FIELD GOAL PERCENTAGE • Shot 100% FG (Min. 7 att): Adam Wing (8-8) vs. Evansville (12/08/15) 3-POINTERS MADE Made 7 3-pointers: 7 (7-15) Tyler Hall vs. Montana State (11/21/18) Made 10 3-pointers: 10 (10-19) Lance Weems at Auburn (01/06/96) 3-POINTERS ATTEMPTED • Attempted 15 3-pointers: 15 (7-15) Tyler Hall vs. Montana State (11/21/18) Attempted 20 3-pointers: 22 (5-22) Jeff Fryer vs. Loyola Marymount (03/16/89) FREE THROWS MADE •

Made 10 Free Throws: 11 (11-12) Justin Hill vs Georgia (02/10/24) Made 15 Free Throws: 15 (15-16) Shawn ast II (02/24/24)

### • FREE THROWS ATTEMPTED •

Attempted 15 Free Throws: 15 (9-15) Trazarien White UNCW (12/30/23) Attempted 20 Free Throws: 24 (18-24) Frank Williams vs. Illinois (12/08/01)

### FREE THROW PERCENTAGE •

Shot 100% FT (min 10 att): 10-10 Tamar Bates at Missouri (01/31/24)

### REBOUNDS •

Grabbed 15-19 Rebounds: 15 Anderson Garcia at Texas A&M (02/20/24) Grabbed 20 Rebounds: 20 Antonio McDyess vs. Alabama (03/11/95) Grabbed 10 Offensive Rebounds: 11 Tyler Davis at Texas A&M (01/30/18)
 Grabbed 10 Defensive Rebounds: 10 Tomislav Ivisic vs Illinois (11/28/24)

### ASSISTS

Had 10 Assists: 11 Tremont Waters vs. LSU (01/12/19) Had 13 Assists: 13 Chuck Evans at Mississippi State (01/27/93) (most on record)

### • STEALS •

Had 5 Steals: 6 Alpha Diallo at Providence (03/19/19) Had 8 Steals: 8 Terry Conerway vs. Texas State (12/21/02)

### BLOCKED SHOTS •

Had 6-9 Blocks: 6 Johni Broome at Auburn (01/07/23) Had 10 Plus Blocks: 10 P.J. Roberson vs. Grambling State (11/26/11)

### TURNOVERS •

Committed 7-9 Turnovers: 7 Lamar Washington vs Pacific (11/18/24) Committed 10 Plus Turnovers: 12 Devin Gibson vs. UTSA (12/12/07)

### AST TIME ARKANSAS HIGHS...

### SCORING •

Scored 100-119 Points: 109 vs UMES (11/26/24) Scored 120-Plus Points: 142 vs. Mississippi Valley State (11/25/20) Scored 50 Points in 1st Half: 53 vs UMES (11/26/24) Scored 50 Points in 2nd Half: 51 vs Vanderbilt (03/12/4) Scored 60 or More Points in a Half: 60 (1st) vs UMES (11/26/24) Scored 70 or More Points in a Half: 71 (1st) vs. Alcorn (11/13/09) Scored 80 or More Points in a Half: 81 (2nd) vs. Miss Valley State (11/2520) Most Points in a Half: 88 (2nd) vs. U.S. International (12/09/89)

### • FIELD GOALS MADE •

Made 40 Field Goals: 40 (40-72) vs UMES (11/26/24) Made 50 Field Goals: 57 (57-99) vs. Troy (12/10/96) RECORD: 68 (68-101) vs. U.S. International (12/09/89)

### FIELD GOALS ATTEMPTED •

Attempted 80 Field Goals: 86 (48-86) vs Miss Valley State (11/25/20) Attempted 90 Field Goals: 99 (57-99) vs. Troy (12/10/96) Attempted 100 Field Goals: 101 (68-101) vs. US International (12/09/89) RECORD: 101 (68-101) vs. U.S. International (12/09/89)

### FIELD GOAL PERCENTAGE •

Shot 60% FG: 60.8 (31-51) vs LSU (03/06/24) Shot 70% or Better FG: 72.7 (32-44) vs. Alabama State (12/21/83) RECORD: 79.4 (27-34) vs. Texas Tech (1979)

• 3-POINTERS MADE •

Made 15 3-pointers: 15 (15-34) vs UMES (11/26/24) Made 20 3-pointers: 20 (20-40) vs Miss Valley State (11/25/20) RECORD: 21 (21-37) vs. Troy (12/10/96)

### 3-POINTERS ATTEMPTED •

Attempted 30 3-pointers: 34 (15-34) vs UMES (11/26/2 Attempted 40 3-pointers: 40 (20-40) vs Miss Valley State (11/25/20) RECORD: 54 (19-54) vs. North Texas (12/30/98)

### • 3-POINT PERCENTAGE • Shot 50% 3PT FG (min. 15 att): 55.0 (11-22) vs Georgia (02/21/23)

Shot 60% or Better 3PT FG (min. 15 att): 61.1 (11-18) at Vanderbilt (03/06/19) RECORD (min. 15 att): 66.7 (16-24) vs. Mississippi State (01/09/16)

### • FREE THROWS MADE •

Made 30 Free Throws: 31 (31-40) vs Texas A&M (01/16/24) Made 40 Free Throws: 41 (41-49) at Kentucky (01/25/92) RECORD: 48 (48-53) vs. Ole Miss (01/17/04)

### FREE THROW ATTEMPTS •

Attempted 40 Free Throws: 40 (31-40) vs Texas A&M (01/16/24) Attempted 50 Free Throws: 54 (36-54) vs LSU (03/04/20) Attempted 60 Free Throws: 65 vs. TCU (1955) RECORD: 65 vs. TCU (1955)

### • FREE THROW PERCENTAGE •

Shot 85% FT (min. 20 att): 88.9 (24-27) at Alabama (03/09/24) Shot 90% or Better FT (min. 20 att): 96.4 (27-28) at Kentucky (03/02/24) RECORD (min 10 att): 100 3x - Best 16-16 at Kentucky (02/27/14)

### • REBOUNDS •

Grabbed 40 Rebounds: 49 vs UMES (11/26/24) Grabbed 50 Rebounds: 52 vs Stanford (11/22/23) Grabbed 55-Plus Rebounds: 58 vs Oral Roberts (12/20/20) RECORD: 77 vs. Jackson State (01/22/02)

### ASSISTS •

Had 25 Assists: 26 vs Georgia (02/21/23) Had 30 Assists: 32 vs. Jackson State (11/22/96) Had 40 Assists: 40 vs. Troy (12/10/96) RECORD: 47 vs. U.S. International (12/09/89)

### STEALS •

Had 15 Steals: 15 vs Little Rocl (11/22/24) Had 20 Steals: 24 vs. Maryland-Eastern Shore (01/02/01) Had 25 Steals: 26 vs. Louisiana-Monroe (11/25/00) RECORD: 26 vs. Louisiana-Monroe (11/25/00)

### BLOCKED SHOTS •

Had 10 Blocks: 11 vs Troy (11/13/24) Had 13 Blocks: 13 vs Texas A&M (01/31/23) Had 15 Blocks: 15 vs Gardner-Webb (11/10/23) RECORD: 18 vs. Missouri (12/05/95)

### MOST TURNOVERS

Had 25 Turnovers: 25 at South Carolina (02/21/09) Had 30 Turnovers: 32 vs. Providence (11/16/07) RECORD: 32 vs. Providence (11/16/07)

### • FOULS •

Committed 25 Fouls: 27 at Texas A&M (02/20/24) Committed 30 Fouls: 33 at Missouri (01/18/23) RECORD: 38 vs. Missouri (12/04/61)

### AST TIME ARKANSAS LOWS...

### SCORING •

Held to 40-45 Points: 43 at Florida (01/22/11) Held to 46-49 Points: 46 at Mississippi State (02/09/16) Held to 50-55 Points: 51 at Ole Miss (01/24/24) Held to 56-59 Points: 57 vs Kentucky (01/27/24) Held to 19 Points or Less in a Half: 19 (1st half) at LSU (12/28/22)

### FIELD GOALS •

Held to Below 20 Field Goals Made: 17 (17-51) at Ole Miss (01/24/24) FIELD GOAL PERCENTAGE •

Held to 20-29% FG: 27.5 (14-51) vs New Mexico State (03/19/22) Held to 30-35% FG: .333 (20-60) vs Kentucky (01/27/24)

### 3-POINTERS

Did not Make a 3-pointer: 0 (0-1) vs South Carolina (01/18/22) Held to 1-2 3-PT FG Made: 2 (2-16) at Auburn (01/07/23) Attempted Single-Digit 3-pointers: 6 (4-6) at Missouri (01/31/24)

3-POINT PERCENTAGE •

Shot 10% or Worse 3PT FG: 0.0 (0-11) vs South Carolina (01/18/22) Shot 11-19% 3PT FG: 19.0 (2-16) at Auburn (01/07/23)

• FREE THROWS • Made 5 or Less Free Throws: 5 (5-9) vs Miami (12/03/24) Attempted Single Digit Free Throws: 9 (5-9) vs Miami (12/03/24)

### • FREE THROW PERCENTAGE •

Shot 40-49% FT: 47.1 (8-17) vs Southern (12/09/20) Shot Below 40% FT: 26.7 (4-15) at Texas A&M (01/09/13)

### • REBOUNDING •

Had 19 or Fewer Rebounds: 19 at Missouri (03/05/13) Had 20-25 Rebounds: 25 vs Oklahoma (12/10/22)

ASSISTS •

Held to 6 Assists or less: 6 vs Stanford (11/22/23)

### • STEALS •

Had 0 Steals: vs Texas Tech (03/21/21) (only time on record) Had 1 Steal: 1 vs Texas A&M (01/16/24) Had 2-3 Steals: 3 at Vanderbilt (01/14/23)

 BLOCKED SHOTS • Had No Blocked Shots: 0 vs Missouri (1/23/19)

### FEWEST TURNOVERS •

Had 1-4 Turnovers: 4 vs UMES (11/26/24) Had 5 Turnovers: 5 vs South Carolina 013/20/24)

FOULS •

Had Single Digit Fouls: 7 vs UTSA (12/07/24)

### ARKANSAS IN OVERTIME...

Overall Record • Single OT • Double OT • Triple OT	<b>71-60</b> 62-57 9-2 0-1	<b>Cal Era: O-O</b> Cal Era: Cal Era: Cal Era:
LAST TIME: Played in a Single OT game: • Cal Era	03/13/24 vs Vanderbilt	W, 80-85 (OT)
Played in a 20T game: • Cal Era	11/22/23 vs Stanford	W, 77-74 (2 OT)
Played in a 30T game: • Cal Era	02/09/80 vs Houston 	L, 90-84 (3 OT)

### LAST TIME AN OPPONENT HIGHS...

SCORING •

Scored 100 Points: 106 at Tennessee (01/15/19) Scored 111 Points: 111 at Kentucky (03/02/24) Scored 50 Points in 1st Half: 53 at Kentucky (03/02/24) Scored 50 Points in 2nd Half: 58 at Kentucky (03/02/24) Scored 60 or More Points in a Half: 63 (2nd half) at Vanderbilt (01/14/23)

### • FIELD GOALS MADE •

Made 40 Field Goals: 40 (40-68) by Texas (01/05/10) Made 45 Field Goals: 45 (45-80) vs. Pittsburgh (12/29/86)

• FIELD GOALS ATTEMPTED •

Attempted 70 Field Goals: 75 (33-75) at Alabama (03/09/24) Attempted 80 Field Goals: 80 (30-80) by Auburn (02/08/22)

• FIELD GOAL PERCENTAGE •

Shot 60% FG: 61.1 (15-23) vs. Auburn (02/17/16) Shot 65% FG: 67.7 (4-65) vs. North Carolina (03/23/08) Shot 69% FG: 69.8 (37-53) at Auburn (01/14/95)

### • 3-POINTERS MADE •

Made 15 3-pointers: 15 (15-31) vs Illinois (11/28/24) Made 17 3-pointers: 17 (17-37) vs UNI (11/17/21) - TIES RECORD BY OPP (3x)

• 3-POINTERS ATTEMPTED •

Attempted 30 3-pointers: 31 (15-31) vs Illinois (11/28/24) Attempted 35 3-pointers: 37 (17-7) vs UNI (11/17/21)

### • 3-POINT PERCENTAGE •

Shot 50% 3PT FG (min 15 att): 52.2 (12-23) at LSU (02/03/24) Shot 60% or Better 3PT FG (min 15 att): 66.7 (12-18) at Tennessee (03/05/22)

### FREE THROWS •

Made 30 Free Throws: 34 (34-42) at Kentucky (03/02/24) Made 40 Free Throws: 40 (40-50) vs. UMass (11/25/94)

### • FREE THROW ATTEMPTS •

Attempted 35 Free Throws: 39 (25-39) at Texas A&M (02/20/24) Attempted 40 Free Throws: 42 (34-42) at Kentucky (03/02/24) Attempted 50 Free Throws: 50 (39-50) vs. South Carolina (03/11/04)

### • FREE THROW PERCENTAGE •

Shot 85% FT (min. 10 att): .875 (21-24) vs Tennessee (02/14/24) Shot 90% or Better FT (min. 10 att): .909 (20-22) at Missouri (01/31/24) Shot 100% (min. 10 att): 1.000 (14-14) vs Florida (02/16/21)

### • REBOUNDING •

Grabbed 45 Rebounds: 47 at Texas A&M (02/20/24) Grabbed 50 Rebounds: 51 vs Missouri (01/02/21) Grabbed 55-Plus Rebounds: 60 vs Auburn (02/08/22) • Grabbed 20 Offensive Rebounds: 20 at Texas A&M (02/20/24)

### ASSISTS •

Had 25 Assists: 25 vs. Louisville (11/17/09) Had 30 Assists: 30 at UAB (01/27/90)

### • STEALS •

Had 15 Steals: 15 at LSU (02/24/10) Had 18 Steals: 18 vs. Alcorn State (12/02/95)

### • BLOCKED SHOTS •

Had 10 Blocks: 10 at Tennessee (01/22/14) Had 13 Blocks: 13 at Mississippi State (01/14/10)

### MOST TURNOVERS •

Had 20 Turnovers: 24 vs Troy (11/13/24) Had 25 Turnovers: 27 vs Bradley (12/17/22)

Had 30 Turnovers: 30 vs. Fordham (11/11/22) MOST ON RECORD: 42 vs. Grambling (12/31/00) and Bethune-Cookman (12/02/97)

### • FOULS •

Committed 30-plus Fouls: 32 vs Alabama (02/24/21) RECORD: 36 vs. Centenary (12/04/82)

# LAST TIME AN OPPONENT LOWS

SCORING •

Held to 30-39 Points: 35 vs UMES (11/26/24) Held to 40-45 Points: 40 vs LSU (01/24/23) Held to 56-59 Points: 49 vs Troy (11/13/24) Held to 56-59 Points: 50 vs Lipscomb (12/05/20) Held to 56-59 Points: 58 vs UNC Greensboro (12/06/22) Held Below 20 Points in 1st Half: 15 vs UMES (11/26/24) Held Below 20 Points in 2nd Half: 18 vs Savannah State (12/12/13) No Opponent Player Scored in Double-Digits: vs UMES (11/26/24)

### • FIELD GOAL PERCENTAGE •

Held to 21% or Worse FG: .209 (13-62) vs. Jackson State (11/22/02) Held to 20-29% FG: .230 (14-61) vs UMES (11/26/24) Held to 30-35% FG: .333 (20-60) at Texas A&M (02/20/24)

### • 3-POINTERS •

Did not Make a 3-pointer: 0 (0-10) by Mississippi State (02/07/15) Held to 1 3-PT FG Made: 1 (1-10) vs Texas A&M (03/10/23) Held to 2 3-PT FG Made: 2 (2-18) vs San Diego State (11/23/22)

• 3-POINT PERCENTAGE •

Shot 10% or Worse 3PT FG: .100 (1-10) vs Texas A&M (03/10/22) Shot 11-16% 3PT FG: .154 (4-26) vs UMES (11/25/24) Shot 17-19% 3PT FG: 19.0 (4-21) vs Florida (02/18/23)

### FREE THROWS •

Made Fewer than 5 Free Throws: 3 (3-8) vs UMES (11/25/24) Made 5-9 Free Throws: 5 (5-5) vs UTSA (12/07/24)

### • FREE THROW ATTEMPTS •

Attempted Single Digit Free Throws: 5 (5-5) vs UTSA (12/07/24)

### • FREE THROW PERCENTAGE •

Shot Below 40% FT: 38.1 (8-21) vs. Texas State (12/22/18) Shot 40-49% FT: 46.2 (5-13) vs Ole Miss (01/21/23)

### • REBOUNDING •

Had 19 or Fewer Rebounds: 19 vs Auburn (03/09/23) Had 20-25 Rebounds: 22 vs UTSA (12/07/23)

### ASSISTS •

Held 5 Assists or Fewer: 3 vs UMES (11/26/24)

### • STEALS •

Had No Steals: 0 vs Vanderbilt (01/15/20) Had 1 Steal: 1 vs South Carolina (01/20/24) Had 2 Steals: 2 vs UNCW (12/30/23)

### BLOCKED SHOTS •

Had No Blocked Shots: 0 vs Pacific (11/18/24)

### • FEWEST TURNOVERS •

Had 0-2 Turnovers: 2 vs Texas A&M (01/16/24) Had 3-5 Turnovers: 5 at Tennessee (01/06/21)

### • FOULS •

Had Single Digit Fouls: 9 vs UMES (11/26/24) Committed 10-14 Fouls: 14 vs UNI (11/17/21)



ιр	scomb 60 • 1-1															
				Total	3-Ptr		Re	boun	ds							
##	Player			FG-FGA	FG-FGA	FT-FTA	Off	Def	Tot	PF	TP	Α	то	Blk	Stl	Min
06	Charlie Williams		f	1-5	1-2	0-0	0	0	0	0	3	2	2	0	0	17
41	Jacob Ognacevic		f	5-12	1-5	5-6	0	6	6	3	16	1	4	0	0	35
02	Will Pruitt		g	4-12	3-6	1-1	1	7	8	2	12	0	2	1	0	32
10	Gyasi Powell		g	5-12	2-6	0-1	0	2	2	1	12	1	1	0	2	32
22	Joe Anderson		g	2-5	2-5	0-0	0	5	5	2	6	3	3	0	3	33
01	Rylan Houck			1-2	0-0	0-0	1	1	2	0	2	0	0	0	0	8
05	Miles White			0-1	0-1	0-0	0	0	0	0	0	0	1	0	0	13
11	Logan Suber			2-3	0-0	1-1	1	0	1	2	5	0	2	0	2	11
35	Grant Asman			2-6	0-2	0-0	1	1	2	2	4	1	3	0	1	19
	Team						1	2	3				1			
	Totals			22-58	9-27	7-9	5	24	29	12	60	8	19	1	8	200
	FG % 1st Half: 10-27 3FG % 1st Half: 4-13	37.0% 30.8%					me: me:	22-58 9-27		7.9% 3.3%						Deadball Rebounds
Arl			21	nd half: 5 nd half: 3	-14 35. 3-4 75.	7% Ga	me: me:	9-27 7-9	3							
	3FG % 1st Half: 4-13 FT % 1st Half: 4-5 ansas 76 • 1-0	30.8%	21	nd half: 5 nd half: 3 Total	-14 35. 8-4 75. 3-Ptr	7% Ga 0% Ga	me: me: Re	9-27 7-9	3 7 ds	3.3% 7.8%	TD		10	Bilk	F	Rebounds 4
##	3FG % 1st Half: 4-13 FT % 1st Half: 4-5 ansas 76 • 1-0 Player	30.8%	21	nd half: 5 nd half: 3 Total FG-FGA	-14 35. 3-4 75. 3-Ptr FG-FGA	7% Ga 0% Ga FT-FTA	me: me: Re Off	9-27 7-9 bound	3 7 ds Tot	3.3% 7.8% PF	ТР	A			Stl	4 Min
## 03	3FG % 1st Half: 4-13 FT % 1st Half: 4-5 ransas <b>76 • 1-0</b> Player Adou Thiero	30.8%	21 21 f	Total FG-FGA 4-6	-14 35. 3-4 75. 3-Ptr FG-FGA 0-1	7% Ga 0% Ga FT-FTA 0-2	me: me: Re Off	9-27 7-9 bound Def 3	3 7 ds Tot 4	3.3% 7.8% PF 3	8	1	0	0	Stl 3	4 Min 19
## 03 44	3FG % 1st Half: 4-13 FT % 1st Half: 4-5 aansas 76 • 1-0 Player Adou Thiero Zvonimir Ivisic	30.8%	2i 2i f f	Total FG-FGA 4-6 5-6	-14 35. 3-4 75. 3-Ptr FG-FGA 0-1 1-2	7% Ga 0% Ga FT-FTA 0-2 1-2	me: me: Off 1	9-27 7-9 bound Def 3 2	3 7 ds Tot 4 3	3.3% 7.8% PF 3 2	8 12	1 0	0 2	0 3	Stl 3 1	Min 19 21
## 03 44 01	3FG % 1st Half: 4-13 FT % 1st Half: 4-5 cansas 76 • 1-0 Player Adou Thiero Zvonimir Ivisic Johnell Davis	30.8%	2i 2i f f g	Total FG-FGA 4-6 5-6 7-12	-14 35. 3-4 75. FG-FGA 0-1 1-2 1-4	7% Ga 0% Ga FT-FTA 0-2 1-2 0-0	me: me: Off 1 1 1	9-27 7-9 bound Def 3 2 5	3 7 ds Tot 4 3 6	3.3% 7.8% PF 3 2 0	8 12 15	1 0 1	0 2 2	0 3 1	Stl 3 1	Min 19 21 36
## 03 44 01 02	3FG % 1st Half:     4-13       FT % 1st Half:     4-5       ansas 76 • 1-0       Player       Adou Thiero       Zvonimir Ivisic       Johnell Davis       Boogie Fland	30.8%	21 21 f f g g	Total FG-FGA 4-6 5-6 7-12 7-18	-14 35. -4 75. 3-Ptr FG-FGA 0-1 1-2 1-4 1-8	FT-FTA 0-2 1-2 0-0 2-2	me: me: Off 1 1 1 0	9-27 7-9 bound Def 3 2 5 3	3 7 ds Tot 4 3 6 3	3.3% 7.8% PF 3 2 0 0	8 12 15 17	1 0 1 3	0 2 2 1	0 3 1 0	5tl 3 1 1 1	Min 19 21 36 36
## 03 44 01 02 21	3FG % 1st Half. 4-13 FT % 1st Half. 4-5 ansas 76 • 1-0 Player Adou Thiero Zvonimir Ivisic Johnell Davis Boogie Fland	30.8%	2i 2i f f g	Total FG-FGA 4-6 5-6 7-12 7-18 3-7	3-Ptr FG-FGA 0-1 1-2 1-4 1-8 0-1	7% Ga 0% Ga FT-FTA 0-2 1-2 0-0 2-2 1-1	me: me: Off 1 1 1 0 0	9-27 7-9 bound Def 3 2 5 3 2	3 7 ds Tot 4 3 6 3 2	PF 3 2 0 0 2	8 12 15 17 7	1 0 1 3 2	0 2 2 1 3	0 3 1 0 0	5tl 3 1 1 1 1	Min 19 21 36 36 32
## 03 44 01 02 21 04	3FG % 1st Half.     4-13       FT % 1st Half.     4-5       ansas 76 • 1-0       Player       Adou Thiero       Zvonimir Ivisic       Johnell Davis       Boogie Fland       D.J. Wagner       Trevon Brazile	30.8%	21 21 f f g g	Total FG-FGA 4-6 5-6 7-12 7-18 3-7 3-5	-14 35. 3-Ptr FG-FGA 0-1 1-2 1-4 1-8 0-1 0-0	FT-FTA 0-2 1-2 0-0 2-2 1-1 0-0	me: me: Off 1 1 1 0 0 1	9-27 7-9 bound Def 3 2 5 3 2 7	ds Tot 4 3 6 3 2 8	PF 3 2 0 0 2 2 2	8 12 15 17 7 6	1 0 1 3 2 1	0 2 2 1 3 1	0 3 1 0 0 0	Stl 3 1 1 1 1 2	Min 19 21 36 36 32 23
## 03 44 01 02 21 04 09	3FG % 1st Half. 4-13 FT % 1st Half. 4-5 ansas 76 • 1-0 Player Adou Thiero Zvonimir Ivisic Johnell Davis Boogie Fland D.J. Wagner Trevon Brazile Jonas Aidoo	30.8%	21 21 f f g g	Total FG-FGA 4-6 5-6 7-12 7-18 3-7 3-5 1-2	-14 35. 3-Ptr FG-FGA 0-1 1-2 1-4 1-8 0-1 0-0 0-0	7% Ga 0% Ga 0% Ga 0-2 1-2 0-0 2-2 1-1 0-0 0-0 0-0	me: me: Off 1 1 1 0 0 1 1	9-27 7-9 bound Def 3 2 5 3 2 7 2 7 2	3 7 1 4 3 6 3 2 8 3	PF 3 2 0 0 2 2 0 0 2 2 0	8 12 15 17 7 6 2	1 0 1 3 2 1 0	0 2 1 3 1 2	0 3 1 0 0 0 0	5tl 3 1 1 1 1 2 0	Min 19 21 36 36 32 23 7
## 03 44 01 02 21 04 09 11	3FG % List Half. 4-13 FT % 1st Half. 4-5 ansas 76 • 1-0 Player Adou Thiero Zvonimir Ivisic Johnell Davis Boogie Fland D.J. Wagner Trevon Brazile Jonas Aidoo Karter Knox	30.8%	21 21 f f g g	Total FG-FGA 4-6 5-6 7-12 7-18 3-7 3-5 1-2 2-4	-14 35. 3-Ptr FG-FGA 0-1 1-2 1-4 1-8 0-1 0-0 0-0 1-3	7% Ga 0% Ga 0% Ga 0-2 1-2 0-0 2-2 1-1 0-0 2-2 1-1 0-0 0-0 0-0	me: me: Off 1 1 1 0 0 1 1 1	9-27 7-9 bound Def 3 2 5 3 2 7 2 7 2 1	3 7 7 ds Tot 4 3 6 3 2 8 3 2 8 3 2	PF 3 2 0 2 2 0 2 2 0 1	8 12 15 17 7 6 2 5	1 0 1 3 2 1 0 0	0 2 1 3 1 2 0	0 3 1 0 0 0 0 0 0	5tl 3 1 1 1 1 2 0 1	Min 19 21 36 36 32 23 7 11
## 03 44 01 02 21 04 09	3FG % 1st Half. 4-13 FT % 1st Half. 4-5 ansas 76 • 1-0 Player Adou Thiero Zvonimir Ivisic Johnell Davis Boogie Fland D.J. Wagner Trevon Brazile Jonas Aidoo	30.8%	21 21 f f g g	Total FG-FGA 4-6 5-6 7-12 7-18 3-7 3-5 1-2	-14 35. 3-Ptr FG-FGA 0-1 1-2 1-4 1-8 0-1 0-0 0-0	7% Ga 0% Ga 0% Ga 0-2 1-2 0-0 2-2 1-1 0-0 0-0 0-0	me: me: Off 1 1 1 0 0 1 1	9-27 7-9 bound Def 3 2 5 3 2 7 2 7 2	3 7 1 4 3 6 3 2 8 3	PF 3 2 0 0 2 2 0 0 2 2 0	8 12 15 17 7 6 2	1 0 1 3 2 1 0	0 2 1 3 1 2	0 3 1 0 0 0 0	5tl 3 1 1 1 1 2 0	Min 19 21 36 36 32 23 7

Officials: Devyn Page, James Breeding, Joe Lindsay Technical fouls: Lipscomb-None. Arkansas-None.

 FG % 1st Half:
 17-33
 51.5%
 2nd half:
 17-30

 3FG % 1st Half:
 2-11
 18.2%
 2nd half:
 2-8

 FT % 1st Half:
 3-3
 100.0%
 2nd half:
 1-4

Attendance: 19200

Score by periods	1st	2nd	Total
Lipscomb	28	32	60
Arkansas	39	37	76

56.7% 25.0% 25.0%

Game: 34-63 Game: 4-19 Game: 4-7

54.0% 21.1% 57.1%

Score tied - 5 times. Lead changed - 2 times.

Last FG - LIPS 2nd-00:41, ARK 2nd-00:18. Largest lead - LIPS by 5 1st-10:01, ARK by 17 2nd-02:04. LIPS led for 05:25. ARK led for 30:50. Game was tied for 03:45.

	GAME 3	T	49	Troy #18/21 A	RKANSAS		27 26		2 9		9 5	65			
	NEW SETREME TO	V	Nov. 1	3, 2024	<ul> <li>Fayett</li> </ul>	evill	e, Ar	'k. •	Bud	Walt	on /	ren	a	20	3
Tro	oy 49 • 2-1														
			Total	3-Ptr		Re	bound	ds							
**	Player		FG-FGA	FG-FGA	FT-FTA	Off	Def	Tot	PF	TP	Α	TO	Blk	Stl	Min
01	Thomas Dowd	f	1-4	1-4	0-0	2	5	7	0	3	1	1	0	2	27
04	Myles Rigsby	f	5-15	0-4	2-3	1	3	4	3	12	0	0	1	1	31
15	Jackson Fields	f	6-8	0-1	1-2	4	2	6	1	13	1	2	1	0	30
02	Marcus Rigsby Jr.	g	3-6	2-5	0-0	0	1	1	4	8	0	7	1	1	22
12	Tayton Conerway	g	1-11	0-3	0-0	1	1	2	5	2	6	4	1	3	28
00	Kerrington Kiel		0-0	0-0	0-0	0	2	2	0	0	0	1	0	0	8
03	Cooper Campbell		0-1	0-1	0-0	0	1	1	0	0	2	2	0	0	14
10	Jerrell Bellamy		4-7	0-0	1-2	1	1	2	2	9	0	0	1	0	10
11	Victor Valdes		0-1	0-1	0-0	0	3	3	1	0	2	6	0	1	17
33	Theo Seng		1-2	0-0	0-0	1	3	4	0	2	0	1	0	0	13
	Team					3	2	5							
	Totals		21-55	3-19	4-7	13	24	37	16	49	12	24	5	8	200
	FG % 1st Half: 11-27 3FG % 1st Half: 3-11 FT % 1st Half: 2-3	27.3% 21	nd half: 0	l-28 35. l-8 0. l-4 50.	0% Gai		21-55 3-19 4-7	1	8.2% 5.8% 7.1%						Deadball Rebounds 3,3

Arkansas 65 • 2-1

	unsus 05 - 2-1															
				Total	3-Ptr		Re	boun	ds							
##	Player			FG-FGA	FG-FGA	FT-FTA	Off	Def	Tot	PF	ΤР	Α	TO	Blk	Stl	Min
03	Adou Thiero		f	8-15	1-4	2-4	2	5	7	2	19	1	3	1	1	33
04	Trevon Brazile		f	2-4	0-1	0-0	2	3	5	0	4	0	0	2	2	9
01	Johnell Davis		g	3-9	1-4	0-0	1	4	5	3	7	0	1	0	0	32
02	Boogie Fland		g	3-7	2-3	4-8	0	0	0	0	12	7	4	0	3	33
21	D.J. Wagner		g	0-4	0-2	0-0	0	2	2	0	0	5	1	1	4	37
09	Jonas Aidoo			0-0	0-0	0-0	0	0	0	0	0	0	0	0	0	4
11	Karter Knox			0-5	0-2	0-0	2	0	2	2	0	0	1	0	1	15
24	Billy Richmond III			2-4	0-0	0-0	1	2	3	0	4	1	1	2	2	15
44	Zvonimir Ivisic			6-8	6-7	1-2	0	2	2	4	19	0	3	5	3	22
	Team						1	3	4							
	Totals			24-56	10-23	7-14	9	21	30	11	65	14	14	11	16	200
	FG % 1st Half: 10-34	29.4%	21	nd half: 14	-22 63	.6% Ga	me:	24-56	4	2.9%						Deadbal
	3FG % 1st Half: 2-11	18.2%	21	nd half: 8	-12 66.	7% Ga	me:	10-23	4	3.5%					F	Rebound
	FT % 1st Half: 4-5	80.0%	21	nd half: 3	3-9 33.	3% Ga	me:	7-14	5	0.0%						3

Attendance: 19200

core by periods	1st	2nd	Total		In	Off	2nd	Fast	
rov	27	22	49	Points	Paint	T/O	Chance	Break	
rkansas	26	39	65	TROY	34	15	10	8	
			05	AR	22	26	4	15	

Last FG - TROY 2nd-02:16, AR 2nd-01:17. Largest lead - TROY by 6 1st-13:58, AR by 17 2nd-04:05. TROY led for 16:21. AR led for 16:59. Game was tied for 06:40.



Rebounds

Total 3-Ptr

### Arkansas 67 • 1-1

Deadball Rebounds 2

165

			Total	3-Ptr		. Re	nuode	as							
##	Player		FG-FGA	FG-FGA	FT-FTA	Off	Def	Tot	PF	TP	Α	TO	Blk	Stl	Min
03	Adou Thiero	f	10-15	2-4	2-4	2	4	6	4	24	2	2	2	1	31
44	Zvonimir Ivisic	f	0-3	0-0	2-2	3	2	5	0	2	0	1	1	1	17
01	Johnell Davis	g	2-9	0-5	4-4	2	1	3	3	8	1	1	0	0	22
02	Boogie Fland	g		3-5	4-4	1	4	5	2	17	7	0	0	1	39
21	D.J. Wagner	g		0-3	0-0	0	4	4	3	8	1	3	1	1	38
04	Trevon Brazile	c	2-3	0-1	0-1	1	2	3	3	4	1	1	1	1	22
09	Jonas Aidoo		0-1	0-0	0-0	0	1	1	0	0	0	1	0	0	9
11	Karter Knox		0-3	0-2	0-0	1	3	4	2	0	1	1	0	0	10
24	Billy Richmond III		1-1	0-0	2-2	0	2	2	2	4	0	1	1	0	12
2.4	Team					2	2	4	-		Ŭ	-	-	Ŭ	
	Totals		24-58	5-20	14-17	12	25	37	19	67	13	11	6	5	200
						·				0,1	10		0		
						ime:	24-58		11.4%						Deadball Rebound
			2nd half: 2nd half:			ime: ime:	5-20 14-17		25.0% 32.4%					•	2
Вау	lor 72 • 1-1		Total	3-Ptr		Re	boun	ds							
##	Player		FG-FGA	FG-FGA	FT-FTA	Off	Def	Tot	PF	TP	А	TO	Blk	Stl	Min
15	Norchad Omier	f	7-10	0-1	1-2	3	9	12	4	15	1	0	0	0	29
17	Josh Ojianwuna	f	2-2	0-0	0-0	0	3	3	2	4	0	2	0	1	20
02	Jayden Nunn	g	6-13	4-7	0-0	2	0	2	1	16	0	1	0	3	35
03	Jeremy Roach	g		1-4	2-4	0	1	1	2	13	2	2	0	0	30
07	V.J. Edgecombe	g		1-7	4-6	2	6	8	2	11	5	1	1	1	36
01	Robert Wright	c	3-4	0-0	4-5	0	1	1	3	10	2	2	0	0	17
05	Jason Asemota		0-1	0-0	0-0	0	0	0	0	0	0	0	0	0	2
32	Jalen Celestine		1-6	1-5	0-0	2	3	5	2	3	2	0	0	1	31
52	Team		10	10	00	0	0	0	-	5	-	0	0	-	51
	Totals		27-58	7-24	11-17	9	23	32	16	72	12	8	1	6	200
			'												
						ime: ime:	27-58 7-24		16.6% 29.2%						Deadbal Rebound
			2nd half:				11-17		54.7%						3
Fech Atter Scor Arka	ials: Doug Sirmons, Bryon Jarret nical fouls: Arkansas-Billy Richm ndance: 10207 <b>e by periods</b> Insas	1st 33	aylor-Jerem	Total 67			Point	s	In Paint 28	0 T/ 1	0	2nd Chance 10	e Bre	ast eak	Bench 8
Bayl	or	42	30	72			BAYL	OR	38	1	0	11	1	3	13
Large	G - ARK 2nd-00:24, BAYLOR 2nd-02 st lead - ARK None, BAYLOR by 11 1: ed for 00:00. BAYLOR led for 38:08.	st-07:46.	s tied for 01:4	\$1.							d - 3 tir nged -		s.		
	CAME /	-	70	Pacific			3	1 3	35		72 <b> </b>	0			
4		C	<u>  1 Z</u>		RKANSA	S	44		7		91	<u> </u>			
	AFTA PILINE CO		Nov.	18, 2024	<ul> <li>Fayett</li> </ul>	evill	e, A	rk. •	Bud	Wali	ton /	Aren	ia 🔰	30	3
Pac	ific 72 • 3-3		Total	3-Ptr		Re	boun	ds	1						
##	Player		FG-FGA	FG-FGA	FT-FTA	Off	Def	Tot	PF	TP	Α	TO	Blk	Stl	Min
02	Elias Ralph	f	3-12	1-9	5-6	4	6	10	3	12	3	5	0	2	37
00	Jefferson Koulibaly	g	4-7	4-6	0-0	0	3	3	4	12	2	2	0	2	36
	1	c	7.10	2.5	2.2	0			2	10			0		40

02	Elias Ralph	t	3-12	1-9	5-6	4	6	10	3	12	3	5	0	2	37
00	Jefferson Koulibaly	6	4-7	4-6	0-0	0	3	3	4	12	2	2	0	2	36
01	Lamar Washington	6	7-16	2-5	3-3	0	5	5	2	19	5	7	0	1	40
03	Petar Krivokapic	6	2-8	2-5	0-0	1	4	5	5	6	2	0	0	0	20
22	Elijah Fisher	E	8-10	3-4	4-4	0	0	0	3	23	2	1	0	2	40
07	Seth Jones		0-5	0-5	0-0	2	0	2	1	0	0	1	0	2	15
08	Kris Keinys		0-2	0-1	0-0	1	0	1	2	0	0	0	0	1	9
10	Jazz Gardner		0-0	0-0	0-0	0	0	0	0	0	0	0	0	0	3
	Team					0	2	2				1			
	Totals		24-60	12-35	12-13	8	20	28	20	72	14	17	0	10	200
	FG % 1st Half: 14-29	48.3%	2nd half: 1	0-31 32	.3% Ga	me: 2	24-60	4	10.0%						Deadball
	3FG % 1st Half: 8-18						12-35		34.3%					F	Rebounds
	FT % 1st Half: 1-2	50.0%	2nd half: 1	1-11 100.	.0% Ga	me: 1	12-13	9	92.3%						1,1

Arkansas 91 • 3-1

			Total	3-Ptr		Re	boun	ds							
##	Player		FG-FGA	FG-FGA	FT-FTA	Off	Def	Tot	PF	TP	Α	TO	Blk	Stl	Min
03	Adou Thiero	f	8-10	1-2	6-7	1	5	6	3	23	2	1	0	4	29
44	Zvonimir Ivisic	f	5-9	2-5	3-4	0	5	5	2	15	3	7	3	0	27
01	Johnell Davis	g	3-5	2-3	0-0	0	6	6	3	8	1	3	0	0	33
02	Boogie Fland	g	6-10	2-4	6-6	1	2	3	3	20	3	2	0	4	31
21	D.J. Wagner	g	5-9	2-4	2-3	1	3	4	0	14	5	1	0	2	35
11	Karter Knox		0-2	0-2	2-2	0	3	3	3	2	2	0	0	0	22
24	Billy Richmond III		4-7	0-1	1-3	0	3	3	0	9	1	1	0	0	23
	Team					0	0	0							
	Totals		31-52	9-21	20-25	3	27	30	14	91	17	15	3	10	200
	FG % 1st Half: 18-29 3FG % 1st Half: 6-12 FT % 1st Half: 2-2	50.0%	nd half:	3-9 33	3% Ga	me:	31-52 9-21 20-25	4	9.6% 12.9% 80.0%						Deadball Rebounds 2,1

Officials: Marques Pettigrew,Courtney Green,Jeb Hartness Technical fouls: Pacific-None. Arkansas-None. Attendance: 19200

Score by periods	1st	2nd	Total		In	Off	2nd	Fast	
acific	37	35	72	Points UOP	Paint	T/O	Chance	Break	
irkansas	44	47	91	AR	20 40	22	2	10 20	

Last FG - UOP 2nd-00:17, AR 2nd-00:34. Largest lead - UOP None, AR by 22 2nd-00:34. UOP led for 00:00 AR led for 39:02 Game was 58.

Score tied - 0 times Lead changed - 0 times.

algest leau - oor wolle, An by 22 2hu-ou	J. 3 <sup>44</sup> .
JOP led for 00:00. AR led for 39:02. Game	e was tied for 00:5



### Little Rock 67 • 3-3 3-Ptr Total Rebounds ## A TO BIK Sti FG-FGA FT-FTA Off Def Tot ΤР Player FG-FGA PF Min Mwani Wilkinson 5-14 18 2 37 05 2-8 6-6 3 2 5 5 1 0 2 4 Ante Beljan 0-0 10 2 2 0 2-6 6-10 31 21 f 1 3 4 1 32 Tuongthach Gatkek 0-1 0-0 0-0 0 0 0 0 0 0 0 0 0 03 Isaiah Lewis 5-14 2-5 1-2 1 5 6 4 13 1 6 0 2 29 g 11 Johnathan Lawson 5-14 2-8 3-3 3 9 12 3 15 5 3 1 2 40 0-1 3 2 5 2 1 0 30 00 Christian Hughes 3-5 0-0 1 6 0 12 Caleb Pennyfeather 2 0 0 10 1-3 0-0 1-2 0 1 1 1 3 1 12 Jordan Jefferson 0-0 0-0 0 1 1 1 2 0 2 0 0 15 1-2 Kristiyan Popov 0-0 0-0 0-0 0 0 0 0 0 0 0 0 13 0 Team 0 2 2 Totals 22-59 6-22 17-23 13 23 36 19 67 13 19 1 7 200 Deadball Rebounds 0,1 2nd half: 14-32 2nd half: 5-11 Game: 22-59 Game: 6-22 FG % 1st Half: 8-27 29.6% 43.8% 37.3% 3FG % 1st Half: FT % 1st Half: 2nd half: 5-11 2nd half: 10-15 1-11 9.1% 87.5% 45.5% 27.3% 66.7% 7-8 Game: 17-23 73.9%

### Arkansas 79 • 4-1

			Total	3-Ptr		Re	boun	ds							
##	Player		FG-FGA	FG-FGA	FT-FTA	Off	Def	Tot	PF	TP	Α	то	Blk	Stl	Min
03	Adou Thiero	f	7-9	0-1	9-10	2	6	8	4	23	0	5	2	6	29
44	Zvonimir Ivisic	f	3-5	1-3	3-4	0	3	3	4	10	0	3	2	1	25
01	Johnell Davis	g	1-5	0-3	0-0	1	2	3	2	2	2	2	0	2	31
02	Boogie Fland	g	6-11	3-5	6-7	1	3	4	3	21	7	4	0	3	38
21	D.J. Wagner	g	4-10	3-6	0-0	0	5	5	1	11	1	3	0	3	39
11	Karter Knox		2-11	0-6	2-4	0	4	4	2	6	1	2	0	0	18
24	Billy Richmond III		2-2	0-0	2-2	1	5	6	4	6	1	0	0	0	20
	Team					3	2	5							
	Totals		25-53	7-24	22-27	8	30	38	20	79	12	19	4	15	200
	FG % 1st Half: 18-31 3FG % 1st Half: 4-14 FT % 1st Half: 2-2	28.6% 2	nd half: 3	-10 30.	0% Ga	me:	25-53 7-24 22-27	2	7.2% 9.2% 1.5%						Deadball Rebounds 1

Officials: Jason Deering, William Covington, Mike Nance Technical fouls: Little Rock-None. Arkansas-None. Attendance: 19200

Score by periods	1st	2nd	Total		In	Off	2nd	F
Little Rock	24	43	67	Points	Paint	T/O	Chance	Br
	42	27	79	LR	30	1/	14	1
Arkansas	42	3/	/9	AR	38	33	14	2

Last EG - LR OT2-00:45, AR OT2-00:19

Largest lead - LR None, AR by 22 1st-03:46. LR led for 00:00. AR led for 48:53. Game was tied for 01:07.

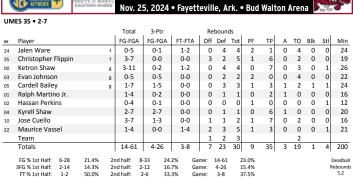
	GAME 7			00	RV/RV	inois		49	) /	<b>1</b> 1	9	10	77	7		
				70	#19/21 <b>A</b>	RKANSAS		34	4	3	7	7				
	CD3			Nov.	28, 2024	4 • Kans	as C	ity,	Mo.	• T-N	lobil	e Ce	nter		20	3
Illiı	nois 90 • 6-1															
				Total	3-Ptr		Re	boun	ds							
##	Player			FG-FGA	FG-FGA	FT-FTA	Off	Def	Tot	PF	ΤР	А	TO	Blk	Stl	Min
03	Ben Humrichous		f	3-4	3-4	0-0	1	1	2	4	9	1	0	0	1	29
13	Tomislav Ivisic		с	7-14	6-9	1-2	0	10	10	5	21	2	2	3	2	30
04	Kylan Boswell		g	6-10	1-4	5-7	1	4	5	2	18	6	3	1	1	31
22	Tre White		g	0-1	0-1	0-0	0	2	2	2	0	0	0	0	0	11
32	Kasparas Jakucionis		g	7-13	2-5	7-8	2	4	6	3	23	4	5	0	0	34
00	Carey Booth			0-0	0-0	0-0	0	0	0	0	0	0	0	0	0	1
02	Dra Gibbs-Lawhorn			2-3	1-2	0-0	0	1	1	0	5	0	0	0	0	13
07	Will Riley			2-9	1-5	0-1	0	0	0	0	5	2	0	0	1	30
15	Jake Davis			1-1	1-1	0-0	0	0	0	3	3	1	0	0	0	6
21	Morez Johnson Jr.			2-2	0-0	2-4	1	3	4	3	6	0	0	0	2	15
	Team						1	3	4				1			
	Totals			30-57	15-31	15-22	6	28	34	22	90	16	11	4	7	200
	FG % 1st Half: 16-29	55.2%	21	nd half: 14	-28 50.	.0% Gar	ne:	30-57	5	2.6%						Deadball
	3FG % 1st Half: 9-16	56.3%			-15 40.	.0% Gar	ne:	15-31	4	8.4%					F	lebounds
	FT % 1st Half: 8-12	66.7%	21	nd half: 7	-10 70.	.0% Gar	ne:	15-22	6	8.2%						5
Arł	kansas 77 • 5-2															
				Total	3-Ptr		Re	boun	ds							

			10	lai	3-r u		Ne	DOUIN	us							
##	Player		FG-	FGA	FG-FGA	FT-FTA	Off	Def	Tot	PF	ΤР	Α	TO	Blk	Stl	Min
03	Adou Thiero		f 7-	13	0-2	12-21	1	5	6	3	26	1	2	0	1	35
44	Zvonimir Ivisic		f 5	-9	3-6	0-0	2	4	6	3	13	0	2	2	2	22
01	Johnell Davis		g 1	-3	1-2	0-0	1	1	2	2	3	6	1	0	2	32
02	Boogie Fland		g 2-	12	0-3	4-5	0	4	4	4	8	1	2	0	0	25
21	D.J. Wagner		g 4	-9	0-1	0-0	0	0	0	2	8	3	2	0	0	30
04	Trevon Brazile		2	-2	1-1	0-0	1	1	2	2	5	1	0	0	0	6
09	Jonas Aidoo		1	-1	0-0	0-0	1	2	3	0	2	0	0	0	0	11
11	Karter Knox		0	-0	0-0	0-0	0	1	1	1	0	0	1	0	0	7
24	Billy Richmond III		6	-9	0-2	0-1	2	2	4	3	12	0	1	0	2	32
	Team						2	1	3							
	Totals		28	-58	5-17	16-27	10	21	31	20	77	12	11	2	7	200
	FG % 1st Half: 12-27	44.4%	2nd hal	f: 16	5-31 51	.6% Ga	ime:	28-58	4	8.3%						Deadball
	3FG % 1st Half: 0-7	0.0%	2nd hal	f: 5	-10 50	.0% Ga	ime:	5-17	2	9.4%					F	Rebounds
	FT % 1st Half: 10-15	66.7%	2nd hal	f: 6	-12 50	.0% Ga	ime:	16-27	5	9.3%						3,2
	ials: Todd Austin,Verne Ha															
	nical fouls: Illinois-None. Ai Idance: 5707	rkansas-None														
миег	iualice. 3707															

Score by periods	1st	2nd	Total		In	Off	2nd	Fast	
Illinois	49	41	90	Points	Paint	T/O	Chance	Break	Bench
Arkansas	34	43	77	ILLINI AR	28 42	9 11	9 16	9 16	19 19
Last FG - ILLINI 2nd-01:16, AR 2nd-01:						re tied - C			
Largest lead - ILLINI by 17 1st-01:01, A					Lea	d change	d - 0 times.		

Last FG - ILLINI 2nd-01:16, AR 2nd-01:41. Largest lead - ILLINI by 17 1st-01:01, AR None. ILLINI led for 39:18. AR led for 00:00. Game was tied for 00:42.





35

119

Bench 25 39

### Arkansas 109 • 5-1

##

00

05

02

5

1

			Total	3-Ptr		Re	boun	ds							
##	Player		FG-FGA	FG-FGA	FT-FTA	Off	Def	Tot	PF	TP	Α	то	Blk	Stl	Min
03	Adou Thiero	f	4-8	0-2	3-3	1	3	4	1	11	5	1	0	4	26
44	Zvonimir Ivisic	f	5-8	3-6	1-2	1	5	6	2	14	2	0	3	0	27
01	Johnell Davis	g	5-8	4-7	2-2	0	6	6	0	16	4	1	0	2	26
02	Boogie Fland	g	5-7	2-2	4-4	0	5	5	1	16	6	0	0	1	27
21	D.J. Wagner	g	5-11	3-7	0-0	1	5	6	0	13	3	0	0	2	25
04	Trevon Brazile		1-2	0-0	0-0	0	1	1	2	2	1	0	1	0	12
05	Casmir Chavis		1-3	0-0	0-0	0	1	1	0	2	0	1	0	0	6
08	Melo Sanchez		0-1	0-1	0-0	0	0	0	0	0	0	0	0	0	2
11	Karter Knox		8-14	3-8	2-2	1	5	6	2	21	1	0	1	0	24
14	Ayden Kelley		0-2	0-1	0-0	1	0	1	0	0	0	0	0	0	2
24	Billy Richmond III		6-8	0-0	2-4	3	6	9	2	14	1	1	0	0	21
25	Kareem Watkins		0-0	0-0	0-0	0	1	1	0	0	0	0	0	0	2
	Team					1	2	3							
	Totals		40-72	15-34	14-17	9	40	49	10	109	23	4	5	9	200
	FG % 1st Half: 22-33 3FG % 1st Half: 7-13						40-72		5.6%						Deadball lebounds
	FT % 1st Half: 9-11			5-6 83	.3% Ga	me:	14-17	٤	32.4%						1

Officials: Matt Jarman.Ron Groover.Don Daily Technical fouls: UMES-None. Arkansas-None

Attendance: 19200

s

ļ

Score tied - 0 times

Lead changed - 0 times.

Score by periods	1st	2nd	Total
UMES	15	20	35
Arkansas	60	49	109
st FG - UMES OT-01:53, AR OT-02:25.			
gest lead - UMES None, AR by 75 OT-03:5	8.		

Last FG - UMES OT-01:53, AR OT-02:25. Largest lead - UMES None, AR by 75 OT-03:58.

UMES led for 00:00. AR led for 44:44. Game v	vas tied for 00:16.			
GAME 8 ESFTI 2	RV/RV ARKANSA Miami Dec. 3, 2024 • M	40 33	76 3 73 73 3 73 Vatsco Center	BUJ

Arkansas 76 • 6-2

			Total	3-Ptr		Re	boun	ds							
##	Player		FG-FGA	FG-FGA	FT-FTA	Off	Def	Tot	PF	ΤР	А	то	Blk	Stl	Min
03	Adou Thiero	f	3-10	0-2	1-3	1	3	4	0	7	4	1	0	0	37
04	Trevon Brazile	f	3-4	0-0	0-0	1	4	5	2	6	0	1	0	1	19
01	Johnell Davis	g	4-7	3-6	1-2	1	4	5	4	12	1	1	0	2	27
02	Boogie Fland	g	6-13	4-9	2-2	0	4	4	3	18	6	2	0	0	33
21	D.J. Wagner	g	6-12	1-2	1-2	0	2	2	0	14	5	1	0	2	36
09	Jonas Aidoo		2-5	0-0	0-0	0	2	2	0	4	0	0	0	1	12
11	Karter Knox		1-3	0-0	0-0	1	0	1	1	2	0	1	0	0	8
24	Billy Richmond III		1-3	0-0	0-0	1	1	2	2	2	0	1	0	1	14
44	Zvonimir Ivisic		4-5	3-4	0-0	1	1	2	2	11	1	2	2	0	14
	Team					3	3	6				1			
	Totals		30-62	11-23	5-9	9	24	33	14	76	17	11	2	7	200
	FG % 1st Half: 13-31 3FG % 1st Half: 3-9 FT % 1st Half: 3-4	33.3% 2	nd half: 8	-14 57	.1% Ga		30-62 11-23 5-9	4	18.4% 17.8% i5.6%						Deadball lebounds 1

Miami (FL) 73 • 3-5

				Total	3-Ptr		Re	boun	ds .							
##	Player			FG-FGA	FG-FGA	FT-FTA	Off	Def	Tot	PF	ΤР	А	TO	Blk	Stl	Min
02	Brandon Johnson		f	2-7	1-5	0-1	1	2	3	1	5	4	1	1	0	34
01	Lynn Kidd		c	4-7	0-0	0-0	1	1	2	2	8	2	2	1	0	26
11	A.J. Staton-McCray		g	1-5	0-3	0-0	0	1	1	1	2	1	1	0	2	14
23	Austin Swartz		g	2-7	1-6	2-2	0	3	3	2	7	0	0	0	0	21
24	Nijel Pack		g	9-16	3-7	1-2	3	3	6	1	22	6	2	0	0	33
00	Matthew Cleveland			7-9	0-0	1-1	2	8	10	2	15	0	2	1	1	25
03	Jalil Bethea			0-1	0-1	0-0	0	2	2	1	0	1	0	0	0	9
05	Jalen Blackmon			4-7	4-7	0-0	1	2	3	2	12	0	3	0	0	20
10	Paul Djobet			0-1	0-0	2-2	0	1	1	0	2	0	0	1	0	18
	Team						0	2	2							
	Totals			29-60	9-29	6-8	8	25	33	12	73	14	11	4	3	200
	FG % 1st Half: 15-30	50.0%	2r	nd half: 14	-30 46	.7% Ga	me:	29-60	4	8.3%						Deadball
	3FG % 1st Half: 4-13	30.8%					me:	9-29		1.0%					R	ebounds
	FT % 1st Half: 6-7	85.7%	2r	id half: 0	0-1 0.	.0% Ga	me:	6-8	7	5.0%						1,1

Officials: Eric Lewis, Clarence Armstrong, Ron Groover

Technical fouls: Arkansas-None. Miami (FL)-None Attendance: 6389

y periods	1st	2nd	Total		In	Off	2nd	Fast
sas	32	44	76	Points	Paint	T/O	Chance	Break
ni (FL)	40	33	73	AR UM	36 30	11 17	11 6	9 11

Largest lead - AR by 3 2nd-01:47, UM by 11 1st-07:33. AR led for 01:47. UM led for 36:15. Game was tied for 01:58.

Score tied - 2 times.	
Lead changed - 1 time	



01.	A 00 • 3-5															
				Total	3-Ptr		Re	boun	ds							
##	Player			FG-FGA	FG-FGA	FT-FTA	Off	Def	Tot	PF	ΤР	А	TO	Blk	Stl	Min
05	Raekwon Horton		f	2-4	0-1	2-2	2	3	5	1	6	2	1	0	1	33
06	Mo Njie		с	1-3	0-1	0-0	1	2	3	2	2	0	0	4	0	9
01	Primo Spears		g	8-19	3-6	0-0	0	0	0	3	19	2	3	0	1	37
03	Tai'Reon Joseph		g	2-6	0-2	0-0	0	2	2	1	4	0	1	0	3	21
04	Marcus Millender		g	6-14	3-9	3-3	1	1	2	0	18	2	1	0	1	36
02	Jaquan Scott			2-7	0-2	0-0	0	1	1	4	4	0	1	0	1	17
12	Damari Monsanto			1-2	1-2	0-0	0	4	4	2	3	1	0	0	0	19
15	Jonnivius Smith			2-3	0-0	0-0	0	4	4	4	4	0	1	0	1	22
88	Skylar Wicks			0-1	0-1	0-0	0	1	1	0	0	0	0	0	0	6
	Team						0	0	0				1			
	Totals			24-59	7-24	5-5	4	18	22	17	60	7	9	4	8	200
	FG % 1st Half: 13-31	41.9%						24-59		0.7%						Deadball
	3FG % 1st Half: 4-12	33.3%					me:	7-24		9.2%					F	Rebounds 0,1
	FT % 1st Half: 2-2	100.0%	2r	nd half: 3	3-3 100.	.0% Ga	me:	5-5	10	0.0%						0,1
Ark	ansas 75 • 7-2															
				Total	3-Ptr		Re	boun	ds							

			Total	3-Ptr		Re	boun	ds .							
##	Player		FG-FGA	FG-FGA	FT-FTA	Off	Def	Tot	PF	TP	Α	TO	Blk	Stl	Min
03	Adou Thiero	f	8-10	0-1	10-13	3	7	10	1	26	3	2	1	0	30
09	Jonas Aidoo	f	3-9	0-0	2-2	2	5	7	0	8	2	0	2	1	27
01	Johnell Davis	g	5-7	3-5	0-0	0	1	1	1	13	3	4	1	0	34
02	Boogie Fland	g	3-11	0-3	0-1	1	5	6	1	6	7	4	0	1	31
21	D.J. Wagner	g	3-7	1-3	0-0	1	5	6	2	7	0	3	0	1	33
04	Trevon Brazile		3-4	0-0	0-0	0	4	4	1	6	0	0	1	1	15
11	Karter Knox		2-4	1-3	2-3	0	2	2	0	7	0	1	0	1	19
24	Billy Richmond III		1-1	0-0	0-0	0	0	0	1	2	0	0	0	0	11
	Team					2	0	2				1			
	Totals		28-53	5-15	14-19	9	29	38	7	75	15	15	5	5	200
	FG % 1st Half: 10-26	38.5%	2nd half: 1	8-27 66	.7% Ga	me:	28-53	5	52.8%						Deadball
	3FG % 1st Half: 3-9	33.3%	2nd half:	2-6 33	.3% Ga	me:	5-15	3	33.3%					1	Rebounds
	FT % 1st Half: 4-8	50.0%	2nd half: 1	0-11 90	.9% Ga	me:	14-19	7	73.7%						1,2

Officials: Bharat Ramnanan,Steven Anderson,Doug Shows Technical fouls: UTSA-None. Arkansas-None. Attendance: 19200

ore by periods	1st	2nd	Total		In	Off	2nd	Fast	
JTSA	32	28	60	Points	Paint	T/O	Chance	Break	
Arkansas	27	48	75	UTSA AR	22 40	12 18	0 13	13 12	
Last FG - UTSA 2nd-02:25, AR 2nd	-01:17.				Sco	re tied - 6	5 times.		
Largest lead - UTSA by 8 1st-00:25					Lea	d change	d - 4 times.		

Last FG - UTSA 2nd-02:25, AR 2nd-01:17. Largest lead - UTSA by 8 1st-00:25, AR by 16 2nd-04:59. UTSA led for 05:43. AR led for 25:20. Game was tied for 08:57.