	Sacoachcalark	🛚 🌐 www.ArkansasRazorb	acks.com
2024-25 SCHED		ADVANCAC DAZO	DDACVC
ARK RANK OPP RANK AP/COACH OPPONENT	TV RESULT • ALLTIMES(GI)	CAME 14: ADVANCAS DAZADDAEVS VS EL	
OV. 6 Wed 16/16 /- LIPSCOMB Fayetteville, Ark.    Bud Walton Arena - Nolan Richardson Co		Jan. 11, 2025 • Saturday • 3:00 pm (CT) • Fayetteville, Ark. • Bud Walton Ard	ORIDA GAIORS ena/Nolan Richardson Court (19,200)
OV. 9 Fri 16/16 8/8 VS Baylor Dallas, Texas    American Airlines Center	ESPNU L 67 72 Links to: Video • Live Stats • Final Stats	RV/RV ARKANSAS	TV: ESPN
<b>OV. 13 Wed</b> 18/21 -/- TROY Fayetteville, Ark.    Bud Walton Arena = Nolan Richardson Co	SEC + W 65 49 Links to: Video • Live Stats • Final Stats	RAZORBACKS	Karl Ravech (PxP) Jimmy Dykes (Analyst)
<b>ov. 18 Mon</b> 20/24 -/- PACIFIC Fayetteville, Ark.    Bud Walton Arena - Nolan Richardson Co	SEC + W 91 72 Links to: Video • Live Stats • Final Stats	OVERALL         11-4         John Calipari (Clarion '82)         vs. Florida: 25-10           SEC         0-2         at UA: 11-4 (1st yr)         Collegiate: 866-266 (33rd yr)	Watch ESPN Contemporation Contemporatio Contemporation Contemporation Contemporation Contemporat
<b>OV. 22 Fri</b> 20/24 -/- LITTLE ROCK Fayetteville, Ark.    Bud Walton Arena - Nolan Richardson Co	SEC Network W 79 67 Links to: Video • Live Stats • Final Stats	#8/8 FLORIDA	Chuck Barrett (PxP) Matt Zimmerman (Analyst)
ov. 25 Mon 19/21 -/- MD-EASTERN SH Fayetteville, Ark.    Bud Walton Arena - Nolan Richardson Co	IORE SEC + W 109 35	GATORS	Arkansas Gameday App SATELLITE RADIO: (Sirius XIII)
CBS THANKSG	IVING GAME	OVERALL 14-1 Todd Golden (Saint Mary's '08)	Sirius: 84    XM: 84 SXM App/Online Channel <u>84</u>
OV. 28 Thur 19/21 RV/RV vs Illinois Kansas City, Mo.    T-Mobile Center	CBS L 77 90 Links to: Video • Live Stats • Final Stats		MORE: Live Stats • 2024-25 Arkansas Media Guid
ESPN SEC/ACC ec. 3 Tues rv/rv -/- at Miami	CHALLENGE ESPN2 W 76 73	Versus Florida • Arkansas and Florida have met on 39 previous occasions, all since the	VS FLORIDA: ALL SEC OVERALL (ARK-OPP) 15-27Same
Miami, Fla.    Watsco Center ec. 7 Sat RV/RV -/- UTSA	Links to: Video • Live Stats • Final Stats SEC + W 75 60	Razorbacks entered the SEC for the 1991-92 season. • Florida owns a 27-15 advantage in the series overall. However, Arkansas	Home: (ARK-OPP)10-7Same Away: (ARK-OPP)3-15Same Neutral: (ARK-OPP)2-5Same
Fayetteville, Ark.    Bud Walton Arena - Nolan Richardson Co JIMMY V	Links to: Video • Live Stats • Final Stats	leads 10-7 in games played in Fayetteville, including a two-game winning	MOST RECENT MEETINGS:
ec. 10 Tues RV/RV 14/14 vs Michigan New York City, N.Y.    Madison Square Garden	ESPN W 89 87 Links to: Video • Live Stats • Final Stats	<ul> <li>streak.</li> <li>Last year, Florida won 90-68 in Gainesville. Arkansas got off to a slow start</li> </ul>	12/29/2016 -/25 L 81-72
ec. 14 Sat RV/RV -/- vs Central Arl North Little Rock, Ark.    Simmons Bank Arena		but used a 12-3 run to cut its deficit to 10 after a Joseph Pinion fastbreak basket with 6:56 left in the first half. However, Florida opened the second	03/01/2017 -/12 L 78-65 01/17/2018 L 88-73 02/00/2019 -/22 W 80-72 N/St Jour
ec. 21 Sat 🗤/🕷 -/- NORTH CAROLIN	IA A&T SEC Network W 95 67	<ul> <li>half with an 11-4 run to push its lead to 20 and never looked back. Florida, which led the NCAA in rebounding, held a 48-31 advantage on the boards</li> </ul>	03/09/2018 -/23 W 80-72 N (St. Louis 01/09/2019 L 57-51 I 03/14/2019 L 66-50 N (Nechville
Fayetteville, Ark.    Bud Walton Arena - Nolan Richardson Co ec. 30 Mon 23/ NV -/- OAKLAND	ESPN2 W 92 62	including 15 offensive boards to out-score Arkansas 17-8 on second- chance points.	03/14/2019 L 66-50 N (Nashville 02/18/2020 L 73-59 / 02/16/2021 24/2 W 75-64
Fayetteville, Ark.    Bud Walton Arena - Nolan Richardson Co an. 4 Sat 23/RV 1/1 at Tennessee *	ESPN L 52 76	Playing #8	02/16/2021 24/- W 75-64 H 02/22/2022 18/- W 82-74 /
Knoxville, Tenn.    Thompson-Boling Arena at Food City Cent an. 8 Wed RV/RV 23/22 OLE MISS *	ESPN2 L 66 73	<ul> <li>This will be the second time this year Arkansas has faced a team ranked #\$8 in the AP poll. In game two, then #16 Arkansas lost to then #8 Baylor,</li> </ul>	02/18/2023 W 84-65 H 01/13/2024 L 90-68 /
Fayetteville, Ark.    Bud Walton Arena - Nolan Richardson Co an. 11 Sat FLORIDA *	ESPN 3:00 pm	<ul> <li>72-67, in Dallas.</li> <li>All-time, Arkansas is 3-6 versus AP #8 teams.</li> </ul>	24-25 NCAA STAT
Fayetteville, Ark.    Bud Walton Arena - Nolan Richardson Co an. 14 Tues at LSU *	SEC Network 8:00 pm	• However, Coach Calipari is 7-2 all-time versus AP #8 teams.	(BOLD = Leads Conf) 79.4   84th Scoring Off. 87.3   8th
Baton Rouge, La.    Pete Maravich Assembly Center - Dale Brown/Si an. 18 Sat at Missouri *	ue Gunter Court Links to: Video • Live Stats • Final Stats SEC Network 5:00 pm	^ 2-0 at UMass • 1-0 at Memphis • 4-1 at Kentucky • 0-1 at Arkansas <b>Arkansas Has Tough Opening Stretch</b>	66.7 65th Scoring Def. 64.9 40th
Columbia, Mo.    Mizzou Arena - Norm Stewart Court an. 22 Wed GEORGIA *	Links to: Video • Live Stats • Final Stats SEC Network 8:00 pm	• Arkansas opened the SEC slate at #1 Tennessee, hosted #23 Ole miss on	+12.7 45th Scoring Margin +22.3 2nd
ayetteville, Ark.    Bud Walton Arena - Nolan Richardson Co an. 25 Sat OKLAHOMA *	urt Links to: Video • Live Stats • Final Stats ESPN/2/U 7:30 pm	Wednesday and hosts #8 Florida on Saturday.  • The Razorbacks have never opened conference action (SEC nor	.498   15th FG% .472   76th .409   75th FG% Def374   8th
Fayetteville, Ark.    Bud Walton Arena - Nolan Richardson Co eb. 1 Sat at Kentucky *		SWC) by facing three-straight, top 25 opponents. The closest was playing three ranked opponents in games 2, 3 and 4 to open the	.344   146th 3PT% .344   149th
Lexington, Ky.    Rupp Arena at Central Bank Center - Ca eb. 5 Wed at Texas *		2022-23 SEC season. ^ In 1999-00, Arkansas closed the regular season by facing six-	7.7 185th 3PT Made/Gm 9.6 46th .302 68th 3PT% Def274 7th
Austin, Texas // Moody Center eb. 8 Sat ALABAMA *	Links to: Video • Live Stats • Final Stats ESPN 7:00 pm	straight, top-25 opponents (going 2-4) vs #11 Florida (L, 80-71) on	<u>.302 68th</u> <u>3PT% Def.</u> <u>.274 7th</u> 17.5 258th FTA/Gm 21.3 90th
Fayetteville, Ark.    Bud Walton Arena - Nolan Richardson Co	Links to: Video • Live Stats • Final Stats		.711 198th FT% .724 156th
eb. 12 Wed LSU * Fayettevilley Ark.    Bud Walton Arena = Nolan Richardson Co		73-66) and vs #19 Auburn (W, 64-55). • The last time Arkansas played three-straight, top-25 opponents was	12.5         259th         FT Made/Gm         15.4         90th           35.7         208th         Reb./Gm         45.8         1st
eb. 15 Sat at Texas A&M * Bryan-College Station, Texas // Reed Arena - Gary Bla	manula a aa	twice in the 2022-23 season. ^ First, games 2, 3 and 4 of the of the 2022-23 conference season, Arkansas	+2.9 136th Reb. Margin +12.9 2nd
eb. 19 Wed at Auburn * Auburn, Ala.    Neville Arena	ESPN/2 8:00 pm Links to: Video • Live Stats • Final Stats	faced #20 Missouri (W, 74-68) on Jan. 4, played at #22 Auburn (L, 72-59) on Jan. 7 and hosted #4 Alabama (L, 84-69) on Jan. 11.	1.35 90th A/TO Ratio 1.45 54th
eb. 22 Sat MISSOURI * Fayetteville, Ark.    Bud Walton Arena - Nolan Richardson Co		<ul> <li>Later, the Razorbacks closed the regular season by playing at #2</li> <li>Alabama (L, 86-83) on Feb. 25, at #2 Tennessee (L, 75-57) on Feb. 28 and vs</li> </ul>	16.0         76th         Assists/Gm         16.0         76th           +1.6         114th         TO Margin         +2.1         80th
eb. 26 Wed TEXAS * Fayetteville, Ark.    Bud Walton Arena - Nolan Richardson Co		#23 Kentucky (L, 88-79) on Mar. 4.	13.8   114th TO Forced 13.1   137th
l <b>ar. 1 Sat at South Carolir</b> Columbia, S.C.    Colonial Life Arena	na * SEC Network Noon Links to: Video • Live Stats • Final Stats	Overall, Arkansas has only played at least three-straight, top-25 opponents in the regular season 8 times	111.9 159th T0/Gm 11.0 76th
ar. 4 Tues at Vanderbilt * Nashville, Tenn.    Memorial Gymnasium	SEC Network 9:00 pm Links to: Video • Live Stats • Final Stats	<ul> <li>twice in 2022-23 (see above)</li> <li>once in 2002-03 (at #4 Florida, vs #22 Alabama, at #23 Miss State)</li> </ul>	8.0 88th Steals/Gm 8.1 85th 14.9 35th Fouls/Gm 16.3 124th
ar. 8 Sat MISSISSIPPI STA Fayetteville, Ark.    Bud Walton Arena = Nolan Richardson Co		<ul> <li>once in 2001-02 (at #15 Georgia, vs #5 Florida, at #7 Alabama)</li> <li>once (technically twice) in 1999-00 (see above)</li> </ul>	5.9 5th Blocks/Gm 5.3 23rd
SEC TOUR ar. 12-16 WED-SUN SEC TOURNAME	NAMENT	<ul> <li>once in 1998-99 (at #23 Florida, vs #6 Kentucky, vs #2 Auburn)</li> <li>once in 1990 Preseason NIT (vs #15 Oklahoma, vs #6 Duke, vs #3 Arizona)</li> </ul>	18.5 276th Bench Pts/Gm 23.9 141st
Idi. 12-10 WED-SON SEC TOORNAMEI Nashville, Tenn.    Bridgestone Arena NCAA TOURNAMENT	Links to: Video • Live Stats • Final Stats	- once in 1980 Alaska Shootout (#11 Mizzou, #12 LSU, #13 North Carolina)	.563         30th         Effective FG%         .545         71st           15.5         24th         Fastbreak Pts         19.1         3rd
lar. 20 & 22 Lexington • Pro	vidence • Seattle • Wichita	Some Good News • In 2022-23, when Arkansas played three straight, top-25 teams in games 2,	
lar. 21 & 23 Cleveland • Der NCAA REG	ıver • Milwaukee • Raleigh HONALS	3, and 4 of the SEC season, the Razorbacks went 1-2 by beating #20 Mizzou	7 17 Pts
ar. 27 & 29 EAST: Newark •	• WEST: San Francisco • MIDWEST: Indianapolis	and losing to #22 Auburn and #4 Alabama. Overall, Arkansas started that season 1-5 in league play but finished the year by making its third-straight	7-12 F
NCAA FINAL FOUR (San /		Sweet 16. • In 2021-22, Arkansas started league play 0-3 but finished 13-5 in the league	9 REB 2 AST
pr. 5	NSHIP	and reached the NCAA Elite 8. In 2020-21, Arkansas started league play 1-3 to start and was 2-4 in the	STAR OF THE GAME 2 STL
	H HALL 🛃 FINAL 👖 ELITE 👖	A SWEET 34 CONF 33 ALL 36 NCAA AO NBA	1995 NCAA 🦚
🌌 CHAMPION 🏪 OF FAME	RS 🛡 FOURS 📕 EIGHTS 📕	SIXTEENS 3 TITLES 33 AMERICANS 30 BERTHS 40 DRAF	I PICKS <u>RUNNER-UP</u>

MBB SID: Mike Cawood • EMAIL: tmcawood@uark.edu • CELL: 479-236-2090 • SID OFFICE: 350 North Razorback Road • BUD WALTON ARENA: 1720 Nolan Richardson Drive | Fayetteville, AR 72701

# THE DATODDACKS

E	THE RAZO	RBACKS						Wing	Standing	MAX
No.	Name		Pos.	Yr.	Ht.	Wt.	Hometown High School / Previous School	Span	Reach	Vertical
0	Jaden Karuletwa	Car-Rue-leh-Twah	G	Fr.	6-5	180	Sun Valley, Calif. / Village Christian HS	6-3	8-0	34"
1	Johnell "Nelly" Davis	john-ELL	G	Grad. Sr.	6-4	205	Gary, Ind. / 21st Century Charter HS / Florida Atlantic	6-8	8-4	32.5"
2	Boogie Fland		G	Fr.	6-2	180.	Bronx, N.Y. / Archbishop Stepinac HS	6-5.5	8-4	36"
3	Adou Thiero	uh-DEW thEErow (like Hero)	F	Jr.	6-8	220	Pittsburgh, Pa. / Quaker Valley HS / Kentucky	7-0	8-9	38.5"
4	Trevon Brazile	Trev-In "Brazil"	F	Jr.	6-10	230	Springfield, Mo. / Kickapoo HS / Missouri	7-3	9-1	41″
5	Casmir "Cash" Chavis	CASH-mere CHAY-vis	G	Fr.	6-0	180	Minneapolis, Minn.Park Center Senior HS	•	-	-
8	Melo Sanchez		G	Jr.	6-4	185	San Diego, Calif. / Veritas Academy / Hawai'i Pacific	•	-	-
9	Jonas Aidoo	AY-doo	F	Grad. Sr.	6-11	240	Durham, N.C. / Liberty Heights Athletic Institute / Tennessee	7-5	9-6	28"
11	Karter Knox		F	Fr.	6-6	220.	Tampa, Fla. / Overtime Elite – RWE	6-10	8-10	38.5"
14	Ayden Kelley		G	Fr.	5-10	170	Memphis, Tenn. / Northpoint (Miss.) Christian School	6-1.5	7-7	40″
21	D.J. Wagner		G	So.	6-4	195	Camden, N.J. / Camden HS / Kentucky	6-5.5	8-3	38"
24	Billy Richmond III		F	Fr.	6-5	205	Memphis, Tenn. / Camden (N.J.) HS	6-8.5	8-8	40″
25	Kareem Watkins		G	Grad. Sr.	5-8	175	Camden, N.J. / Kingsway Regional HS / Kentucky	5-7	6-9	39″
44	Zvonimir Ivišić	ZVON-uh-meer EE-Vee-sitch	F	So.	7-2	245	Vodice, Croatia / Kentucky	7-3.5	9-8	26"
	Lawson Blake		F	Sr.	6-10	245	Fayetteville, Ark. / Fayetteville HS / Link Year (Mo.) Prep	6' 6.5"	8' 8.5"	31.0"
Hea	ad Coach: John Calipa	ri (Clarion, 1982)					General Manager:	Chris Wo	olard (UCL	A, 1997)

Associate Head Coach: Kenny Payne (Louisville, 2003)

Associate Head Coach: Chin Coleman (Lamar, 1997)

Director of Operations: Riley Hall (Arkansas, 2016)

Dir. of Student-Athlete Devel./Mid-South Recruitingr:Ronnie Brewer (Arkansas, 2015) Video Coordinator: Kevin Butty (San Diego State, 2020)

Assistant Coach/Recruiting Coordinator: Chuck Martin (Monmouth, 1993) Assistant Coach/Dir. of On-Court Player Development: Brad Calipari (Kentucky, 2019)

Special Assistant to the Head Coach: Bruiser Flint (Saint Joseph's, 1987) Basketballl Assistant: Tyler Ulis (Kentucky, Dec. 2024)

Chief of Staff: Lunetha Pryor Head Athletic Trainer: Matt Townsend (Idaho, 2017)

Head Strength Coach: Dave Richardson (Louisiana-Monroe, 1989)

Graduate Assistants: Tony Hall (Arkansas Tech '21) • Darin Minniefield (Our Lady of the Lake '22) • Timajh Parker-Rivera (Towson '16) • Ray Surratt (Kentucky '24)





Communications

Karter KNOX Communications

14

Trevon BRAZILE

Communications

Δ

Ayden KELLEY Rusiness



John CALIPARI

Head Coach

Associate Head Coach



Kenny PAYNE

Associate Head Coach

Chuck MARTIN Assistant Coach/ **Recruiting Coordinator** 



D.J. WAGNER Communications

Tyler ULIS

Basketball Assistant



Communications

Chris WOOLARD

General Manager



Kentucky '24 (Finance) • pursuing Master's in Adult & Lifelong Learning





**Director of Operations** 





Video Coordinator

Brad CALIPARI Assistant Coach / Director of On-**Court Player Development** 



Bruiser FLINT Special Assistant to the Head Coach



Kevin BUTTY **Dave RICHARDON** Head Strength & Conditioning Coach



Matt TOWNSEND Head Athletic Trainer




44



Ronnie BREWER Director of Student-Athlete Develop-

ment & Mid-South Recruiting



league after six conference game. The Hogs won its final 13 league games, finishing 13-4 in the SEC, and reached the No	CAA
Elite 8.	

 The SEC has had at least one team make the NCAA Tournament field during five of the last six seasons after an 0-2 conference start when the Big Dance has been held including: Florida (2024) • Texas A&M (2024) • Miss State (2023) • Arkansas (2022)

Mississippi State (2019) • Tennessee (2018) • Texas A&M( 2018)

## Head Scratchers

Arkansas lost to Tennessee and Ole Miss but if you'd said before the games...

^ You'd hold UT (shooting 48,9% FG entering the game) to 39.1% and you'd block 10 shots ... You'd feel good about the outcome for the Hogs

You'd commit just six turnovers (as Ole Miss entered the game 3rd in the NCAA in turnover margin and 15th in turnovers forced (16.3) and you'd make 22 field goals compared Ole Miss making 23 ... You'd feel good about the outcome for the Hogs. The stats were nearly even across the board for Arkansas and Ole Miss but....

 Ole Miss
 2nd Half
 FG: 52.2% (12-23)
 3PT: 45.5% (5-11)

 Arkansas
 2nd Half
 FG: 31.0% (9-29)
 3PT: 9.1% (1-11)

• Also, Arkansas lost for the first time this year when:

Also, Arkansas lost for the first time tins The Razorbacks scored first ... now 8-1

Four Razorbacks score in double figures ... now 3-1

^ When playing in Bud Walton Arena ... now 8-1 and when wearing its traditional white "Razorbacks" jerseys ... now 10-1.

## **A Follow Up**

As mentioned, Arkansas only committed six turnovers versus Ole Miss. Arkansas entered the game committing 12.3 turnovers
per game and Ole Miss entered the game forcing 16.3 turnovers per game.

^ Arkansas has done a good job not turning the ball off and are 8-3 this year when committing 15 or fewer turnovers.

## **Razorbacks Are Pretty Good Shooting Overall**

• Despite shooting 37.5% from the field in its first two SEC games, Arkansas still ranks 15th in the NCAA (3rd in the SEC) in overall field goal percentage at 49.8% while ranking 30th in the NCAA in effective FG% (56.3%).

- ^ Arkansas had a five-game streak of shooting at least 50% from the field snapped in the loss at Tennessee.
- ^ Arkansas has shot at least 50% from the field eight times this year.
- Arkansas ended the non-conference portion of the schedule by having its best shooting performance of the year versus Oakland, shooting 63.3%.

^ Versus UCA in North Little Rock (Dec. 14), Arkansas shot 60% (33-of-55) from the field as the starting five combined to shoot 71.8% (28-of-39) from the field.

## **Few Whistles**

· Arkansas is among the nation's best in not fouling.

- In fact, this is the first time in program history no Razorback has fouled out within the first 15 games of the season.
   Arkansas ranks 2nd in the SEC / 35th in the NCAA in fewest fouls/gm (14.9).
- ^ Arkansas only committed one foul in the first half vs UTSA and was only whistled seven times total for the game.
- ^ Arkansas committed just 11 fouls vs Lipscomb, 11 vs Troy and 10 vs UMES.
- FIVE TIMES, opponents attempted single-digit free throws
- ^ Lipscomb: 7-of-9 FT Troy: 4-of-7 FT UMES 3-of-8 FT Miami: 6-of-8 FT UTSA 5-of-5 FT
- Overall, opponents are averaging just 1.4 FT makes and 15.1 FT attempts.

## **Block Party**

Arkansas has blocked at least five shots nine times this season and ranks 5th nationally in blocked shots, averaging 5.9 per game.

- ^ Arkansas had 11 rejections vs Troy, 10 each versus Oakland and Tennessee, and nine each versus both UCA and NC A&T.
  ^ Arkansas has 42 blocked shots in the last 5 games for an average of 8.4
  - 9 vs UCA 9 vs NC A&T 9 vs Oakland 10 at Tennessee 4 vs Ole Miss
- ^ At Tennessee, Jonas Aidoo and Trevon Brazile each had three blocked shots while Adou Thiero had two
- Individually....

**^ Zvonimir lvisic** has blocked at least one shot in 11 of his 14 games

He ranks 2nd in the SEC / 34th in the NCAA in blocked shots with an average of 1.93 per game.

- ^ He blocked five shots vs Troy and had three each vs Lipscomb, Pacific, UMES and Tennessee.
- ^ Only blocked two shots versus Illinois, but both came in attempts from his twin brother Tomislav.

\* Trevon Brazile has 16 blocked shots over the last 5 games including a career-high 6 vs Oakland and 5 vs UCA Brazile ranks 6th in the SEC / 59th in the NCAA in blocked shots (1.69)

^ Aidoo has 14 blocked shots over the last 7 games including at least two in 5 of the 7.

• In two SEC games, Arkansas has 14 blocked shots while opponents have only played three Razorback shots..

#### Hogs Score 57 Points in 16 Minutes vs Michigan

• Arkansas got off to a good start versus Michigan before the Wolverines went on a 24-6 run (with a 12-0 spurt and UM making 11-of-11 field goals at one stretch) to lead by 15 (29-14) with 8:58 left in the first half. Michigan also led by 15 (31-16) with 8:31 left and **led by 15 (36-21) with 6:27 left**.

From that point in the first half, Arkansas out-scored Michigan 57-24 over the next 15:51 to take an 18-point lead (78-60) with 10:15 left in the game.

^ Arkansas out-scored UM 33-11 to start the second half, including a 12-0 spurt to open the period, to take the 18-point lead.

- ^ Boogie Fland scored 16 points with five assists in the overall run.
- ^ Arkansas forced 10 UM turnovers in the first 10 minutes of the 2nd half.

## Adou is Now #1

- Adou Thiero, who was 7-of-12 from the field versus Ole Miss, now leads the SEC, and ranks 20th in the NCAA, in field goal
  percentage at 60.8%.
- ^ He has shot over 60% from the field in 8 of his 14 games.
- ^ He is shooting an impressive 68.6% (81-118) from inside the 3-point arc.
- Last time out, Thiero led the team with 17 points, nine rebounds and two steals.

^ Thiero has led the team in scoring a team-best seven times, led the team in rebounding a team-best eight times and led the team in steals a team-best seven times.

## A COMPARISON Coach Cal & Arkansas Histories

	••••	IPARI (15 yrs SEC)		NSAS 33 yrs SEC)
National Championships	; 1	(1)	1	(1)
National Runners-Up	2	(1)	1	(1)
Final Fours	6	(4)	6	(2)
Elite 8	12	(7)	11	(4)
Sweet 16	15	(8)	14	(7)
All-Americans	24	(14)	33	(11)
NCAA Berths	23	(12)	36	(18)
Conf Reg-Season Titles	18	(6)	26	(4)
Conf Tourney Titles	15	(6)	7	(1)
NBA Draft Picks	61	(50)	44	(17)
NBA 1st Rd Picks	43	(37)	15	(10)
As AP #1 Team	<b>110-</b> 13	(69-8)	16-4	(15-3)
As a AP Top 5 Team	<b>299</b> -37	(162-24)	109-23	(43-7)
Vs AP #1 Team	6-6	(3-3)	3-11	(2-6)
In AP Top 25 Matchups	89-66	(60-41)	48-52	(28-30)

#### A Boogie Down Production

 This is a test of you old school rap knowledge 'cause Bronx keeps creating it.

Razorback and Bronx native Boogie Fland is emerging as one of, if not the, top freshman point guards in the country.

#### 1. LEADS ALL NCAA FROSH IN A/TO RATIO AT 3.52

^ Overall, ranks 14th in NCAA in assist/turnover ratio

- ^ Fland has 88 assists and 25 turnovers for the season
- ^ The next closest NCAA frosh is Utah St's Jordy Barnes - He ranks 18th overall at 3.27 (49 AST/15 TO)
- Fland and Barnes are the only 2 NCAA FROSH with A/TO better than 2.63
- ^ ranks 2nd in the SEC in assist/turnover ratio

#### 2. 2nd AMONG ALL NCAA FRESHMEN IN ASSISTS AT 5.93

- ^ FLAND LEADS ALL NCAA FROSH IN TOTAL ASSISTS (88)
- ^ Overall, ranks 24th in NCAA in assists per game (5.93)
- ^ NCAA NCAA frosh leader is BYU's Egor Demin
- He ranks 18th overall at 6.0 (66 assists/11 gms) ^ ranks 2nd in the SEC in assists per game

#### 3. Inside the numbers

- A1 assists over the last 6 games with just 6 turnovers
   Aas 6+ assists in 10 of 15 games this year
- Has 7 assists 5x, 6 3x, 9 once and 10 once ^ Already has 88 assists in 2024-25
- Devo Davis led Arkansas with 61 assists last year
  - Daryl Macon led Arkansas with 80 assists in 2016-17

#### 4. Is the only player in the SEC to rank in the top 15 in:

^ Assists	2nd	5.87
^ Assist/TO Ratio	2nd	3.52
^ Steals	14th	1.67
^ Scoring	16th	15.53



## **FAMILY AFFAIR**

 Coach Calipari likes to describe is teams as family. This year, he has taken that to a new level as five Razorbacks had either their dad or brother also play for Coach Calipari.

## **Karter Knox**

- · His brother, Kevin, played for Coach Cal at Kentucky
- ^ Kevin was the 2018 SEC Freshman of the Year
- ^ Kevin was 1st team All-SEC
- ^ Kevin was the 9th pick in the 2018 NBA Draft

## **Adou Thiero**

His father, Almamy, played for Coach Cal at Memphis
 "Al" was a member of the Tigers from 2002-06

#### **D.J. Wagner (Kareem Watkins)**

- His father, Dajuan, played for Coach Cal at Memphis
- ^ Dajuan is also the stepfather of Kareem Watkins
- ^ Dajuan was an All-American and 1st team All-CUSA in 2002
- <sup>a</sup> Dajuan was a "1-and-done" at Memphis and was the 6th pick in the 2002 NBA Draft

<sup>^</sup> D.J.'s grandfather, Milt Wagner, was a college teammate at Louisville of Kenny Payne and the two won a national championship in 1986.

## **Billy Richmond III**

- His father, Billy Jr., played for Coach Cal at Memphis
- ^ Billy Jr., was a member of the Tigers from 2002-04

## Ayden Kelley

- His father, Antonio Burks, played for Coach Cal at Memphis
- Antonio was with the Tigers from 2001-04
   Antonio was 2004 CUSA Player of the Year and two-time
- All-CUSA selection
- ^ Antonio was a 2nd Rd NBA Draft pick in 2004



Coach Calipari with Karter Knox (above) and Kevin Kknox (below).



## Much Adou About Something

- In his 14 games at Arkansas, Adou Thiero is having a career year.
- He tied or set career highs in every stat (but rebounding and blocked shots) 10 times this year.
  - ^ Set or Tied Career highs in:
  - POINTS: Set career high with 26 points vs Illinois and tied that vs UTSA
  - FIELD GOALS: Set career highs with 10 FG made and 15 FGA vs Baylor
  - 3-POINTERS: Tied career highs with 2 3FG and 4 3FGA vs Troy and Baylor
  - FREE THROWS: Set career highs with 12 FT made and 21 FTA vs Illinois
  - ASSISTS: Set career high with 5 assists vs UMES and backed it up with five at Miami only to set a new high of six vs Oakland
  - STEALS: Set career high with 6 steals vs Little Rock
  - MINUTES: Set career high with 37:41 minutes played at Miami
  - \* Been a team leader in scoring five times, steals five times and rebounding six times.
  - In 14 games at Arkansas, he is destroying what he did in 45 games over two years at Kentucky.
  - ^ In fact, in 14 games, Thiero has scored 237 points compared to scoring 227 points in 45 games at Kentucky.

m race, m	i-i yumes, im	ero nus scoreu	Loi pointo ce	mparca to	scoring a		pomes m	-J yuiii	es at Kentue
		45 gms @ UK	14 gn	ns at ARK					
Scored 16 poir	nts or more	0		8					
Scored Double	e-Digits	5		11					
Had 6 or more	e Rebounds	11		8					
Had 5+ Assist	S	0		3					
Had 3+ Steals		1		5					
Dunks		25		27					
	FG	3PT	FT	REB AVG	AST	BLK	STL	POINTS	
45 gms at UK	75-161 (.466)	10-31 (.323)	57-88 (.761)	3.6	36	33	26	227	5.0 ppg
14 gms at ARK	87-143 (.608)	6-25 (.240)	57-86 (.663)	5.9	31	12	28	237	16.9 ppg

## NCAA Frosh Leaders in Assists and Assist/Turnover Ratio

- Boogie Fland leads all NCAA freshmen in total assist with 83.
- Fland leads all NCAA freshmen in assist-turnover ration and ranks second among the rookies in assists/game.
- He is 14th in the NCAA overall in assist-turnover ratio and 18th in the NCAA overall in assists.
- He ranks second overall in the SEC in both assists/game and assist-turnover ratio.

Player (School)		ASSIST/TO RA	ATIO AS	<u>SISTS / TURNOVERS</u>
Boogie Fland (Arkansas)	#1 Fr. (#14 NCAA)	3.52	88	AST / 25 TO
Jordy Barnes (Utah State)	<b>#2</b> Fr. (#18 NCAA)	3.27	49	AST / 15 TO
Robert Wright (Baylor)	<b>#3</b> Fr. (#59 NCAA)	2.62	68	AST / 26 TO
Isaiah Mbeng, William & Mary	<b>#4</b> Fr. (#69 NCAA)	2.50	45	AST / 18 TO
Labaron Philon, Alabama	#5 Fr. (#73 NCAA)	2.48	57	AST / 23 TO
Player (School)		ASSISTS/GM	Total Assists	PPG
Egor Demin (BYU)	<b>#1</b> Fr. (#18 NCAA)	6.00 avg	66	11.36 ppg
Boogie Fland (Arkansas)	#2 Fr. (#24 NCAA)	5.93 avg	88	15.53 ppg
<b>Boogie Fland (Arkansas)</b> Kasparas Jakucionis (Illinois)	#2 Fr. (#24 NCAA) #3 Fr. (#41 NCAA)	<b>5.93 avg</b> 5.43 avg	<b>88</b> 76	<b>15.53 ppg</b> 16.43 ppg
· · · · · · · · · · · · · · · · · · ·				

## #2 is 2nd in SEC in Assists and Assist-TO Ratio, But is THE ONLY Player in the SEC to....

• Boogie Fland is the only player in the SEC to rank among the top 16 in scoring, assists, steals and assist/turnover ratio. Three other players meet 3 of the 4 criteria.

	PTS	ASTS	STLS	A/TO
Boogie Fland, AR	15th (15.53)	2nd (5.87)	14th (1.67)	2nd (3.52)
Zakai Zeigler, UT		1st (7.53)	10th (1.87)	9th (2.35)
Jeremiah Fears, OK	5th (17.60)	6th (4.27)	7th (2.07)	
Wade Taylor IV, A&M	13th (15.69)	3rd (4.85)		10th (2.33)

• Fland also ranks: 2nd in Minutes (33:54) • 18th in FT% (.811) • 18th in FG% (.417)

## Boogie Wonder-Fland

- Boogie Fland started his freshman season is fine fashion. He was THE ONLY Razorback
- $^{\circ}$  to score in double figures in each of the first 6 games. 17 LIP  $\cdot$  17 BAY  $\cdot$  12 TROY  $\cdot$  20 PAC  $\cdot$  21 LR  $\cdot$  16 UMES
- \* to make a 3-pointer in each of the first 6 games.
  - ich of the first 6 games. 1 LIP 3 BAY 2 TROY 2 PAC 3 LR 2 UMES
  - ^ to have at least three assists in each of the first 6 games. 3 LIP 7 AY 7 TROY 3 PAC 7 LR 6 UMES
  - Then, he struggled versus Illinois going 2-of-12 from the field (0-of-3 3PT) and just one assist.
  - Undaunted, Fland was the hero in the Miami win.
  - ^ Scored a team-best 18 points (making a season-best 4-of-9 from 3PT), led the team with 6 assists and added 4 rebounds,
  - ^ With Arkansas down two (71-69), Fland scored the Hogs' final seven points and grabbed two rebounds to secure the win.
     First, hit two free throws to tie the game at 71
    - Next possession, got a defensive rebound and drained a 3-pointer on the other end for a 74-71 lead
    - After a Miami basket, Fland answered with a jumper off the left elbow to provide the eventual final of 76-73.
       On the next possession, Miami missed and Fland got the defensive rebound
- Fland was just 3-of-13 from the field versus for six points versus UTSA, but had seven assists and six rebounds.
- ONCE AGAIN, Fland bounced back in his return home (and first time playing in Madison Square Garden) he led Arkansas to the win over Michigan. He scored a game-high 20 points with seven assists. Later, the had 16 points with career-highs in assists (9) and steals (5) in the win over UCA to be named SEC FRESHMAN OF THE WEEK.
- Versus NC A&T and Oakland, Fland produced a double-double (12 pts and 11 assists) then scored a career-high 24 points.
- In two SEC games, Fland has scored in scored in double figures both times (12 at Tennessee and 14 vs Ole Miss) and has 8
  assists with 1 turnover.

## **Inside the Numbers for Fland**

• In 15 games, Fland has....

- ^ led the Hogs in assists 13x
   ^ scored in double figures 13x
   ^ made at least one 3-pointer 13x

## Fland Named SEC Freshman of the Week (Dec. 16)

- Boogie Fland led Arkansas in both scoring and assists in victories over #14 Michigan and UCA to earn SEC Freshman of the Week honors.
- Fland averaged 18.0 points, 8.0 assists and 3.5 steals in the two wins.
- First, Fland excelled as he returned to his hometown and was able to play in historic Madison Square Garden for the first time. He scored 20 points with seven assists, against just one turnover, and two steals in the win. More specifically, Fland scored 16 of his 20 points and dished out five of his seven assists as Arkansas turned a 15-point deficit into an 18-point lead. Overall, Arkansas out-scored Michigan 57-24 over a 15:51 span to take that 18-point lead.
- Versus UCA, Fland had 16 points, a career-high nine assists, a career-high five steals and five rebounds. He set the tone early
  with back-to-back steals and layups to put the Razorbacks up 22-7. He finished the first half with 13 points to give Arkansas a
  46-28 lead at the break. In the second half, Fland only took three shots, making a 3-pointer, and had six assists in the period.
  Fland became the first Razorback since Kareem Reid in 1997 to have at least 13 points, seven assists, five steals and five
  rebounds in a game.

## Wagner Has Been Mr. Consistent the Last 8; Team Leader in SEC Games

- Over the last eight games, D.J. Wagner has been Arkansas' most consistent player.
- Most recently, at Tennessee, Wagner led the team with 17 points and tied for the team lead with three assists.
- WAGNER G/GS MIN / AVG FG Pct 3PT Pct FT REB AVG A ST PTS/AVG
- Last 8 GMS 8/8 280 / 35.0 37-80 .463 12-30 .400 10-12 25 3.1 24 5 96 / 12.0 • In the first two SEC games, Wagner is the team's leading scorer at 14.0 ppg

## Ivisic Makes NCAA History

 Zvonimir Ivisic made NCAA history in the win over Troy when he became the first player in recorded history to make six 3-pointers, have five blocked shots and have three steals in a single game - via Jonathan Wesserman (@NBADraftWass)
 Ivisic tied for the team lead with a career-high 19 points (going a career-high 6-of-7 from 3-point range) while adding career

- Visic tied for the team lead with a career-high 19 points (going a career-high 6-61-7 from 3-poinhighs in both blocked shots (5) and steals (3).
- Ivisic played a key role in the Hogs second half dominance, out-scoring Troy 39-22 to erase a one-point halftime deficit.
- ^ Scored 16 of his 19 points in the second half.
- ^ Was 5-of-6 from the field all 3-pointers in the period.
- ^ Four of his blocked shots and two of his steals came in the second half.

#### Just a Minute ... Or 30-Plus

- Razorback guards D.J. Wagner and Boogie Fland rank 1st and 2nd in the SEC in minutes played.
- ^ Wagner ranks 1st in the SEC at 34:16 minutes per game
- ^ Fland ranks 2nd in the SEC at 33:54 minutes per game
- \* Wagner has played over 30 minutes in 14 of 15 games with the lone exception being the blowout win over UMES. - Played a career-high 38:49 vs Ole Miss
- ^ Fland has played over 30 minutes in 13 of 15 games with the exceptions being UMES and Illinois.

## PLAYING 20 MINUTES OF A HALF

- · Both Fland and Wagner played all 20 minutes of the second half versus Baylor.
- Wagner also played all 20 minutes of the second half vs Ole Miss
- Fland also played all 20 minutes of the second half vs Little Rock and all 20 of the second half vs Michigan
- · Johnell Davis played all 20 minutes of the second half vs Lipscomb.
- Adou Thiero played all 20 minutes of the second half versus Troy and played all 20 minutes of the second half vs Illinois.

## Hogs (and Calipari) Beat Miami in SEC/ACC Challenge

- Arkansas improved to 2-0 in the SEC/ACC Challenge thanks to a 76-73 win at Miami on Tuesday.
- ^ The Razorbacks never led until Boogie Fland drained a 3-pointer with 1:47 left in the game for a 74-71 cushion. (Note: Fland also made two free throws to tie the game at 71 and later, up one (74-73) hit a jumper to provide the final score of 76-73.)
  ^ The win helped the SEC go 14-2 in the 2024 Challenge.
- Last year, Arkansas defeated then #7 Duke, 80-75, in Bud Walton Arena for the inaugural SEC/ACC Challenge.
- John Calipari also improved to 2-0 in the Challenge. Specifically, he improved to 2-0 versus Miami in the Challenge. Last year, Coach Cal led then #12 Kentucky to a 95-73 win over then #8 Miami in Rupp Arena.



## **NBA OPENING DAY ROSTERS**

 For the second year in a row, a program-best 11 Razorbacks are on the 2024-25 NBA opening day rosters.

- Last year, the 11 #ProHogs were the most Razorbacks in the NBA in the same season. The previous best was nine players in the 1992-93 season and 1995-96 season.
- Arkansas is one of eight NCAA programs to have at least 11 players on NBA opening day rosters. Arkansas is also second among SEC programs.
- In addition to the 11 #ProHogs, Razorback head coach John Calipari has an NBA-best 29 players on NBA opening day rosters.

#### RAZORBACKS ON OPENING DAY ROSTERS (11)

#0 Anthony Black, Orlando Magic
#14 Ricky Council IV, Philadelphia 76ers
#21 Daniel Gafford, Dallas Mavericks
#11 Isaiah Joe, Oklahoma City Thunder
#8 Mason Jones, Sacramento Kings - two-way contract
#4 Moses Moody, Golden State Warriors
#9 Bobby Portis, Milwaukee Bucks
#8 Nick Smith Jr., Charlotte Hornets
#17 Stanley Umude, Milwaukee Bucks - two-way contract
#27 Jordan Walsh, Boston Celtics
#6 Jaylin Williams, Oklahoma City Thunder

#### CALIPARI PLAYERS ON OPENING DAY ROSTERS (29)

#13 Bam Adebayo, C/F, Miami Heat #1 Devin Booker, G. Phoenix Suns #4 Brandon Boston, G, New Orleans Pelicans – two-way contract #3 Anthony Davis, F/C, Los Angeles Lakers #4 Rob Dillingham, G, Minnesota Timberwolves #19 Justin Edwards, SF, Philadelphia 76ers - two-way contract #5 De'Aaron Fox, G, Sacramento Kings #2 Shai Gilgeous-Alexander, G, Oklahoma City Thunder #14 Tyler Herro, G, Miami Heat #22 Isaiah Jackson, F, Indiana Pacers #0 Keldon Johnson, F/G, San Antonio Spurs #7 Chris Livingston, F, Milwaukee Bucks #41 Trey Lyles, F, Sacramento Kings #0 Tyrese Maxey, PG, Philadelphia 76ers #0 Malik Monk, G, Sacramento Kings #27 Jamal Murray, G, Denver Nuggets #5 Immanuel Quickley, G, Toronto Raptors #30 Julius Randle, F/C, Minnesota Timberwolves #12 Antonio Reeves, G, New Orleans Pelicans #4 Nick Richards, C, Charlotte Hornets #17 Shaedon Sharpe, G, Portland Trail Blazers #15 Reed Sheppard, G, Houston Rockets #00 Jacob Toppin, F, New York Knicks – two-way contract #32 Karl-Anthony Towns, C/F, New York Knicks #44 Oscar Tshiebwe, F/C, Utah Jazz - two-way contract #2 Jarred Vanderbilt, F, Los Angeles Lakers #22 Cason Wallace, G, Oklahoma City Thunder #25 PJ Washington, F, Dallas Mavericks #23 TyTy Washington, Phoenix Suns - two-way contract

## MOST NBA PLAYERS ON OPENIG DAY ROSTER (including 2-way)

MOST	NBA PLAYERS ON OPENIG DAY RU	SIEK (INCluding Z-W	ay
1.	Kentucky (Cal's Players)	29	
2.	Duke	24	
3.	UCLA	14	
4.	Arizona	12	
5.	Arkansas	11	
	Kansas	11	
	Gonzaga	11	
	USC	11	
SEC (	DNLY		
1	Kentucky (Cal's Players)	29	
2	Arkansas	11	
<b>2</b> 3	Texas	10	
4	Alabama	7	
	LSU	7	
	Tennessee	7	
7	Texas A&M	5	
	Vanderbilt	5	
9	Auburn	4	
	Florida	4	
	Missouri	4	
12	Georgia	3	
	Oklahoma	3 3 2	
14	South Carolina	2	
15	Ole Miss	0	
	Mississippi State	0	

## PLAYER MISCELLANEOUS STATS Indicates played in some games but redshirted that seas

LED HIS TE	AM IN	SCORI	NG (INC	LUDES T	TES)	
Player	20-21	21-22	22-23	23-24	24-25	Career
Aidoo	-	1	0	4	1	6
Brazile	-	0	2 *	0	0	2
Davis	0	1	11	15	0	27
Fland	-	-	-	-	5	5
lvisic	-	-	-	0	1	1
Knox	-	-	-	-	1	1
Richmond III	-	-	-	-	0	0
Sanchez	-	-	7	10	0	17
Thiero	-	-	0	0	7	7
Wagner	-	-	-	2	1	3

LED HIS TE	AM IN	REBOU	NDING	(INCLU	DES TIE.	S)
Player	20-21	21-22	22-23	23-24	24-25	Career
Aidoo	-	0	9	17	3	29
Brazile	-	7	5 *	12	4	28
Davis	0	5	6	10	2	23
lvisic	-	-	-	3	1	4
Knox	-	-	-	-	0	0
Richmond III	-	-	-	-	1	1
Sanchez	-	-	3	9	0	12
Thiero	-	-	0	8	8	16
Wagner	-	-	-	2	0	2

LED HIS 1	EAM IN	ASSIS'	<b>IS</b> (INCL	UDES T	ES)	
Player	20-21	21-22	22-23	23-24	24-25	Career
Brazile	-	0	0	0	0	0
Davis	0	1	5	12	1	19
Fland	-	-	-	-	13	13
Sanchez	-	-	4	4	0	8
Thiero	-	-	0	1	2	3
Wagner	-	-	-	7	2	9

DOUBLE-FI	GURE	SCORIN	IG GAM	ES		
Player	20-21	21-22	22-23	23-24	24-25	Career
Aidoo	-	0	4	22	3	29
Brazile	-	4	6 *	9	3	12
Davis	0	6	24	31	6	67
Fland	-	-	-	-	13	13
lvisic	-	-	-	4	7	11
Knox	-	-	-	-	4	4
Richmond III	-	-	-	-	3	3
Sanchez	-	-	21	20	0	41
Thiero	-	-	0	5	11	16
Wagner	-	-	-	13	9	22

DOUBLE	FIGURE R	EBOU	DING	GAMES	;	
Player	20-21	21-22	22-23	23-24	24-25	Career
Aidoo	-	0	2	10	1	13
Brazile	-	1	2 *	4	0	7
Davis	0	0	3	3	0	6
lvisic	-	-	-	0	0	0
Sanchez	-	-	1	2	0	3
Thiero	-	-	0	1	1	2

DOUBLE FIGURE ASSISTS GAMES								
Player	20-21	21-22	22-23	23-24	24-25	Career		
Fland	-	-	-	-	1	1		
Wagner	-	-	-	1	0	1		

<b>DOUBLE-</b>	DOUBLES	5				
Player	20-21	21-22	22-23	23-24	24-25	Career
Aidoo	-	0	1	8	1	10
Brazile	-	0	2 *	4	0	6
Davis	0	0	3	3	0	6
Fland	-	-	-	-	1	1
lvisic	-	-	-	0	0	0
Sanchez	-	-	1	1	0	2
Thiero	-	-	0	1	1	2
Wagner	-	-	-	1	0	1

**TRIPLE-DOUBLES** 

Player 20-21 21-22 22-23 23-24 24-25 Career

## IN MEMORY OF BOB HOLT

Sept. 21, 1959 - Dec. 4, 2024 Bob was a long-time sports writer at the Arkansas Democrat-Gazette, AP MBB voter and member of the USBWA Board of Directors. He was part owner of the Green Bay Packers (owned one share) and fan of the Detroit Tigers. He was universally liked and respected by media, coaches, players and administrators across the country. More importantly, he was a friend of everyone that crossed his path.

20+ POINT	SCORI	NG GA	MES			
Player	20-21	21-22	22-23	23-24	24-25	Career
Aidoo	-	0	0	3	0	3
Brazile	-	0	3 *	0	0	3
Davis	0	0	4	12	0	16
Fland	-	-	-	-	4	4
lvisic	-	-	-	0	0	0
Knox	-	-	-	-	1	1
Richmond III	-	-	-	-	0	0
Sanchez	-	-	6	5	0	11
Thiero	-	-	0	0	6	6
Wagner	-	-	-	2	0	2

30+/40+	POINT S	CORIN	G GAMI	ES .		
Player	20-21	21-22	22-23	23-24	24-25	Career
Davis	0/0	0/0	1/0	3/0	0/0	4/0
Sanchez	-	-	1/0	3/0	0/0	4/0

1+/3+ THR	EE-POI	NTERS	MADE	IN A G	AME	
Player	20-21	21-22	22-23	23-24	24-25	Career
Aidoo	-	0/0	4/0	2/0	0/0	6/0
Brazile	-	10/0	5/3 *	15/2	3/0	33/5
Davis	5/0	20/0	24/4	27/7	9/5	85/16
Fland	-	-	-	-	13/4	13/4
lvisic	-	-	-	4/1	9/4	13/5
Knox	-	-	-	-	9/2	9/2
Richmond III	-	-	-	-	0/0	0/0
Sanchez	-	-	27/13	28/14	0/0	55/27
Thiero	-	-	3/0	7/0	5/0	15/0
Wagner	-	-	-	16/3	10/3	26/6
-						

5+ REBOUN	IDS IN	A GAM	2			
Player	20-21	21-22	22-23	23-24	24-25	Career
Aidoo	-	5	16	27	6	54
Brazile	-	16	6 *	15	8	45
Davis	7	16	24	25	4	76
Fland	-	-	-	-	5	5
lvisic	-	-	-	5	5	10
Knox	-	-	-	-	1	1
Richmond III	-	-	-	-	3	3
Sanchez	-	-	9	13	0	22
Thiero	-	-	3	16	9	28
Wagner	-	-	-	2	4	6

3+/5+ ASS	ISTS II	A GA	ME			
Player	20-21	21-22	22-23	23-24	24-25	Career
Davis	3/3	4/3	9/5	18/11	3/1	37/23
Aidoo	-	0/0	1/0	4/0	0/0	5/0
Brazile	-	0	0 *	0	1/0	1/0
Fland	-	-	-	-	14/11	14/11
lvisic	-	-	-	0/0	1/0	1/0
Knox	-	-	-	-	1/0	1/0
Richmond III	-	-	-	-	2/0	2/0
Sanchez	-	-	4	10	0	14
Thiero	-	-	0/0	3/0	5/3	8/3
Wagner	-	-	-	20/7	9/6	29/13

3+ BLOC	KS IN A (	AME				
Player	20-21	21-22	22-23	23-24	24-25	Career
Aidoo	-	3	6	11	2	22
Brazile	-	5 *	1	4	3	13
lvisic	-	-	-	4	5	9
Thiero	-	-	0	4	0	4
Wagner	-	-	-	0	0	0

S IN A G	AME				
20-21	21-22	22-23	23-24	24-25	Career
-	0	1	1	0	3
-	0	0 *	0	1	1
0	4	9	6	0	19
-	-	-	-	4	4
-	-	-	0	0	0
-	-	1	1	0	2
-	-	0	1	5	6
-	-	-	3	1	4
	20-21 - - 0 - -	- 0 - 0 0 4 	20-21 21-22 22-23 - 0 1 - 0 0* 0 4 9  	20-21         21-22         22-23         23-24           -         0         1         1           -         0         0         4           0         4         9         6           -         -         -         -           -         -         -         0           -         -         1         1           -         -         1         1           -         -         1         1           -         -         0         1	$\begin{array}{c ccccccccccccccccccccccccccccccccccc$

20-21	21-22	22-23	23-24	24-25	Career
-	3	21	47	10	81
-	NA	12 *	28	18	58
NA	NA	NA	NA	2	
-	-	-	-	0	0
-	-	-	15	7	22
-	-	-	-	3	3
-	-	-	-	5	5
-	-	NA	NA	0	NA
-	-	2	23	27	52
-	-	-	1	1	2
	- NA -	- 3 - NA NA NA     	- 3 21 - NA 12* NA NA NA      NA 2	- 3 21 47 - NA 12 * 28 NA NA NA NA 15 15  - NA NA 2 23	-         3         21         47         10           -         NA         12 *         28         18           NA         NA         NA         2         12           -         -         -         0         15         7           -         -         -         15         7         -         3           -         -         -         -         3         3         -         -         3           -         -         -         -         5         -         -         5           -         -         2         23         27         -         -         2         23         27

## The Slobbering Hog Returns

- After a 17-year absence, the beloved "Slobbering Hog" logo has returned to center court for Razorback basketball.
- The "Slobbering Hog" return was made possible after Arkansas AD Hunter Yurachek set out a challenge to Razorback fans to raise money for NIL to bring the logo back. Arkansas Edge, the school's NIL collective, raised \$500,000, thanks in part from a late donation and proceeds from a Justin Moore concert at the Walmart Arkansas Music Pavilion, to reach the goal.

#### QUICK FACTS

^ Best research indicates the "Slobbering Hog" made its first appearance for the 1974-75 season in Barnhill Arena for Eddie Sutton's first season.

 $^{\rm A}$  Made the transition to Bud Walton Arena for the 1993-94 season.

^ The last men's game played in Bud Walton Arena - prior to 2024-25 - with the "Slobbering Hog" was Feb. 28, 2007, a 67-58 win over Mississippi State.

^ For the start of the 2007-08 season – and start of the John Pelphrey era – the current Razorback-branded logo was installed at Bud Walton Arena.

 $^{\rm A}$  Oct. 9, 2024, the "Slobbering Hog" logo at Bud Walton Arena was officially reintroduced to the public via social media posts.

^ Including a 8-1 mark this year, Arkansas is 391-66 (.856) all-time with the "Slobbering Hog" at midcourt (Barnhill and Bud).

NOTE: Arkansas paid homage to the "Slobbering Hog" in Bud Walton Arena from 2019-20 until 2023-34 as part of the "Nolan Richardson Court" logos



# ARKANSAS IN 2024-25 RANKINGS ARKANSAS IN 2024-25 RANKINGS

Till u Jali. O							
TEAM IN THE NCAA/SEC	NCAA	SEC	NO.				
Assist/Turnover Ratio (355 ranked)	90	10	1.35				
Assists Per Game (355 ranked)	76	6	16				
Bench Points per game (355 ranked)	276	16	18.47				
Blocks Per Game (355 ranked)	5	2	5.9				
Effective FG pct (355 ranked)	30	5	0.563				
Fastbreak Points (355 ranked)	24	4	15.47				
Field Goal Percentage (355 ranked)	15	3	49.8				
Field Goal Percentage Defense (355 ranked)	75	11	40.9				
Fouls Per Game (355 ranked)	35	2	14.9				
Free Throw Attempts Per Game (355 ranked)	258	16	17.5				
Free Throw Percentage (355 ranked)	198	12	71.1				
Free Throws Made Per Game (355 ranked)	259	16	12.5				
Rebound Margin (355 ranked)	142	12	2.9				
Rebounds (Defensive) Per Game (355 ranked)	75	7	26.93				
Rebounds (Offensive) Per Game (355 ranked)	310	16	8.73				
Rebounds Per Game (355 ranked)	208	13	35.67				
Scoring Defense (355 ranked)	65	9	66.7				
Scoring Margin (355 ranked)	46	14	12.7				
Scoring Offense (355 ranked)	84	12	79.4				
Steals Per Game (355 ranked)	88	10	8				
Three Point Attempts Per Game (355 ranked)	197	12	22.5				
Three Point Percentage (355 ranked)	146	7	34.4				
Three Point Percentage Defense (355 ranked)	68	9	30.2				
Three Pointers Per Game (355 ranked)	185	13	7.7				
Turnover Margin (355 ranked)	114	12	1.6				
Turnovers Forced Per Game (355 ranked)	114	8	13.47				
Turnovers Per Game (355 ranked)	159	12	11.9				
Winning Percentage (354 ranked)	61	13	73.3				

RAZORBACKS IN THE NCAA/SEC	PLAYER	NCAA		<u>NO.</u>
Assist/Turnover Ratio (350 ranked)	Boogie Fland	14	2	3.52
Assists (334 ranked)	Boogie Fland	26	2	88
Assists Per Game (344 ranked)	Boogie Fland	24	2	5.9
Blocks (343 ranked)	Zvonimir Ivisic	43	4	27
	Trevon Brazile	92	9	22
	Jonas Aidoo	269	23	14
	Adou Thiero	343	31	12
Blocks Per Game (336 ranked)	Zvonimir Ivisic	34	2	1.93
	Trevon Brazile	59	6	1.69
	Jonas Aidoo	175	17	1.17
	Adou Thiero	336	31	0.86
Double Doubles (192 ranked)			-	
Field Goal Attempts (336 ranked)	Boogie Fland	121	5	192
Field Goal Percentage (347 ranked)	Adou Thiero	20	1	60.8
	Boogie Fland	308	18	41.7
Field Goals (336 ranked)	Adou Thiero	139	6	87
	Boogie Fland	239	15	80
Free Throw Attempts (343 ranked)	Adou Thiero	83	4	86
Free Throw Percentage (348 ranked)	Boogie Fland	196	18	81.1
Free Throws (340 ranked)	Adou Thiero	142	9	57
Minutes Per Game (350 ranked)	D.J. Wagner	73	1	34:16
	Boogie Fland	91	2	33:54
Points (350 ranked)	Adou Thiero	192	12	237
	Boogie Fland	211	14	233
Points Per Game (987 ranked)	Adou Thiero	105	11	16.9
	Boogie Fland	213	15	15.5
	D.J. Wagner	910	52	10.5
Rebounds (349 ranked)		242	40	4 20
Rebounds (Defensive) Per Game (349 ranked)	Adou Thiero	313	18	4.29
Rebounds (Offensive) Per Game (342 ranked)				
Rebounds Per Game (349 ranked)	Adou Thiero	342	21	5.9
Steals (315 ranked)	Adou Thiero	87	9	28
	Boogie Fland	152	13	25
Steals Per Game (347 ranked)	Adou Thiero	52	8	2
	Boogie Fland	153	14	1.67
Three Point Attempts (349 ranked)	Boogie Fland	251	16	84
Three Point Percentage (129 ranked)	 Descriptional		20	2
Three Pointers Per Game (347 ranked)	Boogie Fland	274	20	2
Total 3-point FGM (341 ranked)	Boogie Fland	280	19	30
Triple Doubles (2 ranked)				

TEAM	MISCE	LLANEOU	S STATS
<b>RECORD BREA</b>			
At Bud Walton A		<b>2024-25:</b> 8	3-1 Cal Era: 8-1
On The Road		2024-25:1	
<u>Neutral Site</u> White "Razorba	cks" Uni	2024-25: 2 2024-25: 1	
White '94 "Razo	rbacks" Uni	2024-25: (	
White "Hog" Un		<b>2024-25:</b> (	
Cardinal "Arkan Cardinal '94 "Raz		2024-25: 1 2024-25: (	
		2024-25: (	
STARTING THE When ARK wins		<b>2024-25:</b> 1	0-3 Cal Era: 10-3
When OPP wins		2024-25:1	
When ARK score		<b>2024-25:</b> 8	
When OPP score		<b>2024-25:</b> 3	<b>Cal Era:</b> 3-3
LEADS AND DE		<b>2024-25:</b> 7-0	Cal Era: 7-0
Leading at the • 2024	<b>1411</b> <b>1-25:</b> home: 6	-0   road: 0-0	
Trailing at the	half	<b>2024-25:</b> 4-3	Cal Era: 4-3
• 202 Tied at the ha		2-0   road: 1-1   2024-25:0-1	
		0   road: 0-0	
'24-25 W/ 10:0	0 left Lead	ling: 10-0   Tra	iling: 1-4   Tied: 0-0
• Cal Era '24-25 W/ 5:00			ling: 1-4   Tied: 0-0 iling: 1-4   Tied: 0-0
• Cal Era			ling: 1-4   Tied: 0-0
'24-25 W/ 2:0	Dileft Lead	ling: 10-0   Tra	iling: 0-4   Tied: 1-0
Cal Era	Lead	ling: 10-0   Trai	ling: 0-3   Tied: 1-0
GMS decided by		2024-25:2 2024-25:0	2-0 Cal Era: 2-0 -2 Cal Era: 0-2
GMS decided by	11-to-20 pts	2024-25: 5	
GMS decided by	21-plus pts	2024-25: 4	
Overtime game	S	<b>2024-25:</b> (	)-0 Cal Era: 0-0
<u>PLAYER SCORI</u>			
1 Hog in Double		2024-25: ( 2024-25: 2	
2 Hogs in Doubl 3 Hogs in Doubl		2024-25: 2	
4 Hogs in Doub		2024-25: 3	8-1 Cal Era: 3-1
5 Hogs in Doubl		2024-25:1	
6 Hogs in Doub 7 Hogs in Doubl		2024-25: 1 2024-25: 2	
8+ Hogs in Doub		2024-25: 0	
1 Hog Scores 20	+	2024-25: 4	-2 Cal Era: 4-2
2 Hogs Score 20 3+ Hogs Score 2		2024-25: 3 2024-25: 0	
-			
SCORING 30-39 pts	<b>AR</b> <b>'24-25:</b> 0-0		OPP 1-25: 1-0 Cal Era: 1-0
40-49 pts			<b>1-25:</b> 1-0 <b>Cal Era:</b> 1-0
50-59 pts	'24-25: 0-1	Cal Era: 0-1 '24	1-25: 1-0 Cal Era: 1-0
60-69 pts			<b>1-25:</b> 5-0 <b>Cal Era:</b> 5-0
70-79 pts 80-89 pts			<b>I-25:</b> 2-3 Cal Era: 2-3 <b>I-25:</b> 1-0 Cal Era: 1-0
90-99 pts			I-25: 0-1 Cal Era: 0-1
100+ pts	<b>'24-25:</b> 1-0	Cal Era: 1-0 '24	<b>1-25:</b> 0-0 Cal Era: 0-0
ARK SHOOTING			3PT%
50% or Better			1-25: 0-0 Cal Era: 0-0
40% - 49.9% 30% - 39.9%			<b>I-25:</b> 5-0 Cal Era: 5-0 <b>I-25:</b> 2-0 Cal Era: 2-0
20% - 29.9%			<b>1-25:</b> 4-4 Cal Era: 4-4
OPP SHOOTING	PCT FG9	6	3PT%
50% or Better			<b>1-25:</b> 0-0 Cal Era: 0-0
40% - 49.9%			1-25: 2-1 Cal Era: 2-1
30% - 39.9% 20% - 29.9%			<b>I-25:</b> 2-2 Cal Era: 2-2 <b>I-25:</b> 3-1 Cal Era: 3-1
19.9% or Worse			<b>1-25:</b> 4-0 <b>Cal Era:</b> 4-0
<b>REBOUNDING/</b>			
Out-rebounding		2024-25: 9	<b>Cal Era:</b> 9-1
Out-rebounded	by opp.	<b>2024-25:</b> 1	-3 Cal Era: 1-3
Rebounds are e		2024-25:1	
<u>Grabbing 10+ of</u> Forcing 15+ turr		<u>2024-25:</u> 2 2024-25: 6	
Committing less		2024-25: 8	
BY MONTH			
In November		2024 25.5	-2 Cal Era: 5-2

BIMUNIN		
In November	2024-25: 5-2	Cal Era: 5-2
In December	2024-25: 6-0	Cal Era: 6-0
In January	2024-25: 0-2	Cal Era: 0-2
In February	2024-25: 0-0	Cal Era: 0-0
In March	2024-25: 0-0	Cal Era: 0-0
In April	2024-25: 0-0	Cal Era: 0-0

15

16

18

Oregon

17 OKLAHOMA

Gonzaga

21 West Virginia

23 OLE MISS

**24 MICHIGAN** 

25 Utah State

19 Memphis

20 Purdue

22 UCLA

Michigan State

## 2024-25 SEC STANDINGS

Thru Jan. 8, 2025



300

287 284

246 228

192 147

119

110

98

73

11-3

13-1

13-2

12-4

11-4

12-3

11-3

12-2

11-2

11-3

14-1

			mu J	an. (	1. 0, 2023							
	SEC	PCT.	HOME	AWAY	) OV	ERALL	PCT.	HOME	ROAD	NEUTRA	<b>STRK</b>	
Alabama	2-0	1.000	1-0	1-0	1	3-2	.867	7-0	3-1	3-1	W7	
Auburn	Auburn 2-0 1.000 1-0 1-0			14-1	.933	7-0	1-1	6-0	W7			
Ole Miss	2-0	1.000	1-0	1-0	1	3-2	.867	8-0	2-1	3-1	W2	
Mississippi State	2-0	1.000	1-0	1-0		14-1	.933	8-0	3-0	3-1	W7	
Texas A&M	2-0	1.000	1-0	1-0		3-2	.867	8-0	1-1	4-1	W9	
Florida	1-1	.500	1-0	0-1	_	14-1	.933	8-0	1-1	5-0	W1	
Georgia	1-1	.500	1-0	0-1		3-2	.867	10-0	1-1	2-1	W1	
Kentucky	1-1	.500	1-0	0-1		2-3	.800	10-0	0-2	2-1	L1	
Missouri	1-1	.500	1-0	0-1	-	2-3	.800	12-0	0-2	0-1	W1	
Tennessee	1-1	.500	1-0	0-1		14-1	.933	9-0	2-1	3-0	L1	
Vanderbilt	1-1	.500	0-1	1-0		3-2	.867	8-1	2-0	3-1	L1	
Arkansas	0-2	.000	0-1	0-1		1-4	.733	8-1	1-1	2-2	L2	
LSU	0-2	.000	0-1	0-1		11-4	.733	9-1	1-1	1-2	L2	
Oklahoma	0-2	.000	0-1	0-1		3-2	.867	8-1	0-1	5-0	L2	
South Carolina	0-2	.000	0-1	0-1		0-5	.667	8-2	1-2	1-1	L2	
Texas	0-2	.000	0-1	0-1	1	11-4	.733	8-2	1-1	2-1	L2	
AP	Jan.	6)				CO	ACH	ES (	Jan.	6)		
1 TENNESSEE	(45)	14-0	1484	4	1 TI	ENNE	SSEE	(21)	14	I-0	765	
2 AUBURN (15		13-1		3	2 AI		RN (10		1	3-1	749	
3 Iowa State	•	12-1	136	9	3 lo	wa Si	tate			12-1	711	
4 Duke		12-2				Jke				2-2	670	
5 ALABAMA		12-2				LABA					651	
6 KENTUCKY		12-2				arque				3-2	581	
7 Marquette		13-2					CKY				560	
8 FLORIDA		13-1				FLORIDA TEXAS A&M				529		
9 UConn		12-3					ΑὰΜ				488	
10 TEXAS A&M 11 Kansas		<b>12-2</b> 10-3				Conn	n			2-3 0-3	461 454	
12 Houston		10-3				Houston Kansas				454 438		
13 ILLINOIS		11-3						STATE			430 <b>372</b>	
14 MISSISSIPPI	STATE	13-1					an Sta				350	
	4 MISSISSIFFI STATE					ienig					330	

15 ILLINOIS

17 Oregon

19 Purdue

21 UCLA

20 Memphis

22 OLE MISS

24 MICHIGÁN

25 Utah State

23 West Virginia

18

**16 OKLAHOMA** 

Gonzaga

**RECEIVING VOTES:** Pittsburgh 91, Nebraska 62, ARKANSAS 62, BAYLOR 32, Wisconsin 31, St. John's 27, San Diego State 26, Cincinnati 22, Clemson 19, Maryland 7, Texas Tech 6, St. Bonaventure 6, Indiana 6, GEORGIA 6, MISSOURI 5, Arizona 3, Xavier 1, Dayton 1, VANDERBILT 1, Georgetown 1

13-2

12-2

13-1

12-4

12-3

11-4

11-2

11-3

12-2

11-3

14-1

624

616

553

469

384

374

277

234

219

160

119

SEC SCHEDULE										
SATURDAY, JANUARY 11	ту	ст	WEEK							
Auburn at South Carolina	SEC	Noon	Pres							
Vanderbilt at Missouri	SEC	2:30p	Nov.							
Florida at Arkansas	ESPN	3:00p	Nov.							
Oklahoma at Georgia	ESPN/2	5:00p	Nov.							
LSU at Ole Miss	SEC5	5:00p	Dec.							
Tennessee at Texas	ESPN/2	5:00p								
Alabama at Texas A&M	ESPN	7:00p	<u>Dec.</u>							
Kentucky at Mississippi State	SEC	7:30p	Dec.							
			Dec.							
TUESDAY, JANUARY 14	TV	СТ	Dec.							
Ole Miss at Alabama	ESPNU	6:00p	Jan.							
Mississippi State at Auburn	SEC	6:00p	<u>Jun.</u>							
Texas A&M at Kentucky	ESPN2	6:00p								
Missouri at Florida	ESPNU	8:00p								
Arkansas at LSU	SEC	8:00p								
WEDNESDAY, JANUARY 15	<u>TV</u>	CT								
South Carolina at Vanderbilt	SEC	5:00p								
Georgia at Tennessee	SEC	7:00p								
Texas at Oklahoma	SEC	9:00p								

RECEIVING VOTES: BAYLOR 49, Cincinnati 38, Pittsburgh 32, San Diego State 25, St. John's 24, Clemson 10, Maryland 9, GEORGIA 5, Nebraska 4, Arizona 4, Wisconsin 3, VANDERBILT 3, Indiana 3, Texas Tech 1, UC San Diego 1, ARKANSAS

HO	GS RANKI	NG BY WE	EK
WEEK	AP	COACH	NET
Preseason	16	16	No Poll
Nov. 11	18	21	No Poll
Nov. 18	20	24	No Poll
Nov. 25	19	21	No Poll
Dec. 2	RV (#27)	RV (#33)	51
Dec. 9	RV (#31)	RV (#42)	49
Dec. 16	RV (#27)	RV (#32)	47
Dec. 23	23	RV (#29)	47
Dec. 30	23	RV (#27)	43
Jan. 6	RV (#28)	RV (#39)	40

			Dankin		ARKANSAS IN THE POLL	
As (	)verall	н	Rankin A	g in AP P N	oll unless " * " indicating <u>only ranked</u> in Last Meeting	Last Win
As #1	16-4	8-0	6-2	2-2		Same
As #2	38-4	17-1	7-0	14-3	W, 76-72 vs #2 Duke @NCAA (4/4/94)	Same
As #3	29-5	13-0	10-5	6-0	W, 97-79 vs Tennessee (1/7/95)	Same
As #4	13-2	8-0	3-2	2-0	W, 94-71 at Missouri (12/3/94)	Same
As #5	13-8	1-1	2-4	10-3	L (OT), 95-93 vs #3 Kentucky @SEC (3/12/95)	69-58 vs #20 Alabama @SEC (3/11/95)
As #6	18-3	6-0	5-0	7-3	L, 89-78 vs #1 UCLA @NCAA (4/3/95)	75-68 vs #4 N. Carolina @NCAA (4/1/95)
As #7	18-1	4-0	7-0	7-1	W, 68-66 vs Auburn (3/4/95)	Same
As #8	9-10	6-1	1-5	2-4	L, 78-71 vs LSU @SEC (3/13/21)	70-64 vs Missouri @SEC (3/12/21)
As #9	27-7	7-1	6-2	15-4	L, 60-57 at LSU (12/28/22)	88-78 vs Oklahoma (12/10/22) @ Tulsa
As #10		11-1	2-1	7-2	W, 85-51 vs UNC Asheville (12/21/22)	Same
As #11		12-2	6-4	4-0	W, 99-58 vs San Jose St (12/03/22)	Same
As #12		11-0	8-5	2-4		86-66 vs Charlotte (12/8/21)
As #13		12-1	3-5	3-0	L, 72-59 at #22 Auburn (1/7/23)	74-68 vs #20 Missouri (1/4/23)
As #14		16-1	8-2	8-3	L, 78-72 vs UNCG (11/17*23)	86-77 vs Old Dominion (11/13/23)
As #15		4-2	9-2	3-2	L, 97-84 at Vanderbilt (1/14/23)	90-68 vs Tennessee State (11/17/00)
As #16		13-0	3-4	2-2	L, 72-67 vs Baylor @ Dallas (11/09/24)	Same
As #17		5-0		****8-7	W, 69-78 vs #9 Duke @NCAA (3/26/22)	74-68 vs #1 Gonzaga @NCAA (3/24/22)
As #18		*11-4	8-4	2-1	W, 65-49 vs Troy (11/13/24)	Same
As #19		9-2	3-3	5-3	L, 90-77 vs Illinois @KC (11/28/24)	109-35 vs UMES (11/25/24)
As #20		**13-0		***13-6	W, 79-67 vs Little Rock (11/22/24)	Same
As #21		3-0	0-1	3-3	L, 87-78 vs #15 N. Carolina @NCAA (3/21/15)	
As #22		4-1	2-3	2-1		84-79 (OT) vs Miss State @SEC (3/6/99)
As #23	1-2 7-1	5-0 4-0	2-2 3-0	0-0	L, 76-52 vs #1 Tennessee (1/4/25)	58-48 vs #16 Tennessee (2/19/22)
As #24				0-1	L, 89-81 vs Hofstra @ NLR (12/18/21)	Same
<u>As #25</u> Tot.	6-4 446-135	6-0	0-3	0-1 127-56	<u>W, 69-57 vs Ole Miss (01/21/23)</u> L, 76-52 at #1 Tennessee (1/4/25)	<u>Same</u> 92-62 vs Oakland (12/30/24)
101.	140-133	209-10	110-01	121-30	L, 10-JL at #1 1011103500 (1/4/LJ)	72°02 vs vakialiu (12/30/24)
			Dankir		ANSAS VERSUS THE P Poll unless "*" indicating only ranked in t	

## 92-62 vs Oakland (12/30/24)

	ARKANSAS VERSUS THE POLLS											
			Rankin		Poll unless "*" indicating <u>only ranked</u> in							
	)verall		A	N	Last Meeting	Last Win						
Vs #1	3-12	1-2	0-3	2-7	L, 76-52 at Tennessee (1/4/25)	74-68 vs Gonzaga @NCAA (03/24/22)						
Vs #2	6-9	5-2	0-6	1-1	L, 86-83 at Alabama (2/25/23)	Same						
Vs #3	0-15	0-1	0-3	0-11	L, 81-72 vs Baylor @ NCAA (3/29/21)							
Vs #4	6-13	2-3	1-7	3-3	W, 72-71 vs Kansas @ NCAA (3/18/23)	Same						
Vs #5	4-4	4-1	0-1	0-2	W, 74-71 vs Texas A&M (1/27/16)	Same						
Vs #6	7-12	4-4	0-5	3-3	L, 63-57 vs Kentucky (1/27/24)	75-73 vs Kentucky (2/26/22)						
Vs #7	2-5	2-0	0-1	0-4	W, 80-75 vs Duke *11/29/23)	Same						
Vs #8	3-6	2-1	1-3	0-2	L, 72-67 vs Baylor @ Dallas (11/9/24)	88-61 vs Alabama (1/6/07)						
Vs #9	2-6	0-0	1-4	1-2	L, 78-69 vs Duke @NCAA (3/26/22)	91-82 vs Arizona @NCAA (4/2/94)						
Vs #10	5-6	2-2	2-1	1-3	L, 88-65 vs UConn @NCAA (03/23/23)	(OT), 86-81 at Missouri (2/13/21)						
Vs #11	5-8	2-2	1-4	2-2	L (OT), 79-76 vs Auburn (2/4/20)	104-93 vs Missouri (12/5/95)						
Vs #12	7-10	2-2	2-5	*3-3	L, 75-57 at Tennessee (2/28/23)	Same						
Vs #13	6-4	3-0	0-2	3-2	L, 78-74 at Tennessee (3/5/22)	87-85 vs Kentucky (1/14/14)						
Vs #14	6-8	3-2	0-3	3-3	W, 89-87 vs Michigan (12/10/24)	Same						
Vs #15	3-5	3-0	0-2	0-3	L, 87-78 vs N. Carolina @NCAA (3/21/15)	98-88 vs Mississippi State (1/7/12)						
Vs #16	4-9	2-2	0-6	2-1	L, 92-88 OT at Alabama (3/9/24)	Same						
Vs #17	4-4	1-2	1-1	2-1	L, 67-64 at Baylor (1/28/23)	(OT), 78-74 vs San Diego St (11/23/22)						
Vs #18	5-8	1-2	2-3	2-3	L, 67-61 vs Texas A&M @SEC (3/10/23)	80-73 at Ole Miss (1-31-10)						
Vs #19	8-4	3-1	3-1	2-2	L, 79-70 vs Oklahoma @ Tulsa (12/9/23)	90-89 at LSU (2/2/19)						
Vs #20		5-2	1-2	5-1	W, 74-68 vs Missouri (1/5/23)	Same						
Vs #21	5-3	2-1	1-0	2-2	W, 68-66 vs TX Tech @NCAA (3/21/21)	Same						
Vs #22		4-1	0-2	0-0	L, 72-59 at Auburn (1/7/23)	(OT), 77-76 vs Kentucky (2/23/11)						
Vs #23	3-9	1-3	0-3	2-2	L, 73-66 vs Ole Miss (1/8/25)	106-92 (OT) vs LSU (3/3/92)						
Vs #24	2-4	1-2	*0-1	*1-1	*L, 90-59 at Alabama (1/16/21)	*86-72 vs Indiana @NCAA (3/21/08)						
<u>Vs #25</u>		*3-3	*0-1	1-2	L, 83-51 vs Auburn (1/6/24)	<u>82-74 vs Vanderbilt (1/31/12)</u>						
TOT.	115-178	58-41	16-70	41-67	L, 76-52 at #1Tennessee (1/4/25)	89-87 vs #14 Michigan @ NYC (12/10/24)						

## RANKED ARKANSAS VERSUS RANKED OPPONENT

Overall H A N 48-53 18-5 4-17 26-31 LAST TIME: #23 ARK at #1 TENN - L, 76-52 (1/4/25) LAST W at Home: #13 ARK v #20 MIZ - W, 74-68 (01/04/23) LAST W on Road: #10 ARK at #18 BAMA - W, 86-80 (2/15/95) LAST W vs Neutral: #9 ARK vs #17 AZTECS - W, 78-74 (ot) (11/23/22) LAST W: 74-68 v #20 MIZ (01/04/23)

L	AST TI	ME H(	DGS W	ON 🔏	S TOP	25	L	AST T	IME H	OGS W	ION [	<b>is</b> tof	P 25
	• HOM		• R0/		NEUTR			• HO	ME •	• R0	AD •	<ul> <li>NEUTR</li> </ul>	
#1:	Miss State	3/5/94	LSU	3/2/94	Georgetown	11/27/94	#1:	Auburn	2/9/22		(0-2)	Gonzaga	3/124/22
#2:	NW (La) St	12/4/93	Baylor	1/26/91	Duke	4/4/94	#2:	Florida	2/5/13		(0-6)	UCLA	3/16/78
#3:	Tennessee	1/7/95	Ole Miss	1/4/95	lowa	12/30/94	#3:		(0-1)		(0-3)		(0-11)
#4:	Jackson St.	11/30/94	Missouri	12/03/94	SMU	3/2/78	#4:	Oklahoma	12/30/08	Kentucky	2/9/94	Kansas	3/18/23
#5:	Miss State	1/11/95	Tennessee	1/29/94	Alabama	3/11/95	#5:	Texas A&M		-	(0-1)		(0-2)
#6:	Montevallo	2/5/94	UAB	1/27/90	N. Carolina	4/1/95	#6:	Kentucky	2/26/22		(0-5)	Duke	4/4/94
#7:	Auburn	3/4/95	Florida	2/28/95	Texas	3/24/90	#7:	Duke	11/29-23		(0-1)		(0-4)
#8	Montevallo	2/25/95	LSU	2/22/95	Missouri	3/12/21	#8	Alabama	1/6/07	Kentucky	1/25/92		(0-1)
#9:	Oklahoma	12/10/22	S. Carolina	1/21/95	San Diego St	. 11/23/22	<b>#9</b> :			Arizona	12/6/92	Arizona	4/2/94
#10:	UNCA	12/21/22	Alabama	2/15/95	<b>Oral Robert</b>	s 3/27/21	#10:	Florida	2/18/06	Missouri	2/13/21	LSU	3/11/00
#11:	San Jose St	12/03/22	S. Alabama	11/29/89	Alabama St.	12/2/91	#11:	Missouri	12/5/95	Texas	2/1/79	Missouri	11/28/80
#12:	Charlotte	12/7/21	S. Carolina		St. Louis	12/26/97		Texas	2/6/82	LSU	(2-4)	Fresno St.	11/29/97
#13:	Missouri	01/04/23	S. Carolina	1/9/93	San Diego S	t. 12/3/81	#13:	Kentucky	1/14/14		(0-1)	Virginia	3/26/95
#14:	Old Dominion	11/13/23	Alabama	2/13/93	St. John's	3/20/93	#14:	Auburn	2/27/18		(0-3)	Michigan	12/10/24
#15:	Tenn State	11/27/00	Miss State	1/31/98	LSU	03/11/22	#15:	Miss State			(0-2)		(0-3)
#16:	Lipscomb	11/07/24	S. Alabama	12/30/91	Tennessee	3/6/98	#16:	Tennessee				Florida	3/10/06
#17:	SE Mo. State		Florida	2/6/93	Gonzaga	3/24/22	#17:	Ole Miss	2/5/10	Kentucky		San Diego S	st 11/23/22
#18:	Troy	11/13/24	Florida	2/22/22	VCU	11/18/07	#18:	Vanderbilt		Ole Miss	1/31/10	Vanderbilt	3/14/08
#19:	UMES	11/25/07	Wake Forest		N. Mexico St	. 11/21/98	#19:	Auburn	3/5/00	LSU	2/2/19	Alabama	3/21/91
#20:	Little Rock	11/18/24	LSU	1/2/99	Stanford	11/22/23	#20:	Missouri	1/05/23	Alabama		Marquette	3/16/96
#21:	North Texas	12/05/00		(0-1)	Wofford	3/19/15	#21:	Texas A&M	2/17/18	S. Carolina	2/15/17	<b>Texas Tech</b>	3/21/21
#22:	Providence	1/23/99	Memphis	1/10/98	Miss State	3/6/99	#22	Kentucky	2/23/11		(0-1)		
#23:	Tennessee	2/19/22	Missouri	2/15/22	-	(0-1)							
#24:	Florida	2/16/21	Ole Miss	2/14/15	-		#24:	UAB	1/2/00		(0-1*)	Indiana *	3/21/08
#25:	lona	11/30/14	•	(0-1)		(0-1)	#25	Vanderbilt	1/31/12		(0-0)	Syracuse	3/19/95

# VERSUS 2024-25 OPPONENTS

## NON-CONFERENCE

School	Gms	Series Record	Strk	Н	Α	N	Last Meeting
Baylor	146	Arkansas Leads, 96-50	L4	53-11	37-33	6-6	N - L, 72-67 (11/09/24) @ Dallas
Central Arkansas	9	Arkansas Leads, 9-0	W9	5-0	3-0	1-0	N - W, 8-57 (12/14/24) @ NLR
Illinois	7	Arkansas Trails, 1-6	L1		0-1	1-5	N - L, 90-77 (11/28/24) @ KC
Little Rock	2	Arkansas Leads, 2-0	W2	2-0			H - W, 79-67 (11/22/24)
Lipscomb	5	Arkansas Leads, 4-0	W4	3-0		1-0	H - W, 76-60 (11/06/24)
UMES	2	Arkansas Leads, 2-0	W2	2-0			H - W, 109-35 (01/02/24)
Miami	2	Series Tied, 1-1	W1		1-0	0-1	A - W, 76-73 (12/03/24)
Michigan	8	Series Tied, 4-4	W1	2-0	0-2	2-2	N - W, 89-87 (12/10/24) @ NYC
North Carolina A&T	4	Arkansas Leads, 4-0	W4	3-0		1-0	H - W, 95-67 (12/21/24)
Oakland	3	Arkansas Leads, 3-0	W3	3-0			H - W, 92-62 (12/30/24)
Pacific	1	Arkansas Leads, 2-0	W1	1-0			H - W, 91-72 (11/18/24)
UTSA	7	Arkansas Leads, 7-0	W7	4-0	1-0	2-0	H - W, 75-60 (12/07/24)
Troy	7	Arkansas Leads, 6-1	W5	4-1		2-0	H - W, 65-49 (11/13/24)

## SOUTHEASTERN CONFERENCE

School	Gms	Series Record	Strk	Н	A	Ν	Last Meeting
Alabama • SEC Only	<b>68</b> 58	Arkansas Leads, 36-32 Series Tied, 29-29	L3	<b>20-7</b> 20-7	<b>8-23</b> 8-21	<b>8-2</b> 1-1	A - L, 86-83 (02/25/23)
Auburn • SEC Only	60 59	Arkansas Leads, 38-22 Arkansas Leads, 38-21	L1	<b>23-6</b> 23-6	<b>13-15</b> <i>13-15</i>	<b>2-1</b> 2-0	H - L, 83-51 (01/06/24)
Florida	42	Arkansas Trails, 15-27	L1	10-7	3-15	2-5	A - L, 90-68 (01/13/24)
• SEC Only	SAME						
Georgia • SEC Only	44 SAME	Arkansas Leads, 27-17	W1	14-3	6-11	6-3	H - W, 78-75 (02/10/24)
Kentucky • SEC Only	<b>50</b> 45	Arkansas Trails, 14-36 Arkansas Trails, 14-31	L3	<b>8-10</b> <i>8-10</i>	<b>5-16</b> 5-14	1-10 1-8	A - L, 111-102 (03/02/24)
LSU • SEC Only	<b>79</b> 70	Arkansas Leads, 43-36 Arkansas Leads, 39-31	W1	<b>24-8</b> 23-8	<b>13-21</b> 1220		H - L, 94-834 (03/06/24)
Ole Miss • SEC Only	<b>87</b> 58	Arkansas Leads, 52-35 Arkansas Leads. 30-29	L2			<b>24-2</b> 1-0	H - L, 66-73 (01/09/25)
Mississippi State • SEC Only	<b>69</b> 60	Arkansas Leads, 35-34 Series Tied, 30-30	L2	<b>23-9</b> 22-8	<b>7-24</b> 6-22	<b>5-1</b> 2-0	A - L, 77-67 (02/18/24)
Missouri • SEC Only	<b>62</b> 25	Arkansas Leads, 35-27 Arkansas Leads, 16-9	W2	19-10 9-2	1 <b>3-17</b> 5-7	<b>2-0</b> 1-0	A - W, 91-84 (01/31/24)
Oklahoma • SEC Only	31	Arkansas Leads, 17-14	L1	8-4 -	3-8 -	6-2 -	N - L, 79-70 (12/09/23)
South Carolina • SEC Only	<b>39</b> SAME	Arkansas Leads, 23-16	L1	12-6	8-8	3-2	H - L, 77-64 (01/20/24)
Tennessee • SEC Only	<b>49</b> 45	Arkansas Trails, 22-27 Arkansas Trails, 19-26	L4	<b>12-5</b> <i>12-5</i>	<b>4-17</b> 4-17	<b>6-5</b> <i>3-4</i>	A - L, 75-52 (01/014/25)
Texas • SEC Only	169	Arkansas Leads, 87-68	L1	46-22	27-42	14-4 -	N - L, 73-71 OT (11/09/18)
Texas A&M • SEC Only	169 23	Arkansas Leads, 108-61 Arkansas Leads 13-10	W2	<b>62-15</b> 10-1	<b>39-40</b> <i>3-</i> 7	<b>7-6</b> 0-2	A - W, 78-71 (02/20/24)
Vanderbilt • SEC Only	<b>44</b> 42	Arkansas Leads, 29-15 Arkansas Leads 28-14	L3	<b>16-5</b> <i>15-5</i>	<b>8-9</b> 8-8	<b>5-1</b> 5-1	H - L, 85-82 (02/27/24)

## AT THE SEC TOURNEY

Overall:		
1st Rd:		4-10
2nd Rd:		2-2
Quarterfi	nal:	
RECORD	BY	OPPONENT
Opponent	Record	Last Meeting
Alabama	1-1	1995, W, 69-58 (Semis)
Auburn	2-0	2023, W, 76-73 (2nd)
Florida	2-5	2019, L, 66-50 (2nd)
Georgia	6-3	2015, W, 60-49 (Semis)
Kentucky	1-9	2017, L, 82-65 (Final)
LSU	3-3	2022, W, 79-67 (Semis)
Ole Miss	1-0	2017, W, 73-72 (Quart)
Mississippi State	2-0	2007, W, 81-72 (Semis)
Missouri	1-0	2021, W, 70-64 (Quart)
Oklahoma		
South Carolina	3-2	2018, W, 69-64 (2nd)
Tennessee	3-4	2018, L, 84-66 (Semis)
Texas		
Texas A&M	0-2	2023, L, 67-61 (Quart)
Vanderbilt	5-1	2020, W, 86-73 (1st)

Michigan

1-0

1994, W. 76-68 (Elite 8)

Wvomina



6	MAR	П.	ЮĘ
È-	<b>MA</b>	ŪΝ	ESS

s Leads, 29-15 s Leads 28-14	L		5-5	8-9 8-8	5-1 5-1	H - L, 85	·82 (C	2/2(/24)	
01	veral 1st I 2nd Swe Elite Fina Cha	I: Rd: eet 16: . e 8: al Four mpion egional	ship	al Con	isola	TOURN otions:		19-8 12-10 8-6 6-5 2-4 1-1	
Opponent R	ecord I	.ast Meeti	ing		Opp	onent	Record	Last Meeting	
Alabama Arizona Arizona State Baylor Bucknell Butter Cal St-Fullerton Cincinnati Colgate Connecticut Dayton Duke Georgetown Georgia State Gonzaga	1-0       1         1-0       1         0-1       2         0-1       2         0-1       2         1-0       1         0-1       2         1-0       1         1-0       1         1-0       1         1-0       1         1-1       2         1-1       2         1-1       2         1-1       2         1-1       2         1-1       2         1-1       2         1-0       1         1-0       2	991, W, 93 994, W, 91 991, W, 97 2006, L, 59 2018, L, 79 979, W, 61 958, L, 97 2021, W, 88 2023, L, 88 990, W, 88 2022, L, 78 2001, L, 63 991, W, 11 2022, W, 74	-70 (S) -70 (2) -90 (2) -72 (Eli -72 (Eli -75 (1) -62 (15) -62 (15) -62 (7) -63 (2) -63 (2) -64 (2) -64 (1) -64 (1) -64 (1) -65 (1) -66 (1) -67 (1) -67 (1) -68 (2) -68 (2) -68 (2) -69 (2)	inal 4) nd) te 8) st) t) ite 8) nal 4 con) st) weet 16) (nd) lite 8) t) t) weet 16) weet 16)	Muii Net Noi Noi NcC Okl Ore Ore Per Prii Pur St. Set	rray State rraska w Mexico State re Dame th Carolina . A&T ahoma State I Roberts gon gon State gon State in State niceton due John's on Hall	1-0 1-0 1-0 2-4 1-0 0-2 1-0 1-0 1-0 1-0 1-0 1-0 1-1 1-1	1992, W, 80-6 1998, W, 74-6 2022, W, 53-4 1979, W, 71-6 2017, L, 72-6 1994, W, 94-7 1994, W, 94-7 1995, L, 65-4 2021, W, 72-7 1945, W, 79-7 1949, L, 56-3 1996, W, 86-8 1990, W, 68-6 1983, W, 78-6 1983, W, 78-7 2017, W, 77-7	0 (1st) 5 (1st) 8 (2nd) 9 (Final 4) 9 (1st) 9 (1st) 5 (Elite 8) 8 (Elite 8) 8 (Elite 8) 0 (1st) 4 (1st) 8 (2nd) 4 (2nd) (1st)
Illinois Indiana Indiana State Iowa Kansas Kansas State Kentucky LSU Louisville Loyola-Marymount Marquette	1-0       2         1-0       2         0-1       1         1-1       1         1-1       2         0-2       1         0-1       1         0-1       1         0-1       1         0-1       1         1-0       1         1-0       1	993, W, 94 2023, W, 72 2008, W, 8 979, L, 73 999, L, 82 2023, W, 72 982, L, 65 979, L, 64 981, L, 75 989, L, 93 989, W, 12 996, W, 65	3-74 (1: 6-72 (1 -71 (Eli -72 (2r 2-71 (2) -64 (2r -56 (Sw -74 (2r 0-101 ( 5-56 (2)	st) st) te 8) nd) nd) nal 4) veet 16) id) 1st) nd)	Syr Tex Tex Tul: UCI UCI UCI UCI UCI UCI UCI UCI VIII ViII	acuse acuse as Southern as Tech Sa A h mont anova ginia	1-0 0-1 1-0 1-0 1-0 1-0 1-1 0-1 1-1 0-1	1999, W, 94-8 2007, L, 77-6 1995, W, 96-9 1990, W, 88-8 1995, W, 79-7 2021, W, 68-6 1994, W, 103-1 1995, L, 89-78 1998, L, 69-6 2022, W, 75-7 1988, L, 82-74 1998, L, 82-74	D (1st) 4 OT (2nd) 5 (Elite 8) 8 (1st) 6 (2nd) 34 (Sweet 6 (2nd) 34 (Sweet 8 (Final) 5 (2nd) 1 (1st) 4 (1st) 1 (Elite 8)
Memphis Mercer Miami (Fla.)	1-1 1 1-0 1 0-1 2	996, L, 79 995, W, 96 981, W, 73 2000, L, 75	-91 OT -67 (1s 5-71 (1s	(Sweet 16) t) t)	Was Wel Wot	ke Forest shington State ber State iford	0-1 0-1 2-0 1-0 2-0	1977, L, 86-80 1941. L, 64-53 1980, W, 74-6 2015, W, 56-5	(Final 4) 3 (2nd) 3 (2nd*)



#### **Draft Picks** Selections **PROHOGS AROUND THE WORLD**

All-NBA

**First Round** 

Adrio Bailey Jaylen Barford Patrick Beverley Coty Clarke Jeremiah Davenport Tamis PN'(Serbia) Jabril Durham El Ellis Courtney Fortson Chris Lykes Daryl Macon Dusty Hannahs Delvon Johnson Kamani Johnson Joe Johnson Jalen Graham Rashad Madden Kevon Menifield JD Notae Janerro Pargo Michael Qualls Justin Smith Jalen Tate Charles Thomas Dustin Thomas Au'Diese Toney Sonny Weems Shenzhen Leopards (China)

. L, 65-4 (Sweet 16) , W, 72-70 (Sweet 16)

2-0 1949. W. 61-48 (Rea con)

W 103-84 (Sweet 16

NH Ostrava (Czech Republic) Reggio Emilia (Italy) Hapoel Shlomo (Israel) Shimane Susanoo Magic (Japan) AMW Arka Gdynia (Poland) Iowa Wolves (G League) Denain ASC Voltaire (France) Sigortam (Turkey) Maccabi Playtika Tel-Aviv (Israel) (Israel) Arkadia Traiskirchen (Australia) Memphis Hustle Triplets (USA BIG3) Bora (Kosovo) Doxa Lefkadas (Greece) Texas Legends (G League) Sportinvest Trapani (Italy) Triplets (USA BIG3) Borneo (Indonesia) Hapoel Bank Yahav (Israel) Castello (Spain) Regatas (Argentina) Haremspor (Turkey) Kolossos HH (Greece)



NBA

Champions



#### **ON-COURT SUCCESS**

A "players-first" coach whose biggest goal is helping people reach their dreams, John Calipari, a Naismith Memorial Basketball Hall of Famer, has guided six teams to the Final Four, led one to a national championship and helped 58 players earn selection in the NBA Draft during his 32-year college coaching career

Calipari took UMass to the Final Four in 1996, guided Memphis to the National Championship game in 2008 and led Kentucky to four Final Fours - including the 2012 National Championship, to become only the second coach in NCAA history to lead three different schools to the Final Four. He has racked up more than 850 on-court victories, 23 NCAA Tournament appearances, six Final Fours and numerous National Coach of the Year honors

At every collegiate stop, Calipari's career has been successful throughout, but his 10-year stretch at Kentucky (2009-19) was among the best decades in NCAA history, reaching four Final Fours (with a 2012 championship and 2014 national runner-up), seven Elite 8 berths and nine trips to the Sweet 16.

The 2015 campaign was highlighted by Coach Cal directing the first ever college basketball team to own a 38-0 record (before falling in the Final Four) and became one of just three coaches to make four Final Fours in a five-year span. At the end of that 2015 season, Calipari became the 96th coach to join the Naismith Memorial Basketball Hall of Fame.

Coach Cal bas led three teams to an NCAA-record 38 wins on the court in a season (once at Memphis and twice at Kentucky) led the NCAA in wins six times (at least once at UMass, Memphis and Kentucky) and tallied 29, 20-win seasons (including 11 30-win campaigns). With his sustained success, Coach Cal received the John R. Wooden Award Legends of Coaching honor in 2024.

While building a program out of obscurity at UMass and returning Memphis and Kentucky to national contenders, he has totaled the second-most wins in NCAA history in the first 20 years of a college coaching career.

#### PLAYER SUCCESS

Quite honestly, though, Calipari's on-court success overshadows a much more significant picture.

In his goal to lead a players-first program, he has helped 61 young men realize their dreams by earning NBA Draft selections. He has had four No. 1 overall picks, which are more than any other coach, and a total of 43 first-round picks. In 2010, he had a record five first-round draft picks. Two years later, six of his players heard their names called at the 2012 draft, the most in the two-round draft era. Them in 2015, Cal would have six picks again, including a record-tying four lottery selections.

Calipari's players have entered the league NBA-ready. His players have garnered 39 All-Star selections, including a record-breaking seven in 2024, with Anthony Davis winning the game's MVP honor in 2017. Derrick Rose was named NBA MVP in 2011. Nine of his players have been tabbed All-NBA (16 times), three have been named NBA Rookie of the Year and 18 players have made the NBA All-Rookie teams. He is the only coach in history to have a player win each of the NBA's major honors: MVP, Rookie of the Year, Most Improved Player, Sixth Man of the Year and Clutch Player of the Year

While producing top-noth talent, Calipari has stressed academics at each of his stops. At UMass, nearly 80% of his players graduated. Seventeen of his last 20 seniors at Memphis earned their bachelor's degrees. All 33 players at UK who were eligible to graduate by the end of their senior years walked away with a diploma in hand, including five players who earned their degree in just three years. Calipari's teams routinely have posted a combined team grade-point average of 3.0 or better.

#### COMMUNITY SUCCESS

Calipari has raised millions of dollars to help the lives of those in need. He has had a particular passion to assist those impacted by natural disasters. For instance, in 2010, he used a telethon to raise more than \$1 million for victims of the devastating earthquake in Haiti. He followed that up with telethons in 2012, raising \$1 million for victims of Superstorm Sandy, in 2017 for victims of Hurricane Harvey, played a leading role in the "Kentucky United" efforts that generated more than \$5 million for victims of devastating tornadoes in Western Kentucky in 2021, and raised nearly \$4 million with the Kentucky Flood Relief Telethon and open practice at Rupp Arena in 2022.

Calipari launched his THE CALIPARI FOUNDATION in 2012 and has worked with several key partners to donate more than \$1.5 million, a figure that does not include matching funds that have been contributed from individuals and corporations. In 2013, Calipari initiated hosting an annual alumni weekend around his basketball fantasy experience with the intent to raise money for charity. After generating \$350,000 for selected organizations and charities during the inaugural game, the weekend has generated millions of dollars for charity since its inception.

In 2019, when federal workers were without pay due to a government shutdown, he, his wife and his foundation assisted workers with financial help and grocery gift cards. He and his wife, Ellen, teamed up with Fayette County Public Schools to help families in need during the COVID-19 pandemic.

Additional efforts include spearheading the creation of the JOHN MCLENDON MINORITY LEADERSHIP INITIATIVE, a nationwide coach-driven initiative to provide minorities a jump-start to their careers through practical experiences, opportunities to build their network and instilling the values of John McLendon: integrity, education, leadership and mentorship. Participants in the initiative will be known as MITE Future Leaders

He was awarded the Jefferson Award for Outstanding Public Service in Sports by Multiplying Good in 2022. For more than 50 years, Multiplying Good has honored those who put others first. Those receiving the Jefferson Award are empowered to do more, while their stories of ex traordinary public service inspire others to action. It is an award that underscores impact. He earned the Race Amity Medal of Honor in 2023. **OTHER SUCCESS** 

In 2017, Coach Cal was named the head coach of the 2017 USA Basketball Men's U19 World Cup Team, which finished third at the 2017 FIBA U19 World Cup in Cairo. Also, he won gold as head coach of the 2012Dominican Republic team at the Centrobasket Championship.

Author of five books, including the New York Times Best Seller "Players First: Coaching from the Inside Out," Calipari is a master of communication and maximizing talent. He lives by the motto that "it's never a matter of how far you have fallen, but instead it's about how high you bounce back."

#### CALIPARI COMPOSITE COACHING RECORD Conf

Overall

COLLEGIATE		32 Years	866-266	406-131
UMass	1988-96	8 years	193-71	91-41
Memphis	2000-09	9 years	252-69	117-25
Kentucky	2009-24	15 years	410-122	196-65
ARKANSAS	2024-pres.	1st year	11-4	
PROFESSIONAL		3 Years	72-112	
New Jersey	1996-99	3 years	72-112	
INTERNATIONAL		3 Years	20-8	
Dominican Republic	2011-12	2 years	15-7	
USA U-19	2017	1 year	5-1	

Hometown: Moon Township, Pa. (Moon Area HS, 1978) Collegiate Career: UNC Wilmington (1978-80); Clarion (1980-82) Alma Mater: Clarion State, 1982 (Business Marketing) Family: Wife: Ellen. Children: Erin, Megan, Brad

#### **COACHING CAREER**

- Kansas (Associate Assistant Coach) 1982-85
- 1985-88 Pittsburgh (Assistant Coach)
- 1988-96 UMass (Head Coach)
- New Jersey Nets (Head Coach & Exec. VP of BB Ops) 1996-99
- 1999-00 Philadelphia 76ers (Assistant Coach)
- 2000-09 Memphis (Head Coach)
- 2000-24 Kentucky (Head Coach) 2024-pres. Arkansas (Head Coach)

#### **COACHING AWARDS**

- 2024 John R. Wooden Award "Legends of Coaching" honor President of the NABC Board of Directors (2024-25)
- 2023 Race Amity Medal of Honor
- 2022 Jefferson Award for Outstanding Public Service in Sports
- 2022 Conference USA Hall of Fame
- 2021 NABC Guardians of the Game Pillar Award Inclusion NABC District 20 Coach of the Year USBWA District IV Coach of the Year
- 2020 SEC Coach of the Year (Coaches)
- 2019 The Sporting News Coach of the Decade
- 2018 Naismith Hall of Fame 'Service Above Self' Honoree NABC Metropolitan Award
- 2015 Naismith Memorial Basketball Hall of Fame Inductee AP National Coach of the Year Naismith National Coach of the Year NABC National Coach of the Year The Sporting News National Coach of the Year Adolph Rupp National Coach of the Year SEC Coach of the Year (AP/Coaches) USBWA District IV Coach of the Year
- 2012 Nell & John Wooden Coach of the Year Leadership Award Naismith National Coach of the Year Finalist SEC Coach of the Year (AP/Coaches)
- 2010 Adolph Rupp National Coach of the Year Naismith National Coach of the Year Finalist SEC Coach of the Year (AP) Sporting News SEC Coach of the Year Yahoo! Sports SEC Coach of the Year USBWA District IV Coach of the Year
- 2009 NABC National Co-Coach of the Year Sports Illustrated National Coach of the Year Phelan National Coach of the Year Iba National Coach of the Year Finalist C-USA Coach of the Year
- 2008 Naismith National Coach of the Year C-USA Coach of the Year Iba National Coach of the Year Finalist Phelan National Coach of the Year Finalist
- 2007 Phelan National Coach of the Year Finalist USBWA District IV Coach of the Year Basketball Times South Region Coach of the Year
- 2006 C-USA Coach of the Year 2004 NABC District 7 Coach of the Year
- 1996 Naismith National Coach of the Year NABC National Coach of the Year The Sporting News National Coach of the Year Atlantic 10 Coach of the Year 1995 Naismith National Coach of the Year Finalist
- 1994 Naismith National Coach of the Year Finalist Atlantic 10 Coach of the Year
- 1993 USBWA District I Coach of the Year Atlantic 10 Coach of the Year
- 1992 Eastern Basketball Coach of the Year



# **CALIPARI BY YEAR**

		- CONFEREI			Final Rank
Year	School	Reg Season		Postseason	AP/Coach
1988-89	UMass	8th			
1989-90	UMass	6th	Won	NIT 1st Rd	
1990-91	UMass	T-3rd		NIT Final Four (4th)	(
1991-92	UMass	1st	Won	NCAA SWEET 16	17 / 21
1992-93	UMass	1st	Won	NCAA Rd of 32	14 / 22
1993-94	UMass	1st	Won	NCAA Rd of 32	8 / 15
1994-95	UMass	1st	Won	NCAA ELITE 8	7/7
1995-96	UMass	1st	Won	NCAA FINAL FOUR	₹ 1/1
2000-01	Memphis	2nd (National	)	NIT Final Four (3rd)	
2001-02	Memphis	1st (National	)	NIT Champion	
2002-03	Memphis	1st (National	)	NCAA Rd of 64	19 /
2003-04	Memphis	T-1st		NCAA Rd of 32	24 /
2004-05	Memphis	T-6th		NIT Final Four	
2005-06	Memphis	1st	Won	NCAA ELITE 8	4/6
2006-07	Memphis	1st	Won	NCAA ELITE 8	5/7
2007-08	Memphis	1st	Won	NCAA RUNNER-UP	
2008-09	Memphis	1st	Won	NCAA SWEET 16	3/9
2009-10	Kentucky	1st (East)	Won	NCAA ELITE 8	2/5
2010-11	Kentucky	2nd (East)	Won	NCAA FINAL FOUR	₹ 11/3
2011-12	Kentucky	1st		NCAA CHAMPION	1/1
2012-13	Kentucky	T-2nd		NIT First Rd	
2013-14	Kentucky	T-2nd		NCAA RUNNER-UP	
2014-15	Kentucky	1st	Won	NCAA FINAL FOUR	
2015-16	Kentucky	T-1st	Won	NCAA Rd of 32	10 / 16
2016-17	Kentucky	1st	Won	NCAA ELITE 8	6/5
2017-18	Kentucky	T-4th	Won	NCAA SWEET 16	18 / 17
2018-19	Kentucky	T-2nd		NCAA ELITE 8	7/7
2019-20	Kentucky		& NCAA	Postseason Canceled	• 8/7
2020-21	Kentucky	8th			
2021-22	Kentucky	T-2nd		NCAA Rd of 64	7 / 16
2022-23	Kentucky	3rd		NCAA Rd of 32	RV / RV
2023-24	Kentucky	T-2nd		NCAA Rd of 64	20 / 19
2024-25	Arkansas	-		-	

2024-25 Arkansas

- 1 NCAA National Championship
- 1 NIT Championship (4 total NIT Final Fours)
- 3 NCAA National Title Games
- 6 Final Fours • 12 NCAA Elite 8's
- 15 NCAA Sweet 16's
- 15 Conference Tournaments Titles Won
- 18 Regular Season Conference Titles Won or Shared
- 23 NCAA Tournament Berths
- 29 Combined NCAA and NIT Berths

- 72.2 winning percentage (57-22) in NCAA Tourney
  78.4 winning percentage (58-16) in Conference Tourneys
  130 Total Postseason Wins (130-42 75.6%) ^ Including Conference Tourneys, NIT and NCAA

	-		,					
CAREER	33 YRS	OVERALL 866-266		A 216-132		CONF. 406-133	H 232-36	A 174-97
• UMASS	8 YRS	193-71				91-41		
• UM	9 YRS	252-69	153-19	69-28	30-22	117-25	63-8	54-17
• UK	15 YRS	410-122	234-25	92-61		198-65		83-49
- ARK	1 YR	11-4	8-1	- 14	2-2	0-2	0-1	0-1

	All	-Time On-Cou	rt NCAA D	)-l Wir	IS ONLY
	1.	Mike Krzyzews	ki		1,202
	2.	Jim Boeheim			1,116
	3.	Roy Williams			903
	4.	Bob Knight			902
	5.				879
		Jim Calhoun			877
	7.				876
	8.				867
		JOHN CALIP	ARI (activ	e)	866
	10.				863
	11.				833
		Rick Barnes (a			820
1	13.	Bill Self (activ	e)		817
-	14.	Eddie Sutton			806
111					
ice i	AC	TIVE BEST ON	-CORT W	INNIN	IG PCT
		CAA Division I (min			
1	17	<b>GAA DIVISION I</b> (IIIII Mark Few	728-147	וע נווווא מיני	
		JOHN CALIPARI			
		Bill Self			
i i i i		Rick Pitlno	817-251		
- 3			867-309		
Be			676-265		
ten		Randy Bennett Thad Matta			24th yr
			478-196		20th yr
	0.	Tom Izzo	719-297	.100	30th ýr

All-Time On-Court NCAA D-1 Wins ONLY	All-Time Calipa	ri	Draf	t Picks
1.Mike Krzyzewski1,2022.Jim Boeheim1,116	61 PLAYERS (43 1st	Rd	• 18 2nd	
3. Roy Williams 903	\$ - 29 NBA L	ottery	Picks	
4. Bob Knight 902 5. Dean Smith 879	Player (School)		Year	Rd (Overall)
6. Jim Calhoun 877	Lou Roe (UMass)	•	1995	Second (30)
7. Adolph Rupp 876 8. Rick Pitino (active) 867	Marcus Camby (UMASS)	\$	1996	First (2)
9. JOHN CALIPARI (active) 866	UMASS     Deiven Weeper (MEM)			1 1st Rd • 1 2nd Rd
10. Bob Huggins86311. Cliff Ellis833	Dajuan Wagner (MEM)	\$	2002	First (6)
12. Rick Barnes (active) 820	Antonio Burks (MEM)		2004	Second (36)
13. Bill Self (active) 817	Rodney Carney (MEM)		2006	First (16)
14. Eddie Sutton 806	Shawne Williams (MEM)	•	2006	First (17
ACTIVE BEST ON-CORT WINNING PCT.	DERRICK ROSE (MEM)	Ş	2008	FIRST (1)
NCAA Division I (min. 10 yrs coaching DI teams)	Joey Dorsey (MEM)		2008	Second (33)
1. Mark Few 728-147 .832 26th yr	Chris Douglas-Roberts (MEM)	•	2008	Second (40)
<b>2. JOHN CALIPARI 866-266 .765 33rd yr</b> 3. Bill Self 817-251 .765 32nd yr	Tyreke Evans (MEM)	\$		First (4)
4. Rick Pitlno 867-309 .737 37th yr	Robert Dozier (MEM)  MEMPHIS	0.00	2009 ayers	Second (60) 5 1st Rd • 4 2nd Rd
5. Bruce Pearl 676-265 .718 30th yr 6. Randy Bennett 547-219 .714 24th yr	JOHN WALL (UK)	\$		FIRST (1)
7. Thad Matta 478-196 .709 20th yr	DeMarcus Cousins (UK)	\$	2010	First (5)
8. Tom Izzo 719-297 .708 30th yr	Patrick Patterson (UK)	ŝ	2010	First (14)
9. Chris Beard 270-112 .707 13th yr 10. Grant McCasland 245-103 .704 11th yr	Eric Bledsoe (UK)	Ŷ	2010	First (18)
	Daniel Orton (UK)		2010	First (29)
	Enes Kanter (UK)	\$	2010	First (3)
DID YOU KNOW	Brandon Knight (UK)	Ş	2011	First (8)
Calipari Record in Conference Games:	Josh Harrellson (UK)	Ŷ	2011	Second (45)
Calipari's April Record:	DeAndre Liggins (UK)		2011	Second (53)
Calipari's NCAA Tournament Record:57-22 (.731) Record in Conference Tournaments:	ANTHONY DAVIS (UK)	\$	2012	FIRST (1)
Calipari's players have earned:	Michael Kidd-Gilchrist (UK)	Ś	2012	First (2)
^ 4 National Players of the Year (3 UK, 1 UMass)	Terrence Jones (UK)	Ŷ	2012	First (18)
^ 2 National Freshmen of the Year (1 UK, 1 MEM)	Marguis Teague (UK)		2012	First (29)
<ul> <li>12 Conference Players of the Year (6 UK, 3 MEM, 3 UMass)</li> <li>20 Conference Frosh/Newcomers of the Year (12 UK, 6 MEM, 2 UMass)</li> </ul>	Doron Lamb (UK)		2012	Second (42)
^ 25 All-American Honors (14 UK, 8 MEM, 3 UMass)	Darius Miller (UK)		2012	Second (46
^ 80 All-Conference Selections (36 UK, 22 MEM, 22 UMass)	Nerlens Noel (UK)	\$	2013	First (6)
<ul> <li>Calipari has won an NCAA, single-season record 38 games three times in his career Memphis in '08, UK in '12 and UK in 2015. Also, his 35</li> </ul>	Archie Goodwin (UK)	•		
			2013	First (29)
wins at UMass in '96 led the NCAA and are a UMass record.		Ś	2013 2014	First (29) First (7)
wins at UMass in '96 led the NCAA and are a UMass record. • Calipari's teams have led the NCAA in wins six times.	Julius Randle (UK)	\$	2013 2014 2014	First (29) First (7) First (17)
wins at UMass in '96 led the NCAA and are a UMass record. • Calipari's teams have led the NCAA in wins six times. ^ 38 - '08 (MEM) • '12 (UK) •'15 (UK)			2014	First (7)
wins at UMass in '96 led the NCAA and are a UMass record. Calipari's teams have led the NCAA in wins six times. ^ 38 – '08 (MEM) • '12 (UK) • '15 (UK) ^ 35 – '10 tied (UK) • '96 (UMass) ^ 33 – '06 tied (Memphis)	Julius Randle (UK) James Young (UK)		2014 2014	First (7) First (17)
<ul> <li>wins at UMass in '96 led the NCAA and are a UMass record.</li> <li>Calipari's teams have led the NCAA in wins six times.</li> <li>^ 38 - '08 (MEM) • '12 (UK) • '15 (UK)</li> <li>^ 35 - '10 tied (UK) • '96 (UMass)</li> <li>^ 33 - '06 tied (Memphis)</li> <li>Calipari is the winningest coach in NCAA Division I history for a five-</li> </ul>	Julius Randle (UK) James Young (UK) KARL-ANTHONY TOWNS (UK	)\$	2014 2014 <b>2015</b>	First (7) First (17) <b>FIRST (1)</b>
wins at UMass in '96 led the NCAA and are a UMass record. Calipari's teams have led the NCAA in wins six times. ^ 38 – '08 (MEM) • '12 (UK) • '15 (UK) ^ 35 – '10 tied (UK) • '96 (UMass) ^ 33 – '06 tied (Memphis)	Julius Randle (UK) James Young (UK) <b>KARL-ANTHONY TOWNS (UK</b> Willie Cauley-Stein (UK)	) <b>\$</b> \$	2014 2014 <b>2015</b> 2015	First (7) First (17) <b>FIRST (1)</b> First (6)
<ul> <li>wins at UMass in '96 led the NCAA and are a UMass record.</li> <li>Calipari's teams have led the NCAA in wins six times.</li> <li>^38 – '08 (MEM) • '12 (UK) • '15 (UK)</li> <li>^35 – '10 tied (UK) • '96 (UMass)</li> <li>^33 – '06 tied (Memphis)</li> <li>Calipari is the winningest coach in NCAA Division I history for a five-year span with 173 victories from 2008-12.</li> <li>Calipari is the first coach in NCAA Division I history to record five straight 30-win seasons.</li> </ul>	Julius Randle (UK) James Young (UK) <b>KARL-ANTHONY TOWNS (UK</b> Willie Cauley-Stein (UK) Trey Lyles (UK)	) <b>\$</b> \$ \$	2014 2014 <b>2015</b> 2015 2015	First (7) First (17) <b>FIRST (1)</b> First (6) First (12)
<ul> <li>wins at UMass in '96 led the NCAA and are a UMass record.</li> <li>Calipari's teams have led the NCAA in wins six times.</li> <li>* 38 – '08 (MEM) • '12 (UK) • '15 (UK)</li> <li>* 35 – '10 tied (UK) • '96 (UMass)</li> <li>* 33 – '06 tied (Memphis)</li> <li>Calipari is the winningest coach in NCAA Division I history for a five-year span with 173 victories from 2008-12.</li> <li>Calipari is the first coach in NCAA Division I history to record five straight 30-win seasons.</li> <li>Calipari is one of only two coaches (Rick Pitino) to lead three different</li> </ul>	Julius Randle (UK) James Young (UK) <b>KARL-ANTHONY TOWNS (UK</b> Willie Cauley-Stein (UK) Trey Lyles (UK) Devin Booker (UK)	) <b>\$</b> \$ \$	2014 2014 <b>2015</b> 2015 2015 2015	First (7) First (17) <b>FIRST (1)</b> First (6) First (12) First (13)
<ul> <li>wins at UMass in '96 led the NCAA and are a UMass record.</li> <li>Calipari's teams have led the NCAA in wins six times.</li> <li>^ 38 – '08 (MEM) • '12 (UK) • '15 (UK)</li> <li>^ 35 – '10 tied (UK) • '96 (UMass)</li> <li>^ 33 – '06 tied (Memphis)</li> <li>Calipari is the winningest coach in NCAA Division I history for a five-year span with 173 victories from 2008-12.</li> <li>Calipari is the first coach in NCAA Division I history to record five straight 30-win seasons.</li> <li>Calipari is one of only two coaches (Rick Pitino) to lead three different schools to a Final Four.</li> </ul>	Julius Randle (UK) James Young (UK) <b>KARL-ANTHONY TOWNS (UK</b> Willie Cauley-Stein (UK) Trey Lyles (UK) Devin Booker (UK) Andrew Harrison (UK)	) <b>\$</b> \$ \$	2014 2014 <b>2015</b> 2015 2015 2015 2015	First (7) First (17) <b>FIRST (1)</b> First (6) First (12) First (13) Second (44)
<ul> <li>wins at UMass in '96 led the NCAA and are a UMass record.</li> <li>Calipari's teams have led the NCAA in wins six times.</li> <li>^38 – '08 (MEM) • '12 (UK) • '15 (UK)</li> <li>^35 – '10 tied (UK) • '96 (UMass)</li> <li>^33 – '06 tied (Memphis)</li> <li>Calipari is the winningest coach in NCAA Division I history for a five-year span with 173 victories from 2008-12.</li> <li>Calipari is the first coach in NCAA Division I history to record five straight 30-win seasons.</li> <li>Calipari is one of only two coaches (Rick Pitino) to lead three different schools to a Final Four.</li> <li>Calipari is one of only three coaches (John Wooden, Mike Kzryzewski) to go to four Final Fours in a five-season span.</li> </ul>	Julius Randle (UK) James Young (UK) <b>KARL-ANTHONY TOWNS (UK</b> Willie Cauley-Stein (UK) Trey Lyles (UK) Devin Booker (UK) Andrew Harrison (UK) Dakari Johnson (UK)	) <b>\$</b> \$ \$ \$	2014 2015 2015 2015 2015 2015 2015 2015 2015	First (7) First (17) FIRST (1) First (6) First (12) First (13) Second (44) Second (48)
<ul> <li>wins at UMass in '96 led the NCAA and are a UMass record.</li> <li>Calipari's teams have led the NCAA in wins six times.</li> <li>^38 - '08 (MEM) · '12 (UK) · '15 (UK)</li> <li>^35 - '10 tied (UK) · '96 (UMass)</li> <li>^33 - '06 tied (Memphis)</li> <li>Calipari is the winningest coach in NCAA Division I history for a five-year span with 173 victories from 2008-12.</li> <li>Calipari is the first coach in NCAA Division I history to record five straight 30-win seasons.</li> <li>Calipari is one of only two coaches (Rick Pitino) to lead three different schools to a Final Four.</li> <li>Calipari is one of only three coaches (John Wooden, Mike Kzryzewski) to go to four Final Fours in a five-season span.</li> <li>Calipari has advanced to the Sweet 16 in 12 of the last 18 NCAA Tour-</li> </ul>	Julius Randle (UK) James Young (UK) <b>KARL-ANTHONY TOWNS (UK</b> Willie Cauley-Stein (UK) Trey Lyles (UK) Devin Booker (UK) Andrew Harrison (UK) Dakari Johnson (UK) Jamal Murray (UK)	) <b>\$</b> \$ \$ \$ \$	2014 2015 2015 2015 2015 2015 2015 2015 2015	First (7) First (17) FIRST (1) First (6) First (12) First (13) Second (44) Second (48) First (7)
<ul> <li>wins at UMass in '96 led the NCAA and are a UMass record.</li> <li>Calipari's teams have led the NCAA in wins six times.</li> <li>^38 - '08 (MEM) • '12 (UK) • '15 (UK)</li> <li>^35 - '10 tied (UK) • '96 (UMass)</li> <li>^33 - '06 tied (Memphis)</li> <li>Calipari is the winningest coach in NCAA Division I history for a five-year span with 173 victories from 2008-12.</li> <li>Calipari is the first coach in NCAA Division I history to record five straight 30-win seasons.</li> <li>Calipari is one of only two coaches (Rick Pitino) to lead three different schools to a Final Four.</li> <li>Calipari is one of only three coaches (John Wooden, Mike Kzryzewski) to go to four Final Fours in a five-season span.</li> <li>Calipari has advanced to the Sweet 16 in 12 of the last 18 NCAA Tournaments played and the Elite Eight 10 times.</li> </ul>	Julius Randle (UK) James Young (UK) <b>KARL-ANTHONY TOWNS (UK</b> Willie Cauley-Stein (UK) Trey Lyles (UK) Devin Booker (UK) Andrew Harrison (UK) Dakari Johnson (UK) Jamal Murray (UK) Skal Labissière (UK)	) \$ \$ \$ \$ \$	2014 2014 2015 2015 2015 2015 2015 2015 2016 2016	First (7) First (17) FIRST (1) First (6) First (12) First (13) Second (44) Second (48) First (7) First (28)
<ul> <li>wins at UMass in '96 led the NCAA and are a UMass record.</li> <li>Calipari's teams have led the NCAA in wins six times.</li> <li>^ 38 - '08 (MEM) • '12 (UK) • '15 (UK)</li> <li>^ 35 - '10 tied (UK) • '96 (UMass)</li> <li>^ 33 - '06 tied (Memphis)</li> <li>Calipari is the winningest coach in NCAA Division I history for a five-year span with 173 victories from 2008-12.</li> <li>Calipari is the first coach in NCAA Division I history to record five straight 30-win seasons.</li> <li>Calipari is one of only two coaches (Rick Pitino) to lead three different schools to a Final Four.</li> <li>Calipari is one of only three coaches (John Wooden, Mike Kzryzewski) to go to four Final Fours in a five-season span.</li> <li>Calipari has advanced to the Sweet 16 in 12 of the last 18 NCAA Tournaments played and the Elite Eight 10 times.</li> <li>Calipari has helped 61 players earn selection in the NBA Draft, including 43 first-round picks, and has had at least two players selected</li> </ul>	Julius Randle (UK) James Young (UK) <b>KARL-ANTHONY TOWNS (UK</b> Willie Cauley-Stein (UK) Trey Lyles (UK) Devin Booker (UK) Andrew Harrison (UK) Dakari Johnson (UK) Jamal Murray (UK) Skal Labissière (UK) Tyler Ulis (UK) De'Aaron Fox (UK) Malik Monk (UK)	) <b>\$</b> \$ \$ \$ \$ \$ \$ \$ \$ \$ \$ \$ \$ \$	2014 2015 2015 2015 2015 2015 2015 2016 2016 2016 2016 2017 2017	First (7) First (17) First (17) First (6) First (12) First (13) Second (44) Second (44) First (7) First (28) Second (34)
<ul> <li>wins at UMass in '96 led the NCAA and are a UMass record.</li> <li>Calipari's teams have led the NCAA in wins six times.</li> <li>^38 – '08 (MEM) · '12 (UK) · '15 (UK)</li> <li>^35 – '10 tied (UK) · '96 (UMass)</li> <li>^33 – '06 tied (Memphis)</li> <li>Calipari is the winningest coach in NCAA Division I history for a five-year span with 173 victories from 2008-12.</li> <li>Calipari is the first coach in NCAA Division I history to record five straight 30-win seasons.</li> <li>Calipari is one of only two coaches (Rick Pitino) to lead three different schools to a Final Four.</li> <li>Calipari has advanced to the Sweet 16 in 12 of the last 18 NCAA Tournaments played and the Elite Eight 10 times.</li> <li>Calipari has helped 61 players earn selection in the NBA Draft, including 43 first-round picks, and has had at least two players selected in 18 straight years (since 2007) with 11 times having three players</li> </ul>	Julius Randle (UK) James Young (UK) <b>KARL-ANTHONY TOWNS (UK</b> Willie Cauley-Stein (UK) Trey Lyles (UK) Devin Booker (UK) Andrew Harrison (UK) Dakari Johnson (UK) Jamal Murray (UK) Skal Labissière (UK) Tyler Ulis (UK) De'Aaron Fox (UK)	) \$ \$ \$ \$ \$	2014 2014 2015 2015 2015 2015 2015 2016 2016 2016 2016 2017	First (7) First (17) First (17) First (6) First (12) First (13) Second (44) Second (44) First (7) First (28) Second (34) First (5)
<ul> <li>wins at UMass in '96 led the NCAA and are a UMass record.</li> <li>Calipari's teams have led the NCAA in wins six times.</li> <li>^ 38 - '08 (MEM) • '12 (UK) • '15 (UK)</li> <li>^ 35 - '10 tied (UK) • '96 (UMass)</li> <li>^ 33 - '06 tied (Memphis)</li> <li>Calipari is the winningest coach in NCAA Division I history for a five-year span with 173 victories from 2008-12.</li> <li>Calipari is the first coach in NCAA Division I history to record five straight 30-win seasons.</li> <li>Calipari is one of only two coaches (Rick Pitino) to lead three different schools to a Final Four.</li> <li>Calipari is one of only three coaches (John Wooden, Mike Kzryzewski) to go to four Final Fours in a five-season span.</li> <li>Calipari has advanced to the Sweet 16 in 12 of the last 18 NCAA Tournaments played and the Elite Eight 10 times.</li> <li>Calipari has helped 61 players earn selection in the NBA Draft, including 43 first-round picks, and has had at least two players selected</li> </ul>	Julius Randle (UK) James Young (UK) <b>KARL-ANTHONY TOWNS (UK</b> Willie Cauley-Stein (UK) Trey Lyles (UK) Devin Booker (UK) Andrew Harrison (UK) Dakari Johnson (UK) Jamal Murray (UK) Skal Labissière (UK) Tyler Ulis (UK) De'Aaron Fox (UK) Malik Monk (UK)	) <b>\$</b> \$ \$ \$ \$ \$ \$ \$ \$ \$ \$ \$ \$ \$	2014 2015 2015 2015 2015 2015 2015 2016 2016 2016 2016 2017 2017	First (7) First (17) First (17) First (6) First (12) First (13) Second (44) Second (44) First (7) First (28) Second (34) First (5) First (11)
<ul> <li>wins at UMass in '96 led the NCAA and are a UMass record.</li> <li>Calipari's teams have led the NCAA in wins six times.</li> <li>^38 - '08 (MEM) • '12 (UK) • '15 (UK)</li> <li>^35 - '10 tied (UK) • '96 (UMass)</li> <li>^33 - '06 tied (Memphis)</li> <li>Calipari is the winningest coach in NCAA Division I history for a five-year span with 173 victories from 2008-12.</li> <li>Calipari is the first coach in NCAA Division I history to record five straight 30-win seasons.</li> <li>Calipari is one of only two coaches (Rick Pitino) to lead three different schools to a Final Four.</li> <li>Calipari is one of only three coaches (John Wooden, Mike Kzryzewski) to go to four Final Fours in a five-season span.</li> <li>Calipari has advanced to the Sweet 16 in 12 of the last 18 NCAA Tournaments played and the Elite Eight 10 times.</li> <li>Calipari has helped 61 players earn selection in the NBA Draft, including 43 first-round picks, and has had at least two players selected in 18 straight years (since 2007) with 11 times having three players drafted including five times with at least four.</li> <li>Calipari has seven players make the 2024 NBA All-Star game rosters. The next closest was Duke with two. Also, Calipari had a nation's best</li> </ul>	Julius Randle (UK) James Young (UK) <b>KARL-ANTHONY TOWNS (UK</b> Willie Cauley-Stein (UK) Trey Lyles (UK) Devin Booker (UK) Andrew Harrison (UK) Dakari Johnson (UK) Jamal Murray (UK) Skal Labissière (UK) Tyler Ulis (UK) De'Aaron Fox (UK) Malik Monk (UK) Bam Adebayo (UK) Kevin Knox (UK) Shai Gilgeous-Alexander (UK)	<b>S</b> <b>S</b> <b>S</b> <b>S</b> <b>S</b> <b>S</b> <b>S</b> <b>S</b> <b>S</b> <b>S</b>	2014 2015 2015 2015 2015 2015 2015 2015 2016 2016 2016 2016 2017 2017 2017 2018 2018	First (7) First (7) First (17) First (6) First (12) First (13) Second (44) Second (44) First (7) First (28) Second (34) First (5) First (11) First (9) First (11)
<ul> <li>wins at UMass in '96 led the NCAA and are a UMass record.</li> <li>Calipari's teams have led the NCAA in wins six times.</li> <li>^38 - '08 (MEM) · '12 (UK) · '15 (UK)</li> <li>^35 - '10 tied (UK) · '96 (UMass)</li> <li>^33 - '06 tied (Memphis)</li> <li>Calipari is the winningest coach in NCAA Division I history for a five-year span with 173 victories from 2008-12.</li> <li>Calipari is the first coach in NCAA Division I history to record five straight 30-win seasons.</li> <li>Calipari is one of only two coaches (Rick Pitino) to lead three different schools to a Final Four.</li> <li>Calipari has advanced to the Sweet 16 in 12 of the last 18 NCAA Tournaments played and the Elite Eight 10 times.</li> <li>Calipari has helped 61 players earn selection in the NBA Draft, including 43 first-round picks, and has had at least two players selected in 18 straight years (since 2007) with 11 times having three players drafted including five times with at least four.</li> <li>Calipari had seven players make the 2024 NBA All-Star game rosters. The next closest was Duke with two. Also, Calipari ha antion's best 22 players on 2024 NBA Playoff rosters (on 13 of the 22 teams).</li> </ul>	Julius Randle (UK) James Young (UK) <b>KARL-ANTHONY TOWNS (UK</b> Willie Cauley-Stein (UK) Trey Lyles (UK) Devin Booker (UK) Andrew Harrison (UK) Dakari Johnson (UK) Jamal Murray (UK) Skal Labissière (UK) Tyler Ulis (UK) De'Aaron Fox (UK) Malik Monk (UK) Bam Adebayo (UK) Kevin Knox (UK) Shai Gilgeous-Alexander (UK) Jarred Vanderbilt (UK)	<b>S</b> S S S S S S S S S S S	2014 2015 2015 2015 2015 2015 2015 2015 2016 2016 2016 2016 2017 2017 2017 2017 2018 2018 2018	First (7) First (17) First (17) First (6) First (12) First (13) Second (44) Second (44) First (7) First (28) Second (34) First (5) First (11) First (14) First (9)
<ul> <li>wins at UMass in '96 led the NCAA and are a UMass record.</li> <li>Calipari's teams have led the NCAA in wins six times.</li> <li>^38 - '08 (MEM) • '12 (UK) • '15 (UK)</li> <li>^35 - '10 tied (UK) • '96 (UMass)</li> <li>^33 - '06 tied (Memphis)</li> <li>Calipari is the winningest coach in NCAA Division I history for a five-year span with 173 victories from 2008-12.</li> <li>Calipari is the first coach in NCAA Division I history to record five straight 30-win seasons.</li> <li>Calipari is one of only two coaches (Rick Pitino) to lead three different schools to a Final Four.</li> <li>Calipari is one of only three coaches (John Wooden, Mike Kzryzewski) to go to four Final Fours in a five-season span.</li> <li>Calipari has advanced to the Sweet 16 in 12 of the last 18 NCAA Tournaments played and the Elite Eight 10 times.</li> <li>Calipari has helped 61 players earn selection in the NBA Draft, including 43 first-round picks, and has had at least two players selected in 18 straight years (since 2007) with 11 times having three players drafted including five times with at least four.</li> <li>Calipari has seven players make the 2024 NBA All-Star game rosters. The next closest was Duke with two. Also, Calipari had a nation's best</li> </ul>	Julius Randle (UK) James Young (UK) <b>KARL-ANTHONY TOWNS (UK</b> Willie Cauley-Stein (UK) Trey Lyles (UK) Devin Booker (UK) Andrew Harrison (UK) Dakari Johnson (UK) Jamal Murray (UK) Skal Labissière (UK) Tyler Ulis (UK) De'Aaron Fox (UK) Malik Monk (UK) Bam Adebayo (UK) Kevin Knox (UK) Shai Gilgeous-Alexander (UK) Jarred Vanderbilt (UK)	<b>S</b> S S S S S S S S S S S	2014 2015 2015 2015 2015 2015 2015 2015 2016 2016 2016 2016 2017 2017 2017 2018 2018	First (7) First (7) First (17) First (6) First (12) First (13) Second (44) Second (44) First (7) First (28) Second (34) First (5) First (11) First (9) First (11)
<ul> <li>wins at UMass in '96 led the NCAA and are a UMass record.</li> <li>Calipari's teams have led the NCAA in wins six times.</li> <li>^35 – '06 (MEM) · '12 (UK) · '15 (UK)</li> <li>^35 – '10 tied (UK) · '96 (UMass)</li> <li>^33 – '06 tied (Memphis)</li> <li>Calipari is the winningest coach in NCAA Division I history for a five-year span with 173 victories from 2008-12.</li> <li>Calipari is the first coach in NCAA Division I history to record five straight 30-win seasons.</li> <li>Calipari is one of only two coaches (Rick Pitino) to lead three different schools to a Final Four.</li> <li>Calipari is one of only three coaches (John Wooden, Mike Kzryzewski) to go to four Final Fours in a five-season span.</li> <li>Calipari has advanced to the Sweet 16 in 12 of the last 18 NCAA Tournaments played and the Elite Eight 10 times.</li> <li>Calipari has helped 61 players earn selection in the NBA Draft, including 43 first-round picks, and has had at least two players selected in 18 straight years (since 2007) with 11 times having three players drafted including five times with at least four.</li> <li>Calipari had seven players make the 2024 NBA All-Star game rosters. The next closest was Duke with two. Also, Calipari had a nation's best 22 players on 2024 NBA Playoff rosters (on 13 of the 22 teams).</li> <li>Calipari had seven players on the Olympic rosters in 2024, the most of any coach.</li> </ul>	Julius Randle (UK) James Young (UK) <b>KARL-ANTHONY TOWNS (UK</b> Willie Cauley-Stein (UK) Trey Lyles (UK) Devin Booker (UK) Andrew Harrison (UK) Dakari Johnson (UK) Jamal Murray (UK) Skal Labissière (UK) Tyler Ulis (UK) De'Aaron Fox (UK) Malik Monk (UK) Bam Adebayo (UK) Kevin Knox (UK) Shai Gilgeous-Alexander (UK) Jarred Vanderbilt (UK) Hamidou Diallo (UK) PJ Washington (UK)	<b>S</b> <b>S</b> <b>S</b> <b>S</b> <b>S</b> <b>S</b> <b>S</b> <b>S</b> <b>S</b> <b>S</b>	2014 2015 2015 2015 2015 2015 2015 2016 2016 2016 2016 2017 2017 2017 2017 2017 2018 2018 2018 2018 2018 2019	First (7) First (7) First (17) First (6) First (12) First (13) Second (44) Second (44) Second (48) First (7) First (28) Second (34) First (5) First (11) First (12) First (12)
<ul> <li>wins at UMass in '96 led the NCAA and are a UMass record.</li> <li>Calipari's teams have led the NCAA in wins six times.</li> <li>^38 - '08 (MEM) · '12 (UK) · '15 (UK)</li> <li>^35 - '10 tied (UK) · '96 (UMass)</li> <li>^33 - '06 tied (Memphis)</li> <li>Calipari is the winningest coach in NCAA Division I history for a five-year span with 173 victories from 2008-12.</li> <li>Calipari is the first coach in NCAA Division I history to record five straight 30-win seasons.</li> <li>Calipari is one of only two coaches (Rick Pitino) to lead three different schools to a Final Four.</li> <li>Calipari is one of only three coaches (John Wooden, Mike Kzryzewski) to go to four Final Four.</li> <li>Calipari has advanced to the Sweet 16 in 12 of the last 18 NCAA Tournaments played and the Elite Eight 10 times.</li> <li>Calipari has helped 61 players earn selection in the NBA Draft, including 43 first-round picks, and has had at least two players selected in 18 straight years (since 2007) with 11 times having three players drafted including five times with at least four.</li> <li>Calipari had seven players make the 2024 NBA All-Star game rosters. The next closest was Duke with two. Also, Calipari had a nation's best 22 players on 2024 NBA Playoff rosters (on 13 of the 22 teams).</li> <li>Calipari had seven players on the Olympic rosters in 2024, the most of any coach.</li> <li>VJSA: Bam Adebayo, Anthony Davis and Devin Booker</li> <li>CANADA: Shai Gilgeous-Alexander, Jamal Murray and Trey Lyles</li> </ul>	Julius Randle (UK) James Young (UK) <b>KARL-ANTHONY TOWNS (UK</b> Willie Cauley-Stein (UK) Trey Lyles (UK) Devin Booker (UK) Andrew Harrison (UK) Dakari Johnson (UK) Jamal Murray (UK) Skal Labissière (UK) Tyler Ulis (UK) De'Aaron Fox (UK) Malik Monk (UK) Bam Adebayo (UK) Kevin Knox (UK) Shai Gilgeous-Alexander (UK) Jarred Vanderbilt (UK) Hamidou Diallo (UK) PJ Washington (UK) Tyler Herro (UK)	<b>S</b> <b>S</b> <b>S</b> <b>S</b> <b>S</b> <b>S</b> <b>S</b> <b>S</b> <b>S</b> <b>S</b>	2014 2015 2015 2015 2015 2015 2015 2016 2016 2016 2016 2017 2017 2017 2017 2017 2018 2018 2018 2018 2018 2019 2019	First (7) First (7) First (17) First (6) First (12) First (13) Second (44) Second (44) Second (48) First (7) First (28) Second (34) First (5) First (11) First (12) First (12) First (13)
<ul> <li>wins at UMass in '96 led the NCAA and are a UMass record.</li> <li>Calipari's teams have led the NCAA in wins six times.</li> <li>^35 – '06 (MEM) · '12 (UK) · '15 (UK)</li> <li>^35 – '10 tied (UK) · '96 (UMass)</li> <li>^33 – '06 tied (Memphis)</li> <li>Calipari is the winningest coach in NCAA Division I history for a five-year span with 173 victories from 2008-12.</li> <li>Calipari is the first coach in NCAA Division I history to record five straight 30-win seasons.</li> <li>Calipari is one of only two coaches (Rick Pitino) to lead three different schools to a Final Four.</li> <li>Calipari is one of only three coaches (John Wooden, Mike Kzryzewski) to go to four Final Fours in a five-season span.</li> <li>Calipari has advanced to the Sweet 16 in 12 of the last 18 NCAA Tournaments played and the Elite Eight 10 times.</li> <li>Calipari has helped 61 players earn selection in the NBA Draft, including 43 first-round picks, and has had at least two players selected in 18 straight years (since 2007) with 11 times having three players drafted including five times with at least four.</li> <li>Calipari had seven players make the 2024 NBA All-Star game rosters. The next closest was Duke with two. Also, Calipari had a nation's best 22 players on 2024 NBA Playoff rosters (on 13 of the 22 teams).</li> <li>Calipari had seven players on the Olympic rosters in 2024, the most of any coach.</li> </ul>	Julius Randle (UK) James Young (UK) <b>KARL-ANTHONY TOWNS (UK</b> Willie Cauley-Stein (UK) Trey Lyles (UK) Devin Booker (UK) Andrew Harrison (UK) Dakari Johnson (UK) Jamal Murray (UK) Skal Labissière (UK) Tyler Ulis (UK) De'Aaron Fox (UK) Malik Monk (UK) Bam Adebayo (UK) Kevin Knox (UK) Shai Gilgeous-Alexander (UK) Jarred Vanderbilt (UK) Hamidou Diallo (UK) PJ Washington (UK) Tyler Herro (UK)	<b>S</b> <b>S</b> <b>S</b> <b>S</b> <b>S</b> <b>S</b> <b>S</b> <b>S</b> <b>S</b> <b>S</b>	2014 2015 2015 2015 2015 2015 2015 2015 2016 2016 2016 2016 2017 2017 2017 2017 2018 2018 2018 2018 2018 2019 2019 2019	First (7) First (7) First (17) First (6) First (12) First (13) Second (44) Second (44) Second (48) First (7) First (28) Second (34) First (5) First (11) First (12) First (12)
<ul> <li>wins at UMass in '96 led the NCAA and are a UMass record.</li> <li>Calipari's teams have led the NCAA in wins six times.</li> <li>^3B - '08 (MEM) · '12 (UK) · '15 (UK)</li> <li>^35 - '10 tied (UK) · '96 (UMass)</li> <li>^33 - '06 tied (Memphis)</li> <li>Calipari is the winningest coach in NCAA Division I history for a five-year span with 173 victories from 2008-12.</li> <li>Calipari is the first coach in NCAA Division I history to record five straight 30-win seasons.</li> <li>Calipari is one of only two coaches (Rick Pitino) to lead three different schools to a Final Four.</li> <li>Calipari is one of only three coaches (John Wooden, Mike Kzryzewski) to go to four Final Fours in a five-season span.</li> <li>Calipari has advanced to the Sweet 16 in 12 of the last 18 NCAA Tournaments played and the Elite Eight 10 times.</li> <li>Calipari has helped 61 players earn selection in the NBA Draft, including 43 first-round picks, and has had at least two players selected in 18 straight years (since 2007) with 11 times having three players drafted including five times with at least four.</li> <li>Calipari had seven players make the 2024 NBA All-Star game rosters. The next closest was Duke with two. Also, Calipari had a nation's best 22 players on 2024 NBA Playoff rosters (on 13 of the 22 teams).</li> <li>Calipari had seven players on the Olympic rosters in 2024, the most of any coach.</li> <li>^ USA: Bam Adebayo, Anthony Davis and Devin Booker</li> <li>^ CANADA: Shai Gilgeous-Alexander, Jamal Murray and Trey Lyles</li> <li>^ SOUTH SUDAN: Wenyen Gabriel</li> <li>In his career, his players have won each of the six NBA major awards: ^ 1 NBA Player of the Year</li> </ul>	Julius Randle (UK) James Young (UK) KARL-ANTHONY TOWNS (UK Willie Cauley-Stein (UK) Trey Lyles (UK) Devin Booker (UK) Andrew Harrison (UK) Dakari Johnson (UK) Jamal Murray (UK) Skal Labissière (UK) Tyler Ulis (UK) De'Aaron Fox (UK) Malik Monk (UK) Bam Adebayo (UK) Kevin Knox (UK) Shai Gilgeous-Alexander (UK) Jarred Vanderbilt (UK) Hamidou Diallo (UK) FJ Washington (UK) Tyler Herro (UK) Keldon Johnson (UK)	<b>S</b> <b>S</b> <b>S</b> <b>S</b> <b>S</b> <b>S</b> <b>S</b> <b>S</b> <b>S</b> <b>S</b>	2014 2015 2015 2015 2015 2015 2015 2015 2016 2016 2016 2016 2016 2017 2017 2017 2017 2018 2018 2018 2018 2019 2019 2019 2020	First (7) First (7) First (1) First (6) First (12) First (13) Second (44) Second (44) Second (48) First (7) First (28) Second (34) First (5) First (11) First (12) First (12) First (12) First (13) First (29) First (21)
<ul> <li>wins at UMass in '96 led the NCAA and are a UMass record.</li> <li>Calipari's teams have led the NCAA in wins six times.</li> <li>^38 - '08 (MEM) · '12 (UK) · '15 (UK)</li> <li>^35 - '10 tied (UK) · '96 (UMass)</li> <li>^33 - '06 tied (Memphis)</li> <li>Calipari is the winningest coach in NCAA Division I history for a five-year span with 173 victories from 2008-12.</li> <li>Calipari is the first coach in NCAA Division I history to record five straight 30-win seasons.</li> <li>Calipari is one of only two coaches (Rick Pitino) to lead three different schools to a Final Four.</li> <li>Calipari is one of only three coaches (John Wooden, Mike Kzryzewski) to go to four Final Four.</li> <li>Calipari has advanced to the Sweet 16 in 12 of the last 18 NCAA Tournaments played and the Elite Eight 10 times.</li> <li>Calipari has helped 61 players earn selection in the NBA Draft, including 43 first-round picks, and has had at least two players selected in 18 straight years (since 2007) with 11 times having three players drafted including five times with at least four.</li> <li>Calipari had seven players make the 2024 NBA All-Star game rosters. The next closest was Duke with two. Also, Calipari had a nation's best 22 players on 2024 NBA Playoff rosters (on 13 of the 22 teams).</li> <li>Calipari had seven players on the Olympic rosters in 2024, the most of any coach.</li> <li>VJSA: Bam Adebayo, Anthony Davis and Devin Booker</li> <li>^ CANADA: Shai Gilgeous-Alexander, Jamal Murray and Trey Lyles</li> <li>^ SOUTH SUDAN: Wenyen Gabriel</li> <li>In his career, his players have won each of the six NBA major awards:</li> <li>^ NBA Defensive Player of the Year</li> </ul>	Julius Randle (UK) James Young (UK) KARL-ANTHONY TOWNS (UK Willie Cauley-Stein (UK) Trey Lyles (UK) Devin Booker (UK) Andrew Harrison (UK) Dakari Johnson (UK) Jamal Murray (UK) Skal Labissière (UK) Tyler Ulis (UK) De'Aaron Fox (UK) Malik Monk (UK) Bam Adebayo (UK) Kevin Knox (UK) Shai Gilgeous-Alexander (UK) Jarred Vanderbilt (UK) Hamidou Diallo (UK) FJ Washington (UK) Tyler Herro (UK) Keldon Johnson (UK) Tyrese Maxey (UK)	<b>S</b> <b>S</b> <b>S</b> <b>S</b> <b>S</b> <b>S</b> <b>S</b> <b>S</b> <b>S</b> <b>S</b>	2014 2015 2015 2015 2015 2015 2015 2016 2016 2016 2016 2016 2017 2017 2017 2017 2018 2018 2018 2018 2018 2019 2019 2019 2020 2020	First (7) First (7) First (17) First (6) First (12) First (13) Second (44) Second (48) First (7) First (28) Second (34) First (5) First (11) First (13) First (11) Second (41) Second (41) Second (42) First (12) First (13) First (29) First (21) First (25)
<ul> <li>wins at UMass in '96 led the NCAA and are a UMass record.</li> <li>Calipari's teams have led the NCAA in wins six times.</li> <li>^38 - '08 (MEM) · '12 (UK) · '15 (UK)</li> <li>^35 - '10 tied (UK) · '96 (UMass)</li> <li>^33 - '06 tied (Memphis)</li> <li>Calipari is the winningest coach in NCAA Division I history for a five-year span with 173 victories from 2008-12.</li> <li>Calipari is the first coach in NCAA Division I history to record five straight 30-win seasons.</li> <li>Calipari is one of only two coaches (Rick Pitino) to lead three different schools to a Final Four.</li> <li>Calipari is one of only three coaches (John Wooden, Mike Kzryzewski) to go to four Final Four: in a five-season span.</li> <li>Calipari has advanced to the Sweet 16 in 12 of the last 18 NCAA Tournaments played and the Elite Eight 10 times.</li> <li>Calipari first-round picks, and has had at least two players selected in 18 straight years (since 2007) with 11 times having three players drafted including five times with at least four.</li> <li>Calipari had seven players make the 2024 NBA All-Star game rosters. The next closest was Duke with two. Also, Calipari had a nation's best 22 players on 2024 NBA Playoff rosters (on 13 of the 22 teams).</li> <li>Calipari had seven players on the Olympic rosters in 2024, the most of any coach.</li> <li>^ USA: Bam Adebayo, Anthony Davis and Devin Booker</li> <li>^ CANADA: Shai Gilgeous-Alexander, Jamal Murray and Trey Lyles</li> <li>^ SOUTH SUDAN: Wenyen Gabriel</li> <li>In his career, his players have won each of the six NBA major awards: ^ 1 NBA Player of the Year</li> <li>^ 1 NBA Player of the Year</li> </ul>	Julius Randle (UK) James Young (UK) KARL-ANTHONY TOWNS (UK Willie Cauley-Stein (UK) Trey Lyles (UK) Devin Booker (UK) Andrew Harrison (UK) Dakari Johnson (UK) Jamal Murray (UK) Skal Labissière (UK) Tyler Ulis (UK) De'Aaron Fox (UK) Malik Monk (UK) Bam Adebayo (UK) Kevin Knox (UK) Shai Gilgeous-Alexander (UK) Jarred Vanderbilt (UK) Hamidou Diallo (UK) PJ Washington (UK) Tyler Herro (UK) Keldon Johnson (UK) Tyrese Maxey (UK) Immanuel Quickley (UK)	<b>S</b> <b>S</b> <b>S</b> <b>S</b> <b>S</b> <b>S</b> <b>S</b> <b>S</b> <b>S</b> <b>S</b>	2014 2015 2015 2015 2015 2015 2015 2016 2016 2016 2016 2016 2017 2017 2017 2017 2018 2018 2018 2018 2018 2019 2019 2019 2020 2020 2020	First (7) First (7) First (1) First (6) First (12) First (13) Second (44) Second (44) Second (48) First (7) First (28) Second (34) First (5) First (11) First (12) First (12) First (12) First (13) First (29) First (21)
<ul> <li>wins at UMass in '96 led the NCAA and are a UMass record.</li> <li>Calipari's teams have led the NCAA in wins six times.</li> <li>^38 - '08 (MEM) · '12 (UK) · '15 (UK)</li> <li>^35 - '10 tied (UK) · '96 (UMass)</li> <li>^33 - '06 tied (Memphis)</li> <li>Calipari is the winningest coach in NCAA Division I history for a five-year span with 173 victories from 2008-12.</li> <li>Calipari is the first coach in NCAA Division I history to record five straight 30-win seasons.</li> <li>Calipari is one of only two coaches (Rick Pitino) to lead three different schools to a Final Four.</li> <li>Calipari is one of only three coaches (John Wooden, Mike Kzryzewski) to go to four Final Fours in a five-season span.</li> <li>Calipari has advanced to the Sweet 16 in 12 of the last 18 NCAA Tournaments played and the Elite Eight 10 times.</li> <li>Calipari has helped 61 players earn selection in the NBA Draft, including 43 first-round picks, and has had at least two players selected in 18 straight years (since 2007) with 11 times having three players drafted including five times with at least four.</li> <li>Calipari had seven players make the 2024 NBA All-Star game rosters. The next closest was Duke with two. Also, Calipari had a nation's best 22 players on 2024 NBA Playoff rosters (on 13 of the 22 teams).</li> <li>Calipari had seven players on the Olympic rosters in 2024, the most of any coach.</li> <li>^ USA: Bam Adebayo, Anthony Davis and Devin Booker</li> <li>^ CANADA: Shai Gilgeous-Alexander, Jamal Murray and Trey Lyles</li> <li>^ SOUTH SUDAN: Wenyen Gabriel</li> <li>In his career, his players have won each of the six NBA major awards:</li> <li>^ 1 NBA Player of the Year</li> <li>^ 1 NBA Oskit Mg roved Players</li> <li>^ 3 NBA Rookies of the Year</li> </ul>	Julius Randle (UK) James Young (UK) KARL-ANTHONY TOWNS (UK Willie Cauley-Stein (UK) Trey Lyles (UK) Devin Booker (UK) Andrew Harrison (UK) Dakari Johnson (UK) Jamal Murray (UK) Skal Labissière (UK) Tyler Ulis (UK) De'Aaron Fox (UK) Malik Monk (UK) Bam Adebayo (UK) Kevin Knox (UK) Shai Gilgeous-Alexander (UK) Jarred Vanderbilt (UK) Hamidou Diallo (UK) FJ Washington (UK) Tyler Herro (UK) Keldon Johnson (UK) Tyrese Maxey (UK) Immanuel Quickley (UK) Nick Richards (UK)	<b>S</b> <b>S</b> <b>S</b> <b>S</b> <b>S</b> <b>S</b> <b>S</b> <b>S</b> <b>S</b> <b>S</b>	2014 2015 2015 2015 2015 2015 2015 2016 2016 2016 2016 2016 2017 2017 2017 2017 2018 2018 2018 2018 2018 2019 2019 2019 2020 2020 2020 2021	First (7) First (7) First (1) First (6) First (12) First (13) Second (44) Second (48) First (7) First (28) Second (34) First (5) First (11) First (13) First (11) Second (41) Second (41) Second (41) Second (42) First (12) First (12) First (13) First (29 First (21) First (22)
<ul> <li>wins at UMass in '96 led the NCAA and are a UMass record.</li> <li>Calipari's teams have led the NCAA in wins six times.</li> <li>^38 - '08 (MEM) · '12 (UK) · '15 (UK)</li> <li>^35 - '10 tied (UK) · '96 (UMass)</li> <li>^33 - '06 tied (Memphis)</li> <li>Calipari is the winningest coach in NCAA Division I history for a five-year span with 173 victories from 2008-12.</li> <li>Calipari is the first coach in NCAA Division I history to record five straight 30-win seasons.</li> <li>Calipari is one of only two coaches (Rick Pitino) to lead three different schools to a Final Four.</li> <li>Calipari is one of only three coaches (John Wooden, Mike Kzryzewski) to go to four Final Fours in a five-season span.</li> <li>Calipari has advanced to the Sweet 16 in 12 of the last 18 NCAA Tournaments played and the Elite Eight 10 times.</li> <li>Calipari has helped 61 players earn selection in the NBA Draft, including 43 first-round picks, and has had at least two players selected in 18 straight years (since 2007) with 11 times having three players drafted including five times with at least four.</li> <li>Calipari had seven players make the 2024 NBA All-Star game rosters. The next closest was Duke with two. Also, Calipari had a nation's best 22 players on 2024 NBA Playoff rosters (on 13 of the 22 teams).</li> <li>Calipari had seven players on the Olympic rosters in 2024, the most of any coach.</li> <li>^ USA: Bam Adebayo, Anthony Davis and Devin Booker</li> <li>^ CANADA: Shai Gilgeous-Alexander, Jamal Murray and Trey Lyles</li> <li>^ SOUTH SUDAN: Wenyen Gabriel</li> <li>In his career, his players have won each of the six NBA major awards:</li> <li>^ 1 NBA Player of the Year</li> <li>^ 2 NBA Mookies of the Year</li> <li>^ 2 NBA Mookies of the Year</li> <li>Calipari had more wins in a 10-year period than any other coach in</li> </ul>	Julius Randle (UK) James Young (UK) KARL-ANTHONY TOWNS (UK Willie Cauley-Stein (UK) Trey Lyles (UK) Devin Booker (UK) Andrew Harrison (UK) Dakari Johnson (UK) Jamal Murray (UK) Skal Labissière (UK) Tyler Ulis (UK) De'Aaron Fox (UK) Malik Monk (UK) Bam Adebayo (UK) Kevin Knox (UK) Shai Gilgeous-Alexander (UK) Jarred Vanderbilt (UK) Hamidou Diallo (UK) PJ Washington (UK) Tyler Herro (UK) Keldon Johnson (UK) Tyrese Maxey (UK) Immanuel Quickley (UK) Nick Richards (UK) Brandon Boston Jr. (UK)	<b>S</b> <b>S</b> <b>S</b> <b>S</b> <b>S</b> <b>S</b> <b>S</b> <b>S</b>	2014 2015 2015 2015 2015 2015 2015 2016 2016 2016 2016 2016 2017 2017 2017 2017 2018 2018 2018 2018 2018 2019 2019 2019 2019 2020 2020 2020 2021 2021	First (7) First (7) First (17) First (6) First (12) First (13) Second (44) Second (48) First (7) First (28) Second (34) First (7) First (28) Second (34) First (5) First (11) First (11) First (12) First (12) First (12) First (12) First (21) First (22) Second (42) First (22) Second (51)
<ul> <li>wins at UMass in '96 led the NCAA and are a UMass record.</li> <li>Calipari's teams have led the NCAA in wins six times.</li> <li>^38 - '08 (MEM) · '12 (UK) · '15 (UK)</li> <li>^35 - '10 tied (UK) · '96 (UMass)</li> <li>^33 - '06 tied (Memphis)</li> <li>Calipari is the winningest coach in NCAA Division I history for a five-year span with 173 victories from 2008-12.</li> <li>Calipari is the first coach in NCAA Division I history to record five straight 30-win seasons.</li> <li>Calipari is one of only two coaches (Rick Pitino) to lead three different schools to a Final Four.</li> <li>Calipari is one of only three coaches (John Wooden, Mike Kzryzewski) to go to four Final Fours in a five-season span.</li> <li>Calipari has advanced to the Sweet 16 in 12 of the last 18 NCAA Tournaments played and the Elite Eight 10 times.</li> <li>Calipari has helped 61 players earn selection in the NBA Draft, including 43 first-round picks, and has had at least two players selected in 18 straight years (since 2007) with 11 times having three players drafted including five times with at least four.</li> <li>Calipari had seven players make the 2024 NBA All-Star game rosters. The next closest was Duke with two. Also, Calipari had a nation's best 22 players on 2024 NBA Playoff rosters (on 13 of the 22 teams).</li> <li>Calipari had seven players on the Olympic rosters in 2024, the most of any coach.</li> <li>^ USA: Bam Adebayo, Anthony Davis and Devin Booker</li> <li>^ CANADA: Shai Gilgeous-Alexander, Jamal Murray and Trey Lyles</li> <li>^ SOUTH SUDAN: Wenyen Gabrie!</li> <li>In his career, his players have won each of the six NBA major awards:</li> <li>^ 1 NBA Player of the Year</li> <li>1 NBA Nest Improved Players</li> <li>^ 2 NBA Most Improved Players</li> <li>^ 2 NBA Mosk of the Year</li> <li>^ 2 Calipari had more wins in a 10-year period than any other coach in college basketball history with 327 from 2006-15.</li> </ul>	Julius Randle (UK) James Young (UK) KARL-ANTHONY TOWNS (UK Willie Cauley-Stein (UK) Trey Lyles (UK) Devin Booker (UK) Andrew Harrison (UK) Dakari Johnson (UK) Jamal Murray (UK) Skal Labissière (UK) Tyler Ulis (UK) De'Aaron Fox (UK) Malik Monk (UK) Bam Adebayo (UK) Kevin Knox (UK) Shai Gilgeous-Alexander (UK) Jarred Vanderbilt (UK) Hamidou Diallo (UK) PJ Washington (UK) Tyler Herro (UK) Keldon Johnson (UK) Tyrese Maxey (UK) Immanuel Quickley (UK) Nick Richards (UK) Isaiah Jackson (UK) Brandon Boston Jr. (UK)	<b>S</b> <b>S</b> <b>S</b> <b>S</b> <b>S</b> <b>S</b> <b>S</b> <b>S</b> <b>S</b> <b>S</b>	2014 2015 2015 2015 2015 2015 2016 2016 2016 2016 2016 2017 2017 2017 2017 2017 2018 2018 2018 2018 2018 2019 2019 2019 2019 2020 2020 2020 2020	First (7) First (7) First (1) First (6) First (12) First (13) Second (44) Second (48) First (7) First (28) Second (34) First (5) First (11) First (13) First (11) Second (41) Second (41) Second (41) Second (42) First (12) First (12) First (13) First (29 First (21) First (22)
<ul> <li>wins at UMass in '96 led the NCAA and are a UMass record.</li> <li>Calipari's teams have led the NCAA in wins six times.</li> <li>^38 - '08 (MEM) · '12 (UK) · '15 (UK)</li> <li>^35 - '10 tied (UK) · '96 (UMass)</li> <li>^33 - '06 tied (Memphis)</li> <li>Calipari is the winningest coach in NCAA Division I history for a five-year span with 173 victories from 2008-12.</li> <li>Calipari is the first coach in NCAA Division I history to record five straight 30-win seasons.</li> <li>Calipari is one of only two coaches (Rick Pitino) to lead three different schools to a Final Four.</li> <li>Calipari is one of only three coaches (John Wooden, Mike Kzryzewski) to go to four Final Fours in a five-season span.</li> <li>Calipari has advanced to the Sweet 16 in 12 of the last 18 NCAA Tournaments played and the Elite Eight 10 times.</li> <li>Calipari has helped 61 players earn selection in the NBA Draft, including 43 first-round picks, and has had at least two players selected in 18 straight years (since 2007) with 11 times having three players drafted including five times with at least four.</li> <li>Calipari had seven players make the 2024 NBA All-Star game rosters. The next closest was Duke with two. Also, Calipari had a nation's best 22 players on 2024 NBA Playoff rosters (on 13 of the 22 teams).</li> <li>Calipari had seven players on the Olympic rosters in 2024, the most of any coach.</li> <li>^ USA: Bam Adebayo, Anthony Davis and Devin Booker</li> <li>^ CANADA: Shai Gilgeous-Alexander, Jamal Murray and Trey Lyles</li> <li>^ SOUTH SUDAN: Wenyen Gabriel</li> <li>In his career, his players have won each of the six NBA major awards:</li> <li>^ 1 NBA Player of the Year</li> <li>^ 1 NBA Defensive Player of the Year</li> <li>^ 1 NBA Nets Improved Players</li> <li>^ 3 NBA Rookies of the Year</li> <li>^ 2 Calipari had more wins in a 10-year period than any other coach in college basketball history with 327 from 2006-15.</li> <li>Calipari was the fourth-fastest coach to 800 on-court wins, behind Adolph Rupp, Roy Williams</li></ul>	Julius Randle (UK) James Young (UK) KARL-ANTHONY TOWNS (UK Willie Cauley-Stein (UK) Trey Lyles (UK) Devin Booker (UK) Andrew Harrison (UK) Dakari Johnson (UK) Jamal Murray (UK) Skal Labissière (UK) Tyler Ulis (UK) De'Aaron Fox (UK) Malik Monk (UK) Bam Adebayo (UK) Kevin Knox (UK) Shai Gilgeous-Alexander (UK) Jarred Vanderbilt (UK) Hamidou Diallo (UK) PJ Washington (UK) Tyler Herro (UK) Keldon Johnson (UK) Tyrese Maxey (UK) Immanuel Quickley (UK) Nick Richards (UK) Brandon Boston Jr. (UK)	<b>S</b> <b>S</b> <b>S</b> <b>S</b> <b>S</b> <b>S</b> <b>S</b> <b>S</b>	2014 2015 2015 2015 2015 2015 2015 2016 2016 2016 2016 2016 2017 2017 2017 2017 2018 2018 2018 2018 2018 2019 2019 2019 2019 2020 2020 2020 2021 2021	First (7) First (7) First (17) First (6) First (12) First (13) Second (44) Second (48) First (7) First (28) Second (34) First (7) First (28) Second (34) First (5) First (11) First (11) First (12) First (12) First (12) First (12) First (21) First (22) Second (42) First (22) Second (51)
<ul> <li>wins at UMass in '96 led the NCAA and are a UMass record.</li> <li>Calipari's teams have led the NCAA in wins six times.</li> <li>^38 - '08 (MEM) · '12 (UK) · '15 (UK)</li> <li>^35 - '10 tied (UK) · '96 (UMass)</li> <li>^33 - '06 tied (Memphis)</li> <li>Calipari is the winningest coach in NCAA Division I history for a five-year span with 173 victories from 2008-12.</li> <li>Calipari is the first coach in NCAA Division I history to record five straight 30-win seasons.</li> <li>Calipari is one of only two coaches (Rick Pitino) to lead three different schools to a Final Four.</li> <li>Calipari is one of only three coaches (John Wooden, Mike Kzryzewski) to go to four Final Fours in a five-season span.</li> <li>Calipari has advanced to the Sweet 16 in 12 of the last 18 NCAA Tournaments played and the Elite Eight 10 times.</li> <li>Calipari has helped 61 players earn selection in the NBA Draft, including 43 first-round picks, and has had at least two players selected in 18 straight years (since 2007) with 11 times having three players drafted including five times with at least four.</li> <li>Calipari had seven players make the 2024 NBA All-Star game rosters. The next closest was Duke with two. Also, Calipari had a nation's best 22 players on 2024 NBA Playoff rosters (on 13 of the 22 teams).</li> <li>Calipari had seven players on the Olympic rosters in 2024, the most of any coach.</li> <li>^ USA: Bam Adebayo, Anthony Davis and Devin Booker</li> <li>^ CANADA: Shai Gilgeous-Alexander, Jamal Murray and Trey Lyles</li> <li>^ SOUTH SUDAN: Wenyen Gabrie!</li> <li>In his career, his players have won each of the six NBA major awards:</li> <li>^ 1 NBA Player of the Year</li> <li>^ 1 NBA Defensive Players for the Year</li> <li>^ 1 NBA Nost Improved Players</li> <li>^ 3 NBA Rookies of the Year</li> <li>^ 1 NBA Notimer of the Year</li> <li>^ 1 NBA Notimer of the Year</li> <li>^ 1 NBA Notimer of the Year</li> <li>^ 1 NBA Rookies of the Year</li> <li>^ 1 NBA Rookies of the Year</li> <li>^ 1 NBA Rookies of the Year</li> <li< td=""><td>Julius Randle (UK) James Young (UK) KARL-ANTHONY TOWNS (UK Willie Cauley-Stein (UK) Trey Lyles (UK) Devin Booker (UK) Andrew Harrison (UK) Dakari Johnson (UK) Jamal Murray (UK) Skal Labissière (UK) Tyler Ulis (UK) De'Aaron Fox (UK) Malik Monk (UK) Bam Adebayo (UK) Kevin Knox (UK) Shai Gilgeous-Alexander (UK) Jarred Vanderbilt (UK) Hamidou Diallo (UK) PJ Washington (UK) Tyler Herro (UK) Keldon Johnson (UK) Tyrese Maxey (UK) Immanuel Quickley (UK) Nick Richards (UK) Isaiah Jackson (UK) Brandon Boston Jr. (UK) TyTy Washington Jr. (UK)</td><td><b>S</b> <b>S</b> <b>S</b> <b>S</b> <b>S</b> <b>S</b> <b>S</b> <b>S</b></td><td>2014 2015 2015 2015 2015 2015 2016 2016 2016 2016 2016 2017 2017 2017 2017 2017 2017 2018 2018 2018 2018 2018 2019 2019 2019 2019 2020 2020 2020 2020</td><td>First (7) First (7) First (17) First (6) First (12) First (13) Second (44) Second (44) Second (48) First (7) First (28) Second (34) First (5) First (11) First (12) First (12) First (12) First (12) First (21) First (22) Second (42) First (22) Second (51) First (7)</td></li<></ul>	Julius Randle (UK) James Young (UK) KARL-ANTHONY TOWNS (UK Willie Cauley-Stein (UK) Trey Lyles (UK) Devin Booker (UK) Andrew Harrison (UK) Dakari Johnson (UK) Jamal Murray (UK) Skal Labissière (UK) Tyler Ulis (UK) De'Aaron Fox (UK) Malik Monk (UK) Bam Adebayo (UK) Kevin Knox (UK) Shai Gilgeous-Alexander (UK) Jarred Vanderbilt (UK) Hamidou Diallo (UK) PJ Washington (UK) Tyler Herro (UK) Keldon Johnson (UK) Tyrese Maxey (UK) Immanuel Quickley (UK) Nick Richards (UK) Isaiah Jackson (UK) Brandon Boston Jr. (UK) TyTy Washington Jr. (UK)	<b>S</b> <b>S</b> <b>S</b> <b>S</b> <b>S</b> <b>S</b> <b>S</b> <b>S</b>	2014 2015 2015 2015 2015 2015 2016 2016 2016 2016 2016 2017 2017 2017 2017 2017 2017 2018 2018 2018 2018 2018 2019 2019 2019 2019 2020 2020 2020 2020	First (7) First (7) First (17) First (6) First (12) First (13) Second (44) Second (44) Second (48) First (7) First (28) Second (34) First (5) First (11) First (12) First (12) First (12) First (12) First (21) First (22) Second (42) First (22) Second (51) First (7)
<ul> <li>wins at UMass in '96 led the NCAA and are a UMass record.</li> <li>Calipari's teams have led the NCAA in wins six times.</li> <li>^38 - '08 (MEM) · '12 (UK) · '15 (UK)</li> <li>^35 - '10 tied (UK) · '96 (UMass)</li> <li>^33 - '06 tied (Memphis)</li> <li>Calipari is the winningest coach in NCAA Division I history for a five-year span with 173 victories from 2008-12.</li> <li>Calipari is the first coach in NCAA Division I history to record five straight 30-win seasons.</li> <li>Calipari is one of only two coaches (Rick Pitino) to lead three different schools to a Final Four.</li> <li>Calipari is one of only three coaches (John Wooden, Mike Kzryzewski) to go to four Final Fours in a five-season span.</li> <li>Calipari has advanced to the Sweet 16 in 12 of the last 18 NCAA Tournaments played and the Elite Eight 10 times.</li> <li>Calipari has helped 61 players earn selection in the NBA Draft, including 43 first-round picks, and has had at least two players selected in 18 straight years (since 2007) with 11 times having three players drafted including five times with at least four.</li> <li>Calipari had seven players make the 2024 NBA All-Star game rosters. The next closest was Duke with two. Also, Calipari had a nation's best 22 players on 2024 NBA Playoff rosters (on 13 of the 22 teams).</li> <li>Calipari had seven players on the Olympic rosters in 2024, the most of any coach.</li> <li>^ USA: Bam Adebayo, Anthony Davis and Devin Booker</li> <li>^ CANADA: Shai Gilgeous-Alexander, Jamal Murray and Trey Lyles</li> <li>^ SOUTH SUDAN: Wenyen Gabriel</li> <li>In his career, his players have won each of the six NBA major awards:</li> <li>^ 1 NBA Player of the Year</li> <li>^ 1 NBA Defensive Player of the Year</li> <li>^ 1 NBA Nets Improved Players</li> <li>^ 3 NBA Rookies of the Year</li> <li>^ 2 Calipari had more wins in a 10-year period than any other coach in college basketball history with 327 from 2006-15.</li> <li>Calipari was the fourth-fastest coach to 800 on-court wins, behind Adolph Rupp, Roy Williams</li></ul>	Julius Randle (UK) James Young (UK) KARL-ANTHONY TOWNS (UK Willie Cauley-Stein (UK) Trey Lyles (UK) Devin Booker (UK) Andrew Harrison (UK) Dakari Johnson (UK) Jamal Murray (UK) Skal Labissière (UK) Tyler Ulis (UK) De'Aaron Fox (UK) Malik Monk (UK) Bam Adebayo (UK) Kevin Knox (UK) Shai Gilgeous-Alexander (UK) Jarred Vanderbilt (UK) Hamidou Diallo (UK) PJ Washington (UK) Tyler Herro (UK) Keldon Johnson (UK) Tyrese Maxey (UK) Immanuel Ouickley (UK) Nick Richards (UK) Isaiah Jackson (UK) Brandon Boston Jr. (UK) Cason Wallace (UK) Chris Livingston (UK)	\$         \$	2014 2015 2015 2015 2015 2015 2016 2016 2016 2016 2016 2017 2017 2017 2017 2017 2017 2017 2018 2018 2018 2018 2019 2019 2019 2019 2019 2020 2020 2020	First (7) First (7) First (17) First (6) First (12) First (13) Second (44) Second (44) Second (48) First (7) First (28) Second (34) First (5) First (11) First (12) First (11) First (12) First (12) First (12) First (12) First (21) First (22) Second (42) First (22) Second (51) First (7) First (29)
<ul> <li>wins at UMass in '96 led the NCAA and are a UMass record.</li> <li>Calipari's teams have led the NCAA in wins six times.</li> <li>^38 - '08 (MEM) · '12 (UK) · '15 (UK)</li> <li>^35 - '10 tied (UK) · '96 (UMass)</li> <li>^33 - '06 tied (Memphis)</li> <li>Calipari is the winningest coach in NCAA Division I history for a five-year span with 173 victories from 2008-12.</li> <li>Calipari is the first coach in NCAA Division I history to record five straight 30-win seasons.</li> <li>Calipari is one of only two coaches (Rick Pitino) to lead three different schools to a Final Four.</li> <li>Calipari is one of only three coaches (John Wooden, Mike Kzryzewski) to go to four Final Fours in a five-season span.</li> <li>Calipari has advanced to the Sweet 16 in 12 of the last 18 NCAA Tournaments played and the Elite Eight 10 times.</li> <li>Calipari has helped 61 players earn selection in the NBA Draft, including 43 first-round picks, and has had at least two players selected in 18 straight years (since 2007) with 11 times having three players drafted including five times with at least four.</li> <li>Calipari had seven players make the 2024 NBA All-Star game rosters. The next closest was Duke with two. Also, Calipari had a nation's best 22 players on 2024 NBA Playoff rosters (on 13 of the 22 teams).</li> <li>Calipari had seven players on the Olympic rosters in 2024, the most of any coach.</li> <li>^ USA: Bam Adebayo, Anthony Davis and Devin Booker</li> <li>^ ANADA: Shai Gilgeous-Alexander, Jamal Murray and Trey Lyles</li> <li>^ SOUTH SUDAN: Wenyen Gabrie!</li> <li>In his career, his players have won each of the six NBA major awards:</li> <li>^ 1 NBA Player of the Year</li> <li>^ 1 NBA Netfension Players</li> <li>^ 3 NBA Rookies of the Year</li> <li>^ 1 NBA Defensive Players of the Year</li> <li>^ 1 NBA Netfension Players and Devar period than any other coach in college basketball history with 327 from 2006-15.</li> <li>Calipari was the fourth-fastest Coach to 800 on-court wins, behind Adolph Rupp, Roy Williams and De</li></ul>	Julius Randle (UK) James Young (UK) KARL-ANTHONY TOWNS (UK Willie Cauley-Stein (UK) Trey Lyles (UK) Devin Booker (UK) Andrew Harrison (UK) Dakari Johnson (UK) Jamal Murray (UK) Skal Labissière (UK) Tyler Ulis (UK) De'Aaron Fox (UK) Malik Monk (UK) Bam Adebayo (UK) Kevin Knox (UK) Shai Gilgeous-Alexander (UK) Jarred Vanderbilt (UK) Hamidou Diallo (UK) PJ Washington (UK) Tyler Herro (UK) Keldon Johnson (UK) Tyrese Maxey (UK) Immanuel Quickley (UK) Nick Richards (UK) Isaiah Jackson (UK) Brandon Boston Jr. (UK) Shaedon Sharpe (UK) TyTy Washington Jr. (UK) Cason Wallace (UK) Chris Livingston (UK) Reed Sheppard (UK)	\$         \$	2014 2015 2015 2015 2015 2015 2016 2016 2016 2016 2016 2017 2017 2017 2017 2017 2017 2017 2018 2018 2018 2018 2018 2019 2019 2019 2019 2019 2020 2020 2020	First (7) First (7) First (17) First (6) First (12) First (13) Second (44) Second (48) First (7) First (28) Second (34) First (5) First (11) First (12) First (11) Second (41) Second (41) Second (41) Second (41) Second (42) First (12) First (12) First (12) First (21) First (22) Second (42) First (22) Second (51) First (7) First (29) First (10) Second (58) First (3)
<ul> <li>wins at UMass in '96 led the NCAA and are a UMass record.</li> <li>Calipari's teams have led the NCAA in wins six times.</li> <li>^38 - '08 (MEM) · '12 (UK) · '15 (UK)</li> <li>^35 - '10 tied (UK) · '96 (UMass)</li> <li>^33 - '06 tied (Memphis)</li> <li>Calipari is the winningest coach in NCAA Division I history for a five-year span with 173 victories from 2008-12.</li> <li>Calipari is the first coach in NCAA Division I history to record five straight 30-win seasons.</li> <li>Calipari is one of only two coaches (Rick Pitino) to lead three different schools to a Final Four.</li> <li>Calipari is one of only three coaches (John Wooden, Mike Kzryzewski) to go to four Final Fours in a five-season span.</li> <li>Calipari has advanced to the Sweet 16 in 12 of the last 18 NCAA Tournaments played and the Elite Eight 10 times.</li> <li>Calipari has helped 61 players earn selection in the NBA Draft, including 43 first-round picks, and has had at least two players selected in 18 straight years (since 2007) with 11 times having three players drafted including five times with at least four.</li> <li>Calipari had seven players make the 2024 NBA All-Star game rosters. The next closest was Duke with two. Also, Calipari had a nation's best 22 players on 2024 NBA Playoff rosters (on 13 of the 22 teams).</li> <li>Calipari had seven players on the Olympic rosters in 2024, the most of any coach.</li> <li>^ USA: Bam Adebayo, Anthony Davis and Devin Booker</li> <li>^ CANADA: Shai Gilgeous-Alexander, Jamal Murray and Trey Lyles</li> <li>^ SOUTH SUDAN: Wenyen Gabriel</li> <li>In his career, his players have won each of the six NBA major awards:</li> <li>^ 1 NBA Player of the Year</li> <li>^ 1 NBA Okkis of the Year</li> <li>^ 1 NBA Neokies of the Year</li> <li>^ 2 ANBA Most Improved Players</li> <li>^ 3 NBA Rookies of the Year</li> <li>^ 1 NBA Sixth Man of the Year</li> <li>^ 1 NBA Sixth Man of the Year</li> <li>^ 1 NBA</li></ul>	Julius Randle (UK) James Young (UK) KARL-ANTHONY TOWNS (UK Willie Cauley-Stein (UK) Trey Lyles (UK) Devin Booker (UK) Andrew Harrison (UK) Dakari Johnson (UK) Jamal Murray (UK) Skal Labissière (UK) Tyler Ulis (UK) De'Aaron Fox (UK) Malik Monk (UK) Bam Adebayo (UK) Kevin Knox (UK) Shai Gilgeous-Alexander (UK) Jarred Vanderbilt (UK) Hamidou Diallo (UK) PJ Washington (UK) Tyler Herro (UK) Keldon Johnson (UK) Tyrese Maxey (UK) Immanuel Ouickley (UK) Nick Richards (UK) Isaiah Jackson (UK) Brandon Boston Jr. (UK) Shaedon Sharpe (UK) TyTy Washington Jr. (UK) Cason Wallace (UK) Chris Livingston (UK) Rob Dillingham (UK)	\$         \$	2014 2015 2015 2015 2015 2015 2016 2016 2016 2016 2016 2017 2017 2017 2017 2017 2017 2018 2018 2018 2018 2019 2019 2019 2019 2019 2019 2020 2020	First (7) First (7) First (17) First (6) First (12) First (13) Second (44) Second (48) First (7) First (28) Second (34) First (5) First (11) First (12) First (11) Second (41) Second (41) Second (41) Second (41) Second (42) First (12) First (12) First (12) First (21) First (22) Second (42) First (22) Second (51) First (7) First (29) First (10) Second (58) First (3) First (3) First (3) First (3) First (8)
<ul> <li>wins at UMass in '96 led the NCAA and are a UMass record.</li> <li>Calipari's teams have led the NCAA in wins six times.</li> <li>^38 - '08 (MEM) · '12 (UK) · '15 (UK)</li> <li>^35 - '10 tied (UK) · '96 (UMass)</li> <li>^33 - '06 tied (Memphis)</li> <li>Calipari is the winningest coach in NCAA Division I history for a five-year span with 173 victories from 2008-12.</li> <li>Calipari is the first coach in NCAA Division I history to record five straight 30-win seasons.</li> <li>Calipari is one of only two coaches (Rick Pitino) to lead three different schools to a Final Four.</li> <li>Calipari is one of only three coaches (John Wooden, Mike Kzryzewski) to go to four Final Fours in a five-season span.</li> <li>Calipari has advanced to the Sweet 16 in 12 of the last 18 NCAA Tournaments played and the Elite Eight 10 times.</li> <li>Calipari has helped 61 players earn selection in the NBA Draft, including 43 first-round picks, and has had at least two players selected in 18 straight years (since 2007) with 11 times having three players drafted including five times with at least four.</li> <li>Calipari had seven players make the 2024 NBA All-Star game rosters. The next closest was Duke with two. Also, Calipari had a nation's best 22 players on 2024 NBA Playoff rosters (on 13 of the 22 teams).</li> <li>Calipari had seven players on the Olympic rosters in 2024, the most of any coach.</li> <li>^ USA: Bam Adebayo, Anthony Davis and Devin Booker</li> <li>^ ANADA: Shai Gilgeous-Alexander, Jamal Murray and Trey Lyles</li> <li>^ SOUTH SUDAN: Wenyen Gabrie!</li> <li>In his career, his players have won each of the six NBA major awards:</li> <li>^ 1 NBA Player of the Year</li> <li>^ 1 NBA Netfension Players</li> <li>^ 3 NBA Rookies of the Year</li> <li>^ 1 NBA Defensive Players of the Year</li> <li>^ 1 NBA Netfension Players and Devar period than any other coach in college basketball history with 327 from 2006-15.</li> <li>Calipari was the fourth-fastest Coach to 800 on-court wins, behind Adolph Rupp, Roy Williams and De</li></ul>	Julius Randle (UK) James Young (UK) KARL-ANTHONY TOWNS (UK Willie Cauley-Stein (UK) Trey Lyles (UK) Devin Booker (UK) Andrew Harrison (UK) Jakari Johnson (UK) Jakari Johnson (UK) Dakari Johnson (UK) Dakari Johnson (UK) Dakari Johnson (UK) Dakari Johnson (UK) Skal Labissière (UK) Tyler Ulis (UK) De'Aaron Fox (UK) Malik Monk (UK) Bam Adebayo (UK) Kevin Knox (UK) Shai Gilgeous-Alexander (UK) Jarred Vanderbilt (UK) Hamidou Diallo (UK) PJ Washington (UK) Tyler Herro (UK) Keldon Johnson (UK) Tyrese Maxey (UK) Immanuel Ouickley (UK) Nick Richards (UK) Isaiah Jackson (UK) Brandon Boston Jr. (UK) Shaedon Sharpe (UK) TyTy Washington Jr. (UK) Cason Wallace (UK) Chris Livingston (UK) Rob Dillingham (UK) Antonio Reeves (UK)	\$         \$	2014 2015 2015 2015 2015 2015 2016 2016 2016 2016 2017 2017 2017 2017 2017 2018 2018 2018 2018 2018 2019 2019 2019 2019 2019 2019 2019 2020 2020	First (7) First (7) First (17) First (6) First (12) First (13) Second (44) Second (48) First (7) First (28) Second (34) First (5) First (11) First (12) First (11) Second (41) Second (41) Second (41) Second (41) Second (42) First (12) First (12) First (12) First (21) First (22) Second (42) First (22) Second (51) First (7) First (29) First (10) Second (58) First (3)

# **DID YOU KNOW...**

	Br
Calipari Record in Conference Games:	Jo
Calipari's April Record:	De
Record in Conference Tournaments:	A
Calipari's players have earned:	Mi
^ 4 National Players of the Year (3 UK, 1 UMass)	Те
^ 2 National Freshmen of the Year (1 UK, 1 MEM)	Má
<ul> <li>12 Conference Players of the Year (6 UK, 3 MEM, 3 UMass)</li> <li>20 Conference Frosh/Newcomers of the Year (12 UK, 6 MEM, 2 UMass)</li> </ul>	Do
^ 25 All-American Honors (14 UK, 8 MEM, 3 UMass)	Da
^ 80 All-Conference Selections (36 UK, 22 MEM, 22 UMass)	
Calipari has won an NCAA, single-season record 38 games three times	Ne
in his career Memphis in '08, UK in '12 and UK in 2015. Also, his 35 wins at UMass in '96 led the NCAA and are a UMass record.	Ar
Calipari's teams have led the NCAA in wins six times.	Ju
^ 38 – '08 (MEM) • '12 (UK) • '15 (UK)	Ja
^ 35 - '10 tied (UK) • '96 (UMass)	K/
^ 33 – '06 tied (Memphis)	Wi
<ul> <li>Calipari is the winningest coach in NCAA Division I history for a five- year span with 173 victories from 2008-12.</li> </ul>	Tre
Calipari is the first coach in NCAA Division I history to record five	De
straight 30-win seasons.	An
<ul> <li>Calipari is one of only two coaches (Rick Pitino) to lead three different schools to a Final Four.</li> </ul>	Da
<ul> <li>Calipari is one of only three coaches (John Wooden, Mike Kzryzewski)</li> </ul>	Ja
to go to four Final Fours in a five-season span.	Sk
Calipari has advanced to the Sweet 16 in 12 of the last 18 NCAA Tour-	Ту
naments played and the Elite Eight 10 times. • Calipari has helped 61 players earn selection in the NBA Draft, includ-	De
ing 43 first-round picks, and has had at least two players selected	Ma
in 18 straight years (since 2007) with 11 times having three players	Ba
drafted including five times with at least four.	Ke
<ul> <li>Calipari had seven players make the 2024 NBA All-Star game rosters. The next closest was Duke with two. Also, Calipari had a nation's best</li> </ul>	Sh
22 players on 2024 NBA Playoff rosters (on 13 of the 22 teams).	Ja
Calipari had seven players on the Olympic rosters in 2024, the most	
of any coach.	Ha
^ USA: Bam Adebayo, Anthony Davis and Devin Booker ^ CANADA: Shai Gilgeous-Alexander, Jamal Murray and Trey Lyles	PJ
SOUTH SUDAN: Wenyen Gabriel	Ту
• In his career, his players have won each of the six NBA major awards:	Ke
^ 1 NBA Player of the Year	Ту
^ 1 NBA Defensive Player of the Year ^ 1 NBA Sixth Man of the Year	Im
^ 2 NBA Most Improved Players	Nie
^ 3 NBA Rookies of the Year	lsa
$\boldsymbol{\cdot}$ Calipari had more wins in a 10-year period than any other coach in	Br
college basketball history with 327 from 2006-15.	Sh
<ul> <li>Calipari was the fourth-fastest coach to 800 on-court wins, behind Adolph Rupp, Roy Williams and Dean Smith.</li> </ul>	Ty
Calipari was the eighth-fastest NCAA Division I men's basketball	Ca
coach to reach 400 victories at a single school (516 games at UK).	Ch
Calipari's 31 combined regular season and tournament league titles     trail only Mark Few (41) of Consider for most among active seasches	Re
trail only Mark Few (41) of Gonzaga for most among active coaches.	ne D

#### **CALIPARI REACHES 800 CAREER VICTORIES**

With Kentucky's overtime win over Mississippi State on Jan. 25, 2022. John Calipar reached 800 on-court wins. At the time he was one of just 22 coaches, regardless of NCAA level of classification, to reach that barrier. Only 14 coaches have done it with at least 1 seasons at the Division I level. Calipari was the fourth-fastest coach to 800 on-court wins at 1,037 games. Only Adolph

Rupp (972 games), Roy Williams (1.012 games) and Dean Smith (1.029 games) did it faster. Although Calipari is still climbing the charts, he is doing it nearly as fast as anyone else

in NCAA history. When he defeated Mississippi State on Jan. 17, 2024, Calipari became the third-fastest active head coach to 400 wins at a single program, trailing only Bill Self (Kan sas - 484) and Mark Few (Gonzaga - 499). Overall, Calipari needed just 516 games to react 400 wins while at UK to rank the eighth fastest in Division I history.

All-Time Coaching On-Court Wir at the Division I Level (thru 202		Cal	ipari's Milestone On-Cou	rt Wins
<ol> <li>Mike Krzyzewski</li> </ol>	1,202	1	Southern Connecticut	11/26/88
2. Jim Boeheim	1,116	100	Temple	03/11/93
<ol><li>Roy Williams</li></ol>	903	200	at Houston	01/06/01
4. Bob Knight	899	300	at #9 Louisville	02/09/05
5. Dean Smith	879	400	at Tulane	02/20/08
6. Jim Calhoun	877	500	#13 Florida	02/26/11
7. Adolph Rupp	876	600	vs #5 Kansas	11/148/14
8. Bob Huggins	863	700	Illinois-Chicago	11/26/17
9. JOHN CALIPARI (active)	860	800	Mississippi State	01/25/22
Rick Pitino (active)	860			
11. Cliff Ellis	833			
12. Rick Barnes (active)	813			
Bill Self (active)	813			
14. Eddie Sutton	806			

#### PRESIDENT CALIPARI

University of Arkansas head coach John Calipari will serve as the President of the NABC Board of Directors for the 2024-25 season. Calipari's term as President will run through the 2025 Men's Final Four.

In his role as NABC President, Calipari will provide strategic leadership for the NABC Board of Directors on its advocacy work and initiatives that support the coaching community and the game of basketball.

"John Calipari is one of basketball's most impactful leaders, and he has a passion for addressing issues that impact the sport and the coaching profession," said NABC Executive Director Craig Robinson, "Coach Calipari has long been a vocal advocate for coaches from all levels, and I'm confident our entire NABC membership will benefit from his service ir this role.

Calipari first joined the NABC Board of Directors in 2013, and served as its First Vice President last season (2-23-24).

#### FIRST BALLOT HALL OF FAMER

John Calipari joined basketball's fraternity of legends in September of 2015 after being elected to the Naismith Memorial Basketball Hall of Fame on the first ballot. Calipar joined an elite group of basketball players and coaches in the Naismith Hall of Fame, considered to be one of the ultimate honors in the sport.

The Class of 2015 included Calipari, Dick Bevetta, Louie Dampier, Lindsay Gaze, Tom Hein sohn, John Isaacs, Spencer Haywood, Lisa Leslie, Dikembe Mutombo, George Raveling and JoJo White. Calipari was inducted in Springfield, Mass., and nearly 70 of his former players joined him on stage during his acceptance speech.

#### COACH CAL IMMORTALIZED AT UMASS, CLARION, CONFERENCE USA

John Calipari's Hall of Fame rise began at **UMass**, and the school honored his program's breakthrough in the 1990s by unveiling a statue of Calipari on the Amherst campus in Sep tember 2021. Calipari was one of four icons synonymous with UMass basketball to earn the honor. Calipari's statue was unveiled next to Marcus Camby, Julius Erving and the late Jack Leaman outside the Mullins Center.

At UMass. Calibari led the Minutemen to a 193-71 on-court record in his eight seasons as head coach from 1989-96. His .731 career winning percentage remains the best in schoo history. Calipari led UMass to five straight NCAA Tournament appearances from 1992 to 1996 after UMass had gone to the NCAAs only once in the first 81 years of the program His Minutemen made the Atlantic 10's first and only Final Four appearance during the 1996 season, during which they went 35-2 overall and spent 10 weeks ranked No. 1 in the nation Following the 1996 season, Calipari was named National Coach of the Year by the National Association of Basketball Coaches. The Sporting News and Naismith.

Clarion honored Calipari by having a statue erected and naming the basketball court in his honor. Tippin Gymnasium's floor was officially renamed the John V. Calipari Court in September 2021 and is better known as "Coach Cal Court." Calipari started his college playing career at UNC Wilmington before transferring to Clarion in 1981, helping the Golder Eagles reach their first NCAA Division II Tournament in program history that year

In the summer of 2022, Calipari was enshrined into the Conference USA Hall of Fame Calipari was honored by the league for his impressive tenure as head men's basketbal coach at the University of Memphis, where he coached from the 2000-09. Calipari led the Tigers to the 2008 NCAA title game, including an NCAA, single-seasonn record 38 wins. As a result, he earned his second Naismith National Coach of the Year honor, becoming only the second coach to earn the honor multiple times since its inception in 1987. Calipari, the 2009 Sports Illustrated National Coach of the Year, led the Tigers to nine straight 20-wir campaigns and nine consecutive postseason appearances, the only Memphis coach to do that. He posted 252 on-court wins - 28.0 wins per season - as the Tigers' head coach, mak ing him the winningest coach in school history. From 2006-08, the Tigers won 104 games making Calipari the winningest head coach in NCAA Division I history in a three-year span

#### A WOODEN AWARD LEGEND OF COACHING

On Oct. 3, 2023, it was announced that John Calipari would receive the John R. Wooder Award "Legends of Coaching" honor. On April 12, 2024, the newly named Razorback head basketball coach was on hand for the trophy presentation at the Los Angeles Athletic Club

The "Legends of Coaching" honor recognizes coaches who exemplify Coach Wooden's high standard of coaching success and personal integrity. The award was adopted by the Wooden Award Steering Committee in 1999. The honorees are selected based on charac ter, success on the court, graduation rate of student-athletes in their basketball program coaching philosophy, and identification with the goals of the John R. Wooden Award. He will be presented the honor along with the 2024 Wooden Award winners on April 12, 2024. Chairman of the Wooden Award Steering Committee Sam Lagana said, "Coach John Cali pari has been a significant part of the Wooden Award experience, dating back to his first

Abilene Christian 20-7 Alabama Alabama-Birmingham (UAB) 15-3 Albany 2-0 Arizona 1-1 Arizona State 2-1 16-9 Arkansas Arkansas-Little Rock 4-0 1-0 Arkansas-Pine Bluff 1-0 Arkansas State 4-0 Auburn 15-6 ---/93 Austin Peav 6-1 1-3 0-1 Baylor Bellarmine 1-0 Belmont 2-0 Boise Stat 1-0 7-1 Boston Boston College 2-0 1-0 Bradlev Bucknell 1-0 3-0 Buffalo BYU 1-0 Cal State-Northridge 1-0 1-0 Canisius Central Arkansas 1-0 1-0 Central Connecticut State 2-0 Central Florida (UCF) 5-0 Central Michigan 1-0 Charlotte 2-3 Chattanooga 2-0 Christian Brothers 2-0 Cincinnati 6-7 Cleveland State 4-0 Coastal Carolina 1-0 Colorado 1-1 Colorado State 0-1 1-0 Columbia Connecticu 2-5 Coppin State 1-0 1-0 Cornell Dartmouth 1-0 Davidson 1-0 Davton 4-2 DePaul Detroit 1-0 Drexel 2-0 Duke 1-4 13-4 Duquesne East Carolina 7-0 East Tennessee State 4-0 Eastern Kentucky 4-0 Eastern Michigan 2-0 Evansville 0-1 1-0 Fairfield Fairleigh Dickinson 1-0 25-10 Florida Florida A&M 1-0 Florida State Florida Tech 0-1 5-0 Fordham Fort Wayne 1-0 Furman George Mason 1-0 George Washington 8-9 2-1 Georaetown 22-4 Georgia Georgia Tech 2-2 Gonzaga 4-2 Grand Canvon 1-0 Hampton 1-0 Hartford 2-0 Harvard 2-0 High Poin Hofstra 1-0 4-1 Holy Cross Houston 17-3 2-0 Howard Illinois 0-1 1-2 Illinois-Chicago (UIC) 1-0 Illinois State Indiana 3-2 0-1 lowa lowa State 2-0 Jackson State Kansas 5-9

<u>Opponen</u>t

Overall

1-0

CAL	IPARI VS. AL	L OP	PON	IENTS
at ARK			at ARK	<u>Opponent</u>
•	Kansas State	2-2	•	Savannah St
	Keene State Kentucky	1-0 2-4		Seton Hall Siena
-	La Salle	3-0	•	South Carol
-	Lafayette (Pa.)	1-0		South Caroli
-	Lamar	5-0	•	South Florid
-	LIU-Brooklyn	1-0	-	Southern
1-0	Lipscomb	2-0	1-0	Southern Cal
-	Long Beach State Louisiana State (LSU)	1-0 15-5		SMU South Conne
	Louisiana Tech	1-1		Southeaster
-	Louisville	19-8	-	Southern Illi
0-1	Loyola (Md.)	1-0	•	Southern Mis
-	Manhattan	2-0	-	Southwest Te
	Marist	2-0	-	St. Bonavent
	Marquette Marshall	3-1 7-0		St. John's Saint Joseph
-	Maryland	5-3		Saint Mary's
-	Maryland-Eastern Shore	1-0	1-0	Saint Peter's
-	Massachusetts	1-0	-	Stanford
•	Massachusetts-Lowell	2-1	•	Stephen F. Au
	Memphis Miami (Fla.)	1-0 <b>2-1</b>	1-0	Stonehill Stony Brook
	Miami (Ohio)	2-0		Syracuse
1-0	Michigan	3-0	1-0	TCU
•	Michigan State	3-2	•	Temple
	Middle Tennessee	3-0	-	Tennessee
-	Milwaukee	1-0	1-0	Tennessee-M
-	Mississippi (Ole Miss) Mississippi State	19-6 20-1		Tennessee St Tennessee Te
	Mississippi Valley State	1-0	•	Texas
-	Missouri	12-5		Texas-Arlingt
-	Monmouth	2-0	-	Texas-El Paso
-	Montana State	1-0	-	Texas-San /
· ·	Morehead State Mount St. Mary's	3-0 2-0	-	Texas A&M Texas A&M-C
-	Murray State	1-0		Texas Tech
-	Nevada	1-0		Towson
-	New Hampshire	5-0	•	Troy
-	New Mexico	1-0	-	Tulane
•	New Mexico State New Orleans	1-0 1-0	-	Tulsa UCLA
	NJIT	1-0	-	Utah
-	North Carolina	9-4	-	Utah Valley
-	UNC-Asheville	2-0	-	Valparaiso
•	UNC-Greensboro	2-0	•	Vanderbilt
	UNC-Wilmington North Carolina A&T	1-1 1-0	- 1-0	Vermont Villanova
-	North Carolina State	1-0		Virginia
-	North Dakota	1-0	-	VMI
-	North Florida	2-0	-	Virginia Tech
•	North Texas	1-0	•	Wake Forest
•	Northeastern Northern Kentucky	3-1 2-0	-	Washington West Virginia
-	Northwestern State	1-0	-	West virginia Western Ken
	Notre Dame	2-3	-	Wichita State
-	Oakland	2-1	1-0	Winthrop
-	Ohio	1-0	-	Wisconsin
•	Ohio State Oklahoma	1-3 5-1	-	Wofford Wright State
	Oklahoma State	0-2		Xavier
	Old Dominion	2-0	-	Yale
-	Oral Roberts	1-0	-	Totals
-	Oregon State	1-0	-	
-	Pacific	1-0	1-0	CAL
	Penn Penn State	4-0 4-4	-	
-	Pepperdine	1-0	-	Coleman Colise
-	Pittsburgh	2-1	-	Bud Walton Arer
-	Portland	3-0	-	Neville Arena ' O'Connell Cente
-	Princeton	2-0	-	Stegman Colilse
-	Providence	4-1	-	Rupp Arena
-	Purdue Radford	2-1 1-0	-	Maravich Center Black Pavilion
-	Rhode Island	16-2	-	Humphrey Colis
-	Rice	4-0	-	Mizzou Arena *
-	Richmond	1-1	-	Lloyd Noble Cen Colonial Life Are
0-1	Rider	1-0	-	Thompson-Bolin
-	Robert Morris	2-1	-	Moody Center
	Rutgers	11-4		Reed Arena Memorial Gym
-	Saint Louis	<u>⊿-</u>	-	
•	Saint Louis Saint Peter's	4-3 0-1	-	As Opposing Co
-			•	As Opposing Co
•	Saint Peter's	0-1	•	

Santa Clara

1-0

ENTS		
Opponent Sources State	Overall	at ARK
Savannah State Seton Hall	1-0 1-1	-
Siena	4-0	
South Carolina	16-6	
South Carolina State	1-0	-
South Florida (USF)	10-1	-
Southern	1-0	•
Southern Cal	2-0	-
SMU	7-0	-
South Connecticut	1-0	•
Southeastern Louisiana	3-0	-
Southern Illinois Southern Miss	<u>1-0</u> 15-4	
Southwest Texas St.	15-4	
St. Bonaventure	17-1	
St. John's	1-0	-
Saint Joseph's	16-5	-
Saint Mary's College	1-0	-
Saint Peter's	1-0	-
Stanford	3-2	•
Stephen F. Austin	1-0	-
Stonehill	1-0	-
Stony Brook	1-0	-
Syracuse	3-2	-
TCU	13-11	-
Temple Tennessee	22-17	0-1
Tennessee-Martin	5-0	<u>V-I</u>
Tennessee State	1-0	-
Tennessee Tech	1-0	-
Texas	2-2	
Texas-Arlington	3-0	-
Texas-El Paso (UTEP)	5-0	-
Texas-San Antonio	1-0	1-0
Texas A&M	12-5	
Texas A&M-Commerce Texas Tech	1-0 1-0	-
Towson	1-0	
Troy	2-0	1-0
Tulane	16-0	
Tulsa	11-1	-
UCLA	4-5	-
Utah	2-2	-
Utah Valley	2-0	-
Valparaiso	1-0	-
Vanderbilt	27-6	
Vermont	3-0	-
Villanova	2-0	-
Virginia VMI	0-1	
Virginia Tech	3-0	
Wake Forest	2-1	
Washington	1-0	
West Virginia	13-7	-
Western Kentucky	3-0	-
Wichita State	2-0	-
	3-0	-
Winthrop	1-1	-
Wisconsin		
Wisconsin Wofford	2-0	_
Wisconsin Wofford Wright State	1-0	-
Wisconsin Wofford Wright State Xavier	1-0 2-2	-
Wisconsin Wofford Wright State	1-0	11-4

CAL AL S	SE(	; A	K	:N/	12
	TOTAL	MASS	UM	UK	ARK
Coleman Coliseum	5-5	0-0	1-0	4-5	0-0
Bud Walton Arena	8-5	0-0	1-1	7-4	(8-0)
Neville Arena ^	4-6	0-0	0-0	4-6	0-0
O'Connell Center	10-5	0-0	0-0	10-5	0-0
Stegman Colilseum	7-4	0-0	0-0	7-4	0-0
Rupp Arena	0-1	0-1	0-0	(248-26	) 0-0 (
Maravich Center	6-4	0-0	0-0	6-4	0-0
Black Pavilion #	3-1	0-0	0-0	3-1	0-0
Humphrey Coliseum	9-0	0-0	0-0	9-0	0-0
Mizzou Arena *	4-2	0-0	0-0	4-2	0-0
Lloyd Noble Center	1-1	1-1	0-0	0-0	0-0
Colonial Life Arena	5-6	0-0	0-0	5-6	0-0
Thompson-Boling Arena	9-10	0-0	1-2	8-7	0-1
Moody Center	0-0	0-0	0-0	0-0	0-0
Reed Arena	6-3	0-0	0-0	6-3	0-0
Memorial Gym	13-2	0-0	0-0	13-2	0-0
As Opposing Coach	90-55	1-2	3-3	86-49	0-1
	TOT	MASS	UM	UK	ARK
^ AUB Beard-Eaves-Memorial	1-0	0-0	0-0	1-0	0-0
# OM Tad Smith Coliseum	3-2	0-0	11	2-1	0-0
* MIZ Hearnes Center	0-1	0-0	0-0	0-1	

head coaching assignment at UMass. He has supported the Award and stood with his candidates and winners every step of the way. Coach Wooden had an appreciation for Coach Cal that carried through the years and Coach Calipari has demonstrated great reverence for Coach Wooden as both shared a 'players first' mentality, with emphasis on care for the student-athlete and in the value of competitive greatness. John Calipari is a wonderful addition to the fraternity of Wooden Award 'Legends of Coaching' recipients.'

Calipari's on-court success is well publicized and culminted with the highest honor in the sport by being inducted into the Naismith Hall of Fame. Off the court, Coach Calipari's impact has been felt in his community and abroad. In 2012, he founded the John Calipari Foundation which has partnered with many organizations, including: Samaritan's Feet, 4 Paws for Ability, One Parent Scholar House and Team Focus. He has partnered with the American Red Cross to raise millions of dollars to help people affected by disasters such as the 2010 Haitian earthquake, 2012 Superstorm Sandy, and the 2022 flooding in Eastern Kentucky. He helped spearhead the creation of the John McLendon Minority Leadership Initiative, a national coach-driven initiative to provide minorities with a jump-start to their careers.

#### **CALIPARI RECEIVES JEFFERSON AWARD**

John Calipari received the Jefferson Award for Outstanding Public Service in Sports by Multiplying Good on Nov. 2, 2022. For more than 50 years, Multiplying Good has honored those who put others first. Those receiving the Jefferson Award are empowered to do more, while their stories of extraordinary public service inspire others to action. It is an award that underscores impact.

Founded over 50 years ago by Jackie Kennedy Onassis, Sen. Bob Taft Jr., and Sam Beard, Multiplying Good is the world's most foremost and highly celebrated organization focused on and honoring public service.

Other recipients of the Jefferson Award include Arthur Ashe, Tom Brokaw, Larry Fitzgerald, Betty Ford, John Glenn, Bob Hope, Steve Jobs, Shaquille O'Neal, General Colin Powell, John D. Rockefeller and Oprah Winfrey. Calipari is the first men's college basketball coach to receive the honor

#### **CALIPARI NAMED SPORTING NEWS' COACH OF THE DECADE**

Underscored by more victories than any other coach or program, more Final Four appearances, a record number of NBA Draft picks and the 2012 national championship, John Calipari was named the College Basketball Coach of the Decade by Sporting News in January 2020. In a piece penned by national writer Mike DeCourcy, Sporting News credited Calipari for changing the college basketball landscape. Detailing Calipari's success - what DeCourcy described as a "college basketball revolution" - DeCourcy wrote that "no one defined the 2010s in the same way as Calipari ... nor achieved the same degree of consistent success.'

#### **CALIPARI UNRIVALED IN CONFERENCE**

John Calipari has won a combined 16 league regular-season championships in his career (including six Southeastern Conference titles). That is seven more than the next-closest coach in the SEC (Bruce Pearl has nine). Calipari has won a combined 15 conference tournament titles in his career (six in the SEC), 10 more than his closest competitor (Nate Oats with five). Calipari has tallied a 406-131 (75.6%) all-time record within conference play as a head coach and owns a 198-65 (75.3%) record since joining the SEC.

Although he's been publicly outspoken against conference tournaments - only because he doesn't favor playing three or more games on consecutive days to win the tournament - his teams have gotten up for them. Calipari's teams at UMass, Memphis and Kentucky have been to 19 conference championship games in his career, winning a remarkable 15 of them. Calipari is 58-16 (78.4%) all-time in conference tournaments, including 24-8 (75.0%) in the SEC. Calipari ranks third in SEC Tournament wins all-time.

#### THERE'S NO PLACE LIKE HOME

John Calipari-coached teams have posted an all-time record of 473-58 (88.7%) record at home.

Calipari's best home winning streak came when he began his career at UK with a 54-game home win streak at Rupp Arena. He additionally had a 42-game home win streak at UK (2014-17).

He has gone undefeated at home 10 times overall – adding seven times with just one loss – while going undefeated at home in league play 14 times.

#### LIFE AWAY FROM HOME ISN'T SO BAD EITHER

As good as John Calipari's team's have been at home, they're pretty good in hostile environments on the road. His teams are 215-131 (62.1%) overall on the road. However, dating back to the 2005-06 season, Calipari has recorded a 131-65 (66.8%) record on the road. At neutral-site venues, his teams are 167-73 (69.6%) including six seasons with at least 10 neutral-site wins.

#### CALIPARI IN ELITE COMPANY WITH CONFERENCE CHAMPIONSHIPS

When Kentucky clinched a share of the 2017 Southeastern Conference championship, John Calipari became the first NCAA Division I coach to lead three different programs (UMass, Memphis, Kentucky) to five on-court regular-season league titles three different times. ^ UMass won five Atlantic 10 titles (1992, '93, '94, '95 and '96).

- ^ Memphis claimed five Conference USA crowns (2004, '06, '07, '08 and '09).
- ^ Kentucky captured the SEC Championship six times (2010, '12, '15, '16, '17 and '20).

Perhaps more impressive is that Calipari has 31 combined regular-season and tournament championships. That trails only Mark Few of Gonzaga (41 titles) and Kentucky's Adolph Rupp (41) for the most combined championships. Bill Self (Kansas) also has 31 combined titles.

#### CALIPARI AT No. 1

John Calipari is one of just two coaches (Frank McGuire) to lead three programs to a No. 1 ranking in the Associated Press Top 25. Calipari has led 10 of his teams to a No. 1 AP ranking.

- ^ His teams are 110-13 (89.4%) as when ranked #1 by AP #1, including 69-8 at UK, 32-4 at UMass and 9-1 at Memphis
- ^ His 110 victories are the most among active coaches with victories at No. 1
- ^ Has coached 123 career games as #1, 4th-most in NCAA history, trailing Mike Krzyzewski (255), John Wooden (228) and Adolph Rupp (127) ^ Among coaches who have owned a #1 ranking in at least 119 games, Calipari's winning percentage of 89.4% trails only Wooden (95.2%)
- ^ Calipari is 6-5 all-time when playing an AP #1 team

#### DREAM MAKER

As someone who prides himself on helping young men reach their dreams, John Calipari has helped 61 players earn selection in the NBA Draft during his college coaching career, more than any other coach.

- ^ Four No. 1 overall picks (Derrick Rose, John Wall, Anthony Davis and Karl-Anthony Towns) from 2008-16. No other coach had more than 3 ^ In 2010, five of his players were selected in the first round for the first time in NBA history
- ^ His six players in both the 2012 and 2015 NBA drafts are the most in the two-round era
- ^ Churned out 43 first-rounders and 29 lottery picks
- ^ While at Kentucky, 58 of his 73 full-time scholarship players (79.5 success rate) who finished their college careers under Calipari (did not transfer or leave the program early) were either drafted or made an NBA roster This does not include the late Terrence Clarke. ^ Only coach to produce the top two picks in the same draft (2012, Anthony Davis and Michael Kidd-Gilchrist)
- ^ Produced 20 top-10 picks including at least one in 12 straight drafts from 2008-19, the only school to do so during that time period ^ He is the only coach in history to have a former player win each of the following NBA awards: Player of the Year, Rookie of the Year,

Sixth Man of the Year, Most Improved Player of the Year and Clutch Player of the Year ^ Eleven of his former players have combined ot earn 39 NBA All-Star honors, 10 have been tabbed All-NBA (19 times), three were named

NBA Rookie of the Year, and 19 players have made the NBA All-Rookie teams. Rose was named NBA MVP in 2011 and Davis won NBA All-Star MVP honors in 2017.

#### CHANGING FAMILIES LIVES

John Calipari hasn't just signed the best talent in the country; he's been the best at developing that talent, making those players better prepared than anyone else and getting them ready for all things at the next level. The proof is in the numbers.

Entering the 2024-25 NBA season, Calipari's NBA pros have amassed almost \$4 billion in career NBA contracts, which doesn't include endorsement deals and players on overseas contracts. His former players that were on NBA rosters made nearly \$2.3 billion in their career while players on currrent NBA rosters are signed to make \$1.9 billion under current contracts. For the 2024-25 NBA season alone, Cal's players are set to earn over \$475 million.

## **#LaFamilia NBA Awards**

NBA PLAYER OF THE YEAR Derrick Ros

#### NBA ROOKIE OF THE YEAR

2009 Derrick Rose 2010 Tyreke Evans

2016 Karl-Anthony Towns

NBA DEFENSIVE PLAYER OF THE YEAR 2007 Marcus Camby

NBA MOST IMPROVED PLAYER 2021 Julius Randle

2024 Tyrese Maxey

NBA SIXTH MAN OF THE YEAR 2022 Tyler Herro

NBA CLUTCH PLAYER OF THE YEAR 2023 De'Aaron Fox

#### NBA CARES COMMUNITY ASSIST AWARD

Devin Booke 2021 2017 DeMarcus Cousins (offseason) 2016 John Wall

NBA SOCIAL JUSTICE CHAMPION

2024 Karl-Anthony Towns

NBA SPORTSMANSHIP AWARD 2024 Tyrese Maxey

NBA CHAMPION 2020 Anthony Davis 2023 Jamal Murrav

#### ALI-NRA TFAM

- Derrick Rose (1st) 2011
- Derrick Rose (1st) 2012 2015
- Anthony Davis (1st) DeMarcus Cousins (2nd) 2016 DeMarcus Cousins (2nd)
- 2017 Anthony Davis (1st) John Wall (3rd)
- 2018 Anthony Davis (1st)
- Karl-Anthony Towns (3rd) 2020 Anthony Davis (1st)
- 2021 Julius Randle (2nd) 2022 Devin Booker (1st)
- Karl-Anthony Towns (3rd) 2023 Shai Gilgeous-Alexander (1st) De'Aaron Fox (3rd)
- Julius Randle (3rd) 2024 Shai Gilgeous-Alexander (1st) Anthony Daivs (2nd) Devin Booker (3rd)

#### ALL-NBA ROOKIE TEAM

- Marcus Camby (1st) 1997 2010 Tvreke Evans (1st)
- Derrick Rose (1st) 2011 DeMarcus Cousins (1st) John Wall (1st)
- Eric Bledsoe (2nd) 2012 Brandon Knight (1st) 2012
- 2013 Anthony Davis (1st) Michael Kidd-Gilchrist (2nd)
- Nerlens Noel (1st) 2015 Karl-Anthony Towns (1st) 2016 Devin Booker (1st)
- Willie Cauley-Stein (2nd) 2017 Jamal Murray (2nd)
- 2019 Shai Gilgeous-Alexander (2nd) Tyler Herro (2nd) 2020
- PJ Washington (2nd) 2021 Immanuel Quickley (2nd)
- 2024 Cason Wallace (2nd)

JOHN CALIPARI

- 2008 Marcus Camby (1st) 2015 Anthony Davis (2nd) John Wall (2nd) 2017 Anthony Davis (2nd) 2018 Anthony Davis (1st) 2019 Eric Bledsoe (1st) 2020 Anthony Davis (1st) Eric Bledsoe (2nd) Bam Adebayo (2nd) 2021 Bam Adebayo (2nd) Bam Adebayo (2nd) 2022 Bam Adebayo (2nd) 2023
- Anthony Davis (1st) Bam Adebayo (1st) 2024

#### NBA ALL-STAR TEAM

2010 Derrick Rose 2011 Derrick Rose

ALL-NBA DEFENSIVE TEAM

2005 Marcus Camby (2nd) 2006 Marcus Camby (2nd)

2007 Marcus Camby (1st)

- 2012 Derrick Rose
- 2014 Anthony Davis
- John Wall 2015 DeMarcus Cousins
- Anthony Davis John Wall 2016 DeMarcus Cousins
- Anthony Davis John Wall
- 2017 DeMarcus Cousins Anthony Davis
- John Wall DeMarcus Cousins 2018 Anthony Davis Karl-Anthony Towns
- John Wall Anthony Davis 2019 Karl-Anthony Towns
- Bam Adebayo 2020 Devin Booker Anthony Davis
- Devin Booker 2021 Anthony Davis
- Julius Randle 2022 Devin Booker
- Karl-Anthony Towns 2023 Bam Adebavo
- De'Aaron Fox Shai Gilgeous-Alexander Julius Randle
- Bam Adebayo 2024 Devin Booker Anthony Davis Shai Gilgeous-Alexander Tyrese Maxey Julius Randle Karl-Anthony Towns

#### ALL-STAR GAME MVP

2017 Anthony Davis

## RISING STARS CHALLENGE MVP

SLAM DUNK CONTEST WINNER

2010 Tyreke Evans 2011 John Wall 2017 Jamal Murray

2014 John Wall

2019 Hamidou Diallo

**3-POINT CONTEST WINNER** 

2018 Devin Booker 2022 Karl-Anthony Towns

SKILLS CHALLENGE WINNER

2016 Karl-Antony Towns

2009 Derrick Rose

2020 Bam Adebavo

## CALIPARI VS RANKED OPPONENTS (AP RANKING)

			_			
TOTALS - UMass	Overall: 114-99 Overall: 19-12	Home: 39-16 Home: 4-1	Away:		utral: 54-45 eutral: 11-7	- UMass
- UM	Overall: 20-33	Home: 10-6	Away:	3-12 Ne	eutral: 7-15	- UM
- UK <b>- ARK</b>	Overall: 74-51 Overall: 1-3	Home: 25-8 Home: 0-1	Away: <b>Away:</b>		eutral: 35-22 eutral: 1-1	- UK <b>- ARK</b>
Vo #1	Averally (_(	IIMaaaa 2-0	UM: 0-2	111. 2.2	ARK: 0-1	Ao #1
Vs. #1	Overall: 6-6 Home: 1-0	UMass: 3-0 0-0	UM: U-Z 0-0	UK: 3-3 1-0	AKK: U-1 0-0	As #1
	Away: 0-2 Neutral: 5-4	0-0 3-0	0-0 0-2	0-1 2-2	0-1 0-0	
Vs. #2	Overall: 1-6	UMass: 0-1	UM: 0-1	UK: 1-4	ARK: 0-0	As #2
	Home: 0-2 Away: 0-2	0-0 0-0	0-1 0-0	0-1 0-2	0-0 0-0	
V. #2	Neutral: 1-2 Overall: 3-3	0-1	0-0	1-1 UK: 1-2	0-0 ARK: 0-0	As #3
Vs. #3	Home: 1-1	UMass: 1-1 0-0	UM: 1-0 0-0	1-1	0-0	AS #J
	Away: 0-0 Neutral: 2-2	0-0 1-1	0-0 1-0	0-0 0-1	0-0 0-0	
Vs. #4	Overall: 5-6	UMass: 1-0	UM: 1-2	UK: 3-4	ARK: 0-0	As #4
	Home: 1-0 Away: 3-3	0-0 0-0	0-0 1-1	1-0 2-2	0-0 0-0	
Vs. #5	Neutral: 1-3 Overall: 7-5	1-0 UMass: 0-0	0-1 UM: 2-3	0-2 UK: 5-2	0-0 ARK: 0-0	As #5
¥3. #J	Home: 2-1	0-0	2-0	0-1	0-0	A2 #J
	Away: 2-0 Neutral: 3-4	0-0 0-0	0-0 0-3	2-0 3-1	0-0 0-0	
Vs. #6	Overall: 5-6	UMass: 0-2	UM: 2-2	UK: 3-2	ARK: 0-0	As #6
	Home: 3-1 Away: 0-1	0-0 0-0	1-1 0-1	2-0 0-0	0-0 0-0	
Vo #7	Neutral: 2-4 Overall: 5-6	0-2	1-0	1-2	0-0 ARK: 0-0	Ac #7
Vs. #7	Home: 1-0	UMass: 0-1	UM: 1-1 1-0	<b>UK: 4-4</b> 0-0	0-0	As #7
	Away: 1-3 Neutral: 3-3	0-0 0-1	0-0 0-1	1-3 3-1	0-0 0-0	
Vs. #8	Overall: 7-2	UMass: 2-0	UM: 1-0	UK: 4-1	ARK: 0-1	As #8
	Home: 4-0 Away: 1-0	1-0 1-0	1-0 0-0	2-0 0-0	0-0 0-0	
Vs. #9	Neutral: 2-2 Overall: 6-9	0-0 UMass: 0-0	0-0 UM: 2-3	2-1 UK: <b>4-6</b>	0-1 ARK: 0-0	As #9
13. #7	Home: 1-1	0-0	0-0	1-1	0-0	H3 #7
	Away: 1-2 Neutral: 4-6	0-0 0-0	1-1 1-2	0-1 3-4	0-0 0-0	
Vs. #10	Overall: 4-2	UMass: 2-0	UM: 1-0	UK: 1-2	ARK: 0-0	As #10
	Home: 3-0 Away: 1-2	1-0 1-0	1-0 0-0	1-0 0-2	0-0 0-0	
Vs. #11	Neutral: 0-0 Overall: 4-8	0-0 UMass: 1-2	0-0 UM: 1-4	0-0 <b>UK: 2-2</b>	0-0 ARK: 0-0	As #11
13. 111	Home: 2-4	0-0	1-2	1-2	0-0	л <b>у</b> т11
	Away: 0-3 Neutral: 2-1	0-2 1-0	0-1 0-1	0-0 1-0	0-0 0-0	
Vs. #12	Overall: 5-0 Home: 2-0	UMass: 1-0 1-0	UM: 0-0 0-0	<b>UK: 4-0</b> 1-0	ARK: 0-0	As #12
	Away: 0-0	0-0	0-0	0-0	0-0	
Vs. #13	Neutral: 3-0 Overall: 8-4	0-0 UMass: 1-1	0-0 UM: 0-3	3-0 UK: 7-0	0-0 ARK: 0-0	As #13
	Home: 3-1 Away: 1-1	0-1 0-0	0-0 0-1	3-0 1-0	0-0 0-0	N3 1113
	Neutral: 4-2	1-0	0-2	3-0	0-0	
Vs. #14	Overall: 4-6 Home: 0-0	UMass: 1-3 0-0	UM: 0-1 0-0	<b>UK: 2-2</b> 0-0	ARK: 1-0 0-0	As #14
	Away: 1-3 Neutral: 3-3	0-2 1-1	0-1 0-0	1-0 1-2	0-0 1-0	
Vs. #15	Overall: 4-4	UMass: 0-0	UM: 2-2	UK: 2-2	ARK: 0-0	As #15
	Home: 1-2 Away: 1-1	0-0 0-0	0-1 1-1	1-1 0-0	0-0 0-0	
V. #1/	Neutral: 2-1	0-0	1-0	1-1	0-0	
Vs. #16	Overall: 5-3 Home: 1-0	UMass: 0-1 0-0	UM: 1-0 0-0	<b>UK: 4-2</b> 1-0	ARK: 0-0 0-0	As #16
	Away: 2-1 Neutral: 2-2	0-0 0-1	0-0 1-0	2-1 1-1	0-0 0-0	
Vs. #17	Overall: 4-1	UMass: 0-0	UM: 1-0	UK: 3-1	ARK: 0-0	As #17
	Home: 1-0 Away: 1-1	0-0 0-0	1-0 0-0	0-0 1-1	0-0 0-0	
Vs. #18	Neutral: 2-0 Overall: 3-4	0-0 UMass: 0-0	0-0 UM: 0-0	2-0 UK: 3-4	0-0 ARK: 0-0	A. 1140
13. 110	Home: 1-0	0-0	0-0	1-0	0-0	As #18
	Away: 2-3 Neutral: 0-1	0-0 0-0	0-0 0-0	2-3 0-1	0-0 0-0	
Vs. #19	Overall: 5-4	UMass: 1-0	UM: 1-2	UK: 3-2	ARK: 0-0	As #19
	Home: 0-1 Away: 1-2	0-0 0-0	0-0 0-1	0-1 1-1	0-0 0-0	
Vs. #20	Neutral: 4-1 Overall: 2-3	1-0 UMass: 0-0	1-1 UM: 1-2	2-0 UK: 1-1	0-0 ARK: 0-0	As #20
	Home: 0-0	0-0 0-0	0-0	0-0 0-0	0-0	M3 #20
	Neutral: 2-2	0-0	0-1 1-1	1-1	0-0 0-0	
Vs. #21	Overall: 7-3 Home: 3-0	UMass: 3-0 0-0	UM: 0-2 0-0	UK: 4-1 3-0	ARK: 0-0	As #21
	Away: 1-3	1-0 2-0	0-2 0-0	0-1 1-0	0-0 0-0	
Vs. #22	Neutral: 3-0 Overall: 6-3	UMass: 0-0	UM: 1-2	UK: 5-1	ARK: 0-0	As #22
	Home: 3-1 Away: 1-0	0-0 0-0	1-1 0-0	2-0 1-0	0-0 0-0	NJ TEL
W. 1100	Neutral: 2-2	0-0	0-1	2-1	0-0	
Vs. #23	Overall: 2-3 Home: 1-0	UMass: 1-0 0-0	UM: 0-0 0-0	<b>UK: 1-2</b> 0-0	ARK: 0-1 0-0	As #23
	Away: 1-2 Neutral: 1-1	1-0 0-0	0-0 0-0	0-2 1-0	0-0 0-1	
Vs. #24	Overall: 2-1	UMass: 0-0	UM: 0-0	UK: 2-1	ARK: 0-0	As #24
	Home: 1-0 Away: 0-1	0-0 0-0	0-0 0-0	1-0 0-1	0-0 0-0	
Ve #2E	Neutral: 1-0 Overall: 4-1	0-0	0-0 UM: 1-1	1-0 UK: 2-0	0-0 ARK: 0-0	
Vs. #25	Home: 4-0	UMass: 1-0 1-0	1-0	2-0	0-0	As #25
	Away: 0-1 Neutral: 0-0	0-0 0-0	0-1 0-0	0-0 0-0	0-0 0-0	

#### **CALIPARI WHEN RANKED** (AP RANKING) Overall: 621-144 Home: 339-23 Away: 142-66 Neutral: 140-55 Home: 41-3 Home: 85-4 Overall: 110-22 Overall: 148-25 Away: 28-11 Away: 39-7 Neutral: 41-8 24-14 Neutral: Home: 207-16 Home: 6-0 Away: Away: 75-47 **0-1** 75-31 **0-2** Overall: 357-94 Neutral: 6-3 Overall: Overall: 110-13 UMass: 32-4 UM: 9-1 UK: 69-8 ARK: 0-0 Home: Away: Neutral: 50-4 32-4 28-5 5-0-0 11-1 34-16-3 19-3 12-1 9-2 0-0 0-0 4-0 0-0 Overall: 63-4 UMass: 6-0 UM: 23-1 UK: 34-3 ARK: 0-0 28-0 12-1 23-3 Home: 0-0 5-1 Away: Neutral: 1-0 6-0 0-0 13-2 0-0 UMass: 4-0 UM: 16-2 UK: 21-2 ARK: 0-0 0-0 Overall: 41-4 Ноте: 8-0 17-0 Awav: 6-1 0-0 4-1 2-0 0-0 8-3 Neutral: 2-0 4-1 2-7 0-0 **Overall: 36-10** Home: 23-2 UMass: 4-0 UM: 15-2 UK: 17-8 ARK: 0-0 0-0 12-1 3-4 Awav: 6-4 7-4 2-0 1-0 0-0 Neutral: 2-0 3-1 2-3 0-0 ARK: 0-0 Overall: 49-6 UMass: 10-2 UM: 18-1 UK: 21-3 Home: 24-2 10-1 15-3 10-1 4-0 0-0 1-1 5-0 Away: Neutral: 5-0 3-1 7-2 0-0 UMass: 2-1 Overall: 18-8 UM: 2-0 UK: 14-7 ARK: 0-0 Ноте 0-0 0-0 Away: Neutral: 7-5 2-2 0-1 0-0 2-0 5-4 2-2 0-0 0-0 Overall: 17-5 UMass: 5-1 UM: 3-0 UK: 9-4 ARK: 0-0 Home: 6-0 5-0 0-0 Away: Neutral: 1-0 1-0 3-0 3-4 0-0 6-5 0-0 Overall: 40-6 UMass: 11-2 UM: 6-0 UK: 23-4 ARK: 0-0 Home: 21-1 10-3 9-2 0-0 Away: Neutral: 4-1 3-1 4-0 2-2 6-1 0-0 0-0 UMass: 5-0 Overall: 17-3 UM: 3-0 UK: 9-3 ARK: 0-0 Home: 6-0 0-0 0-0 Away: Neutral: 5-1 1-0 1-0 3-1 2.2 3-0 0-0 0-2 0-0 UMass: 2-1 Overall: 20-12 UM: 0-0 UK: 18-11 ARK: 0-0 0-0 Home: 17-3 15-3 Away: Neutral: 2-7 0-1 0-0 2-6 0-0 1-2 0-0 0-0 1-2 0-0 ARK: 0-0 0-0 0-0 UMass: 5-2 UM: 5-1 UK: 11-3 Overall: 21-6 Home: 10-0 5-3 3-0 1-1 1-0 3-2 Away: Neutral: 6-3 1-1 4-1 0-0 Overall: 19-7 UMass: 0-0 UM: 8-3 UK: 11-4 ARK: 0-0 Home: 0-0 Away: Neutral: 7-2 0-0 1-0 6-2 0-0 0-0 1-1 0-0 Overall: 16-5 UMass: 2-0 UM: 5-1 UK: 9-4 ARK: 0-0 Home: 8-0 0-0 12-Away: Neutral: 2-3 1-0 0-0 1-3 0-1 0-0 0-0 Overall: 16-4 UMass: 1-1 UM: 4-0 UK: 11-3 **ARK: 0-0** Home: 0-0 5-2 0-0 Away: Neutral: 2-0 3-2 0-0 2-1 1-1 0-0 1-0 0-0 UMass: 0-0 Overall: 12-0 UM: 0-0 UK: 12-0 **ARK: 0-0** Home: 0-0 Away: Neutral: 4-0 0-0 0-0 4-0 0-0 3-0 0-0 0-0 3-0 0-0 Overall: 20-5 UMass: 0-0 UM: 3-2 ARK: 1-1 UK: 16-2 Home: 13-0-2 1-0 Away: Neutral: 2-4 5-1 2-2 4-0 0-0 0-1 0-0 UK: 8-6 Overall: 12-8 UMass: 2-1 UM: 2-1 ARK: 0-0 0-0 0-0 0-0 0-0 1-0 1-1 5-2 2-3 1-1 6-2 3-4 Away: Neutral: 3-2 2-1 0-0 0-0 Overall: 23-6 UMass: 2-1 UM: 6-1 UK: 14-4 **ARK: 1-0** Home: Away: Neutral: 1-0 13-1 6-3 0-0 1-0 3-0 3-1 9-1 2-2 0-0 4-7 1-1 0-0 3-1 0-0 Overall: 13-6 UMass: 2-2 UM: 2-2 UK: 8-1 ARK: 1-1 Home: 10-0 1-0 Away Neutral: 1-4 1-2 0-0 0-1 0-1 0-1 2-0 0-0 0-1 Overall: 14-5 UMass: 2-0 UM: 5-1 UK: 5-4 ARK: 2-0 Home: 2-0 1-0 Away: Neutral: 3-3 0-0 2-1 1-2 0-0 1-2 1-0 0-0 0-2 0-0 Overall: 4-2 UMass: 0-1 UM: 0-0 UK: 4-1 ARK: 0-0 Home: 0-0 Away 1-2 0-1 0-0 1-1 0-0 Noutral 1-0 ñ-n 1-0 0-0 0-0 UMass: 7-1 ARK: 0-0 0-0 UM: 4-1 Overall: 19-3 UK: 8-1 Home: 5-0 3-1 Awav: 6-2 1-0 2-1 1-0 0-0 ARK: 1-1 1-0 Neutral 1-0 0-0 0-0 Overall: 11-7 UMass: 4-1 UM: 2-2 UK: 4-3 Home: 2-3 0-1 2-1 0-1 0-0 Away: Neutral: 2-2 2-0 0-1 0-1 0-0 **‡24** Overall: 6-4 UMass: 0-0 UM: 6-2 UK: 0-2 ARK: 0-0 0-0 0-0 Home: 0-1 0-0 0-1 0-0 Away: Neutral: 2-2 2-7 0-0 0-0 **Overall: 4-5** UMass: 2-1 ARK: 0-0 UM: 1-1 UK: 1-3 Home: Away: Neutral: 0-0 0-0 0-3 1-1 0-3 0-0 0-0 1-0 0-0 0-1

Cali	par	i's Te	eams in UMass: 17-9	Top 25	5 Mate	ch-Ups
Ног	me:	32-9	4-0	3-3	25-6	0-0
Awa Neu	ay: utral:	14-24 46-37	4-2 9-7	1-5 8-11	9-16 29-18	0-1 0-1
Cali	nar	i's Te	eams in	Top 10	Mate	h-Uns
Over		26-23	UMass: 5-2	UM: 5-5	UK: 16-16	
#1 vs	Top 10:	10-5	2-2	0-1	8-2	0-0
	Top 10:	5-3 3-2	0-0 2-0	3-1 0-1	2-2 1-1	0-0 0-0
	: Top 10: ; Top 10:		2-0	0-1 1-1	0-4	0-0
#5 vs	: Top 10:	5-3	1-0	1-1	3-2	0-0
	: Top 10: : Top 10:	1-2 0-1	0-0 0-0	0-0 0-0	1-2 0-1	0-0 0-0
	: Top 10:		0-0	0-0	1-0	0-0
#9 vs	: Top 10:	0-0	0-0	0-0	0-0	0-0
#10 V.	's Top 10	: 0-2	0-0	0-0	0-2	0-0
Ca	lin	ari A	No Da	nkad T		1 ADV
6d	Шþ		s/Vs Ra	likeu i	edill d	L AKK
CDAN						
		TEAM:	6-3	H: 6-0	A: 0-1	N: 0-2
			<mark>6-3</mark> 1-3	H: 6-0 H: 0-1	<b>A: 0-1</b> A: 0-1	<mark>N: 0-2</mark> N: 1-1
/S RAN Rank: /	IKED Ap/Co	TEAM: Ach	1-3	H: 0-1	A: 0-1	N: 1-1
/S RAN Rank: / Ark	IKED Ap/Co Opp	TEAM: Ach Oppon	1-3 Ent	H: O-1 Date	A: 0-1	N: 1-1 <u>Result</u>
/S RAN Rank: <i>I</i> Ark 16/16	IKED AP/CO OPP	TEAM: Ach Oppon Lipsco	1-3 ENT MB	H: O-1 Date 11/06	A: 0-1	N: 1-1 <u>RESULT</u> W 76 6
<b>IS RAN</b> RANK: 1 ARK 16/16 16/16	IKED AP/CO OPP	TEAM: ACH OPPON Lipsco Vs Bayl	1-3 Ent	H: O-1 Date 11/06 11/09	A: 0-1 /24 /24	N: 1-1 <u>RESULT</u> W 76 6 L 67 7
<b>IS RAN</b> RANK: 1 ARK 16/16 16/16 18/21	IKED AP/CO OPP	TEAM: ACH Oppon Lipsco Vs Bayi Troy	1-3 ENT MB or (Dallas)	H: O-1 DATE 11/06 11/09 11/13/	A: 0-1 /24 /24 /24	N: 1-1 <u>RESULT</u> W 76 6 L 67 7 W 65 4
<b>IS RAN</b> <b>ARK</b> 16/16 16/16 18/21 20/24	IKED AP/CO OPP  8/8 	ACH OPPON Lipsco VS Bayl Troy Pacific	1-3 ENT MB or (Dallas)	H: 0-1 DATE 11/06 11/09 11/13/ 11/18/	A: 0-1 /24 /24 /24 /24	N: 1-1 <u>RESULT</u> W 76 6 L 67 7 W 65 4 W 91 7
/S RAN RANK: 1 16/16 16/16 18/21 20/24 20/24	AP/CO OPP  8/8  	ACH OPPON Lipsco vs Bayi Troy Pacific Little	1-3 MB or (Dallas) ; ROCK	H: 0-1 <u>DATE</u> 11/06 11/09 11/13/ 11/18/ 11/122/	A: 0-1 /24 /24 /24 /24 /24 /24	N: 1-1 <u>RESULT</u> W 76 6 L 67 7 W 65 4 W 91 7 W 79 6
/S RAN RANK: 1 16/16 16/16 18/21 20/24 20/24 19/21	IKED AP/CO <u>OPP</u>  8/8   	TEAM: DACH Lipsco VS Bayi Troy Pacific Little Maryl/	1-3 MB or (Dallas) : ROCK IND EASTERN SI	H: 0-1 11/06 11/09 11/13/ 11/13/ 11/18/ 11/22, HORE 11/25,	A: 0-1 /24 /24 /24 /24 /24 /24 /24	N: 1-1 <u>RESULT</u> W 76 6 L 67 7 W 65 4 W 91 7 W 79 6 W 109 3
<b>IS RAN</b> <b>ARK</b> 16/16 16/16 16/16 18/21 20/24 20/24 20/24 19/21 19/21	IKED AP/CO OPP  8/8    	TEAM: ACH UPSCO vs Bayl TROY PACIFIC LITTLE MARYL/ vs Illini	1-3 ENT MB or (Dallas) ; ROCK AND EASTERN SI bis (Kansas City	H: 0-1 11/06 11/09 11/13/ 11/13/ 11/13/ 11/22, HORE 11/25 /) 11/28,	A: 0-1 /24 /24 /24 /24 /24 /24 /24 /24 /24	N: 1-1 <u>RESULT</u> W 76 6 L 67 7 W 65 4 W 91 7 W 79 6 W 109 3 L 77 9
<b>/S RAN</b> <b>RANK:</b> 16/16 16/16 18/21 20/24 20/24 19/21 19/21 19/21 rv/rv	IKED AP/CO <u>OPP</u>  8/8   	TEAM: ACH UPSCO vs Bayl TROY PACIFIC LITTLE MARYLI vs Illini vs Mich	1-3 ENT MB or (Dallas) ; ROCK AND EASTERN SI bis (Kansas City iigan (NYC/Jimr	H: 0-1 11/06 11/09 11/13/ 11/13/ 11/13/ 11/22, HORE 11/25 /) 11/28, ny V) 12/10	A: 0-1 /24 /24 /24 /24 /24 /24 /24 /24	N: 1-1 <b>RESULT</b> W 76 6 L 67 7 W 65 4 W 91 7 W 79 6 W 109 3 L 77 9 W 89 8
/S RAN RANK: / 16/16 16/16 18/21 20/24 20/24 20/24 19/21 19/21	IKED AP/CO OPP  8/8     14/14	TEAM: ACH UPSCO vs Bayl TROY PACIFIC LITTLE MARYL/ vs Illini	1-3 MB or (Dallas) ROCK ND EASTERN SI Dis (Kansas City igan (NYC/Jimr ID	H: 0-1 11/06 11/09 11/13/ 11/13/ 11/13/ 11/22, HORE 11/25 /) 11/28,	A: 0-1 //24 //24 //24 //24 //24 //24 //24 //24	N: 1-1 <u>RESULT</u> W 76 6 L 67 7 W 65 4 W 91 7 W 79 6 W 109 3 L 77 9

rv/rv 8/8 FLORIDA

## **Active Coaches Record as AP Top-Ranked Coach** Thru 12/01/24

01/11/25

Thru 12/01/24							
	Coach (Schools)						
1.	John (	Calipa	ari (UMass, UM, UK, A	RK)	110-13		
2.	Mark F	Mark Few (Gonzaga)					
3.	Bill Sel	Bill Self (Kansas) (7-2 this year)					
4.	Thad M	latta (	(Ohio State, Butler)		22-3		
5.	Kelvin	Samp	son (Houston)		17-4		
6.			(UConn)		16-1		
	Scott D	rew (	Baylor)		16-4		
8.			ichigan State)		15-5		
			· (Purdue)		15-6		
10.	Sean M	liller (	(Arizona)		12-1		
CA	I IPARI	MILE	ESTONE ON-COURT C	OLI FGIA	TF WINS		
	ERALL	IVII EI					
	11/26/8	0	SOUTHERN CONNECTICUT		84-61		
100			TEMPLE (A10 Championship) at Houston		69-61		
200	01/06/				86-78		
300	02/09/		at #9 Louisville		85-68		
400			at Tulane		97-71		
500			#13 FLORIDA vs #5 Kansas (Indianapolis) ILLINOIS-CHICAGO		76-68		
600	11/18/1	4			72-40		
700	11/26/1	7			107-73		
800	01/25/	22	MISSISSIPPI STATE		(OT) 82-74		
#1 at	t UMass:		HERN CONNECTICUT t UMass • Amherst, Mass.	11/26/88	84-61		
#1 at	t UM:	vs Mia	ami (OH)	11/23/00	60-59		
			t UM • Puerto Rico Shootout	**	(00.00		
GM1 at #1 at ARK: LIPSC			<b>10USTON</b> 11/19/09 t UK • Rupp Arena		102-92		
			<b>OMB</b> t ARK • Bud Walton Arena	11/06/24	76-60		
AT	AT ARKANSAS						
1	11/06/2	24	LIPSCOMB		76-60		

## CALIPARI'S ALL-TIME COLLEGIATE PL VED UNNADC CONFERENCE PI UMASS

	GALIPARI
	IAL PLAYER OF THE YEAR4
<u>UMASS</u> 1996	1 Marcus Camby AP, UPI, USBWA, Wooden, Naismith, NABC,
KENTUC	Rupp, Basketball Times, Sporting News, CBS
2010	John Wall
2012	Adolph Rupp, Yahoo!, Rivals Anthony Davis
LUIL	Adolph Rupp, AP, CBS, Basketball Times,
2022	
	AP, CBS, College Hoops Today, NABC, Naismith, Sporting News, The Athletic, Field of 68, USBWA, USA Today, Wooden
	IAL FRESHMAN OF THE YEAR2
2009	Tyreke Evans
KENTUC	USBWA , CBS, ESPN, Fox, Sporting News
	Reed Sheppard USBWA, NABC, CBS, SI
ALL-AM	ERICANS 25
UMASS	3
1994	Lou Roe Sporting News (2), Basketball Weekly (2) NABC (3)
1995	Lou Roe Wooden (1), Sporting News (1) AP (2), USBWA (2), NABC (2), UPI (2)
1996	Basketball Times (2) Marcus Camby AP (1), USBWA (1), Wooden, NABC (1), UPI (1)
MEMPH	Basketball Times (1), Basketball Weekly (1)
	Dajuan Wagner
2003	AP (HM) Chris Masse
2004	Fox (3), CNNSI (HM) Antonio Burks
2006	AP (HM) Rodney Carney
2007	USBWA (2), ESPN (2) Chris Douglas-Roberts
2008	AP (HM) Chris Douglas-Roberts Wooden, USBWA (1), AP (1), NABC (1), ESPN (1)
	Sporting News (1), Basketball Times (2) Derrick Rose
2009	Wooden, AP (3), NABC (3), Basketball Times (3) Tyreke Evans
KENTUC	ĊBS (3), SI (3), AP (HM)
2010	DeMarcus Cousins
	AP (1), NABC (2), USBWA (2), SN (2) John Wall
2012	AP (1), NABC (1), USBWA (1), SN (1) Anthony Davis
	AP (1), ŃABC (1), USBWA (1), SN (1) Michael Kidd-Gilchrist
2014	USBWA (2), SN (2), AP (3), NABC (3)
	Julius Randle AP (3), NABC (3)
2015	Willie Cauley-Stein AP (1), NABC (1), USBWA (1), SN (1)
	Karl-Anthony Towns AP (2), NABC (2), SN (3)
2016	Jamal Murray AP (3)
	Tyler Ulis AP (1), SN (1), USBWA (2), NABC (2)
2017	Malik Monk
2019	SN (2), USBWA (2), NABC (2), AP (2) PJ Washington
2022	SN (3), USBWA (3), NABC (3), AP (3) Oscar Tshiebwe
2023	SN (1) , USBWA (1), NABC (1), AP (1) Oscar Tshiebwe
2024	SN (3), USBWA (2), NABC (2), AP (2) Antonio Reeves
	SN (3)
<b>COSID/</b> 2016	ACADEMIC ALL-AMERICA

CONFE	ERENCE PLAYER OF TH	HE YEAR	12	ALL-CO	NFERENCE
UMASS			3	UMASS	
1992	Harper Williams			1989	Jim McCoy
	Lou Roe			1990	
MEMPH	Marcus Camby		3	1991	William Herndon Jim McCoy
	Antonio Burks			1771	Harper Williams
2004	Rodney Carney			1992	Jim McCoy
2008	Chris Douglas-Rober	ts			Harper Williams
KENTU			6	1993	
2010	John Wall	Coaches	AP		Harper Williams
	Anthony Davis	Coaches	AP		Tony Barbee
	Tyler Ulis	Coaches	AP	1994	
	Malik Monk Immanuel Quickley	Coaches	AP		Marcus Camby Mike Williams
	Oscar Tshiebwe	Coaches	AP	1995	
2022		0000000			Lou Roe
CONF.	FROSH/NEWCOMER O	OF THE YEAR	20		Donta Bright
UMASS			2		Derek Kellog
1989	Jim McCoy Marcus Camby	Fre	eshman	1996	
		Freshman & Nev			Donta Bright
2002	Dajuan Wagner	Fr	<u>6</u> eshman		Edgar Pailla Carmelo Travieso
2002	Sean Bankes		eshman		Dana Dingle
	Darius Washington		eshman	MEMPH	
	Shawne Williams		eshman		Kelly Wise
2008	Derrick Rose	Fre	eshman		Dajuan Wagner
	Tyreke Evans		eshman		Kelly Wise
	CKY (Coaches - Fros			2003	Chris Massie
	DeMarcus Cousins	C	oaches	2004	Antonio Burks
2010 2011	John Wall Terrence Jones	Coach	AP ies / AP	2004	Sean Banks
	Anthony Davis		ies / AP ies / AP	2005	Antonio Burks Rodney Carney
	Nerlens Noel		ies / AP	2005	Darius Washington Jr.
2014	Julius Randle	Coach	ies / AP	2006	Rodney Carney
2015	Karl-Anthony Towns	Coach	ies / AP		Darius Washington Jr.
2017	манк мопк	Coacr	ies / AP		Shawne Williams
	Kevin Knox	C	oaches	2007	Joey Dorsey
	Tyler Herro		AP		Chris Douglas-Roberts
	Keldon Johnson Reed Sheppard		oaches oaches	2008	Jeremy Hunt Chris Douglas-Roberts
2024	Reeu Sheppulu	C	Juciles	2000	Derrick Rose
CONFE	ERENCE SIXTH MAN O	F THE VEAR	7		Joey Dorsey
UMASS	(A10 Did Not Selec	t a Sixth Man of th	e Year)		Robert Dozier
MEMPH	lis		2	2009	Tyreke Evans
2007	Jeremy Hunt				Antonio Anderson
	Wesley Witherspoon		-	KENTU	Robert Dozier
KENTU			5		DeMarcus Cousins
2012	Darius Miller Kyle Wiltjer		oaches oaches	2010	Patrick Patterson
	Devin Booker		oaches		John Wall
	Antonio Reeves	-	oaches	2011	Terrence Jones
	Rob Dillingham		oaches		Brandon Knight
				2012	
	RENCE DEFENSIVE PL				Michael Kidd-Gilchrist
UMASS Memph		ect a Defensive POY			Terrence Jones Doron Lamb
	Joey Dorsey		3	2013	Nerlens Noel
2007	Joey Dorsey			2013	Julius Randle
2009	Antonio Anderson				James Young
KENTU	CKY		6	2015	Willie Cauley-Stein
2010	John Wall	Coad	ches/AP		Karl-Anthony Towns
	Anthony Davis		ches/AP		Aaron Harrison
	Tyler Ulis	Coad	:hes/AP	2016	Devin Booker Jamal Murray
	Malik Monk		AP	2016	Tyler Ulis
	Immanuel Quickley Oscar Tshiebwe		oaches ches/AP	2017	De'Aaron Fox
2022	Oscal Isliebwe	CUal	,IIES/AF	2011	Malik Monk
					Bam Adebayo
				2018	
				0010	Shai Gilgeous-Alexander
				2019	
					Tyler Herro Keldon Johnson
				2020	Nick Richards
				LULU	Immanuel Quickley
					Tyrese Maxey
				2022	Oscar Tshiebwe
					TyTy Washington Jr.
				2022	Sahvir Wheeler
				2023	Oscar Tshiebwe Antonio Reeves
				2024	Reed Sheppard

2024 Reed Sheppard

Rob Dillingham

2nd Coaches

PLAYER	HONORS	
	CONFERENCE ALL-DEFENSIVE TEAM	
22 3rd	UMASS (A10 Did Not Select an All-Defens MEMPHIS (C-USA Started Team in 2007)	<u>ive leam)</u> 6
1st 3rd	2007 Antonio Anderson Joey Dorsey	
1st	2008 Antonio Anderson	
3rd 1st	Joey Dorsey 2009 Antonio Anderson	
1st	Robert Dozier	12
1st 1st	2010 Patrick Patterson	13
2nd 1st	2011 DeAndre Liggins 2012 Anthony Davis	
3rd	Michael Kidd-Gilchrist	
3rd 1st	2013 Nerlens Noel 2014 Willie Cauley-Stein	
1st	2015 Willie Cauley-Stein	
2nd 2nd	2016 Tyler Ulis 2019 Ashton Hagans	
1st	2020 Ashton Hagans	
1st 2nd	Nick Richards 2021 Isaiah Jackson	
2nd 3rd	2022 Oscar Tshiebwe	
22	CONFERENCE ALL-ROOKIE/FRESHMAN TI	EAM 51
1st 1st	INASS 1990 Tony Barbee	1
1st	Harper Williams	
1st 3rd	1992 Lou Roe 1993 Dana Dingle	
1st	1994 Marcus Camby	
1st 2nd	1995 Derek Kellogg 1996 Gary Lumpkin	
3rd 1st	MEMPHIS	10
1st	2001 Scooter McFadgon 2002 Dajuan Wagner	
3rd 1st	2003 Rodney Carney 2004 Sean Banks	
1st	2005 Joey Dorsey	
2nd 1st	Darius Washington 2006 Chris Douglas-Roberts	
1st 2nd	Shawne Williams	
2110 3rd	2008 Derrick Rose 2009 Tyreke Evans	
1st 2nd	<b>KENTUCKÝ</b> 2010 Eric Bledsoe	34
2nd	DeMarcus Cousins	
36 1st Coaches 1st AP	John Wall 2011 Brandon Knight	
1st Coaches 2nd AP 1st Coaches 1st AP	Terrence Jones	
1st Coaches 1st AP	Doron Lamb 2012 Anthony Davis	
1st Coaches 2nd AP 1st Coaches 1st AP	Michael Kidd-Gilchrist	
1st Coaches 1st AP	2013 Willie Cauley-Stein Archie Goodwin	
2nd Coaches 2nd AP 2nd Coaches	Nerlens Noel Alex Poythress	
1st Coaches 1st AP	2014 Julius Randle	
1st Coaches 1st AP 2nd Coaches	James Young 2015 Devin Booker	
1st Coaches 1st AP 1st Coaches 1st AP	Trey Lyles	
2nd Coaches 2nd AP	Karl-Anthony Towns Tyler Ulis	
2nd Coaches 1st Coaches 1st AP	2016 Jamal Murray 2017 Bam Adebayo	
1st Coaches 1st AP	De'Aaron Fox	
1st Coaches 1st AP 1st Coaches 1stAP	Malik Monk 2018 Shai Gilgeous-Alexander	
2nd Coaches 2nd AP 1st Coaches	Kevin Knox	
r 2nd Coaches	2019 Tyler Herro Keldon Johnson	
1st Coaches 1st AP 2nd Coaches	2020 Tyrese Maxey 2021 Isaiah Jackson	
2nd Coaches	2022 TyTy Washington Jr.	
1st Coaches 1st AP 1st Coaches 1st AP	2023 Chris Livingston Cason Wallace	
2nd Coaches 1st Coaches 1stAP	2024 Rob Dillingham	
2nd Coaches	Reed Sheppard D.J. Wagner	
2nd Coaches 1st Coaches 1st AP		
1st Coaches 1st AP		
2nd Coaches 2nd AP 2nd Coaches		

## **MOST POINTS BY..**

		GE TEAMS	(46 gms)	46-0		
PTS	TEAM	OPPONENT	DATE	RESULT		
118	Kentucky	Marshall	11/24/23	W, 118-82		
117	Kentucky	Alabama	02/24/24	W, 1147-95		
115	Kentucky	vs Arizona State (Atlantis)	11/28/16	W, 115-69		
112	Memphis	Howard	01/03/01	W, 112/42		
111 111	Kentucky	Arkansas Tannasaa Martin	03/02/24	W, 111-102 W, 111-76		
111	Kentucky Memphis	Tennessee-Martin Jackson State	11/25/16 11/16/06	W. 111-76 W. 111-69		
111	Memphis	Eastern Kentucky	12/01/01	W, 111-09 W, 111-74		
110	Kentucky	Auburn	02/21/15	W, 110-75		
109	Arkansas		11/25/24	W, 109-35		
109	Kentucky	at Vanderbilt	02/06/24	W, 109-77		
109	Memphis	Austin Peav	02/22/01	W, 109-68		
108	Kentucky	Marist	11/11/11	W, 108-58		
108	Memphis	Lamar	01/03/09	W, 108-75		
108	Memphis	Lamar	11/28/05	W, 108-83		
107	Kentucky	Tennessee	01/15/22	W, 107-79		
107	Kentucky	UIC	11/26/17	W, 107-73		
106	Kentucky	South Carolina State	11/17/22	W, 106-63		
106	UMass	vs Rutgers (A-10)	03/08/92	W, 106-94		
105	Kentucky	Georgia	01/20/24	W, 105-96		
105	Kentucky	Texas-Arlington	11/19/13	W, 105-76		
105	Memphis	at Tulane	02/18/06	W, 105-65		
105	UMass	Rutgers	01/28/89	W, 105-89		
104	Kentucky	Long Island	11/23/12	W, 104-75		
104	Kentucky	Hartford Austin Denu	12/29/09	W, 104-61		
104 104	Memphis UMass	Austin Peay	11/27/07 11/25/94	W, 104-82		
104	UMass	vs Arkansas (Tipofff Classic) St, Bonaventure	02/22/92	W, 104-80 W, 104-67		
104	Kentucky	vs. North Carolina (Brooklyn)	12/17/16	W, 104 07 W, 103-100		
103	Memphis	Tulane	02/12/05	W, 103-71		
103	UMass	at Dugesne	11/25/64	W, 103-53		
102	Kentucky	vs Indiana (NCAA)	03/23/12	W, 102-90		
102	Kentucky	Sam Houston	11/19/09	W, 102-92		
102	Memphis	Siena	01/03/08	W, 102-58		
102	Memphis	Tennessee-Martin	11/05/07	W, 102-71		
102	Memphis	Savannah State	11/11/04	W, 102-40		
102	Memphis	UAB	01/23/02	W, 102-81		
101	Kentucky	Stonehill	11/17/23	W, 101-67		
101	Kentucky	Clevelnad State	11/23/16	W, 101-70		
101	Kentucky	Lafayette	11/16/12	W, 101-49		
101	Kentucky	Arkansas	01/23/10	W, 101-70		
100	Kentucky	Robert Morris	11/12/21	W, 100-60		
100	Kentucky	Texas A&M	01/03/17	W, 100-58		
100 100	Kentucky	vs ETSU (NCAA) Mariet	03/18/10	W, 100-71 W, 100-61		
100	Memphis	Marist at South Florida	12/02/08 02/07/01	W, 100-81 W, 100-89		
100	Memphis		02/01/01	W, 100-07		
CAL	'S COLLE	GE OPPONENTS	(12 gms)	2-10		
PTS		OPPONENT	DATE	RESULT		
118	Kentucky	vs Duke	11/06/18	L, 84-118		
109	UMass	at Penn State	01/05/89	L, 79-109		
105	UMass	at Duquesne	02/18/89	L, 74-105		
104	UMass	at UConn	01/30/89	L, 75-104		
103	Kentucky	Tennessee	02/03/24	L, 92-103		
103	UMass	at Rutgers	02/24/91	L, 96-103		
103	UMass	at George Washington	01/21/89	L, 77-103		
102	Kentukcy	Arkansas	03/02/24	W, 111-102		
102	Memphis	vs Missouri	03/26/09	L, 91-102		
101	UMass	at George Washington	02/15/90	L, 95-101		
100	Kentcuky	vs North Carolina	12/17/16	W, 103-100		
100	UMass	at Rhode Island	02/09/89	L, 76-100		

## **FEWEST POINTS BY....**

#### **CAL'S COLLEGE TEAMS**

PTS	TEAM	OPPONENT	DATE	RESULT
44	Memphis	Louisville	02/26/05	L, 44-53
44	UMass	at Temple	01/09/93	L, 44-52
45	Memphis	vs UCLA	03/25/06	L, 45-50
46	Memphis	at UAB	02/08/02	L, 46-64
48	Kentucky	vs Vanderbilt	03/15/13	L, 48-64
50	Kentucky	at Notre Dame	11/29/12	L, 50-64
50	UMass	at Marvland	12/02/95	W. 50-47

#### **CAL'S COLLEGE OPPONENTS**

PTS	TEAM	OPPONENT	DATE	RESULT
28	Kentucky	Montana State	11/23/14	W, 86-28
35	Arkansas	Maryland Eastern Shore	11/25/24	W, 109-35
35	UMass	at Temple	01/01/96	W, 59-35
37	Kentucky	Missouri	01/13/15	W, 86-37
37	Memphis	Tulsa	02/11/09	W, 63-37
38	Kentucky	Providence	11/30/14	W, 58-38
39	Kentucky	vs West Virginia	03/26/15	W, 78-39
39	Memphis	Tulsa	03/14/09	W, 64-39

#### **ARKANSAS PLAYER GAME HIGHS • CAL ERA MOST POINTS:** Adou Thiero vs UTSA 12/07/24 26 26 Adou Thiero vs Illinois 11/28/24 24 Boogie Fland vs Oakland 12/30/24 24 Adou Thiero vs Baylor 11/09/24 17, Boogie Fland vs Lipscomb 11/06/24 Season Opener: 17, D.J. Wagner at Tennessee 01/04/25 SEC Opener: SEC Game: 17 (2x), LAST Adou Thiero vs Ole Miss 01/08/25 SEC Tourney: NCAA Tourney: 26, Adou Thiero vs UTSA 12/07/24 Bud Walton: 18, Boogie Fland at Miami 12/03/24 26, Adou Thiero vs Illinois 11/28/24 24, Adou Thiero vs #8 Baylor 11/09/24 Road Game: Neutral Site: Ranked Opp: Freshman: 24, Boogie Fland vs Oakland 12/30/24 Sophomore: 19, Zvonimir Ivisic vs Troy 11/13/24 , Junior: 26 (2x), Adou Thiero vs Illinois and UTSA Senior: 17, Jonas Aidoo vs NC A&T 12/21/24 5th-Yr SR/Grad: 16 Johnell Davis vs UMES 11/25/24 MOST POINTS IN AN SEC GAME: Adou Thiero vs Ole Miss 01/08/25 17 17 D.J. Wagner at Tennessee 01/04/25 15 Johnell Davis vs Ole Miss 01/08/25 14 Boogie Fland vs Ole Miss 01/08/25 MOST POINTS IN A HALF: Boogie Fland (2nd) vs Oakland 12/30/24 Adou Thiero (2nd) vs Illinois 11/28/24 23 18 17 Adou Thiero (2nd) vs UTSA 12/07/24 MOST POINTS OFF THE BENCH: Karter Knox vs UMES 11/25/24 21 19 Zvonimir Ivisic (2nd) vs Troy 11/13/24 15 Trevon Brazile vs Michigan 12/10/24 **MOST FIELD GOALS MADE:** 10 9 (10-15) (9-16) Adou Thiero vs Baylor 11/09/24 Boogie Fland vs Oakland 12/30/24

9 (9-	io) booyier	BOOGIE FIEITU VS OEKIETU IZ/30/24				
8 (8-	10) Adou Th	Adou Thiero vs UTSA 12/07/24				
8 (8-	14) Karter K	Karter Knox vs UMES 11/25/24				
8 (8-	15) Adou Th	iero vs Troy 11/13/214				
		<b>,</b>				
B	EST FIELD	GOAL PERCENTAGE:				
6-9 FGA	1.000(6-6)	Jonas Aidoo vs UCA 12/14/24				
	.778 (7-9)	Adou Thiero vs Little Rock 11/22/24				
10-15 FGA	.800 (8-10)	Adou Thiero vs UTSA 12/07/24				
	.667 (10-15)	Adou Thiero vs Baylor 11/09/24				
	.636 (7-11)	Adou Thiero vs Oakland 12/30/24				
16-20 FGA	.563 (9-16)	Boogie Fland vs Oakland 12/30/24				
	.389 (7-18)	Boogie Fland vs Lipscomb 11/06/24)				
20 PLUS FGA						
	MOST 3-	POINTERS MADE:				

6	(6-7)	Zvonimir Ivisic vs Troy 11/13/24		
5	(5-8)	Boogie Fland vs Oakland 12/30/24		
	BE	DINT PERCENTAGE:		
MIN 5 3PTA	3. <i>I</i>	357 (6-7)	Zvonimir Ivisic vs Troy 11/13/24	
	.6	625 (5-8)	Boogie Fland vs Oakland 12/30/24	
	F	600 (3-5)	Johnell Davis vs UTSA 12/07/24	

		600 (3-5)         Boogie Fland vs Little Rock 11/22/24           600 (3-5)         Boogie Fland vs Baylor 11/09/24	
10 PLUS 3	PTA		
	M	OST FREE THROWS MADE:	
12	(12-21)	Adou Thiero vs Illinois 11/28/24	
10	(10-13)	Adou Thiero vs UTSA 12/07/24	
9	(9-10)	Adou Thiero vs Little Rock 11/22/24	
	MOST	FREE THROWS ATTEMPTED:	
21	(12-21)	Adou Thiero vs Illinois 11/28/24	
13	(10-13)	Adou Thiero vs UTSA 12/07/24	
10	(9-10)	Adou Thiero vs Little Rock 11/22/24	

RESULT

В	EST FREE T	HROW PERCENTAGE:
6-9 FTA	1.000 (6-6)	Boogie Fland vs Michigan 12/10/24
	1.000 (6-6)	Boogie Fland vs Pacific 11/18/24
10-15 FTA	.900 (9-10)	Boogie Fland vs Little Rock 11/22/24
	.769 (10-13)	Adou Thiero vs UTSA 12/07/24
16 PLUS FTA	.571 (12-21)	Adou Thiero vs Illinois 11/28/24

	MOST REBOUNDS:
11	Jonas Aidoo vs NC A&T 12/21/24
10	Adou Thiero vs UTSA 12/07/24
9	Adou Thiero vs Ole Miss 01/08/25
9	Trevon Brazile vs NC A&T 12/21/24
9	Billy Richmond III vs UMES 11/25/24
Season Opener:	8, Trevon Brazile vs Lipscomb 11/06/24
SEC Opener:	5, Adou Thiero and Jonas Aidoo at Tennessee 01/04/25
SEC Game:	9, Adou Thiero vs Ole Miss 01/08/25
SEC Tourney:	
NCAA Tourney:	
Bud Walton:	11, Jonas Aidoo vs NC A&T 12/21/24
Road Game:	5, (4x) Last by Thiero and Aidoo at Tennessee 01/04/25
Neutral Site:	7 (2x), LAST Trevon Brazile vs UCA 12/14/24
Ranked Opp:	9, Jonas Aidoo vs Ole Miss 01/08/25
Freshman:	9, Billy Richmond III vs UMES 11/25/24
Sophomore:	6 (5x), LAST Zvonimir Ivisic vs UCA 12/14/24
Junior:	10, Adou Thiero vs UTSA 12/07/24
Senior:	11, Jonas Aidoo vs NC A&T 12/21/24
olli-ti SR/GIdu.	6 (2x), LAST: Johnell Davis vs Pacific 11/18/24
N	IOST OFFENSIVE REBOUNDS:
5	Jonas Aidoo vs NC A&T 12/21/24
4	Adou Thiero vs Ole Miss 01/08/25
N	IOST DEFENSIVE REBOUNDS:
7	Adou Thiero vs UTSA 12/07/24
7	Trevon Brazile vs UCA 12/14/24
7	Trevon Brazile vs Lipscomb 11/06/24
11	MOST ASSISTS:
11 9	Boogie Fland vs NC A&T 12/21/24 Boogie Fland vs UCA 12/14/24
9 7 (5x)	All by Boogie Fland LAST vs Michigan 12/10/24
	3, Boogie Fland vs Lipscomb 11/06/24
Season opener:	3, Fland, Wagner, Thiero at Tennessee 01/04/25
SEC Opener. SEC Game:	5, Boogie Fland vs Ole Miss 01/08/25
SEC Tourney:	5, Dodgie i laila 13 010 11133 01/00/25
NCAA Tourney:	
Bud Walton:	11, Boogie Fland vs NC A&T 12/21/24
Road Game:	6, Boogie Fland at Miami 12/03/24
Neutral Site:	9, Boogie Fland vs UCA 12/14/24
Ranked Opp:	7 (2x), Boogie Fland LAST vs #14 Michigan 12/10/24
Freshman:	9, Boogie Fland vs UCA 12/14/24
Sophomore:	6, D.J. Wagner vs UCA 12/14/24
Junior:	6, Adou Thiero vs Oakland 12/30/24
Senior:	2 (2x), Jonas Aidoo vs NC A&T 12/21/24
5th-Yr SR/Grad:	6, Johnell Davis vs Illinois 11/28/24
Mag	
	Adou Thiero vs UTSA 12/07/24
	Adou Thiero vs IIIinois 11/28/24
	Boogie Fland vs Oakland 12/30/24
	Adou Thiero vs Baylor 11/09/24
JL (LH U L)	Adda micro va baylor 1/07/24
	MOST STEALS:
6	Adou Thiero vs Little Rock 11/22/24
5	Boogie Fland vs UCA 12/14/24
5	
4	Adou Thiero vs UMES 11/25/24

4	Adou Thiero VS UMES 11/25/24
4	Adou Thiero vs Pacific 11/18/24
4	Boogie Fland vs Pacific 11/18/24
4	D.J. Wagner vs Troy 11/13/24
Season Opener:	3, Adou Thiero vs Lipscomb 11/06/24
SEC Opener:	3, Boogie Fland at Tennessee 01/04/25
SEC Game:	3, Boogie Fland at Tennessee 01/04/25
SEC Tourney:	
NCAA Tourney:	
Bud Walton:	6, Adou Thiero vs Little Rock 11/22/24
Road Game:	2 (2x), LAST Davis and Wagner at Miami 12/03/24
Neutral Site:	5, Boogie Fland vs UCA 12/14/24
Ranked Opp:	3, (2x) LAST Boogie Fland at Tennessee 01/04/25
Freshman:	5, Boogie Fland vs UCA 12/14/24
Sophomore:	4, D.J. Wagner vs Troy 11/13/24
Junior:	6, Adou Thiero vs Little Rock 11/22/24
Senior:	1, Jonas Aidoo vs UTSA 12/07/24
5th-Yr SR/Grad:	2 (3x) LAST: Johnell Davis at Miami 12/03/24

	MOST BLOCKED SHOTS:
6	Trevon Brazile vs Oakland 12/30/24
5	Trevon Brazile vs UCA 12/14/24
5	Zvonimir Ivisic vs Troy 11/13/24
Season Opener:	3, Zvonimir Ivisic vs Lipscomb 11/06/24
SEC Opener:	3, Ivisic and Aidoo at Tennessee 01/04/25
SEC Game:	3, Ivisic and Aidoo at Tennessee 01/04/25
SEC Tourney:	
NCAA Tourney:	
Bud Walton:	6, Trevon Brazile vs Oakland 12/30/24
Road Game:	3, Ivisic and Aidoo at Tennessee 01/04/25
Neutral Site:	5, Trevon Brazile vs UCA 12/14/24
Ranked Opp:	3, Ivisic and Aidoo at Tennessee 01/04/25
Freshman:	2, Billy Richmond III vs Troy 11/13/24
Sophomore:	5, Zvonimir Ivisic vs Troy 11/13/24
Junior:	6, Trevon Brazile vs Oakland 12/30/24
Senior:	3, (2x) LAST Jonas Aidoo at Tennessee 01/04/25
5th-Yr SR/Grad:	1, Johnell Davis vs Lipscomb 11/06/24
	MOST MINUTES:
39:01	Boogie Fland vs Baylor 11/09/24
38:49	D.J. Wagner vs Ole Miss 01/08/25
38:22	D.J. Wagner vs Little Rock 11/22/24
38:03	Boogie Fland vs Little Rock 11/22/24
37:50	D.J. Wagner vs Baylor 11/09/24
Season Opener:	36:15, Johnell Davis vs Lipscomb 11/06/24
SEC Opener:	36:27, D.J. Wagner at Tennessee 01/04/25
SEC Game:	38:49, D.J. Wagner vs Ole Miss 01/08/25
SEC Tourney:	
NCAA Tourney:	
Bud Walton:	38:49, D.J. Wagner vs Ole Miss 01/08/25
Road Game:	36:27, D.J. Wagner at Tennessee 01/04/25
Neutral Site:	39:01, Boogie Fland vs Baylor 11/09/24
Ranked Opp:	39:01, Boogie Fland vs #8 Baylor 11/09/24
Freshman:	39:01, Boogie Fland vs Baylor 11/09/24
Sophomore:	38:49, D.J. Wagner vs Ole Miss 01/08/25
Junior:	
C	37:41, Adou Thiero at Miami 12/03/24
Senior:	37:41, Adou Thiero at Miami 12/03/24 26:34, Jonas Aidoo vs UTSA 12/07/24

5th-Yr SR/Grad: 36:15, Johnell Davis vs Lipscomb 11/06/24

## ARKANSAS TEAM HIGHS/LOWS • CAL ERA:

MUSI FUINIS.				
109	vs UMES 11/25/24	W, 109-35		
95	vs NC A&T 12/21/24	W, 95-67		
92	vs Oakland 12/30/24	W, 92-62		
91	vs Pacific 11/18/24	W, 91-72		

FEWEST POINTS:	
at Tennessee 01/04/25	L, 52-76
vs Troy 11/13/24	W, 65-49
vs Ole Miss 01/08/25	L, 66-73
vs Baylor 11/09/24	L, 67-72

52 65 66

67

24

7

(33-66)

66

	LARGEST MARGIN OF VICT	ORY:
74	vs UMES 11/25/24	W, 109-35
30	vs Oakland 12/30/24	W, 92-62
28	vs NC A&T 12/21/24	W, 95-67
25	vs UCA 12/14/24	W, 82-57

## **SEC - LARGEST MARGIN OF VICTORY:**

	LARGEST MARGIN OF VICTO	RY @ BWA:
74	vs UMES 11/25/24	W, 109-35
30	vs Oakland 12/30/24	W, 92-62
28	vs NC A&T 12/21/24	W, 95-67
SE	C - LARGEST MARGIN OF VIO	CTORY @ BWA:

LARGEST MARGIN IN ROAD VICTORY: 3 at Miami 12/03/24 W. 76-73

SEC - LARGEST MARGIN IN ROAD VICTORY:

LARGEST MARGIN IN NEUTRAL SITE VICTORY: vs UCA 12/14/24 25 W, 82-57

LARGEST MARGIN OF VICTORY SEC TOURNEY:

LARGEST MARGIN OF VICTORY NCAA TOURNEY:

	LARGEST MARGIN OF DEFEAT:	
24	at Tennessee 01/04/25	L, 52-76
13	vs Illinois 11/28/24	L, 77-90
7	vs Ole Miss 01/08/25	L, 66-73
5	vs Baylor 11/09/24	L, 67-72

SEC - LARGEST MARGIN OF DEFEAT: L, 52-76 at Tennessee 01/04/25

LARGEST MARGIN OF DEFEAT @ BWA: vs Ole Miss 01/08/25 L, 66-73

SEC - LARGEST MARGIN OF DEFEAT @ BWA: vs Ole Miss 01/08/25 L, 66-73 7

LARGEST MARGIN OF DEFEAT IN ROAD GAME: 24 at Tennessee 01/04/25 L, 52-76

SEC - LARGEST MARGIN OF DEFEAT IN ROAD GM: 24 at Tennessee 01/04/25 L, 52-76

LARGEST MARGIN OF DEFEAT NEUTRAL SITE:

LARGEST MARGIN OF DEFEAT SEC TOURNEY:

LARGEST MARGIN OF DEFEAT NCAA TOURNEY:

		MOST FIELD GOALS MADE:
40	(40-72)	vs UMES 11/25/24
37	(37-74)	vs NC A&T 12/21/24
35	(35-58)	vs Oakland 12/30/24
	MO	ST FIELD GOALS ATTEMPTED:
74	(37-74)	vs NC A&T 12/21/24
72	(40-72)	vs UMES 11/25/24

vs Michigan 12/10/24

	BE	ST FIELD GO	DAL PERCENTAGE:
30-49	FGA		
50-59 FGA		.603 (35-58)	vs Oakland 12/30/24
		.600 (33-55)	vs UCA 12/14/24
		.596 (31-52)	vs Pacific 11/18/24
60-69	FGA	.540 (34-63)	vs Lipscomb 11/06/24
		.500 (33-66)	vs Michigan 12/10/24
70 PLI	JS FGA	.556 (40-72)	vs UMES 11/25/24
		.500 (37-74)	vs NC A&T 12/21/24
	F	EWEST FIEL	D GOALS MADE:
20	(20-53)	at Tennessee 0	1/04/25
22	(22-59)	vs Ole Miss 01/0	)8/25
24	(24-56)	vs Troy 11/13/24	
24	(24-58)	vs Baylor 11/09/	24
25	(25-53)	vs Little Rock 1	/22/24
	FEW	EST FIELD (	GOALS ATTEMPTED:
52	(31-52)	vs Pacific 11/18/	24
53	(20-53)	at Tennessee 0	1/04/25
53	(28-53)	vs UTSA 12/07/2	4
53	(25-53)	vs Little Rock 1	/22/24
-			
	WO	RST FIELD G	OAL PERCENTAGE:
.373	(22-59)	vs Ole Miss 01/0	)8/25
.377	(20-53)		
.414	(24-58)	vs Baylor 11/09/	24
.429	(24-56)	vs Troy 11/13/24	
		MOST 3-PO	INTERS MADE:
1.4	(14.24)	11/2E/2	4

DEST FIELD COAL DEDCENTACE

14	(14-34)	vs UMES 11/25/2	4
11	(11-23)	at Miami 12/03/2	24
10	(10-22)	vs Oakland 12/3	0/24
10	(10-23)	vs Troy 11/13/24	
	M	OST 3-POINT	ERS ATTEMPTED:
34	(14-34)	vs UMES 11/25/2	
24	(6-24)	vs NC A&T 12/21,	/24
24	(7-24)	vs Little Rock 11	/22/24
		BEST 3-POIN	T PERCENTAGE:
10-19 3	BPTA	.429 (9-21)	vs Pacific 11/18/24
20-29	3PTA	.478 (11-23)	at Miami 12/03/24
		.455 (10-22)	vs Oakland 12/30/24
		.450 (9-20)	vs UCA 12/14/24
30-PL	US 3PTA	.441 (15-34)	vs UMES 11/25/24
		FEWEST 3-P	DINTERS MADE:
4	(4-19)	vs Lipscomb 11/	06/24
5	(5-23)	vs Ole Miss 01/0	18/25
5	(5-15)	vs UTSA 12/07/2	4
5	(5-17)	vs Illinois 11/28/	
5	(5-20)	vs Baylor 11/09/	24

_	<u> </u>	(0 20)	10 54/101 11/07/21	
		FE	WEST 3-POINTERS ATTEMPTED:	
	15	(5-15)	vs UTSA 12/07/24	
	17	(5-17)	vs Illinois 11/28/24	
	19	(4-19)	vs Baylor 11/09/24	
				ĺ

WORST 3-POINT PERCENTAGE:			
.207	(6-29)	at Tennessee 01/04/25	
.211	(4-19)	vs Lipscomb 11/06/24	
.217	(5-23)	vs Ole Miss 01/08/25	
.250	(6-24)	vs NC A&T 12/21/24	
.250	(5-20)	vs Baylor 11/09/24	

		MOST FREE THROWS MADE:	
22	(22-27)	vs Little Rock 11/22/24	
20	(20-25)	vs Pacific 11/18/24	

	MO	ST FREE THROWS ATTEMPTED:	
27	(16-27)	vs Illinois 11/28/24	
27	(22-27)	vs Little Rock 11/22/24	
25	(20-25)	vs Pacific 11/18/24	
	BE	ST FREE THROW PERCENTAGE:	
10-10	TA	924 (14-17) vc Paylor 11/00/24	

20-29 FTA	.800 (20-25)	vs Pacific 11/18/24	
30-PLUS FTA			

	<b>FEWEST FREE THROWS MADE:</b>
(4-7)	vs Lipscomb 11/06/24
(5-0)	at Miami 12/02/24

5	(5-9)	at Miami 12/03/24
6	(6-13)	at Tennessee 01/04/2

	FEV	VEST FREE THROWS ATTEMPTED:
7	(4-7)	vs Lipscomb 11/06/24
q	(7-9)	vs IICA 12/14/24

9 (5-9) at Miami 12/03/24

4

W	ORST FREE THROW PERCENTAGE:
.462 (6-13)	at Tennessee 01/04/25
.500 (7-14)	vs Troy 11/13/24
.556 (5-9)	at Miami 12/03/24
	MOST REBOUNDS:
49	vs UMES 11/25/24
47	vs NC A&T 12/21/24
38	vs UTSA 12/07/24
38	vs Little Rock 11/22/24
	MOST OFFENSIVE REBOUNDS:
14	vs NC A&T 12/21/24
12	vs Michigan 12/10/24
12	vs Baylor 11/09/24
	MOST DEFENSIVE REBOUNDS:
40	vs UMES 11/25/24
30	vs Little Rock 11/22/24
29 (3x)	LAST vs UCA 12/14/24
20	FEWEST REBOUNDS:
29 30	at Tennessee 01/04/25 vs Pacific 11/18/24
30	vs Facilie 17/10/24 vs Troy 11/13/24
31	vs Illinois 11/28/24
01	
	FEWEST OFFENSIVE REBOUNDS:
3	vs Pacific 11/18/24
6	vs Oakland 12/30/24
6	vs Lipscomb 11/06/24
	FEWEST DEFENSIVE REBOUNDS:
20	at Tennessee 01/04/25
21	vs Illinois 11/28/24
21	vs Troy 11/13/24
22	vs Michigan 12/10/24
	MOST ASSISTS:
26	vs NC A&T 12/21/24
23	vs UCA 12/14/24
23	vs UMES 11/25/24
21	vs Oakland 12/30/24
	FEWEST ASSISTS:
9	at Tennessee 01/04/25
10	vs Lipscomb 11/06/24
12 12	vs Ole Miss 01/08/25 vs Illinois 11/28/24
12	vs little Rock 11/22/24
1Z	VS LILLIE NOCK 11/22/24
	MOST STEALS.
16	MOST STEALS: vs Troy 11/13/24
15	vs little Rock 11/22/24
11	vs Lipscomb 11/06/24
10	vs Pacific 11/18/24
	FEWEST STEALS:
2	vs Ole Miss 01/08/25
4	vs NC A&T 12/21/24
5	vs UCA 12/14/24
5	vs UTSA 12/07/24
5	vs Baylor 11/09/24
	MOST BLOCKED SHOTS:
11	vs Troy 11/13/24
10	at Tennessee 01/04/25
10	vs Oakland 12/30/24
	FEWEST BLOCKED SHOTS:
	( ) · · · · · · · · · · · · · · · · · ·
2	at Miami 12/03/24
2	vs Illinois 11/28/24
2 3	vs Illinois 11/28/24 vs Michigan 12/10/24
2	vs Illinois 11/28/24
2 3	vs Illinois 11/28/24 vs Michigan 12/10/24 vs Pacific 11/18/24
2 3 3	vs Illinois 11/28/24 vs Michigan 12/10/24 vs Pacific 11/18/24 MOST TURNOVERS:
2 3	vs Illinois 11/28/24 vs Michigan 12/10/24 vs Pacific 11/18/24

15	at Tennessee 01/04/25
15	vs UTSA 12/07/24
15	vs Pacific 11/18/24

	FEWEST TURNOVERS:
4	vs UMES 11/25/24
6	vs Ole Miss 01/08/25
6	vs NC A&T 12/21/24
11	vs Illinois 11/28/24
11	vs Baylor 11/09/24

29	Chaz Lanier at Tennessee 01/04/25
	Kasparas Jakucionis vs Illinois 11/28/24
	Elijah Fisher vs Pacific 11/18/24 Nijel Pack at Miami 12/03/24
	Malik Dia vs Ole Miss 01/08/25
	Tomislav Ivisic vs Illinois 11/28/24
	Chaz Lanier at Tennessee 01/04/25
	Tuburu Naivalurua vs Oakland 12/30/214
9	Nijel Pack at Miami 12/03/24
28	Ryan Forrest vs NC A&T 12/21/24
21	Landon Glasper vs NC A&T 12/21/24
20	Chaz Lanier at Tennessee 01/04/25
6	Tomislav Ivisic vs Illinois 11/28/24
5	Chaz Lanier at Tennessee 01/04/25
	Jalen Blackmon at Miami 12/03/24
	Jefferson Kouilbaly vs Pacific 11/18/24
	Jayden Nunn vs Baylor 11/09/24
	Landon Glasper vs NC A&T 12/21/24 Chaz Lanier at Tennessee 01/04/25
	Marcus Millender vs UTSA 12/07/24
	Tomislav Ivisic vs Illinois 11/28/24
9	Elias Ralph vs Pacific 11/18/24
7	Kasparas Jakucionis vs Illinois 11/28/24
6	Dre Davis vs Ole Miss 01/08/25
6	Ante Beljan vs Little Rock 11/22/24
6	Mwani Wilkinson vs Little Rock 11/22/24
10	Ante Beljan vs Little Rock 11/22/24
	Malik Dia vs Ole Miss 01/08/25
	Dre Davis vs Ole Miss 01/08/25 Kasparas Jakucionis vs Illinois 11/28/24
	Igor Milicic Jr. at Tennessee 01/04/25 Johnathan Lawson vs Little Rock 11/22/24
	Norchad Omier vs Baylor 11/09/24
10	Matthew Cleveland at Miami 12/03/24
10	Tomislav Ivisic vs Illinois 11/28/24
10	Elias Ralph vs Pacific 11/18/24
6	Igor Milicic Jr. at Tennessee 01/04/25
	Camian Shell vs NC A&T 12/21/24
	Elias Ralph vs Pacific 11/18/24
	Jackson Fields vs Troy 11/13/24
	Igor Milicic Jr. at Tennessee 01/04/25 Tomislav Ivisic vs Illinois 11/28/24
	Danny Wolf vs Michigan 12/10/24 Zakai Zeigler at Tennessee 01/04/25
	Jaylen Murray vs Ole Miss 01/08/25
6	Nijel Pack at Miami 12/03/24
6	Kylan Boswell vs Illinois 11/28/24
6	Tayton Conerway vs Troy 11/13/24
7	Lamar Washington vs Pacific 11/18/24
7	Marcus Rigsby Jr. vs Troy 11/13/24
	Isaiah Lewis vs Little Rock 11/22/24
-	Victor Baldes vs Troy 11/13/24
	Mo Njie vs UTSA 12/07/24
	Tomislav Ivisic vs Illinois 11/28/24
	Zakai Zeigler at Tennessee 01/04/25
	Jahmai Mashack at Tennessee 01/04/25 Jordan Gainey at Tennessee 01/04/25
	Brayden Fagbemim, vs UCA 12/14/24
3	Tre Donaldson vs Michigan 12/10/24
3	Tai'Reon Joseph vs UTSA 12/07/24
3	Tayton Conerway vs Troy 11/13/24
3	Jayden Nunn vs Baylor 11/09/24
	$\begin{array}{c} 23\\ 23\\ 22\\ 21\\ 21\\ 10\\ 9\\ 9\\ 9\\ 9\\ 9\\ 9\\ 9\\ 9\\ 9\\ 9\\ 9\\ 9\\ 7\\ 7\\ 6\\ 6\\ 6\\ 6\\ 6\\ 6\\ 7\\ 7\\ 7\\ 6\\ 6\\ 6\\ 6\\ 6\\ 6\\ 7\\ 7\\ 7\\ 6\\ 6\\ 6\\ 6\\ 6\\ 6\\ 7\\ 7\\ 7\\ 6\\ 6\\ 6\\ 6\\ 6\\ 7\\ 7\\ 7\\ 6\\ 6\\ 6\\ 6\\ 6\\ 7\\ 7\\ 7\\ 6\\ 6\\ 6\\ 6\\ 6\\ 7\\ 7\\ 7\\ 6\\ 6\\ 6\\ 6\\ 6\\ 7\\ 7\\ 7\\ 6\\ 6\\ 6\\ 6\\ 6\\ 7\\ 7\\ 7\\ 6\\ 6\\ 6\\ 6\\ 6\\ 7\\ 7\\ 7\\ 6\\ 6\\ 6\\ 6\\ 6\\ 6\\ 7\\ 7\\ 7\\ 6\\ 6\\ 6\\ 6\\ 6\\ 7\\ 7\\ 7\\ 6\\ 6\\ 6\\ 6\\ 6\\ 7\\ 7\\ 7\\ 6\\ 6\\ 6\\ 6\\ 6\\ 7\\ 7\\ 7\\ 6\\ 6\\ 6\\ 6\\ 6\\ 7\\ 7\\ 7\\ 7\\ 6\\ 6\\ 6\\ 6\\ 6\\ 7\\ 7\\ 7\\ 6\\ 6\\ 6\\ 6\\ 6\\ 7\\ 7\\ 7\\ 6\\ 6\\ 6\\ 6\\ 6\\ 7\\ 7\\ 7\\ 6\\ 6\\ 6\\ 6\\ 6\\ 6\\ 7\\ 7\\ 7\\ 6\\ 6\\ 6\\ 6\\ 6\\ 7\\ 7\\ 7\\ 6\\ 6\\ 6\\ 6\\ 6\\ 6\\ 7\\ 7\\ 7\\ 6\\ 6\\ 6\\ 6\\ 6\\ 6\\ 7\\ 7\\ 7\\ 6\\ 6\\ 6\\ 6\\ 6\\ 6\\ 7\\ 7\\ 7\\ 6\\ 6\\ 6\\ 6\\ 6\\ 6\\ 7\\ 7\\ 7\\ 6\\ 6\\ 6\\ 6\\ 6\\ 6\\ 6\\ 6\\ 7\\ 7\\ 7\\ 7\\ 6\\ 6\\ 6\\ 6\\ 6\\ 6\\ 6\\ 6\\ 7\\ 7\\ 7\\ 7\\ 6\\ 6\\ 6\\ 6\\ 6\\ 6\\ 6\\ 7\\ 7\\ 7\\ 7\\ 6\\ 6\\ 6\\ 6\\ 6\\ 6\\ 6\\ 6\\ 7\\ 7\\ 7\\ 7\\ 6\\ 6\\ 6\\ 6\\ 6\\ 6\\ 6\\ 7\\ 7\\ 7\\ 7\\ 6\\ 6\\ 6\\ 6\\ 6\\ 6\\ 6\\ 6\\ 7\\ 7\\ 7\\ 7\\ 6\\ 6\\ 6\\ 6\\ 6\\ 6\\ 6\\ 6\\ 7\\ 7\\ 7\\ 6\\ 6\\ 6\\ 6\\ 6\\ 6\\ 6\\ 6\\ 6\\ 6\\ 7\\ 7\\ 7\\ 7\\ 6\\ 6\\ 6\\ 6\\ 6\\ 6\\ 6\\ 6\\ 6\\ 7\\ 7\\ 7\\ 6\\ 6\\ 6\\ 6\\ 6\\ 6\\ 6\\ 6\\ 6\\ 6\\ 6\\ 6\\ 6\\$

## OPPONENT TEAM HIGHS/LOWS • CAL ERA: MOST POINTS: 90 87 vs Illinois 11/28/24 vs Michigan 12/10/24 L, 77-90 W, 89-87 at Tennessee 01/04/25 vs Ole Miss 01/08/25 at Miami 12/03/24 76 73 73 L, 52-76 L, 66-73 W, 76-73 FEWEST POINTS: 35 (109-35) vs UMES 11/25/24 49 (65-49) vs Troy 11/13/24

-

			MOST FIELD GOALS MADE:	
3	4	(34-59)	vs Michigan 12/10/24	
3	0	(30-57)	vs Illinois 11/28/24	
2	9	(29-60)	at Miami 12/03/24	
		MO	ST FIELD GOALS ATTEMPTED:	
		MU	SI FIELD QUALS AI IEMPIED:	
7	5	(27-75)	vs NC A&T 12/21/24	
	5 9			
6		(27-75)	vs NC A&T 12/21/24	
6	9	(27-75) (27-69)	vs NC A&T 12/21/24 at Tennessee 01/04/25 vs UMES 11/25/24 vs Oakland 12/30/214	
6	9 51	(27-75) (27-69) (14-61)	vs NC A&T 12/21/24 at Tennessee 01/04/25 vs UMES 11/25/24	

60 (	24-60)	vs Pacific 11/18/24	
	BE	ST FIELD GOA	L PERCENTAGE:
MIN 30 F	GA		
50-PLUS	FGA	.576 (34-59)	vs Michigan 12/10/24
		.520 (30-57)	vs Illinois 11/28/24
60-PLUS	FGA	.483 (29-60)	at Miami 12/03/24
		.400 (24-60)	vs Pacific 11/18/24

÷.			.400 (24 00)	VS F duinu 11/10/24	
			<b>FEWEST FIELD</b>	GOALS MADE:	
	14	(14-61)	vs UMES 11/25/24		
	18	(18-54)			
	21	(21-55)	vs Troy 11/13/24		
		FE	WEST FIELD GO	DALS ATTEMPTED:	
	50	(23-50)	vs Ole Miss 01/08	/25	
	54	(18-54)	vs UCA 12/14/24		
	55	(21-55)			
	57	(30-57	at Miami 12/03/24		
		W	ORST FIELD GO	AL PERCENTAGE:	
	.230	(14-61)	vs UMES 11/25/24		
	.333	(18/54)			
	.360	(27-75)			
,	.379	(22-58)	vs Lipscomb 11/05	5/24	
			MOST 3-POII	NTERS MADE:	
Ì	15	(15-31)	vs Illinois 11/28/24		
	12	(12-35)	vs Pacific 11/18/24		
	10	(10-26)	at Tennessee 01/	04/25	
		Μ	IOST 3-POINTE	RS ATTEMPTED:	
	35	(12-35)			
	31	(15-31)			
	29	(9-29)	at Miami 12/03/24	4	
			<b>BEST 3-POINT</b>	PERCENTAGE:	
Ì	10-19 3	PTA	.444 (8-18)	vs Michigan 12/10/24	
			.333 (9-27)	vs Lipscomb 11/06/24	
	20-29 3PTA		391 (9-23)	vs Ole Miss 01/08/25	

IU IZ JI IA	.444 (0 10)		
	.333 (9-27)	vs Lipscomb 11/06/24	
20-29 3PTA	.391 (9-23)	vs Ole Miss 01/08/25	
	.385 (10-26)	at Tennessee 01/04/25	
	.310 (9-29)	at Miami 12/03/24	
30-PLUS 2PTA	.484 (15-31)	vs Illinois 11/28/24	
	.343 (12-35)	vs Pacific 11/18/24	

	FEWEST 3-POINTERS MADE:	
17)	vs Oakland 12/30/214	

		FEWEST 3-POINTER
2	(2-17)	vs 0akland 12/30/214
3	(3-19)	vs Troy 11/13/24
4	(4-22)	vs NC A&T 12/21/24
4	(4-26)	vs LIMES 11/25/24

18 (8-18) vs Michigan 12/10/24		FE	WEST 3-POINTERS ATTEMPTED:	
	17	(2-17)	vs Oakland 12/30/214	
	18	(8-18)	vs Michigan 12/10/24	
19 (3-19) vs Troy 11/13/24	19	(3-19)	vs Troy 11/13/24	

	WORST 3-POINT PERCENTAGE:
(2-17)	vs Oakland 12/30/214

	v	IUKSI SPUINI PERGENIAGE:
.111	(2-17)	vs Oakland 12/30/214
.154	(4-26)	vs UMES 11/25/24
.158	(3-19)	vs Troy 11/13/24
.182	(4-22)	vs NC A&T 12/21/24

		MOST FREE THROWS MADE:		MOST STEALS:
18	(18-28)	vs Ole Miss 01/08/25	10	at Tennessee 01/04/25
17	(17-23)	vs Little Rock 11/22/24	10	vs Pacific 11/18/24
15	(15-22)	vs Illinois 11/28/24	8	vs UTSA 12/07/24
14	(14-18)	vs UCA 12/14/24	8	vs Troy 11/13/24
			8	vs Lipscomb 11/06/24
	MO	ST FREE THROWS ATTEMPTED:		
28	(18-23)	vs Ole Miss 01/08/25		FEWEST STEALS:
23	(17-23)	vs Little Rock 11/22/24	3	at Miami 12/03/24
22	(15-22)	vs Illinois 11/28/24	4	vs UMES 11/25/24
			- 5	vs Ole Miss 01/08/25
	RE	ST FREE THROW PERCENTAGE:	5	vs NC A&T 12/21/24
10-19 F		.923 (12-13) vs Pacific 11/18/24		
10 17 1		.800 (12-15) at Tennessee 01/04/25		MOST BLOCKED SHOTS:
		.778 (14-18) vs UCA 12/21/24	5	vs Troy 11/13/24
20-29	FTA	.739 (17-23) vs Little Rock 11/22/24	4	vs UTSA 12/07/24
		.682 (15-22) vs Illinois (11.28.24)	4	at Miami 12/03/24
30 PLI	US FTA		4	vs Illinois 11/28/24
	F	EWEST FREE THROWS MADE:		FEWEST BLOCKED SHOTS:
3	(3-8)	vs UMES 11/25/24	0	vs Pacific 11/18/24
4	(4-7)	vs Troy 11/13/24	1 (7x	) LAST at Tennessee 01/04/25
5	(5-5)	vs UTSA 12/07/24		,
6	(6-8)	at Miami 12/03/24		MOST TURNOVERS:
			24	vs Troy 11/13/24
	FFW	EST FREE THROWS ATTEMPTED:	19	vs UMES 11/25/24
5	(5-5)	vs UTSA 12/07/24	19	vs Little Rock 11/22/24
7	(4-7)	vs Troy 11/13/24	19	vs Lipscomb 11/06/24
8	(6-8)	at Miami 12/03/24		
8	(3-8)	vs UMES 11/25/24		
	(5 0)	V3 01123 1723/24	-	FEWEST TURNOVERS:
	WO		5	vs Ole Miss 01/08/25
075		RST FREE THROW PERCENTAGE:	8	vs NC A&T 12/21/24
.375	(3-8)	vs UMES 11/25/24	8	vs Baylor 11/09/24
.529	(9-17)	vs NC A&T 12/21/24	9	vs UCA 12/14/24
.571	(4-7)	vs Troy 11/13/24	9	vs UTSA 12/07/24
		MOST REBOUNDS:		

51 at Tennessee 01/04/25						
41 vs NC A&T 12/21/24						
	37	vs Troy 11/13/24				
	36	vs Ole Miss 01/08/25				
	36	vs Little Rock 11/22/24				
		MOST OFFENSIVE REBOUNDS:				
	24	at Tennessee 01/04/25				

MOST OFFENSIVE REBOUNDS:				
24	at Tennessee 01/04/25			
17	vs NC A&T 12/21/24			
13	vs Little Rock 11/22/24			
13	vs Troy 11/13/24			

	10 110 110 121
	MOST DEFENSIVE REBOUNDS:
30	vs Ole Miss 01/08/25
28	vs Illinois 11/28/24
27	at Tennessee 01/04/25
25	at Miami 12/03/24

	FEWEST REBOUNDS:
22	vs UCA 12/14/24
22	vs UTSA 12/07/24
28	vs Oakland 12/30/214
28	vs Pacific 11/18/24

FEWEST OFFENSIVE REBOUNDS:					
4	vs UTSA 12/07/24				
5	vs Lipscomb 11/06/24				
6	vs Ole Miss 01/08/25				
6	vs UCA 12/14/24				
6	vs Illinois 11/28/24				

FEWEST	<b>DEFENSIVE REBOUNDS:</b>	

- vs UCA 12/14/24 vs Oakland 12/30/214 vs UTSA 12/07/24
- 16 17 18

MOST ASSISTS: 18 at Tennessee 01/04/25						
18	vs Michigan 12/10/24					
16	vs Illinois 11/28/24					
14	at Miami 12/03/24					
14	vs Pacific 11/18/24					

	LEME21 4221212:
3	vs UMES 11/25/24
7	vs NC A&T 12/21/24
7	vs UTSA 12/07/24

# **JOHNELL DAVIS**

6-4, 205, G, Grad. Sr. || Gary, Ind. || 21st Century Charter HS || Florida Atlantic

• First Name is Pronounced: john-ELL ... Known as "Nelly"

- Graduated from FAU in the summer of 2024 with a degree in Business ... Is pursuing a second undergraduate degree in Arts & Sciences at Arkansas
- Son of John and Lucresia Davis ... Older siblings: Sister Jaunesia ... Brothers Jonathan and Jeffrey.
- 2024 NABC All-District 24 first team || 2024 AAC co-Player of the Year || 2024 All-AAC first team || • 2023 NABC All-District 17 first team || • 2023 Conference USA Sixth Player of the Year || • 2023 All-C-USA first team || • 2023 C-USA All-Tournament Team
- · Was slowed in the preseason and later missed two games (NC A&T and Oakland) with a wrist iniury
- Has made at least 3 3-pointers in 5 of his last 8 games played.
- ^ 18-of-41 (.439) from deep over the last 8 ... was 4-of-19 (.211) from deep in GMS 1-5

#### 2024-25 HIGHLIGHTS

Opponent LIPSCOMB

vs Baylor

PACIFIC

LITTLE ROCK

at Miami (FL)

vs Michigan

at Tennesse

OLE MISS

Totals

N.C. A&T OAKLAND

vs Central Arkansas

vs Illinois

TROY

UMES

UTSA

- LIPCOMB: 2nd on the team with 15 points and 2nd in six rebounds
- PACIFIC: Tied for the team lead with six rebounds and made 2-of-3 from deep.
- LITTLE ROCK: Was a team-best +20 in his 31:21 played with two assists and two steals
- UMES: Got on track, hitting his first 3-point attempt and finishing 4-of-7 from deep for 16 points ... Added five rebounds, four assists and two steals.
- •vs ILLINOIS: Dished out a season-high six assists (6 of the team's 12 for the game)
- at MIAMI: Tied for the team lead with five rebounds and twp steals ... Sank 3-of-6 from deep and scored 11 of his 12 points in the second half in the come-from-behind win.
- •vs UTSA: Once again had a strong second half to help the Hogs in the come-from-behind win ... Scored 13 points, 10 in the second half ... Was 4-of-5 from the field (2-of-3 3PT) in the period.
- vs MICHIGAN: Only scored six points (2-of-8 FG; 1-of-4 3PT) with four rebounds but made a big defensive play inside the final three seconds to help preserve the win as he tipped away

**JOHNELL DAVIS 2024-25 GAME STATS** 

250

.000

250

.667

000

.571 .500

.500

.600

250

.500

.000

.429

- a pass to a player at the basket to force a last-second shot, turn-around jumper at the free throw
- OLE MISS: Had 15 points, making three 3-pointers and going 4-of-4 from the line.

Min

36

22

3

33

31

26

3

30

DNP-Inj

DNP-In

389

FG FGA

GS

\* 27

Date

11/06/24

11/09/24 11/13/24

11/18/24

11/22/24

11/28/24

12/03/24

12/07/24 12/10/24

12/14/24

12/21/24

12/30/24

01/04/25

01/08/25

Pct

.222

.333

.600

.200

.625 .333

.571

.714

.571

.000

.444 **44**1

4

93

12

3FG 3A Pct FT FTA Pct



## **PRESEASON HONORS**

 John R. Wooden Award Preseason Top 50 List • 1 of 20 on NABC Division I Player of the Year List • 1 of 50 on Naismith Trophy Player of the Year List I of 50 on Lute Olson Player of the Year Watch List • 1 of 20 on Jerry West Shooting Guard of the Year List

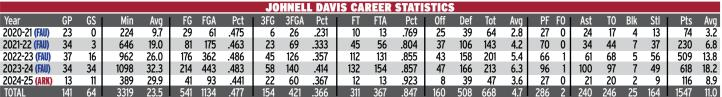
- All-America (3rd Team) CBS Sports
- All-America (3rd Team) Sports Illustrated • All-America (3rd Team) - Fox Sports
- All-America (HM) AP
- All-American (votes) by The Athletic
- · All-SEC (2nd Team) SEC Media
- All-SEC (2nd Team) SEC Coaches
- All-SEC (2nd Team) USA TODAY Network
- #1 overall transfer On3
- #1 "Impact Transfer" by Field of 68
- #2 overall transfer NCAA.com
- #2 overall transfer CBS Sports
- 1 of 30 "Impact Transfers" College Hoops Today
- #22 on Top 100 Players for '24-25 ESPN #49 on Top 100 Players for '24-25 - CBS Sports





03/19/23 • VS Fairleign-Dickinson	29 pts	IZ red
SENIOR (at FAU)		(3)
11/18/23 • BYRANT	17 pts	12 reb
12/02/23 • COLL OF CHARLESTON	24 pts	10 reb
02/08/24 • at UAB	17 pts	11 reb

POINT	S	
Season:	16	vs UMES (11/25/24)
Career:	35	vs Arizona (12/03/23)
SEC:	15	vs Ole Miss (01/08/25)
FG MA		
Season:	7	vs Lipscomb (11/06/24)
Career:	15	vs Arizona (12/03/23)
SEC:	9	vs Ole Miss (01/08/25)
	TEMPT	
Season:	12	vs Lipscomb (11/06/24)
Career:	27	vs Arizona (12/03/23)
SEC:	9	vs Ole Miss (01/08/25)
	NT FG	
Season:	4	vs UMES (11/25/24)
Career:	6 (2x)	LAST vs North Texas (01/28/24)
SEC:	3	vs Ole Miss (01/08/25)
Season:	7 (2x)	LAST vs Ole Miss (01/08/25)
Career:	9 (3x)	LAST vs North Texas (01/28/24)
SEC:	7	vs Ole Miss (01/08/25)
FT MA		LACT
Season:	4 (2x)	LAST vs Ole Miss (01/08/25)
Career:	<b>10</b> 4	vs UAB (01/05/23)
SEC:		vs Ole Miss (01/08/25)
Season: Career:	4 (2x) 11	LAST vs Ole Miss (01/08/25) vs UAB (01/05/23)
SEC:	4	vs Ole Miss (01/08/25)
REBOI		N3 OIC MISS (01/00/23)
	6 (2x)	LAST vs Pacific (11/18/24)
Season: Career:	12 (2x)	
SEC:	3	vs Ole Miss (01/08/25)
ASSIS		VS DIE MISS (01/06/23)
ASSIS Season:	6	vs Illinois (11/28/24)
Career:	8	vs Tulane (01/11/24)
SEC:	1	vs Ole Miss (01/08/25)
STEAL		*5 OIC MISS (01/00/L3)
Season:	2 (3x)	LAST at Miami (12/03/24)
Career:	2 (3X) 5	vs Fairleigh Dickinson (03/19/23)
SEC:		** 1 un leigh Dickinson (03/17/23)
	(ED SH	INTS
Season:	1(2x)	LAST vs UTSA (12/07/24)
Career:	2 (2x)	LAST vs La. Tech (02/03/22)
SEC:		ENOT 13 Eu. 1001 (0E/00/EE)
MINUT	FS	
Season:	36:15	vs Lipscomb (11/06/24)
Career:	48:32	vs Arizona (12/23/23)
SEC:	29:38	vs Ole Miss (01/08/25)



PF

0

40 270

TROPHY

Tot

6 ( Λ

4.5

4

5.0

4.6

4.8 0

4.4

4.1

3

nnr

1.000

.000 .000

000

500

000

.000

000

4 1.000

1.000



15

13 9.3 9.0

15 116

11.5 10.0

9.5

8.0 9.3 8.4

8.9

9.2

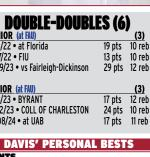
Stl Pts Avg 15.0

Λ

0

0

0 0



BOOGIE FLAND

6-2, 185, G, Fr. || Bronx, N.Y. | Archbishop Stepinac HS

<u>@boogiefland</u> @@boogieee

• First name is Johnuel (pronounced JOHN-well) but has been called "Boogie" since he was six as he was always dancing ... Major: Arts & Sciences • Son of Johnuel Fland and Shakima Smith ... • Has three younger siblings, Brother, RJ Archer, and Sisters Aly Fland and Riley Archer.

• HIGH SCHOOL: 2024 McDonald's All-American || • 2024 Jordan Brand Classic || • 2024 USA Basketball Nike Hoop Summit selection || • Voted Mr. New York Basketball ... • TEAM USA: 2024 USA Basketball Men's Junior National Select Team || Played for 2022 USA Basketball U17 National Team and helped team to a gold medal at the 2022 FIBA U17 World Cup

· · · · · · · · · · · · · · · · · · ·	
LEADS ALL NCAA FROSH IN TOTAL ASSISTS (88) and LEADS ALL NCAA Frosh in Assist/TO Ratio (3.52)	)
Ranks 2nd among all NCAA Frosh in Assists/Gm (5.93)	
IN THE SEC / NCAA:	

• Assists (5.93):		• AST/TO (3.52): 2nd SEC / 14th NCAA	• Minutes (33:54): 2nd SEC	• Steals (1.67): 14th SEC
• FT% (81.1%):	18th SEC	• FG% (41.7%): 18th SEC	• Scoring (15.64): 16th SEC	

#### 2024-25 HIGHLIGHTS

- LIPSCOMB: In his collegiate debut, led the Hogs in scoring with 17 while adding a team-best three assists.
- vs BAYLOR: Pumped in 17 points, making 3-of-5 from deep and 4-of-4 at the line) with a team-best seven assists ... His five rebounds were second best on the team ... Five of his assist and four of his rebounds were in the second half.
- TROY: Scored 12 points, going 2-of-3 from deep) with seven assists and three steals .. Had five second-half assists ... In a decisive 7-0 run, Fland had two assists, a steal and capped the run with a 3-pointer.
- PACIFIC: Scored a then season-high 20-points, going 2-of-4 from deep and 6-of-6 at the line ... Added a season-high four steals.
- LITTLE ROCK: For the second game in a row, eclipsed 20 points with 21, scoring 13 in the first half (5-of-5 FG, 2-of-2 3PT) ... For the third time, dished out a season-high seven assists while adding three steals.
- UMES: Led the team with six assists and scored 16 points (second-best on the team) with five rebounds ... Was 5-of-7 from the field (2-od-2 from 3PT) and 4-of-4 at the line.
- at MIAMI: Led Arkansas with 18 points and six assists in the come-from behind win ... Had 10 points and four assists in the second half ... More specifically, he scored five points in a decisive 8-0 run at the end of the game to help secure the win including two free throws with 2:25 left to tie the game at 71 and, after getting a key defensive rebound, sank a 3-pointer with 1:47 left to give the Hogs a lead it wouldn't surrender ... After Miami scored to get within one, Fland drilled a jumper off the left elbow to provide the 76-73 final score.
   SEC FROSH OF THE WEEK: Led Arkansas in both scoring and assists in victories over #14 Michigan and UCA ... Averaged 18.0 points, 8.0
- assists and 3.5 steals ... vs MICHIGAN: Returned to his hometown ... Scored 20 points with seven assists, against just one turnover, and two steals ... vs MICHIGAN: Returned to his hometown ... Scored 20 points with seven assists, against just one turnover, and two steals ... scored 16 of his 20 points and dished out five of his seven assists as Arkansas turned a 15-point deficit into an 18-point lead ... vs UCA: Had 16 points, a career-high nine assists, a career-high five steals and five rebounds ... Set the tone early with back-to-back steals and layups to put the Razorbacks up 22-7 ... Finished the first half with 13 points ... In the second half, Fland only took three shots but had six assists.
- NC A&T: Recorded his first career double-double with 12 points and 11 assists.
- OAKLAND: Scored a career-best 24 points while making a career-high five 3-pointers ... Scored 23 of his 24 points in the second half (Note, Oakland only scored 23 in the half) ... Was 9-of-10 from the field in the period including 5-of-5 from 3-point range.
- OLE MISS: Tied his career high with six rebounds, adding 14 points and five assists with zero turnovers.

				:	00	GIE	FLAN	D	2024	-25	GA	<u>ME S</u>	LA	S										
Opponent	Date	GS	Min	FG	FGA	Pct	3FG	3A	Pct	FT	FTA	Pct	0	D	Tot	Avg	PF	FO	A	TO	Blk	Stl	Pts	Avg
LIPSCOMB	11/06/24	*	36	7	18	.389	1	8	.125	2	2	1.000	0	3	3	3.0	0	0	3	1	0	1	17	17.0
vs Baylor	11/09/24	*	39	5	13	.385	3	5	.600	4	4	1.000	1	4	5	4.0	2	0	7	0	0	1	17	17.0
TROY	11/13/24	*	33	3	7	.429	2	3	.667	4	8	.500	0	0	0	2.7	0	0	7	4	0	3	12	15.3
PACIFIC	11/18/24	*	31	6	10	.600	2	4	.500	6	6	1.000	1	2	3	2.8	3	0	3	2	0	4	20	16.5
LITTLE ROCK	11/22/24	*	38	6	11	.545	3	5	.600	6	7	.857	1	3	4	3.0	3	0	7	4	0	3	21	17.4
UMES	11/25/24	*	27	5	7	.714	2	2	1.000	4	4	1.000	0	5	5	3.3	1	0	6	0	0	1	16	17.2
vs Illinois	11/28/24	*	25	2	12	.167	0	3	.000	4	5	.800	0	4	4	3.4	4	0	1	2	0	0	8	15.9
at Miami (FL)	12/03/24	*	33	6	13	.462	4	9	.444	2	2	1.000	0	4	4	3.5	3	0	6	2	0	0	18	16.1
UTSA	12/07/24	*	31	3	11	.273	0	3	.000	0	1	.000	1	5	6	3.8	1	0	7	4	0	1	6	15.0
vs Michigan	12/10/24	*	37	6	18	.333	2	7	.286	6	6	1.000	0	1	1	3.5	0	0	7	2	0	2	20	15.5
vs Central Arkansas	12/14/24	*	34	7	11	.636	2	4	.500	0	0	.000	0	5	5	3.6	2	0	9	1	0	5	16	15.5
N.C. A&T	12/21/24	*	36	5	10	.500	1	6	.167	1	1	1.000	0	3	3	3.6	1	0	11	2	0	1	12	15.3
OAKLAND	12/30/24	*	36	9	16	.563	5	8	.625	1	2	.500	0	2	2	3.5	0	0	6	0	0	0	24	15.9
at Tennessee	01/04/25	*	35	5	15	.333	2	9	.222	0	0	.000	3	0	3	3.4	2	0	3	1	0	3	12	15.6
OLE MISS	01/08/25	*	36	5	20	.250	1	8	.125	3	5	.600	1	5	6	3.6	1	0	5	0	0	0	14	15.5
Totals		15	507	80	192	.417	30	84	.357	43	53	.811	8	46	54	3.6	23	0	88	25	0	25	233	15.5







## **PRESEASON HONORS**

 1 of 20 on Jerry West Shooting Guard of the Year Watch List

• #8 "Impact Freshman" by Field of 68

	DOUE	<b>SLE-DOUBLES (1)</b>
FRESH	ΜΔΝ	(1)
	4 • vs NC	
12/21/2	4 • 15 110	
	AND'	'S PERSONAL BESTS
POINT	S	
Career:	24	vs Oakland (12/30/24)
SEC:	14	vs Ole Miss (01/08/25)
FG MA	DE	
Career:	9	vs Oakland (12/30/24)
SEC:	5 (2x)	LAST vs Ole Miss (01/08/25)
FG AT	TEMP1	
	20	vs Ole Miss (01/08/25)
SEC:	20	vs Ole Miss (01/08/25)
		MADE
Career:	5	vs Oakland (12/30/24)
SEC:	2	at Tennessee (01/04/25)
		TEMPTS
Career:	9	at Miami (12/03/24)
SEC:	9	at Tennessee (01/04/25)
FT MA		
Career:	6 (3x)	LAST vs Michigan (12/10/24)
SEC:	3	vs Ole Miss (01/08/25)
	TEMPI	
Career: SEC:	<b>8</b> 5	vs Troy (11/13/24) vs Ole Miss (01/08/25)
REBO	-	VS DIE MISS (01/06/25)
Career:	6 (2x)	LAST vs Ole Miss (01/08/25)
SEC:	6	vs Ole Miss (01/08/25)
ASSIS	-	13 OIC mi33 (01/00/L3)
Career:	11	vs NC A&T (12/21/24)
SEC:	3	at Tennessee (01/04/25)
STEAL	•	at 1511153566 (0110 1120)
Career:	5	vs UCA (12/14/24)
SEC:	3	at Tennessee (01/04/25)
	CED SI	
Career:		
SEC:		
MINUT	ES	
Career:	39:01	vs Baylor (11/09/24)
SEC:	35:41	at Tennessee (01/04/25)

								BO	OGIE	FLAN	D C	AREER	STATI	STICS	5									
Year	GP	GS	Min	Avg	FG	FGA	Pct	3FG	3FGA	Pct	F	T FTA	Pct	0ff	Def	Tot	Avg	PF F(	Ast	T0	Blk	Stl	Pts	Avg
2024-25	15	15	507	33.8	80	192	.417	30	84	.357	4	3 53	.811	8	46	54	3.6	23 (	88	25	0	25	233	15.5

## 3 ADOU THIERO 6-8, 220, F, Jr. || Pittsburgh, Pa. || Quaker Valley HS || Kentucky

$\mathbb{X}$	@Adou	<b>Thiero</b>
Concession in the local division in the loca	0.1	



• Name is Pronounced: uh-DEW thEErow (like Hero) ... Major: Communications ... Son of Almamy Thiero and Mariam Sy, both natives of Mali ... Has three sisters, Oumou, Yassa, Nudiya ... Chose No. 3 because it was the same number his father wore ... His father played for Coach Calipari at Memphis (2002-06) ... His mother was a star at NAIA Oklahoma City University before being drafted No. 33 overall in the 2006 WNBA Draft by the Washington Mystics.

•Has tied or set a career-bests in almost every stat (except rebounds and blocks) in 10 of the 12 games he played this season

#### • IN THE SEC/NCAA RANKINGS:

FG% (.608): 1st SEC / 20th NCAA
 Scoring (16.92): 11th SEC
 \* - missed one game due to illness

- FT Att (86 \*): 4th SEC • Steals (2.0): 8th SEC / 52nd NCAA
- FT Made (57): 9th SEC • FG Made (87 \*): 9th SEC
  - FU Mdue (O/ \*): 9th SE

#### 2024-25 HIGHLIGHTS

- LIPSCOMB: Tied his then career high with three steals
- vs BAYLOR: Had a then career-high 24 points, making career-highs with 10 FG and 3 3PT ... Also led the team with six rebounds while adding two assists and two blocked shots ... Scored six of Arkansas' 11 points in an 11-2 run to start the second half to tie the game at 42.
- TROY: Tied for the team lead with 19 points and led the team with seven rebounds ... 12 of the points and six of the rebounds came in the second half ... During a decisive 7-0 run, Thiero had an alley-oop dunk, a fastbreak layup and assist on a Boogie Fland 3-pointer.
- PACIFIC: Led the team with 23 points and tied for the team lead with six rebounds and four steals ... The four steals were then a career high ... Was 8-of-10 from the field with six dunks and going 1-of-2 from 3-point range ... Was 6-of-7 from the line.
- LITTLE ROCK: Led the team with 23 points thanks to career-highs in free throws made (9) and attempts (10) ... Also led the team with eight rebounds and a career-high six steals ... Was 7-of-9 from the field with four dunks ... Scored 16 of his points in the second half,
   UMES: Dished out a then career-high five assists with four steals and 11 points ... Was a team-best +66 in 26:01 played.
- vs ILLINOIS: Scored a career-high 26 points, including 18 in the second half ... Also made a career-high 12 free throws while attempting a career-high 21 free throws ... Also tied for the team lead with six rebounds ... Tied his career-high with five assists ... Played all 20 minutes of the second half.
- UTSA: Led an impressive second-half charge in the come-from-behind win ... Recorded his first double-double of the season as he tied his career high with 26 points while grabbing 10 rebounds ... Did not miss a shot in the second half (5-of-5 FG and 7-of-7 FT) while scoring 17 of his 26 points ... Added six rebounds and two assists in the second half.
- vs MICHIGAN: Despite battling severe illness, started, played 22 minutes and scored 13 points with four rebounds ... Also had a key steal
  and deflection in the run to start the second half.
- OAKLAND: Scored 20 points (16 in the first half) ... Had a career-high six assists ... Added six rebounds, three steals and tied a season-high with two blocked shots.
- at TENNESSEE: Tied for the team lead in rebounds (5) and assists (3) ... His three assists tied an SEC high as did his two steals ... Added two blocked shots.

					AD0	U TI	HER	0 2	024-	25 (	GAN	IE S'	A	S										
Opponent	Date	GS	Min	FG	FGA	Pct	3FG	3A	Pct	FT	FTA	Pct	0	D	Tot	Avg	PF	FO	A	TO	Blk	Stl	Pts	Avg
LIPSCOMB	11/06/24	*	19	4	6	.667	0	1	.000	0	2	.000	1	3	4	4.0	3	0	1	0	0	3	8	8.0
vs Baylor	11/09/24	*	31	10	15	.667	2	4	.500	2	4	.500	2	4	6	5.0	4	0	2	2	2	1	24	16.0
TROY	11/13/24	*	33	8	15	.533	1	4	.250	2	4	.500	2	5	7	5.7	2	0	1	3	1	1	19	17.0
PACIFIC	11/18/24	*	29	8	10	.800	1	2	.500	6	7	.857	1	5	6	5.8	3	0	2	1	0	4	23	18.5
LITTLE ROCK	11/22/24	*	29	7	9	.778	0	1	.000	9	10	.900	2	6	8	6.2	4	0	0	5	2	6	23	19.4
UMES	11/25/24	*	26	4	8	.500	0	2	.000	3	3	1.000	1	3	4	5.8	1	0	5	1	0	4	11	18.0
vs Illinois	11/28/24	*	35	7	13	.538	0	2	.000	12	21	.571	1	5	6	5.9	3	0	1	2	0	1	26	19.1
at Miami (FL)	12/03/24	*	37	3	10	.300	0	2	.000	1	3	.333	1	3	4	5.6	0	0	5	1	0	0	7	17.6
UTSA	12/07/24	*	30	8	10	.800	0	1	.000	10	13	.769	3	7	10	6.1	1	0	3	2	1	0	26	18.6
vs Michigan	12/10/24	*	22	6	9	.667	1	2	.500	0	0	.000	2	2	4	5.9	1	0	0	2	0	1	13	18.0
vs Central Arkansas	12/14/24	DI	NP-illne	SS																				
N.C. A&T	12/21/24	*	19	5	8	.625	1	1	1.000	3	4	.750	2	2	4	5.7	2	0	0	0	1	0	14	17.6
OAKLAND	12/30/24	*	30	7	11	.636	0	1	.000	6	6	1.000	1	5	6	5.8	3	0	6	3	2	3	20	17.8
at Tennessee	01/04/25	*	25	3	7	.429	0	2	.000	0	4	.000	0	5	5	5.7	4	0	3	2	2	2	6	16.9
OLE MISS	01/08/25	*	28	7	12	.583	0	0	.000	3	5	.600	4	5	9	5.9	3	0	2	1	1	2	17	16.9
Totals		14	393	87	143	.608	6	25	.240	57	86	.663	23	60	83	5.9	34	0	31	25	12	28	237	16.9



## **DOUBLE-DOUBLES (2)**

	,_	-
SOPHOMORE (at Kentucky)		(1)
11/14/23 • vs Kansas	16 pts	13 rebs
JUNIOR (at Arkansas)		(1)
12/07/24 • vs UTSA	26 pts	10 rebs

## THIERO'S PERSONAL BESTS

POINT	S	
Season:	26 (2x)	LAST vs UTSA (12/07/24)
Career:	26 (2x)	LAST vs UTSA (12/07/24)
SEC:	14	at Auburn (02/17/24)
FG MA		
Season:	10	vs Baylor (11/09/24)
Career:	10	vs Baylor (11/09/24)
SEC:	5 (2x)	LAST at Miss State (02/27/24)
	TEMPT	
Season:	15 (2x)	LAST vs Troy (11/13/24)
Career:	15 (2x)	LAST vs Troy (11/13/24)
SEC:	9 (2x)	LAST at Miss State (02/27/24)
3-POI		
Season:	2	vs Baylor (11/09/24)
Career: SEC:	<b>2</b> 1 (6x)	vs Baylor (11/09/24) LAST at Miss State (02/27/24)
		EMPTS
Season:	4 (2x)	LAST vs Troy (11/13/24)
Career:	4 (2x) 4 (2x)	LAST at Troy (11/13/24)
SEC:	4 (2)	LAST at Miss State (02/27/24)
FT MA		
Season:	12	vs Illinois (11/28/24)
Career:	12	vs Illinois (11/28/24)
SEC:	7	vs Tennessee (02/03/24)
	TEMPT	
Season:	21	vs Illinois (11/28/24)
Career:	21	vs Illinois (11/28/24)
SEC:	8	vs Tennessee (02/03/24)
REBO	UNDS	
Season:	10	vs UTSA (12/07/24)
Career:	13	vs Kansas (11/14/23)
SEC:	9	at LSU (02/21/24)
ASSIS		
Season:	6	vs Oakland (12/20/24)
Career:	6	vs Oakland (12/20/24)
SEC:	3 (4x)	LAST at Tennessee (01/04/25)
STEAL		D : (: /// ko/o)
Season:	4	vs Pacific (11/18/24)
Career:	4	vs Pacific (11/18/24)
SEC:	2 (4x)	LAST at Tennessee (01/04/25)
Season:	2 (3x)	LAST vs Oakland (12/30/24)
Career:	4 (2x)	LAST at LSU (02/21/24)
SEC:	4 (2x)	at LSU (02/21/24)
		at Niami (12/02/24)
Season:	37:41	at Miami (12/03/24) at Miami (12/03/24)
Career:	37:41 32:36	
SEC:	32.30	at Auburn (02/17/24)

								A	DOU 1	HIER	O CAR	EER S	STATIS	TICS											
Year	GP	GS	Min	Avg	FG	FGA	Pct	3FG	3FGA	Pct	FT	FTA	Pct	Off	Def	Tot	Avg	PF	F0	Ast	T0	Blk	Stl	Pts	Avg
2022-23 (UK)	20	0	190	9.5	10	29	.345	3	9	.333	23	33	.697	16	21	37	1.9	26	0	8	13	6	9	46	2.3
2023-24 (UK)	25	19	536	21.4	65	132	.492	7	22	.318	44	55	.800	38	86	124	5.0	52	0	28	17	27	17	181	7.2
2024-25 (ARK)	14	14	393	28.1	87	143	.608	6	25	.240	57	86	.663	23	60	83	5.9	34	0	31	25	12	28	237	16.9
TOTAL	59	33	1119	19.0	162	304	.533	16	56	.286	124	174	.713	77	167	244	4.1	112	0	67	55	45	54	464	7.9

# TREVON BRAZILE

6-10, 230, F, Jr. || Springfield, Mo. || Kickapoo HS || Missouri

• Name is Pronounced: Trev-In "Brazil" ... Major: Communications • The son of Phillip Brazile and Melissa Baldwin

- Siblings: Phillip Brazile II, Brittany Brazile, Reece Winn, Tamia Brazile, Mariah Fuller, Prince Fuller.
- Only played nine games in 2022-23 before suffering a season-ending knee injury to redshirt • PARTICIPATED IN THE 2024 NBA DRAFT COMBINE
- Missed two-plus games after rolling his ankle early in the Troy win ... Returned vs UMES.
- Team is 3-0 in his three starts (Troy, Miami, UCA) and 6-1 when he is the first sub
- Ranks 6th (SEC) and 59th (NCAA) in blocked shots at 1.69
- •Over the last 5 games ... Has 16 Blocked Shots

#### 2024-25 HIGHLIGHTS

- LIPSCOMB: Led the team with eight rebounds ... Added two steals
- vs BAYLOR: Only Razorback with a positive plus/minus at 1 in 21:46 played.
- # • TROY: Got his first start of the season but only played 9:25 before exiting with an ankle injury in the first half .. Still managed to grab five rebounds, get two steals and block two shots.
- at MIAMI: In his second start of the season, tied for the team with five rebounds, adding six points (3-of-4 shooting) and a steal.
- vs MICHIGAN: Had his best overall game of the season ... Had a career-high three steals with a season-high 13 points (6-of-8 FG; 1-3 3PT) ... His highlight-reel dunk was #4 Play of the Day on ESPN ... Came up with a huge blocked shot with 15 seconds left and hit a free throw with 14 ticks left to provide the eventual 89-87 final score.
- vs UCA: Continued his strong play with 11 points, team-best seven rebound and a season-best five blocked shots.
- NC A&T: Just missed a double-double with 11 points (5-of-6 FG) and a season-high nine rebounds ... Tied a career-high with three assists and added three blocked shots.
- OAKLAND: Continued his strong play with a career-high six blocked shots and leading the team with eight rebounds ... Added nine points.

				TR	EVO	)N B	RAZ	1.2	202	4-2	5 G/	AME	ST/	TS	i									
Opponent	Date	GS	Min	FG	FGA	Pct	3FG	3A	Pct	FT	FTA	Pct	0	D	Tot	Avg	PF	FO	A	TO	Blk	Stl	Pts	Avg
LIPSCOMB	11/06/24		23	3	5	.600	0	0	.000	0	0	.000	1	7	8	8.Ó	2	0	1	1	0	2	6	6.Ó
vs Baylor	11/09/24		22	2	3	.667	0	1	.000	0	1	.000	1	2	3	5.5	3	0	1	1	1	1	4	5.0
TROY	11/13/24	*	9	2	4	.500	0	1	.000	0	0	.000	2	3	5	5.3	0	0	0	0	2	2	4	4.7
PACIFIC	11/18/24	DN	(P-Inj																					
LITTLE ROCK	11/22/24	DN	(P-Inj																					
UMES	11/25/24		12	1	2	.500	0	0	.000	0	0	.000	0	1	1	4.3	2	0	1	0	1	0	2	4.0
vs Illinois	11/28/24		6	2	2	1.000	1	1	1.000	0	0	.000	1	1	2	3.8	2	0	1	0	0	0	5	4.2
at Miami (FL)	12/03/24	*	19	3	4	.750	0	0	.000	0	0	.000	1	4	5	4.0	2	0	0	1	0	1	6	4.5
UTSA	12/07/24		15	3	4	.750	0	0	.000	0	0	.000	0	4	4	4.0	1	0	0	0	1	1	6	4.7
vs Michigan	12/10/24		26	6	8	.750	1	3	.333	2	6	.333	1	5	6	4.3	4	0	1	1	1	3	15	6.0
vs Central Arkansas	12/14/24	*	21	4	6	.667	0	1	.000	3	4	.750	3	4	7	4.6	3	0	1	3	5	0	11	6.6
N.C. A&T	12/21/24		27	5	6	.833	1	2	.500	0	0	.000	3	6	9	5.0	2	0	3	1	3	0	11	7.0
OAKLAND	12/30/24		25	4	7	.571	0	2	.000	1	2	.500	2	6	8	5.3	3	0	1	3	6	0	9	7.2
at Tennessee	01/04/25		13	0	2	.000	0	2	.000	2	2	1.000	0	2	2	5.0	4	0	0	1	1	0	2	6.8
OLE MISS	01/08/25		21	1	11	1.000	0	0	.000	1	2	.500	2	5	7	5.2	1	0	2	0	1	0	3	6.5
Totals		3	239	36	54	.667	3	13	.231	9	17	.529	17	50	67	5.2	29	0	12	12	22	10	84	6.5

# 👩 @thetrevonbrazile

<u>@trevonbrazile2</u>

## **CAREER DOUBLE-DOUBLES (6)**

SOPHOMORE (at ARK)		(2)
11/07/22 • NORTH DAKOTA STATE	21 pts	12 reb
11/16/22 • SOUTH DAKOTA STATE	13 pts	10 reb
R-SOPHOMORE (at ARK)		(4)
11/22/23 • vs Stanford	# 14 pts	17 reb

K-SUPHUMUKE (at AKK)		(4)
11/22/23 • vs Stanford	# 14 pts	17 reb
11/23/23 • vs Memphis	# 13 pts	10 reb
11/29/23 • DUKE	19 pts	11 reb
03/13/24 • vs Vanderbilt (SEC)	13 pts	12 reb
# - back-to-back games		



## BRAZILE'S PERSONAL BESTS

POINT	S	
Season:	13	vs Michigan (12/10/24)
Career:	23	vs San Jose State (12/03/22)
SEC:	11 (2x)	LAST vs Auburn (01/06/24)
FG MA	DE	
Season:	6	vs Michigan (12/10/24)
Career:	8	vs San Jose State (12/03/22)
SEC:	6	at Alabama (013/09/24)
FG AT	TEMP1	ſED
Season:	8	vs Michigan (12/10/24)
Career:	14 (2x)	
SEC:	12	at Alabama (013/09/24)
3-POI	NT FG	MADE
Season:	1 (3x)	LAST vs NC A&T (12/21/24)
Career:	4	vs Duke (11/29/23)
SEC:	1 (9x)	LAST vs Vanderbilt (02/27/24)
3-PT	FG AT1	TEMPTS
Season:	3	vs Michigan (12/10/24)
Career:	8	vs San Diego State (11/23/22)
SEC:	5	vs Auburn (01/06/24)
FT MA	DE	
Season:	3	vs UCA (12/14/24)
Career:	6 (3x)	LAST vs Texas A&M (01/16/24)
SEC:	6	vs Texas A&M (01/16/24)
FT AT	TEMPT	
Season:	6	vs Michigan (12/10/24)
Career:	8 (2x)	LAST vs Texas A&M (01/16/24)
SEC:	8	vs Texas A&M (01/16/24)
REBO	UNDS	
Season:	9	vs NC A&T (12/21/24)
Career:	17	vs Stanford (11/22/23)
SEC:	10	vs Georgia (03/05/22)
ASSIS	TS	
Season:	3	vs NC A&T (12/21/24)
Career:	3 (2x)	LAST vs NC A&T (12/21/24)
SEC:	3	vs Alabama (01/08/22)
STEAL	-	
Season:	3	vs Michigan (12/10/24)
Career:	3	vs Michigan (12/10/24)
SEC:	2	vs Texas A&M (01/15/22)
BLOCK		
Season:	5	vs UCA (12/14/24)
Career:	6	vs Illinois (12/22/21)
SEC:	4 (2x)	LAST vs Georgia (03/05/22)
MINUT	. ,	2.101 10 0001 gia (00/00/EE)
Season:		vs NC A&T (12/21/24)
Career:	45:52	vs Stanford (11/22/23)
SEC:	34:20	vs Texas A&M (01/16/24)
	5	

								TRE	VON	BRAZ	ILE CA	REE	STAT	ISTIC	S										
Year	GP	GS	Min	Avg	FG	FGA	Pct	3FG	3FGA	Pct	FT	FTA	Pct	Off	Def	Tot	Avg	PF	F0	Ast	T0	Blk	Stl	Pts	Avg
2021-22 (MIZZO	<mark>U)</mark> 24	22	507	21.1	57	105	.543	10	31	.323	27	46	.587	28	92	120	5.0	30	0	18	27	46	10	151	6.3
2022-23 (ARK)	* 9	0	243	27.0	37	77	.481	11	29	.379	21	31	.677	9	45	54	6.0	23	1	9	20	11	9	106	11.8
2023-24 (ARK)	26	23	665	25.6	79	162	.488	24	68	.353	41	59	.695	44	109	153	5.9	61	3	12	39	32	17	223	8.6
2024-25 (ARK)	13	3	239	18.4	36	54	.667	3	13	.231	9	17	.529	17	50	67	5.2	29	0	12	12	22	10	84	6.5
TOTAL	72	48	1654	23.0	209	398	525	48	141	340	98	153	641	98	296	394	55	143	4	51	98	111	37	564	78

\* - Received a medical redshirt

# JONAS AIDOO

6-11, 240, F, Grad Sr. || Durham, N.C. || Liberty Heights Athletic Institute || Tennessee

#### • Last is pronounced AY-doo

- Graduated from Tennessee in August 2024 (B.S. in Journalism & Electronic Media) ... Is pursuing a second undergraduate degree in Arts & Sciences from Arkansas. • The son of Regina Parker-Aidoo and Tony Aidoo ... Brother: Billy
- 2024 NABC 2nd Team All-District || 2024 1st Team All-SEC (AP) || 2024 2nd Team All-SEC (Coaches) || • 2024 SEC All-Defensive Team
- 2022-23 Winter SEC Academic Honor Roll || 2021-22 First-Year SEC Academic Honor Roll
- Since entering the starting lineup (6 games); has 13 blocked shots and has at least 2 in 5 of the 6

#### 2024-25 HIGHLIGHTS

- vs ILLINOIS: Played his first extended minutes of the season, playing 10:54 ... Scored two points off an offensive rebound ... Finished with three rebounds.
- at MIAMI: Extended those minutes to 12:19 and was the first sub off the bench ... Scored four points, both dunks.
- UTSA: Got his first start of the year ... Just missed a double-double with seven points and eight rebounds .. Had two blocked shots, two assists and a steal in 26:34.
- vs MICHIGAN: Got his second start and once again just missed a double-double with 11 points and seven rebounds ... Added two steals and two blocked shots.
- vs UCA: Was 6-of-6 from the field and blocked two shots and his +24 was second-best on the team.
- NC A&T: Lead the team in scoring and rebounds while recording his first double-double as a Razorback ... Scored a season-high 17 points and grabbed a season-high 11 rebounds ... Also tied for the team lead with a season-high three blocked shots.
- at TENNESSEE: Tied for the team lead with five rebounds and three blocked shots ... Added two steals.



## **DOUBLE-DOUBLES (10)**

SOPHOMORE (at Tennessee)			(1)
02/15/23 • at Alabama		12 pts	11 reb
JUNIOR (at Tennessee)			(8)
11/20/23 • vs Syracuse		14 pts	11 reb
12/12/23 • GA SOUTHERN		29 pts	11 reb
01/06/24 • OLE MISS		24 pts	10 reb
01/13/24 • at Georgia	#	10 pts	15 reb
01/16/24 • FLORIDÁ	#	19 pts	10 reb
02/03/24 • at Kentucky		11 pts	11 reb
02/114/24 • at Arkansas		23 pts	12 reb
02/24/24 • TEXAS A&M		18 pts	14 reb
SENIOR (at Arkansas)			(1)
12/21/24 • vs NC A&T		17 pts	11 rebs

# - back-to-back games

## **AIDOO'S PERSONAL BESTS**

POIN	TS	
Season	17	vs NC A&T (12/21/24)
Career:	29	vs Georgia Southern (12/12/23)
SEC:	24	vs Ole Miss (01/06/24)
FG M	ADE	
Season	7	vs NC A&T (12/21/24)
Career:	11	at Arkansas (02/15/24)
SEC:	11	at Arkansas (02/15/24)
FG A	<b>TEMP</b>	red
Season	13	vs NC A&T (12/21/24)
Career:	19	vs Ole Miss (01/06/24)
SEC:	19	vs Ole Miss (01/06/24)
3-P0	INT FG	MADE
Season		
Career:	2 (2x)	LAST vs George Mason (12/05/23)
SEC:	2	at South Carolina (01/07/23)
	FG AT	TEMPTS
Season		LAST at Tennessee (01/04/25)
Career:		LAST vs Ga Southern (12/12/23)
SEC:	2	at South Carolina (01/07/23)
FT M		21 2 2 2 2 1 0 0 0 0 0 0 0 0 0 0 0 0 0 0
Season		vs Michigan (12/10/24)
Career:		vs Georgia Southern (12/12/23)
SEC:	6	at Alabama (03/02/24)
	TEMP	
Season		vs Michigan (12/10/24)
Career:		vs Georgia Southern (12/12/23)
SEC:	9	at Alabama (03/02/24)
	UNDS	
		vs NC A&T (12/21/24)
Season: Career:		at Georgia (01/13/24)
SEC:	15	
		at Georgia (01/13/24)
ASSI		1 ACT NC ACT (12/21/24)
Season		LAST vs NC A&T (12/21/24)
Career:		LAST vs Georgia Mason (12/05/23)
SEC:	4	vs Mississippi State (01/02/23)
STEA		
Season		LAST at Tennessee (01/04/25)
Career:		LAST vs Kansas (11/22/23)
SEC:	2 (2x)	LAST at South Carolina (03/06/24)
	KED S	
Season		LAST at Tennessee (01/04/25)
Career:		LAST vs Kentucky (03/09/24)
SEC:	5 (2x)	LAST vs Kentucky (03/09/24)
MINU	TES	
Season		at Tennessee (01/04/25)
Career:	34:04	at Georgia (01/13/24)
SEC:	34:04	at Georgia (01/13/24)
FO	Ast	TO Blk Stl Pts Avg
	2	F 10 4 40 04

								J	DNAS	AIDO	O CAR	EER	STATIS	TICS											
Year	GP	GS	Min	Avg	FG	FGA	Pct	3FG	3FGA	Pct	FT	FTA	Pct	Off	Def	Tot	Avg	PF I	F0	Ast	T0	Blk	Stl	Pts	Avg
2021-22 (TENN)	19	0	148	7.8	13	40	.325	0	0	.000	14	17	.824	19	23	42	2.2	19	0	3	5	10	4	40	2.1
2022-23 (TENN)	25	9	637	18.2	76	150	.507	5	18	.278	21	28	.750	63	108	171	4.9	69	1	33	28	44	17	178	5.1
2023-24 (TENN)	36	36	895	24.9	173	336	.515	3	15	.20	62	99	.626	100	163	263	7.3	78	4	35	36	66	26	411	11.4
2024-25 (ARK)	12	7	205	17.1	28	50	.560	0	2	.000	13	20	.650	13	37	50	4.2	9	0	4	10	14	8	69	5.8
TOTAL	92	52	1885	20.5	290	576	.503	8	35	.229	110	164	.671	195	331	526	5.7	175	5	75	79	134	55	698	7.6

				_	ION	-	IDO	-	-		-	IE SI								-				
Dpponent	Date	GS	Min	FG	FGA	Pct	3FG	3A	Pct	FT	FTA	Pct	0	D	Tot	Avg	PF	FO	A	TO	Blk	Stl	Pts	Av
IPSCOMB	11/06/24		7	1	2	.500	0	0	.000	0	0	.000	1	2	3	3.0	0	0	0	2	0	0	2	2
s Baylor	11/09/24		9	0	1	.000	0	0	.000	0	0	.000	0	1	1	2.0	0	0	0	1	0	0	0	1
ROY	11/13/24		4	0	0	.000	0	0	.000	0	0	.000	0	0	0	1.3	0	0	0	0	0	0	0	0
ACIFIC	11/18/24	D	NP-Inj																					
ITTLE ROCK	11/22/24	D	NP-Inj																					
JMES	11/25/24	D	NP-Inj																					
rs Illinois	11/28/24		11	1	1	1.000	0	0	.000	0	0	.000	1	2	3	1.8	0	0	0	0	0	0	2	1
ıt Miami (FL)	12/03/24		12	2	5	.400	0	0	.000	0	0	.000	0	2	2	1.8	0	0	0	0	0	1	4	1
JTSA	12/07/24	*	27	3	9	.333	0	0	.000	2	2	1.000	2	5	7	2.7	0	0	2	0	2	1	8	2
rs Michigan	12/10/24	*	26	3	6	.500	0	0	.000	5	8	.625	3	4	7	3.3	3	0	0	2	2	2	11	3
vs Central Arkansas	12/14/24	*	25	6	6	1.000	0	0	.000	1	2	.500	0	4	4	3.4	1	0	0	0	2	0	13	5
N.C. A&T	12/21/24	*	22	7	13	.538	0	1	.000	3	3	1.000	5	6	11	4.2	0	0	2	1	3	1	17	6
DAKLAND	12/30/24	*	16	3	4	.750	0	0	.000	0	0	.000	0	2	2	4.0	1	0	0	1	1	1	6	6
at Tennessee	01/04/25	*	29	2	3	.667	0	1	.000	0	2	.000	0	5	5	4.1	2	0	0	1	3	2	4	6
DLE MISS	01/08/25	*	17	0	0	.000	0	0	.000	2	3	.667	1	4	5	4.2	2	0	0	2	1	0	2	5
otals		7	205	28	50	.560	0	2	.000	13	20	.650	13	37	50	4.2	9	0	4	10	14	8	69	5



## **PRESEASON HONORS**

 1 of 20 on Kareem Abdul-Jabbar Center of the Year List • All-SEC (2nd Team) - SEC Media • All-SEC (2nd Team) - SEC Coaches • All-SEC (2nd Team) - USATODAY Sports Net #10 overall transfer - 0n3 #11 player - CBS Sports transfer rankings • #23 "Impact Transfer" - Field of 68 • 1 of 30 "Impact Transfers" - College Hoops Today • #59 - CBS Sports Top 100 Players for '24-25 • #64 - ESPN Top 100 Players for '24-25

# KARTER KNOX

💥 <u>@thekarterknkox</u> 700 @karterknox

**PRESEASON HONORS** 

• #9 "Impact Freshman" by Field of 68

6-6, 220, F, Fr. || Tampa, Fla. || Overtime Elite - RWE

• Major: Communications ... Son of Kevin and Michell Knox ... Siblings are Kevin and Kobe ... His father, Kevin Sr., played wide receiver at Florid State and later with the Arizona Cardinals ... His older brother, Kevin II, was the ninth pick of the 2018 draft and played for Calipari at Kentucky where he was the 2018 SEC Freshman of the Year ... His older brother, Kobe, plays basketball at South Florida.

## • HIGH SCHOOL: 2024 McDonald's All-American

- ^ 5 Star by 247 Composite (#22 national)
- ^ Consensus top 30 player in the 2024 recruiting class.
- TEAM USA: Played for 2022 USA Basketball UI7 National Team and helped team to a gold medal at the 2022 FIBA UI7 World Cup .

	G/GS	MIN / AVG	FG	FG%	3PT	3PT%	FT	0-D = REB	AVG	A	BLK	ST	PTS/AVG
1st 8 GMS *	8/0	115 / 14.4	13-42	.310	4-23	.174	6-8	6 • 17 = 23	2.9	5	1	2	* 36 / 4.5
Last 7 GMS	7/4	140 / 20.0	21-37	.568	10-22	.455	12-15	1·16 = 17	2.4	8	3	2	64 / 9.1
* - includes III	<b>NFS</b> nam	he where he so	ored 21 n	oints (8	-of-14 FG	: 3-of-8	3PT) wit	th six rehound	ts –				

#### 2024-25 HIGHLIGHTS

• LIPSCOMB: Only scored five points, but it came in the final 1:08 of the first half with a 3-pointer and a dunk to turn a six-point lead into an 11-point lead at the break.

• vs BAYLOR: Grabbed four boards.

• LITTLE ROCK: Tied a season-high four rebounds.

• UMES: Had a breakout game, leading the team in scoring with a career-best 21 points ... Was 8-of014 from the field including 3-of-8 from 3-point ... Added a career-best six rebounds ... Also got his first career blocked shot ... Was +44 in 24:10 played.

- MICHIGAN: Scored six points including s 3-pointer in the first half and a key driving basket in the second ... Added three boards.
- UCA: Scored 14 points (second best on the team) with four rebounds and a career-high three assists.
- NC A&T: Got his first career start and responded with 11 points.

• OAKLAND: Had his most efficient game shooting, going 6-of-8 from the field, 3-of-5 from 3PT and 2-of-2 at the line ... Finished with 17 points.

• at TENNESSEE: Was -4 (best among those that played over 10 minutes) in the 24 point loss, going 2-of-4 from 3-point with a blocked shot in 17:13 played.

				Ľ		TER	KNO	) ( 2	<u>2024</u>	-25	GAI	ME S'		'S										
Opponent	Date	GS	Min	FG	FGA	Pct	3FG	3A	Pct	FT	FTA	Pct	0	D	Tot	Avg	PF	FO	A	TO	Blk	Stl	Pts	Avg
LIPSCOMB	11/06/24		11	2	4	.500	1	3	.333	0	0	.000	1	1	2	2.0	1	0	0	0	0	1	5	5.0
vs Baylor	11/09/24		10	0	3	.000	0	2	.000	0	0	.000	1	3	4	3.0	2	0	1	1	0	0	0	2.5
TROY	11/13/24		15	0	5	.000	0	2	.000	0	0	.000	2	0	2	2.7	2	0	0	1	0	1	0	1.7
PACIFIC	11/18/24		22	0	2	.000	0	2	.000	2	2	1.000	0	3	3	2.8	3	0	2	0	0	0	2	1.8
LITTLE ROCK	11/22/24		18	2	11	.182	0	6	.000	2	4	.500	0	4	4	3.0	2	0	1	2	0	0	6	2.6
UMES	11/25/24		24	8	14	.571	3	8	.375	2	2	1.000	1	5	6	3.5	2	0	1	0	1	0	21	5.7
vs Illinois	11/28/24		7	0	0	.000	0	0	.000	0	0	.000	0	1	1	3.1	1	0	0	1	0	0	0	4.9
at Miami (FL)	12/03/24		8	1	3	.333	0	0	.000	0	0	.000	1	0	1	2.9	1	0	0	1	0	0	2	4.5
UTSA	12/07/24		19	2	4	.500	1	3	.333	2	3	.667	0	2	2	2.8	0	0	0	1	0	1	7	4.8
vs Michigan	12/10/24		13	2	2	1.000	1	1	1.000	0	1	.000	0	3	3	2.8	1	0	0	0	0	0	5	4.8
vs Central Arkansas	12/14/24		22	5	8	.625	1	2	.500	3	3	1.000	1	3	4	2.9	1	0	3	2	0	0	14	5.6
N.C. A&T	12/21/24	*	23	3	9	.333	1	5	.200	4	4	1.000	0	4	4	3.0	2	0	2	0	1	0	11	6.1
OAKLAND	12/30/24	*	28	6	8	.750	3	5	.600	2	2	1.000	0	3	3	3.0	1	0	2	1	0	1	17	6.9
at Tennessee	01/04/25	*	17	2	4	.500	2	4	.500	0	0	.000	0	0	0	2.8	2	0	0	2	1	0	6	6.9
OLE MISS	01/08/25	*	18	1	2	.500	1	2	.500	1	2	.500	0	1	1	2.7	2	0	1	1	1	0	4	6.7
Totals		Δ	255	34	79	430	14	45	311	18	23	783	7	33	40	27	23	0	13	13	4	4	100	67



RAZORBACKS

#### KNOX'S PERSONAL BESTS

POINT	'S	
Career:	21	vs UMES (11/25/24)
SEC:	6	at Tennessee (01/04/25)
FG MA	\DE	
Career:	9	vs UMES (11/25/24)
SEC:	2	at Tennessee (01/04/25)
FG AT	TEMP	ſED
Career:	14	vs UMES (11/25/24)
SEC:	4	at Tennessee (01/04/25)
3-P01	NT FG	MADE
Career:	3 (2x)	LAST vs Oakland (12/30/24)
SEC:	2	at Tennessee (01/04/25)
3-PT I	FG AT1	rempts
Career:	8	vs UMES (11/25/24)
SEC:	4	at Tennessee (01/04/25)
FT MA	DE	
Career:	4	vs NC A&T (12/21/24)
SEC:	1	vs Ole Miss (01/08/25)
FT AT	TEMP	ſED
Career:	4 (2x)	LAST vs NC A&T (12/21/24)
SEC:	2	vs Ole Miss (01/08/25)
REBO	UNDS	
Career:	6	vs UMES (11/25/24)
SEC:	1	vs Ole Miss (01/08/25)
ASSIS	TS	
Career:	3	vs UCA (12/14/24)
SEC:	1	vs Ole Miss (01/08/25)
STEAL	LS	
Career:	1 (4x)	LAST vs Oakland (12/30/24)
SEC:		
BLOCI	KED SI	HOTS
Career:	1 (4x)	LAST vs Ole Miss (01/08/25)
SEC:	1 (2x)	LAST vs Ole Miss (01/08/25)
MINUT	TES	
Career:	27:59	vs Oakland (12/30/24)
SEC:	17:47	vs Ole Miss (01/08/25)

									A RITER	R KNO	K CAR	133:5	51/418	TICS											
Year	GP	GS	Min	Avg	FG	FGA	Pct	3FG	3FGA	Pct	FT	FTA	Pct	Off	Def	Tot	Avg	PF F	0	Ast	T0	Blk	Stl	Pts	Avg
2024-25	15	4	255	17.0	34	79	.430	14	45	.311	18	23	.783	7	33	40	2.7	23	0	13	13	4	4	100	6.7

# J. WAGNER



6-4, 195, G, So. || Camden, N.J. || Camden HS || Kentucky

 Major: Communications ... Son of Syreeta Brittingham and Dajuan Wagner ... His father played college basketball at Memphis for John Calipari and was drafted sixth overall by
the Cleveland Cavaliers in 2002 ... Grandfather is Milt Wagner who won a national championship at Louisville in 1986 (with Kenny Payne) and was a second round pick by the Dallas Mavericks in 1986 ... Siblings are Dayonni Wagner and current Razorback Kareem Watkins.

- TEAM USA: Played for 2022 USA Basketball U17 National Team and helped team to a gold medal at the 2022 FIBA U17 World Cup .
- 2024 SEC All-Freshman Team || Three-Time SEC Freshman of the Week in 2023-24

## **PRESEASON HONORS**

 1 of 30 "Impact Transfers" - College Hoops Today • #38 player - CBS Sports transfer rankings • #92 - ESPN Top 100 Players for 2024-25

#### • Leads in the SEC in minutes (34:16)

#### 2024-25 HIGHLIGHTS

- vs BAYLOR: Played a career-high 37:50 vs Baylor and grabbed four rebounds.
- TROY: Had a career-high four steals while adding five assists and a blocked shot.
- PACIFIC: Posted a season-high in points (14) while tying season-highs in rebounds (4) and assists (5).
- LITTLE ROCK: Had season high in 3-pointers made (3) and rebounds (5) ... Made two 3's inside the final seven minutes to put the Hogs up 13 and later 17.
- UMES: Had 13 points, making 5-of-11 from the field and a season-best 3-of-7 from 3-point ... Had a career-high six rebounds ... Added two steals.
- at MIAMI: Tied his season high with 14 points while making and attempting season highs in field goals (6) and attempts (12) ... Scored nine of his 14 points in the second half, including a 3-pointer to start the frame, in the come-from-behind win ... Finished with five assists and two steals with four assists and both steals coming in the second half.
- UTSA: Tied his career high with six rebounds.
- vs MICHIGAN: Played a key role in Arkansas' second-half surge, going from down eight at halftime to up 18 midway through the second ... Led the team with a +12 and was the only Hog in double-digits for +/- ... Scored a then season-high 16, including 14 in the second half ... Was 7-of-12 from the field and 2-of-3 from 3PT ... Tied his second-high with five assists.
- vs UCA: Scored 13 points (3-of-4 from 3PT) with six assists ... Had a team-best +31.
- at TENNESSEE: Led the team with a season-high 17 points and tied for the team lead with three assists ... Scored the team's first seven points as Arkansas took a 12-9 lead.

					D.J.	W/A	GNE	R 2	024-	25 (	6A	IE ST	A	S										
Opponent	Date	GS	Min	FG	FGA	Pct	3FG	3A	Pct	FT	FTA	Pct	0	D	Tot	Avg	PF	FO	A	TO	Blk	Stl	Pts	Avg
IPSCOMB	11/06/24	*	32	3	7	.429	0	1	.000	1	1	1.000	0	2	2	2.0	2	0	2	3	0	1	7	7.0
vs Baylor	11/09/24	*	38	4	10	.400	0	3	.000	0	0	.000	0	4	4	3.0	3	0	1	3	1	1	8	7.5
TROY	11/13/24	*	37	0	4	.000	0	2	.000	0	0	.000	0	2	2	2.7	0	0	5	1	1	4	0	5.0
PACIFIC	11/18/24	*	35	5	9	.556	2	4	.500	2	3	.667	1	3	4	3.0	0	0	5	1	0	2	14	7.3
LITTLE ROCK	11/22/24	*	39	4	10	.400	3	6	.500	0	0	.000	0	5	5	3.4	1	0	1	3	0	3	11	8.0
UMES	11/25/24	*	25	5	11	.455	3	7	.429	0	0	.000	1	5	6	3.8	0	0	3	0	0	2	13	8.8
vs Illinois	11/28/24	*	30	4	9	.444	0	1	.000	0	0	.000	0	0	0	3.3	2	0	3	2	0	0	8	8.7
at Miami (FL)	12/03/24	*	36	6	12	.500	1	2	.500	1	2	.500	0	2	2	3.1	0	0	5	1	0	2	14	9.4
UTSA	12/07/24	*	33	3	7	.429	1	3	.333	0	0	.000	1	5	6	3.4	2	0	0	3	0	1	7	9.1
vs Michigan	12/10/24	*	35	7	12	.583	2	3	.667	0	0	.000	2	1	3	3.4	3	0	5	2	0	0	16	9.8
vs Central Arkansas	12/14/24	*	30	5	9	.556	3	4	.750	0	0	.000	0	1	1	3.2	2	0	6	3	0	0	13	10.1
N.C. A&T	12/21/24	*	36	3	8	.375	2	5	.400	2	2	1.000	0	4	4	3.3	1	0	3	1	0	0	10	10.1
OAKLAND	12/30/24	*	35	3	7	.429	2	5	.400	0	0	.000	1	4	5	3.4	2	0	2	2	0	2	8	9.9
at Tennessee	01/04/25	*	36	6	12	.500	1	5	.200	4	5	.800	0	2	2	3.3	2	0	3	4	0	0	17	10.4
OLE MISS	01/08/25	*	39	4	13	.308	0	5	.000	3	3	1.000	0	2	2	3.2	2	0	0	1	0	0	11	10.5
Totals		15	516	62	140	.443	20	56	.357	13	16	.813	6	42	48	3.2	22	0	44	30	2	18	157	10.5

# AZONBACKS

## **DOUBLE-DOUBLES (1)**

(1)

#### **FRESHMAN** (at Kentucky) 01/20/24 • vs GEORGIA 18 pts 10 asts

WA	GNER	'S PERSONAL BESTS
POINT	S	
Season:	17	at Tennessee (01/04/25)
Career:	28	vs Marshall (11/24/23)
SEC:	19	vs Arkansas (03/02/24)
FG MA	DE	
Season:	7	vs Michigan (12/10/24)
Career:	10	vs Marshall (11/24/23)
SEC:	8	vs Georgia (01/20/24)
FG AT	TEMPT	FED
Season:	13	vs Ole Miss (01/08/25)
Career:	15	at Texas A&M (01/13/24)
SEC:	15	at Texas A&M (01/13/24)
3-POII	NT FG	MADE
Season:	3 (2x)	LAST vs UCA (12/14/24)
Career:	4	vs Arkansas (03/02/24)
SEC:	4	vs Arkansas (03/02/24)
3-PT F	FG AT1	TEMPTS
Season:	7	vs UMES (11/25/24)
Career:	8	vs Stonehill (11/17/23)
SEC:	5 (3x)	LAST vs Ole Miss (01/08/25)
FT MA		
Season:	4	at Tennessee (01/04/25)
Career:	7	vs St. Joseph's (11/20/23)
SEC:	6	at Auburn (02/17/24)
FT AT	TEMPT	ED
Season:	5	at Tennessee (01/04/25)
Career:	8	vs St. Joseph's (11/20/23)
SEC:	7	vs Missouri (01/09/24)
REBOU		
Season:	6 (2x)	LAST vs UTSA (12/07/24)
Career:	6 (3x)	LAST vs UTSA (12/07/24)
SEC:	4 (2x)	LAST vs Texas A&M (03/15/24)
ASSIS	TS	
Season:	6	vs UCA (12/14/24)
Career:	10	vs Georgia (01/20/24)
SEC:	10	vs Georgia (01/20/24)
STEAL	.S	
Season:	4	vs Troy (11/13/24)
Career:	4	vs Troy (1/13/24)
SEC:	3	at South Carolina (01/23/24)
BLOCK		
Season:	1 (2x)	vs Troy (11/13/24)
Career:	2	vs Stonehill (11/17/23)
SEC:	-	
MINUT		
Season:	38:49	vs Ole Miss (01/08/25)
Career:	38:49	vs Ole Miss (01/08/25)
SEC:	38:49	vs Ole Miss (01/08/25)

								D	.J. W	AGNE	R CAR	EER S	TATIS	TICS										
Year	GP	GS	Min	Avg	FG	FGA	Pct	3FG	3FGA	Pct	FT	FTA	Pct	Off	Def	Tot	Avg	PF FO	Ast	T0	Blk	Stl	Pts	Avg
2023-24 (UK)	29	28	748	25.8	105	259	.405	28	96	.292	49	64	.766	5	49	54	1.7	45 1	96	43	5	24	287	9.9
2024-25 (ARK)	15	15	516	34.4	62	140	.443	20	56	.357	13	16	.813	6	42	48	3.2	22 0	44	30	2	18	157	10.5
TOTAL	44	43	1264	28.7	167	399	.419	48	125	.384	62	80	.775	11	91	102	2.3	67 1	140	73	7	42	444	10.1

# **BILLY RICHMOND III**

6-5, 205, F, Fr. || Memphis, Tenn. || Camden (N.J.) HS

Major: Communications ... • Son of Billy Richmond Jr. and Kimberly Thomas ... Siblings: Brother, Trevor Richmond ... Sisters: Kristian Richmond and McKenzie Thomas
 His father, Billy Jr., began his career at Vanderbilt before transferring to Memphis and playing for John Calipari with the Tigers (2002-04).

- HIGH SCHOOL: 2024 Jordan Brand Classic National Team || 2024 Iverson Classic
- ^ 5 Star by 247 Composite (#25 national)
- ^ Consensus top 40 player in the 2024 recruiting class.
- Stat sheet doesn't show his impact through his high energy
- Only played one minute vs Michigan due to illness.

## 2024-25 HIGHLIGHTS

- TROY: Had three rebounds, two steals, two blocked shots and an assist in 14:47 played.
- PACIFIC: Had a breakout game with 9 points, including an alley-oop dunk.
- LITTLE ROCK: Was 2-of-2 from the field and 2-of-2 at the line ... Grabbed a season-high six rebounds.
- UMES: Led the team with a career-high nine rebounds (had three of the team's nine offensive boards) ... Also scored in double figures for the first time with 14 points (6-of-8 FG and 2-of-4 FT).
- vs ILLINOIS: For the second straight game, scored double figures with 12 on 6-of-9 shooting ... Added four rebounds.
- NC A&T: Scored 10 points with five rebounds while dishing out a then career-high three assists and tying a career-high with two steals.
- OAKLAND: Handed out a career-best four assists.

							NUN	די	1 20	247	201	7. WI		1.1	2									
Opponent	Date	GS	Min	FG	FGA	Pct	3FG	3A	Pct	FT	FTA	Pct	0	D	Tot	Avg	PF	FO	A	TO	Blk	Stl	Pts	Avg
LIPSCOMB	11/06/24		15	2	3	.667	0	0	.000	0	0	.000	0	2	2	2.0	1	0	2	1	1	1	4	4.0
vs Baylor	11/09/24		12	1	11	1.000	0	0	.000	2	2	1.000	0	2	2	2.0	2	0	0	1	1	0	4	4.0
TROY	11/13/24		15	2	4	.500	0	0	.000	0	0	.000	1	2	3	2.3	0	0	1	1	2	2	4	4.0
PACIFIC	11/18/24		23	4	7	.571	0	1	.000	1	3	.333	0	3	3	2.5	0	0	1	1	0	0	9	5.3
LITTLE ROCK	11/22/24		20	2	2 1	1.000	0	0	.000	2	2	1.000	1	5	6	3.2	4	0	1	0	0	0	6	5.4
UMES	11/25/24		21	6	8	.750	0	0	.000	2	4	.500	3	6	9	4.2	2	0	1	1	0	0	14	6.8
vs Illinois	11/28/24		32	6	9	.667	0	2	.000	0	1	.000	2	2	4	4.1	3	0	0	1	0	2	12	7.6
at Miami (FL)	12/03/24		14	1	3	.333	0	0	.000	0	0	.000	1	1	2	3.9	2	0	0	1	0	1	2	6.9
UTSA	12/07/24		11	1	11	1.000	0	0	.000	0	0	.000	0	0	0	3.4	1	0	0	0	0	0	2	6.3
vs Michigan	12/10/24		1	0	0	.000	0	0	.000	0	0	.000	0	0	0	3.1	0	0	0	0	0	0	0	5.7
vs Central Arkansas	12/14/24		19	2	4	.500	0	0	.000	0	0	.000	3	2	5	3.3	3	0	1	1	0	0	4	5.5
N.C. A&T	12/21/24		19	4	6	.667	0	0	.000	2	5	.400	1	4	5	3.4	3	0	3	1	1	2	10	5.9
OAKLAND	12/30/24		23	3	4	.750	0	0	.000	2	2	1.000	1	3	4	3.5	3	0	4	2	0	1	8	6.1
at Tennessee	01/04/25		10	1	4	.250	0	0	.000	0	0	.000	1	1	2	3.4	1	0	0	1	0	1	2	5.8
OLE MISS	01/08/25		7	0	0	.000	0	0	.000	0	0	.000	0	0	0	3.1	2	0	1	1	0	0	0	5.4
Totals		0	242	35	56	.625	0	3	.000	11	19	.579	14	33	47	3.1	27	0	15	13	5	10	81	5.4

DILLV DICUMOND III 2024-25 CAME STAT

## RICHMOND'S PERSONAL BESTS

MIU		D'S PERSUNAL BESTS
POINT	S	
Career:	14	vs UMES (11/25/24)
SEC:	2	at Tennessee (01/04/25)
FG MA	DE	
Career:	6 (2x)	LAST vs Illinois (11/28/24)
SEC:	1	at Tennessee (01/04/25)
FG AT	TEMPT	'ED
Career:	9	vs Illinois (11/28/24)
SEC:	4	at Tennessee (01/04/25)
3-POI	NT FG	MADE
Career:		
SEC:		
3-PT I	FG ATT	EMPTS
Career:	2	vs Illinois (11/28/24)
SEC:		
FT MA		
Career:	2 (4x)	LAST vs NC A&T (12/21/24)
SEC:		
	TEMPT	ED
FI AI	IEMPI	
Career:	5	vs NC A&T (12/21/24)
Career: SEC:	5	
Career: SEC: REBOU	5  UNDS	vs NC A&T (12/21/24)
Career: SEC: REBOU Career:	5  <b>UNDS</b> 9	vs NC A&T (12/21/24) vs UMES (11/25/24)
Career: SEC: REBOU Career: SEC:	5  UNDS 9 2	vs NC A&T (12/21/24)
Career: SEC: REBOU Career: SEC: ASSIS	5  9 2 <b>TS</b>	vs NC A&T (12/21/24) vs UMES (11/25/24) at Tennessee (01/04/25)
Career: SEC: REBOI Career: SEC: ASSIS Career:	5 9 2 TS 4	vs NC A&T (12/21/24) vs UMES (11/25/24) at Tennessee (01/04/25) vs OAKLAND (12/30/24)
Career: SEC: REBOU Career: SEC: ASSIS Career: SEC:	5 9 2 <b>TS</b> 4 1	vs NC A&T (12/21/24) vs UMES (11/25/24) at Tennessee (01/04/25)
Career: SEC: REBOU Career: SEC: SEC: SEC: STEAL	5  9 2 TS 4 1 .S	vs NC A&T (12/21/24) vs UMES (11/25/24) at Tennessee (01/04/25) vs OAKLAND (12/30/24) vs Ole Miss (01/08/25)
Career: SEC: REBOU Career: SEC: ASSIS Career: SEC: STEAL Career:	5  9 2 TS 4 1 S 2 (3x)	vs NC &&T (12/21/24) vs UMES (11/25/24) at Tennessee (01/04/25) vs OAKLAND (12/30/24) vs Ole Miss (01/08/25) LAST vs NC &&T (12/21/24)
Career: SEC: REBOU Career: SEC: ASSIS Career: SEC: STEAL Career: SEC:	5  9 2 <b>TS</b> 4 1 <b>.S</b> 2 (3x) 1	vs NC &&T (12/21/24) vs UMES (11/25/24) at Tennessee (01/04/25) vs OAKLAND (12/30/24) vs Ole Miss (01/08/25) LAST vs NC &&T (12/21/24) at Tennessee (01/04/25)
Career: SEC: REBOU Career: SEC: ASSIS Career: SEC: STEAL Career: SEC: BLOCE	5 9 2 <b>TS</b> 4 1 .S 2 (3x) 1 (ED SF	vs NC &&T (12/21/24) vs UMES (11/25/24) at Tennessee (01/04/25) vs OAKLAND (12/30/24) vs Ole Miss (01/08/25) LAST vs NC &&T (12/21/24) at Tennessee (01/04/25) HOTS
Career: SEC: REBOI Career: SEC: ASSIS Career: SEC: STEAL Career: SEC: BLOCP Career:	5  9 2 <b>TS</b> 4 1 <b>.S</b> 2 (3x) 1	vs NC &&T (12/21/24) vs UMES (11/25/24) at Tennessee (01/04/25) vs OAKLAND (12/30/24) vs Ole Miss (01/08/25) LAST vs NC &&T (12/21/24) at Tennessee (01/04/25)
Career: SEC: REBOU Career: SEC: ASSIS Career: SEC: SEC: BLOCI Career: SEC: SEC:	5 9 2 <b>TS</b> 4 1 <b>.S</b> 2 (3x) 1 <b>(ED SF</b> 2 	vs NC &&T (12/21/24) vs UMES (11/25/24) at Tennessee (01/04/25) vs OAKLAND (12/30/24) vs Ole Miss (01/08/25) LAST vs NC &&T (12/21/24) at Tennessee (01/04/25) HOTS
Career: SEC: REBOU Career: SEC: ASSIS Career: SEC: SEC: BLOCP Career: SEC: MINUT	5 9 2 <b>TS</b> 4 1 2 (3x) 1 <b>CED SH</b> 2 	vs NC A&T (12/21/24) vs UMES (11/25/24) at Tennessee (01/04/25) vs OAKLAND (12/30/24) vs Ole Miss (01/08/25) LAST vs NC A&T (12/21/24) at Tennessee (01/04/25) HOTS vs Troy (11/13/24)
Career: SEC: REBOU Career: SEC: ASSIS Career: SEC: BLOCI Career: SEC: SEC:	5 9 2 <b>TS</b> 4 1 <b>.S</b> 2 (3x) 1 <b>(ED SF</b> 2 	vs NC &&T (12/21/24) vs UMES (11/25/24) at Tennessee (01/04/25) vs OAKLAND (12/30/24) vs Ole Miss (01/08/25) LAST vs NC &&T (12/21/24) at Tennessee (01/04/25) EOTS

								BILL	Y RIC	HMON	D III C	ARE	R STA	TISTI	<u> </u>										
Year	GP	GS	Min	Avg	FG	FGA	Pct	3FG	3FGA	Pct	FT	FTA	Pct	0ff	Def	Tot	Avg	PF	F0	Ast	T0	Blk	Stl	Pts	Avg
2024-25	15	0	242	16.1	35	56	.625	0	3	.000	11	19	.579	14	33	47	3.1	27	0	15	13	5	10	81	5.4





**@billyyyz** 

**VONIMIR IVIŠIĆ** 7-2, 235, F, So. || Vodice, Croatia || Kentucky

<u>@zvonimir\_ivisic</u> 👩 @zvonimir\_ivisic\_

• Name is pronounced ZVON-uh-meer EE-Vee-sitch ... Major: Communications ... Son of Mladenko and Marina Ivisic • Has three siblings, Nikola, Jelena and Tomislav ... His twin (younger by four minutes) brother, Tomislav, plays at Illinois and is his life's greatest influence.

- THE FIRST PLAYER (on record) IN NCAA HISTORY to make six 3-pointers, have five blocked shots and have three steals in a single game (vs Troy) - according to Jonathan Wesserman (@NBADraftWass)
- Has at least one blocked shot in 11 of his 14 games played. (NOTE: only played 4:02 vs Ole Miss due to an injury) ^ His 1.93 blocks per game ranks 34t4hin the NCAA / 2nd in the SEC

• Made at least one 3-pointer in 9 of his 14 games played. (NOTE: only played 4:02 vs Ole Miss due to an injury)

#### 2024-25 HIGHLIGHTS

- LIPSCOMB: Scored 12 points, including a personal 8-0 run that helped turn a four-point lead to an 11-Opoint cushion late int he game ... Specifically, hot a 3-pointer and later converted an old-fashioned 3-point play to start the run.
- TROY: Tied for the team lead with a career-high 19 points (going a career-high 6-of-7 from 3-point range) while adding career highs in both blocked shots (5) and steals (3) ... Played a key role in the Hogs second half dominance, out-scoring Troy 39-22 to erase a one-point halftime deficit) ... Scored 16 of his 19 points in the second half, going 5-of-6 from the field - all 3-pointers ... Also, four of his blocked shots and two of his steals came in the second half.
- PACIFIC: Dished out a career-high three assists ... Had 15 points and three blocked shots .... 10 points (2 3-pointers) came in the first half to keep the Hogs close at the break.
- UMES: Had 14 points, making 3-of-6 from deep, with a season-high six rebounds, three blocked shots and two assists.
- vs ILLINOIS: Facing his twin brother Tomislav, played a strong game with 13 points, making 3-of-6 from 3-point, with two blocked shots (both against Tomislav) and two steals ... Also tied for the team lead with six rebounds.
- at MIAMI: Scored 11 points off the bench and was 3-of-3 from the field (2-of-2 3PT in the second half ... Made a key 3-pointer with 3:59 left to start an 8-0 run that gave Arkansas its first lead and a lead it would not relinquish.
- vs MICHIGAN: Only played 8:38 due to a lingering ankle injury, but hit a key 3-pointer in the first half and dished out two assists.
- vs UCA: Played just 15 minutes and was 0-for but had six rebounds (one shy of the team leader) with two blocked shots and two assists.

				Z	<b>ION</b>	MIR		SIC	202	4-25	5 G/	ME	<b>3</b> 1.	TS										
Opponent	Date	GS	Min	FG	FGA	Pct	3FG	3A	Pct	FT	FTA	Pct	0	D	Tot	Avg	PF	FO	A	TO	Blk	Stl	Pts	Avg
LIPSCOMB	11/06/24	*	21	5	6	.833	1	2	.500	1	2	.500	1	2	3	3.0	2	0	0	2	3	1	12	12.0
vs Baylor	11/09/24	*	17	0	3	.000	0	0	.000	2	2	1.000	3	2	5	4.0	0	0	0	1	1	1	2	7.0
TROY	11/13/24		22	6	8	.750	6	7	.857	1	2	.500	0	2	2	3.3	4	0	0	3	5	3	19	11.0
PACIFIC	11/18/24	*	27	5	9	.556	2	5	.400	3	4	.750	0	5	5	3.8	2	0	3	7	3	0	15	12.0
LITTLE ROCK	11/22/24	*	25	3	5	.600	1	3	.333	3	4	.750	0	3	3	3.6	4	0	0	3	2	1	10	11.6
UMES	11/25/24	*	27	5	8	.625	3	6	.500	1	2	.500	1	5	6	4.0	2	0	2	0	3	0	14	12.0
vs Illinois	11/28/24	*	22	5	9	.556	3	6	.500	0	0	.000	2	4	6	4.3	3	0	0	2	2	2	13	12.1
at Miami (FL)	12/03/24		14	4	5	.800	3	4	.750	0	0	.000	1	1	2	4.0	2	0	1	2	2	0	11	12.0
UTSA	12/07/24	DN	lP-Inj																					
vs Michigan	12/10/24		9	1	3	.333	1	3	.333	0	0	.000	0	1	1	3.7	2	0	2	2	0	0	3	11.0
vs Central Arkansas	12/14/24		15	0	4	.000	0	3	.000	0	0	.000	0	6	6	3.9	0	0	2	1	2	0	0	9.9
N.C. A&T	12/21/24		13	4	12	.333	0	4	.000	0	0	.000	2	1	3	3.8	4	0	1	0	0	0	8	9.7
OAKLAND	12/30/24		7	0	1	.000	0	1	.000	0	0	.000	0	2	2	3.7	2	0	0	1	1	0	0	8.9
at Tennessee	01/04/25		10	1	2	.500	1	2	.500	0	0	.000	1	2	3	3.6	1	0	0	2	3	0	3	8.5
OLE MISS	01/08/25		4	0	2	.000	0	1	.000	0	0	.000	0	1	1	3.4	1	0	0	0	0	0	0	7.9
Totals		6	233	39	77	.506	21	47	.447	11	16	.688	11	37	48	3.4	29	0	11	26	27	8	110	7.9



IV	ISIC'	S PERSONAL BESTS
POINTS	5	
Season:	19	vs Troy (11/13/24)
Career:	19	vs Troy (11/13/24)
SEC:	18	vs Alabama (02/24/24)
FG MA	DE	
Season:	6	vs Troy (11/13/24)
Career:	7	vs Alabama (02/24/24)
SEC:	7	vs Alabama (02/24/24)
FG AT1	EMPT	ED
Season:	8	vs Troy (11/13/24)
Career:	11	vs Alabama (02/24/24)
SEC:	11	vs Alabama (02/24/24)
3-POIN	IT FG	MADE
Season:	6	vs Troy (11/13/24)
Career:	6	vs Troy (11/13/24)
SEC:	3	vs Georgia (01/20/24)
3-PT F	G ATT	EMPTS
Season:	7	vs Troy (11/13/24)
Career:	7	vs Troy (11/13/24)
SEC:	4	vs Georgia (01/20/24)
FT MA	DE	
Season:	2	vs Baylor (11/09/24)
Career:	6	vs Arkansas (03/02/24)
SEC:	6	vs Arkansas (03/02/24)
FT ATT	EMPT	ED
Season:	2 (3x)	LAST vs Troy (11/13/24)
Career:	7	vs Arkansas (03/02/24)
SEC:	7	vs Arkansas (03/02/24)
REBOU	NDS	
Season:	6	vs UMES (11/25/24)
Career:	9	vs Arkansas (03/02/24)
SEC:	9	vs Arkansas (03/02/24)
ASSIST	rs	
Season:	3	vs Pacific (11/18/24)
Career:	3	vs Pacific (11/18/24)
SEC:	2 (2x)	LAST at Vanderbilt (01/06/24)
STEAL	S	
Season:	3	vs Troy (11/13/24)
Career:	3	vs Troy (11/13/24)
SEC:	2	vs Georgia (01/20/24)
BLOCK	ED SH	
Season:	5	vs Troy (11/13/24)
Career:	5	vs Troy (11/13/24)
SEC:	4	vs Alabama (02/24/24)
MINUT	ES	
Season:	27:19	vs Pacific (11/18/24)
Career:	27:19	vs Pacific (11/18/24)
SEC:	21:25	at Mississippi State (02/27/24)

								ZVO	DNIMI	R IVIS	SIC CA	REER	STAT	STIC	5										
Year	GP	GS	Min	Avg	FG	FGA	Pct	3FG	3FGA	Pct	FT	FTA	Pct	0ff	Def	Tot	Avg	PF F	0	Ast	T0	Blk	Stl	Pts	Avg
2023-24 (UK)	15	0	1476	11.7	30	52	.577	6	16	.375	17	22	.723	16	33	49	3.3	23	1	9	15	20	5	83	5.5
2024-25 (ARK)	14	6	233	16.6	39	77	.506	21	47	.447	11	16	.688	11	37	48	3.4	29	0	11	26	27	8	110	7.9
TOTAL	29	6	409	14.1	69	129	.535	27	63	.429	28	38	.737	27	70	97	3.3	52	1	20	41	47	13	193	6.7

JADEN KARULETWA 0

6-5, 185, G, Fr. || Sun Valley, Calif. || Village Christian HS

 First Name is Pronounced: Car-RUE-leh-Twah
 Son of Arthur and Amy Karuletwa ... His dad played basketball at Master's University in Ventura, Calif. • Has a younger sister, Zuri

• Missed the first 10 games of the season with a wrist injury.

2024-25 HIGHLIGHTS •



				JAD	DEN	JAR	ULE'	τW	A 20	24-2	25 (	JAME	ST	AT	S									
Opponent	Date	GS	Min	FG	FGA	Pct	3FG	3A	Pct	FT	FTA	Pct	0	D	Tot	Avq	PF	FO	A	TO	Blk	Stl	Pts	Avq
LIPSCOMB	11/06/24	DI	VP-Inj																					
vs Baylor	11/09/24	DI	VP-Inj																					
TROY	11/13/24	DI	NP-Inj																					
PACIFIC	11/18/24		VP-Inj																					
LITTLE ROCK	11/22/24	DI	VP-Inj																					
UMES	11/25/24	DI	VP-Inj																					
vs Illinois	11/28/24	DI	NP-Inj																					
at Miami (FL)	12/03/24	DI	VP-Inj																					
UTSA	12/07/24	DI	VP-Inj																					
vs Michigan	12/10/24	DI	VP-Inj																					
vs Central Arkansas	12/14/24		1	0	0	.000	0	0	.000	0	0	.000	0	0	0	0.0	0	0	0	0	0	0	0	0.0
N.C. A&T	12/21/24		2	0	1	.000	0	0	.000	0	0	.000	0	0	0	0.0	1	0	0	0	0	0	0	0.0
OAKLAND	12/30/24		DNP																					
at Tennessee	01/04/25		DNP																					
OLE MISS	01/08/25		DNP																					
Totals		0	3	0	1	.000	0	0	.000	0	0	.000	0	0	0	0.0	1	0	0	0	0	0	0	0.0

## KARULETWA'S PERSONAL BESTS POINTS Career: SEC: FG MADE Career: SEC: FG ATTEMPTED Career: 1 vs NC A&T (12/21/24) SEC **3-POINT FG MADE** Career: SEC: **3-PT FG ATTEMPTS** Career: SEC: SEC. FT MADE Career: SEC: FT ATTEMPTED Career: SEC: REBOUNDS Career: SEC: ASSISTS Career: SEC: STEALS Career: SEC: BLOCKED SHOTS Career: SEC: MINUTES Career: 1:33 SEC: vs NC A&T (12/21/24)

								JAD	EN KA	<b>RULE</b>	rwa (	ARE	R STA	TISTI	CS									
Year	GP	GS	Min	Avg	FG	FGA	Pct	3FG	3FGA	Pct	FT	FTA	Pct	Off	Def	Tot	Avg	PF FO	Ast	T0	Blk	Stl	Pts	Avg
2024-25	2	0	3	1.5	0	1	.000	0	0	.000	0	0	.000	0	0	0	0.0	10	0	0	0	0	0	0.0

## **CASMIR CHAVIS** 5 6-0, 185, G, Fr. || Minneapolis, Minn. || Park Center Senior HS

GS Min

Date

Opponent LIPSCOMB

Name is pronounced CASH-mere CHAY-vis ... Likes to be called "Cash" ... Originally signed with Washington (Fall 2023) but was released from his NLI.
 Major: Recreation and Sport Management ... Son of Tiarra Chavisi • Ssiblings, Chrisette Chambers and Chaing Ring

**CASMIR CHAVIS 2024-25 GAME STATS** 



**CHAVIS' PERSONAL BESTS** POINTS Career: 2 vs UMES (11/25/24) FG MADE Career: 1 vs UMES (11/25/24) **FG ATTEMPTED** Career: 3 vs UMES (11/25/24) **3-POINT FG MADE** Career: FG FGA Pct 3FG 3A Pct FT FTA Pct 0 D Tot Avg PF FO A TO Blk Sti Pts Avg **3-PT FG ATTEMPTS** Caree FT MADE Career: --FT ATTEMPTED /24)

MINUTES Career: 41:37 vs Lincoln (CA) (12/18/23)

Opponent	Date	GS	Min	FG	FG∆	Pct	3FG	3A	Pct	FT	FTA	Pct	0	D	Tot	: Avg	PF	FO	A	TO	Rík	Sti	Pts	Avg	Garcer				
LIPSCOMB	11/06/24		DNP		104		010	UN				1.00	•		101	nig			~		JIK		1 60	nig	3-PT	FG A	TTEM	PTS	
vs Baylor	11/09/24		DNP																						Career				
TROY	11/13/24		DNP																						FT M	ADE			
PACIFIC	11/18/24		DNP																						Career				
																										TTEM	DTED		
LITTLE ROCK	11/22/24		DNP																								PIED		
UMES	11/25/24		6	1	3	.333	0	0	.000	0	0	.000	0	1	1	1.0	0	0	0	1	0	0	2	2.0	Career				
vs Illinois	11/28/24		DNP																						REBO	DUND			
at Miami (FL)	12/03/24		DNP																						Career	: 1	vs U	IMES (11/25	5/24)
UTSA	12/07/24		DNP																						ASSI	STS			
vs Michigan	12/10/24		DNP																						Career				
vs Central Arkansas	12/14/24		DNP																						STE/	LS			
N.C. A&T	12/21/24		DNP																						Career				
OAKLAND	12/30/24		DNP																						BLOC	KED	SHOT	5	
at Tennessee	01/04/25		DNP																						Career				
OLE MISS	01/08/25		DNP																						MINL	TES			
Totals		0	6	1	3	.333	0	0	.000	0	0	.000	0	1	1	1.0	0	0	0	1	0	0	2	2.0	Career	5:44	vs U	MES (11/25	5/24)

								CA	SMI	R (	HAVI	s c	AR	EER S	TATIS	TIC	S										
Year G	P GS	Min	Avg	F	G FG <i>A</i>	N P	ct	3FG	3FG	A	Pct	F	T	FTA	Pct	0ff	Def	Tot	Av	a 🗌	PF F	O Ast	T0	Blk	Stl	Pts	Avg
2024-25	1 0	6	6.0		1 3	3 .33	33	0	0		000	(	)	0.	000	0	1	1	1.	Ó	0	0 0	1	0	0	2	2.0
		_													'												
	IELO	S	ΔΝ	1	H	F7									$\sum$	@	lelos	Sanch	ez23	3		DOL	<b>IRLE</b>	-DO	URL	ES (2)	
		Ur																								• •	145
6-4,	, 185, G, Jr.	San Die	ego, C	alif.	Veri	tas Ac	ader	ny    H	lawai	'i Pa	acific				e	<u>@</u>	nelo.	•				<b>Reshman</b> 7/03/23 • CI				16 pts 12	(1) 2 rohs
			-																		01	103/23 - 0			12	10 pt 3 12	LIEDS
<ul> <li>First Name is Emilie</li> <li>Son of Javier and N</li> </ul>									m for a	2024	-25 FIBA	сотр	petitio	on								OPHOMOR					(1)
• Son of Javier and w	Idrisol Sdiichez	Siblings: I	brother	S: J.J.	dilu Alei	( alla SIS	siter: I	dtdiid													02	2/08/24 • C	ONCOR	DIA-IRVII	NE	16 pts 10	D rebs
				ME	LO SA	NGH	274	2024	-25	G	AME S	14	S														
Opponent	Date	GS M			GA Pct		_	Pct	_	FTA			-	Tot Avg	PF FC	) A	TO E	lk Sti	Pts	Avg			EZ'S	PER	SON/	AL BES	TS
LIPSCOMB	11/06/24		NP	• • •			•						-									DINTS					
vs Baylor	11/09/24	D	NP																			reer: 32	VS	Slippery	Rock (1	1/26/23)	
TROY	11/13/24	D	NP																			MADE			/04		
PACIFIC	11/18/24	D	NP																			reer: 11		Holy Nar	nes (01,	26/23)	
LITTLE ROCK	11/22/24	D	NP																			ATTEM					
UMES	11/25/24		2	0	1 .000	0	1	.000	0	0	.000	0	0	0 0.0	0 0	0	0	0 0	0	0.0					int Lom	a (01/25/24	4)
vs Illinois	11/28/24	D	NP																			POINT F					
at Miami (FL)	12/03/24	D	NP																						ppery R	ock (11/26/	23)
UTSA	12/07/24	D	NP																			PT FG A					
vs Michigan	12/10/24	D	NP																				X) LA	ST vs Ac	ad of Ai	rt (01/11/24	)
vs Central Arkansas	12/14/24		1	0	0 .000	0	0	.000	0	0	.000	0	0	0 0.0	0 0	0	0	0 0	0	0.0		MADE					
N.C. A&T	12/21/24	DI	NP																		Car	reer: 10 (3	3x) LA	ST vs CS	USB (12	2/17/23)	
OAKLAND	12/30/24		NP																		FT	ATTEM	PTED				
at Tennessee	01/04/25	D	NP																		Car	reer: 11 (2	X) LA	ST vs CS	USB (12	2/17/23)	
OLE MISS	01/08/25	D	NP																		RE	BOUND	5				
Totals		0	3	0	1 .000	0	1	.000	0	0	.000	0	0	0 0.0	0 0	0	0	0 0	0	0.0	Car	eer: 12	VS	Concordi	ia-Irvin	e (01/03/23	))
																					AS	SISTS					
																					Car	eer: 5	VS	Azusa Pa	acific (O	1/23/24)	
																					ST	EALS					
																					Car	reer: 4 (2	X) LA	ST vs CS	USB (12	2/17/23)	
																					BL	OCKED	SHOT	S			
																									of Art	(01/24/23)	L

								ME	LO S	ANCH	EZ CA	REER	STATI	STICS	5										
Year	GP	GS	Min	Avg	FG	FGA	Pct	3FG	3FGA	Pct	FT	FTA	Pct	Off	Def	Tot	Avg	PF	F0	Ast	T0	Blk	Stl	Pts	Avg
2022-23 (HPU)	28	28	1964	34.4	144	293	.491	74	158	.468	42	55	.764	21	90	111	4.0	60	0	40	49	17	29	404	14.4
2023-24 (HPU)	29	29	996	34.3	130	361	.360	73	211	.346	91	114	.798	14	126	140	4.8	60	0	49	46	9	26	424	14.6
2024-25 (ARK)	2	0	3	1.5	0	1	.000	0	1	.000	0	0	.000	0	0	0	0.0	0	0	0	0	0	0	0	0.0
Total	59	57	1963	34.3	274	655	.417	147	370	.396	133	169	.787	35	216	251	4.4	120	0	89	95	26	55	828	14.3

# AYDEN KELLEY



#### **KELLEY'S PERSONAL BESTS** POINTS vs NC A&T (12/21/24)

Career: 2

Career: SEC: STEALS Career: SEC:

Career: SEC: MINUTES

Career: 2 SEC:

**BLOCKED SHOTS** 

vs UMES (11/25/24)

5-10, 170, G, Fr. || Mmephis, Tenn. || Northpoint (Miss.) Christian HS SEC: FG MADE Career: 1 • Major: Busineess ... Son of Antonio Burks and Ayena Harris ... Siblings, Adrielle Harris, Antonio Harris, Breanna Burks ... His father, Antonio, played three seasons at Memphis under John Calipari at Memphis from 2001-04 ... Stepfather Tony Harris, a former Tennessee Volunteers star point guard from 1997-01. vs NC A&T (12/21/24) SEC: FG ATTEMPTED Career: 2 vs U **AYDEN KELLEY 2024-25 GAME STATS** vs UMES (11/25/24) Min GS FG FGA Pct 3FG 3A Pct FT FTA Pct O D Tot Avg PF FO A TO BIk Sti Pts Avg Opponent LIPSCOMB Date Date 11/06/24 11/09/24 11/13/24 11/18/24 11/22/24 SEC DNP **3-POINT FG MADE** vs Baylor TROY PACIFIC DNP Career: DNP DNP SEC: **3-PT FG ATTEMPTS** LITTLE ROCK DNP vs UMES (11/25/24) Career: 1 SEC: 11/25/24 11/28/24 12/03/24 0.0 UMES 2 .000 .000 0 0 .000 0 1 1.0 0 0 0 0 0 0 0 0 0 1 vs Illinois at Miami (FL) DNP FT MADE Career: DNP 12/03/24 12/07/24 12/10/24 12/14/24 12/21/24 12/30/24 01/04/25 01/08/25 UTSA DNP UISA vs Michigan vs Central Arkansas N.C. A&T OAKLAND SEC DNP FT ATTEMPTED DNP Career: SEC: 1 1.000 0 0 .000 0.000 0 0 0.5 0 0 0 0 0 0 1.0 2 0 2 DNP REBOUNDS at Tennessee OLE MISS **Totals** DNP vs UMES (11/25/24) Career: 1 DNP SEC 0 0 .000 1 0 1 1.0 0 0 0 0 0 0 .333 0 1 .000 2 1.0 3 ASSISTS

									AY	DEN	K	111	Y C	AR	EER S	<b>1/</b> .\1	_												
Year GP	GS	Min	Avg	F	GF	GA	Pct		3FG	3FG/	1	Pct		T	FTA	Pct	0	Dff	Def	Tot	Av	q I	PF FO	Ast	T0	Blk	Stl	Pts	Avg
2024-25 2	0	4	2.0		1	3	.333		0	1	0	00		0	0	.000		1	0	1	0.	5	0 0	0	0	0	0	2	1.0
	۰ı		2.0	I		5			v					•	v		I		v		0.	~ I	° °I	v	v	v	v	-	1.0
																							W		167 1	OFDG		L BES	TS
	ARE			N	ΔΙ	K		U S	5								ര	are	emw	at						Enc			13
																	U	CIU					POIN Career:						
5-8 1	75, G, Grd.	Sr IIC	amda	n N	1 11	Kina	cwav	Pon	innal	HC II	Kor	ntuck	v										SEC:						
50,1	13, 0, 014.	51    0	umuc	,		uny.	snuy	ncy	iviiui		ner	nuch	,										FG M						
Mother is Syreeta Brit								at Me	mphis	for Joh	n Cal	ipari ar	nd was	draft	ted sixth	overall l	by the	Cleve	land Ca	valiers	in 2002	2	Career:						
Siblings are Dayonni Wa	agner and curre	ent Razorb	ack Daj	juan (L	D.J.) Wa	igner .	Jr.																SEC:						
											_				_								FG AT	TEMD	TED				
					330				_	_	_		_	_										1 (4x)		at Van	derbilt (	02/06/24	1)
Dpponent	Date			FG F	GA P	ct :	3FG	3A	Pct	FT	FTA	Pct	0	D	Tot Av	g PF	FO	A	TO BI	Stl	Pts	Avg	SEC:	1 (2x)			lerbilt (O		.,
IPSCOMB	11/06/24		NP																				3-P0				ion bile (o	2/00/21/	
rs Baylor	11/09/24		NP																							_			
ROY	11/13/24		NP																				SEC:						
PACIFIC	11/18/24		NP																				3-PT	FG AT	TEMI	PTS			
ITTLE ROCK	11/22/24	D	NP																					1 (3x)			derbilt (	02/06/24	1)
IMES	11/25/24		2	0	0.0	00	0	0	.000	0	0	.000	0	1	1 1.	<u> </u>	0	0	0 (	0	0	0.0	SEC:	1 (2x)			lerbilt (0		
vs Illinois	11/28/24		NP																				FT M/						
ıt Miami (FL)	12/03/24		NP																				Career:						
JTSA	12/07/24		NP																				SEC:						
s Michigan	12/10/24	D	NP																				FT AT	TEMP	TED				
vs Central Arkansas	12/14/24		2	0	0.0		0		.000	0	0	.000		0	0 0.		0	0	0 (		0	0.0	Career:						
I.C. A&T	12/21/24		1	0	0.0	DO	0	0	.000	0	0	.000	0	0	0 0.3	<u>30</u>	0	1	0 (	0	0	0.0	SEC:						
DAKLAND	12/30/24		NP																				REBO	UNDS					
t Tennessee	01/04/25		NP																				Career:		LAST	T vs Vai	nderbilt	(03/06/2	4)
DLE MISS	01/08/25		NP	•	A A(	••	•	•	000	•	•	000	•	- 1	1.0		•	- 1	• •	•	•		SEC:	1			lt (03/06		.,
iotals 🛛		0	3	U	0.0	JU	0	0	.000	U	0	.000	0		1 0.3	<u> </u>	U		0 (	U U	0	0.0	ASSIS	TS				,	
																							Career:		Last	vs NC	A&T (12.	21/23)	
																							SEC:						
																							STEA	LS					
																							Career:	1 (2x)	Last	vs Hial	h Point (	12/31/21	,
																							SEC:						
																							BLOC	KED S	HOT	5			
																							Career:			-			
																							SEC:						
																							MINU	TES					
																							Career:		vs N	orth Flo	orida (11	/23/22)	
																							SEC:	2:02			01/25/23)		
																											,,		

								KAR	REEM	WATK	INS C	AREE	R STAT	ISTIC	S										
Year	GP	GS	Min	Avg	FG	FGA	Pct	3FG	3FGA	Pct	FT	FTA	Pct	0ff	Def	Tot	Avg	PF	F0	Ast	T0	Blk	Stl	Pts	Avg
2020-21 (UK)	1	0	2	2.0	0	0	.000	0	0	.000	0	0	.000	0	0	0	0.0	0	0	0	0	0	0	0	0.0
2021-22 (UK)	9	0	13	1.4	0	1	.000	0	0	.000	0	0	.000	1	2	3	0.3	2	0	2	3	0	2	0	0.0
2022-23 (UK)	4	0	8	2.0	0	1	.000	0	1	.000	0	0	.000	0	0	0	0.0	0	0	1	1	0	0	0	0.0
2023-24 (UK)	5	1	5	0.8	0	2	.000	0	2	.000	0	0	.000	0	1	1	0.0	0	0	1	0	0	0	0	0.0
2024-25 (ARK)	3	0	5	1.7	0	0	.000	0	0	.000	0	0	.000	0	1	1	0.3	0	0	1	0	0	0	0	0.0
TOTAL	22	1	33	1.5	0	4	.000	0	3	.000	0	0	.000	1	4	5	0.2	2	0	5	4	0	2	0	0.0

## **ARKANSAS RAZORBACKS** 2024-25 SEASON RESULTS & LEADERS

RECORD:	OVERALL	HOME	AWAY	NEUTRAL
ALL GAMES	11-4	8-1	1-1	2-2
CONFERENCE	0-2	0-1	0-1	0-0
NON-CONFERENCE	11-2	8-0	1-0	2-2

DATE	TIME (CT)		RA	NK	OPPONENT	TV		RESULT	ATTEND	RECORD	(SEC)	HIGH POINTS	HIGH REBOUNDS
11/06/24	7:00 pm		16/16	-/-	LIPSCOMB	SEC Network Plus	W	76-60	19200	1-0		(17)Boogie Fland	(8)Trevon Brazile
11/09/24	6:30 pm	۸	16/16	8/8	vs Baylor	ESPNU		67-72 L	10207	1-1		(24)Adou Thiero	(6)Adou Thiero
11/13/24	7:00 pm		18/21	-/-	TROY	SEC Network Plus	W	65-49	19200	2-1		(19)Adou Thiero (19)Zvonimir Ivisic	(7)Adou Thiero
11/18/24	7:00 pm		20/24	-/-	PACIFIC	SEC Network Plus	W	91-72	19200	3-1		(23)Adou Thiero	(6)Adou Thiero (6)Johnell Davis
11/22/24	8:00 pm		20/24	-/-	LITTLE ROCK	SEC Network	W	79-67	19200	4-1		(23)Adou Thiero	(8)Adou Thiero
11/25/24	7:00 pm		19/21	-/-	MD-EASTERN SHORE	SEC Network Plus	W	109-35	19200	5-1		(21)Karter Knox	(9)Billy Richmond III
11/28/24	3:00 pm	a	19/21	RV/RV	vs Illinois	CBS		77-90 L	5707	5-2		(26)Adou Thiero	(6)Adou Thiero (6)Zvonimir Ivisic
12/03/24	6:00 pm	%	RV/RV	-/-	at Miami (Fla.)	ESPN2	W	76-73	6389	6-2		(18)Boogie Fland	(5)Johnell Davis (5)Trevon Brazile
12/07/24	1:00 pm		RV/RV	-/-	UTSA	SEC Network Plus	W	75-60	19200	7-2		(26)Adou Thiero	(10)Adou Thiero
12/10/24	8:00 pm	!	RV/RV	14/14	vs Michigan	ESPN	W	89-87	14846	8-2		(20)Boogie Fland	(7)Jonas Aidoo
12/14/24	3:00 pm	&	RV/RV	-/-	vs Central Arkansas	SEC Network Plus	W	82-57	15535	9-2		(16)Boogie Fland	(7)Trevon Brazile
12/21/24	1:30 pm		RV/RV	-/-	NORTH CAROLINA A&T	SEC Network	W	95-67	19200	10-2		(17)Jonas Aidoo	(11)Jonas Aidoo
12/30/24	7:00 pm		TBD	-/-	OAKLAND	ESPN2	W	92-62	19200	11-2		(24)Boogie Fland	(8)Trevon Brazile
01/04/25	Noon	*	23/RV	1/1	at Tennessee	ESPN		52-76 L	21678	11-3	0-1	(17)D.J. Wagner	(5)Adou Thiero (5)Jonas Aidoo
01/08/25	6:00 pm	*	RV/RV	22/23	OLE MISS	ESPN2		66-73 L	19200	11-4	0-2	(17)Adou Thiero	(9)Adou Thiero
01/11/25	3:00 pm	*	RV/RV	8/8	FLORIDA	ESPN							
01/14/25	8:00 pm	*			at LSU	SEC Network							
01/18/25	5:00 pm	*			at Missouri	SEC Network							
01/22/25	8:00 pm	*			GEORGIA	SEC Network							
01/25/25	7:30 pm	*			OKLAHOMA	ESPN/2/U							
02/01/25	8:30 pm	*			at Kentucky	ESPN							
02/05/25	8:00 pm	*			at Texas	ESPN2							
02/08/25	7:00 pm	*			ALABAMA	ESPN							
02/12/25	8:00 pm	*			LSU	ESPN2/U							
02/15/25	11:00 am	*			at Texas A&M	ESPN/2							
02/19/25	8:00 pm	*			at Auburn	ESPN/2							
02/22/25	7:00 pm	*			MISSOURI	ESPN/2							
02/26/25	8:00 pm	*			TEXAS	ESPN2/U							
03/01/25	Noon	*			at South Carolina	SEC Network							
03/04/25	9:00 pm	*			at Vanderbilt	SEC Network							
03/08/25	11:00 am	*			MISSISSIPPI STATE	ESPN/SEC							
03/12-16/2	25	۸			SEC Tournament								

Home Games in CAPS | \* - Southeastern Conference game | ^ played in Dallas (American Airlines Center) | @ - played in Kansas City (T-Mobile Center) | % - SEC/ACC Challenge | ! - Jimmy V Classic (New York - Madison Square Gardner) | & - played in North Little Rock (Simmons Bank Arena) | ^ - SEC Tournament (Nashville, Tenn. - Bridgestone Arena) |

ATTENDANCE SUMMARY	GAMES	TOTALS	AVG/GAME
HOME	9	172800	19200
AWAY	2	28067	14034
NEUTRAL	4	46295	11574
TOTAL	15	247162	16477

## **ARKANSAS RAZORBACKS** 2024-25 COMBINED REPORT

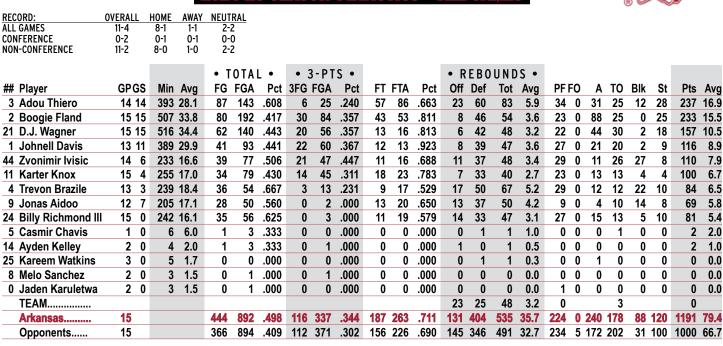
|                    | RE  | COR  | RD:   |  |   |   
   
  |   | OVE  
   
   | RALL  |   
   
  |   | HOM  | Ε   
   |  | AWAY  | ,   | NE  | UTRA   
  | L  |  |  
   |   |  |   |  |
|--------------------|---|--|---|--|---
--
--
--|---
--
--
---
--
--
---|--|---
--|---|---|---
---|--
--|--|---|--|---|--|
|                    | AL  | L G/   | AMES  |  |   |   
   
  |   | 11   
   
   | 1-4   |   
   
  |   | 8-1  |   
   |  | 1-1   |   |   | 2-2  
  |  |  | | | | |
   |   |  |   |  |
|                    | C0  | NFE  | REN   | CE   |   |   
   
  |   | 0  
   
   | )-2   |   
   
  |   | 0-1  |   
   |  | 0-1   |   | (   | 0-0  
  |  |  | | | | |
   |   |  |   |  |
|                    | NO  | N-C  | ONFE  | ERENC  | Έ   |   
   
  |   | 1  
   
   | 1-2   |   
   
  |   | 8-0  |   
   |  | 1-0   |   |   | 2-2  
  |  |  | | | | |
   |   |  |   |  |
|                    |   |  |   |  | <b>.</b>  |   
   
  | •   |  
   
   | о - п <sup>-</sup>  |   
   
  |   |  | | | | |
   |  | <b>F D O</b>  |   |   |  
  |  |  |  
   |   | 1  |   |  |
|                    |   |  |   |  |   |   
   
  |   |  
   
   |   |   
   
  |   |  | | | | |
   |  |   |   |   |  
  |  |  |  
   |   |  |   | -  |
|                    | GP  | GS   |   | -  |   |   
   
  |   | 3FG  
   
   |   |   
   
  |   |  | | |
   |  |   |   |   |  
  | -0   | <u>A</u>   |  
   |   |  |   | Avg  |
| Adou Thiero        | 14  | 14   | 393   | 28.1   | 87  | 143   
   
  | .608  | 6  
   
   | 25  | .240  
   
  | 57  | 86   | .663  
   | 23   | 60  | 83  | 5.9   | 34   
  | 0  | 31   | 25   
   | 12  | 28   | 237   | 16.9   |
| Boogie Fland       | 15  | 15   | 507   | 33.8   | 80  | 192   
   
  | .417  | 30   
   
   | 84  | .357  
   
  | 43  | 53   | .811  
   | 8  | 46  | 54  | 3.6   | 23   
  | 0  | 88   | 25   
   | 0   | 25   | 233   | 15.5   |
| D.J. Wagner        | 15  | 15   | 516   | 34.4   | 62  | 140   
   
  | .443  | 20   
   
   | 56  | .357  
   
  | 13  | 16   | .813  
   | 6  | 42  | 48  | 3.2   | 22   
  | 0  | 44   | 30   
   | 2   | 18   | 157   | 10.5   |
| Johnell Davis      | 13  | 11   | 389   | 29.9   | 41  | 93  
   
  | .441  | 22   
   
   | 60  | .367  
   
  | 12  | 13   | .923  
   | 8  | 39  | 47  | 3.6   | 27   
  | 0  | 21   | 20   
   | 2   | 9  | 116   | 8.9  |
| Zvonimir Ivisic    | 14  | 6  | 233   | 16.6   | 39  | 77  
   
  | .506  | 21   
   
   | 47  | .447  
   
  | 11  | 16   | .688  
   | 11   | 37  | 48  | 3.4   | 29   
  | 0  | 11   | 26   
   | 27  | 8  | 110   | 7.9  |
| Karter Knox        | 15  | 4  | 255   | 17.0   | 34  | 79  
   
  | .430  | 14   
   
   | 45  | .311  
   
  | 18  | 23   | .783  
   | 7  | 33  | 40  | 2.7   | 23   
  | 0  | 13   | 13   
   | 4   | 4  | 100   | 6.7  |
| Trevon Brazile     | 13  | 3  | 239   | 18.4   | 36  | 54  
   
  | .667  | 3  
   
   | 13  | .231  
   
  | 9   | 17   | .529  
   | 17   | 50  | 67  | 5.2   | 29   
  | 0  | 12   | 12   
   | 22  | 10   | 84  | 6.5  |
| Jonas Aidoo        | 12  | 7  | 205   | 17.1   | 28  | 50  
   
  | .560  | 0  
   
   | 2   | .000  
   
  | 13  | 20   | .650  
   | 13   | 37  | 50  | 4.2   | 9  
  | 0  | 4  | 10   
   | 14  | 8  | 69  | 5.8  |
| Billy Richmond III | 15  | 0  | 242   | 16.1   | 35  | 56  
   
  | .625  | 0  
   
   | 3   | .000  
   
  | 11  | 19   | .579  
   | 14   | 33  | 47  | 3.1   | 27   
  | 0  | 15   | 13   
   | 5   | 10   | 81  | 5.4  |
| Casmir Chavis      | 1   | 0  | 6   | 6.0  | 1   | 3   
   
  | .333  | 0  
   
   | 0   | .000  
   
  | 0   | 0  | .000  
   | 0  | 1   | 1   | 1.0   | 0  
  | 0  | 0  | 1  
   | 0   | 0  | 2   | 2.0  |
| Ayden Kelley       | 2   | 0  | 4   | 2.0  | 1   | 3   
   
  | .333  | 0  
   
   | 1   | .000  
   
  | 0   | 0  | .000  
   | 1  | 0   | 1   | 0.5   | 0  
  | 0  | 0  | 0  
   | 0   | 0  | 2   | 1.0  |
| Kareem Watkins     | 3   | 0  | 5   | 1.7  | 0   | 0   
   
  | .000  | 0  
   
   | 0   | .000  
   
  | 0   | 0  | .000  
   | 0  | 1   | 1   | 0.3   | 0  
  | 0  | 1  | 0  
   | 0   | 0  | 0   | 0.0  |
| Melo Sanchez       | 2   | 0  | 3   | 1.5  | 0   | 1   
   
  | .000  | 0  
   
   | 1   | .000  
   
  | 0   | 0  | .000  
   | 0  | 0   | 0   | 0.0   | 0  
  | 0  | 0  | 0  
   | 0   | 0  | 0   | 0.0  |
| Jaden Karuletwa    | 2   | 0  | 3   | 1.5  | 0   | 1   
   
  | .000  | 0  
   
   | 0   | .000  
   
  | 0   | 0  | .000  
   | 0  | 0   | 0   | 0.0   | 1  
  | 0  | 0  | 0  
   | 0   | 0  | 0   | 0.0  |
| TEAM               |   |  |   |  |   |   
   
  |   |  
   
   |   |   
   
  |   |  |   
   | 23   | 25  | 48  | 3.2   | 0  
  |  |  | 3  
   |   |  | 0   |  |
| The Hogs           | 15  |  |   |  | 444   | 892   
   
  | .498  | 116  
   
   | 337   | .344  
   
  | 187   | <b>263</b>   | .711  
   | 131  | 404   | 535   | 35.7  | 224  
  | 0  | 240  | 178  
   | 88  | 120  | 1191  | <b>79.4</b>  |
| Opponents          | 15  |  |   |  | 366   | 894   
   
  | .409  | 112  
   
   | 371   | .302  
   
  | 156   | 226  | .690  
   | 145  | 346   | 491   | 32.7  | 234  
  | 5  | 172  | 202  
   | 31  | 100  | 1000  | 66.7   |
|                    | Zvonimir Ivisic<br>Karter Knox<br>Trevon Brazile<br>Jonas Aidoo<br>Billy Richmond III<br>Casmir Chavis<br>Ayden Kelley<br>Kareem Watkins<br>Melo Sanchez<br>Jaden Karuletwa<br>TEAM<br>The Hogs | PlayerGP-<br>CO<br>NOAdou Thiero14Boogie Fland15D.J. Wagner15Johnell Davis13Zvonimir Ivisic14Karter Knox15Trevon Brazile13Jonas Aidoo12Billy Richmond III15Casmir Chavis1Ayden Kelley2Kareem Watkins3Melo Sanchez2Jaden Karuletwa2TEAM | ALL GA<br>CONFE<br>NON-COPlayerGP GSAdou Thiero14Boogie Fland15J5J5Johnell Davis13Zvonimir Ivisic14Karter Knox15Jonas Aidoo12Jonas Aidoo12Jonas Aidoo12Ayden Kelley2Qamir Chavis3Jonas Aidoo2Johnell Sanchez2Jaden Karuletwa2Jaden Karuletwa2The Hogs15 | PlayerGP GSMin<br>NON-CONFRAdou Thiero1414393Boogie Fland1515507D.J. Wagner1515516Johnell Davis1311389Zvonimir Ivisic146233Karter Knox154255Trevon Brazile133239Jonas Aidoo127205Billy Richmond III150242Casmir Chavis106Ayden Kelley203Jaden Karuletwa203TEAM | RECORD:           ALL GAMES           CONFERENCE           NON-CONFERENCE           NON-CONFERENCE           NON-CONFERENCE           NON-CONFERENCE           Adou Thiero           14           Boogie Fland           15           D.J. Wagner           15           15           String           Zvonimir Ivisic           14           6           233           15           7           200           7           13           13           14           6           233           15           14           6           233           15           14           15           16           Karter Knox           15           15           15           15           15           15           15           16           17           16           15           16 | RECORD:           ALL GAMES         CONFERENCE           ALL GAMES         CONFERENCE           NON-CONFERENCE         NON-CONFERENCE           Player         GP GS         Min Avg         FG           Adou Thiero         14         14         393         28.1         87           Boogie Fland         15         15         507         33.8         80           D.J. Wagner         15         15         516         34.4         62           Johnell Davis         13         11         389         29.9         41           Zvonimir Ivisic         14         6         233         16.6         39           Karter Knox         15         4         255         17.0         34           Trevon Brazile         13         3         239         18.4         36           Jonas Aidoo         12         7         205         17.1         28           Billy Richmond III         15         0         242         16.1         35           Casmir Chavis         1         0         6         6.0         1           Ayden Kelley         2         0         3         1.5 <td< td=""><td>RECORD:           ALL GAMES         CONFERENCE           CONFERENCE         NON-CONFERENCE           Player         GP GS         Min         Avg           FG         FGA           Adou Thiero         14         14         393         28.1           Boogie Fland         15         15         507         33.8         80         192           D.J. Wagner         15         15         516         34.4         62         140           Johnell Davis         13         11         389         29.9         41         93           Zvonimir Ivisic         14         6         233         16.6         39         77           Karter Knox         15         4         255         17.0         34         79           Trevon Brazile         13         3         239         18.4         36         54           Jonas Aidoo         12         7         205         17.1         28         50           Billy Richmond III         15         0         242         16.1         35         56           Casmir Chavis         1         0         6         6.0         1         3</td></td<> <td>RECORD:           ALL GAMES<br/>CONFERENCE<br/>NON-CONFERENCE           • TOTAL •           Player         GP GS         Min         Avg         FG         FGA         Pct           Adou Thiero         14         14         393         28.1         87         143         .608           Boogie Fland         15         15         507         33.8         80         192         .417           D.J. Wagner         15         15         516         34.4         62         140         .443           Johnell Davis         13         11         389         29.9         41         93         .441           Zvonimir lvisic         14         6         233         16.6         39         77         .506           Karter Knox         15         4         255         17.0         34         79         .430           Trevon Brazile         13         3         239         18.4         36         54         .667           Jonas Aidoo         12         7         205         17.1         28         50         .560           Billy Richmond III         15         0         242         16.1<!--</td--><td>RECORD:         OVE           ALL GAMES         1           CONFERENCE         0           NON-CONFERENCE         1           Player         GP GS         Min Avg         FG         FGA         Pct         3FG           Adou Thiero         14         14         393         28.1         87         143         .608         6           Boogie Fland         15         15         507         33.8         80         192         .417         30           D.J. Wagner         15         15         516         34.4         62         140         .443         20           Johnell Davis         13         11         389         29.9         41         93         .441         22           Zvonimir lvisic         14         6         233         16.6         39         77         .506         21           Karter Knox         15         4         255         17.0         34         79         .430         14           Trevon Brazile         13         3         239         18.4         36         54         .667         3           Jonas Aidoo         12         7         205</td><td>RECORD:         OVERALL           ALL GAMES         11-4         11-4         0-2           CONFERENCE         0-2         0-2         0-2           NON-CONFERENCE         FG         FGA         Pct         3FG           Player         GP GS         Min         Avg         FG         FGA         Pct         3FG         FGA           Adou Thiero         14         14         393         28.1         87         143         608         6         25           Boogie Fland         15         15         507         33.8         80         192         .417         30         84           D.J. Wagner         15         15         516         34.4         62         140         .443         20         56           Johnell Davis         13         11         389         29.9         41         93         .441         22         60           Zvonimir Ivisic         14         6         233         16.6         39         77         .506         21         47           Karter Knox         15         4         255         17.0         34         79         .430         14         <t< td=""><td>RECORD:         OVERALL           ALL GAMES         11-4         CONFERENCE         0-2           NON-CONFERENCE         11-2         11-2         11-2           Player         GP GS         Min         Avg         FG         FGA         Pct           Adou Thiero         14         14         393         28.1         87         143         608         6         25         .240           Boogie Fland         15         15         507         33.8         80         192         .417         30         84         .357           D.J. Wagner         15         15         516         34.4         62         140         .443         20         56         .357           Johnell Davis         13         11         389         29.9         41         93         .441         22         60         .367           Zvonimir Ivisic         14         6         233         16.6         39         .77         .506         21         .47         .447           Karter Knox         15         4         255         17.0         34         .79         .430         14         .45         .311      <tr< td=""><td>RECORD:         OVERALL           ALL GAMES         11-4        </td><td>RECORD:         OVERALL         HOMI           ALL GAMES         11-4         8-1           CONFERENCE         0-2         0-1           NON-CONFERENCE         11-2         8-0           Player         GP GS         Min Avg         FG FGA         Pct         3FG FGA         Pct         FT FTA           Adou Thiero         14 14         393 28.1         87         143         608         6         25         240         57         86           Boogie Fland         15 15         516         34.4         62         140         .443         20         56         .357         13         16           Johnell Davis         13         11         389         29.9         41         93         .441         22         60         .367         12         13           Zvonimir Ivisic         14         6         233         16.6         39         77         .506         21         47         .447         11         16           Karter Knox         15         4         255         17.0         34         79         .430         14         45         .311         18         23           Trevon Brazile</td><td>RECORD:         OVERALL         HOME           ALL GAMES         11-4         8-1           CONFERENCE         0-2         0-1           NON-CONFERENCE         11-2         8-0           Player         GP GS         Min Avg         FG FGA         Pct         3-PT S         FT FTA         Pct           Adou Thiero         14 14         393         28.1         87         143         608         6         25         240         57         86         663           Boogie Fland         15         15         507         33.8         80         192    
    .417         30         84         .537         13         16         .813           Johnell Davis         13         11         389         29.9         41         93         .441         22         60         .367         12         13         .923           Zvonimir lvisic         14         6         233         16.6         39         .77         .506         21         47         .447         11         16         .688           Karter Knox         15         4         255         17.0         34         .79         .30         14         45<td>NUR         OVERALL         HOME           ALL GAMES         11-4         8-1           CONFERENCE         0-2         0-1         NON-CONFERENCE         0-2         0-1           Player         GP GS         Min         Avg         FG         FG         FG         FG         FG         PL         *         S-PTS         *         *         R           Adou Thiero         14         14         393         28.1         87         143         608         6         25         240         57         86         .663         23           Boogie Fland         15         15         507         3.8         80         192         .417         30         84         .357         43         53         .811         8           D.J. Wagner         15         15         516         34.4         62         140         .443         20         56         .357         13         16         .813         6           Johnell Davis         13         11         389         29.9         41         93         .441         22         60         .367         12         13         .923</td><td>RECORD:         OVERALL         HOME         AWAY           ALL GAMES         11-4         8-1         1-1           CONFERENCE         0-2         0-1         0-1           NON-CONFERENCE         11-2         8-0         1-0           Player         GP GS         Min Avg         FG FGA         Pct         3FG FGA         Pct         FT FTA         Pct         Off Def           Adou Thiero         14 14         393         28.1         87         143         608         6         25         .240         57         86         .663         23         60           Boogie Fland         15         15         516         34.4         62         140         .443         20         56         .357         13         16         .813         6         42           Johnell Davis         13         11         389         29.9         41         93         .441         22         60         .367         12         13         .923         8         39           Zvonimir lvisic         14         6         233         16.6         39         77         .506         21         47         .447         11         16</td><td>RECORD:         OVERALL         HOME         AWAY           ALL GAMES         11-4         8-1         1-1           CONFERENCE         0-2         0-1         0-1           NON-CONFERENCE         11-2         8-0         1-0           Player         GP GS         Min Avg         FG FGA         Pct         3FG FGA         Pct         FT FTA         Pct         Off Def         Tot           Adou Thiero         14         14         393         28.1         87         143         608         6         25         240         57         86         .663         23         60         83           Boogie Fland         15         15         516         34.4         62         140         .443         20         56         .357         13         16         .813         6         42         48           Johnell Davis         13         11         389         29.9         41         93         .441         22         60         .367         12         13         .92         8         39         47           Zvonimir lvisic         14         6         233         16.6         39         77         .506</td><td>RECORD:         OVERALL         HOME         AWAY         NET           ALL GAMES         11-4         8-1         1-1         CONFERENCE         0-2         0-1</td></td></tr<></td></t<><td>RECORD:         OVERALL         HOME         AWAY         NEUTRA           ALL GAMES         11-4         8-1         1-1         2-2           CONFERENCE         0-2         0-1         0-1         0-0           NON-CONFERENCE         11-2         8-0         1-0         2-2           Player         GPGS         Min         Avg         FG         FGA         Pct         3FG         FGA         Pct         FT         FT         PC         Off         Def         Tot Avg         PFI           Adou Thiero         14         14         393         28.1         87         143         608         6         25         240         57         86         663         23         60         83         5.9         34           Boogie Fland         15         15         516         34.4         62         140         443         20         56         .357         13         16         813         6         42         48         3.2         22           Johnell Davis         13         11         389         29.9         41         93         .41         24         5.37         13         16         .81         <t< td=""><td>RECORD:         OVERALL         HOME         AWAY         NEUTRAL           ALL GAMES         11-4         8-1         1-1         2-2           CONFERENCE         0-2         0-1         0-1         0-0           NON-CONFERENCE         11-2         8-0         1-0         2-2           Player         GP GS         Min         Avg         FG         FGA         Pct         SFG         FGA         Pct         FT         FT         Avg         PFFO           Adou Thiero         14         14         393         28.1         87         143         608         6         25         240         57         86         663         23         60         83         5.9         34         0           Boogie Fland         15         507         33.8         80         192         417         30         84         .357         43         53         .811         8         46         54         .66         23         0           Johnell Davis         13         11         389         29.9         41         93         .414         22         60         .367         12         13         .23         .6         2</td><td>RECORD:         OVERALL         HOME         AWAY         NEUTRAL           ALL GAMES         11-4         8-1         1-1         2-2           CONFERENCE         0-2         0-1         0-1         0-0           NON-CONFERENCE         11-2         8-0         1-0         2-2           Player         GP GS         Min Avg         FG FGA         Pct         SFG FGA         Pct         FT FTA         Pct         Off Def         Tot Avg         PFFO         A           Adou Thiero         14         14         393         28.1         87         143         608         6         25         240         57         86         .663         23         60         83         5.9         34         0         31           Boogie Fland         15         556         34.4         62         140         .443         20         56         .357         13         16         .813         6         42         48         .22         0         44           Johnell Davis         13         11         .89         .9         77         .506         .1         .7         .3         .0         .2         .0         .1</td><td>RECORD:         OVERALL         HOME         AWAY         NEUTRAL           ALL GAMES         11-4         8-1         1-1         2-2           CONFERENCE         0-2         0-1         0-1         0-0           NON-CONFERENCE         11-2         8-0         1-0         2-2           Player         GP GS         Min Avg         FG FGA         Pct         3FG FGA         Pct         FT FTA         Pct         Off Def         Tot Avg         PFFO         A         TO           Adou Thiero         14         14         393         28.1         87         143         608         6         25         240         57         86         663         23         60         83         5.9         34         0         31         25           Boogie Fland         15         507         33.8         80         192         417         30         84         .357         13         16         .813         6         42         48         .22         20         44         30           Johnell Davis         13         11         389         29         14         93         .441         22         60         .367         1</td><td>RECORD:         OVERALL         HOME         AWAY         NEUTRAL           ALL GAMES         11-4         8-1         1-1         2-2           CONFERENCE         0-2         0-1         0-1         0-0           NON-CONFERENCE         11-2         8-0         1-0         2-2           Player         GPGS         Min<avg< td="">         FG         FGA         Pct         SFG         FGA         Pct         SFG         FGA   
     2-2         0-1         0-1         0-0         2-2         2-2           Adou Thiero         14         4         393         28.1         87         143         608         6         25         240         57         86         663         23         60         83         5.9         34         0         31         25         12           Boogie Fland         15         55         16         34.4         62         140         443         20         56         357         13         16         84         3.2         20         44         3.2         20         14         30         24         48         3.2         20         12         20         2         27         23</avg<></td><td>RECORD:         OVERALL         HOME         AWAY         NEUTRAL           ALL GAMES         11-4         8-1         1-1         2-2           CONFERENCE         0-2         0-1         0-1         0-0           NON-CONFERENCE         11-2         8-0         1-0         2-2           Player         GPGS         Min Avg         FG         FGA         Pct         3FG         FGA         Pct         ST         VT         VT</td><td>RECORD:         OVERALL         HOME         AWAY         NEUTRAL           ALL GAMES         11-4         8-1         1-1         2-2           CONFERENCE         0-2         0-1         0-1         0-0           NON-CONFERENCE         11-2         8-0         1-0         2-2           Player         GP GS         Min Avg         FG FGA         Pct         3FG FGA         Pct         9FFO         A TO         Blk         St         Pts           Adou Thiero         14         14         393         28.1         87         143         606         25         240         57         86         663         23         60         83         5.9         34         0         31         25         12         28         237           Boogie Fland         15         15         516         34.4         62         140         .443         20         56         .57         13         16         .813         6         42         48         .22         0         44         .02         .2         14         .43         .2         0         11         .2         .2         0         14         .2         .2         0</td></t<></td></td></td> | RECORD:           ALL GAMES         CONFERENCE           CONFERENCE         NON-CONFERENCE           Player         GP GS         Min         Avg           FG         FGA           Adou Thiero         14         14         393         28.1           Boogie Fland         15         15         507         33.8         80         192           D.J. Wagner         15         15         516         34.4         62         140           Johnell Davis         13         11         389         29.9         41         93           Zvonimir Ivisic         14         6         233         16.6         39         77           Karter Knox         15         4         255         17.0         34         79           Trevon Brazile         13         3         239         18.4         36         54           Jonas Aidoo         12         7         205         17.1         28         50           Billy Richmond III         15         0         242         16.1         35         56           Casmir Chavis         1         0         6         6.0         1         3 | RECORD:           ALL GAMES<br>CONFERENCE<br>NON-CONFERENCE           • TOTAL •           Player         GP GS         Min         Avg         FG         FGA         Pct           Adou Thiero         14         14         393         28.1         87         143         .608           Boogie Fland         15         15         507         33.8         80         192         .417           D.J. Wagner         15         15         516         34.4         62         140         .443           Johnell Davis         13         11         389         29.9         41         93         .441           Zvonimir lvisic         14         6         233         16.6         39         77         .506           Karter Knox         15         4         255         17.0         34         79         .430           Trevon Brazile         13         3         239         18.4         36         54         .667           Jonas Aidoo         12         7         205         17.1         28         50         .560           Billy Richmond III         15         0         242         16.1 </td <td>RECORD:         OVE           ALL GAMES         1           CONFERENCE         0           NON-CONFERENCE         1           Player         GP GS         Min Avg         FG         FGA         Pct         3FG           Adou Thiero         14         14         393         28.1         87         143         .608         6           Boogie Fland         15         15         507         33.8         80         192         .417         30           D.J. Wagner         15         15         516         34.4         62         140         .443         20           Johnell Davis         13         11         389         29.9         41         93         .441         22           Zvonimir lvisic         14         6         233         16.6         39         77         .506         21           Karter Knox         15         4         255         17.0         34         79         .430         14           Trevon Brazile         13         3         239         18.4         36         54         .667         3           Jonas Aidoo         12         7         205</td> <td>RECORD:         OVERALL           ALL GAMES         11-4         11-4         0-2           CONFERENCE         0-2         0-2         0-2           NON-CONFERENCE         FG         FGA         Pct         3FG           Player         GP GS         Min         Avg         FG         FGA         Pct         3FG         FGA           Adou Thiero         14         14         393         28.1         87         143         608         6         25           Boogie Fland         15         15         507         33.8         80         192         .417         30         84           D.J. Wagner         15         15         516         34.4         62         140         .443         20         56           Johnell Davis         13         11         389         29.9         41         93         .441         22         60           Zvonimir Ivisic         14         6         233         16.6         39         77         .506         21         47           Karter Knox         15         4         255         17.0         34         79         .430         14         <t< td=""><td>RECORD:         OVERALL           ALL GAMES         11-4         CONFERENCE         0-2           NON-CONFERENCE         11-2         11-2         11-2           Player         GP GS         Min         Avg         FG         FGA         Pct           Adou Thiero         14         14         393         28.1         87         143         608         6         25         .240           Boogie Fland         15         15         507         33.8         80         192         .417         30         84         .357           D.J. Wagner         15         15         516         34.4         62         140         .443         20         56         .357           Johnell Davis         13         11         389         29.9         41         93         .441         22         60         .367           Zvonimir Ivisic         14         6         233         16.6         39         .77         .506         21         .47         .447           Karter Knox         15         4         255         17.0         34         .79         .430         14         .45         .311      <tr< td=""><td>RECORD:         OVERALL           ALL GAMES         11-4        </td><td>RECORD:         OVERALL         HOMI           ALL GAMES         11-4         8-1           CONFERENCE         0-2         0-1           NON-CONFERENCE         11-2         8-0           Player         GP GS         Min Avg         FG FGA         Pct         3FG FGA         Pct         FT FTA           Adou Thiero         14 14         393 28.1         87         143         608         6         25         240         57         86           Boogie Fland         15 15         516         34.4         62         140         .443         20         56         .357         13         16           Johnell Davis         13         11         389         29.9         41         93         .441         22         60         .367         12         13           Zvonimir Ivisic         14         6         233         16.6         39         77         .506         21         47         .447         11         16           Karter Knox         15         4         255         17.0         34         79         .430         14         45         .311         18         23           Trevon Brazile</td><td>RECORD:         OVERALL         HOME           ALL GAMES         11-4         8-1           CONFERENCE         0-2         0-1           NON-CONFERENCE         11-2         8-0           Player         GP GS         Min Avg         FG FGA         Pct         3-PT S         FT FTA         Pct           Adou Thiero         14 14         393         28.1         87         143         608         6         25         240         57         86         663           Boogie Fland         15         15         507         33.8         80         192         .417         30         84         .537         13         16         .813           Johnell Davis         13         11         389         29.9         41         93         .441         22         60         .367         12         13         .923           Zvonimir lvisic         14         6         233         16.6         39         .77         .506         21         47         .447         11         16         .688           Karter Knox         15         4         255         17.0         34         .79
        .30         14         45<td>NUR         OVERALL         HOME           ALL GAMES         11-4         8-1           CONFERENCE         0-2         0-1         NON-CONFERENCE         0-2         0-1           Player         GP GS         Min         Avg         FG         FG         FG         FG         FG         PL         *         S-PTS         *         *         R           Adou Thiero         14         14         393         28.1         87         143         608         6         25         240         57         86         .663         23           Boogie Fland         15         15         507         3.8         80         192         .417         30         84         .357         43         53         .811         8           D.J. Wagner         15         15         516         34.4         62         140         .443         20         56         .357         13         16         .813         6           Johnell Davis         13         11         389         29.9         41         93         .441         22         60         .367         12         13         .923</td><td>RECORD:         OVERALL         HOME         AWAY           ALL GAMES         11-4         8-1         1-1           CONFERENCE         0-2         0-1         0-1           NON-CONFERENCE         11-2         8-0         1-0           Player         GP GS         Min Avg         FG FGA         Pct         3FG FGA         Pct         FT FTA         Pct         Off Def           Adou Thiero         14 14         393         28.1         87         143         608         6         25         .240         57         86         .663         23         60           Boogie Fland         15         15         516         34.4         62         140         .443         20         56         .357         13         16         .813         6         42           Johnell Davis         13         11         389         29.9         41         93         .441         22         60         .367         12         13         .923         8         39           Zvonimir lvisic         14         6         233         16.6         39         77         .506         21         47         .447         11         16</td><td>RECORD:         OVERALL         HOME         AWAY           ALL GAMES         11-4         8-1         1-1           CONFERENCE         0-2         0-1         0-1           NON-CONFERENCE         11-2         8-0         1-0           Player         GP GS         Min Avg         FG FGA         Pct         3FG FGA         Pct         FT FTA         Pct         Off Def         Tot           Adou Thiero         14         14         393         28.1         87         143         608         6         25         240         57         86         .663         23         60         83           Boogie Fland         15         15         516         34.4         62         140         .443         20         56         .357         13         16         .813         6         42         48           Johnell Davis         13         11         389         29.9         41         93         .441         22         60         .367         12         13         .92         8         39         47           Zvonimir lvisic         14         6         233         16.6         39         77         .506</td><td>RECORD:         OVERALL         HOME         AWAY         NET           ALL GAMES         11-4         8-1         1-1         CONFERENCE         0-2         0-1</td></td></tr<></td></t<><td>RECORD:         OVERALL         HOME         AWAY         NEUTRA           ALL GAMES         11-4         8-1         1-1         2-2           CONFERENCE         0-2         0-1         0-1         0-0           NON-CONFERENCE         11-2         8-0         1-0         2-2           Player         GPGS         Min         Avg         FG         FGA         Pct         3FG         FGA         Pct         FT         FT         PC         Off         Def         Tot Avg         PFI           Adou Thiero         14         14         393         28.1         87         143         608         6         25         240         57         86         663         23         60         83         5.9         34           Boogie Fland         15         15         516         34.4         62         140         443         20         56         .357         13         16         813         6         42         48         3.2         22           Johnell Davis         13         11         389         29.9         41         93         .41         24         5.37         13         16         .81         <t< td=""><td>RECORD:         OVERALL         HOME         AWAY         NEUTRAL           ALL GAMES         11-4         8-1         1-1         2-2           CONFERENCE         0-2         0-1         0-1         0-0           NON-CONFERENCE         11-2         8-0         1-0         2-2           Player         GP GS         Min         Avg         FG         FGA         Pct         SFG         FGA         Pct         FT         FT         Avg         PFFO           Adou Thiero         14         14         393         28.1         87         143         608         6         25         240         57         86         663         23         60         83         5.9         34         0           Boogie Fland         15         507         33.8         80         192         417         30         84         .357         43         53         .811         8         46         54         .66         23         0           Johnell Davis         13         11         389         29.9         41         93         .414         22         60         .367         12         13         .23         .6         2</td><td>RECORD:         OVERALL         HOME         AWAY         NEUTRAL           ALL GAMES         11-4         8-1         1-1         2-2           CONFERENCE         0-2         0-1         0-1         0-0           NON-CONFERENCE         11-2         8-0         1-0         2-2           Player         GP GS         Min Avg         FG FGA         Pct         SFG FGA         Pct         FT FTA         Pct         Off Def         Tot Avg         PFFO         A           Adou Thiero         14         14         393         28.1         87         143         608         6         25         240         57         86         .663         23         60         83         5.9         34         0         31           Boogie Fland         15         556         34.4         62         140         .443         20         56         .357         13         16         .813         6         42         48         .22         0         44           Johnell Davis         13         11         .89         .9         77         .506         .1         .7         .3         .0         .2         .0         .1</td><td>RECORD:         OVERALL         HOME         AWAY         NEUTRAL           ALL GAMES         11-4         8-1         1-1         2-2           CONFERENCE         0-2         0-1         0-1         0-0           NON-CONFERENCE         11-2         8-0         1-0         2-2           Player         GP GS         Min Avg         FG FGA         Pct         3FG FGA         Pct         FT FTA         Pct         Off Def         Tot Avg         PFFO         A         TO           Adou Thiero         14         14         393         28.1         87         143         608         6         25         240         57         86         663         23         60         83         5.9         34         0         31         25           Boogie Fland         15         507         33.8         80         192         417         30         84         .357         13         16         .813         6         42         48         .22         20         44         30           Johnell Davis         13         11         389         29         14         93         .441         22         60         .367         1</td><td>RECORD:         OVERALL         HOME         AWAY         NEUTRAL           ALL GAMES         11-4         8-1         1-1         2-2           CONFERENCE         0-2         0-1         0-1         0-0           NON-CONFERENCE         11-2         8-0         1-0         2-2           Player         GPGS         Min<avg< td="">         FG         FGA         Pct         SFG         FGA         Pct         SFG         FGA         2-2         0-1         0-1         0-0         2-2         2-2           Adou Thiero         14         4         393         28.1         87         143         608         6         25         240         57         86         663         23         60         83         5.9         34         0         31         25         12           Boogie Fland         15         55         16         34.4         62         140         443         20         56         357         13         16         84         3.2   
     20         44         3.2         20         14         30         24         48         3.2         20         12         20         2         27         23</avg<></td><td>RECORD:         OVERALL         HOME         AWAY         NEUTRAL           ALL GAMES         11-4         8-1         1-1         2-2           CONFERENCE         0-2         0-1         0-1         0-0           NON-CONFERENCE         11-2         8-0         1-0         2-2           Player         GPGS         Min Avg         FG         FGA         Pct         3FG         FGA         Pct         ST         VT         VT</td><td>RECORD:         OVERALL         HOME         AWAY         NEUTRAL           ALL GAMES         11-4         8-1         1-1         2-2           CONFERENCE         0-2         0-1         0-1         0-0           NON-CONFERENCE         11-2         8-0         1-0         2-2           Player         GP GS         Min Avg         FG FGA         Pct         3FG FGA         Pct         9FFO         A TO         Blk         St         Pts           Adou Thiero         14         14         393         28.1         87         143         606         25         240         57         86         663         23         60         83         5.9         34         0         31         25         12         28         237           Boogie Fland         15         15         516         34.4         62         140         .443         20         56         .57         13         16         .813         6         42         48         .22         0         44         .02         .2         14         .43         .2         0         11         .2         .2         0         14         .2         .2         0</td></t<></td></td> | RECORD:         OVE           ALL GAMES         1           CONFERENCE         0           NON-CONFERENCE         1           Player         GP GS         Min Avg         FG         FGA         Pct         3FG           Adou Thiero         14         14         393         28.1         87         143         .608         6           Boogie Fland         15         15         507         33.8         80         192         .417         30           D.J. Wagner         15         15         516         34.4         62         140         .443         20           Johnell Davis         13         11         389         29.9         41         93         .441         22           Zvonimir lvisic         14         6         233         16.6         39         77         .506         21           Karter Knox         15         4         255         17.0         34         79         .430         14           Trevon Brazile         13         3         239         18.4         36         54         .667         3           Jonas Aidoo         12         7         205 | RECORD:         OVERALL           ALL GAMES         11-4         11-4         0-2           CONFERENCE         0-2         0-2         0-2           NON-CONFERENCE         FG         FGA         Pct         3FG           Player         GP GS         Min         Avg         FG         FGA         Pct         3FG         FGA           Adou Thiero         14         14         393         28.1         87         143         608         6         25           Boogie Fland         15         15         507         33.8         80         192         .417         30         84           D.J. Wagner         15         15         516         34.4         62         140         .443         20         56           Johnell Davis         13         11         389         29.9         41         93         .441         22         60           Zvonimir Ivisic         14         6         233         16.6         39         77         .506         21         47           Karter Knox         15         4         255         17.0         34         79         .430         14 <t< td=""><td>RECORD:         OVERALL           ALL GAMES         11-4         CONFERENCE         0-2           NON-CONFERENCE         11-2         11-2         11-2           Player         GP GS         Min         Avg         FG         FGA         Pct           Adou Thiero         14         14         393         28.1         87         143         608         6         25         .240           Boogie Fland         15         15         507         33.8         80         192         .417         30         84         .357           D.J. Wagner         15         15         516         34.4         62         140         .443         20         56         .357           Johnell Davis         13         11         389         29.9         41         93         .441         22         60         .367           Zvonimir Ivisic         14         6         233         16.6         39         .77         .506         21         .47         .447           Karter Knox         15         4         255         17.0         34         .79         .430         14         .45         .311      <tr< td=""><td>RECORD:         OVERALL           ALL GAMES         11-4        </td><td>RECORD:         OVERALL         HOMI           ALL GAMES         11-4         8-1           CONFERENCE         0-2         0-1           NON-CONFERENCE         11-2         8-0           Player         GP GS         Min Avg         FG FGA         Pct         3FG FGA         Pct         FT FTA           Adou Thiero         14 14         393 28.1         87         143         608         6         25         240         57         86           Boogie Fland         15 15         516         34.4         62         140         .443         20         56         .357         13         16           Johnell Davis         13         11         389         29.9         41         93         .441         22         60         .367         12         13           Zvonimir Ivisic         14         6         233         16.6         39         77         .506         21         47         .447         11         16           Karter Knox         15         4         255         17.0         34         79         .430         14         45         .311         18         23           Trevon Brazile</td><td>RECORD:         OVERALL         HOME           ALL GAMES         11-4         8-1           CONFERENCE         0-2         0-1           NON-CONFERENCE         11-2         8-0           Player         GP GS         Min Avg         FG FGA         Pct         3-PT S         FT FTA         Pct           Adou Thiero         14 14         393         28.1         87         143         608         6         25         240         57         86         663           Boogie Fland         15         15         507         33.8         80         192         .417         30         84         .537         13         16         .813           Johnell Davis         13         11         389         29.9         41         93         .441         22         60         .367         12         13         .923           Zvonimir lvisic         14         6         233         16.6         39         .77         .506         21         47         .447         11         16         .688           Karter Knox         15         4         255         17.0         34         .79         .30         14         45<td>NUR         OVERALL         HOME           ALL GAMES         11-4         8-1           CONFERENCE         0-2         0-1         NON-CONFERENCE         0-2         0-1           Player         GP GS         Min         Avg         FG         FG         FG         FG         FG         PL         *         S-PTS         *         *         R           Adou Thiero         14         14         393         28.1         87         143         608         6         25         240         57         86         .663         23           Boogie Fland         15         15         507         3.8         80         192         .417         30         84         .357         43         53         .811         8           D.J. Wagner         15         15         516         34.4         62         140         .443         20         56         .357         13         16         .813         6           Johnell Davis         13         11         389         29.9         41         93         .441         22         60         .367         12         13         .923</td><td>RECORD:         OVERALL         HOME         AWAY           ALL GAMES         11-4         8-1         1-1           CONFERENCE         0-2         0-1         0-1           NON-CONFERENCE         11-2         8-0         1-0           Player         GP GS         Min Avg         FG FGA         Pct         3FG FGA         Pct         FT FTA         Pct         Off Def           Adou Thiero         14 14         393         28.1         87         143         608         6         25         .240         57         86         .663         23         60           Boogie Fland         15         15         516         34.4         62         140         .443         20         56         .357         13         16         .813         6         42           Johnell Davis         13         11         389         29.9         41         93         .441         22         60         .367         12         13         .923         8         39           Zvonimir lvisic         14         6         233         16.6         39         77         .506         21         47         .447         11         16</td><td>RECORD:         OVERALL         HOME         AWAY           ALL GAMES         11-4         8-1         1-1           CONFERENCE         0-2         0-1         0-1           NON-CONFERENCE         11-2         8-0         1-0           Player         GP GS         Min Avg         FG FGA         Pct         3FG FGA         Pct         FT FTA         Pct         Off Def         Tot           Adou Thiero         14         14         393         28.1         87   
     143         608         6         25         240         57         86         .663         23         60         83           Boogie Fland         15         15         516         34.4         62         140         .443         20         56         .357         13         16         .813         6         42         48           Johnell Davis         13         11         389         29.9         41         93         .441         22         60         .367         12         13         .92         8         39         47           Zvonimir lvisic         14         6         233         16.6         39         77         .506</td><td>RECORD:         OVERALL         HOME         AWAY         NET           ALL GAMES         11-4         8-1         1-1         CONFERENCE         0-2         0-1</td></td></tr<></td></t<> <td>RECORD:         OVERALL         HOME         AWAY         NEUTRA           ALL GAMES         11-4         8-1         1-1         2-2           CONFERENCE         0-2         0-1         0-1         0-0           NON-CONFERENCE         11-2         8-0         1-0         2-2           Player         GPGS         Min         Avg         FG         FGA         Pct         3FG         FGA         Pct         FT         FT         PC         Off         Def         Tot Avg         PFI           Adou Thiero         14         14         393         28.1         87         143         608         6         25         240         57         86         663         23         60         83         5.9         34           Boogie Fland         15         15         516         34.4         62         140         443         20         56         .357         13         16         813         6         42         48         3.2         22           Johnell Davis         13         11         389         29.9         41         93         .41         24         5.37         13         16         .81         <t< td=""><td>RECORD:         OVERALL         HOME         AWAY         NEUTRAL           ALL GAMES         11-4         8-1         1-1         2-2           CONFERENCE         0-2         0-1         0-1         0-0           NON-CONFERENCE         11-2         8-0         1-0         2-2           Player         GP GS         Min         Avg         FG         FGA         Pct         SFG         FGA         Pct         FT         FT         Avg         PFFO           Adou Thiero         14         14         393         28.1         87         143         608         6         25         240         57         86         663         23         60         83         5.9         34         0           Boogie Fland         15         507         33.8         80         192         417         30         84         .357         43         53         .811         8         46         54         .66         23         0           Johnell Davis         13         11         389         29.9         41         93         .414         22         60         .367         12         13         .23         .6         2</td><td>RECORD:         OVERALL         HOME         AWAY         NEUTRAL           ALL GAMES         11-4         8-1         1-1         2-2           CONFERENCE         0-2         0-1         0-1         0-0           NON-CONFERENCE         11-2         8-0         1-0         2-2           Player         GP GS         Min Avg         FG FGA         Pct         SFG FGA         Pct         FT FTA         Pct         Off Def         Tot Avg         PFFO         A           Adou Thiero         14         14         393         28.1         87         143         608         6         25         240         57         86         .663         23         60         83         5.9         34         0         31           Boogie Fland         15         556         34.4         62         140         .443         20         56         .357         13         16         .813         6         42         48         .22         0         44           Johnell Davis         13         11         .89         .9         77         .506         .1         .7         .3         .0         .2         .0         .1</td><td>RECORD:         OVERALL         HOME         AWAY         NEUTRAL           ALL GAMES         11-4         8-1         1-1         2-2           CONFERENCE         0-2         0-1         0-1         0-0           NON-CONFERENCE         11-2         8-0         1-0         2-2           Player         GP GS         Min Avg         FG FGA         Pct         3FG FGA         Pct         FT FTA         Pct         Off Def         Tot Avg         PFFO         A         TO           Adou Thiero         14         14         393         28.1         87         143         608         6         25         240         57         86         663         23         60         83         5.9         34         0         31         25           Boogie Fland         15         507         33.8         80         192         417         30         84         .357         13         16         .813         6         42         48         .22         20         44         30           Johnell Davis         13         11         389         29         14         93         .441         22         60         .367         1</td><td>RECORD:         OVERALL         HOME         AWAY         NEUTRAL           ALL GAMES         11-4         8-1         1-1         2-2           CONFERENCE         0-2         0-1         0-1         0-0           NON-CONFERENCE         11-2         8-0         1-0         2-2           Player         GPGS         Min<avg< td="">         FG         FGA         Pct         SFG         FGA         Pct         SFG         FGA         2-2         0-1         0-1         0-0         2-2         2-2           Adou Thiero         14         4         393         28.1         87         143         608         6         25         240         57         86         663         23         60         83         5.9         34         0         31         25         12           Boogie Fland         15         55         16         34.4         62         140         443         20         56         357         13         16         84         3.2         20         44         3.2         20         14         30         24         48         3.2         20         12         20         2         27         23</avg<></td><td>RECORD:         OVERALL         HOME         AWAY         NEUTRAL           ALL GAMES         11-4         8-1         1-1         2-2           CONFERENCE         0-2         0-1         0-1         0-0           NON-CONFERENCE         11-2         8-0         1-0         2-2           Player         GPGS         Min Avg         FG         FGA         Pct         3FG         FGA         Pct         ST         VT         VT</td><td>RECORD:         OVERALL         HOME         AWAY         NEUTRAL           ALL GAMES         11-4         8-1         1-1         2-2           CONFERENCE         0-2         0-1         0-1         0-0           NON-CONFERENCE         11-2         8-0         1-0         2-2           Player         GP GS         Min Avg         FG FGA         Pct         3FG FGA         Pct         9FFO         A TO         Blk         St         Pts           Adou Thiero         14         14         393         28.1         87         143         606         25         240         57         86         663         23         60         83         5.9         34         0         31         25         12         28         237           Boogie Fland         15         15         516         34.4         62         140         .443         20         56         .57         13         16         .813         6         42         48         .22         0         44         .02         .2         14         .43         .2         0         11         .2         .2         0         14         .2         .2         0</td></t<></td> | RECORD:         OVERALL           ALL GAMES         11-4         CONFERENCE         0-2           NON-CONFERENCE         11-2         11-2         11-2           Player         GP GS         Min         Avg         FG         FGA         Pct           Adou Thiero         14         14         393         28.1         87         143         608         6         25         .240           Boogie Fland         15         15         507         33.8         80         192         .417         30         84         .357           D.J. Wagner         15         15         516         34.4         62         140         .443         20         56         .357           Johnell Davis         13         11         389         29.9         41         93         .441         22         60         .367           Zvonimir Ivisic         14         6         233         16.6         39         .77         .506         21         .47         .447          
Karter Knox         15         4         255         17.0         34         .79         .430         14         .45         .311 <tr< td=""><td>RECORD:         OVERALL           ALL GAMES         11-4        </td><td>RECORD:         OVERALL         HOMI           ALL GAMES         11-4         8-1           CONFERENCE         0-2         0-1           NON-CONFERENCE         11-2         8-0           Player         GP GS         Min Avg         FG FGA         Pct         3FG FGA         Pct         FT FTA           Adou Thiero         14 14         393 28.1         87         143         608         6         25         240         57         86           Boogie Fland         15 15         516         34.4         62         140         .443         20         56         .357         13         16           Johnell Davis         13         11         389         29.9         41         93         .441         22         60         .367         12         13           Zvonimir Ivisic         14         6         233         16.6         39         77         .506         21         47         .447         11         16           Karter Knox         15         4         255         17.0         34         79         .430         14         45         .311         18         23           Trevon Brazile</td><td>RECORD:         OVERALL         HOME           ALL GAMES         11-4         8-1           CONFERENCE         0-2         0-1           NON-CONFERENCE         11-2         8-0           Player         GP GS         Min Avg         FG FGA         Pct         3-PT S         FT FTA         Pct           Adou Thiero         14 14         393         28.1         87         143         608         6         25         240         57         86         663           Boogie Fland         15         15         507         33.8         80         192         .417         30         84         .537         13         16         .813           Johnell Davis         13         11         389         29.9         41         93         .441         22         60         .367         12         13         .923           Zvonimir lvisic         14         6         233         16.6         39         .77         .506         21         47         .447         11         16         .688           Karter Knox         15         4         255         17.0         34         .79         .30         14         45<td>NUR         OVERALL         HOME           ALL GAMES         11-4         8-1           CONFERENCE         0-2         0-1         NON-CONFERENCE         0-2         0-1           Player         GP GS         Min         Avg         FG         FG         FG         FG         FG         PL         *         S-PTS         *         *         R           Adou Thiero         14         14         393         28.1         87         143         608         6         25         240         57         86         .663         23           Boogie Fland         15         15         507         3.8         80         192         .417         30         84         .357         43         53         .811         8           D.J. Wagner         15         15         516         34.4         62         140         .443         20         56         .357         13         16         .813         6           Johnell Davis         13         11         389         29.9         41         93         .441         22         60         .367         12         13         .923</td><td>RECORD:         OVERALL         HOME         AWAY           ALL GAMES         11-4         8-1         1-1           CONFERENCE         0-2         0-1         0-1           NON-CONFERENCE         11-2         8-0         1-0           Player         GP GS         Min Avg         FG FGA         Pct         3FG FGA         Pct         FT FTA         Pct         Off Def           Adou Thiero         14 14         393         28.1         87         143         608         6         25         .240         57         86         .663         23         60           Boogie Fland         15         15         516         34.4         62         140         .443         20         56         .357         13         16         .813         6         42           Johnell Davis         13         11         389         29.9         41         93         .441         22         60         .367         12         13         .923         8         39           Zvonimir lvisic         14         6         233         16.6         39         77         .506         21         47         .447         11         16</td><td>RECORD:         OVERALL         HOME         AWAY           ALL GAMES         11-4         8-1         1-1           CONFERENCE         0-2         0-1         0-1           NON-CONFERENCE         11-2         8-0         1-0           Player         GP GS         Min Avg         FG FGA         Pct         3FG FGA         Pct         FT FTA         Pct         Off Def         Tot           Adou Thiero         14         14         393         28.1         87         143         608         6         25         240         57         86         .663         23         60         83           Boogie Fland         15         15         516         34.4         62         140         .443         20         56         .357         13         16         .813         6         42         48           Johnell Davis         13         11         389         29.9         41         93         .441         22         60         .367         12         13         .92         8         39         47           Zvonimir lvisic         14         6         233         16.6         39         77         .506</td><td>RECORD:         OVERALL         HOME         AWAY         NET           ALL GAMES         11-4         8-1         1-1         CONFERENCE         0-2         0-1</td></td></tr<> | RECORD:         OVERALL           ALL GAMES         11-4 | RECORD:         OVERALL         HOMI           ALL GAMES         11-4         8-1           CONFERENCE         0-2         0-1           NON-CONFERENCE         11-2         8-0           Player         GP GS         Min Avg         FG FGA         Pct         3FG FGA         Pct         FT FTA           Adou Thiero         14 14         393 28.1         87         143         608         6         25         240         57         86           Boogie Fland         15 15         516         34.4         62         140         .443         20         56         .357         13         16           Johnell Davis         13         11         389         29.9         41         93         .441         22         60         .367         12         13           Zvonimir Ivisic         14         6         233         16.6         39         77         .506         21         47         .447         11         16           Karter Knox         15         4         255         17.0         34         79         .430         14         45         .311         18         23           Trevon Brazile | RECORD:         OVERALL         HOME           ALL GAMES         11-4         8-1           CONFERENCE         0-2         0-1           NON-CONFERENCE         11-2         8-0           Player         GP GS         Min Avg         FG FGA         Pct         3-PT S         FT FTA         Pct           Adou Thiero         14 14         393         28.1         87         143         608         6         25         240         57         86         663           Boogie Fland         15         15         507         33.8         80         192         .417         30         84         .537         13         16         .813           Johnell Davis         13         11         389         29.9         41         93         .441         22         60         .367         12         13         .923           Zvonimir lvisic         14         6         233         16.6         39         .77         .506         21         47         .447         11         16         .688           Karter Knox         15         4         255         17.0         34         .79         .30         14         45 <td>NUR         OVERALL         HOME           ALL GAMES         11-4         8-1           CONFERENCE         0-2         0-1         NON-CONFERENCE         0-2         0-1           Player         GP GS         Min         Avg         FG         FG         FG         FG         FG         PL         *         S-PTS         *         *         R           Adou Thiero         14         14         393         28.1         87         143         608         6         25         240         57         86         .663         23           Boogie Fland         15         15         507         3.8         80         192         .417         30         84         .357         43         53         .811         8           D.J. Wagner         15         15         516       
 34.4         62         140         .443         20         56         .357         13         16         .813         6           Johnell Davis         13         11         389         29.9         41         93         .441         22         60         .367         12         13         .923</td> <td>RECORD:         OVERALL         HOME         AWAY           ALL GAMES         11-4         8-1         1-1           CONFERENCE         0-2         0-1         0-1           NON-CONFERENCE         11-2         8-0         1-0           Player         GP GS         Min Avg         FG FGA         Pct         3FG FGA         Pct         FT FTA         Pct         Off Def           Adou Thiero         14 14         393         28.1         87         143         608         6         25         .240         57         86         .663         23         60           Boogie Fland         15         15         516         34.4         62         140         .443         20         56         .357         13         16         .813         6         42           Johnell Davis         13         11         389         29.9         41         93         .441         22         60         .367         12         13         .923         8         39           Zvonimir lvisic         14         6         233         16.6         39         77         .506         21         47         .447         11         16</td> <td>RECORD:         OVERALL         HOME         AWAY           ALL GAMES         11-4         8-1         1-1           CONFERENCE         0-2         0-1         0-1           NON-CONFERENCE         11-2         8-0         1-0           Player         GP GS         Min Avg         FG FGA         Pct         3FG FGA         Pct         FT FTA         Pct         Off Def         Tot           Adou Thiero         14         14         393         28.1         87         143         608         6         25         240         57         86         .663         23         60         83           Boogie Fland         15         15         516         34.4         62         140         .443         20         56         .357         13         16         .813         6         42         48           Johnell Davis         13         11         389         29.9         41         93         .441         22         60         .367         12         13         .92         8         39         47           Zvonimir lvisic         14         6         233         16.6         39         77         .506</td> <td>RECORD:         OVERALL         HOME         AWAY         NET           ALL GAMES         11-4         8-1         1-1         CONFERENCE         0-2         0-1</td> | NUR         OVERALL         HOME           ALL GAMES         11-4         8-1           CONFERENCE         0-2         0-1         NON-CONFERENCE         0-2         0-1           Player         GP GS         Min         Avg         FG         FG         FG         FG         FG         PL         *         S-PTS         *         *         R           Adou Thiero         14         14         393         28.1         87         143         608         6         25         240         57         86         .663         23           Boogie Fland         15         15         507         3.8         80         192         .417         30         84         .357         43         53         .811         8           D.J. Wagner         15         15         516         34.4         62         140         .443         20         56         .357         13         16         .813         6           Johnell Davis         13         11         389         29.9         41         93         .441         22         60         .367         12         13         .923 | RECORD:         OVERALL         HOME         AWAY           ALL GAMES         11-4         8-1         1-1           CONFERENCE         0-2         0-1         0-1           NON-CONFERENCE         11-2         8-0         1-0           Player         GP GS         Min Avg         FG FGA         Pct         3FG FGA         Pct         FT FTA         Pct         Off Def           Adou Thiero         14 14         393         28.1         87         143         608         6         25         .240         57         86         .663         23         60           Boogie Fland         15         15         516         34.4         62         140         .443         20         56         .357         13         16         .813         6         42           Johnell Davis         13         11         389         29.9         41         93         .441         22         60         .367         12         13         .923         8         39           Zvonimir lvisic         14         6         233         16.6         39         77         .506         21         47         .447         11         16 | RECORD:         OVERALL         HOME         AWAY           ALL GAMES         11-4         8-1         1-1           CONFERENCE         0-2         0-1         0-1           NON-CONFERENCE         11-2         8-0         1-0           Player         GP GS         Min Avg         FG FGA         Pct         3FG FGA         Pct         FT FTA         Pct         Off Def         Tot           Adou Thiero         14         14         393         28.1         87         143         608         6         25         240         57         86         .663         23         60         83           Boogie Fland         15         15         516         34.4         62         140         .443         20         56         .357         13         16         .813         6         42         48           Johnell Davis         13         11         389         29.9         41         93         .441         22         60         .367         12         13         .92         8         39         47           Zvonimir lvisic         14         6         233         16.6         39         77         .506 | RECORD:         OVERALL         HOME         AWAY         NET           ALL GAMES         11-4         8-1         1-1         CONFERENCE         0-2         0-1 | RECORD:         OVERALL         HOME         AWAY         NEUTRA           ALL GAMES         11-4         8-1         1-1         2-2           CONFERENCE         0-2         0-1         0-1         0-0           NON-CONFERENCE         11-2         8-0         1-0         2-2           Player         GPGS         Min         Avg         FG         FGA         Pct         3FG         FGA         Pct         FT         FT         PC         Off         Def         Tot Avg         PFI           Adou Thiero         14         14         393         28.1         87         143         608         6         25         240         57         86         663         23         60         83         5.9         34           Boogie Fland         15         15         516         34.4         62         140         443         20         56         .357         13         16         813         6         42         48         3.2         22           Johnell Davis         13         11         389         29.9         41         93         .41         24         5.37         13         16         .81 <t< td=""><td>RECORD:         OVERALL         HOME         AWAY         NEUTRAL           ALL GAMES         11-4         8-1         1-1         2-2           CONFERENCE         0-2         0-1         0-1         0-0           NON-CONFERENCE         11-2         8-0         1-0         2-2           Player         GP GS         Min         Avg         FG         FGA         Pct         SFG         FGA         Pct         FT         FT         Avg         PFFO           Adou Thiero         14         14         393         28.1         87         143         608         6         25         240         57         86         663         23         60         83         5.9         34         0          
Boogie Fland         15         507         33.8         80         192         417         30         84         .357         43         53         .811         8         46         54         .66         23         0           Johnell Davis         13         11         389         29.9         41         93         .414         22         60         .367         12         13         .23         .6         2</td><td>RECORD:         OVERALL         HOME         AWAY         NEUTRAL           ALL GAMES         11-4         8-1         1-1         2-2           CONFERENCE         0-2         0-1         0-1         0-0           NON-CONFERENCE         11-2         8-0         1-0         2-2           Player         GP GS         Min Avg         FG FGA         Pct         SFG FGA         Pct         FT FTA         Pct         Off Def         Tot Avg         PFFO         A           Adou Thiero         14         14         393         28.1         87         143         608         6         25         240         57         86         .663         23         60         83         5.9         34         0         31           Boogie Fland         15         556         34.4         62         140         .443         20         56         .357         13         16         .813         6         42         48         .22         0         44           Johnell Davis         13         11         .89         .9         77         .506         .1         .7         .3         .0         .2         .0         .1</td><td>RECORD:         OVERALL         HOME         AWAY         NEUTRAL           ALL GAMES         11-4         8-1         1-1         2-2           CONFERENCE         0-2         0-1         0-1         0-0           NON-CONFERENCE         11-2         8-0         1-0         2-2           Player         GP GS         Min Avg         FG FGA         Pct         3FG FGA         Pct         FT FTA         Pct         Off Def         Tot Avg         PFFO         A         TO           Adou Thiero         14         14         393         28.1         87         143         608         6         25         240         57         86         663         23         60         83         5.9         34         0         31         25           Boogie Fland         15         507         33.8         80         192         417         30         84         .357         13         16         .813         6         42         48         .22         20         44         30           Johnell Davis         13         11         389         29         14         93         .441         22         60         .367         1</td><td>RECORD:         OVERALL         HOME         AWAY         NEUTRAL           ALL GAMES         11-4         8-1         1-1         2-2           CONFERENCE         0-2         0-1         0-1         0-0           NON-CONFERENCE         11-2         8-0         1-0         2-2           Player         GPGS         Min<avg< td="">         FG         FGA         Pct         SFG         FGA         Pct         SFG         FGA         2-2         0-1         0-1         0-0         2-2         2-2           Adou Thiero         14         4         393         28.1         87         143         608         6         25         240         57         86         663         23         60         83         5.9         34         0         31         25         12           Boogie Fland         15         55         16         34.4         62         140         443         20         56         357         13         16         84         3.2         20         44         3.2         20         14         30         24         48         3.2         20         12         20         2         27         23</avg<></td><td>RECORD:         OVERALL         HOME         AWAY         NEUTRAL           ALL GAMES         11-4         8-1         1-1         2-2           CONFERENCE         0-2         0-1         0-1         0-0           NON-CONFERENCE         11-2         8-0         1-0         2-2           Player         GPGS         Min Avg         FG         FGA         Pct         3FG         FGA         Pct         ST         VT         VT</td><td>RECORD:         OVERALL         HOME         AWAY         NEUTRAL           ALL GAMES         11-4         8-1         1-1         2-2           CONFERENCE         0-2         0-1         0-1         0-0           NON-CONFERENCE         11-2         8-0         1-0         2-2           Player         GP GS         Min Avg         FG FGA         Pct         3FG FGA         Pct         9FFO         A TO         Blk         St         Pts           Adou Thiero         14         14         393         28.1         87         143         606         25         240         57         86         663         23         60         83         5.9         34         0         31         25         12         28         237           Boogie Fland         15         15         516         34.4         62         140         .443         20         56         .57         13         16         .813         6         42         48         .22         0         44         .02         .2         14         .43         .2         0         11         .2         .2         0         14         .2         .2         0</td></t<> | RECORD:         OVERALL         HOME         AWAY         NEUTRAL           ALL GAMES         11-4         8-1         1-1         2-2           CONFERENCE         0-2         0-1         0-1         0-0           NON-CONFERENCE         11-2         8-0         1-0         2-2           Player         GP GS         Min         Avg         FG         FGA         Pct         SFG         FGA         Pct         FT         FT         Avg         PFFO           Adou Thiero         14         14         393         28.1         87         143         608         6         25         240         57         86         663         23         60         83         5.9         34         0           Boogie Fland         15         507         33.8         80         192         417         30         84         .357         43         53         .811         8         46         54         .66         23         0           Johnell Davis         13         11         389         29.9         41         93         .414         22         60         .367         12         13         .23         .6         2 | RECORD:         OVERALL         HOME         AWAY         NEUTRAL           ALL GAMES         11-4         8-1         1-1         2-2           CONFERENCE         0-2         0-1         0-1         0-0           NON-CONFERENCE         11-2         8-0         1-0         2-2           Player         GP GS         Min Avg         FG FGA         Pct         SFG FGA         Pct         FT FTA         Pct         Off Def         Tot Avg         PFFO         A           Adou Thiero         14         14         393         28.1         87         143         608         6         25         240         57         86         .663         23         60         83         5.9         34         0         31           Boogie Fland         15         556         34.4         62         140         .443         20         56         .357         13         16         .813         6         42         48         .22         0         44           Johnell Davis         13         11         .89         .9         77         .506         .1         .7         .3         .0         .2         .0         .1 | RECORD:         OVERALL         HOME         AWAY         NEUTRAL           ALL GAMES         11-4         8-1         1-1         2-2           CONFERENCE         0-2         0-1         0-1         0-0           NON-CONFERENCE         11-2         8-0         1-0         2-2           Player         GP GS         Min Avg         FG FGA         Pct         3FG FGA         Pct         FT FTA         Pct         Off Def         Tot Avg         PFFO         A         TO           Adou Thiero         14         14         393         28.1         87         143         608         6         25         240         57         86         663         23         60         83         5.9         34         0         31         25           Boogie Fland         15         507         33.8         80         192         417         30         84         .357         13         16         .813         6         42         48         .22         20         44         30           Johnell Davis         13         11         389         29         14         93         .441         22         60         .367         1 | RECORD:         OVERALL         HOME         AWAY         NEUTRAL           ALL GAMES         11-4         8-1         1-1         2-2           CONFERENCE         0-2         0-1         0-1         0-0           NON-CONFERENCE         11-2         8-0         1-0         2-2           Player         GPGS         Min <avg< td="">         FG         FGA         Pct         SFG         FGA         Pct         SFG         FGA         2-2         0-1         0-1         0-0         2-2         2-2           Adou Thiero         14         4         393         28.1         87         143         608         6         25         240         57         86         663         23         60         83         5.9         34         0         31         25         12           Boogie Fland         15         55         16         34.4         62         140         443         20         56         357         13         16         84         3.2         20         44         3.2         20         14         30         24         48         3.2         20         12         20         2         27         23</avg<> | RECORD:         OVERALL         HOME         AWAY         NEUTRAL           ALL GAMES         11-4         8-1         1-1         2-2          
CONFERENCE         0-2         0-1         0-1         0-0           NON-CONFERENCE         11-2         8-0         1-0         2-2           Player         GPGS         Min Avg         FG         FGA         Pct         3FG         FGA         Pct         ST         VT         VT | RECORD:         OVERALL         HOME         AWAY         NEUTRAL           ALL GAMES         11-4         8-1         1-1         2-2           CONFERENCE         0-2         0-1         0-1         0-0           NON-CONFERENCE         11-2         8-0         1-0         2-2           Player         GP GS         Min Avg         FG FGA         Pct         3FG FGA         Pct         9FFO         A TO         Blk         St         Pts           Adou Thiero         14         14         393         28.1         87         143         606         25         240         57         86         663         23         60         83         5.9         34         0         31         25         12         28         237           Boogie Fland         15         15         516         34.4         62         140         .443         20         56         .57         13         16         .813         6         42         48         .22         0         44         .02         .2         14         .43         .2         0         11         .2         .2         0         14         .2         .2         0 |

Team Statistics		ARK		OPP
SCORING		1191		1000
Points per game		79.4		66.7
Scoring margin		+12.7	,	-
FIELD GOALS-ATT		444-89	2	366-894
Field goal pct		.498		.409
3 POINT FG-ATT		116-33	7	112-371
3-point FG pct		.344		.302
3-pt FG made per game		7.7		7.5
FREE THROWS-ATT		187-26	i3	156-226
Free throw pct		.711		.690
F-Throws made per game		12.5		10.4
REBOUNDS		535		491
Rebounds per game		35.7		32.7
Rebounding margin		+2.9		-
ASSISTS		240		172
Assists per game		16.0		11.5
TURNOVERS		178		202
Turnovers per game		11.9		13.5
Turnover margin		+1.6		-
Assist/turnover ratio		1.3		0.9
STEALS		120		100
Steals per game		8.0		6.7
BLOCKS		88		31
Blocks per game		5.9		2.1
ATTENDANCE		17280		74362
Home games-Avg/Game		9-1920	0	2-14034
Neutral site-Avg/Game		-		4-11574
SCORE BY PERIODS:	1st	2nd	Total	
Arkansas	584	607	1191	
Opponents	516	484	1000	

		Ark.				
	Date	Rank	Opponent	Result	Score	Attend
	11/06/24	16/16	LISPCOMB	W	76-60	19200
۸	11/09/24	16/16	vs 8/8 Baylor	L	67-72	10207
	11/13/24	18/21	TROY	W	65-49	19200
	11/18/24	20/24	PACIFIC	W	91-72	19200
	11/22/24	20/24	LITTLE ROCK	W	79-67	19200
	11/25/24	19/21	UMES	W	109-35	19200
@	11/28/24	19/21	vs Illinois	L	77-90	5707
%	12/03/24	RV/RV	at Miami (FL)	W	76-73	6389
	12/07/24	RV/RV	UTSA	W	75-60	19200
1	12/10/24	RV/RV	vs 14/14 Michigan	W	89-87	14846
&	12/14/24	RV/RV	vs Central Arkansas	W	82-57	15535
	12/21/24	RV/RV	N.C. A&T	W	95-67	19200
	12/30/24	23/RV	OAKLAND	W	92-62	19200
*	01/04/25	23/RV	at 1/1 Tennessee	L	52-76	21678
*	01/08/25	RV/RV	23/22 OLE MISS	L	66-73	19200

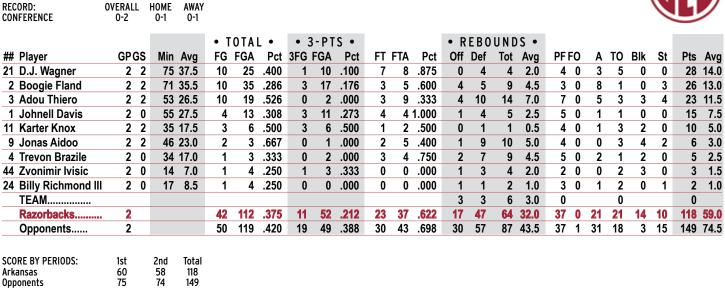
\* = SEC game || ^ played in Dallas (American Airlines Center) | @ - played in Kansas City (T-Mobile Center) | % - SEC/ACC Challenge | ! - Jimmy V Classic (New York - Madison Square Gardner) | & - played in North Little Rock (Simmons Bank Arena) | ^ - SEC Tournament (Nashville, Tenn. - Bridgestone Arena) |

## ARKANSAS RAZORBACKS 2024-25 SEASON STATISTICS • ALL GAMES



SCORE BY PERIODS:	1st	2nd	Total	
Arkansas	584	607	1191	
Opponents	516	484	1000	
DEADBALL REBOUNDS:	0FF	DEF	TOTAL	
Arkansas	35	10	45	
Opponents	39	11	50	

## ARKANSAS RAZORBACKS 2024-25 STATISTICS • SEC GAMES ONLY



opponents	15	14	172
DEADBALL REBOUNDS: Arkansas Opponents	0FF 10 5	DEF 0 0	TOTAL 10 5



# **2024-25 ARKANSAS RAZORBACKS GAME HIGHS AND LEADERS**

Opponent	DATE	SCORE	RESULT	POINTS	REBOUNDS	ASSISTS	STEALS	BLOCKED SHOTS
LIPSCOMB	11/06/24	76-60	W	17-Boogie Fland	8-Trevon Brazile	3-Boogie Fland	3-Adou Thiero	3-Zvonimir Ivisic
vs Baylor	11/09/24	67-72	L	24-Adou Thiero	6-Adou Thiero	7-Boogie Fland	1-Trevon Brazile Adou Thiero Boogie Fland Zvonimir Ivisic D.J. Wagner	2-Adou Thiero
TROY	11/13/24	65-49	W	19-Zvonimir Ivisic Adou Thiero	7-Adou Thiero	7-Boogie Fland	4-D.J. Wagner	5-Zvonimir Ivisic
PACIFIC	11/18/24	91-72	W	23-Adou Thiero	6-Adou Thiero Johnell Davis	5-D.J. Wagner	4-Boogie Fland Adou Thiero	3-Zvonimir Ivisic
LITTLE ROCK	11/22/24	79-67	W	23-Adou Thiero	8-Adou Thiero	7-Boogie Fland	6-Adou Thiero	2-Zvonimir Ivisic Adou Thiero
UMES	11/25/24	109-35	W	21-Karter Knox	9-Billy Richmond III	6-Boogie Fland	4-Adou Thiero	3-Zvonimir Ivisic
vs Illinois	11/28/24	77-90	L	26-Adou Thiero	6-Zvonimir Ivisic Adou Thiero	6-Johnell Davis	2-Billy Richmond III Zvonimir Ivisic Johnell Davis	2-Zvonimir Ivisic
at Miami (FL)	12/03/24	76-73	W	18-Boogie Fland	5-Trevon Brazile Johnell Davis	6-Boogie Fland	2-D.J. Wagner Johnell Davis	2-Zvonimir Ivisic
UTSA	12/07/24	75-60	W	26-Adou Thiero	10-Adou Thiero	7-Boogie Fland	1-Boogie Fland Karter Knox Trevon Brazile D.J. Wagner Jonas Aidoo	2-Jonas Aidoo
vs Michigan	12/10/24	89-87	W	20-Boogie Fland	7-Jonas Aidoo	7-Boogie Fland	3-Trevon Brazile	2-Jonas Aidoo
vs Central Arkansas	12/14/24	82-57	W	16-Boogie Fland	7-Trevon Brazile	9-Boogie Fland	5-Boogie Fland	5-Trevon Brazile
N.C. A&T	12/21/24	95-67	W	17-Jonas Aidoo	11-Jonas Aidoo	11-Boogie Fland	2-Billy Richmond III	3-Jonas Aidoo Trevon Brazile
OAKLAND	12/30/24	92-62	W	24-Boogie Fland	8-Trevon Brazile	6-Adou Thiero Boogie Fland	3-Adou Thiero	6-Trevon Brazile
at Tennessee	01/04/25	52-76	L	17-D.J. Wagner	5-Jonas Aidoo Adou Thiero	3-Adou Thiero Boogie Fland D.J. Wagner	3-Boogie Fland	3-Jonas Aidoo Zvonimir Ivisic
DLE MISS	01/08/25	66-73	L	17-Adou Thiero	9-Adou Thiero	5-Boogie Fland	2-Adou Thiero	1-Trevon Brazile Jonas Aidoo Adou Thiero Karter Knox

LED TEAM II (includin		LED TEAM IN (including		LED TEAM II (includir		LED TEAM IN (includin)		LED TEAM (includi	
Thiero	7	Thiero	8	Fland	13	Thiero	7	lvisic	8
Fland	5	Brazile	4	Wagner	2	Fland	6	Aidoo	5
lvisic	1	Aidoo	3	Thiero	2	Wagner	4	Brazile	4
Aidoo	1	Davis	2	Davis	1	Davis	2	Thiero	3
Wagner	1	lvisic	1			Brazile	2	Knox	1
Knox	1	Richmond	1			Richmond	2		
						lvisic	1		
						lvisic	1		
						Knox	1		
						Brazile	1		
						Aidoo	1		

## **2024-25 RAZORBACK GAME-BY-GAME STATISTICS**

				• TO	TAL •		• 3-P	TRS •	•				•	REBO	UNDS	•							
Opponent	Date	Score	W/L	FG	FGA	Pct	3FG	FGA	Pct	FT	FTA	Pct	Off	Def	Tot	Avg	PF	Α	TO	Blk	Stl	Pts	Avg
LIPSCOMB	11/06/24	76-60	W	34	63	.540	4	19	.211	4	7	.571	6	29	35	35.Ŏ	11	10	12	5	11	76	76.Ŏ
vs Baylor	11/09/24	67-72	L	24	58	.414	5	20	.250	14	17	.824	12	25	37	36.0	19	13	11	6	5	67	71.5
TROY	11/13/24	65-49	W	24	56	.429	10	23	.435	7	14	.500	9	21	30	34.0	11	14	14	11	16	65	69.3
PACIFIC	11/18/24	91-72	W	31	52	.596	9	21	.429	20	25	.800	3	27	30	33.0	14	17	15	3	10	91	74.8
LITTLE ROCK	11/22/24	79-67	W	25	53	.472	7	24	.292	22	27	.815	8	30	38	34.0	20	12	19	4	15	79	75.6
UMES	11/25/24	109-35	W	40	72	.556	15	34	.441	14	17	.824	9	40	49	36.5	10	23	4	5	9	109	81.2
vs Illinois	11/28/24	77-90	L	28	58	.483	5	17	.294	16	27	.593	10	21	31	35.7	20	12	11	2	7	77	80.6
at Miami (FL)	12/03/24	76-73	W	30	62	.484	11	23	.478	5	9	.556	9	24	33	35.4	14	17	11	2	7	76	80.0
UTSA	12/07/24	75-60	W	28	53	.528	5	15	.333	14	19	.737	9	29	38	35.7	7	15	15	5	5	75	79.4
vs Michigan	12/10/24	89-87	W	33	66	.500	9	23	.391	14	22	.636	12	22	34	35.5	17	16	14	3	8	89	80.4
vs Central Arkansas	12/14/24	82-57	W	33	55	.600	9	20	.450	7	9	.778	7	29	36	35.5	13	23	12	9	5	82	80.5
N.C. A&T	12/21/24	95-67	W	37	74	.500	6	24	.250	15	19	.789	14	33	47	36.5	16	26	6	9	4	95	81.8
OAKLAND	12/30/24	92-62	W	35	58	.603	10	22	.455	12	14	.857	6	27	33	36.2	15	21	13	10	8	92	82.5
at Tennessee	01/04/25	52-76	L	20	53	.377	6	29	.207	6	13	.462	9	20	29	35.7	19	9	15	10	8	52	80.4
OLE MISS	01/08/25	66-73	L	22	59	.373	5	23	.217	17	24	.708	8	27	35	35.7	18	12	6	4	2	66	79.4
Arkansas		1191		444	892	.498	116	337	.344	187	263	.711	131	404	535	35.7	224	240	178	88	120	1191	79.4
Opponents		1000		366	894	.409	112	371	.302	156	226	.690	145	346	491	32.7	234	172	202	31	100	1000	66.7

Games played: 15 Points/game: 79.4 FG Pct: 49.8 3FG Pct: 34.4 FT Pct: 71.1

Rebounds/game: 35.7 Assists/game: 16.0 Turnovers/game: 11.9 Assist/turnover ratio: 1.3 Steals/game: 8.0 Blocks/game: 5.9

# **2023-24 OPPONENT GAME-BY-GAME STATISTICS**

				• TO	TAL •		• 3-P	TRS	)				•	REBO	UNDS	•	1	1					
Opponent	Date	Score	W/L	FG	FGA	Pct	3FG	FGA	Pct	FT	FTA	Pct	Off	Def	Tot	Avg	PF	Α	TO	Blk	Stl	Pts	Avg
LIPSCOMB	11/06/24	76-60	W	22	58	.379	9	27	.333	7	9	.778	5	24	29	29.Ŏ	12	8	19	1	8	60	60.Ŏ
vs Baylor	11/09/24	67-72	L	27	58	.466	7	24	.292	11	17	.647	9	23	32	30.5	16	12	8	1	6	72	66.0
TROY	11/13/24	65-49	W	21	55	.382	3	19	.158	4	7	.571	13	24	37	32.7	16	12	24	5	8	49	60.3
PACIFIC	11/18/24	91-72	W	24	60	.400	12	35	.343	12	13	.923	8	20	28	31.5	20	14	17	0	10	72	63.2
LITTLE ROCK	11/22/24	79-67	W	22	59	.373	6	22	.273	17	23	.739	13	23	36	32.4	19	13	19	1	7	67	64.0
UMES	11/25/24	109-35	W	14	61	.230	4	26	.154	3	8	.375	7	23	30	32.0	9	3	19	1	4	35	59.2
vs Illinois	11/28/24	77-90	L	30	57	.526	15	31	.484	15	22	.682	6	28	34	32.3	22	16	11	4	7	90	63.6
at Miami (FL)	12/03/24	76-73	W	29	60	.483	9	29	.310	6	8	.750	8	25	33	32.4	12	14	11	4	3	73	64.8
UTSA	12/07/24	75-60	W	24	59	.407	7	24	.292	5	5 '	1.000	4	18	22	31.2	17	7	9	4	8	60	64.2
vs Michigan	12/10/24	89-87	W	34	59	.576	8	18	.444	11	18	.611	8	24	32	31.3	19	18	17	2	7	87	66.5
vs Central Arkansas	12/14/24	82-57	W	18	54	.333	7	28	.250	14	18	.778	6	16	22	30.5	9	8	9	1	6	57	65.6
N.C. A&T	12/21/24	95-67	W	27	75	.360	4	22	.182	9	17	.529	17	24	41	31.3	13	7	8	1	5	67	65.8
OAKLAND	12/30/24	92-62	W	24	60	.400	2	17	.118	12	18	.667	11	17	28	31.1	13	9	13	3	6	62	65.5
at Tennessee	01/04/25	52-76	L	27	69	.391	10	26	.385	12	15	.800	24	27	51	32.5	16	18	13	1	10	76	66.2
<u>ole miss</u>	01/08/25	66-73	L	23	50	.460	9	23	.391	18	28	.643	6	30	36	32.7	21	13	5	2	5	73	<u>66.7</u>
Opponents		1000		366	894	.409	112	371	.302	156	226	.690	145	346	491	32.7	234	172	202	31	100	1000	66.7
Arkansas		1191		444	892	.498	116	337	.344	187	263	.711	131	404	535	35.7	224	240	178	88	120	1191	79.4

Games played: 15 Points/game: 66.7 FG Pct: 40.9 3FG Pct: 30.2 FT Pct: 69.0

Rebounds/game: 32.7 Assists/game: 11.5 Turnovers/game: 13.5 Assist/turnover ratio: 0.9 Steals/game: 6.7 Blocks/game: 2.1

## **ARKANSAS RAZORBACKS** 2024-25 GAME-BY-GAME POINTS-ASSISTS-REBOUNDS

				0	1	2	3	4	5	8	9	11	14	21	24	25	44	45
Opponent	Date	Score	WL	Karuletwa	Davis	Fland	Thiero	Brazile	Chavis	Sanchez	Aidoo	Knox	Kelley	Wagner	Richmond	Watkins	lvisic	Blake
LIPSCOMB	11/06/24	76-60	W	DNP-Inj	15-6-1	17-3-3	8-4-1	6-8-1	DNP	DNP	2-3-0	5-2-0	DNP	7-2-2	4-2-2	DNP	12-3-0	DNP-Inj
vs Baylor	11/09/24	67-72	L	DNP-Inj	8-3-1	17-5-7	24-6-2	4-3-1	DNP	DNP	0-1-0	0-4-1	DNP	8-4-1	4-2-0	DNP	2-5-0	DNP-Inj
TROY	11/13/24	65-49	W	DNP-Inj	7-5-0	12-0-7	19-7-1	4-5-0	DNP	DP	0-0-0	0-2-0	DNP	0-2-5	4-3-1	DNP	19-2-0	DNP-Inj
PACIFIC	11/18/24	91-72	W	DNP-Inj	8-6-1	20-3-3	23-6-2	DNP-Inj	DNP	DNP	DNP-Inj	2-3-2	DNP	14-4-5	9-3-1	DNP	15-5-3	DNP-Inj
LITTLE ROCI	K 11/22/24	79-67	W	DNP-Inj	2-3-2	21-4-7	23-8-0	DNP-Inj	DNP	DNP	DNP-Inj	6-4-1	DNP	11-5-1	6-6-1	DNP	10-3-0	DNP-Inj
UMES	11/25/24	109-35	W	DNP-Inj	16-6-4	16-5-6	11-4-5	2-1-1	2-1-0	0-0-0	DNP-Inj	21-6-1	0-1-0	13-6-3	14-9-1	0-1-0	14-6-2	DNP-Inj
vs Illinois	11/28/24	77-90	L	DNP-Inj	3-2-6	8-4-1	26-6-1	5-2-1	DNP	DNP	2-3-0	0-1-0	DNP	8-0-3	12-4-0	DNP	13-6-0	DNP-Inj
at Miami	12/03/24	76-73	W	DNP-Inj	12-5-0	18-4-6	7-4-5	6-5-0	DNP	DNP	4-2-0	2-1-0	DNP	14-2-5	2-2-0	DNP	11-2-1	DNP-Inj
UTSA	12/07/24	75-60	W	DNP-Inj	13-1-3	6-6-7	26-10-3	6-4-0	DNP	DNP	8-7-2	7-2-0	DNP	7-6-0	2-0-0	DNP	DNP-Inj	DNP-Inj
vs MICH	12/10/24	89-87	W	DNP-Inj	6-4-1	20-1-7	13-4-0	15-6-1	DNP	DNP	11-7-0	5-3-0	DNP	16-3-5	0-0-0	DNP	3-1-2	DNP-Inj
vs UCA	12/14/24	82-57	W	0-0-0	11-1-1	16-5-9	DNP-III	11-7-1	DNP	0-0-0	13-4-0	14-4-3	DNP	13-1-6	4-5-1	0-0-0	0-6-2	DNP-Inj
NCA&T	12/21/24	95-67	W	0-0-0	DNP-Inj	12-3-11	14-4-0	11-9-3	DNP	DNP	17-11-2	11-4-2	2-0-0	10-4-3	10-5-3	0-0-1	8-3-1	DNP-Inj
OAK	12/30/24	92-62	W	DNP	DNP-Inj	24-2-6	20-6-6	9-8-1	DNP	DNP	6-2-0	17-3-2	DNP	8-5-2	8-4-4	DNP	0-2-0	DNP-Inj
at UT	01/04/25	52-76	L	DNP	0-2-0	12-3-3	6-5-3	2-2-0	DNP	DNP	4-5-0	6-0-0	DNP	17-2-3	2-2-0	DNP	3-3-0	DNP-Inj
OM	01/08/25	66-73	L	DNP	15-3-1	14-6-5	17-9-2	3-7-2	DNP	DNP	2-5-0	4-1-1	DNP	11-2-0	0-0-1	DNP	0-1-0	DNP-Inj

## ARKANSAS RAZORBACKS 2024-25 STARTING LINEUPS

Date Opponent						1st SUB(S)	Outcome	RECORD B						RECORD BY	CTAD	TED
Nov. 6 Lipscomb	Fland	Wagner	Davis	Thiero	lvisic	Brazile/Aidoo	W, 76-60	Fland	Wagner	Davis	Thiero	lvisic	4-2	Fland	15	11-4
Nov. 9 vs Baylor	Fland	Wagner	Davis	Thiero	lvisic	Knox	L, 67-72	Fland	Wagner	Davis	Thiero	Brazile	2-0	Wagner	15	11-4
Nov. 13 Trov	Fland	Wagner	Davis	Thiero	Brazile	Knox	W, 65-49	Fland	Wagner	Davis	Thiero	Aidoo	2-0	Thiero	14	10-4
Nov. 18 Pacific	Fland	Wagner	Davis	Thiero	lvisic	Richmond/Knox	W, 91-72	Fland	Wagner	Davis	Brazile	Aidoo	1-0	Davis	12	10-2
Nov. 22 Little Rock	Fland	Wagner	Davis	Thiero	lvisic	Knox	W, 79-67	Fland	Wagner	Knox	Thiero	Aidoo	2-2	Aidoo	7	5-2
Nov. 25 UMES	Fland	Wagner	Davis	Thiero	lvisic	Brazile/Richmond	W, 109-35	Tianu	waynei	KIIUX	Thero	Aluoo	22	lvisic	6	4-2
Nov. 28 vs Illinois	Fland	Wagner	Davis	Thiero	lvisic	Richmond	L, 77-90							Knox	6 4	2-2
Dec. 3 at Miami	Fland	Wagner	Davis	Thiero	Brazile	Aidoo	W, 76-73							Brazile	3	3-0
Dec. 7 UTSA	Fland	Wagner	Davis	Thiero	Aidoo	Knox/Brazile	W, 75-60							DIUZIIC	J	50
Dec. 10 vs Michigan	Fland	Wagner	Davis	Thiero	Aidoo	Brazile	W, 89-87							RECORD BY	1ST S	IIR
Dec. 14 vs UCA	Fland	Wagner	Davis	Brazile	Aidoo	Knox/Ivisic	W, 82-57							(includ		
Dec. 21 NC A&T	Fland	Wagner	Knox	Thiero	Aidoo	Brazile/Ivisic	W, 95-67							Brazile	7	<u>9</u> 6-1
Dec. 30 Oakland	Fland	Wagner	Knox	Thiero	Aidoo	Brazile	W, 92-62							Knox	6	5-1
Jan. 4 at Tennessee	Fland	Wagner	Knox	Thiero	Aidoo	Davis/Richmond	L, 52-76							Richmond	4	2-2
Jan. 8 Ole Miss	Fland	Wagner	Knox	Thiero	Aidoo	Brazile/Davis	L, 66-73							Aidoo	2	2-0
	nunu	nagner	RHOA	mero	/11000	Družile, Duvis	2,0010							lvisic	2	2-0
														Davis	2	0-2
														Davis	2	02

# **ARKANSAS RAZORBACKS**

## 2024-25 SPECIALTY STATS (ARKANSAS/OPPONENT)

	Pts Off	Pts In	2nd	Fast		Lead			Best Ark		Best Opp	Ark	Орр	
Opponent	TO	Paint	Chance	Break	Bench	Chng	Ties	Ark Largest Lead	Run	Opp Largest Lead	Run	Led	Led	<b>Gm Tied</b>
LIPSCOMB	25/13	<b>54</b> / 22	6/ <b>18</b>	23 / 5	17 / 11	2	5	17 2:04 2nd	11-0	5 10:01 1st	11-0	30:50	5:25	3:45
vs Baylor	10 / 10	28 / 38	10 / 11	15/13	8 / 13	0	3		9-0	11 3x (last 11:18 2nd)	6-0		38:07	1:41
TROY	24 / 15	22 / 34	4 / 12	15/8	23 / 11	3	7	17 4:05 2nd	8-0	6 13:58 1st	5-0	16:59	16:47	6:40
PACIFIC	22/9	40 / 20	2/6	20 / 10	11 / 0	0	0	22 0:34 2nd	10-0		11-0	39:02		0:58
LITTLE ROCK	28/17	32 / 24	12 / 11	22/9	12 / 11	0	0	22 3:46 2nd	9-0		10-0	37:10		1:07
UMES	31/0	46 / 20	15/8	18 / 5	39 / 18	0	0	74 6:32 2nd	29-0		4-0	39:44	-	0:16
vs Illinois	11/9	42 / 28	<b>18</b> /9	16/9	19/19	0	0		6-0	17 1:01 1st	11-0		39:18	0:42
at Miami	11/17	36 / 30	11 / 8	9 / 11	19/ <b>29</b>	1	2	3 1:47 2nd	8-0	11 7:33 1st	8-0	1:47	36:15	1:58
UTSA	18 / 12	40 / 22	13/0	12 / 13	15/11	4	6	16 4:59 2nd	11-0	8 0:25 1st	8-0	24:54	6:15	8:57
vs Michigan	21/17	42 / <b>46</b>	12/9	10 / 4	23 / 24	4	2	18 10:15 2nd	12-0	15 8:58 1st	12-0	21:22	15:18	3:20
vs UCA	11/9	44 / 18	11 / 8	21/0	18/8	0	0	31 10:34 2nd	9-0		5-0	39:38		0:22
NC A&T	12/6	52 / 40	14 / 12	11 / <b>18</b>	<b>31</b> / 19	0	0	37 9:14 2nd	9-0		8-0	39:48		0:12
OAKLAND	21 / 11	38 / 42	8/2	<b>28</b> / 10	17/6	7	7	30 0:26 2nd	11-0	2 19:08 1st	6-0	32:31	1:35	5:44
at Tennessee	6 / 13	22 / 26	10 / 16	8/3	7/9	4	3	3 16:13 1st	5-0	27 0:57 2nd	12-0	3:09	34:00	2:51
OLE MISS	6/4	28 / 26	15/7	4/8	18 / 12	1	3	9 16:19 1st	7-0	11 2x (last 4:54 2nd)	7-0	18:05	19:09	2:45

BOLD INDICATES SEASON HIGHS ELACKEOX LARGEST UA LEAD IN A LOSS REDBOX INDICATES LARGEST UA DEFICIT IN A WIN

## LAST TIME AN ARKANSAS PLAYER...

SCORING •

Scored 30 Points: 34 Khalif Battle at Kentucky (03/02/24) Scored 40 Points: 42 Khalif Battle vs Missouri (02/24/24) Scored 50 Points: 51 Rotnei Clarke vs. Alcorn State (11/13/09) RECORD: 51 Rotnei Clarke vs. Alcorn State (11/13/09)

## • FIELD GOALS MADE •

Made 15 Field Goals: 15 (15-21) Rotnei Clarke vs. Alcorn State (11/13/09) Made 20 Field Goals: 20 (2-30) Dean Tolson vs. Texas A&M (03/02/74) RECORD: 20 (20-30) Dean Tolson vs. Texas A&M (03/02/74)

## • FIELD GOALS ATTEMPTED •

Attempted 20 Field Goals: 20 (10-20) Tramon Mark at Kentucky (03/02/24) Attempted 25 Field Goals: 26 (11-26) JD Notae vs Mercer (11/09/21) RECORD: 30 (20-30) Dean Tolson vs. Texas A&M (03/02/74)

## FIELD GOAL PERCENTAGE •

Shot 100% FG (Min. 8 att): 100% Moses Kingsley (8-8) at Missouri (01/12/16) RECORD (min 10 att): 100% Daryll Saulsberry (10-10) (01/14/75)

## 3-POINTERS MADE

Made 7 3-pointers: 8 (8-11) Mason Jones at Texas A&M (03/07/20) Made 10 3-pointers: 10 (10-13) by Isaiah Joe vs. FIU (12/01/18) Made 11-Plus 3-pointers: 13 (13-17) by Rotnei Clarke vs. Alcorn State (11/13/09) RECORD: 13 (13-17) by Rotnei Clarke vs. Alcorn State (11/13/09) (SEC record)

## 3-POINTERS ATTEMPTED •

Attempted 15 3-Pointers: 15 (6-15) Isaiah Joe at Texas A&M (03/07/20) Attempted 20 3-Pointers: 24 (10-24) Pat Bradley vs. North Texas (12/30/98) RECORD: 24 (10-24) Pat Bradley vs. North Texas (12/30/98) (SEC record)

## • FREE THROWS MADE •

Made 10 Free Throws: 12 (12-21) Adou Thiero vs Illinois (11/28/24) Made 15 Free Throws: 17 (17-18) Khalif Battle (03/02/24) Made 20 Plus Free Throws: 22 (22-24) Martin Terry vs. Texas A&M (01/22/72) RECORD: 22 (22-24) by Martin Terry vs. Texas A&M (01/22/72)

## FREE THROWS ATTEMPTED •

Attempted 15 Free Throws: 18 (17-18) Khalif Battle at Kentucky (03/02/24) Attempted 20 Free Throws: 21 (12-21) Adou Thiero vs Illinois (11/28/24) Attempted 24 Plus Free Throws: 24 (22-24) Martin Terry vs. Texas A&M (01/22/72) RECORD: 24 (22-24) Martin Terry vs. Texas A&M (01/22/72)

## FREE THROW PERCENTAGE •

Shot 94% FT (min 15 att): 94.4% (17-18) Khalif Battle at Kentucky (03/02/24) Shot 100% FT (min 10 att): 100% (11-11) Khalif Battle at Alabama (03/09/24) RECORD (min. 11 att): 9x - Best: Tommy Boyer (18-18) in 1963

## REBOUNDS •

Grabbed 15-19 Rebounds: 17 Trevon Brazile vs Stanford (11/22/23) Grabbed 20-Plus Rebounds: 23 Nick Davis vs. Jackson State (11/21/97) RECORD: 23 by Nick Davis vs. Jackson State (11/21/97) Grabbed 10 Offensive Rebounds: 111 Justin Smith vs Oral Roberts (03/27/21)
 Grabbed 10 Defensive Rebounds: 14 Khi Mltchell & Devo Davis vs UNCG (12/06/22)

ASSISTS •

Had 10 Assists: 11 by Boogie Fland vs NC A&T (12/21/24) Had 15 Assists: 15 by Dontell Jefferson vs. Portland State (11/18/05) RECORD: 15 by Dontell Jefferson vs. Portland State (11/18/05)

## STEALS •

Had 5 Steals: 5 Boogie Fland vs UCA (12/14/24) Had 6-7 Steals: 6 Adou Thiero vs Little Rock (11/22/24) Had 8-9 Steals: 8 JD Notae vs New Mexico State (03/19/22) RECORD: 9 by Robert Shepard at Arizona (12/06/92)

## BLOCKED SHOTS •

Had 5 Blocks: 5 Trevon Brazile vs UCA (12/14/24 Had 6-9 Blocks: 7 Makhel Mitchell vs Texas A&M (01/31/23) Had 10 Blocks: 10 Steven Hill vs. Texas State (12/06/05) RECORD: 10 Steven Hill vs. Texas St. (12/06/05) & Oliver Miller vs. Texas (02/04/90)

## • TURNOVERS •

Committed 5-9 Turnovers: 7 Zvonimir Ivisic vs Pacific (11/18/24) Committed 10 Plus Turnovers: 10 Courtney Fortson at South Carolina (02/21/09)

## • MINUTES PLAYED •

40 Minutes (Regulation): 40:00 Khalif Battle vs South Carolina (03/14/24) 40+ Min w/OT: 42:17 Trevon Brazile & 40:24 Khalif Battle vs Vandy (03/13/24) 45+ Minutes: 2 vs Stanford (11/22/23) - Brazile (45:52) - Davis (45:14)

 MISCELLANEOUS • 2 Players Scored 20+ Pts In Same Game: Boogie Fland (24) and Adou Thiero (20) vs Oakland (12/30/24) 3 Players Scored 20+ Pts in Same Game: at Alabama (02/25/23) Nick Smith Jr. (24), Davonte Davis (21) and Ricky Council IV (20) 2 Players Scored 20+ Pts In Back-To-Back Gms: Nick Smith Jr. (26/24) & Ricky Council IV (22/20) vs Georgia (02/21/23) and at Alabama (02/25/23) vs Georgia (02/21/23) and at Anabana (02/23/23) 2 Players Scored 20+ Pts In 3 Straight: Mason Jones (41/20/21) & Isaiah Joe (20/21/24) vs Tulsa (12/14/19), Valpo (12/21/19) and Indiana (12/29/19) 8 Players Scored in Double Digits: Mississippi Valley State (11/25/20) Connor Vanover (25), Desi Sills (19), Moses Moody (16), Vance Jackson (15) Khalen Robinson (15), Justin Smith (13), JD Notae (13), Jalen Tate 12) Scored 20-Plus in 5+ Consecutive Gens: (7) Khalif Battle 42, 36, 34, 29, 22, 24, 20 (02/24 to 03/14/24) Scored 20 or More Points in 10-Plus Consecutive Games: (11) Todd Day 20, 23, 26, 26, 22, 31, 23, 21, 27, 21, 20 (12/01/90 to 01/12/91) Most Pts 4-Straight: 141 Khalif Battle 2024 - 43 vs MIZ (2/24), 36 vs VU (2/27), 34 at UK (3/2), 29 vs LSU (3/6) Consecutive Free Throws Made: 48 Ricky Medlock (20 gms; 12/21/74 to 03/04/75) Double-Double: Pts/Rebs: Jonas Aidoo (17 & 11) vs NC A&T (12/21/24) Double-Double: Pts/Assists: Boogie Fland (12 & 11) vs NC A&T (12/21/24) Two Players with Double-Double in Same Game: vs NC A&T (12/21/24) Jonas Aidoo (17 pts & 11 rebs) and Boogie Fland (12 pts & 11 rebs) 5 Straight Double-Doubles: (7) Jaylin Williams 13 & 11 vs AUB); 22 & 10 at BAMA; 13 & 11 at MIZ; 13 & 16 vs TENN; 15 & 10 at FLA; 16 & 12 vs UK; 19 & 10 vs LSU
 3+ Straight Double-Doubles in SEC: (5) Jaylin Williams (AUB/@Bama/@MIZ/TEN/@FLA/UK/LSU) Most Consecutive Double-Doubles: 9 Dean Tolson (1973-74) and 6 by Derek Hood (1998-99) Three Players with Double-Double in Same Game: vs Alabama (01/16/10) - Marshawn Powell 18 pts, 10 rebs), Mike Washington (17 pts, 13 rebs) and Courtney Fortson (12 pts, 10 assists) 5-Plus Assists in 5-Plus Consecutive Games: (6) Boogie Fland Had 6, 7, 7, 9, 11, 6 (12/03/24 thru 12/30/24) Had 10 or More Assists in Back-to-Back Games: Jalen Harris 10 vs. FIU (12/01/18) and 12 at Colorado State (12/05/18) Three-Plus Players with 5-Plus Assists in a Game: at Miami (12/03/24) Boogie Fland (6), Adou Thiero (5) and D.J. Wagner (5) Had 5 or More Steals in Back-to-Back Games: Ronnie Brewer 5 vs. Western Illinois (01/01/06) and 5 vs. Mississippi State (01/07/06) LAST TIME AN OPPONENT PLAYER... SCORING • Scored 30 Points: 33 Shawn East II vs Missouri (02/24/24) Scored 40 Points: 41 Wade Taylor IV vs Texas A&M (01/16/24) Scored 50 Points: 56 Oscar Robertson vs. Cincinnati (03/15/58) (most on record) • FIELD GOALS MADE • Made 15 Field Goals: 17 (17-24) Jodie Meeks vs. Kentucky (02/14/09) Made 20 Field Goals: 21 Oscar Robertson vs. Cincinnati (03/15/58) (most on record) • FIELD GOALS ATTEMPTED • Att 30 Field Goals: 32 (13-32) Wade Taylor IV vs Texas A&M (01/16/24) (record) Attempted 35 Field Goals: 36 Oscar Robertson vs. Cincinnati (03/15/58) (most on record) • FIELD GOAL PERCENTAGE • Shot 100% FG (Min. 7 att): Adam Wing (8-8) vs. Evansville (12/08/15) 3-POINTERS MADE Made 7 3-pointers: 7 (7-15) Tyler Hall vs. Montana State (11/21/18) Made 10 3-pointers: 10 (10-19) Lance Weems at Auburn (01/06/96) 3-POINTERS ATTEMPTED • Attempted 15 3-pointers: 15 (7-15) Tyler Hall vs. Montana State (11/21/18) Attempted 20 3-pointers: 22 (5-22) Jeff Fryer vs. Loyola Marymount (03/16/89)

FREE THROWS MADE •

Made 10 Free Throws: 11 (11-12) Justin Hill vs Georgia (02/10/24) Made 15 Free Throws: 15 (15-16) Shawn ast II (02/24/24)

## • FREE THROWS ATTEMPTED •

Attempted 15 Free Throws: 15 (9-15) Trazarien White UNCW (12/30/23) Attempted 20 Free Throws: 24 (18-24) Frank Williams vs. Illinois (12/08/01)

## FREE THROW PERCENTAGE •

Shot 100% FT (min 10 att): 10-10 Tamar Bates at Missouri (01/31/24)

## REBOUNDS •

Grabbed 15-19 Rebounds: 18 Igo Milicic Jr. at Tennessee (01/04/25) Grabbed 20 Rebounds: 20 Antonio McDyess vs. Alabama (03/11/95) Grabbed 10 Offensive Rebounds: 11 Tyler Davis at Texas A&M (01/30/18) Grabbed 10 Defensive Rebounds: 12 Igo Milicic Jr. at Tennessee (01/04/25)

## ASSISTS •

Had 10 Assists: 11 Tremont Waters vs. LSU (01/12/19) Had 13 Assists: 13 Chuck Evans at Mississippi State (01/27/93) (most on record)

## • STEALS •

Had 5 Steals: 6 Alpha Diallo at Providence (03/19/19) Had 8 Steals: 8 Terry Conerway vs. Texas State (12/21/02)

## BLOCKED SHOTS •

Had 6-9 Blocks: 6 Johni Broome at Auburn (01/07/23) Had 10 Plus Blocks: 10 P.J. Roberson vs. Grambling State (11/26/11)

## TURNOVERS •

Committed 7-9 Turnovers: 7 Lamar Washington vs Pacific (11/18/24) Committed 10 Plus Turnovers: 12 Devin Gibson vs. UTSA (12/12/07)

## LAST TIME ARKANSAS HIGHS...

## SCORING •

Scored 100-119 Points: 109 vs UMES (11/26/24) Scored 120-Plus Points: 142 vs. Mississippi Valley State (11/25/20) Scored 50 Points in 1st Half: 54 vs NC A&T (12/21/24) Scored 50 Points in 2nd Half: 50 vs Oakland (12/30/24) Scored 60 or More Points in a Half: 60 (1st) vs UMES (11/26/24) Scored 70 or More Points in a Half: 71 (1st) vs. Alcorn (11/13/09) Scored 80 or More Points in a Half: 81 (2nd) vs. Miss Valley State (11/2520) Most Points in a Half: 88 (2nd) vs. U.S. International (12/09/89)

## • FIELD GOALS MADE •

Made 40 Field Goals: 40 (40-72) vs UMES (11/26/24) Made 50 Field Goals: 57 (57-99) vs. Troy (12/10/96) RECORD: 68 (68-101) vs. U.S. International (12/09/89)

## • FIELD GOALS ATTEMPTED •

Attempted 80 Field Goals: 86 (48-86) vs Miss Valley State (11/25/20) Attempted 90 Field Goals: 99 (57-99) vs. Troy (12/10/96) Attempted 100 Field Goals: 101 (68-101) vs. US International (12/09/89) RECORD: 101 (68-101) vs. U.S. International (12/09/89)

## • FIELD GOAL PERCENTAGE •

Shot 60% FG: .603 (35-58) vs Oakland (12/30/24) Shot 70% or Better FG: .727 (32-44) vs. Alabama State (12/21/83) RECORD: .794 (27-34) vs. Texas Tech (1979)

> • 3-POINTERS MADE • 15 (15-34) vs UMES (11/26/24)

Made 15 3-pointers: 15 (15-34) vs UMES (11/26/24) Made 20 3-pointers: 20 (20-40) vs Miss Valley State (11/25/20) RECORD: 21 (21-37) vs. Troy (12/10/96)

## • 3-POINTERS ATTEMPTED •

Attempted 30 3-pointers: 34 (15-34) vs UMES (11/26/24) Attempted 40 3-pointers: 40 (20-40) vs Miss Valley State (11/25/20) RECORD: 54 (19-54) vs. North Texas (12/30/98)

## • **3-POINT PERCENTAGE** •

Shot 50% 3PT FG (min. 15 att): .550 (11-22) vs Georgia (02/21/23) Shot 60% or Better 3PT FG (min. 15 att): .611 (11-18) at Vanderbilt (03/06/19) RECORD (min. 15 att): .667 (16-24) vs. Mississippi State (01/09/16)

## • FREE THROWS MADE •

Made 30 Free Throws: 31 (31-40) vs Texas A&M (01/16/24) Made 40 Free Throws: 41 (41-49) at Kentucky (01/25/92) **RECORD: 48 (48-53) vs. Ole Miss (01/17/04)** 

## FREE THROW ATTEMPTS •

Attempted 40 Free Throws: 40 (31-40) vs Texas A&M (01/16/24) Attempted 50 Free Throws: 54 (36-54) vs LSU (03/04/20) Attempted 60 Free Throws: 65 vs. TCU (1955) **RECORD: 65 vs. TCU (1955)** 

## • FREE THROW PERCENTAGE •

Shot 85% FT (min. 20 att): .889 (24-27) at Alabama (03/09/24) Shot 90% or Better FT (min. 20 att): .964 (27-28) at Kentucky (03/02/24) RECORD (min 10 att): 100 3x - Best 16-16 at Kentucky (02/27/14)

## • REBOUNDS •

Grabbed 45 Rebounds: 47 vs NC A&T (12/21/24) Grabbed 50 Rebounds: 52 vs Stanford (11/22/23) Grabbed 55-Plus Rebounds: 58 vs Oral Roberts (12/20/20) RECORD: 77 vs. Jackson State (01/22/02)

## • ASSISTS •

Had 25 Assists: 26 vs NC A&T (12/21/24) Had 30 Assists: 32 vs. Jackson State (11/22/96) Had 40 Assists: 40 vs. Troy (12/10/96) RECORD: 47 vs. U.S. International (12/09/89)

## • STEALS •

Had 15 Steals: 15 vs Little Rocl (11/22/24) Had 20 Steals: 24 vs. Maryland-Eastern Shore (01/02/01) Had 25 Steals: 26 vs. Louisiana-Monroe (11/25/00) RECORD: 26 vs. Louisiana-Monroe (11/25/00)

## • BLOCKED SHOTS •

Had 10 Blocks: 10 at Tennessee (01/04/25) Had 13 Blocks: 13 vs Texas A&M (01/31/23) Had 15 Blocks: 15 vs Gardner-Webb (11/10/23) RECORD: 18 vs. Missouri (12/05/95)

## MOST TURNOVERS

Had 25 Turnovers: 25 at South Carolina (02/21/09) Had 30 Turnovers: 32 vs. Providence (11/16/07) **RECORD: 32 vs. Providence (11/16/07)** 

## • FOULS •

Committed 25 Fouls: 27 at Texas A&M (02/20/24) Committed 30 Fouls: 33 at Missouri (01/18/23) RECORD: 38 vs. Missouri (12/04/61)

## LAST TIME ARKANSAS LOWS...

## • SCORING •

Held to 40-45 Points: 43 at Florida (01/22/11) Held to 46-49 Points: 46 at Mississippi State (02/09/16) Held to 50-55 Points: 52 at Tennessee (01/04/25) Held to 56-59 Points: 57 vs Kentucky (01/27/24) Held to 19 Points or Less in a Half: 19 (1st half) at LSU (12/28/22)

## • FIELD GOALS •

Held to Below 20 Field Goals Made: 17 (17-51) at Ole Miss (01/24/24)

## FIELD GOAL PERCENTAGE •

Held to 20-29% FG: .275 (14-51) vs New Mexico State (03/19/22) Held to 30-35% FG: .379 (20-53) at Tennessee (01/04/25)

## • 3-POINTERS •

Did not Make a 3-pointer: 0 (0-1) vs South Carolina (01/18/22) Held to 1-2 3-PT FG Made: 2 (2-16) at Auburn (01/07/23) Attempted Single-Digit 3-pointers: 6 (4-6) at Missouri (01/31/24)

## • 3-POINT PERCENTAGE •

Shot 10% or Worse 3PT FG: 0.0 (0-11) vs South Carolina (01/18/22) Shot 11-19% 3PT FG: .190 (2-16) at Auburn (01/07/23)

## • FREE THROWS •

Made 5 or Less Free Throws: 5 (5-9) vs Miami (12/03/24) Attempted Single Digit Free Throws: 9 (5-9) vs Miami (12/03/24)

## • FREE THROW PERCENTAGE •

Shot 40-49% FT: .462 (6-13) at Tennessee (01/04/25) Shot Below 40% FT: .267 (4-15) at Texas A&M (01/09/13)

## REBOUNDING •

Had 19 or Fewer Rebounds: 19 at Missouri (03/05/13) Had 20-25 Rebounds: 25 vs Oklahoma (12/10/22)

## ASSISTS •

Held to 6 Assists or less: 6 vs Stanford (11/22/23)

## • STEALS •

Had 0 Steals: vs Texas Tech (03/21/21) (only time on record) Had 1 Steal: 1 vs Texas A&M (01/16/24)Had 2-3 Steals: 3 at Vanderbilt (01/14/23)

## BLOCKED SHOTS te: 0 vs Missouri (1/22/10)

Had No Blocked Shots: 0 vs Missouri (1/23/19)

## FEWEST TURNOVERS Had 1-4 Turnovers: 4 vs UMES (11/26/24)

Had 5 Turnovers: 5 vs South Carolina 013/20/24)

## • FOULS •

Had Single Digit Fouls: 7 vs UTSA (12/07/24)

## <u>ARKANSAS IN OVERTIME...</u>

Overall Record	71-60	Cal Era: 0-0
• Single OT	62-57	Cal Era:
Double OT	9-2	Cal Era:
• Triple OT	0-1	Cal Era:
LAST TIME:		
Played in a Single OT game:	03/13/24 vs Vanderbilt	W, 80-85 (OT)
• Cal Era		
Played in a 20T game:	11/22/23 vs Stanford	W, 77-74 (2 OT)
• Cal Era		
Played in a 30T game:	02/09/80 vs Houston	L, 90-84 (3 OT)
• Cal Era		

## LAST TIME AN OPPONENT HIGHS...

SCORING •

Scored 100 Points: 106 at Tennessee (01/15/19) Scored 111 Points: 111 at Kentucky (03/02/24) Scored 50 Points in 1st Half: 53 at Kentucky (03/02/24) Scored 50 Points in 2nd Half: 58 at Kentucky (03/02/24) Scored 60 or More Points in a Half: 63 (2nd half) at Vanderbilt (01/14/23)

## • FIELD GOALS MADE •

Made 40 Field Goals: 40 (40-68) by Texas (01/05/10) Made 45 Field Goals: 45 (45-80) vs. Pittsburgh (12/29/86)

• FIELD GOALS ATTEMPTED •

#### Attempted 70 Field Goals: 75 (25-75) vs NC A&T (12/21/24) Attempted 80 Field Goals: 80 (30-80) by Auburn (02/08/22)

• FIELD GOAL PERCENTAGE •

Shot 60% FG: .611 (15-23) vs. Auburn (02/17/16) Shot 65% FG: .677 (4-65) vs. North Carolina (03/23/08) Shot 69% FG: .698 (37-53) at Auburn (01/14/95)

## • 3-POINTERS MADE •

Made 15 3-pointers: 15 (15-31) vs Illinois (11/28/24) Made 17 3-pointers: 17 (17-37) vs UNI (11/17/21) - TIES RECORD BY OPP (3x)

## • 3-POINTERS ATTEMPTED •

Attempted 30 3-pointers: 31 (15-31) vs Illinois (11/28/24) Attempted 35 3-pointers: 37 (17-7) vs UNI (11/17/21)

## • 3-POINT PERCENTAGE •

Shot 50% 3PT FG (min 15 att): .522 (12-23) at LSU (02/03/24) Shot 60% or Better 3PT FG (min 15 att): .667 (12-18) at Tennessee (03/05/22)

## FREE THROWS •

Made 30 Free Throws: 34 (34-42) at Kentucky (03/02/24) Made 40 Free Throws: 40 (40-50) vs. UMass (11/25/94)

## • FREE THROW ATTEMPTS •

Attempted 35 Free Throws: 39 (25-39) at Texas A&M (02/20/24) Attempted 40 Free Throws: 42 (34-42) at Kentucky (03/02/24) Attempted 50 Free Throws: 50 (39-50) vs. South Carolina (03/11/04)

## • FREE THROW PERCENTAGE •

Shot 85% FT (min. 10 att): .875 (21-24) vs Tennessee (02/14/24) Shot 90% or Better FT (min. 10 att): .909 (20-22) at Missouri (01/31/24) Shot 100% (min. 10 att): 1.000 (14-14) vs Florida (02/16/21)

## REBOUNDING •

Grabbed 45 Rebounds: 47 at Texas A&M (02/20/24) Grabbed 50 Rebounds: 51 at Tennessee (01/04/25) Grabbed 55-Plus Rebounds: 60 vs Auburn (02/08/22) • Grabbed 20 Offensive Rebounds: 24 at Tennessee (01/04/25)

## • ASSISTS •

Had 25 Assists: 25 vs. Louisville (11/17/09) Had 30 Assists: 30 at UAB (01/27/90)

## • STEALS •

Had 15 Steals: 15 at LSU (02/24/10) Had 18 Steals: 18 vs. Alcorn State (12/02/95)

## • BLOCKED SHOTS •

Had 10 Blocks: 10 at Tennessee (01/22/14) Had 13 Blocks: 13 at Mississippi State (01/14/10)

## MOST TURNOVERS •

Had 20 Turnovers: 24 vs Troy (11/13/24) Had 25 Turnovers: 27 vs Bradley (12/17/22) Had 30 Turnovers: 30 vs. Fordham (11/11/22)

Had 30 Jurnovers: 30 vs. Fordham (11/11/22) MOST ON RECORD: 42 vs. Grambling (12/31/00) and Bethune-Cookman (12/02/97)

## • FOULS •

Committed 30-plus Fouls: 32 vs Alabama (02/24/21) RECORD: 36 vs. Centenary (12/04/82)

## LAST TIME AN OPPONENT LOWS

• SCORING •

Held to 30-39 Points: 35 vs UMES (11/26/24) Held to 40-45 Points: 40 vs LSU (01/24/23) Held to 46-49 Points: 49 vs Troy (11/13/24) Held to 50-55 Points: 50 vs Lipscomb (12/05/20) Held to 56-59 Points: 57 vs UCA (12/14/24) Held Below 20 Points in 1st Half: 15 vs UMES (11/26/24) Held Below 20 Points in 2nd Half: 18 vs Savannah State (12/12/13) No Opponent Player Scored in Double-Digits: vs UMES (11/26/24)

## • FIELD GOAL PERCENTAGE •

Held to 21% or Worse FG: .209 (13-62) vs. Jackson State (11/22/02) Held to 20-29% FG: .230 (14-61) vs UMES (11/26/24) Held to 30-35% FG: .333 (18-54) vs UCA (12/14/24)

## • 3-POINTERS •

Did not Make a 3-pointer: 0 (0-10) by Mississippi State (02/07/15) Held to 1 3-PT FG Made: 1 (1-10) vs Texas A&M (03/10/23) Held to 2 3-PT FG Made: 2 (2-17) vs Oakland (12/30/24)

• 3-POINT PERCENTAGE •

Shot 10% or Worse 3PT FG: .100 (1-10) vs Texas A&M (03/10/22) Shot 11-16% 3PT FG: .118 (2-17) vs Oakland (12/30/24) Shot 17-19% 3PT FG: .182 (4-22) vs NCA &T (12/21/24)

## FREE THROWS

Made Fewer than 5 Free Throws: 3 (3-8) vs UMES (11/25/24) Made 5-9 Free Throws: 5 (5-5) vs UTSA (12/07/24)

## • FREE THROW ATTEMPTS •

Attempted Single Digit Free Throws: 5 (5-5) vs UTSA (12/07/24)

## • FREE THROW PERCENTAGE •

Shot Below 40% FT: 38.1 (8-21) vs. Texas State (12/22/18) Shot 40-49% FT: 46.2 (5-13) vs Ole Miss (01/21/23)

## • REBOUNDING •

Had 19 or Fewer Rebounds: 19 vs Auburn (03/09/23) Had 20-25 Rebounds: 22 vs UTSA (12/07/23)

## • ASSISTS •

Held 5 Assists or Fewer: 3 vs UMES (11/26/24)

## • STEALS •

Had No Steals: 0 vs Vanderbilt (01/15/20) Had 1 Steal: 1 vs South Carolina (01/20/24) Had 2 Steals: 2 vs UNCW (12/30/23)

## BLOCKED SHOTS •

Had No Blocked Shots: 0 vs Pacific (11/18/24)

## FEWEST TURNOVERS •

Had 0-2 Turnovers: 2 vs Texas A&M (01/16/24) Had 3-5 Turnovers: 5 vs Ole Miss (01/08/25)

## • FOULS •

Had Single Digit Fouls: 9 vs UMES (11/26/24) Committed 10-14 Fouls: 14 vs UNI (11/17/21)



ιр	scomb 60 • 1-1															
				Total	3-Ptr		Re	boun	ds							
##	Player			FG-FGA	FG-FGA	FT-FTA	Off	Def	Tot	PF	TP	Α	то	Blk	Stl	Min
06	Charlie Williams		f	1-5	1-2	0-0	0	0	0	0	3	2	2	0	0	17
41	Jacob Ognacevic		f	5-12	1-5	5-6	0	6	6	3	16	1	4	0	0	35
02	Will Pruitt		g	4-12	3-6	1-1	1	7	8	2	12	0	2	1	0	32
10	Gyasi Powell		g	5-12	2-6	0-1	0	2	2	1	12	1	1	0	2	32
22	Joe Anderson		g	2-5	2-5	0-0	0	5	5	2	6	3	3	0	3	33
01	Rylan Houck			1-2	0-0	0-0	1	1	2	0	2	0	0	0	0	8
05	Miles White			0-1	0-1	0-0	0	0	0	0	0	0	1	0	0	13
11	Logan Suber			2-3	0-0	1-1	1	0	1	2	5	0	2	0	2	11
35	Grant Asman			2-6	0-2	0-0	1	1	2	2	4	1	3	0	1	19
	Team						1	2	3				1			
	Totals			22-58	9-27	7-9	5	24	29	12	60	8	19	1	8	200
	FG % 1st Half: 10-27 3FG % 1st Half: 4-13	37.0% 30.8%					me: me:	22-58 9-27		7.9% 3.3%						Deadball Rebounds
Arl			21	nd half: 5 nd half: 3	-14 35. 3-4 75.	7% Ga	me: me:	9-27 7-9	3							
	3FG % 1st Half: 4-13 FT % 1st Half: 4-5 ansas 76 • 1-0	30.8%	21	nd half: 5 nd half: 3 Total	-14 35. 8-4 75. 3-Ptr	7% Ga 0% Ga	me: me: Re	9-27 7-9	3 7 ds	3.3% 7.8%	TD		10	Bilk	F	Rebounds 4
##	3FG % 1st Half: 4-13 FT % 1st Half: 4-5 ansas 76 • 1-0 Player	30.8%	21	nd half: 5 nd half: 3 Total FG-FGA	-14 35. 3-4 75. 3-Ptr FG-FGA	7% Ga 0% Ga FT-FTA	me: me: Re Off	9-27 7-9 bound	3 7 ds Tot	3.3% 7.8% PF	ТР	A			Stl	4 Min
## 03	3FG % 1st Half: 4-13 FT % 1st Half: 4-5 ransas <b>76 • 1-0</b> Player Adou Thiero	30.8%	21 21 f	Total FG-FGA 4-6	-14 35. 3-4 75. 3-Ptr FG-FGA 0-1	7% Ga 0% Ga FT-FTA 0-2	me: me: Re Off	9-27 7-9 bound Def 3	3 7 ds Tot 4	3.3% 7.8% PF 3	8	1	0	0	Stl 3	4 Min 19
## 03 44	3FG % 1st Half: 4-13 FT % 1st Half: 4-5 aansas 76 • 1-0 Player Adou Thiero Zvonimir Ivisic	30.8%	2i 2i f f	Total FG-FGA 4-6 5-6	-14 35. 3-4 75. 3-Ptr FG-FGA 0-1 1-2	7% Ga 0% Ga FT-FTA 0-2 1-2	me: me: Off 1	9-27 7-9 bound Def 3 2	3 7 ds Tot 4 3	3.3% 7.8% PF 3 2	8 12	1 0	0 2	0 3	Stl 3 1	Min 19 21
## 03 44 01	3FG % 1st Half: 4-13 FT % 1st Half: 4-5 cansas 76 • 1-0 Player Adou Thiero Zvonimir Ivisic Johnell Davis	30.8%	2i 2i f f g	Total FG-FGA 4-6 5-6 7-12	-14 35. 3-4 75. FG-FGA 0-1 1-2 1-4	7% Ga 0% Ga FT-FTA 0-2 1-2 0-0	me: me: Off 1 1 1	9-27 7-9 bound Def 3 2 5	3 7 ds Tot 4 3 6	3.3% 7.8% PF 3 2 0	8 12 15	1 0 1	0 2 2	0 3 1	Stl 3 1	Min 19 21 36
## 03 44 01 02	3FG % 1st Half:     4-13       FT % 1st Half:     4-5       ansas 76 • 1-0       Player       Adou Thiero       Zvonimir Ivisic       Johnell Davis       Boogie Fland	30.8%	21 21 f f g g	Total FG-FGA 4-6 5-6 7-12 7-18	-14 35. -4 75. 3-Ptr FG-FGA 0-1 1-2 1-4 1-8	FT-FTA 0-2 1-2 0-0 2-2	me: me: Off 1 1 1 0	9-27 7-9 bound Def 3 2 5 3	3 7 ds Tot 4 3 6 3	3.3% 7.8% PF 3 2 0 0	8 12 15 17	1 0 1 3	0 2 2 1	0 3 1 0	5tl 3 1 1 1	Min 19 21 36 36
## 03 44 01 02 21	3FG % 1st Half. 4-13 FT % 1st Half. 4-5 ansas 76 • 1-0 Player Adou Thiero Zvonimir Ivisic Johnell Davis Boogie Fland	30.8%	2i 2i f f g	Total FG-FGA 4-6 5-6 7-12 7-18 3-7	3-Ptr FG-FGA 0-1 1-2 1-4 1-8 0-1	7% Ga 0% Ga FT-FTA 0-2 1-2 0-0 2-2 1-1	me: me: Off 1 1 1 0 0	9-27 7-9 bound Def 3 2 5 3 2	3 7 ds Tot 4 3 6 3 2	9.3.3% 7.8% PF 3 2 0 0 0 2	8 12 15 17 7	1 0 1 3 2	0 2 2 1 3	0 3 1 0 0	5tl 3 1 1 1 1	Min 19 21 36 36 32
## 03 44 01 02 21 04	3FG % 1st Half.     4-13       FT % 1st Half.     4-5       ansas 76 • 1-0       Player       Adou Thiero       Zvonimir Ivisic       Johnell Davis       Boogie Fland       D.J. Wagner       Trevon Brazile	30.8%	21 21 f f g g	Total FG-FGA 4-6 5-6 7-12 7-18 3-7 3-5	-14 35. 3-Ptr FG-FGA 0-1 1-2 1-4 1-8 0-1 0-0	FT-FTA 0-2 1-2 0-0 2-2 1-1 0-0	me: me: Off 1 1 1 0 0 1	9-27 7-9 bound Def 3 2 5 3 2 7	ds Tot 4 3 6 3 2 8	PF 3 2 0 0 2 2 2	8 12 15 17 7 6	1 0 1 3 2 1	0 2 2 1 3 1	0 3 1 0 0 0	Stl 3 1 1 1 1 2	Min 19 21 36 36 32 23
## 03 44 01 02 21 04 09	3FG % 1st Half. 4-13 FT % 1st Half. 4-5 ansas 76 • 1-0 Player Adou Thiero Zvonimir Ivisic Johnell Davis Boogie Fland D.J. Wagner Trevon Brazile Jonas Aldoo	30.8%	21 21 f f g g	Total FG-FGA 4-6 5-6 7-12 7-18 3-7 3-5 1-2	-14 35. 3-Ptr FG-FGA 0-1 1-2 1-4 1-8 0-1 0-0 0-0	7% Ga 0% Ga 0% Ga 0-2 1-2 0-0 2-2 1-1 0-0 0-0 0-0	me: me: Off 1 1 1 0 0 1 1	9-27 7-9 bound Def 3 2 5 3 2 7 2 7 2	3 7 1 4 3 6 3 2 8 3	PF 3 2 0 0 2 2 0 0 2 2 0	8 12 15 17 7 6 2	1 0 1 3 2 1 0	0 2 1 3 1 2	0 3 1 0 0 0 0	5tl 3 1 1 1 1 2 0	Min 19 21 36 36 32 23 7
## 03 44 01 02 21 04 09 11	3FG % List Half. 4-13 FT % 1st Half. 4-5 ansas 76 • 1-0 Player Adou Thiero Zvonimir Ivisic Johnell Davis Boogie Fland D.J. Wagner Trevon Brazile Jonas Aidoo Karter Knox	30.8%	21 21 f f g g	Total FG-FGA 4-6 5-6 7-12 7-18 3-7 3-5 1-2 2-4	-14 35. 3-Ptr FG-FGA 0-1 1-2 1-4 1-8 0-1 0-0 0-0 1-3	7% Ga 0% Ga 0% Ga 0-2 1-2 0-0 2-2 1-1 0-0 2-2 1-1 0-0 0-0 0-0	me: me: Off 1 1 1 0 0 1 1 1	9-27 7-9 bound Def 3 2 5 3 2 7 2 7 2 1	3 7 7 ds Tot 4 3 6 3 2 8 3 2 8 3 2	PF 3 2 0 2 2 0 2 2 0 1	8 12 15 17 7 6 2 5	1 0 1 3 2 1 0 0	0 2 1 3 1 2 0	0 3 1 0 0 0 0 0 0	5tl 3 1 1 1 1 2 0 1	Min 19 21 36 36 32 23 7 11
## 03 44 01 02 21 04 09	3FG % 1st Half. 4-13 FT % 1st Half. 4-5 ansas 76 • 1-0 Player Adou Thiero Zvonimir Ivisic Johnell Davis Boogie Fland D.J. Wagner Trevon Brazile Jonas Aldoo	30.8%	21 21 f f g g	Total FG-FGA 4-6 5-6 7-12 7-18 3-7 3-5 1-2	-14 35. 3-Ptr FG-FGA 0-1 1-2 1-4 1-8 0-1 0-0 0-0	7% Ga 0% Ga 0% Ga 0-2 1-2 0-0 2-2 1-1 0-0 0-0 0-0	me: me: Off 1 1 1 0 0 1 1	9-27 7-9 bound Def 3 2 5 3 2 7 2 7 2	3 7 1 4 3 6 3 2 8 3	PF 3 2 0 0 2 2 0 0 2 2 0	8 12 15 17 7 6 2	1 0 1 3 2 1 0	0 2 1 3 1 2	0 3 1 0 0 0 0	5tl 3 1 1 1 1 2 0	Min 19 21 36 36 32 23 7

Officials: Devyn Page, James Breeding, Joe Lindsay Technical fouls: Lipscomb-None. Arkansas-None.

 FG % 1st Half:
 17-33
 51.5%
 2nd half:
 17-30

 3FG % 1st Half:
 2-11
 18.2%
 2nd half:
 2-8

 FT % 1st Half:
 3-3
 100.0%
 2nd half:
 1-4

Attendance: 19200

Score by periods	1st	2nd	Total
Lipscomb	28	32	60
Arkansas	39	37	76

56.7% 25.0% 25.0%

Game: 34-63 Game: 4-19 Game: 4-7

54.0% 21.1% 57.1%

Score tied - 5 times. Lead changed - 2 times.

Last FG - LIPS 2nd-00:41, ARK 2nd-00:18. Largest lead - LIPS by 5 1st-10:01, ARK by 17 2nd-02:04. LIPS led for 05:25. ARK led for 30:50. Game was tied for 03:45.

	GAME 3	T	49	Troy #18/21 A	RKANSAS	5	27 26		2 9		19 15	65			
	ALL ANTHEN T	V	Nov. 1	3, 2024	<ul> <li>Fayett</li> </ul>	evill	e, Ar	'k. •	Bud	Walt	on /	ren	a	20	5
Tro	oy 49 • 2-1														
			Total	3-Ptr		Re	bound	ds							
**	Player		FG-FGA	FG-FGA	FT-FTA	Off	Def	Tot	PF	ΤР	Α	TO	Blk	Stl	Min
01	Thomas Dowd	f	1-4	1-4	0-0	2	5	7	0	3	1	1	0	2	27
04	Myles Rigsby	f	5-15	0-4	2-3	1	3	4	3	12	0	0	1	1	31
15	Jackson Fields	f	6-8	0-1	1-2	4	2	6	1	13	1	2	1	0	30
02	Marcus Rigsby Jr.	g	3-6	2-5	0-0	0	1	1	4	8	0	7	1	1	22
12	Tayton Conerway	g	1-11	0-3	0-0	1	1	2	5	2	6	4	1	3	28
00	Kerrington Kiel		0-0	0-0	0-0	0	2	2	0	0	0	1	0	0	8
03	Cooper Campbell		0-1	0-1	0-0	0	1	1	0	0	2	2	0	0	14
10	Jerrell Bellamy		4-7	0-0	1-2	1	1	2	2	9	0	0	1	0	10
11	Victor Valdes		0-1	0-1	0-0	0	3	3	1	0	2	6	0	1	17
33	Theo Seng		1-2	0-0	0-0	1	3	4	0	2	0	1	0	0	13
	Team					3	2	5							
	Totals		21-55	3-19	4-7	13	24	37	16	49	12	24	5	8	200
	FG % 1st Half: 11-27 3FG % 1st Half: 3-11 FT % 1st Half: 2-3	27.3% 21	nd half: 0	I-28 35. I-8 0. I-4 50.	0% Gai	me: me: me:	21-55 3-19 4-7	1	8.2% 5.8% 7.1%						Deadball Rebounds 3,3

Arkansas 65 • 2-1

	unsus 05 - 2-1															
				Total	3-Ptr		Re	boun	ds							
##	Player			FG-FGA	FG-FGA	FT-FTA	Off	Def	Tot	PF	ΤР	Α	TO	Blk	Stl	Min
03	Adou Thiero		f	8-15	1-4	2-4	2	5	7	2	19	1	3	1	1	33
04	Trevon Brazile		f	2-4	0-1	0-0	2	3	5	0	4	0	0	2	2	9
01	Johnell Davis		g	3-9	1-4	0-0	1	4	5	3	7	0	1	0	0	32
02	Boogie Fland		g	3-7	2-3	4-8	0	0	0	0	12	7	4	0	3	33
21	D.J. Wagner		g	0-4	0-2	0-0	0	2	2	0	0	5	1	1	4	37
09	Jonas Aidoo			0-0	0-0	0-0	0	0	0	0	0	0	0	0	0	4
11	Karter Knox			0-5	0-2	0-0	2	0	2	2	0	0	1	0	1	15
24	Billy Richmond III			2-4	0-0	0-0	1	2	3	0	4	1	1	2	2	15
44	Zvonimir Ivisic			6-8	6-7	1-2	0	2	2	4	19	0	3	5	3	22
	Team						1	3	4							
	Totals			24-56	10-23	7-14	9	21	30	11	65	14	14	11	16	200
	FG % 1st Half: 10-34	29.4%	21	nd half: 14	-22 63	.6% Ga	me:	24-56	4	2.9%						Deadbal
	3FG % 1st Half: 2-11	18.2%	21	nd half: 8	-12 66.	7% Ga	me:	10-23	4	3.5%					F	Rebound
	FT % 1st Half: 4-5	80.0%	21	nd half: 3	3-9 33.	3% Ga	me:	7-14	5	0.0%						3

Attendance: 19200

core by periods	1st	2nd	Total		In	Off	2nd	Fast	
rov	27	22	49	Points	Paint	T/O	Chance	Break	
rkansas	26	39	65	TROY	34	15	10	8	
			05	AR	22	26	4	15	

Last FG - TROY 2nd-02:16, AR 2nd-01:17. Largest lead - TROY by 6 1st-13:58, AR by 17 2nd-04:05. TROY led for 16:21. AR led for 16:59. Game was tied for 06:40.



Rebounds

Total 3-Ptr

#### Arkansas 67 • 1-1

Deadball Rebounds 2

165

			Total	3-Ptr		. Re	nuode	as							
##	Player		FG-FGA	FG-FGA	FT-FTA	Off	Def	Tot	PF	TP	Α	TO	Blk	Stl	Min
03	Adou Thiero	f	10-15	2-4	2-4	2	4	6	4	24	2	2	2	1	31
44	Zvonimir Ivisic	f	0-3	0-0	2-2	3	2	5	0	2	0	1	1	1	17
01	Johnell Davis	g	2-9	0-5	4-4	2	1	3	3	8	1	1	0	0	22
02	Boogie Fland	g		3-5	4-4	1	4	5	2	17	7	0	0	1	39
21	D.J. Wagner	g		0-3	0-0	0	4	4	3	8	1	3	1	1	38
04	Trevon Brazile	c	2-3	0-1	0-1	1	2	3	3	4	1	1	1	1	22
09	Jonas Aidoo		0-1	0-0	0-0	0	1	1	0	0	0	1	0	0	9
11	Karter Knox		0-3	0-2	0-0	1	3	4	2	0	1	1	0	0	10
24	Billy Richmond III		1-1	0-0	2-2	0	2	2	2	4	0	1	1	0	12
2.4	Team					2	2	4	-		Ŭ	-	-	Ŭ	
	Totals		24-58	5-20	14-17	12	25	37	19	67	13	11	6	5	200
						·				0,1	10		Ũ		
						ime:	24-58		11.4%						Deadball Rebound
			2nd half: 2nd half:			ime: ime:	5-20 14-17		25.0% 32.4%					•	2
Вау	lor 72 • 1-1		Total	3-Ptr		Re	boun	ds							
##	Player		FG-FGA	FG-FGA	FT-FTA	Off	Def	Tot	PF	TP	А	TO	Blk	Stl	Min
15	Norchad Omier	f	7-10	0-1	1-2	3	9	12	4	15	1	0	0	0	29
17	Josh Ojianwuna	f	2-2	0-0	0-0	0	3	3	2	4	0	2	0	1	20
02	Jayden Nunn	g	6-13	4-7	0-0	2	0	2	1	16	0	1	0	3	35
03	Jeremy Roach	g		1-4	2-4	0	1	1	2	13	2	2	0	0	30
07	V.J. Edgecombe	g		1-7	4-6	2	6	8	2	11	5	1	1	1	36
01	Robert Wright	c	3-4	0-0	4-5	0	1	1	3	10	2	2	0	0	17
05	Jason Asemota		0-1	0-0	0-0	0	0	0	0	0	0	0	0	0	2
32	Jalen Celestine		1-6	1-5	0-0	2	3	5	2	3	2	0	0	1	31
52	Team		10	10	00	0	0	0	-	5	-	0	0	-	51
	Totals		27-58	7-24	11-17	9	23	32	16	72	12	8	1	6	200
			'												
						ime: ime:	27-58 7-24		16.6% 29.2%						Deadbal Rebound
			2nd half:				11-17		54.7%						3
Fech Atter Scor Arka	ials: Doug Sirmons, Bryon Jarret nical fouls: Arkansas-Billy Richm ndance: 10207 <b>e by periods</b> Insas	1st 33	aylor-Jerem	Total 67			Point	s	In Paint 28	0 T/ 1	0	2nd Chance 10	e Bre	ast eak	Bench 8
Bayl	or	42	30	72			BAYL	OR	38	1	0	11	1	3	13
Large	G - ARK 2nd-00:24, BAYLOR 2nd-02 st lead - ARK None, BAYLOR by 11 1: ed for 00:00. BAYLOR led for 38:08.	st-07:46.	s tied for 01:4	\$1.							d - 3 tir nged -		s.		
	CAME /	-	70	Pacific			3	1 3	35		72 <b> </b>	0			
4		C	<u>  1 Z</u>		RKANSA	S	44		7		91	<u> </u>			
	AFTA PILINE CO		Nov.	18, 2024	<ul> <li>Fayett</li> </ul>	evill	e, A	rk. •	Bud	Wali	ton /	Aren	ia 🔰	30	3
Pac	ific 72 • 3-3		Total	3-Ptr		Re	boun	ds	1						
##	Player		FG-FGA	FG-FGA	FT-FTA	Off	Def	Tot	PF	TP	Α	TO	Blk	Stl	Min
02	Elias Ralph	f	3-12	1-9	5-6	4	6	10	3	12	3	5	0	2	37
00	Jefferson Koulibaly	g	4-7	4-6	0-0	0	3	3	4	12	2	2	0	2	36
	1	c	7.10	2.5	2.2	0			2	10			0		40

02	Elias Ralph	t	3-12	1-9	5-6	4	6	10	3	12	3	5	0	2	37
00	Jefferson Koulibaly	6	4-7	4-6	0-0	0	3	3	4	12	2	2	0	2	36
01	Lamar Washington	6	7-16	2-5	3-3	0	5	5	2	19	5	7	0	1	40
03	Petar Krivokapic	6	2-8	2-5	0-0	1	4	5	5	6	2	0	0	0	20
22	Elijah Fisher	(	8-10	3-4	4-4	0	0	0	3	23	2	1	0	2	40
07	Seth Jones		0-5	0-5	0-0	2	0	2	1	0	0	1	0	2	15
08	Kris Keinys		0-2	0-1	0-0	1	0	1	2	0	0	0	0	1	9
10	Jazz Gardner		0-0	0-0	0-0	0	0	0	0	0	0	0	0	0	3
	Team					0	2	2				1			
	Totals		24-60	12-35	12-13	8	20	28	20	72	14	17	0	10	200
	FG % 1st Half: 14-29	48.3%	2nd half: 1	0-31 32	.3% Ga	me: 2	24-60	4	10.0%						Deadball
	3FG % 1st Half: 8-18						12-35		34.3%					F	Rebounds
	FT % 1st Half: 1-2	50.0%	2nd half: 1	1-11 100.	.0% Ga	me: 1	12-13	9	92.3%						1,1

Arkansas 91 • 3-1

			Total	3-Ptr		Re	boun	ds							
##	Player		FG-FGA	FG-FGA	FT-FTA	Off	Def	Tot	PF	ΤР	Α	TO	Blk	Stl	Min
03	Adou Thiero	f	8-10	1-2	6-7	1	5	6	3	23	2	1	0	4	29
44	Zvonimir Ivisic	f	5-9	2-5	3-4	0	5	5	2	15	3	7	3	0	27
01	Johnell Davis	g	3-5	2-3	0-0	0	6	6	3	8	1	3	0	0	33
02	Boogie Fland	g	6-10	2-4	6-6	1	2	3	3	20	3	2	0	4	31
21	D.J. Wagner	g	5-9	2-4	2-3	1	3	4	0	14	5	1	0	2	35
11	Karter Knox		0-2	0-2	2-2	0	3	3	3	2	2	0	0	0	22
24	Billy Richmond III		4-7	0-1	1-3	0	3	3	0	9	1	1	0	0	23
	Team					0	0	0							
	Totals		31-52	9-21	20-25	3	27	30	14	91	17	15	3	10	200
	FG % 1st Half: 18-29 3FG % 1st Half: 6-12 FT % 1st Half: 2-2	50.0%	nd half:	3-9 33	3% Ga	me:	31-52 9-21 20-25	4	9.6% 2.9% 0.0%						Deadball Rebounds 2,1

Officials: Marques Pettigrew,Courtney Green,Jeb Hartness Technical fouls: Pacific-None. Arkansas-None. Attendance: 19200

Score by periods	1st	2nd	Total		In	Off	2nd	Fast	
acific	37	35	72	Points UOP	Paint	T/O	Chance	Break	
irkansas	44	47	91	AR	20 40	22	2	10 20	

Last FG - UOP 2nd-00:17, AR 2nd-00:34. Largest lead - UOP None, AR by 22 2nd-00:34. UOP led for 00:00 AR led for 39:02 Game was 58.

Score tied - 0 times Lead changed - 0 times.

algest leau - oor wolle, An by 22 2hu-ou	J. 3 <sup>44</sup> .
JOP led for 00:00. AR led for 39:02. Game	e was tied for 00:5



Litt	tle Rock 67 • 3-3															
				Total	3-Ptr		Re	boun	ds .							
##	Player			FG-FGA	FG-FGA	FT-FTA	Off	Def	Tot	PF	TP	Α	TO	Blk	Stl	Min
05	Mwani Wilkinson		f	5-14	2-8	6-6	3	2	5	5	18	1	2	0	2	37
21	Ante Beljan		f	2-6	0-0	6-10	1	3	4	4	10	2	2	0	1	31
32	Tuongthach Gatkek		f	0-1	0-0	0-0	0	0	0	0	0	0	0	0	0	5
03	Isaiah Lewis		g	5-14	2-5	1-2	1	5	6	4	13	1	6	0	2	29
11	Johnathan Lawson		g	5-14	2-8	3-3	3	9	12	3	15	5	3	1	2	40
00	Christian Hughes			3-5	0-1	0-0	3	2	5	1	6	2	1	0	0	30
10	Caleb Pennyfeather			1-3	0-0	1-2	0	1	1	1	3	2	1	0	0	12
12	Jordan Jefferson			1-2	0-0	0-0	0	1	1	1	2	0	2	0	0	15
13	Kristiyan Popov			0-0	0-0	0-0	0	0	0	0	0	0	0	0	0	1
	Team						2	0	2				2			
	Totals			22-59	6-22	17-23	13	23	36	19	67	13	19	1	7	200
	FG % 1st Half: 8-27 3FG % 1st Half: 1-11	29.6% 9.1%	_					22-59 6-22		7.3% 7.3%						Deadball Rebounds
	FT % 1st Half: 7-8	87.5%	21	nd half: 10	0-15 66.	7% Ga	me:	17-23	7	3.9%						0,1

#### Arkansas 79 • 4-1

			Total	3-Ptr		Re	boun	ds							
##	Player		FG-FGA	FG-FGA	FT-FTA	Off	Def	Tot	PF	ΤР	Α	TO	Blk	Stl	Min
03	Adou Thiero	f	7-9	0-1	9-10	2	6	8	4	23	0	5	2	6	29
44	Zvonimir Ivisic	f	3-5	1-3	3-4	0	3	3	4	10	0	3	2	1	25
01	Johnell Davis	g	1-5	0-3	0-0	1	2	3	2	2	2	2	0	2	31
02	Boogie Fland	g	6-11	3-5	6-7	1	3	4	3	21	7	4	0	3	38
21	D.J. Wagner	g	4-10	3-6	0-0	0	5	5	1	11	1	3	0	3	39
11	Karter Knox		2-11	0-6	2-4	0	4	4	2	6	1	2	0	0	18
24	Billy Richmond III		2-2	0-0	2-2	1	5	6	4	6	1	0	0	0	20
	Team					3	2	5							
	Totals		25-53	7-24	22-27	8	30	38	20	79	12	19	4	15	200
	FG % 1st Half: 18-31 3FG % 1st Half: 4-14 FT % 1st Half: 2-2	28.6% 2	nd half: 3	-10 30.	.0% Ga	me:	25-53 7-24 22-27	2	17.2% 29.2% 31.5%						Deadball Rebounds 1

Officials: Jason Deering, William Covington, Mike Nance Technical fouls: Little Rock-None. Arkansas-None. Attendance: 19200

Score tied - 0 times.

Lead changed - 0 times.

Last FG - LR 0T2-00:45, AR 0T2-00:19.

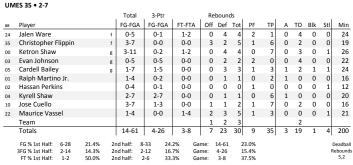
Largest lead - LR None, AR by 22 1st-03:46. LR led for 00:00. AR led for 48:53. Game was tied for 01:07.

	GAME 7			00	RV/RV   [	inois		49	) /	41	9	0	77	7		
	CBS			7U	#19/21 <b>A</b>	RKANSAS		34	4	3	7	7				2
	ecb3			Nov.	28, 202	4 • Kans	as C	ity, I	Mo.	• T-N	lobile	e Ce	nter		20	3
Illir	nois 90 • 6-1															
				Total	3-Ptr		Re	boun	ds							
##	Player			FG-FGA	FG-FGA	FT-FTA	Off	Def	Tot	PF	TP	Α	то	Blk	Stl	Min
03	Ben Humrichous		f	3-4	3-4	0-0	1	1	2	4	9	1	0	0	1	29
13	Tomislav Ivisic		с	7-14	6-9	1-2	0	10	10	5	21	2	2	3	2	30
04	Kylan Boswell		g	6-10	1-4	5-7	1	4	5	2	18	6	3	1	1	31
22	Tre White		g	0-1	0-1	0-0	0	2	2	2	0	0	0	0	0	11
32	Kasparas Jakucionis		g	7-13	2-5	7-8	2	4	6	3	23	4	5	0	0	34
00	Carey Booth			0-0	0-0	0-0	0	0	0	0	0	0	0	0	0	1
02	Dra Gibbs-Lawhorn			2-3	1-2	0-0	0	1	1	0	5	0	0	0	0	13
07	Will Riley			2-9	1-5	0-1	0	0	0	0	5	2	0	0	1	30
15	Jake Davis			1-1	1-1	0-0	0	0	0	3	3	1	0	0	0	6
21	Morez Johnson Jr.			2-2	0-0	2-4	1	3	4	3	6	0	0	0	2	15
	Team						1	3	4				1			
	Totals			30-57	15-31	15-22	6	28	34	22	90	16	11	4	7	200
	FG % 1st Half: 16-29	55.2%	21	nd half: 14	1-28 50	.0% Gar	ne:	30-57	5	2.6%						Deadball
	3FG % 1st Half: 9-16	56.3%	21	nd half: 6	-15 40	.0% Gar	ne:	15-31	4	8.4%					F	Rebounds
	FT % 1st Half: 8-12	66.7%	21	nd half: 7	-10 70	.0% Gar	ne:	15-22	6	8.2%						5
Ark	ansas 77 • 5-2															
				Total	3-Ptr			boun	ds							

##	Player		FG-FGA	FG-FGA	FT-FTA	Off	Def	Tot	PF	TP	Α	TO	Blk	Stl	Min
03	Adou Thiero	f	7-13	0-2	12-21	1	5	6	3	26	1	2	0	1	35
44	Zvonimir Ivisic	f	5-9	3-6	0-0	2	4	6	3	13	0	2	2	2	22
01	Johnell Davis	g	1-3	1-2	0-0	1	1	2	2	3	6	1	0	2	32
02	Boogie Fland	g	2-12	0-3	4-5	0	4	4	4	8	1	2	0	0	25
21	D.J. Wagner	g	4-9	0-1	0-0	0	0	0	2	8	3	2	0	0	30
04	Trevon Brazile		2-2	1-1	0-0	1	1	2	2	5	1	0	0	0	6
09	Jonas Aidoo		1-1	0-0	0-0	1	2	3	0	2	0	0	0	0	11
11	Karter Knox		0-0	0-0	0-0	0	1	1	1	0	0	1	0	0	7
24	Billy Richmond III		6-9	0-2	0-1	2	2	4	3	12	0	1	0	2	32
	Team					2	1	3							
	Totals		28-58	5-17	16-27	10	21	31	20	77	12	11	2	7	200
	FG % 1st Half: 12-27 3FG % 1st Half: 0-7					me: me:	28-58 5-17		8.3% 9.4%						Deadball Rebounds
	FT % 1st Half: 10-15						16-27		9.3%						3,2
Tech	ials: Todd Austin,Verne Hai nical fouls: Illinois-None. Ai ndance: 5707		t Jr.												

Last FG - ILLINI 2nd-01:16, AR 2nd-01:41. Largest lead - ILLINI by 17 1st-01:01, AR None. ILLINI led for 39:18. AR led for 00:00. Game was tied for 00:42.





35

<sup>35</sup> 109

-

Bench 25 39

#### Arkansas 109 • 5-1

die

			Total	3-Ptr		Re	boun	ds							
##	Player		FG-FGA	FG-FGA	FT-FTA	Off	Def	Tot	PF	TP	Α	то	Blk	Stl	Min
03	Adou Thiero	f	4-8	0-2	3-3	1	3	4	1	11	5	1	0	4	26
44	Zvonimir Ivisic	f	5-8	3-6	1-2	1	5	6	2	14	2	0	3	0	27
01	Johnell Davis	g	5-8	4-7	2-2	0	6	6	0	16	4	1	0	2	26
02	Boogie Fland	g	5-7	2-2	4-4	0	5	5	1	16	6	0	0	1	27
21	D.J. Wagner	g	5-11	3-7	0-0	1	5	6	0	13	3	0	0	2	25
04	Trevon Brazile		1-2	0-0	0-0	0	1	1	2	2	1	0	1	0	12
05	Casmir Chavis		1-3	0-0	0-0	0	1	1	0	2	0	1	0	0	6
08	Melo Sanchez		0-1	0-1	0-0	0	0	0	0	0	0	0	0	0	2
11	Karter Knox		8-14	3-8	2-2	1	5	6	2	21	1	0	1	0	24
14	Ayden Kelley		0-2	0-1	0-0	1	0	1	0	0	0	0	0	0	2
24	Billy Richmond III		6-8	0-0	2-4	3	6	9	2	14	1	1	0	0	21
25	Kareem Watkins		0-0	0-0	0-0	0	1	1	0	0	0	0	0	0	2
	Team					1	2	3							
_	Totals		40-72	15-34	14-17	9	40	49	10	109	23	4	5	9	200
	FG % 1st Half: 22-33 3FG % 1st Half: 7-13	53.8%	2nd half: 8	-21 38	.1% Ga	me:	40-72	4	5.6% 4.1%						Deadball tebounds
	FT % 1st Half: 9-11	81.8%	2nd half:	5-6 83	.3% Ga	me:	14-17	5	32.4%						-

Officials: Matt Jarman.Ron Groover.Don Daily Technical fouls: UMES-None. Arkansas-None

Attendance: 19200

core by periods	1st	2nd	Total		In	Off	
UMES	15	20	35	Points	Paint	T/O	
Arkansas	60	49	109	UMES	28	0	
				AR	48	31	

Last FG - UMES OT-01:53, AR OT-02:25. Largest lead - UMES None, AR by 75 OT-03:58.

UMES led for 00:00. AR led for 4	4:44. Game was tied	for 00:16.					
GAME 8 Espin 2	1	10	RV/RV ARKANSAS Miami Dec. 3, 2024 • Mia	<b>32 44</b> 40 33	73	73	J
	<b>*</b> °°° <b>*</b>		Dec. 3, 2024 • Mia	mi, rid. •	watsco center		

Arkansas 76 • 6-2

			Total	3-Ptr		Re	boun	ds							
##	Player		FG-FGA	FG-FGA	FT-FTA	Off	Def	Tot	PF	ΤР	Α	TO	Blk	Stl	Min
03	Adou Thiero	f	3-10	0-2	1-3	1	3	4	0	7	4	1	0	0	37
04	Trevon Brazile	f	3-4	0-0	0-0	1	4	5	2	6	0	1	0	1	19
01	Johnell Davis	g	4-7	3-6	1-2	1	4	5	4	12	1	1	0	2	27
02	Boogie Fland	g	6-13	4-9	2-2	0	4	4	3	18	6	2	0	0	33
21	D.J. Wagner	g	6-12	1-2	1-2	0	2	2	0	14	5	1	0	2	36
09	Jonas Aidoo		2-5	0-0	0-0	0	2	2	0	4	0	0	0	1	12
11	Karter Knox		1-3	0-0	0-0	1	0	1	1	2	0	1	0	0	8
24	Billy Richmond III		1-3	0-0	0-0	1	1	2	2	2	0	1	0	1	14
44	Zvonimir Ivisic		4-5	3-4	0-0	1	1	2	2	11	1	2	2	0	14
	Team					3	3	6				1			
	Totals		30-62	11-23	5-9	9	24	33	14	76	17	11	2	7	200
	FG % 1st Half: 13-31 3FG % 1st Half: 3-9 FT % 1st Half: 3-4	33.3% 2	nd half: 8	-14 57	.1% Ga		30-62 11-23 5-9	4	18.4% 17.8% 15.6%						Deadball Rebounds 1

#### Miami (FL) 73 • 3-5

			Total	3-Ptr		Re	bound	ds .							
##	Player		FG-FGA	FG-FGA	FT-FTA	Off	Def	Tot	PF	TP	Α	TO	Blk	Stl	Min
02	Brandon Johnson	f	2-7	1-5	0-1	1	2	3	1	5	4	1	1	0	34
01	Lynn Kidd	с	4-7	0-0	0-0	1	1	2	2	8	2	2	1	0	26
11	A.J. Staton-McCray	g	1-5	0-3	0-0	0	1	1	1	2	1	1	0	2	14
23	Austin Swartz	g	2-7	1-6	2-2	0	3	3	2	7	0	0	0	0	21
24	Nijel Pack	g	9-16	3-7	1-2	3	3	6	1	22	6	2	0	0	33
00	Matthew Cleveland		7-9	0-0	1-1	2	8	10	2	15	0	2	1	1	25
03	Jalil Bethea		0-1	0-1	0-0	0	2	2	1	0	1	0	0	0	9
05	Jalen Blackmon		4-7	4-7	0-0	1	2	3	2	12	0	3	0	0	20
10	Paul Djobet		0-1	0-0	2-2	0	1	1	0	2	0	0	1	0	18
	Team					0	2	2							
	Totals		29-60	9-29	6-8	8	25	33	12	73	14	11	4	3	200
	FG % 1st Half: 15-30 3FG % 1st Half: 4-13 FT % 1st Half: 6-7	30.8%	nd half: 5	-16 31	3% Ga	me: me: me:	29-60 9-29 6-8	3	8.3% 1.0% 5.0%						Deadball tebounds 1,1

Officials: Eric Lewis, Clarence Armstrong, Ron Groover Technical fouls: Arkansas-None. Miami (FL)-None.

Attendance: 6389

	In	In Off	In Off 2nd	In Off 2nd Fast
Points				
AR UM				
	Scc	Score tied -	Score tied - 2 times.	Score tied - 2 times.
			Lead changed - 1 time.	

Largest lead - AR by 3 2nd-01:47, UM by 11 1st-07:33. AR led for 01:47. UM led for 36:15. Game was tied for 01:58.



			Total	3-Ptr		Re	boun	ds							
##	Player		FG-FGA	FG-FGA	FT-FTA	Off	Def	Tot	PF	ΤР	А	TO	Blk	Stl	Min
05	Raekwon Horton	f	2-4	0-1	2-2	2	3	5	1	6	2	1	0	1	33
06	Mo Njie	c	1-3	0-1	0-0	1	2	3	2	2	0	0	4	0	9
01	Primo Spears	g	8-19	3-6	0-0	0	0	0	3	19	2	3	0	1	37
03	Tai'Reon Joseph	g	2-6	0-2	0-0	0	2	2	1	4	0	1	0	3	21
04	Marcus Millender	g	6-14	3-9	3-3	1	1	2	0	18	2	1	0	1	36
02	Jaquan Scott		2-7	0-2	0-0	0	1	1	4	4	0	1	0	1	17
12	Damari Monsanto		1-2	1-2	0-0	0	4	4	2	3	1	0	0	0	19
15	Jonnivius Smith		2-3	0-0	0-0	0	4	4	4	4	0	1	0	1	22
88	Skylar Wicks		0-1	0-1	0-0	0	1	1	0	0	0	0	0	0	6
	Team					0	0	0				1			
	Totals		24-59	7-24	5-5	4	18	22	17	60	7	9	4	8	200
	FG % 1st Half: 13-31						24-59		0.7%						Deadball
	3FG % 1st Half: 4-12			-12 25			7-24		9.2%					F	ebounds 0.1
	FT % 1st Half: 2-2	100.0% 2	nd half: 3	8-3 100.	.U% Ga	me:	5-5	10	0.0%						0,1

#### Arkansas 75 • 7-2

UTSA 60 • 3-5

Ark	ansas 75 • 7-2														
			Total	3-Ptr		Re	boun	ds .							
##	Player		FG-FGA	FG-FGA	FT-FTA	Off	Def	Tot	PF	ΤР	Α	TO	Blk	Stl	Min
03	Adou Thiero	f	8-10	0-1	10-13	3	7	10	1	26	3	2	1	0	30
09	Jonas Aidoo	f	3-9	0-0	2-2	2	5	7	0	8	2	0	2	1	27
01	Johnell Davis	g	5-7	3-5	0-0	0	1	1	1	13	3	4	1	0	34
02	Boogie Fland	g	3-11	0-3	0-1	1	5	6	1	6	7	4	0	1	31
21	D.J. Wagner	g	3-7	1-3	0-0	1	5	6	2	7	0	3	0	1	33
04	Trevon Brazile		3-4	0-0	0-0	0	4	4	1	6	0	0	1	1	15
11	Karter Knox		2-4	1-3	2-3	0	2	2	0	7	0	1	0	1	19
24	Billy Richmond III		1-1	0-0	0-0	0	0	0	1	2	0	0	0	0	11
	Team					2	0	2				1			
	Totals		28-53	5-15	14-19	9	29	38	7	75	15	15	5	5	200
	FG % 1st Half: 10-26 3FG % 1st Half: 3-9 FT % 1st Half: 4-8	33.3%	2nd half:	2-6 33	.3% Ga	me:	28-53 5-15 14-19	3	2.8% 3.3% 3.7%						Deadball Rebounds 1,2

Officials: Bharat Ramnanan, Steven Anderson, Doug Shows Technical fouls: UTSA-None. Arkansas-None. Attendance: 19200

core by periods	1st	2nd	Total		In	Off	2nd	Fast	
UTSA	32	28	60	Points UTSA	Paint	T/O	Chance	Break	
Arkansas	27	48	75	AR	22 40	12	13	13	

Score tied - 6 times. Lead changed - 4 times.

Last FG - UTSA 2nd-02:25, AR 2nd-01:17. Largest lead - UTSA by 8 1st-00:25, AR by 16 2nd-04:59. UTSA led for 05:43. AR led for 25:20. Game was tied for 08:57.

	CAME 11	<b>2</b>		UCA			28	2	9	5	7 F			à.,	
	GAME II	Alternation.	57				20	_		J	1	87	/	-	
4	die earn in		JI	RV/RV AF	RANSAS		46	3	6	8	2	U/			
	ALL ALLAN T		Dec. 14,	2024 • N	orth Litt	e Ro	ck, A	rk. •	Simn	ions l	Bank	Are	na	20	3
Cen	itral Arkansas 57 • 2	-8													
			Total	3-Ptr		Re	bound	ls							
##	Player		FG-FGA	FG-FGA	FT-FTA	Off	Def	Tot	PF	ΤР	Α	то	Blk	Stl	Min
00	Ubong Abasi Etim	f	0-0	0-0	0-0	0	1	1	0	0	0	0	0	1	16
03	Brayden Fagbemi	g	3-11	2-5	1-2	2	0	2	0	9	2	2	0	3	34
13	Ben Fox	g	2-7	2-6	6-8	0	2	2	2	12	0	0	0	0	30
25	Elias Cato	g	4-11	0-5	7-8	0	2	2	3	15	0	1	1	0	33
32	Layne Taylor	g	5-13	3-8	0-0	0	3	3	1	13	3	2	0	0	36
04	Nehemiah Turner		0-1	0-0	0-0	0	1	1	1	0	1	1	0	0	8
10	Owen Derhmann		0-0	0-0	0-0	0	0	0	0	0	0	0	0	0	1
15	Michael Evbagharu	I	2-6	0-1	0-0	1	4	5	1	4	2	0	0	0	18
17	Ethan Thomas		0-0	0-0	0-0	0	0	0	0	0	0	0	0	0	1
23	Diogo Seixas		0-0	0-0	0-0	0	1	1	0	0	0	1	0	0	6
24	Cole McCormick		2-5	0-3	0-0	0	1	1	1	4	0	1	0	2	17
	Team					3	1	4				1			
	Totals		18-54	7-28	14-18	6	16	22	9	57	8	9	1	6	200
	FG % 1st Half: 9-27 3FG % 1st Half: 3-15 FT % 1st Half: 7-8	20.0% 2	nd half: 4	-27 33. -13 30. -10 70.	8% Gai	me:	18-54 7-28 14-18	2	3.3% 5.0% 7.8%						Deadball ebound: 1

Arkansas 82 • 9-2

					Total	3-Ptr		Re	boun	ds							
*#	Player				FG-FGA	FG-FGA	FT-FTA	Off	Def	Tot	PF	TP	Α	то	Blk	Stl	Min
04	Trevon Brazil	le		f	4-6	0-1	3-4	3	4	7	3	11	1	3	5	0	21
09	Jonas Aidoo			f	6-6	0-0	1-2	0	4	4	1	13	0	0	2	0	25
01	Johnell Davis			g	4-7	3-6	0-0	0	1	1	1	11	1	1	0	0	30
02	Boogie Fland			g	7-11	2-4	0-0	0	5	5	2	16	9	1	0	5	34
21	D.J. Wagner			g	5-9	3-4	0-0	0	1	1	2	13	6	3	0	0	30
00	Jaden Karule	twa			0-0	0-0	0-0	0	0	0	0	0	0	0	0	0	1
08	Melo Sanche	z			0-0	0-0	0-0	0	0	0	0	0	0	0	0	0	1
11	Karter Knox				5-8	1-2	3-3	1	3	4	1	14	3	2	0	0	22
24	Billy Richmor	nd III			2-4	0-0	0-0	3	2	5	3	4	1	1	0	0	19
25	Kareem Wat	kins			0-0	0-0	0-0	0	0	0	0	0	0	0	0	0	2
14	Zvonimir Ivis	ic			0-4	0-3	0-0	0	6	6	0	0	2	1	2	0	15
	Team							0	3	3							
	Totals				33-55	9-20	7-9	7	29	36	13	82	23	12	9	5	200
	FG % 1st Half:	19-28	67.9%	21	nd half: 14	4-27 51	.9% Ga	me:	33-55	e	0.0%						Deadball
	3FG % 1st Half:	5-11	45.5%	21	nd half:	4-9 44	.4% Ga	me:	9-20	4	5.0%					F	Rebound
	FT % 1st Half:	3-3	100.0%	21	nd half: 4	4-6 66	.7% Ga	me:	7-9	7	7.8%						1,4

by periods	1st	2nd	Total		In	Off	2nd	Fast	
tral Arkansas	28	29	57	Points	Paint	T/O	Chance	Break	
ansas	46	36	82	UCA AR	18 44	9 11	8 11	21	

Last FG - UCA 2nd-00:29, AR 2nd-04:44. Largest lead - UCA None, AR by 31 2nd-10:34. UCA led for 00:00. AR led for 39:38. Game was tied for 00:22.



			Total	3-Ptr		Re	boun	ds							
##	Player		FG-FGA	FG-FGA	FT-FTA	Off	Def	Tot	PF	TP	А	TO	Blk	Stl	Min
01	Danny Wolf	f	6-11	0-2	2-3	2	7	9	3	14	9	3	0	0	33
50	Vladislav Goldin	с	7-9	0-0	3-5	1	8	9	2	17	1	1	2	0	28
03	Tre Donaldson	g	3-7	1-3	2-4	0	2	2	3	9	3	4	0	3	32
04	Nimari Burnett	g	4-8	1-3	1-2	2	1	3	4	10	0	3	0	0	25
11	Roddy Gayle Jr.	g	6-13	0-2	1-2	0	3	3	2	13	2	3	0	2	29
10	Justin Pippen		1-1	1-1	0-0	0	0	0	1	3	0	0	0	0	3
15	Rubin Jones		1-3	0-1	0-0	0	1	1	0	2	3	1	0	2	19
24	Sam Walters		2-2	2-2	0-0	0	0	0	1	6	0	0	0	0	14
42	Will Tschetter		4-5	3-4	2-2	0	0	0	3	13	0	2	0	0	17
	Team					3	2	5							
	Totals		34-59	8-18	11-18	8	24	32	19	87	18	17	2	7	200
	FG % 1st Half: 19-31 3FG % 1st Half: 7-12 FT % 1st Half: 4-5	58.3% 2	nd half: 1	-28 53. 1-6 16. -13 53.	7% Ga	me:	34-59 8-18 11-18	4	57.6% 14.4% 51.1%						Deadball lebounds 2
	11/0 13c11dll. 4*3	00.070 2	nu null. /	-13 33.	070 00	inc.	11-10		/1.1/0						

## Arkansas 89 • 8-2

			Total	3-Ptr		Re	boun	ds							
##	Player		FG-FGA	FG-FGA	FT-FTA	Off	Def	Tot	PF	TP	А	TO	Blk	Stl	Min
03	Adou Thiero		6-9	1-2	0-0	2	2	4	1	13	0	2	0	1	22
09	Jonas Aidoo		3-6	0-0	5-8	3	4	7	3	11	0	2	2	2	26
01	Johnell Davis		2-8	1-4	1-1	0	4	4	3	6	1	2	0	0	31
02	Boogie Fland		6-18	2-7	6-6	0	1	1	0	20	7	2	0	2	37
21	D.J. Wagner		7-12	2-3	0-0	2	1	3	3	16	5	2	0	0	35
04	Trevon Brazile		6-8	1-3	2-6	1	5	6	4	15	1	1	1	3	26
11	Karter Knox		2-2	1-1	0-1	0	3	3	1	5	0	0	0	0	13
24	Billy Richmond III		0-0	0-0	0-0	0	0	0	0	0	0	0	0	0	1
44	Zvonimir Ivisic		1-3	1-3	0-0	0	1	1	2	3	2	2	0	0	9
	Team					4	1	5				1			
	Totals		33-66	9-23	14-22	12	22	34	17	89	16	14	3	8	200
	FG % 1st Half: 17-33 3FG % 1st Half: 4-11 FT % 1st Half: 7-8	36.4%	2nd half: 5	-12 41	.7% Ga	me:	33-66 9-23 14-22	3	0.0% 9.1% 3.6%						Deadball tebounds 5

Officials: Owen Shortt, Paul Szelc, Keith Kimble Technical fouls: Michigan-Will Tschetter. Arkansas-D.J. Wagner. Attendance: 14846

Score by periods	1st	2nd	Total
Michigan	49	38	87
Arkansas	45	44	89

Last FG - MICH 2nd-01:28, AR 2nd-03:01. Largest lead - MICH by 15 1st-08:58, AR by 18 2nd-10:15. MICH led for 15:18. AR led for 21:22. Game was tied for 03:20.

GAME 12	睿	00	North Carolina A&T RV/RV ARKANSAS 1, 2024 • Fayetteville	31 <mark>54</mark> , Ark	36 41 • Bi	67 <mark>95</mark> Id Walton	<b>95</b> Arena	
N.C. A&T 67 • 3-10								

					Re	boun	ds								
**	Player		FG-FGA	FG-FGA	FT-FTA	Off	Def	Tot	PF	TP	А	то	Blk	Stl	Min
16	Nikolaos Chitikoudis	f	2-2	0-0	1-2	3	3	6	1	5	0	1	0	1	12
01	Ryan Forrest	g	8-28	1-5	2-6	3	5	8	2	19	3	1	0	1	35
03	Camian Shell	g	2-4	0-0	0-1	4	1	5	2	4	1	0	0	1	36
05	Jahnathan Lamothe	g	2-11	0-4	0-0	1	5	6	3	4	0	2	0	0	34
07	Landon Glasper	g	7-21	2-11	0-0	0	1	1	0	16	3	2	0	1	34
11	Jordan Martin		0-1	0-0	0-0	0	0	0	0	0	0	0	0	0	2
13	Jason Murphy		3-3	0-0	0-0	3	1	4	1	6	0	1	0	0	11
15	Jalal McKie		2-3	1-2	4-6	0	1	1	0	9	0	0	0	0	16
20	Chanler Montgomery		0-0	0-0	0-0	0	0	0	0	0	0	0	0	0	1
31	Efstratios Kalliontz		1-2	0-0	0-0	2	1	3	4	2	0	1	1	1	18
33	Julius Reese		0-0	0-0	2-2	0	1	1	0	2	0	0	0	0	1
	Team					1	5	6							
	Totals		27-75	4-22	9-17	17	24	41	13	67	7	8	1	5	200
	FG % 1st Half: 11-31 35.5%						27-75		6.0%						Deadball
	3FG % 1st Half: 3-11 27.3%					me:	4-22		8.2%					F	Rebounds 6.1
	FT % 1st Half: 6-13 46.2%	21	nd half: 3	8-4 75.	.0% Ga	me:	9-17	5	2.9%						0,1

Arkansas 95 • 10-2

			Total 3-Ptr				boun	ds							
**	Player		FG-FGA	FG-FGA	FT-FTA	Off	Def	Tot	PF	TP	Α	то	Blk	Stl	Min
03	Adou Thiero	f	5-8	1-1	3-4	2	2	4	2	14	0	0	1	0	19
09	Jonas Aidoo	f	7-13	0-1	3-3	5	6	11	0	17	2	1	3	1	22
11	Karter Knox	f	3-9	1-5	4-4	0	4	4	2	11	2	0	1	0	23
02	Boogie Fland	g	5-10	1-6	1-1	0	3	3	1	12	11	2	0	1	36
21	D.J. Wagner	g	3-8	2-5	2-2	0	4	4	1	10	3	1	0	0	36
00	Jaden Karuletwa		0-1	0-0	0-0	0	0	0	1	0	0	0	0	0	2
04	Trevon Brazile		5-6	1-2	0-0	3	6	9	2	11	3	1	3	0	27
14	Ayden Kelley		1-1	0-0	0-0	0	0	0	0	2	0	0	0	0	2
24	Billy Richmond III		4-6	0-0	2-5	1	4	5	3	10	3	1	1	2	19
25	Kareem Watkins		0-0	0-0	0-0	0	0	0	0	0	1	0	0	0	1
44	Zvonimir Ivisic		4-12	0-4	0-0	2	1	3	4	8	1	0	0	0	13
	Team					1	3	4							
	Totals		37-74	6-24	15-19	14	33	47	16	95	26	6	9	4	200
	FG % 1st Half: 21-40	52.5% 2	nd half: 10	5-34 47.	1% Ga	me:	37-74	5	60.0%						Deadball
	3FG % 1st Half: 3-12	25.0% 2	nd half: 3	-12 25	.0% Ga	me:	6-24	2	5.0%					F	lebounds
	FT % 1st Half: 9-10	90.0% 2	nd half: (	5-9 66.	.7% Ga	me:	15-19	7	8.9%						2
Offic	ials: Chris Ford, Mike Nance	,Joe Lindsay													

Technical fouls: N.C. A&T-None. Arkansas-None. Attendance: 19200

by periods	1st	2nd	Total		In	Off	2nd	Fast	
. A&T	31	36	67	Points	Paint	T/O	Chance	Break	
ansas	54	41	95	NCA&T AR	40 52	6 12	12 14	18 11	

Last FG - NCA&T 2nd-00:37, AR 2nd-00:53. Largest lead - NCA&T None, AR by 37 2nd-09:14. NCA&T led for 00:00. AR led for 39:48. Game was tied for 00:12.



Off2ndFastT/OChanceBreak1794211210

Score tied - 2 times. Lead changed - 4 times.

Bench 24 23

In Paint 46 42

Points MICH AR



#### Oakland 62 • 4-10 Total 3-Ptr Rebounds Player DQ Cole FG-FGA FG-FGA FT-FTA Off Def Tot PF TP A TO Blk Stl Min ## 34 10 4-7 1-4 0-0 2 1 3 1 9 2 2 1 2 1 0 0 12 Tuburu Naivalurua 9-15 0-0 0-0 2 7 9 2 18 0 37 32 23 Allen David Mukeba 7-13 0-0 3-6 1 5 6 0 4 17 2 2 5 0 1 2 0 06 Malcolm Christie 1-10 1-8 3-4 0 0 1 6 0 30 g 1-5 0-1 07 Isaiah Jones 0-3 4-6 2 3 5 3 6 0 0 1 1 0 0 0 20 Nassim Mashhour 0-0 0 0 0 0 0 00 0-0 0 5 Jaylen Jones Jeremiah Bembry 1-4 1-3 2-2 0-0 01 0-0 0 0 0 0 3 0 1 1 0 2 0 18 4 0-0 0 0 0 0 02 3 9 11 Jayson Woodrich 0-1 0-1 0-0 0 0 0 1 0 0 0 0 0 13 Warren Marshall IV 0-0 0-0 0-0 0-0 0-0 0-0 0 0 0 0 0 0 0 0 0 0 0 0 0 0 1 Deng Majak 0 5 22 1 1 0 1 6 25 Cooper Craggs 0-1 0-1 0-0 0 0 0 0 0 0 1 0 Team 24-60 2-17 12-18 17 28 13 62 9 13 3 6 200 Totals 11 FG % 1st Half: 16-29 3FG % 1st Half: 1-5 FT % 1st Half: 6-8 55.2% 20.0% 75.0% 2nd half: 8-31 2nd half: 1-12 2nd half: 6-10 25.8% 8.3% 60.0% Game: 24-60 Game: 2-17 Game: 12-18 Deadball Rebounds 3,1 40.0% 40.0% 11.8% 66.7%

23

39

42 50

92

di s

62

92

Score tied - 7 times. Lead changed - 7 times.

0 4

5 200 Deadball Rebounds 4

Score tied - 3 times. Lead changed - 1 time.

#### Arkansas 92 • 11-2

AII	11343 52 • 11-2														
			Total	3-Ptr		Re	boun	ds .							
88	Player		FG-FGA	FG-FGA	FT-FTA	Off	Def	Tot	PF	TP	Α	то	Blk	Stl	Min
03	Adou Thiero	f	7-11	0-1	6-6	1	5	6	3	20	6	3	2	3	30
09	Jonas Aidoo	f	3-4	0-0	0-0	0	2	2	1	6	0	1	1	1	16
11	Karter Knox	f	6-8	3-5	2-2	0	3	3	1	17	2	1	0	1	28
02	Boogie Fland	g	9-16	5-8	1-2	0	2	2	0	24	6	0	0	0	36
21	D.J. Wagner	g	3-7	2-5	0-0	1	4	5	2	8	2	2	0	2	35
04	Trevon Brazile		4-7	0-2	1-2	2	6	8	3	9	1	3	6	0	25
24	Billy Richmond III		3-4	0-0	2-2	1	3	4	3	8	4	2	0	1	23
44	Zvonimir Ivisic		0-1	0-1	0-0	0	2	2	2	0	0	1	1	0	7
	Team					1	0	1							
	Totals		35-58	10-22	12-14	6	27	33	15	92	21	13	10	8	200
	FG % 1st Half: 16-28	57.1% 2	nd half: 19	9-30 63	.3% Ga	me:	35-58	e	0.3%						Deadball
	3FG % 1st Half: 3-9	33.3% 2	nd half: 7	-13 53	.8% Ga	me:	10-22	4	15.5%					1	Rebound
	FT % 1st Half: 7-8	87.5% 2	nd half:	5-6 83	.3% Ga	me:	12-14	8	35.7%						1,1

Officials: Josue Nieves, Vladimir Toyard-Tadal, Chuck Jones Technical fouls: Oakland-None. Arkansas-None.

Attendance: 19200

core by periods	1st	2nd	Total
Oakland	39	23	62
Arkansas	42	50	92

Last FG - OAK 2nd-02:55, AR 2nd-00:26. Largest lead - OAK by 2 1st-19:08, AR by 30 2nd-00:26. OAK led for 01:45. AR led for 32:31. Game was tied for 05:44.

_	GAME 15	Ole	73	#23/22 () RV/RV AF	)le Miss R <mark>KANSAS</mark>		33 33		0 3	7 6	3 6	66	j		
-	:36116	Miss	Jan. 8		• Fayette		_		-		-	ren			*
Ole	Miss 73 • 13-2,2-0	SEC													
			Total	3-Ptr		Re	boun	ds							
##	Player		FG-FGA	FG-FGA	FT-FTA	Off	Def	Tot	PF	ΤР	Α	то	Blk	Stl	Min
00	Malik Dia	f	7-12	2-4	5-9	1	7	8	4	21	1	0	1	0	28
03	Sean Pedulla	g	4-8	3-4	5-7	1	0	1	4	16	3	0	0	1	35
07	Davon Barnes	g	2-3	1-1	0-0	0	0	0	1	5	0	1	0	0	19
11	Matthew Murrell	g	3-7	2-5	1-2	0	4	4	2	9	0	0	0	1	28
14	Dre Davis	g	2-4	0-2	6-8	2	5	7	3	10	1	1	0	1	19
04	Jaemyn Brakefield		1-4	0-1	1-2	2	4	6	5	3	2	0	0	0	22
05	Jaylen Murray		2-9	0-4	0-0	0	6	6	2	4	6	2	0	2	34
08	Eduardo Klafke		2-3	1-2	0-0	0	2	2	0	5	0	0	0	0	11

10	John Bol			0-0	)	0-0	0-0	0	0	0	0	0	0	0	1
	Team							0	2	2				1	
	Totals			23-5	60	9-23	18-28	6	30	36	21	73	13	5	2
	FG % 1st Half:	11-27	40.7%	2nd half:	12	2-23 52	2% G	ame:	23-50	4	46.0%				
	3FG % 1st Half:	4-12	33.3%	2nd half:	5	-11 45.	5% G	ame:	9-23	3	39.1%				
	FT % 1st Half:	7-11	63.6%	2nd half:	11	-17 64.	7% G	ame:	18-28	6	54.3%				

#### Arkansas 66 • 11-4,0-2 SEC

Last FG - OM 2nd-01:10, AR 2nd-00:21. Largest lead - OM by 11 2nd-08:31, AR by 9 1st-16:19. OM led for 19:09. AR led for 18:06. Game was tied for 02:45.

			Total	3-Ptr		Re	boun	ds							
##	Player		FG-FGA	FG-FGA	FT-FTA	Off	Def	Tot	PF	TP	Α	то	Blk	Stl	Min
03	Adou Thiero	f	7-12	0-0	3-5	4	5	9	3	17	2	1	1	2	28
09	Jonas Aidoo	f	0-0	0-0	2-3	1	4	5	2	2	0	2	1	0	17
11	Karter Knox	f	1-2	1-2	1-2	0	1	1	2	4	1	1	1	0	18
02	Boogie Fland	g	5-20	1-8	3-5	1	5	6	1	14	5	0	0	0	36
21	D.J. Wagner	g	4-13	0-5	3-3	0	2	2	2	11	0	1	0	0	39
01	Johnell Davis		4-9	3-7	4-4	0	3	3	4	15	1	0	0	0	30
04	Trevon Brazile		1-1	0-0	1-2	2	5	7	1	3	2	0	1	0	21
24	Billy Richmond III		0-0	0-0	0-0	0	0	0	2	0	1	1	0	0	7
44	Zvonimir Ivisic		0-2	0-1	0-0	0	1	1	1	0	0	0	0	0	4
	Team					0	1	1							
	Totals		22-59	5-23	17-24	8	27	35	18	66	12	6	4	2	200
	FG % 1st Half: 13-30 4	13.3%	2nd half:	9-29 31	.0% Ga	me:	22-59	3	37.3%						Deadball
						me:	5-23		21.7%					1	Rebounds
	FT % 1st Half: 3-7 4	12.9%	2nd half: 3	14-17 82	.4% Ga	me:	17-24	7	70.8%						6
Tech	ials: Brian Dorsey,Steven Ande nical fouls: Ole Miss-None. Ark ndance: 19200														
Scor	e by periods	1st		Total					In	0		2nd		ist	
Ole	Miss	33	40	73			Point OM	S	Paint 26	T/		Chance 7	e Bre	eak R	Bench 12
Arka	ansas	33	33	66			AR		28	ŝ		11	4	-	12



#### Arkansas 52 • 11-3,0-1 SEC

			Total	3-Ptr	ds										
##	Player		FG-FGA	FG-FGA	FT-FTA	Off	Def	Tot	PF	TP	А	TO	Blk	Stl	Min
03	Adou Thiero		f 3-7	0-2	0-4	0	5	5	4	6	3	2	2	2	25
09	Jonas Aidoo		f 2-3	0-1	0-2	0	5	5	2	4	0	1	3	2	29
11	Karter Knox		f 2-4	2-4	0-0	0	0	0	2	6	0	2	1	0	17
02	Boogie Fland		g 5-15	2-9	0-0	3	0	3	2	12	3	1	0	3	35
21	D.J. Wagner		g 6-12	1-5	4-5	0	2	2	2	17	3	4	0	0	36
01	Johnell Davis		0-4	0-4	0-0	1	1	2	1	0	0	1	0	0	25
04	Trevon Brazile		0-2	0-2	2-2	0	2	2	4	2	0	1	1	0	13
24	Billy Richmond III		1-4	0-0	0-0	1	1	2	1	2	0	1	0	1	10
44	Zvonimir Ivisic		1-2	1-2	0-0	1	2	3	1	3	0	2	3	0	10
	Team					3	2	5							
	Totals		20-53	6-29	6-13	9	20	29	19	52	9	15	10	8	200
	FG % 1st Half: 10-24	41.7%	2nd half: 1	0-29 34	.5% Ga	me:	20-53	з	7.7%						Deadball
	3FG % 1st Half: 4-12	33.3%	2nd half: 2	2-17 11	.8% Ga	me:	6-29	2	0.7%					F	lebounds
	FT % 1st Half: 3-8	37.5%	2nd half:	3-5 60	.0% Ga	me:	6-13	4	6.2%						4
Ter	Tennessee 76 • 14-0,1-0 SEC														
			Total	3-Ptr		Re	boun	ds							

			Total	. Re	boun	ds .									
##	Player		FG-FGA	FG-FGA	FT-FTA	Off	Def	Tot	PF	TP	Α	то	Blk	Stl	Min
07	Igor Milicic Jr.	f	4-11	2-5	3-5	6	12	18	3	13	5	4	1	1	36
34	Felix Okpara	c	4-8	0-0	2-2	3	1	4	3	10	0	0	0	0	23
02	Chaz Lanier	g	10-20	5-9	4-4	0	2	2	2	29	0	1	0	0	36
05	Zakai Zeigler	g	4-11	2-5	2-2	2	3	5	1	12	7	2	0	3	37
15	Jahmai Mashack	g	1-4	0-0	1-2	0	3	3	3	3	3	0	0	3	22
03	Bishop Boswell		0-0	0-0	0-0	0	0	0	0	0	0	1	0	0	1
08	Darlinstone Dubar		0-3	0-1	0-0	1	1	2	0	0	1	1	0	0	9
11	Jordan Gainey		3-10	1-6	0-0	3	2	5	1	7	2	3	0	3	25
12	Cade Phillips		1-2	0-0	0-0	4	2	6	3	2	0	0	0	0	11
	Team					5	1	6				1			
	Totals		27-69	10-26	12-15	24	27	51	16	76	18	13	1	10	200
	FG % 1st Half: 15-37						27-69		9.1%						Deadball
	3FG % 1st Half: 5-14						10-26		8.5%					F	Rebounds
	FT % 1st Half: 7-8	87.5% 2	nd half: 5	5-7 71.	4% Ga	me:	12-15	8	80.0%						1

Officials: Wil Howard, Courtney Green, Don Daily Technical fouls: Arkansas-None. Tennessee-None.

Attendance: 21678

Score by periods 1st 2nd Total

Arkansas 27 25 **52** 42 34 **76** Tennessee

Score tied - 3 times. Lead changed - 4 times.

Break 8 3 Chance 10 16

Bench 7

Off T/O 6 13 2nd Fast

Paint 22 26

Points AR UT

Last FG - AR 2nd-00:33, UT 2nd-00:57. Largest lead - AR by 3 1st-16:13, UT by 27 2nd-00:57. AR led for 03:09. UT led for 34:00. Game was tied for 02:51.