at Missouri \*

**GEORGIA\*** 

OKLAHOMA

at Kentucky

at Texas \*

ALABAMA \*

at Texas A&M \*

at Auburn \*

MISSOURI \*

at South Carolina

MISSISSIPPI STATE \*

SEC TOURNAMENT

SEC TOURNAMENT

NCAA TOURNAMENT 1st & 2nd Rounds

**NCAA REGIONALS** EAST: Newark • WEST: San Francisco SOUTH: Atlanta • MIDWEST: Indianapolis

NCAA FINAL FOUR (San Antonio, Texas || Alamodo

Lexington • Providence • Seattle • Wichita

Cleveland • Denver • Milwaukee • Raleigh

at Vanderbilt \*

TEXAS \*

LSU \*

# www.ArkansasRazorbacks.com

Jan. 14, 2025 • Tuesday • 8:00 pm (CT) • Baton Rouge, La. • Pete Maravich Assembly Center/Dale Brown/Sue Gunter Court (13,5210)

# ARKANSAS RAZORBACKS

11-5 John Calipari (Clarion '82) OVERALL 0-3 at UA: 11-5 (1st yr) SEC

vs. LSU: 15-5 Collegiate: 866-267 (33rd yr)

# LSU TIGERS

11-5 Matt McMahon (Appalachian State '00) 0-3 at LSU: 42-40 (3rd yr) OVERALL

Career: 196-106 (10th yr)

TV· SEC NETWORK SED: Kevin Fitzgerald (PxP) Carolyn Peck (Analyst) **Watch ESPN** RADIO: Learfield Razorback Sports Networl Chuck Barrett (PxP)
Matt Zimmerman (Analyst) 1 SATELLITE RADIO: SiriusXM Sirius: 106 || XM: 190 SXM App/Online Channel <u>960</u>

MORE: Live Stats • 2024-25 Arkansas Media Guide

# **Versus LSU**

SEC

- · This will be the 80th meeting between Arkansas and LSU, the 70th since the Razorbacks joined the SEC.
- Arkansas has won five of the last seven meetings and leads the all-time series, 43-36. The Tigers lead 21-13 in games played in Baton Rouge. Since joining the SEC., Arkansas lead 39-11 overall and LSU holds th same
- 21-13 advantage in gamed played in Baton Rouge. The teams will meet again on Feb. 12 in Fayetteville as LSU joins Missouri and Texas as the SEC opponent Arkansas plays twice this year.
- Since joining the SEC, LSU is Arkansas' most common opponent with 70 meetings.
- ^ Mississippi State is second at 60 meetings, followed by Auburn (59) and a tie between Alabama (58) and Ole Miss (58).

# Arkansas Has Had a Tough Opening Stretch

- Arkansas opened the SEC slate at #1 Tennessee, hosted #23 Ole Miss on Wednesday and hosts #8 Florida on Saturday.
- ^ The Razorbacks have never opened conference action (SEC nor SWC) by facing three-straight, top 25 opponents. The closest wa playing three ranked opponents in games 2, 3 and 4 to open th 2022-23 SEC season.
- ^ In 1999-00, Arkansas closed the regular season by facing six straight, top-25 opponents (going 2-4) vs #11 Florida (L, 80-71) o Feb. 15, vs #16 LSU (L, 78-67) on Feb. 19, vs #24 Vanderbilt (W, 78 63), at #18 Kentucky (L, 60-55) on Feb. 26, at #11 Tennessee (I 73-66) and vs #19 Auburn (W, 64-55).
- The last time Arkansas played three-straight, top-25 opponents wa twice in the 2022-23 season.
- ^ First, games 2, 3 and 4 of the of the 2022-23 conference season, Arkansa faced #20 Missouri (W, 74-68) on Jan. 4, played at #22 Auburn (L, 72-59) o Jan. 7 and hosted #4 Alabama (L, 84-69) on Jan. 11.
- ^ Later, the Razorbacks closed the regular season by playing at # Alabama (L, 86-83) on Feb. 25, at #2 Tennessee (L, 75-57) on Feb. 28 and v #23 Kentucky (L, 88-79) on Mar. 4.
- Overall, Arkansas has only played at least three-straight, top-25 opponen in the regular season 8 times
- twice in 2022-23 (see above)
- once in 2002-03 (at #4 Florida, vs #22 Alabama, at #23 Miss State)
- once in 2001-02 (at #15 Georgia, vs #5 Florida, at #7 Alabama)
- once (technically twice) in 1999-00 (see above)
- once in 1998-99 (at #23 Florida, vs #6 Kentucky, vs #2 Auburn)
- once in 1990 Preseason NIT (vs #15 Oklahoma, vs #6 Duke, vs #3 Arizona
- once in 1980 Alaska Shootout (#11 Mizzou, #12 LSU, #13 North Carolina)

# **Some Good News**

- In 2022-23, when Arkansas played three straight, top-25 teams in games 3, and 4 of the SEC season, the Razorbacks went 1-2 by beating #20 Mizzo and losing to #22 Auburn and #4 Alabama. Overall, Arkansas started tha season 1-5 in league play but finished the year by making its third-straigh Sweet 16.
- In 2021-22, Arkansas started league play 0-3 but finished 13-5 in the league and reached the NCAA Elite 8.
- In 2020-21, Arkansas started league play 1-3 to start and was 2-4 in the league after six conference game. The Hogs won its final 13 league games, finishing 13-4 in the SEC, and reached the NCAA Elite 8.
- The SEC has had at least one team make the NCAA Tournament field during five of the last six seasons after an 0-2 conference start when the Big Dance has been held including:

Florida (2024) • Texas A&M (2024) • Miss State (2023) • Arkansas (2022) Mississippi State (2019) • Tennessee (2018) • Texas A&M(2018)

VS LSU:		- 1	ALL SEC
OVERALL (AR	K-OP	P) 43	-3639-31
Neutral: (AR	K-OP	P) 6	-73-3
MOST RECE	NT	MEETI	NGS:
01/08/2020	L	79-77	A
03/04/2020	W	99-90	Н
01/13/2021	L	92-76	A
02/27/2021 20/-	W	83-75	Н
03/13/2021 8/-	L	78-71	N (Nashville)
01/15/2022 -/12	W	65-58	A
03/02/2022 14/-	W	77-76	Н
03/11/2022 15/-	W	79-67	N (Tampa)
12/28/2022 9/-	L	60-567	À
	OVERALL (AR HOME: (AR AWAY) (AR AWAY) (AR Neutral: (AR MOST RECE 01/08/2020 03/04/2020 01/13/2021 20/-03/13/2021 8/-01/15/2022 -/12 03/02/2022 14/-03/11/2022 15/-	OVERALL (ARK-OP HOME: (ARK-OP AWay: (ARK-OP AWay: (ARK-OP Neutral: (ARK-OP UT)	OVERALL (ARK-OPP)

W 60-40

L 95-74

W 94-83

'24-25 NCAA STAT

01/24/2023

02/03/2024

03/06/2024

Н

A

1		COMPARISON (BOLD = Leads Conf)	L	5U
78.4	103rd	Scoring Off.	81.2	55th
66.9	64th	Scoring Def.	69.4	119th
+11.4	54th	Scoring Margin	+11.8	51st
.485	39th	FG%	.475	63rd
.408	64th	FG% Def.	.392	27th
.337	184th	3PT%	.320	265th
7.4	216th	3PT Made/Gm	8.1	151st
.301	47th	3PT% Def.	.304	61st
18.6	216th	FTA/Gm	20.4	127th
.708	207th	FT%	.749	80th
13.2	218th	FT Made/Gm	15.3	91st
35.9	192nd	Reb./Gm	39.4	119th
+2.1	166th	Reb. Margin	+4.1	103rd
1.34	88th	A/TO Ratio	1.05	244th
15.6	90th	Assists/Gm	14.3	152nd
+1.6	114th	TO Margin	-0.8	251st
13.3	126th	TO Forced	12.8	149th
11.6	133rd	TO/Gm	13.6	301st
7.9	88th	Steals/Gm	7.8	103rd
15.3	61st	Fouls/Gm	16.3	126th
6.0	5th	Blocks/Gm	5.1	26th
17.8	286th	Bench Pts/Gm	23.8	128th
.548	54th	Effective FG%	.542	72nd
15.1	28th	Fastbreak Pts	13.9	53rd



9-12 FT 3 REB 1 SLT 1 BLK

1994 NCAA CHAMPION

Jan. 18 Sat

Jan. 22 Wed

Jan. 25 Sat

Feb. 1 Sat

Feb. 5

Feb. 8 Sat

Feb. 12

Feb. 15 Sat

Mar. 1

Mar. 4 Tues

Mar. 8 Sat

Feb. 19 Wed

Feb. 22 Sat

eville, Ark. | Feb. 26 Wed

ia. S.C. II

. Ark. II E

Mar. 12-16 WED-SUN

Mar. 20 & 22 Mar. 21 & 23

Mar. 27 & 29 Mar. 28 & 30

eville. Ark. II

teville. Ark. ll

Wed

Wed

e, Ark. ||

NAISMITH HALL 4 OF FAMERS

SEMIFINALS NCAA CHAMPIONSHIP

6 FINAL FOURS

Links to: Video • Li

**SEC Network** 

SEC Network

ESPN/2/U

Links to: Video

**ESPN** 

ESPN2

**ESPN** 

Links to: Vi

Links to: Video

Links to: Video • Live

ESPN2/U

ESPN/2

ESPN/2

ESPN/2

ESPN2/U

Links to: Video

SEC Network

SEC Network

Links to: Vi

Links to: Video • Liv

Links to: Video • Liv

tats • Final Stats

5:00 pm

8:00 pm itats • Final Stats

7:30 pm

Stats • Final Stats

8:00 pm

8:00 pm

7:00 pm

tats • Final Stats

8:00 pm

Stats • Final Stats

11:00 am

ats • Final Stats

8:00 pm

tats • Final Stats

7:00 pm

Stats • Final Stats

8:00 pm

9:00 pm

Noon

Links to: Video • Live Stats • Final Stats

Links to: Video • Live Stats • Final Stats

Links to: Video • Live Stats • Final Stats

Links to: Video • Live Stats • Final Stats

Links to: Video • Live Stats • Final Stats

ESPN/SEC Network 11:00 am

SEC Network/ESPN

tats • Final Stats

tats • Final Stats

ELITE

**SWEET** EIGHTS 4 SIXTEENS 5 TITLES

CONF

ALL

NCAA AMERICANS 50 BERTHS

1995 NCAA NBA 48 DRAFT PICKS RUNNER-UP

	THE RAZO	RBACKS						Wing	Standing	MAX
No.	Name		Pos.	Yr.	Ht.	Wt.	Hometown High School / Previous School	Span	Reach	Vertical
0	Jaden Karuletwa	Car-Rue-leh-Twah	G	Fr.	6-5	180	Sun Valley, Calif. / Village Christian HS	6-3	8-0	34"
1	Johnell "Nelly" Davis	john-ELL	G	Grad. Sr.	6-4	205	Gary, Ind. / 21st Century Charter HS / Florida Atlantic	6-8	8-4	32.5"
2	Boogie Fland		G	Fr.	6-2	180.	Bronx, N.Y. / Archbishop Stepinac HS	6-5.5	8-4	36"
3	Adou Thiero	uh-DEW thEErow (like Hero)	F	Jr.	6-8	220	Pittsburgh, Pa. / Quaker Valley HS / Kentucky	7-0	8-9	38.5"
4	Trevon Brazile	Trev-In "Brazil"	F	Jr.	6-10	230	Springfield, Mo. / Kickapoo HS / Missouri	7-3	9-1	41"
5	Casmir "Cash" Chavis	CASH-mere CHAY-vis	G	Fr.	6-0	180	Minneapolis, Minn.Park Center Senior HS	-	-	-
8	Melo Sanchez		G	Jr.	6-4	185	San Diego, Calif. / Veritas Academy / Hawai'i Pacific	-	-	-
9	Jonas Aidoo	AY-doo	F	Grad. Sr.	6-11	240	Durham, N.C. / Liberty Heights Athletic Institute / Tennessee	7-5	9-6	28"
11	Karter Knox		F	Fr.	6-6	220.	Tampa, Fla. / Overtime Elite – RWE	6-10	8-10	38.5"
14	Ayden Kelley		G	Fr.	5-10	170	Memphis, Tenn. / Northpoint (Miss.) Christian School	6-1.5	7-7	40"
21	D.J. Wagner		G	So.	6-4	195	Camden, N.J. / Camden HS / Kentucky	6-5.5	8-3	38"
24	Billy Richmond III		F	Fr.	6-5	205	Memphis, Tenn. / Camden (N.J.) HS	6-8.5	8-8	40"
25	Kareem Watkins		G	Grad. Sr.	5-8	175	Camden, N.J. / Kingsway Regional HS / Kentucky	5-7	6-9	39"
44	Zvonimir Ivišić	ZVON-uh-meer EE-Vee-sitch	F	So.	7-2	245	Vodice, Croatia / Kentucky	7-3.5	9-8	26"
	Lawson Blake		F	Sr.	6-10	245	Fayetteville, Ark. / Fayetteville HS / Link Year (Mo.) Prep	6' 6.5"	8' 8.5"	31.0"
Hea	ad Coach: John Calipa	ari (Clarion, 1982)					General Manager:	Chris Wo	oolard (UCL	A, 1997)

Associate Head Coach: Kenny Payne (Louisville, 2003)

Associate Head Coach: Chin Coleman (Lamar, 1997)

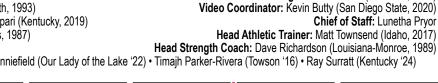
Assistant Coach/Recruiting Coordinator: Chuck Martin (Monmouth, 1993)

Assistant Coach/Dir. of On-Court Player Development: Brad Calipari (Kentucky, 2019)

Special Assistant to the Head Coach: Bruiser Flint (Saint Joseph's, 1987)

Basketballi Assistant: Tyler Ulis (Kentucky, Dec. 2024)

Graduate Assistants: Tony Hall (Arkansas Tech '21) • Darin Minniefield (Our Lady of the Lake '22) • Timajh Parker-Rivera (Towson '16) • Ray Surratt (Kentucky '24)



Dir. of Student-Athlete Devel./Mid-South Recruitingr:Ronnie Brewer (Arkansas, 2015)



Jaden KARULETWA Business



Johnell "Nelly" DAVIS FAU '24 (Business) • pursuing 2nd undergrad degree in Arts & Sciences



**Boogie FLAND** Arts & Sciences



Adou THIERO Communications



Trevon BRAZILE Communications



Director of Operations: Riley Hall (Arkansas, 2016)

John CALIPARI Head Coach



Kenny PAYNE Associate Head Coach



Casmir "Cash" CHAVIS **Recreation & Sport Management** 



Melo SANCHEZ Communications



Jonas AIDOO Tenneessee '24 (Journalism & Electronic Media) • pursuing 2nd undergrad degree in Arts & Sciences



Karter KNOX Communications



Ayden KELLEY Rusiness



Chin COLEMAN Associate Head Coach



**Chuck MARTIN** Assistant Coach/ **Recruiting Coordinator** 



D.J. WAGNER Communications



**Billy RICHMOND III** Communications



Kareem WATKINS Kentucky '24 (Finance) • pursuing Master's in Adult & Lifelong Learning



Zvonimir IVIŠIĆ Communications



Lawson BLAKE Exercise Science (Pre-Med)



**Brad CALIPARI** Assistant Coach / Director of On-**Court Player Development** 



**Bruiser FLINT** Special Assistant to the Head Coach



Tyler ULIS Basketball Assistant



**Chris WOOLARD** General Manager



Riley HALL **Director of Operations** 



Ronnie BREWER Director of Student-Athlete Development & Mid-South Recruiting



Kevin BUTTY Video Coordinator



**Dave RICHARDON** Head Strength & Conditioning Coach



Matt TOWNSEND Head Athletic Trainer

# **Head Scratchers**

- · Arkansas lost to Tennessee, Ole Miss and Florida but if you'd said before the games...
- ^ You'd hold UT (shooting 48,9% FG entering the game) to 39.1% and you'd block 10 shots ... You'd feel good about the outcome for the Hogs
- ^ You'd commit just six turnovers (as Ole Miss entered the game 3rd in the NCAA in turnover margin and 15th in turnovers forced (16.3) and you'd make 22 field goals compared Ole Miss making 23 ... You'd feel good about the outcome for the Hogs. The stats were nearly even across the board for Arkansas and Ole Miss but....

Ole Miss 2nd Half FG: 52.2% (12-23) 3PT: 45.5% (5-11)
Arkansas 2nd Half FG: 31.0% (9-29) 3PT: 9.1% (1-11)

- ^ You'd grab a season-high 39 rebounds with a season-high 16 offensive rebounds versus a team that led the nation in rebounds and was second nationally in rebound margin ... You'd feel good about the outcome for the Hogs. Arkansas also had season-highs in free throws made (24) and attempted (35) while committing just eight turnovers.
- · Also, Arkansas losses to Ole Miss and Florida were the first setbacks for the first time this year when:
- ^ The Razorbacks scored first ... now 8-2
- ^ When playing in Bud Walton Arena ... now 8-2 and when wearing its traditional white "Razorbacks" jerseys ... now 10-2.

# A Follow Up

 As mentioned, Arkansas only committed six turnovers versus Ole Miss and then eight versus Florida. Arkansas entered the games committing 12.3 turnovers. Arkansas has done a good job not turning the ball over but now are 8-4 this year when committing 15 or fewer turnovers.

## **Few Whistles**

- Arkansas is among the nation's best in not fouling.
- In fact, for the first time in game 16 (Florida), Adou Thiero fouled out to mark the first time this year a Razorback has fouled out. Going the first 15 games without a Razorback fouling out is the best streak to start the year in program history..
- ^ Arkansas ranks 2nd in the SEC / 61st in the NCAA in fewest fouls/gm (15.3).
- ^ Arkansas only committed one foul in the first half vs UTSA and was only whistled seven times total for the game.
- ^ Arkansas committed just 11 fouls vs Lipscomb, 11 vs Troy and 10 vs UMES.
- FIVE TIMES, opponents attempted single-digit free throws
- ^ Lipscomb: 7-of-9 FT Troy: 4-of-7 FT UMES 3-of-8 FT Miami: 6-of-8 FT UTSA 5-of-5 FT
- Overall, opponents are averaging just 10.6 FT makes per game.

# **Block Party**

- Arkansas has blocked at least five shots 10 times this season and ranks 5th nationally in blocked shots, averaging 6.0 per game.
- ^ Arkansas had 11 rejections vs Troy, 10 each versus Oakland and Tennessee, and nine each versus both UCA and NC A&T.
- ^ Arkansas has 50 blocked shots in the last six games for an average of 8.2

9 vs UCA • 9 vs NC A&T • 9 vs Oakland • 10 at Tennessee • 4 vs Ole Miss • 8 vs Florida

- ^ At Tennessee, Jonas Aidoo and Trevon Brazile each had three blocked shots while Adou Thiero had two
- Individually...
- ^ **Zvonimir lvisic** has blocked at least one shot in 12 of his 15 games

He ranks 3rd in the SEC / 38th in the NCAA in blocked shots with an average of 1.87 per game.

- ^ He blocked five shots vs Troy and had three each vs Lipscomb, Pacific, UMES and Tennessee.
- ^ Only blocked two shots versus Illinois, but both came in attempts from his twin brother Tomislav.
- ^ Trevon Brazile has 18 blocked shots over the last 6 games including a career-high 6 vs Oakland and 5 vs UCA
  Brazile ranks 5th in the SEC / 56th in the NCAA in blocked shots (1.71)
- ^ Aidoo has 17 blocked shots over the last 8 games including at least two in 6 of the 8.
- In three SEC games, Arkansas has 22 blocked shots.

# Hogs Score 57 Points in 16 Minutes vs Michigan

- Arkansas got off to a good start versus Michigan before the Wolverines went on a 24-6 run (with a 12-0 spurt and UM making 11-of-11 field goals at one stretch) to lead by 15 (29-14) with 8:58 left in the first half. Michigan also led by 15 (31-16) with 8:31 left and led by 15 (36-21) with 6:27 left.
- From that point in the first half, Arkansas out-scored Michigan 57-24 over the next 15:51 to take an 18-point lead (78-60) with 10:15 left in the game.
- ^ Arkansas out-scored UM 33-11 to start the second half, including a 12-0 spurt to open the period, to take the 18-point lead.
- ^ Boogie Fland scored 16 points with five assists in the overall run.
- ^ Arkansas forced 10 UM turnovers in the first 10 minutes of the 2nd half.

# Adou is Now #1

- Adou Thiero, who was 7-of-12 from the field versus Ole Miss, moved into the SEC lead in field goal percentage. He was just 4-of-10 from the field vs Florida but he still leads the SEC, and ranks 27th in the NCAA, in field goal percentage at 59.5%.
   A He has shot over 60% from the field in 8 of his 15 games.
- ^ He is shooting an impressive 66.9% (85-127) from inside the 3-point arc.
- Last two times out, Thiero led the team (and posted SEC career highs) with 17 points.
- ^ Thiero has led the team in scoring a team-best eight times, led the team in rebounding a team-best eight times and led the team in steals a team-best seven times.

# **Much Adou About Something**

- In his 15 games at Arkansas, Adou Thiero is having a career year.
- He tied or set career highs in every stat (but rebounding and blocked shots) 10 times this year.
- ^ Set or Tied Career highs in:
- POINTS: Set career high with 26 points vs Illinois and tied that vs UTSA
- FIELD GOALS: Set career highs with 10 FG made and 15 FGA vs Baylor
- 3-POINTERS: Tied career highs with 2 3FG and 4 3FGA vs Troy and Baylor
- FREE THROWS: Set career highs with 12 FT made and 21 FTA vs Illinois
- ASSISTS: Set career high with 5 assists vs UMES and backed it up with five at Miami only to set a new high of six vs Oakland
- STEALS: Set career high with 6 steals vs Little Rock
- MINUTES: Set career high with 37:41 minutes played at Miami

# **A COMPARISON**

# Coach Cal & Arkansas Histories

		.IPARI (15 yrs SEC)		NSAS 33 yrs SEC)
National Championships	1	(1)	1	(1)
National Runners-Up	2	(1)	1	(1)
Final Fours	6	(4)	6	(2)
Elite 8	12	(7)	11	(4)
Sweet 16	15	(8)	14	(7)
All-Americans	24	(14)	33	(11)
NCAA Berths	23	(12)	36	(18)
Conf Reg-Season Titles	18	(6)	26	(4)
Conf Tourney Titles	15	(6)	7	(1)
NBA Draft Picks	61	(50)	44	(17)
NBA 1st Rd Picks	43	(37)	15	(10)
As AP #1 Team	<b>110-</b> 13	(69-8)	16-4	(15-3)
As a AP Top 5 Team	<b>299</b> -37	(162-24)	109-23	(43-7)
Vs AP #1 Team	6-6	(3-3)	3-11	(2-6)
In AP Top 25 Matchups	89-66	(60-41)	48-52	(28-30)

# A Boogie Down Production

- This is a test of you old school rap knowledge 'cause Bronx keeps creating it.
- Razorback and Bronx native Boogie Fland is emerging as one of, if not the, top freshman point guards in the country.

# 1. LEADS ALL NCAA FROSH IN A/TO RATIO AT 3.54

- ^ Overall, ranks 13th in NCAA in assist/turnover ratio
- ^ Fland has 92 assists and 26 turnovers for the season
- ^ The next closest NCAA frosh is Utah St's Jordy Barnes - He ranks 14th overall at 3.40 (51 AST/15 TO)
- ^ Fland and Barnes are the only 2 NCAA FROSH with A/TO better than 2.7
- ^ ranks 2nd in the SEC in assist/turnover ratio

# 2. 2nd AMONG ALL NCAA FRESHMEN IN ASSISTS AT 5.75

- ^ FLAND LEADS ALL NCAA FROSH IN TOTAL ASSISTS (92)
- ^ Overall, ranks 29th in NCAA in assists per game (5.75)
- ^ NCAA NCAA frosh leader is BYU's Egor Demin - He ranks 28th overall at 5.83 (70 assists/12 gms)
- ^ ranks 2nd in the SEC in assists per game

# 3. Inside the numbers

- ^ 45 assists over the last 7 games with just 7 turnovers
- ^ Has 6+ assists in 10 of 16 games this year
- Has 7 assists 5x, 6 3x, 9 once and 10 once
- ^ Already has 92 assists in 2024-25
  - Devo Davis led Arkansas with 61 assists last year
  - Daryl Macon led Arkansas with 80 assists in 2016-17

# 4. Is the only player in the SEC to rank in the top 20 in:

^ Assists 2nd 5.75 ^ Assist/TO Ratio 2nd 3.54 ^ Steals 17th 1.63 ^ Scoring 16th 15.50



# **FAMILY AFFAIR**

 Coach Calipari likes to describe is teams as family. This year, he has taken that to a new level as five Razorbacks had either their dad or brother also play for Coach Calipari.

# **Karter Knox**

- His brother, Kevin, played for Coach Cal at Kentucky
- ^ Kevin was the 2018 SEC Freshman of the Year
- ^ Kevin was 1st team AII-SEC
- ^ Kevin was the 9th pick in the 2018 NBA Draft

# **Adou Thiero**

His father, Almamy, played for Coach Cal at Memphis
 "Al" was a member of the Tigers from 2002-06

# **D.J. Wagner (Kareem Watkins)**

- His father, Dajuan, played for Coach Cal at Memphis

  ^ Dajuan is also the stepfather of Kareem Watkins
- ^ Dajuan was an All-American and 1st team All-CUSA in 2002
- $^{\rm h}$  Dajuan was a "1-and-done" at Memphis and was the 6th pick in the 2002 NBA Draft
- ^ D.J.'s grandfather, **Milt Wagner**, was a college teammate at Louisville of **Kenny Payne** and the two won a national championship in 1986.

# **Billy Richmond III**

His father, Billy Jr., played for Coach Cal at Memphis
 Billy Jr., was a member of the Tigers from 2002-04

# **Ayden Kelley**

- · His father, Antonio Burks, played for Coach Cal at Memphis
- ^ Antonio was with the Tigers from 2001-04
- ^ Antonio was 2004 CUSA Player of the Year and two-time All-CUSA selection
- ^ Antonio was a 2nd Rd NBA Draft pick in 2004



Coach Calipari with Karter Knox (above) and Kevin Kknox (below).



• In 15 games at Arkansas, he is destroying what he did in 45 games over two years at Kentucky.

^ In fact, in 15 games, Thiero has scored 254 points compared to scoring 227 points in 45 games at Kentucky.

		45 gms @ UK	15 gn	ns at ARK					
Scored 16 poir	nts or more	0		9					
Scored Double	e-Digits	5		12					
Had 6 or more	e Rebounds	11		8					
Had 5+ Assist	S	0		3					
Had 3+ Steals		1		5					
Dunks		25		29					
	FG	3PT	FT	REB AVG	AST	BLK	STL	POINTS	
45 gms at UK	75-161 (.466)	10-31 (.323)	57-88 (.761)	3.6	36	33	26	227	5.0 ppg
15 gms at ARK	91-153 (.595)	6-26 (.231)	66-98 (.673)	5.7	31	13	29	254	16.9 ppg

# NCAA Frosh Leaders in Assists and Assist/Turnover Ratio

4F ---- @ IIV

- · Boogie Fland leads all NCAA freshmen in total assist with 92.
- Fland leads all NCAA freshmen in assist-turnover ration and ranks second among the rookies in assists/game.
- He is 13th in the NCAA overall in assist-turnover ratio and 29th in the NCAA overall in assists.
- He ranks second overall in the SEC in both assists/game and assist-turnover ratio.

Player (School)		ASSIST/TO RATI	O ASSISTS / TURNOVERS
Boogie Fland (Arkansas)	#1 Fr. (#13 NCAA)	3.54	92 AST / 26 TO
Jordy Barnes (Utah State)	#2 Fr. (#14 NCAA)	3.40	51 AST / 15 TO
Labaron Philon, Alabama	#3 Fr. (#47 NCAA)	2.67	64 AST / 24 TO
Connor Amundsen, Dartmouth	#4 Fr. (#57 NCAA)	2.58	49 AST / 19 TO
Layne Taylor, Central Ark	<b>#5</b> Fr. (#70 NCAA)	2.48	67 AST / 27 TO
Player (School)		ASSISTS/GM	Total Assists
Egor Demin (BYU)	#1 Fr. (#28 NCAA)	5.83 avg	70
Boogie Fland (Arkansas)	#2 Fr. (#29 NCAA)	5.75 avg	92
Kasparas Jakucionis (Illinois)	#3 Fr. (#41 NCAA)	5.43 avg	76
Mekhi Conner (Sacred Heart)	#4 Fr. (#49 NCAA)	5.19 avg	83
Robert Wright (Baylor)	<b>#5</b> Fr. (#73 NCAA)	4.67 avg	70

# #2 is 2nd in SEC in Assists and Assist-TO Ratio, But is THE ONLY Player in the SEC to....

• Boogie Fland is the only player in the SEC to rank among the top 20 in scoring, assists, steals and assist/turnover ratio. Three other players meet 3 of the 4 criteria.

	PTS	ASTS	STLS	<u>A/TO</u>
Boogie Fland, AR	16th (15.50)	2nd (5.75)	17th (1.63)	2nd (3.52)
Zakai Zeigler, UT		1st (7.56)	13th (1.75)	10th (2.33)
Jeremiah Fears, OK	11th (16.63)	7th (4.31)	9th (1.94)	
Wade Taylor IV, A&M	14th (15.69)	3rd (4.85)		9th (2.33)

• Fland also ranks: 3rd in Minutes (33:56) • 14th in FG Made (84) • 14th in FT% (.828) • 18th in FG% (.410)

# **Boogie Wonder-Fland**

- Boogie Fland started his freshman season is fine fashion. He was THE ONLY Razorback
- ^ to score in double figures in each of the first 6 games. 
  17 LIP 17 BAY 12 TROY 20 PAC 21 LR 16 UMES
- ^ to make a 3-pointer in each of the first 6 games. 1LIP 3 BAY 2 TROY 2 PAC 3 LR 2 UMES
- ^ to have at least three assists in each of the first 6 games. 3 LIP 7 AY 7 TROY 3 PAC 7 LR 6 UMES
- Then, he struggled versus Illinois going 2-of-12 from the field (0-of-3 3PT) and just one assist.
- Undaunted, Fland was the hero in the Miami win.
- ^ Scored a team-best 18 points (making a season-best 4-of-9 from 3PT), led the team with 6 assists and added 4 rebounds,
- ^ With Arkansas down two (71-69), Fland scored the Hogs' final seven points and grabbed two rebounds to secure the win.
  - First, hit two free throws to tie the game at 71
  - Next possession, got a defensive rebound and drained a 3-pointer on the other end for a 74-71 lead
  - After a Miami basket, Fland answered with a jumper off the left elbow to provide the eventual final of 76-73.
  - On the next possession, Miami missed and Fland got the defensive rebound
- Fland was just 3-of-13 from the field versus for six points versus UTSA, but had seven assists and six rebounds.
- ONCE AGAIN, Fland bounced back in his return home (and first time playing in Madison Square Garden) he led Arkansas to the
  win over Michigan. He scored a game-high 20 points with seven assists. Later, the had 16 points with career-highs in assists
  (9) and steals (5) in the win over UCA to be named SEC FRESHMAN OF THE WEEK.
- Versus NC A&T and Oakland, Fland produced a double-double (12 pts and 11 assists) then scored a career-high 24 points.
- In the first three SEC games, Fland has scored in scored in double figures three times (12 at Tennessee, 14 vs Ole Miss and 15 vs Florida) and has 12 assists with 2 turnovers.

# **Inside the Numbers for Fland**

- In 16 games, Fland has....
- " 1N 1000 1 111 W 170

# Fland Named SEC Freshman of the Week (Dec. 16)

- Boogie Fland led Arkansas in both scoring and assists in victories over #14 Michigan and UCA to earn SEC Freshman of the Week honors
- Fland averaged 18.0 points, 8.0 assists and 3.5 steals in the two wins.
- First, Fland excelled as he returned to his hometown and was able to play in historic Madison Square Garden for the first time.
   He scored 20 points with seven assists, against just one turnover, and two steals in the win. More specifically, Fland scored 16 of his 20 points and dished out five of his seven assists as Arkansas turned a 15-point deficit into an 18-point lead.
   Overall, Arkansas out-scored Michigan 57-24 over a 15:51 span to take that 18-point lead.
- Versus UCA, Fland had 16 points, a career-high nine assists, a career-high five steals and five rebounds. He set the tone early with back-to-back steals and layups to put the Razorbacks up 22-7. He finished the first half with 13 points to give Arkansas a 46-28 lead at the break. In the second half, Fland only took three shots, making a 3-pointer, and had six assists in the period. Fland became the first Razorback since Kareem Reid in 1997 to have at least 13 points, seven assists, five steals and five rebounds in a game.

# **Ivisic Makes NCAA History**

- Zvonimir Ivisic made NCAA history in the win over Troy when he became the first player in recorded history to make six
   3-pointers, have five blocked shots and have three steals in a single game via Jonathan Wesserman (@NBADraftWass)
- Ivisic tied for the team lead with a career-high 19 points (going a career-high 6-of-7 from 3-point range) while adding career highs in both blocked shots (5) and steals (3).
- · Ivisic played a key role in the Hogs second half dominance, out-scoring Troy 39-22 to erase a one-point halftime deficit.
- ^ Scored 16 of his 19 points in the second half.
- ^ Was 5-of-6 from the field all 3-pointers in the period.
- ^ Four of his blocked shots and two of his steals came in the second half.

# Just a Minute ... Or 30-Plus

- Razorback guards D.J. Wagner and Boogie Fland rank 1st and 3rd in the SEC in minutes played.
- ^ Wagner ranks 1st in the SEC at 34:33 minutes per game
- ^ Fland ranks 3rd in the SEC at 33:56 minutes per game
- ^ Wagner has played over 30 minutes in 15 of 16 games with the lone exception being the blowout win over UMES.
- Played a career-high 38:49 vs Ole Miss and 38:48 vs Florida
- ^ Fland has played over 30 minutes in 14 of 16 games with the exceptions being UMES and Illinois.

# PLAYING 20 MINUTES OF A HALF

- Both **Fland and Wagner** played all 20 minutes of the second half versus Baylor.
- Wagner also played all 20 minutes of the second half vs Ole Miss and versus Florida.
- Fland also played all 20 minutes of the second half vs Little Rock and all 20 of the second half vs Michigan
- **Johnell Davis** played all 20 minutes of the second half vs Lipscomb.
- Adou Thiero played all 20 minutes of the second half versus Troy and played all 20 minutes of the second half vs Illinois.

# Hogs (and Calipari) Beat Miami in SEC/ACC Challenge

- Arkansas improved to 2-0 in the SEC/ACC Challenge thanks to a 76-73 win at Miami on Tuesday.
- ^ The Razorbacks never led until Boogie Fland drained a 3-pointer with 1:47 left in the game for a 74-71 cushion. (Note: Fland also made two free throws to tie the game at 71 and later, up one (74-73) hit a jumper to provide the final score of 76-73.)
  ^ The win helped the SEC go 14-2 in the 2024 Challenge.
- Last year, Arkansas defeated then #7 Duke, 80-75, in Bud Walton Arena for the inaugural SEC/ACC Challenge.
- John Calipari also improved to 2-0 in the Challenge. Specifically, he improved to 2-0 versus Miami in the Challenge. Last year,
   Coach Cal led then #12 Kentucky to a 95-73 win over then #8 Miami in Rupp Arena.

# COACH SUNDAY, JANUARY 12 **SUNDAY, JANUARY 19 SUNDAY, JANUARY 26** SUNDAY, FEBRUARY 2 MONDAY, JANUARY 20, 2025 **SUNDAY, FEBRUARY 9** MONDAY, JANUARY 27, 2025 **SUNDAY, FEBRUARY 16** MONDAY, FEBRUARY 3, 2025 SUNDAY, FEBRUARY 23 MONDAY, FEBRUARY 10, 2025 MONDAY, FEBRUARY 17, 2025 SUNDAY, MARCH 2 MONDAY, FEBRUARY 24, 2025 SUNDAY, MARCH 9 ALL SHOWS AT SASSY'S ON STEAMHOAT DR

# **NBA OPENING DAY ROSTERS**

- For the second year in a row, a program-best 11 Razorbacks are on the 2024-25 NBA opening day rosters.
- Last year, the 11 #ProHogs were the most Razorbacks in the NBA in the same season. The previous best was nine players in the 1992-93 season and 1995-96 season.
- Arkansas is one of eight NCAA programs to have at least 11 players on NBA opening day rosters. Arkansas is also second among SEC programs.
- · In addition to the 11 #ProHogs, Razorback head coach John Calipari has an NBA-best 29 players on NBA opening day rosters.

## RAZORBACKS ON OPENING DAY ROSTERS (11)

#0 Anthony Black, Orlando Magic

#14 Ricky Council IV, Philadelphia 76ers

#21 Daniel Gafford, Dallas Mavericks

#11 Isaiah Joe, Oklahoma City Thunder

#8 Mason Jones, Sacramento Kings - two-way contract

#4 Moses Moody, Golden State Warriors

#9 Bobby Portis, Milwaukee Bucks

#8 Nick Smith Jr., Charlotte Hornets

#17 Stanley Umude, Milwaukee Bucks - two-way contract

#27 Jordan Walsh, Boston Celtics

#6 Jaylin Williams, Oklahoma City Thunder

## CALIPARI PLAYERS ON OPENING DAY ROSTERS (29)

#13 Bam Adebayo, C/F, Miami Heat

#1 Devin Booker, G, Phoenix Suns

#4 Brandon Boston, G, New Orleans Pelicans – two-way contract

#3 Anthony Davis, F/C, Los Angeles Lakers

#4 Rob Dillingham, G, Minnesota Timberwolves

#19 Justin Edwards, SF, Philadelphia 76ers - two-way contract

#5 De'Aaron Fox, G, Sacramento Kings

#2 Shai Gilgeous-Alexander, G, Oklahoma City Thunder

#14 Tyler Herro, G, Miami Heat

#22 Isaiah Jackson, F, Indiana Pacers

#0 Keldon Johnson, F/G, San Antonio Spurs

#7 Chris Livingston, F, Milwaukee Bucks

#41 Trey Lyles, F, Sacramento Kings

#0 Tyrese Maxey, PG, Philadelphia 76ers

#0 Malik Monk, G, Sacramento Kings #27 Jamal Murray, G, Denver Nuggets

#5 Immanuel Quickley, G, Toronto Raptors

#30 Julius Randle, F/C, Minnesota Timberwolves

#12 Antonio Reeves, G, New Orleans Pelicans

#4 Nick Richards, C, Charlotte Hornets

#17 Shaedon Sharpe, G, Portland Trail Blazers

#15 Reed Sheppard, G, Houston Rockets

#00 Jacob Toppin, F, New York Knicks – two-way contract

#32 Karl-Anthony Towns, C/F, New York Knicks

#44 Oscar Tshiebwe, F/C, Utah Jazz – two-way contract

#2 Jarred Vanderbilt, F, Los Angeles Lakers

#22 Cason Wallace, G, Oklahoma City Thunder

Kentucky (Cal's Players)

#25 PJ Washington, F, Dallas Mavericks

#23 TyTy Washington, Phoenix Suns – two-way contract

# MOST NBA PLAYERS ON OPENIG DAY ROSTER (including 2-way)

2.	Duke	24
3.	UCLA	14
4.	Arizona	12
5.	Arkansas	- 11
	Kansas	11
	Gonzaga	11
	USC	11
SEC OI	NLY	
1	Kentucky (Cal's Players)	29
	Relitucky (Cal 5 Players)	27
2	Arkansas	11
<b>2</b> 3		
	Arkansas	11
3	<b>Arkansas</b> Texas	11
3	<b>Arkansas</b> Texas Alabama	11 10 7
3	Arkansas Texas Alabama LSU	11 10 7

Auburn

Florida

12

14

15

Missouri

Georgia

Ole Miss

Oklahoma

South Carolina

Mississippi State

2

0

0

# **PLAYER MISCELLANEOUS STATS**

- Indicates played in some games but redshirted that season

<b>LED HIS TE</b>	AM IN	SCORI	NG (INC	LUDES T	TES)	
Player	20-21	21-22	22-23	23-24	24-25	Career
Aidoo	-	1	0	4	1	6
Brazile	-	0	2 *	0	0	2
Davis	0	1	11	15	0	27
Fland	-	-	-	-	5	5
lvisic	-	-	-	0	1	1
Knox	-	-	-	-	1	1
Richmond III	-	-	-	-	0	0
Sanchez	-	-	7	10	0	17
Thiero	-	-	0	0	8	8
Wagner	-	-	-	2	1	3

<b>LED HIS TE</b>	AM IN	REBOU	INDING	(INCLU	DES TIE.	S)
Player	20-21	21-22	22-23	23-24	24-25	Career
Aidoo	-	0	9	17	4	30
Brazile	-	7	5 *	12	4	28
Davis	0	5	6	10	2	23
lvisic	-	-	-	3	1	4
Knox	-	-	-	-	0	0
Richmond III	-	-	-	-	1	1
Sanchez	-	-	3	9	0	12
Thiero	-	-	0	8	8	16
Wagner	-	-	-	2	0	2

LED HIS 1	TEAM IN	assis'	S (INCL	UDES TI	ES)	
Player	20-21	21-22	22-23	23-24	24-25	Career
Brazile	-	0	0	0	0	0
Davis	0	1	5	12	1	19
Fland	-	-	-	-	14	14
Sanchez	-	-	4	4	0	8
Thiero	-	-	0	1	2	3
Wagner	-	-	-	7	2	9
-						

<b>DOUBLE-FI</b>	GURE S	CORIN	IG GAM	IES		
Player	20-21	21-22	22-23	23-24	24-25	Career
Aidoo	-	0	4	22	4	30
Brazile	-	4	6 *	9	3	12
Davis	0	6	24	31	6	67
Fland	-	-	-	-	14	14
lvisic	-	-	-	4	7	11
Knox	-	-	-	-	4	4
Richmond III	-	-	-	-	3	3
Sanchez	-	-	21	20	0	41
Thiero	-	-	0	5	12	17
Wagner	-	-	-	13	9	22

<b>DOUBLE</b>	FIGURE R	EBOU	NDING	GAMES	;	
Player	20-21	21-22	22-23	23-24	24-25	Career
Aidoo	-	0	2	10	1	13
Brazile	-	1	2 *	4	0	7
Davis	0	0	3	3	0	6
lvisic	-	-	-	0	0	0
Sanchez	-	-	1	2	0	3
Thiero	-	-	0	1	1	2

DOUBLE	FIGURE A	SSIST	S GAM	ES		
Player	20-21	21-22	22-23	23-24	24-25	Career
Fland	-	-	-	-	1	1
Wagner	-	-	-	1	0	1
-						

DOUBLE-	DOUBLES	•				
Player	20-21	21-22	22-23	23-24	24-25	Career
Aidoo	-	0	1	8	1	10
Brazile	-	0	2 *	4	0	6
Davis	0	0	3	3	0	6
Fland	-	-	-	-	1	1
lvisic	-	-	-	0	0	0
Sanchez	-	-	1	1	0	2
Thiero	-	-	0	1	1	2
Wagner	-	-	-	1	0	1
•						

TRIPLE-D	<b>OUBLES</b>					
Player	20-21	21-22	22-23	23-24	24-25	Career

# IN MEMORY OF BOB HOLT

Sept. 21, 1959 - Dec. 4, 2024

Bob was a long-time sports writer at the Arkansas Democrat-Gazette, AP MBB voter and member of the USBWA Board of Directors. He was part owner of the Green Bay Packers (owned one share) and fan of the Detroit Tigers. He was universally liked and respected by media, coaches, players and administrators across the country. More importantly, he was a friend of everyone that crossed his path.

20+ POINT	SCORI	NG GA	MES			
Player	20-21	21-22	22-23	23-24	24-25	Career
Aidoo	-	0	0	3	0	3
Brazile	-	0	3 *	0	0	3
Davis	0	0	4	12	0	16
Fland	-	-	-	-	4	4
lvisic	-	-	-	0	0	0
Knox	-	-	-	-	1	1
Richmond III	-	-	-	-	0	0
Sanchez	-	-	6	5	0	11
Thiero	-	-	0	0	6	6
Wagner	-	-	-	2	0	2
Richmond III Sanchez Thiero	:	- - - -	- 6 0	- 5 0 2	0	1 0 11 6 2

30+/40+	POINT S	CORIN	G GAMI	ES		
Player	20-21	21-22	22-23	23-24	24-25	Career
Davis	0/0	0/0	1/0	3/0	0/0	4/0
Sanchez	-	-	1/0	3/0	0/0	4/0

1+/3+ THR	EE-POI	NTERS	MADE	IN A G	AME	
Player	20-21	21-22	22-23	23-24	24-25	Career
Aidoo	-	0/0	4/0	2/0	0/0	6/0
Brazile	-	10/0	5/3 *	15/2	3/0	33/5
Davis	5/0	20/0	24/4	27/7	9/5	85/16
Fland	-	-	-	-	14/4	14/4
lvisic	-	-	-	4/1	9/4	13/5
Knox	-	-	-	-	9/2	9/2
Richmond III	-	-	-	-	0/0	0/0
Sanchez	-	-	27/13	28/14	0/0	55/27
Thiero	-	-	3/0	7/0	5/0	15/0
Wagner	-	-	-	16/3	11/3	2/6
•						

5+ REBOUP	IDS IN	A GAM	Ε			
Player	20-21	21-22	22-23	23-24	24-25	Career
Aidoo	-	5	16	27	7	55
Brazile	-	16	6 *	15	9	46
Davis	7	16	24	25	4	76
Fland	-	-	-	-	5	5
lvisic	-	-	-	5	5	10
Knox	-	-	-	-	1	1
Richmond III	-	-	-	-	3	3
Sanchez	-	-	9	13	0	22
Thiero	-	-	3	16	9	28
Wagner	-	-	-	2	4	6

3+/5+ ASS	ISTS II	I A GA	ME			
Player	20-21	21-22	22-23	23-24	24-25	Career
Davis	3/3	4/3	9/5	18/11	3/1	37/23
Aidoo	-	0/0	1/0	4/0	0/0	5/0
Brazile	-	0	0 *	0	1/0	1/0
Fland	-	-	-	-	15/11	15/11
lvisic	-	-	-	0/0	1/0	1/0
Knox	-	-	-	-	1/0	1/0
Richmond III	-	-	-	-	2/0	2/0
Sanchez	-	-	4	10	0	14
Thiero	-	-	0/0	3/0	5/3	8/3
Wagner	-	-	-	20/7	10/6	30/13

3+ BLOC	KS IN A (	AME				
Player	20-21	21-22	22-23	23-24	24-25	Career
Aidoo	-	3	6	11	3	23
Brazile	-	5 *	1	4	3	13
lvisic	-	-	-	4	5	9
Thiero	-	-	0	4	0	4
Wagner	-	-	-	0	0	0

3+ STEAL	LS IN A G	AME				
Player	20-21	21-22	22-23	23-24	24-25	Career
Aidoo	-	0	1	1	0	3
Brazile	-	0	0 *	0	2	2
Davis	0	4	9	6	0	19
Fland	-	-	-	-	4	4
lvisic	-	-	-	0	0	0
Sanchez	-	-	1	1	0	2
Thiero	-	-	0	1	5	6
Wagner	-	-	-	3	1	4

DUNKS						
Player	20-21	21-22	22-23	23-24	24-25	Career
Aidoo	-	3	21	47	13	84
Brazile	-	NA	12 *	28	19	59
Davis	NA	NA	NA	NA	2	
Fland	-	-	-	-	0	0
lvisic	-	-	-	15	7	22
Knox	-	-	-	-	3	3
Richmond III	-	-	-	-	5	5
Sanchez	-	-	NA	NA	0	NA
Thiero	-	-	2	23	29	54
Wagner	-	-	-	1	2	3
•						

# **The Slobbering Hog Returns**

- After a 17-year absence, the beloved "Slobbering Hog" logo has returned to center court for Razorback basketball.
- The "Slobbering Hog" return was made possible after Arkansas AD Hunter Yurachek set out a challenge to Razorback fans to raise money for NIL to bring the logo back. Arkansas Edge, the school's NIL collective, raised \$500,000, thanks in part from a late donation and proceeds from a Justin Moore concert at the Walmart Arkansas Music Pavilion, to reach the goal.

## QUICK FACTS

- ^ Best research indicates the "Slobbering Hog" made its first appearance for the 1974-75 season in Barnhill Arena for Eddie Sutton's first season.
- $^{\upolimits\mbox{^{\footnotesize{1993-94}}}}$  season.
- ^ The last men's game played in Bud Walton Arena prior to 2024-25 with the "Slobbering Hog" was Feb. 28, 2007, a 67-58 win over Mississippi State.
- ^ For the start of the 2007-08 season and start of the John Pelphrey era the current Razorback-branded logo was installed at Bud Walton Arena.
- ^ Oct. 9, 2024, the "Slobbering Hog" logo at Bud Walton Arena was officially reintroduced to the public via social media posts.
- ^ Including a 8-2 mark this year, Arkansas is 391-67 (.855) all-time with the "Slobbering Hog" at midcourt (Barnhill and Bud).

NOTE: Arkansas paid homage to the "Slobbering Hog" in Bud Walton Arena from 2019-20 until 2023-34 as part of the "Nolan Richardson Court" logos





# ACADEMIC RECOGNITION FALL 2024

# Champions Honor Roll (4.00)

# Lawson Blake

- Fall 2021 University Dean's List (3.8 GPA)
- Spring 2022 Departmental Honor Roll (3.46 GPA)
- Fall 2022 University's Chancellor's List (4.0 GPA)
- Spring 2023 Departmental Honor Roll (3.25 GPA)
- Fall 2023 University's Chancellor's List (4.0 GPA)
   Spring 2024 University Dean's List (3.769 GPA)
- Fall 2024 University's Chancellor's List (4.0 GPA)

# AD's Honor Roll (3.50-3.99) Johnell Davis

Departmental Honor Roll (3.0-3.49) Jonas Aidoo

# ARKANSAS IN 2024-25 RANKINGS Thru Jan. 12



Inru Jan. 12				100	
TEAM IN THE NCAA/SEC		NCA	A SI	EC	NO.
Assist/Turnover Ratio (355 ranked)		88		.0	1.34
Assists Per Game (355 ranked)		90		3	15.6
Bench Points per game (355 ranked)		286		.6	17.75
Blocks Per Game (355 ranked)		5		2	6
Effective FG pct (355 ranked)		54		7	0.548
Fastbreak Points (355 ranked)		28		/ :}	15.13
Field Goal Percentage (355 ranked)		39		5	48.5
Field Goal Percentage Defense (355 ranked)		64		.0	40.8
Fouls Per Game (355 ranked)		61		2	<b>15.3</b>
Free Throw Attempts Per Game (355 ranked)		216		.6	18.6
Free Throw Percentage (355 ranked)		207		.2	70.8
Free Throws Made Per Game (355 ranked)		218		.6	13.2
Rebound Margin (355 ranked)		166		.4	2.1
Rebounds (Defensive) Per Game (355 ranked)		77		7	26.75
Rebounds (Offensive) Per Game (355 ranked)		294		.6	9.13
Rebounds Per Game (355 ranked)		192		.3	35.88
Scoring Defense (355 ranked)		64	8	3	66.9
Scoring Margin (355 ranked)		54	1	4	11.4
Scoring Offense (355 ranked)		103	1	.3	78.4
Steals Per Game (355 ranked)		100	8	3	7.9
Three Point Attempts Per Game (355 ranked)		217	1	2	22.1
Three Point Percentage (355 ranked)		184	1	.0	33.7
Three Point Percentage Defense (355 ranked)		47		3	30.1
Three Pointers Per Game (355 ranked)		216	1	.3	7.4
Turnover Margin (355 ranked)		114	1	1	1.6
Turnovers Forced Per Game (355 ranked)		126	9	9	13.25
Turnovers Per Game (355 ranked)		133	1	1	11.6
Winning Percentage (355 ranked)		81	1	.3	68.8
,					
DAZODDACKE IN THE NEAA /CEC	DI AVED			CEO	NO
RAZORBACKS IN THE NCAA/SEC	PLAYER		NCAA		<u>NO.</u>
Assist/Turnover Ratio (350 ranked)	Boogie Fland		13	2	3.54
Assists (347 ranked)	Boogie Fland		30	2	92
Assists Per Game (348 ranked)	Boogie Fland		29	2	5.8
Blocks (344 ranked)	Zvonimir Ivisic		46	4	28
	Trevon Brazile		91	7	24
	Jonas Aidoo		213	21	17
	Adou Thiero		344	31	13
Blocks Per Game (348 ranked)	Zvonimir Ivisic		38	3	1.87
District Carrie (5 to rannea)	Trevon Brazile		56	5	1.71
	Jonas Aidoo		134	14	1.31
	Adou Thiero		329	31	0.87
Double Doubles (216 ranked)	Adod Tilleto		323	31	0.07
Field Goal Attempts (340 ranked)					
rielu dudi Atterripts (540 rarikeu)	Poorio Fland		126	c	205
	Boogie Fland		126	6	205
Field Goal Percentage (350 ranked)	Adou Thiero		27	1	59.5
Field Goal Percentage (350 ranked)	Adou Thiero Boogie Fland		<b>27</b> 318	1 18	<b>59.5</b> 41
	Adou Thiero Boogie Fland Adou Thiero		27 318 171	1 18 8	59.5 41 91
Field Goal Percentage (350 ranked) Field Goals (347 ranked)	Adou Thiero Boogie Fland Adou Thiero Boogie Fland		27 318 171 281	18 8 14	59.5 41 91 84
Field Goal Percentage (350 ranked) Field Goals (347 ranked) Free Throw Attempts (340 ranked)	Adou Thiero Boogie Fland Adou Thiero Boogie Fland Adou Thiero		27 318 171 281 <b>61</b>	18 8 14 3	59.5 41 91 84 98
Field Goal Percentage (350 ranked) Field Goals (347 ranked)	Adou Thiero Boogie Fland Adou Thiero Boogie Fland		27 318 171 281	18 8 14	59.5 41 91 84
Field Goal Percentage (350 ranked) Field Goals (347 ranked) Free Throw Attempts (340 ranked)	Adou Thiero Boogie Fland Adou Thiero Boogie Fland Adou Thiero		27 318 171 281 <b>61</b>	18 8 14 3	59.5 41 91 84 98
Field Goal Percentage (350 ranked)  Field Goals (347 ranked)  Free Throw Attempts (340 ranked)  Free Throw Percentage (350 ranked)	Adou Thiero Boogie Fland Adou Thiero Boogie Fland Adou Thiero Boogie Fland		27 318 171 281 61 154	1 18 8 14 3 14	59.5 41 91 84 98 82.8
Field Goal Percentage (350 ranked)  Field Goals (347 ranked)  Free Throw Attempts (340 ranked)  Free Throw Percentage (350 ranked)	Adou Thiero Boogie Fland Adou Thiero Boogie Fland Adou Thiero Boogie Fland Adou Thiero Boogie Fland Adou Thiero		27 318 171 281 61 154 107	1 18 8 14 3 14 7	59.5 41 91 84 <b>98</b> 82.8 66
Field Goal Percentage (350 ranked)  Field Goals (347 ranked)  Free Throw Attempts (340 ranked)  Free Throw Percentage (350 ranked)  Free Throws (342 ranked)	Adou Thiero Boogie Fland		27 318 171 281 61 154 107 342	1 18 8 14 3 14 7 17	59.5 41 91 84 98 82.8 66 48
Field Goal Percentage (350 ranked)  Field Goals (347 ranked)  Free Throw Attempts (340 ranked)  Free Throw Percentage (350 ranked)  Free Throws (342 ranked)	Adou Thiero Boogie Fland Adou Thiero Boogie Fland Adou Thiero Boogie Fland Adou Thiero Boogie Fland D.J. Wagner		27 318 171 281 61 154 107 342 63	1 18 8 14 3 14 7 17	59.5 41 91 84 98 82.8 66 48 34:33
Field Goal Percentage (350 ranked)  Field Goals (347 ranked)  Free Throw Attempts (340 ranked)  Free Throw Percentage (350 ranked)  Free Throws (342 ranked)  Minutes Per Game (350 ranked)	Adou Thiero Boogie Fland D.J. Wagner Boogie Fland Adou Thiero		27 318 171 281 61 154 107 342 63 95	1 18 8 14 3 14 7 17 1 1 3	59.5 41 91 84 98 82.8 66 48 34:33 33:56
Field Goal Percentage (350 ranked)  Field Goals (347 ranked)  Free Throw Attempts (340 ranked)  Free Throw Percentage (350 ranked)  Free Throws (342 ranked)  Minutes Per Game (350 ranked)  Points (345 ranked)	Adou Thiero Boogie Fland D.J. Wagner Boogie Fland Adou Thiero Boogie Fland		27 318 171 281 61 154 107 342 63 95 198 229	1 18 8 14 3 14 7 17 1 1 3 12 15	59.5 41 91 84 98 82.8 66 48 34:33 33:56 254 248
Field Goal Percentage (350 ranked)  Field Goals (347 ranked)  Free Throw Attempts (340 ranked)  Free Throw Percentage (350 ranked)  Free Throws (342 ranked)  Minutes Per Game (350 ranked)	Adou Thiero Boogie Fland D.J. Wagner Boogie Fland Adou Thiero Boogie Fland Adou Thiero Adou Thiero		27 318 171 281 61 154 107 342 63 95 198 229 110	1 18 8 14 3 14 7 17 1 3 12 15 10	59.5 41 91 84 98 82.8 66 48 34:33 33:56 254 248 16.9
Field Goal Percentage (350 ranked)  Field Goals (347 ranked)  Free Throw Attempts (340 ranked)  Free Throw Percentage (350 ranked)  Free Throws (342 ranked)  Minutes Per Game (350 ranked)  Points (345 ranked)	Adou Thiero Boogie Fland D.J. Wagner Boogie Fland Adou Thiero Boogie Fland Adou Thiero Boogie Fland Adou Thiero Boogie Fland		27 318 171 281 61 154 107 342 63 95 198 229 110 217	1 18 8 14 3 14 7 17 1 1 3 12 15 10 16	59.5 41 91 84 98 82.8 66 48 34:33 33:56 254 248 16.9 15.5
Field Goal Percentage (350 ranked)  Field Goals (347 ranked)  Free Throw Attempts (340 ranked)  Free Throw Percentage (350 ranked)  Free Throws (342 ranked)  Minutes Per Game (350 ranked)  Points (345 ranked)  Points Per Game (989 ranked)	Adou Thiero Boogie Fland D.J. Wagner Boogie Fland Adou Thiero Boogie Fland Adou Thiero Adou Thiero		27 318 171 281 61 154 107 342 63 95 198 229 110	1 18 8 14 3 14 7 17 1 3 12 15 10	59.5 41 91 84 98 82.8 66 48 34:33 33:56 254 248 16.9
Field Goal Percentage (350 ranked)  Field Goals (347 ranked)  Free Throw Attempts (340 ranked)  Free Throw Percentage (350 ranked)  Free Throws (342 ranked)  Minutes Per Game (350 ranked)  Points (345 ranked)  Points Per Game (989 ranked)	Adou Thiero Boogie Fland Adou Thiero Boogie Fland Adou Thiero Boogie Fland Adou Thiero Boogie Fland D.J. Wagner Boogie Fland Adou Thiero Boogie Fland Adou Thiero Boogie Fland Adou Thiero Boogie Fland D.J. Wagner		27 318 171 281 61 154 107 342 63 95 198 229 110 217	1 18 8 14 3 14 7 17 1 1 3 12 15 10 16	59.5 41 91 84 98 82.8 66 48 34:33 33:56 254 248 16.9 15.5
Field Goal Percentage (350 ranked)  Field Goals (347 ranked)  Free Throw Attempts (340 ranked)  Free Throw Percentage (350 ranked)  Free Throws (342 ranked)  Minutes Per Game (350 ranked)  Points (345 ranked)  Points Per Game (989 ranked)  Rebounds (337 ranked)  Rebounds (Defensive) Per Game (346 ranked)	Adou Thiero Boogie Fland Adou Thiero Boogie Fland Adou Thiero Boogie Fland Adou Thiero Boogie Fland D.J. Wagner Boogie Fland Adou Thiero Boogie Fland Adou Thiero Boogie Fland Adou Thiero Boogie Fland Adou Thiero Boogie Fland D.J. Wagner		27 318 171 281 61 154 107 342 63 95 198 229 110 217	1 18 8 14 3 14 7 17 1 1 3 12 15 10 16	59.5 41 91 84 98 82.8 66 48 34:33 33:56 254 248 16.9 15.5
Field Goal Percentage (350 ranked)  Field Goals (347 ranked)  Free Throw Attempts (340 ranked)  Free Throw Percentage (350 ranked)  Free Throws (342 ranked)  Minutes Per Game (350 ranked)  Points (345 ranked)  Points Per Game (989 ranked)  Rebounds (337 ranked)  Rebounds (Defensive) Per Game (346 ranked)  Rebounds (Offensive) Per Game (349 ranked)	Adou Thiero Boogie Fland Adou Thiero Boogie Fland Adou Thiero Boogie Fland Adou Thiero Boogie Fland D.J. Wagner Boogie Fland Adou Thiero Boogie Fland Adou Thiero Boogie Fland Adou Thiero Boogie Fland D.J. Wagner		27 318 171 281 61 154 107 342 63 95 198 229 110 217	1 18 8 14 3 14 7 17 1 1 3 12 15 10 16	59.5 41 91 84 98 82.8 66 48 34:33 33:56 254 248 16.9 15.5
Field Goal Percentage (350 ranked)  Field Goals (347 ranked)  Free Throw Attempts (340 ranked)  Free Throw Percentage (350 ranked)  Free Throws (342 ranked)  Minutes Per Game (350 ranked)  Points (345 ranked)  Points Per Game (989 ranked)  Rebounds (337 ranked)  Rebounds (Defensive) Per Game (346 ranked)  Rebounds (Offensive) Per Game (349 ranked)  Rebounds Per Game (346 ranked)	Adou Thiero Boogie Fland D.J. Wagner Boogie Fland Adou Thiero Boogie Fland Adou Thiero Boogie Fland D.J. Wagner		27 318 171 281 61 154 107 342 63 95 198 229 110 217 937	1 18 8 14 3 14 7 17 1 3 12 15 10 16 52	59.5 41 91 84 98.8 82.8 66 48 34:33 33:56 254 248 16.9 15.5 10.4
Field Goal Percentage (350 ranked)  Field Goals (347 ranked)  Free Throw Attempts (340 ranked)  Free Throw Percentage (350 ranked)  Free Throws (342 ranked)  Minutes Per Game (350 ranked)  Points (345 ranked)  Points Per Game (989 ranked)  Rebounds (337 ranked)  Rebounds (Defensive) Per Game (346 ranked)  Rebounds (Offensive) Per Game (349 ranked)	Adou Thiero Boogie Fland D.J. Wagner Adou Thiero		27 318 171 281 61 154 107 342 63 95 198 229 110 217 937	1 18 8 14 3 14 7 17 1 1 3 12 15 10 16 52	59.5 41 91 84 98 82.8 66 48 34:33 33:56 254 248 16.9 15.5 10.4
Field Goal Percentage (350 ranked)  Field Goals (347 ranked)  Free Throw Attempts (340 ranked)  Free Throw Percentage (350 ranked)  Free Throws (342 ranked)  Minutes Per Game (350 ranked)  Points (345 ranked)  Points Per Game (989 ranked)  Rebounds (337 ranked)  Rebounds (Defensive) Per Game (346 ranked)  Rebounds (Offensive) Per Game (349 ranked)  Rebounds Per Game (346 ranked)  Steals (330 ranked)	Adou Thiero Boogie Fland D.J. Wagner Adou Thiero Boogie Fland		27 318 171 281 154 107 342 63 95 198 229 110 217 937	1 18 8 14 3 14 7 17 1 3 12 15 10 16 52	59.5 41 91 84 98 82.8 66 48 34:33 33:56 254 248 16.9 15.5 10.4
Field Goal Percentage (350 ranked)  Field Goals (347 ranked)  Free Throw Attempts (340 ranked)  Free Throw Percentage (350 ranked)  Free Throws (342 ranked)  Minutes Per Game (350 ranked)  Points (345 ranked)  Points Per Game (989 ranked)  Rebounds (337 ranked)  Rebounds (Defensive) Per Game (346 ranked)  Rebounds (Offensive) Per Game (349 ranked)  Rebounds Per Game (346 ranked)	Adou Thiero Boogie Fland D.J. Wagner Adou Thiero Boogie Fland Adou Thiero Boogie Fland D.J. Wagner Adou Thiero Boogie Fland Adou Thiero		27 318 171 281 154 107 342 63 95 198 229 110 217 937	1 18 8 14 7 17 1 3 12 15 10 16 52	59.5 41 91 84 98 82.8 66 48 34:33 33:56 254 248 16.9 15.5 10.4
Field Goal Percentage (350 ranked)  Field Goals (347 ranked)  Free Throw Attempts (340 ranked)  Free Throw Percentage (350 ranked)  Free Throws (342 ranked)  Minutes Per Game (350 ranked)  Points (345 ranked)  Points Per Game (989 ranked)  Rebounds (337 ranked)  Rebounds (Defensive) Per Game (346 ranked)  Rebounds (Offensive) Per Game (349 ranked)  Rebounds Per Game (346 ranked)  Steals (330 ranked)	Adou Thiero Boogie Fland Adou Thiero Boogie Fland Adou Thiero Boogie Fland Adou Thiero Boogie Fland D.J. Wagner Boogie Fland Adou Thiero Boogie Fland Adou Thiero Boogie Fland Adou Thiero Boogie Fland D.J. Wagner Adou Thiero Boogie Fland Adou Thiero Boogie Fland Adou Thiero Boogie Fland Adou Thiero Boogie Fland		27 318 171 281 61 154 107 342 63 95 198 229 110 217 937	1 18 8 14 3 14 7 17 1 3 12 15 10 16 52	59.5 41 91 84 98 82.8 66 48 34:33 33:56 254 248 16.9 15.5 10.4
Field Goal Percentage (350 ranked)  Field Goals (347 ranked)  Free Throw Attempts (340 ranked)  Free Throw Percentage (350 ranked)  Free Throws (342 ranked)  Minutes Per Game (350 ranked)  Points (345 ranked)  Points Per Game (989 ranked)  Rebounds (337 ranked)  Rebounds (Defensive) Per Game (346 ranked)  Rebounds (Offensive) Per Game (349 ranked)  Rebounds Per Game (346 ranked)  Steals (330 ranked)	Adou Thiero Boogie Fland D.J. Wagner Adou Thiero Boogie Fland Adou Thiero Boogie Fland D.J. Wagner Adou Thiero Boogie Fland Adou Thiero		27 318 171 281 154 107 342 63 95 198 229 110 217 937	1 18 8 14 7 17 1 3 12 15 10 16 52	59.5 41 91 84 98 82.8 66 48 34:33 33:56 254 248 16.9 15.5 10.4
Field Goal Percentage (350 ranked)  Field Goals (347 ranked)  Free Throw Attempts (340 ranked)  Free Throw Percentage (350 ranked)  Free Throws (342 ranked)  Minutes Per Game (350 ranked)  Points (345 ranked)  Points Per Game (989 ranked)  Rebounds (337 ranked)  Rebounds (Defensive) Per Game (346 ranked)  Rebounds (Offensive) Per Game (349 ranked)  Rebounds Per Game (346 ranked)  Steals (330 ranked)  Steals Per Game (331 ranked)	Adou Thiero Boogie Fland Adou Thiero Boogie Fland Adou Thiero Boogie Fland Adou Thiero Boogie Fland D.J. Wagner Boogie Fland Adou Thiero Boogie Fland Adou Thiero Boogie Fland Adou Thiero Boogie Fland D.J. Wagner Adou Thiero Boogie Fland Adou Thiero Boogie Fland Adou Thiero Boogie Fland Adou Thiero Boogie Fland		27 318 171 281 61 154 107 342 63 95 198 229 110 217 937	1 18 8 14 7 17 1 3 12 15 10 16 52	59.5 41 91 84 98 82.8 66 48 34:33 33:56 254 248 16.9 15.5 10.4
Field Goal Percentage (350 ranked)  Field Goals (347 ranked)  Free Throw Attempts (340 ranked)  Free Throw Percentage (350 ranked)  Free Throws (342 ranked)  Minutes Per Game (350 ranked)  Points (345 ranked)  Points Per Game (989 ranked)  Rebounds (337 ranked)  Rebounds (Defensive) Per Game (346 ranked)  Rebounds (Offensive) Per Game (349 ranked)  Rebounds (330 ranked)  Steals (330 ranked)  Steals Per Game (331 ranked)  Three Point Attempts (339 ranked)	Adou Thiero Boogie Fland Adou Thiero Boogie Fland Adou Thiero Boogie Fland Adou Thiero Boogie Fland D.J. Wagner Boogie Fland Adou Thiero Boogie Fland Adou Thiero Boogie Fland Adou Thiero Boogie Fland D.J. Wagner Adou Thiero Boogie Fland Adou Thiero Boogie Fland Adou Thiero Boogie Fland Adou Thiero Boogie Fland		27 318 171 281 61 154 107 342 63 95 198 229 110 217 937	1 18 8 14 7 17 1 3 12 15 10 16 52	59.5 41 91 84 98 82.8 66 48 34:33 33:56 254 248 16.9 15.5 10.4
Field Goal Percentage (350 ranked)  Field Goals (347 ranked)  Free Throw Attempts (340 ranked)  Free Throw Percentage (350 ranked)  Free Throws (342 ranked)  Minutes Per Game (350 ranked)  Points (345 ranked)  Points Per Game (989 ranked)  Rebounds (Defensive) Per Game (346 ranked) Rebounds (Offensive) Per Game (349 ranked) Rebounds Per Game (346 ranked) Steals (330 ranked)  Steals (330 ranked)  Three Point Attempts (339 ranked) Three Point Percentage (131 ranked) Three Point Percentage (131 ranked) Three Pointers Per Game (347 ranked)	Adou Thiero Boogie Fland D.J. Wagner Adou Thiero Boogie Fland Adou Thiero Boogie Fland Adou Thiero Boogie Fland Adou Thiero Boogie Fland Boogie Fland Boogie Fland Boogie Fland		27 318 171 281 61 154 107 342 63 95 198 229 110 217 937	1 18 8 14 3 14 7 17 1 3 12 15 10 16 52	59.5 41 91 84 98 82.8 66 48 34:33 33:56 254 248 16.5 10.4
Field Goal Percentage (350 ranked)  Field Goals (347 ranked)  Free Throw Attempts (340 ranked)  Free Throw Percentage (350 ranked)  Free Throws (342 ranked)  Minutes Per Game (350 ranked)  Points (345 ranked)  Points Per Game (989 ranked)  Rebounds (Defensive) Per Game (346 ranked)  Rebounds (Offensive) Per Game (349 ranked)  Rebounds Per Game (346 ranked)  Steals (330 ranked)  Steals (330 ranked)  Three Point Attempts (339 ranked)  Three Point Percentage (131 ranked)  Three Point Percentage (131 ranked)  Three Point FGM (350 ranked)	Adou Thiero Boogie Fland D.J. Wagner Adou Thiero Boogie Fland Boogie Fland Boogie Fland		27 318 171 281 61 154 107 342 63 95 198 229 110 217 937	1 18 8 14 7 17 1 3 12 15 10 16 52	59.5 41 91 84 98 82.8 66 48 34:33 33:56 254 248 16.9 15.5 10.4
Field Goal Percentage (350 ranked)  Field Goals (347 ranked)  Free Throw Attempts (340 ranked)  Free Throw Percentage (350 ranked)  Free Throws (342 ranked)  Minutes Per Game (350 ranked)  Points (345 ranked)  Points Per Game (989 ranked)  Rebounds (Defensive) Per Game (346 ranked) Rebounds (Offensive) Per Game (349 ranked) Rebounds Per Game (346 ranked) Steals (330 ranked)  Steals (330 ranked)  Three Point Attempts (339 ranked) Three Point Percentage (131 ranked) Three Point Percentage (131 ranked) Three Pointers Per Game (347 ranked)	Adou Thiero Boogie Fland D.J. Wagner Adou Thiero Boogie Fland Adou Thiero Boogie Fland Adou Thiero Boogie Fland Adou Thiero Boogie Fland Boogie Fland Boogie Fland Boogie Fland		27 318 171 281 61 154 107 342 63 95 198 229 110 217 937	1 18 8 14 7 17 1 3 12 15 10 16 52	59.5 41 91 84 98 82.8 66 48 34:33 33:56 254 248 16.9 15.5 10.4

						_							
TEAM		GELL	AN	OU	5	<b>ST</b> .	TS.						
RECORD BREAK													
At Bud Walton Ar On The Road	ena			<b>-25:</b> 8 <b>-25:</b> 1			l Era: l Era:						
Neutral Site				<b>-25:</b> 1			l Era:						
White "Razorbac			2024	<b>-25:</b> 1	0-2		l Era:						
White '94 "Razor	backs"	Uni		-25: C			l Era:						
White "Hog" Uni Cardinal "Arkans	as" Ilni			<b>-25:</b> 0 <b>-25:</b> 1			l Era: l Era:						
Cardinal '94 "Razo		' Uni		<b>-25:</b> (			l Era:						
STARTING THE (	SAME												
When ARK wins t			2024	<b>-25:</b> 1	0-4	Ca	l Era:	10-4					
When OPP wins t				<b>-25:</b> 1			l Era:						
When ARK scores When OPP scores				<b>-25:</b> 8 <b>-25:</b> 3			l Era: l Era:						
			2024	- <b>23.</b> 3	)-J	Ca	I EI a.	3-3					
LEADS AND DEFICITS Leading at the half 2024-25: 7-0 Cal Era: 7-0													
• 2024-25: home: 6-0   road: 0-0   neutral 1-0													
Frailing at the half 2024-25: 4-4 Cal Era: 4-4  • 2024-25: home: 2-1   road: 1-1   neutral 1-2													
2024 • Tied at the half			road: <b>024-25</b>		neuti		! <b>ra:</b> 0-1						
• 2024-	<b>25:</b> hom	e: 0-0	road:	0-0 [	neut	ral 0-	-0						
'24-25 W/ 10:00	) left	Leadin	ig: 10-0	Tra	iling:	1-5	Tied:	0-0					
• Cal Era '24-25 W/ 5:00			<b>g: 10-0</b>										
• Cal Era			ıg: 10-0 <b>g: 10-0</b>										
'24-25 W/ 2:00	left	Leadin	ig: 10-0	Tra	iling:	: 0-5	Tied:	: 1-0					
• Cal Era	2 (0 1	Leadin	g: 10-0	Trail	ling:	0-4	Tied:	1-0					
1 Possession GMS GMS decided by	3 (3 pts o 4-to-10	r less) nts	2024 2024	-25: 2 -25: 0	'-0 )-3	Ca	l Era: l Era:	2-0 0-3					
GMS decided by			2024	<b>-25:</b> 5	i-1		l Era:						
GMS decided by	21-plus į		2024	<b>-25:</b> 4	<b>l-1</b>		l Era:						
Overtime games			2024	<b>-25:</b> (	)-0	Ca	l Era:	0-0					
PLAYER SCORIN													
1 Hog in Double F 2 Hogs in Double		c		<b>-25:</b> 0 <b>-25:</b> 2			l Era: l Era:						
3 Hogs in Double				<b>-25:</b> 3			l Era:						
4 Hogs in Double	: Figure:	S	2024	<b>-25:</b> 3	B-1	Ca	l Era:	3-1					
5 Hogs in Double				-25: 1			l Era:						
6 Hogs in Double 7 Hogs in Double				<b>-25:</b> 1 <b>-25:</b> 2			l Era: l Era:						
8+ Hogs in Doub				<b>-25:</b> (			l Era:						
1 Hog Scores 20+				-25: 4			l Era:						
2 Hogs Score 20- 3+ Hogs Score 20				<b>-25:</b> 3 <b>-25:</b> 0			l Era: l Era:						
SCORING		<b>ADK</b>			, 0	OP		0 0					
	<b>'24-25:</b> 0	ARK -O Cal	<b>Era:</b> 0-0	124	<b>1-25:</b> 1		Cal Era	: 1-0					
	<b>24-25:</b> 0		Era: 0-0		1-25: 1		Cal Era						
	<b>24-25:</b> 0		Era: 0-1		1-25: 1		Cal Era						
	<b>'24-25:</b> 1-: <b>'24-25:</b> 4-		Era: 1-3 Era: 4-1		1-25: { 1-25: <i>{</i>		Cal Era Cal Era						
	<b>24-25:</b> 2-						Cal Era						
90-99 pts	<b>'24-25:</b> 3		<b>Era:</b> 3-0		1-25: (		Cal Era						
•	<b>'24-25:</b> 1-	0 Cal	<b>Era:</b> 1-0	'24	1-25: (		Cal Era	: 0-0					
ARK SHOOTING		FG%				3PT							
	'24-25: 7- '24-25: 4-		<b>Era:</b> 7-0 <b>Era:</b> 4-2		1-25: ( 1-25: :		Cal Era Cal Era						
	<b>24-25.</b> 4 <b>24-25:</b> 0		Era: 0-3		1-25: 2		Cal Era						
20% - 29.9%	<b>'24-25:</b> 0	-0 Cal	Era: 0-0	'24	1-25:	4-4	Cal Era	: 4-4					
19.9% or Worse	<b>'24-25:</b> 0	-0 Cal	<b>Era:</b> 0-0	'24	1-25: (	0-1	Cal Era	: 0-1					
OPP SHOOTING		FG%				3PT							
	'24-25: 2-		Era: 2-0		1-25: (		Cal Era						
	'24-25: 4- '24-25: 4-		<b>Era:</b> 4-3 <b>Era:</b> 4-2		1-25: 2 1-25: 2		Cal Era Cal Era						
	<b>'24-25:</b> 1-		Era: 1-0		1-25:		Cal Era						
19.9% or Worse	<b>'24-25:</b> 0	-0 Cal	<b>Era:</b> 0-0	'24	1-25: 4	4-0	Cal Era	: 4-0					
REBOUNDING/T	URNOVI	ERS											
Out-rebounding		nt		<b>-25</b> : 9			l Era:						
Out-rebounded t Rebounds are ev				<b>-25:</b> 1 <b>-25:</b> 1			l Era: l Era:						
Grabbing 10+ off				<b>-25</b> : 2			l Era:						
Forcing 15+ turno				<b>-25:</b> 6			l Era:						
Committing less	than 15	10	2024	<b>-25:</b> 8	3-4	Ca	l Era:	ช-4					
BY MONTH													
In November In December				-25: 5			l Era:						
In Jecember In January				<b>-25:</b> 6 <b>-25:</b> 0			l Era: l Era:						
In February			2024	<b>-25:</b> 0	)-0	Ca	l Era:	0-0					
In March				-25: 0			l Era:						
In April			2024	<b>-25:</b> 0	J-U	Ca	l Era:	U-U					



# **2024-25 SEC STANDINGS**

Thru Jan.12, 2025



PCT.	HOME	AWAY	OVERALL	PCT.	HOME	ROAD	NEUTRAL	STRK
000	1-0	2-0	14-2	.875	7-0	4-1	3-1	W8
000	1-0	2-0	15-1	.938	7-0	2-1	6-0	W8
000	2-0	1-0	14-2	.875	9-0	2-1	3-1	W3
.667	1-0	1-1	15-1	.938	8-0	2-1	5-0	W2
.667	2-0	0-1	14-2	.875	11-0	1-1	2-1	W2
.667	1-0	1-1	13-3	.813	10-0	1-2	2-1	W1
.667	1-1	1-0	14-2	.975	8-1	3-0	3-1	L1
.667	2-0	0-1	13-3	.813	13-0	0-2	0-1	W2
.667	1-0	1-1	15-1	.938	9-0	3-1	3-0	W1
.667	1-1	1-0	13-3	.813	8-1	1-1	4-1	L1
.333	0-1	1-1	13-3	.813	8-1	2-1	3-1	L2
000	0-2	0-1	11-5	.688	8-2	11	2-2	L3
000	0-1	0-2	11-5	.688	9-1	1-2	1-2	L3
000	0-1	0-2	13-3	.813	8-1	0-2	5-0	L3
000	0-2	0-1	10-6	.625	8-3	1-2	1-1	L3
000	0-2	0-1	11-5	.688	8-3	1-1	2-1	L3
	000 000 000 .667 .667 .667 .667 .667 .66	000 1-0 000 1-0 000 2-0 .667 1-0 .667 2-0 .667 1-1 .667 2-0 .667 1-1 .667 1-1 .333 0-1 000 0-2 000 0-1 000 0-2	000         1-0         2-0           000         1-0         2-0           000         2-0         1-0           .667         1-0         1-1           .667         2-0         0-1           .667         1-0         1-1           .667         1-1         1-0           .667         1-0         0-1           .667         1-0         1-1           .667         1-0         1-1           .667         1-1         1-0           .333         0-1         1-1           000         0-2         0-1           000         0-1         0-2           000         0-1         0-2           000         0-2         0-1	000         1-0         2-0         14-2           000         1-0         2-0         15-1           000         2-0         1-0         14-2           .667         1-0         1-1         15-1           .667         2-0         0-1         14-2           .667         1-0         1-1         13-3           .667         1-1         1-0         14-2           .667         2-0         0-1         13-3           .667         1-0         1-1         15-1           .667         1-1         1-0         13-3           .333         0-1         1-1         13-3           000         0-2         0-1         11-5           000         0-1         0-2         11-5           000         0-1         0-2         13-3           000         0-1         0-2         13-3           000         0-2         0-1         10-6	000         1-0         2-0         14-2         .875           000         1-0         2-0         15-1         .938           000         2-0         1-0         14-2         .875           .667         1-0         1-1         15-1         .938           .667         2-0         0-1         14-2         .875           .667         1-0         1-1         13-3         .813           .667         1-1         1-0         14-2         .975           .667         2-0         0-1         13-3         .813           .667         1-0         1-1         15-1         .938           .667         1-1         1-0         13-3         .813           .667         1-1         1-0         13-3         .813           .667         1-1         1-0         13-3         .813           .667         1-1         1-0         13-3         .813           .000         0-2         0-1         11-5         .688           .000         0-1         0-2         11-5         .688           .000         0-1         0-2         13-3         .813	000         1-0         2-0         14-2         .875         7-0           000         1-0         2-0         15-1         .938         7-0           000         2-0         1-0         14-2         .875         9-0           .667         1-0         1-1         15-1         .938         8-0           .667         2-0         0-1         14-2         .875         11-0           .667         1-0         1-1         13-3         .813         10-0           .667         1-1         1-0         14-2         .975         8-1           .667         2-0         0-1         13-3         .813         13-0           .667         1-0         1-1         15-1         .938         9-0           .667         1-0         1-1         15-1         .938         9-0           .667         1-1         1-0         13-3         .813         8-1           .333         0-1         1-1         13-3         .813         8-1           .000         0-2         0-1         11-5         .688         8-2           .000         0-1         0-2         13-3         .813	000         1-0         2-0         14-2         .875         7-0         4-1           000         1-0         2-0         15-1         .938         7-0         2-1           000         2-0         1-0         14-2         .875         9-0         2-1           .667         1-0         1-1         15-1         .938         8-0         2-1           .667         2-0         0-1         14-2         .875         11-0         1-1           .667         1-0         1-1         13-3         .813         10-0         1-2           .667         1-1         1-0         14-2         .975         8-1         3-0           .667         1-0         1-1         15-1         .938         9-0         3-1           .667         1-0         1-1         15-1         .938         9-0         3-1           .667         1-0         1-1         15-1         .938         9-0         3-1           .667         1-1         1-0         13-3         .813         8-1         1-1           .333         0-1         1-1         13-3         .813         8-1         2-1	000         1-0         2-0         14-2         .875         7-0         4-1         3-1           000         1-0         2-0         15-1         .938         7-0         2-1         6-0           000         2-0         1-0         14-2         .875         9-0         2-1         3-1           .667         1-0         1-1         15-1         .938         8-0         2-1         5-0           .667         2-0         0-1         14-2         .875         11-0         1-1         2-1           .667         1-0         1-1         13-3         .813         10-0         1-2         2-1           .667         1-1         1-0         14-2         .975         8-1         3-0         3-1           .667         2-0         0-1         13-3         .813         13-0         0-2         0-1           .667         1-0         1-1         15-1         .938         9-0         3-1         3-0           .667         1-0         1-1         15-1         .938         9-0         3-1         3-0           .667         1-1         1-0         13-3         .813         8-1

**AP (Jan. 12)** 

COACHES (Jan. 12)

TBA

TBA

SEC SCHEDULE											
TUESDAY, JANUARY 14	TV	СТ									
Ole Miss at Alabama	ESPNU	6:00p									
Mississippi State at Auburn	SEC	6:00p									
Texas A&M at Kentucky	ESPN2	6:00p									
Missouri at Florida	ESPNU	8:00p									
Arkansas at LSU	SEC	8:00p									
WEDNESDAY, JANUARY 15	TV	СТ									
South Carolina at Vanderbilt	SEC	5:00p									
Georgia at Tennessee	SEC	7:00p									
Texas at Oklahoma	SEC	9:00p									
SATURDAY, JANUARY 18	TV	СТ									
Alabama at Kentucky	ESPN	11:00a									
Auburn at Georgia	SEC	12:00p									
Texas at Florida	ESPN/2	1/3:00p									
Tennessee at Vanderbilt	SEC	2:30p									
South Carolina at Oklahoma	ESPN2/U	3:00p									
Arkansas at Missouri	SEC	5:00p									
Ole Miss at Mississippi State	ESPN/2	5:00p									
LSU at Texas A&M	SEC	7:30p									

III	10 I	3 A M	WIN.	e DV		'FV
HO	•	KΔN	KIN	6 BY	W F	FK

וטוו	IAMAN GÇ	NU DI WE	LN
WEEK	AP	COACH	NET
Preseason	16	16	No Poll
Nov. 11	18	21	No Poll
Nov. 18	20	24	No Poll
Nov. 25	19	21	No Poll
Dec. 2	RV (#27)	RV (#33)	51_
Dec. 9	RV (#31)	RV (#42)	49
Dec. 16	RV (#27)	RV (#32)	47_
Dec. 23	23	RV (#29)	47_
Dec. 30	23	RV (#27)	43_
Jan. 6	RV (#28)	RV (#39)	40
Jan 12	TRD	TRD	TRD

	ARKANSAS IN THE POLLS														
ı	Ranking in AP Poll unless " * " indicating <u>only ranked</u> in the Coaches Poll														
		Overall	H	A	N	Last Meeting	Last Win								
	As #1	16-4	8-0	6-2	2-2	W, 97-79 vs #14 Georgetown @MEM (11/27/94)	Same								
	As #2	38-4	17-1	7-0	14-3	W, 76-72 vs #2 Duke @NCAA (4/4/94)	Same								
	As #3	29-5	13-0	10-5	6-0	W, 97-79 vs Tennessee (1/7/95)	Same								
	As #4	13-2	8-0	3-2	2-0	W, 94-71 at Missouri (12/3/94)	Same								
	As #5	13-8	1-1	2-4	10-3	L (OT), 95-93 vs #3 Kentucky @SEC (3/12/95)									
	As #6	18-3	6-0	5-0	7-3	L, 89-78 vs #1 UCLA @NCAA (4/3/95)	75-68 vs #4 N. Carolina @NCAA (4/1/95)								
	As #7	18-1	4-0	7-0	7-1	W, 68-66 vs Auburn (3/4/95)	Same								
	As #8	9-10	6-1	1-5	2-4	L, 78-71 vs LSU @SEC (3/13/21)	70-64 vs Missouri @SEC (3/12/21)								
	As #9	27-7	7-1	6-2	15-4	L, 60-57 at LSU (12/28/22)	88-78 vs Oklahoma (12/10/22) @ Tulsa								
	As #10		11-1	2-1	7-2	W, 85-51 vs UNC Asheville (12/21/22)	Same								
	As #11		12-2	6-4	4-0	W, 99-58 vs San Jose St (12/03/22)	Same								
	As #12		11-0	8-5	2-4	L, 88-66 vs Oklahoma (12/11/21)	86-66 vs Charlotte (12/8/21)								
	As #13		12-1	3-5	3-0		74-68 vs #20 Missouri (1/4/23)								
	As #14		16-1	8-2	8-3	L, 78-72 vs UNCG (11/17*23)	86-77 vs Old Dominion (11/13/23)								
	As #15		4-2	9-2	3-2	L, 97-84 at Vanderbilt (1/14/23)	90-68 vs Tennessee State (11/17/00)								
	As #16		13-0	3-4	2-2	L, 72-67 vs Baylor @ Dallas (11/09/24)	Same								
	As #17		5-0		****8-7	W, 69-78 vs #9 Duke @NCAA (3/26/22)	74-68 vs #1 Gonzaga @NCAA (3/24/22)								
	As #18		*11-4	8-4	2-1	W, 65-49 vs Troy (11/13/24)	Same								
	As #19		9-2	3-3	5-3		109-35 vs UMES (11/25/24)								
	As #20		**13-0		****13-6	W, 79-67 vs Little Rock (11/22/24)	Same								
		6-4	3-0	0-1	3-3	L, 87-78 vs #15 N. Carolina @NCAA (3/21/15)									
	As #22		4-1	2-3	2-1		84-79 (OT) vs Miss State @ŞEÇ (3/6/99)								
l	As #23		5-0	2-2	0-0	L, 76-52 vs #1 Tennessee (1/4/25)	58-48 vs #16 Tennessee (2/19/22)								
ĺ	As #24		4-0	3-0	0-1	L, 89-81 vs Hofstra @ NLR (12/18/21)	Same								
I	As #25		6-0	0-3	0-1	W, 69-57 vs Ole Miss (01/21/23)	Same								
I	TOT.	446-135	209-18	110-61	127-56	L, 76-52 at #1 Tennessee (1/4/25)	92-62 vs Oakland (12/30/24)								

ADVANCAC IN THE DOLLC

ARKANSAS VERSUS THE POLLS Ranking in AP Poll unless "*" indicating only ranked in the Coaches Poll												
Vs Overall		N N	Last Meeting	Last Win								
Vs #1 3-12	1-2 0-3	2-7	L, 76-52 at Tennessee (1/4/25)	74-68 vs Gonzaga @NCAA (03/24/22)								
Vs #2 6-9	5-2 0-6	1-1	L, 86-83 at Alabama (2/25/23)	Same								
Vs #3 0-15	0-1 0-3	0-11	L, 81-72 vs Baylor @ NCAA (3/29/21)									
Vs #4 6-13	2-3 1-7	3-3	W, 72-71 vs Kansas @ NCAA (3/18/23)	Same								
Vs #5 4-4	4-1 0-1	0-2	W, 74-71 vs Texas A&M (1/27/16)	Same								
Vs #6 7-12	4-4 0-5	3-3	L, 63-57 vs Kentucky (1/27/24)	75-73 vs Kentucky (2/26/22)								
Vs #7 2-5	2-0 0-1	0-4	W, 80-75 vs Duke *11/29/23)	Same								
Vs #8 3-7	2-2 1-3	0-2	L, 71-63 vs Florida (1119/25)	88-61 vs Alabama (1/6/07)								
Vs #9 2-6	0-0 1-4	1-2	L, 78-69 vs Duke @NCAA (3/26/22)	91-82 vs Arizona @NCAA (4/2/94)								
Vs #10 5-6	2-2 2-1	1-3	L, 88-65 vs UConn @NCAA (03/23/23)	(OT), 86-81 at Missouri (2/13/21)								
Vs #11 5-8	2-2 1-4	2-2	L (OT), 79-76 vs Auburn (2/4/20)	104-93 vs Missouri (12/5/95)								
Vs #12 7-10	2-2 2-5	*3-3	L, 75-57 at Tennessee (2/28/23)	Same								
Vs #13 6-4	3-0 0-2	3-2	L, 78-74 at Tennessee (3/5/22)	87-85 vs Kentucky (1/14/14)								
Vs #14 6-8	3-2 0-3	3-3	W, 89-87 vs Michigan (12/10/24)	Same								
Vs #15 3-5	3-0 0-2	0-3	L, 87-78 vs N. Carolina @NCAA (3/21/15)	98-88 vs Mississippi State (1/7/12)								
Vs #16 4-9	2-2 0-6	2-1	L, 92-88 OT at Alabama (3/9/24)	Same								
Vs #17 4-4	1-2 1-1	2-1	L, 67-64 at Baylor (1/28/23)	(OT), 78-74 vs San Diego St (11/23/22)								
Vs #18 5-8	1-2 2-3	2-3	L, 67-61 vs Texas A&M @SEC (3/10/23)	80-73 at Ole Miss (1-31-10)								
Vs #19 8-4	3-1 3-1	2-2	L, 79-70 vs Oklahoma @ Tulsa (12/9/23)	90-89 at LSU (2/2/19)								
Vs #20 11-5	5-2 1-2	5-1	W, 74-68 vs Missouri (1/5/23)	Same								
Vs #21 5-3	2-1 1-0	2-2	W, 68-66 vs TX Tech @NCAA (3/21/21)	Same								
Vs #22 4-3	4-1 0-2	0-0	L, 72-59 at Auburn (1/7/23)	(OT), 77-76 vs Kentucky (2/23/11)								
Vs #23 3-9	1-3 0-3	2-2	L, 73-66 vs Ole Miss (1/8/25)	106-92 (OT) vs LSU (3/3/92)								
Vs #24 2-4	1-2 *0-1 *3-3 *0-1	*1-1	*L, 90-59 at Alabama (1/16/21)	*86-72 vs Indiana @NCAA (3/21/08)								
Vs #25 4-6 TOT. 115-179	*3-3 *0-1 <b>58-42 16-70</b>	1-2 <b>41-67</b>	L, 83-51 vs Auburn (1/6/24) L, 71-63 vs #8 Florida (1/11/25)	82-74 vs Vanderbilt (1/31/12) 89-87 vs #14 Michigan @ NYC (12/10/24)								
101. 113-119	JU-42 10-10	41-01	L, 11-03 VS #0 FIUTING (1/11/23)	07-01 V3 #14 MICHIYAH @ NTC (12/10/24)								

 
 Overall H
 ARANKED ARKANSAS VERSUS RANKED OPPONENT

 48-53 18-5 4-17 26-31
 LAST VINE: #23 ARK at #1 TENN - L, 76-52 (1/4/25)
 LAST W: 74-68 v #20 MIZ (01/0 LAST W at Home: #15 ARK v #20 MIZ · W, 74-68 (01/04/23)

 LAST W on Road: #10 ARK at #18 BAMA - W, 86-80 (2/15/95)
 LAST W vs Neutral: #9 ARK vs #17 AZTECS - W, 78-74 (ot) (11/23/22)
 **LAST W:** 74-68 v #20 MIZ (01/04/23)

LACT TIME	IAAA WAN A	O TAD AF
	IOGS WON 🗵	S IUP Z5
• HOME •	• ROAD •	• NEUTRAL •
#1: Miss State 3/5/9		Georgetown 11/27/94
#2: NW (La) St 12/4/9		Duke 4/4/94
#3: Tennessee 1/7/9		Iowa 12/30/94
#4: Jackson St. 11/30/9		SMU 3/2/78
#5: Miss State 1/11/9		Alabama 3/11/95
#6: Montevallo 2/5/9		N. Carolina 4/1/95
#7: Auburn 3/4/9		Texas 3/24/90
#8 Montevallo 2/25/9		Missouri 3/12/21
#9: Oklahoma 12/10/2	2 S. Carolina 1/21/95	San Diego St. 11/23/22
#10: UNCA 12/21/2	2 Alabama 2/15/95	Oral Roberts 3/27/21
#11: San Jose St 12/03/2		Alabama St. 12/2/91
#12: Charlotte 12/7/2		St. Louis 12/26/97
#13: Missouri 01/04/2	3 S. Carolina 1/9/93	San Diego St. 12/3/81
#14: Old Dominion 11/13/2		St. John's 3/20/93
#15: Tenn State 11/27/0		LSU 03/11/22
#16: Lipscomb 11/07/2		Tennessee 3/6/98
#17: SE Mo. State 11/27/8	2 Florida 2/6/93	Gonzaga 3/24/22
#18: Troy 11/13/2	4 Florida 2/22/22	VCU 11/18/07
#19: UMES 11/25/0	7 Wake Forest 12/23/98	N. Mexico St. 11/21/98
#20: Little Rock 11/18/2	4 LSU 1/2/99	Stanford 11/22/23
#21: North Texas 12/05/0	0 (0-1)	Wofford 3/19/15
#22: Providence 1/23/9	9 Memphis 1/10/98	Miss State 3/6/99
#23: Tennessee 2/19/2	2 Missouri 2/15/22	(0-1)
#24: Florida 2/16/2	1 Ole Miss 2/14/15	-
#25: Iona 11/30/1	4 (0-1)	(0-1)

Ц	AST T	IME H	OGS W	ON \'	& TOP	25
	• H0	ME •	• RO/	Ď• _	• NEUTR	AL •
#1:	Auburn	2/9/22	-	(0-2)	Gonzaga	3/124/22
#2:	Florida	2/5/13	-	(0-6)	UCLA	3/16/78
#3:	-	(0-1)		(0-3)		(0-11)
	Oklahoma		Kentucky	2/9/94	Kansas	3/18/23
#5:	Texas A&M	1/27/16	-	(0-1)		(0-2)
#6:	Kentucky			(0-5)	Duke	4/4/9/
#7:	Duke	11/29-23		(0-1)		(0-4)
#8	Alabama	1/6/07	Kentucky	1/25/92		(0-1
#9:	-		Arizona	12/6/92	Arizona	4/2/94
#10:	Florida	2/18/06	Missouri	2/13/21	LSU	3/11/00
#11:	Missouri	12/5/95	Texas	2/1/79	Missouri	11/28/80
	Texas	2/6/82	LSU	(2-4)	Fresno St.	11/29/97
	Kentucky	1/14/14		(0-1)	Virginia	3/26/95
#14:	Auburn	2/27/18		(0-3)	Michigan	12/10/24
#15:	Miss State	1/7/12		(0-2)		(0-3)
#16:	Tennessee				Florida	3/10/06
	Ole Miss	2/5/10	Kentucky			
#18:	Vanderbilt		Ole Miss		Vanderbilt	
	Auburn	3/5/00	LSU	2/2/19		
	Missouri		Alabama	2/28/01	Marquette	
	Texas A&M		S. Carolina		Texas Tech	3/21/2
#22:	Kentucky	2/23/11		(0-1)	-	
	UAB	1/2/00		(0-1*)	Indiana *	3/21/08
#25:	Vanderbilt	1/31/12		(0-0)	Syracuse	3/19/95

# **VERSUS 2024-25 OPPONENTS**

# NON-CONFERENCE

School	Gms	Series Record	Strk	Н	Α	N	Last Meeting
Baylor	146	Arkansas Leads, 96-50	L4	53-11	37-33	6-6	N - L, 72-67 (11/09/24) @ Dallas
Central Arkansas	9	Arkansas Leads, 9-0	W9	5-0	3-0	1-0	N - W, 8-57 (12/14/24) @ NLR
Illinois	7	Arkansas Trails, 1-6	L1		0-1	1-5	N - L, 90-77 (11/28/24) @ KC
Little Rock	2	Arkansas Leads, 2-0	W2	2-0			H - W, 79-67 (11/22/24)
Lipscomb	5	Arkansas Leads, 4-0	W4	3-0		1-0	H - W, 76-60 (11/06/24)
UMES	2	Arkansas Leads, 2-0	W2	2-0			H - W, 109-35 (01/02/24)
Miami	2	Series Tied, 1-1	W1		1-0	0-1	A - W, 76-73 (12/03/24)
Michigan	8	Series Tied, 4-4	W1	2-0	0-2	2-2	N - W, 89-87 (12/10/24) @ NYC
North Carolina A&T	4	Arkansas Leads, 4-0	W4	3-0		1-0	H - W, 95-67 (12/21/24)
Oakland	3	Arkansas Leads, 3-0	W3	3-0			H - W, 92-62 (12/30/24)
Pacific	1	Arkansas Leads, 2-0	W1	1-0			H - W, 91-72 (11/18/24)
UTSA	7	Arkansas Leads, 7-0	W7	4-0	1-0	2-0	H - W, 75-60 (12/07/24)
Troy	7	Arkansas Leads, 6-1	W5	4-1		2-0	H - W, 65-49 (11/13/24)

SOUTHEASTERN CONFE	REN	1CE
--------------------	-----	-----

JOUTHLAST							
School	Gms	Series Record	Strk	Н	Α	N	Last Meeting
Alabama	68	Arkansas Leads, 36-32	L3	20-7	8-23	8-2	A - L, 86-83 (02/25/23)
<ul> <li>SEC Only</li> </ul>	58	Series Tied, 29-29		20-7	8-21	1-1	
Auburn	60	Arkansas Leads, 38-22	L1	23-6	13-15	2-1	H - L, 83-51 (01/06/24)
<ul> <li>SEC Only</li> </ul>	59	Arkansas Leads, 38-21		23-6	13-15	2-0	
Florida	43	Arkansas Trails, 15-28	L2	10-8	3-15	2-5	H - L, 71-63 (01/11/25)
<ul> <li>SEC Only</li> </ul>	SAME						
Georgia	44	Arkansas Leads, 27-17	W1	14-3	6-11	6-3	H - W, 78-75 (02/10/24)
• SEC Only	SAME						
Kentucky	50	Arkansas Trails, 14-36	L3	8-10	5-16	1-10	A - L, 111-102 (03/02/24)
• SEC Only	45	Arkansas Trails, 14-31		8-10	5-14	1-8	
LSU	79	Arkansas Leads, 43-36	W1	24-8	13-21	6-7	H - L, 94-834 (03/06/24)
• SEC Only	70	Arkansas Leads, 39-31		23-8	1220	3-3	
Ole Miss	87	Arkansas Leads, 52-35	L2	18-12	10-21	24-2	H - L, 66-73 (01/09/25)
<ul> <li>SEC Only</li> </ul>	58	Arkansas Leads. 30-29		18-11	10-19	1-0	
Mississippi State	69	Arkansas Leads, 35-34	L2	23-9	7-24	5-1	A - L, 77-67 (02/18/24)
• SEC Only	60	Series Tied, 30-30		22-8	6-22	2-0	
Missouri	62	Arkansas Leads, 35-27	W2	19-10	13-17	2-0	A - W, 91-84 (01/31/24)
<ul> <li>SEC Only</li> </ul>	25	Arkansas Leads, 16-9		9-2	5-7	1-0	
Oklahoma	31	Arkansas Leads, 17-14	L1	8-4	3-8	6-2	N - L, 79-70 (12/09/23)
<ul> <li>SEC Only</li> </ul>	-			-	-	-	
South Carolina	39	Arkansas Leads, 23-16	L1	12-6	8-8	3-2	H - L, 77-64 (01/20/24)
<ul> <li>SEC Only</li> </ul>	SAME						
Tennessee	49	Arkansas Trails, 22-27	L4	12-5	4-17	6-5	A - L, 75-52 (01/014/25)
<ul> <li>SEC Only</li> </ul>	45	Arkansas Trails, 19-26		12-5	4-17	3-4	
Texas	169	Arkansas Leads, 87-68	L1	46-22	27-42	14-4	N - L, 73-71 OT (11/09/18)
<ul> <li>SEC Only</li> </ul>	-	,		-	-	-	. ,,,,,,,
Texas A&M	169	Arkansas Leads, 108-61	W2	62-15	39-40	7-6	A - W, 78-71 (02/20/24)
<ul> <li>SEC Only</li> </ul>	23	Arkansas Leads 13-10		10-1	3-7	0-2	
Vanderbilt	44	Arkansas Leads, 29-15	L3	16-5	8-9	5-1	H - L, 85-82 (02/27/24)
· SEC Only	42	Arkansas Leads 28-14		15-5	8-8	5-1	

# AT THE SEC TOURNEY

Overall:	30-30
1st Rd:	4-10
2nd Rd:	2-2
Quarterfinal:	16-3
Semifinal:	7-9
Final: RECORD BY	1-6
RECORD BY	OPPONENT

#### Record Last Meeting 1-1 1995, W, 69-58 (Semis) 2-0 2023, W, 76-73 (2nd) Opponent Alabama Auhurn 6-3 1-9 2015, W. 60-49 (Semis Georgia 2017, L, 82-65 (Final) 2022, W, 79-67 (Semis) LSU 3-3

Ole Miss 1-0 Mississippi State 2-0 2017, W, 73-72 (Quart) 2007, W, 81-72 (Semis) Missouri Oklahoma 1-0 2021, W, 70-64 (Quart) 3-2 2018, W, 69-64 (2nd) South Carolina 3-4 2018, L, 84-66 (Semis) Tennessee Texas Texas A&M 0-2 2023, L, 67-61 (Quart) Vanderbilt 5-1 2020, W. 86-73 (1st)





# AT THE NCAA TOURNEY

Overall:	50-3!
1st Rd:	
2nd Rd:	12-10
Sweet 16:	8-6
Elite 8:	6-5
Final Four:	
Championship:	
- Regional/Final Consolations:	2-1

# **RECORD B**

Opponent	Record	Last Meeting	ı
Alahama	1-0	1991. W. 93-70 (Sweet 16)	ı
Arizona	1-0	1994 W. 91-82 (Final 4)	ı
Arizona State	1-0	1991, W. 97-90 (2nd)	ı
Baylor	0-1	2021, L, 81-72 (Elite 8)	ı
Bucknell	0-1	2006, L, 59-55 (1st)	ı
Butler	0-1	2018. L. 79-62 (1st)	ı
Cal St-Fullerton	1-0	1979. W. 61-58 (Elite 8)	ı
Cincinnati	0-1	1958. L. 97-62 (Final 4 con)	ı
Colgate	1-0	2021, W. 85-68 (1st)	ı
Connecticut	0-1	2023. L. 88-65 (Sweet 16)	ı
Davton	1-0	1990. W. 86-84 (2nd)	ı
Duke	1-2	2022, L, 78-69 (Elite 8)	ı
Georgetown	1-1	2001, L, 63-61 (1st)	ı
Georgia State	1-0	1991, W, 117-76 (1st)	ı
Gonzága	1-0	2022, W, 74-68 (Sweet 16)	ı
Holy Cross	1-0	1993, W, 94-64 (1st)	ı
Illinois	1-0	2023, W, 73-74 (1st)	ı
Indiana	1-0	2008, W, 86-72 (1st)	ı
Indiana State	0-1	1979, L, 73-71 (Elite 8)	ı
Iowa	1-1	1999, L, 82-72 (2nd)	ı
Kansas	1-1	2023, W, 72-71 (2nd)	ı
Kansas State	0-2	1982, L, 65-64 (2nd)	ı
Kentucky	0-1	1979, L, 64-59 (Final 4)	ı
LSU	0-1	1981, L, 75-56 (Sweet 16)	ı
Louisville	2-2	1989, L, 93-74 (2nd)	ı
Loyola-Marymou		1989, W, 120-101 (1st)	ı
Marquette	1-0	1996, W, 65-56 (2nd)	ı
UMass	0-1	1996, L, 79-63 (Sweet 16)	ı
Memphis	1-1	1995, W, 96-91 OT (Sweet 16)	ı
Mercer	1-0	1981, W, 73-67 (1st)	ı
Miami (Fla.)	0-1	2000, L, 75-71 (1st)	ı
Michigan	1-0	1994, W, 76-68 (Elite 8)	ı

Y	OPPONE		
	Opponent F		Last Meeting
	Murray State	1-0	1992, W, 80-60 (1st)
	Nebraska	1-0	1998. W, 74-65 (1st)
	New Mexico State		2022, W, 53-48 (2nd)
	Notre Dame	1-0	1979, W, 71-69 (Final 4)
	North Carolina	2-4	2017, L, 72-65 (2nd)
	N.C. A&T	1-0	1994, W, 94-79 (1st)
	Oklahoma State	0-2	1958. L, 65-4 (Sweet 16)
1)	Oral Roberts	1-0	2021, W, 72-70 (Sweet 16)
	Oregon	1-0	1945, W, 79-76 (Elite 8)
	Oregon State	0-1	1949, L, 56-38 (Elite 8)
	Penn State	1-0	1996, W, 86-80 (1st)
	Princeton	1-0	1990, W, 68-64 (1st)
	Purdue	1-0	1983, W, 78-68 (2nd)
	St. John's	1-1	1993, W, 80-74 (2nd)
	Seton Hall	1-0	2017, W, 77-71 (1st)
	Siena	1-0	1999, W, 94-80 (1st)
	Southern Cal	0-1	2007, L, 77-60 (1st)
	Syracuse	1-0	1995, W, 96-94 OT (2nd)
	Texas	1-0	1990, W, 88-85 (Elite 8)
	Texas Southern	1-0	1995, W, 79-78 (1st)
	Texas Tech Tulsa	1-0 1-0	2021, W, 68-66 (2nd) 1994, W. 103-84 (Sweet 16)
	UCLA	1-1	1994, W, 103-64 (Sweet 16) 1995. L. 89-78 (Final)
	Utah	0-1	1993, L, 69-76 (Fillal)
	Vermont	1-0	2022, W, 75-71 (1st)
	Villanova	0-1	1988. L. 82-74 (1st)
	Virginia	1-1	1995. W. 68-61 (Elite 8)
	Wake Forest	0-1	1977, L, 86-80 (1st)
)	Washington State		1941, L. 64-53 (Final 4)
,	Weber State	2-0	1941. L, 64-53 (Fillal 4) 1980. W. 74-63 (2nd)
	Wofford	1-0	2015. W. 56-53 (2nd*)
	Wyoming	2-0	1949. W. 61-48 (Rea con)
	myoning	20	1747, II, UI 40 (NEY CUII)







**All-Defensive** Team Honors



# ANTHONY BLACK

- · 2nd Year in NBA
- T2nd Highest Hog NBA Pick
- · 2023 1st RD/6th overall



# DANIEL GAFFORD



# **MASON JONES**

- 4th Year in NBA
- 2020 Free Agent



# **BOBBY PORTIS**

- 10th Year in NBA
- · 2021 NBA Champion
- · 2015 1st RD/22nd overall
- · 2023 Team USA Member



Sonny Weems

# **JORDAN WALSH**

- 1st Year in NBA
- 2023 2nd RD/38th overall
- 2024 NBA Champion



# **RICKY COUNCIL IV**

- · 2nd Year in NBA
- · 2023 Free Agent



# **ISAIAH JOE**

- 2020 2nd RD/49th overall



# **MOSES MOODY**

- 4th Year in NBA
- · 1st Hog to be "1 & Done"
- 2021 1st RD/14th Pick • 2022 NBA Champion



# NICK SMITH JR.

- 2nd Year in NBA
- 2023 1st RD/27th overall



# **STANLEY UMUDE**

- 3rd Year in NBA
- 2022 Free Agent



First Round **Draft Picks** 

AII-NBA **Selections** 

NBA Champions

# PROHOGS AROUND THE WORLD

Adrio Bailey	NH Ostrava (Czech Republic)
Jaylen Barford	Reggio Emilia (Italy)
Patrick Beverley	Hapoel Shlomo (Israel)
Coty Clarke	Shimane Susanoo Magic (Japan)
Jeremiah Davenport	Tamis PN'(Serbia)
Jabril Durham	AMW Arka Gdynia (Poland)
El Ellis	Iowa Wolves (G League)
Courtney Fortson	Denain ASC Voltaire (France)
Chris Lykes	Sigortam (Turkey)
Daryl Macon	Maccabi Playtika Tel-Aviv (Israel)
Dusty Hannahs	(Israel)
Delvon Johnson	Arkadia Traiskirchen (Australia)
Kamani Johnson	Memphis Hustle
Joe Johnson	Triplets (USA BIG3)
Jalen Graham	Bora (Kosovo)
Rashad Madden	Doxa Lefkadas (Greece)
Keyon Menifield	Texas Legends (G League)
JD Notae	Sportinvest Trapani (Italy)
Janerro Pargo	Triplets (USA BIG3)
Michael Qualls	Borneo (Indonesia)
Justin Smith	Hapoel Bank Yahav (Israel)
Jalen Tate	Castello (Spain)
Charles Thomas	Regatas (Argentina)
Dustin Thomas	Haremspor (Turkey)
Au'Diese Toney	Kolossos HH (Greece)

Shenzhen Leopards (China)





# JOHN CALIPARI ARKANSAS HEAD COACH Clarion, 1982

# 2015 NAISMITH BASKETBALL HALL OF FAME INDUCTEE

- 5x NCAA NATIONAL COACH OF THE YEAR ('96, '08, '09, '10, '15)
  - ^ 3x Naismith (1996, 2008, 2015)
  - ^ 3x NABC (1996, 2009, 2015)
  - ^ 2x Basketball Times (1996, 2015)
  - ^ 2x Adolph Rupp Cup (2010, 2015)
  - ^ AP (2015)
  - ^ Jim Phelan (2009)
  - ^ Sports Illustated (2009)
- 4x SEC Coach of the Year (2010, 2012, 2015, 2020)
- 3x C-USA Coach of the Year (2006, 2008, 2009)
- 3x A10 Coach of the Year (1993, 1994, 1996)

## **ON-COURT SUCCESS**

A "players-first" coach whose biggest goal is helping people reach their dreams, John Calipari, a Naismith Memorial Basketball Hall of Famer, has guided six teams to the Final Four, led one to a national championship and helped 58 players earn selection in the NBA Draft during his 32-year college coaching career.

Calipari took UMass to the Final Four in 1996, guided Memphis to the National Championship game in 2008 and led Kentucky to four Final Fours - including the 2012 National Championship, to become only the second coach in NCAA history to lead three different schools to the Final Four. He has racked up more than 850 on-court victories, 23 NCAA Tournament appearances, six Final Fours and numerous National Coach of the Year honors

At every collegiate stop, Calipari's career has been successful throughout, but his 10-year stretch at Kentucky (2009-19) was among the best decades in NCAA history, reaching four Final Fours (with a 2012 championship and 2014 national runner-up), seven Elite 8 berths and nine trips to the Sweet 16

The 2015 campaign was highlighted by Coach Cal directing the first ever college basketball team to own a 38-0 record (before falling in the Final Four) and became one of just three coaches to make four Final Fours in a five-year span. At the end of that 2015 season, Calipari became the 96th coach to join the Naismith Memorial Basketball Hall of Fame.

Coach Cal has led three teams to an NCAA-record 38 wins on the court in a season (once at Memphis and twice at Kentucky), led the NCAA in wins six times (at least once at UMass, Memphis and Kentucky) and tallied 29, 20-win seasons (including 11 30-win campaigns). With his sustained success, Coach Cal received the John R. Wooden Award Legends of Coaching honor in 2024.

While building a program out of obscurity at UMass and returning Memphis and Kentucky to national contenders, he has totaled the second-most wins in NCAA history in the first 20 years of a college coaching career.

#### **PLAYER SUCCESS**

Quite honestly, though, Calipari's on-court success overshadows a much more significant picture.

In his goal to lead a players-first program, he has helped 61 young men realize their dreams by earning NBA Draft selections. He has had four No. 1 overall picks, which are more than any other coach, and a total of 43 first-round picks. In 2010, he had a record five first-round draft picks. Two years later, six of his players heard their names called at the 2012 draft, the most in the two-round draft era. Them in 2015, Cal would have six picks again, including a record-tying four lottery selections.

Calipari's players have entered the league NBA-ready. His players have garnered 39 All-Star selections, including a record-breaking seven in 2024, with Anthony Davis winning the game's MVP honor in 2017. Derrick Rose was named NBA MVP in 2011. Nine of his players have been tabbed All-NBA (16 times), three have been named NBA Rookie of the Year and 18 players have made the NBA All-Rookie teams. He is the only coach in history to have a player win each of the NBA's major honors: MVP, Rookie of the Year, Most Improved Player, Sixth Man of the Year and Clutch Player of the Year.

While producing top-noth talent, Calipari has stressed academics at each of his stops. At UMass, nearly 80% of his players graduated. Seventeen of his last 20 seniors at Memphis earned their bachelor's degrees. All 33 players at UK who were eligible to graduate by the end of their senior years walked away with a diploma in hand, including five players who earned their degree in just three years. Calipari's teams routinely have posted a combined team grade-point average of 3.0 or better.

# **COMMUNITY SUCCESS**

Calipari has raised millions of dollars to help the lives of those in need. He has had a particular passion to assist those impacted by natural disasters. For instance, in 2010, he used a telethon to raise more than \$1 million for victims of the devastating earthquake in Haiti. He followed that up with telethons in 2012, raising \$1 million for victims of Superstorm Sandy, in 2017 for victims of Hurricane Harvey, played a leading role in the "Kentucky United" efforts that generated more than \$5 million for victims of devastating tornadoes in Western Kentucky in 2021, and raised nearly \$4 million with the Kentucky Flood Relief Telethon and open practice at Rupp Arena in 2022.

Calipari launched his **THE CALIPARI FOUNDATION** in 2012 and has worked with several key partners to donate more than \$1.5 million, a figure that does not include matching funds that have been contributed from individuals and corporations. In 2013, Calipari initiated hosting an annual alumni weekend around his basketball fantasy experience with the intent to raise money for charity. After generating \$350,000 for selected organizations and charities during the inaugural game, the weekend has generated millions of dollars for charity since its inception.

In 2019, when federal workers were without pay due to a government shutdown, he, his wife and his foundation assisted workers with financial help and grocery gift cards. He and his wife, Ellen, teamed up with Fayette County Public Schools to help families in need during the COVID-19 pandemic.

Additional efforts include spearheading the creation of the **JOHN MCLENDON MINORITY LEADERSHIP INITIATIVE**, a nationwide coach-driven initiative to provide minorities a jump-start to their careers through practical experiences, opportunities to build their network and instilling the values of John McLendon: integrity, education, leadership and mentorship. Participants in the initiative will be known as MLI Future leaders

He was awarded the Jefferson Award for Outstanding Public Service in Sports by Multiplying Good in 2022. For more than 50 years, Multiplying Good has honored those who put others first. Those receiving the Jefferson Award are empowered to do more, while their stories of extraordinary public service inspire others to action. It is an award that underscores impact. He earned the Race Amity Medal of Honor in 2023.

In 2017, Coach Cal was named the head coach of the 2017 USA Basketball Men's U19 World Cup Team, which finished third at the 2017 FIBA U19 World Cup in Cairo. Also, he won gold as head coach of the 2012Dominican Republic team at the Centrobasket Championship.

Author of five books, including the New York Times Best Seller "Players First: Coaching from the Inside Out," Calipari is a master of communication and maximizing talent. He lives by the motto that "it's never a matter of how far you have fallen, but instead it's about how high you bounce back."

CALIPARI COMPOSITE COACHING RECORD							
COLLEGIATE		32 Years	Overall 866-267	Conf. 406-131			
UMass	1988-96	8 years	193-71	91-41			
Memphis	2000-09	9 years	252-69	117-25			
Kentucky	2009-24	15 years	410-122	196-65			
ARKANSAS	2024-pres.	1st year	11-5				
PROFESSIONAL		3 Years	72-112				
New Jersey	1996-99	3 years	72-112				
INTERNATIONAL		3 Years	20-8				
Dominican Republic	2011-12	2 years	15-7				
USA U-19	2017	1 year	5-1				

# **CALIPARI FILE**

# **QUICK FACTS**

Born: February 10, 1959

Hometown: Moon Township, Pa. (Moon Area HS, 1978) Collegiate Career: UNC Wilmington (1978-80); Clarion (1980-82) Alma Mater: Clarion State, 1982 (Business Marketing) Family: Wife: Ellen. Children: Erin, Megan, Brad

# **COACHING CAREER**

1982-85 Kansas (Associate Assistant Coach) 1985-88 Pittsburgh (Assistant Coach) 1988-96 UMass (Head Coach)

1988-96 UMass (Head Coach) 1996-99 New Jersey Nets (Head Coach & Exec. VP of BB Ops)

1999-00 Philadelphia 76ers (Assistant Coach)

2000-09 Memphis (Head Coach)

2000-24 Kentucky (Head Coach) 2024-pres. Arkansas (Head Coach)

# **COACHING AWARDS**

2024 John R. Wooden Award "Legends of Coaching" honor President of the NABC Board of Directors (2024-25)

2023 Race Amity Medal of Honor

2022 Jefferson Award for Outstanding Public Service in Sports

2022 Conference USA Hall of Fame

2021 NABC Guardians of the Game Pillar Award - Inclusion NABC District 20 Coach of the Year USBWA District IV Coach of the Year

2020 SEC Coach of the Year (Coaches)

2019 The Sporting News Coach of the Decade

2018 Naismith Hall of Fame 'Service Above Self' Honoree NABC Metropolitan Award

2015 Naismith Memorial Basketball Hall of Fame Inductee
AP National Coach of the Year
Naismith National Coach of the Year
NABC National Coach of the Year
The Sporting News National Coach of the Year
Adolph Rupp National Coach of the Year
SEC Coach of the Year (AP/Coaches)
USBWA District IV Coach of the Year

2012 Nell & John Wooden Coach of the Year Leadership Award Naismith National Coach of the Year Finalist SEC Coach of the Year (AP/Coaches)

2010 Adolph Rupp National Coach of the Year Naismith National Coach of the Year Finalist SEC Coach of the Year (AP) Sporting News SEC Coach of the Year Yahoo! Sports SEC Coach of the Year USBWA District IV Coach of the Year

2009 NABC National Co-Coach of the Year Sports Illustrated National Coach of the Year Phelan National Coach of the Year Iba National Coach of the Year Finalist C-USA Coach of the Year

2008 Naismith National Coach of the Year C-USA Coach of the Year Iba National Coach of the Year Finalist Phelan National Coach of the Year Finalist

2007 Phelan National Coach of the Year Finalist USBWA District IV Coach of the Year Basketball Times South Region Coach of the Year

2006 C-USA Coach of the Year

2004 NABC District 7 Coach of the Year

1996 Naismith National Coach of the Year NABC National Coach of the Year The Sporting News National Coach of the Year Atlantic 10 Coach of the Year

1995 Naismith National Coach of the Year Finalist

1994 Naismith National Coach of the Year Finalist Atlantic 10 Coach of the Year

1993 USBWA District I Coach of the Year Atlantic 10 Coach of the Year

1992 Eastern Basketball Coach of the Year



All:	Time On-Court NCAA D-I	Wins ONLY
1.	Mike Krzyzewski	1,202
2.	Jim Boeheim	1,116
3.	Roy Williams	903
4.	Bob Knight	902
5.	Dean Smith	879
6.	Jim Calhoun	877
7.	Adolph Rupp	876
8.	Rick Pitino (active)	868
9.	JOHN CALIPARI (active)	866
10.	Bob Huggins	863
11.	Cliff Ellis	833
12.	Rick Barnes (active)	821
13.	Bill Self (active)	818
14.	Eddie Sutton	806

Dajuan Wagner (MEM)

DeMarcus Cousins (UK)

James Young (UK)

Tyler Ulis (UK)

Jarred Vanderbilt (UK)

# ACTIVE BEST ON-CORT WINNING PCT.

NCAA DIVISION I (MIN. IU YFS COACHING DI TEAMS)								
1. Mark Fe	W	729-147	.832	26th yr				
2. Bill Self		818-251	.765	32nd yr				
3. JOHN C	ALIPARI	866-267	.764	33rd yr				
4. Rick Pitl	no	868-309	.737	37th yr				
5. Bruce P	earl	677-265	.719	30th yr				
6. Randy B	ennett	548-219	.714	24th yr				
7. Tom Ízz	0	721-297	.708	30th yr				
8. Thad Ma	itta	478-197	.708	20th yr				
9. Chris Be	ard	271-112	.708	13th yr				
10. Grant M	cCasland	245-104	.702	11th ýr				

# CALIPARI RY YFAR

•	UALI		ا کا		
Year	School	- CONFEREN Reg Season	Tourney	Postseason	Final Rank AP/Coach
1988-89	UMass	8th	iourney		
1989-90	UMass	6th	Won	NIT 1st Rd	
1990-91	UMass	T-3rd		NIT Final Four (4th)	
1991-92	UMass	1st	Won	NCAA SWEET 16	17 / 21
1992-93	UMass	1st	Won	NCAA Rd of 32	14 / 22
1993-94	UMass	1st	Won	NCAA Rd of 32	8 / 15
1994-95	UMass	1st	Won	NCAA ELITE 8	7/7
1995-96	UMass	1st	Won	NCAA FINAL FOUR	1/1
2000-01	Memphis	2nd (National	)	NIT Final Four (3rd)	
2001-02	Memphis	1st (National	)	NIT Champion	
2002-03	Memphis	1st (National	)	NCAA Rd of 64	19 /
2003-04	Memphis	T-1st		NCAA Rd of 32	24 /
2004-05	Memphis	T-6th		NIT Final Four	
2005-06	Memphis	1st	Won	NCAA ELITE 8	4/6
2006-07	Memphis	1st	Won	NCAA ELITE 8	5/7
2007-08	Memphis	1st	Won	NCAA RUNNER-UF	2/2
2008-09	Memphis	1st	Won	NCAA SWEET 16	3/9
2009-10	Kentucky	1st (East)	Won	NCAA ELITE 8	2/5
2010-11	Kentucky	2nd (East)	Won	<b>NCAA FINAL FOUR</b>	11/3
2011-12	Kentucky	1st		<b>NCAA CHAMPION</b>	1/1
2012-13	Kentucky	T-2nd		NIT First Rd	
2013-14	Kentucky	T-2nd		NCAA RUNNER-UF	/2
2014-15	Kentucky	1st	Won	<b>NCAA FINAL FOUR</b>	1/3
2015-16	Kentucky	T-1st	Won	NCAA Rd of 32	10 / 16
2016-17	Kentucky	1st	Won	NCAA ELITE 8	6/5
2017-18	Kentucky	T-4th	Won	NCAA SWEET 16	18 / 17
2018-19	Kentucky	T-2nd		NCAA ELITE 8	7 / 7
2019-20	Kentucky	1st · SEC	& NCAA	Postseason Canceled	8/7
2020-21	Kentucky	8th			
2021-22	Kentucky	T-2nd		NCAA Rd of 64	7 / 16
2022-23	Kentucky	3rd		NCAA Rd of 32	RV / RV
2023-24	Kentucky	T-2nd		NCAA Rd of 64	20 / 19

# 2024-25 Arkansas

- 1 NCAA National Championship
- 1 NIT Championship (4 total NIT Final Fours)
- 3 NCAA National Title Games
- 6 Final Fours
- 12 NCAA Elite 8's
- 15 NCAA Sweet 16's
- 15 Conference Tournaments Titles Won
- 18 Regular Season Conference Titles Won or Shared
- 23 NCAA Tournament Berths
- 29 Combined NCAA and NIT Berths
- 72.2 winning percentage (57-22) in NCAA Tourney
- 78.4 winning percentage (58-16) in Conference Tourneys
- 130 Total Postseason Wins (130-42 75.6%)
- ^ Including Conference Tourneys, NIT and NCAA

CAREER	33 YRS	OVERALL 866-267				CONF. 406-134		A 174-97
<ul> <li>UMASS</li> </ul>	8 YRS	193-71 252-69	86-14	54-42	53-15	91-41	54-11	37-30
• UK • ARK	15 YRS	410-122		92-61	84-36		115-16	83-49

# **DID YOU KNOW...**

Calipari Record in Conference Games:	406-131 (.756)
Calipari's April Record:	172-59 (.745)
Calipari's NCAA Tournament Record:	57-22 (.731)
Record in Conference Tournaments:	58-16 (.784)

- · Calipari's players have earned:
- ^ 4 National Players of the Year (3 UK, 1 UMass)
- ^ 2 National Freshmen of the Year (1 UK, 1 MEM)
- ^ 12 Conference Players of the Year (6 UK, 3 MEM, 3 UMass)
- ^ 20 Conference Frosh/Newcomers of the Year (12 UK, 6 MEM, 2 UMass)
- ^ 25 All-American Honors (14 UK, 8 MEM, 3 UMass)
- ^ 80 All-Conference Selections (36 UK, 22 MEM, 22 UMass)
- Calipari has won an NCAA, single-season record 38 games three times in his career ... Memphis in '08, UK in '12 and UK in 2015. Also, his 35 wins at UMass in '96 led the NCAA and are a UMass record.
- Calipari's teams have led the NCAA in wins six times.
- ^ 38 '08 (MEM) '12 (UK) '15 (UK)
- ^ 35 '10 tied (UK) '96 (UMass)
- ^ 33 '06 tied (Memphis)
- · Calipari is the winningest coach in NCAA Division I history for a fiveyear span with 173 victories from 2008-12.
- Calipari is the first coach in NCAA Division I history to record five straight 30-win seasons.
- Calipari is one of only two coaches (Rick Pitino) to lead three different schools to a Final Four.
- Calipari is one of only three coaches (John Wooden, Mike Kzryzewski) to go to four Final Fours in a five-season span.
- Calipari has advanced to the Sweet 16 in 12 of the last 18 NCAA Tournaments played and the Elite Eight 10 times.
- Calipari has helped 61 players earn selection in the NBA Draft, including 43 first-round nicks, and has had at least two players selected in 18 straight years (since 2007) with 11 times having three players drafted including five times with at least four.
- Calipari had seven players make the 2024 NBA All-Star game rosters. The next closest was Duke with two. Also, Calipari had a nation's best 22 players on 2024 NBA Playoff rosters (on 13 of the 22 teams).
- Calipari had seven players on the Olympic rosters in 2024, the most of any coach.
  - ^ USA: Bam Adebayo, Anthony Davis and Devin Booker
- ^ CANADA: Shai Gilgeous-Alexander, Jamal Murray and Trey Lyles
- ^ SOUTH SUDAN: Wenyen Gabriel
- In his career, his players have won each of the six NBA major awards: ^ 1 NBA Player of the Year
- ^ 1 NBA Defensive Player of the Year
- ^ 1 NBA Sixth Man of the Year
- ^ 2 NBA Most Improved Players
- ^ 3 NBA Rookies of the Year
- Calipari had more wins in a 10-year period than any other coach in college basketball history with 327 from 2006-15.
- Calipari was the fourth-fastest coach to 800 on-court wins, behind Adolph Rupp, Roy Williams and Dean Smith.
- Calipari was the eighth-fastest NCAA Division I men's basketball coach to reach 400 victories at a single school (516 games at UK).
- Calipari's 31 combined regular season and tournament league titles trail only Mark Few (41) of Gonzaga for most among active coaches.
- Calipari's 57 NCAA Tournament wins ties for the most by any active coach.

All-Time Calipari Draft Picks 61 PLAYERS (43 1st Rd • 18 2nd Rd)									
\$ - 29 NBA Lottery Picks									
Player (School)		Year	Rd (Overall)						
Lou Roe (UMass)		1995	Second (30)						
Marcus Camby (UMASS)	\$	1996	First (2)						
• UMASS	2 Pl	ayers	11st Rd • 12nd Rd						

2002

First (6)

First (5)

JOHN WALL (UK)	\$	2010	FIRST (1)
• MEMPHIS	9 Pl	ayers	5 1st Rd • 4 2nd R
Robert Dozier (MEM)		2009	Second (60)
Tyreke Evans (MEM)	\$	2009	First (4)
Chris Douglas-Roberts (MEM)		2008	Second (40)
Joey Dorsey (MEM)		2008	Second (33)
DERRICK ROSE (MEM)	\$	2008	FIRST (1)
Shawne Williams (MEM)		2006	First (17
Rodney Carney (MEM)		2006	First (16)
Antonio Burks (MEM)		2004	Second (36)

Patrick Patterson (UK) 2010 First (14) Eric Bledsoe (UK) 2010 First (18) Daniel Orton (UK) 2010 First (29) Enes Kanter (UK) \$ 2011 First (3) Brandon Knight (UK) 2011 First (8) Ś Josh Harrellson (UK) 2011 Second (45) DeAndre Liggins (UK) 2011 Second (53) ANTHONY DAVIS (UK) 2012 FIRST (1) Ś

\$ 2010

Michael Kidd-Gilchrist (UK) \$ 2012 First (2) Terrence Jones (UK) 2012 First (18) Marquis Teague (UK) 2012 First (29) Doron Lamb (UK) 2012 Second (42) Darius Miller (UK) 2012 Second (46 2013 Nerlens Noel (UK) Ś First (6) Archie Goodwin (UK) 2013 First (29) Julius Randle (UK) \$ 2014 First (7)

KARL-ANTHONY TOWNS (UK) \$ 2015 FIRST (1) Willie Cauley-Stein (UK) 2015 First (6) 2015 Trey Lyles (UK) Ś First (12) Devin Booker (UK) 2015 First (13) \$ Andrew Harrison (UK) 2015 Second (44) Dakari Johnson (UK) 2015 Second (48) \$ 2016 First (7) Jamal Murray (UK) Skal Labissière (UK) 2016 First (28)

2014

2016

First (17)

Second (34)

Second (41)

\$ De'Aaron Fox (UK) 2017 First (5) Malik Monk (UK) 2017 \$ First (11) Bam Adebayo (UK) Ś 2017 First (14) Kevin Knox (UK) Ś 2018 First (9) Shai Gilgeous-Alexander (UK) 2018 \$ First (11) 2018

Hamidou Diallo (UK) 2018 Second (45) PJ Washington (UK) Ś 2019 First (12) 2019 Tyler Herro (UK) First (13) \$ Keldon Johnson (UK) 2019 First (29 Tyrese Maxey (UK) 2020 First (21) Immanuel Quickley (UK) 2020 First (25)

Nick Richards (UK) 2020 Second (42) 2021 Isaiah Jackson (UK) First (22) Brandon Boston Jr. (UK) 2021 Second (51) Shaedon Sharpe (UK) Ś 2022 First (7) TyTy Washington Jr. (UK) 2022 First (29) Cason Wallace (UK) \$ 2023 First (10)

Chris Livingston (UK) 2023 Second (58) Reed Sheppard (UK) \$ 2024 First (3) Rob Dillingham (UK) 2024 First (8) \$

Antonio Reeves (UK) 2024 Second (47) KENTUCKY **50 Players** 37 1st Rd • 13 2nd Rd

## CALIPARI REACHES 800 CAREER VICTORIES

With Kentucky's overtime win over Mississippi State on Jan. 25, 2022, John Calipar reached 800 on-court wins. At the time he was one of just 22 coaches, regardless of NCAA level of classification, to reach that barrier. Only 14 coaches have done it with at least 10 seasons at the Division I level.

Calipari was the fourth-fastest coach to 800 on-court wins at 1,037 games. Only Adolph Rupp (972 games), Roy Williams (1,012 games) and Dean Smith (1,029 games) did it faster.

Although Calipari is still climbing the charts, he is doing it nearly as fast as anyone else in NCAA history. When he defeated Mississippi State on Jan. 17, 2024, Calipari became the third-fastest active head coach to 400 wins at a single program, trailing only Bill Self (Kansas - 484) and Mark Few (Gonzaga - 499). Overall, Calipari needed just 516 games to reach 400 wins while at UK to rank the eighth fastest in Division I history.

#### **All-Time Coaching On-Court Win Totals** Calipari's Milestone On-Court Wins

at the Division I Level (thru 2023-24):												
1. Mike Krzyzewski	1,202	1	Southern Connecticut	11/26/88								
2. Jim Boeheim	1,116	100	Temple	03/11/93								
3. Roy Williams	903	200	at Houston	01/06/01								
4. Bob Knight	899	300	at #9 Louisville	02/09/05								
5. Dean Smith	879	400	at Tulane	02/20/08								
6. Jim Calhoun	877	500	#13 Florida	02/26/11								
7. Adolph Rupp	876	600	vs #5 Kansas	11/148/14								
8. Bob Huggins	863	700	Illinois-Chicago	11/26/17								
9. JOHN CALIPARI (active)	860	800	Mississippi State	01/25/22								
Rick Pitino (active)	860											
11. Cliff Ellis	833											
12. Rick Barnes (active)	813											
Bill Self (active)	813											

# 14. Eddie Sutton PRESIDENT CALIPARI

University of Arkansas head coach John Calipari will serve as the President of the NABO Board of Directors for the 2024-25 season. Calipari's term as President will run through the 2025 Men's Final Four.

806

In his role as NABC President, Calipari will provide strategic leadership for the NABC Board of Directors on its advocacy work and initiatives that support the coaching community and the game of basketball.

"John Calipari is one of basketball's most impactful leaders, and he has a passion for addressing issues that impact the sport and the coaching profession," said NABC Executive Director Craig Robinson, "Coach Calinari has long been a vocal advocate for coaches from all levels, and I'm confident our entire NABC membership will benefit from his service in

Calipari first joined the NABC Board of Directors in 2013, and served as its First Vice President last season (2-23-24).

## FIRST BALLOT HALL OF FAMER

John Calipari joined basketball's fraternity of legends in September of 2015 after being elected to the Naismith Memorial Basketball Hall of Fame on the first ballot. Calipari joined an elite group of basketball players and coaches in the Naismith Hall of Fame, considered to be one of the ultimate honors in the sport.

The Class of 2015 included Calipari, Dick Bevetta, Louie Dampier, Lindsay Gaze, Tom Heinsohn, John Isaacs, Spencer Haywood, Lisa Leslie, Dikembe Mutombo, George Raveling and JoJo White. Calipari was inducted in Springfield, Mass., and nearly 70 of his former players joined him on stage during his acceptance speech.

# COACH CAL IMMORTALIZED AT UMASS, CLARION, CONFERENCE USA

John Calipari's Hall of Fame rise began at **UMass**, and the school honored his program's breakthrough in the 1990s by unveiling a statue of Calipari on the Amherst campus in September 2021. Calipari was one of four icons synonymous with UMass basketball to earn the honor. Calipari's statue was unveiled next to Marcus Camby, Julius Erving and the late Jack Leaman outside the Mullins Center.

At UMass, Calipari led the Minutemen to a 193-71 on-court record in his eight seasons as head coach from 1989-96. His .731 career winning percentage remains the best in school history. Calipari led UMass to five straight NCAA Tournament appearances from 1992 to 1996 after UMass had gone to the NCAAs only once in the first 81 years of the program. His Minutemen made the Atlantic 10's first and only Final Four appearance during the 1996 season, during which they went 35-2 overall and spent 10 weeks ranked No. 1 in the nation. Following the 1996 season, Calipari was named National Coach of the Year by the National Association of Basketball Coaches, The Sporting News and Naismith.

Clarion honored Calipari by having a statue erected and naming the basketball court in his honor. Tippin Gymnasium's floor was officially renamed the John V. Calipari Court in September 2021 and is better known as "Coach Cal Court." Calipari started his college playing career at UNC Wilmington before transferring to Clarion in 1981, helping the Golden Eagles reach their first NCAA Division II Tournament in program history that year

In the summer of 2022, Calipari was enshrined into the Conference USA Hall of Fame Calipari was honored by the league for his impressive tenure as head men's basketball coach at the University of Memphis, where he coached from the 2000-09. Calipari led the Tigers to the 2008 NCAA title game, including an NCAA, single-seasonn record 38 wins. As a result, he earned his second Naismith National Coach of the Year honor, becoming only the second coach to earn the honor multiple times since its inception in 1987. Calipari, the 2009 Sports Illustrated National Coach of the Year, led the Tigers to nine straight 20-win campaigns and nine consecutive postseason appearances, the only Memphis coach to do that. He posted 252 on-court wins - 28.0 wins per season - as the Tigers' head coach, making him the winningest coach in school history. From 2006-08, the Tigers won 104 games making Calipari the winningest head coach in NCAA Division I history in a three-year span.

# A WOODEN AWARD LEGEND OF COACHING

On Oct. 3, 2023, it was announced that John Calipari would receive the John R. Wooden Award "Legends of Coaching" honor. On April 12, 2024, the newly named Razorback head basketball coach was on hand for the trophy presentation at the Los Angeles Athletic Club.

The "Legends of Coaching" honor recognizes coaches who exemplify Coach Wooden's high standard of coaching success and personal integrity. The award was adopted by the Wooden Award Steering Committee in 1999. The honorees are selected based on charac ter, success on the court, graduation rate of student-athletes in their basketball program coaching philosophy, and identification with the goals of the John R. Wooden Award. He will be presented the honor along with the 2024 Wooden Award winners on April 12, 2024.

Chairman of the Wooden Award Steering Committee Sam Lagana said, "Coach John Cali pari has been a significant part of the Wooden Award experience, dating back to his first

# **ALL OPPONENTS**

2-4

3-0

1-0

2-0

1-0

15-5 1-1 19-8 1-0 2-0 2-0

> 7-0 1-0

> > 1-0 1-0

2-1

3-0

3-0

19-6

20-1

1-0

12-5

2-0

1-0 3-0

2-0

1-0

1-0

5-0

1-0

1-0

9-4

2-0

2-0

1-0

1-0

1-0

3-1

2-0

1-0

2-3

2-1

1-0

1-3

5-1

0-2

1-0

1-0

1-0

4-0

4-4

1-0

2-1

3-0

4-1

1-0

16-2

4-0

1-0

2-1

11-4

4-3

0-1

1-0

3-0

1-0

Santa Clara

1-0

1-0

1-0

1-0

1-0

1-0

1-0

		CAL	<u>IPARI VS. A</u>
<u>Opponent</u>		at ARK	Opponent
Abilene Christian	1-0 <b>20-7</b>	-	Kansas State
Alabama Alabama-Birmingham (UAB)	15-3		Keene State Kentucky
Albany	2-0	-	La Salle
Arizona	1-1	•	Lafayette (Pa.)
Arizona State  Arkansas	2-1 <b>16-9</b>	-	Lamar LIII-Prooklyn
Arkansas-Little Rock	4-0	1-0	LIU-Brooklyn Lipscomb
Arkansas-Pine Bluff	1-0	-	Long Beach State
Arkansas State	4-0	-	Louisiana State (LSU)
Auburn Austin Dany	15-6		Louisiana Tech
Austin Peay Baylor	6-1 <b>1-3</b>	0-1	Louisville Loyola (Md.)
Bellarmine	1-0	•	Manhattan
Belmont	2-0	-	Marist
Boise State	1-0 7-1	-	Marquette
Boston College	2-0	-	Marshall Maryland
Bradley	1-0	-	Maryland-Eastern Shor
Bucknell	1-0	-	Massachusetts
Buffalo	3-0 1-0	•	Massachusetts-Lowell
BYU Cal State-Northridge	1-0		Memphis Miami (Fla.)
Canisius	1-0		Miami (Ohio)
Central Arkansas	1-0	1-0	Michigan
Central Connecticut State	2-0	•	Michigan State
Central Florida (UCF) Central Michigan	5-0 1-0		Middle Tennessee Milwaukee
Charlotte	2-3	-	Mississippi (Ole Miss)
Chattanooga	2-0	-	Mississippi State
Christian Brothers	2-0	•	Mississippi Valley State
Cincinnati	6-7	•	Missouri
Cleveland State Coastal Carolina	4-0 1-0		Monmouth Montana State
Colorado	1-1	-	Morehead State
Colorado State	0-1	•	Mount St. Mary's
Columbia	1-0	-	Murray State
Connecticut Coppin State	2-5 1-0	-	New Hampshire
Cornell	1-0	-	New Mexico
Dartmouth	1-0	-	New Mexico State
Davidson	1-0	-	New Orleans
<u>Dayton</u> DePaul	1-0 4-2	-	NJIT North Carolina
Detroit	1-0	-	UNC-Asheville
Drexel	2-0	-	UNC-Greensboro
Duke	1-4	•	UNC-Wilmington
Duquesne East Carolina	13-4 7-0	-	North Carolina A&T North Carolina State
East Tennessee State	4-0		North Dakota
Eastern Kentucky	4-0	-	North Florida
Eastern Michigan	2-0	-	North Texas
Evansville Fairfield	0-1 1-0	-	Northeastern Northern Kentucky
Fairleigh Dickinson	1-0		Northwestern State
Florida	25-11	0-1	Notre Dame
Florida A&M	1-0	-	Oakland
Florida State Florida Tech	1-1 0-1	-	Ohio Ohio State
Fordham	5-0		Oklahoma
Fort Wayne	1-0	-	Oklahoma State
Furman	1-0	•	Old Dominion
George Mason	1-0 8-9	-	Oral Roberts
George Washington Georgetown	2-1	-	Oregon State Pacific
Georgia	22-4		Penn
Georgia Tech	2-2	-	Penn State
Gonzaga Crand Capyon	4-2 1-0	•	Pepperdine Pittsburgh
Grand Canyon Hampton	1-0	-	Portland
Hartford	2-0	-	Princeton
Harvard	2-0	•	Providence
High Point	1-0	-	Purdue
Hofstra Holy Cross	1-0 4-1	-	Radford Rhode Island
Houston	17-3	-	Rice
Howard	2-0	-	Richmond
Illinois	1-2	0-1	Rider
Illinois-Chicago (UIC) Illinois State	1-0 2-0		Robert Morris Rutgers
Indiana	3-2	-	Saint Louis
lowa	0-1	-	Saint Peter's
lowa State	2-0	-	Sam Houston State
Jackson State Kansas	2-0 5-9		Samford Santa Clara

Savannah State	Opponent	Overall	at ARK
Siena	Savannah State		-
South Carolina   16-6			-
South Carolina State			
South Florida (USF)			
Southern Cal			-
Southern Cal   2-0   -			•
SMU			•
South Connecticut			•
Southern Lillinois			-
Southern Illinois			-
Southern Miss			•
Southwest Texas St.   1-0   -			•
St. Bonaventure   17-1   -     St. John's   1-0   -     Saint Joseph's   16-5   -     Saint Mary's College   1-0   -     Saint Peter's   1-0   -     Stanford   3-2   -     Stephen F. Austin   1-0   -     Stony Brook   1-0   -     Stony Brook   1-0   -     Styracuse   3-2   -     TCU   7-1   -     Temple   13-11   -     Tennessee   22-17   0-1     Tennessee   32-17   0-1     Tennessee   3-10   -     Texas   3-10   -     Texas   3-10   -     Texas -   3-10   -     Towson   1-0   -     Toy   2-0   1-0     Tulane   16-0   -     Valparaiso   1-0   -     Valparaiso   1-0   -     Vanderbilt   27-6   -     Variginia   0-1   -     Virginia   0-1   -     Virginia   13-7   -     Western Kentucky   3-0   -     Wichita State   2-0   -     Wiright State   1-0   -     Wavier   2-2   -     Totals   866-267   11-5			-
St. John's			
Saint Joseph's         16-5         -           Saint Mary's College         1-0         -           Saint Peter's         1-0         -           Stanford         3-2         -           Stephen F. Austin         1-0         -           Stonehill         1-0         -           Stonehill         1-0         -           Stony Brook         1-0         -           Syracuse         3-2         -           TCU         7-1         -           Temple         13-11         -           Temple         13-0         -           Texas-San Fington         1			-
Saint Mary's College         1-0           Saint Peter's         1-0           Stanford         3-2           Stephen F. Austin         1-0           Stonehill         1-0           Stony Brook         1-0           Stracuse         3-2           TCU         7-1           Temple         13-11           Tennessee         22-17           Tennessee-Martin         5-0           Tennessee State         1-0           Tennessee Tech         1-0           Tennessee Tech         1-0           Tennessee Tech         1-0           Texas-SarArlington         3-0           Texas-Sel Paso (UTEP)         5-0           Texas-San Antonio         1-0           Texas A&M         12-5           Texas A&M         12-5           Texas Tech         1-0           Towson         1-0           Tulane         16-0           Tulane         16-0           Tulane         16-0           Tulane         16-0           Valparaiso         1-0           Valparaiso         1-0           Vermont         3-0           Viriginia <td></td> <td></td> <td>•</td>			•
Saint Peter's   1-0   Stanford   3-2   Stephen F. Austin   1-0   Stonehill   1-0   Tempele   13-11   Tempele   13-11   Tempesee   22-17   0-1   Tennessee   22-17   0-1   Tennessee State   1-0   Tennessee State   1-0   Tennessee Tech   1-0   Tennessee Tech   1-0   Texas-Fail Paso (UTEP)   5-0   Texas-Fil Paso (UTEP)   5-0   Texas-Fil Paso (UTEP)   5-0   Texas-Fil Paso (UTEP)   5-0   Texas A&M   12-5			
Stanford   3-2   Stephen F. Austin   1-0   Stonehill   1-0   Stonehill   1-0   Stonehill   1-0   Stonehill   1-0   Stony Brook   1-0   Stony Brook   1-0   Stony Brook   1-0   Stony Brook   1-0   Texture   1-1   Tennessee   3-2   TCU   7-1   Tennessee   1-1   Tennessee   1-0   Tennessee   1-0   Tennessee   1-0   Tennessee State   1-0   Tennessee Fech   1-0   Texas   1-0   Texas   1-0   Texas   1-0   Texas-Filington   1-0   1-0   Texas-Filington   1-0   1-0   Texas-Filington   1-0   1-0   Texas A&M   12-5   Texas Tech   1-0   Towson   1-0   Towson   1-0   Towson   1-0   Towson   1-0   Tulsa   11-1   UCLA   1-1   Tulsa   11-1   UCLA   1-5   Utah   1-1   Utah   1-0   Utah   1-0   Tulsa   1-1   Utah   1-0   Tulsa   1-1   Utah   1-0   Towson   1-0   Towson   1-0   Tulsa   1-1   Tulsa   1-1   UCLA   1-1   Tulsa   1-1   UTah   1-0   Utiginia   1-1   Utah   1-0   Utiginia   1-1   Utigi			
Stephen F. Austin			•
Stonehill			•
Stony Brook			
Syracuse   3-2   - TCU   7-1   - Temple   13-11   - Temple   13-11   - Tennessee   22-17   0-1   Tennessee   22-17   0-1   Tennessee   State   1-0   - Tennessee Tech   1-0   - Texas   2-2   - Texas-Arington   3-0   Texas-Flaso (UTEP)   5-0   - Texas-San Antonio   1-0   1-0   Texas A&M   12-5   - Texas A&M-Commerce   1-0   - Texas A&M-Commerce   1-0   - Texas A&M   12-5   - Texas Tech   1-0   - Towy   2-0   1-0   Tulsa   11-1   UCLA   4-5   - Utah Valley   2-0   - Valparaiso   1-0   - Tulsa   11-1   UCLA   4-5   - Utah Valley   2-0   - Valparaiso   1-0   - Vanderbilt   27-6   - Valparaiso   1-0   - Vanderbilt   3-0   Virginia   0-1   -			-
TCU			•
Temple			-
Tennessee			-
Tennessee-Martin   5-0   -     Tennessee State   1-0   -     Tennessee Tech   1-0   -     Tennessee Tech   1-0   -     Tennessee Tech   1-0   -     Texas   2-2       Texas-Arlington   3-0   -     Texas-Fan Antonio   1-0   1-0     Texas A&M   12-5       Texas A&M-Commerce   1-0   -     Texas Tech   1-0   -     Towson   1-0   -     Toy   2-0   1-0     Tulane   16-0   -     Tulane   16-0   -     Tulsa   11-1   -     UCLA   4-5   -     Utah   2-2   -     Utah   Valley   2-0   -     Valparaiso   1-0   -     Vanderbilt   27-6       Vermont   3-0   -     Viriginia   0-1   -     Viriginia   1-0   -     Viriginia   1-0   -     Washington   1-0   -     Washington   1-0   -     Washington   1-0   -     West Viriginia   13-7   -     Western Kentucky   3-0   -     Wiichita State   2-0   -     Winithrop   3-0   -     Wiight State   1-0   -     Xavier   2-2   -     Totals   866-267   11-5			
Tennessee State			
Tennessee Tech			-
Texas			-
Texas-Arlington   3-0   -   Texas-El Paso (UTEP)   5-0   -   Texas-San Antonio   1-0   1-0   Texas A&M   12-5     Texas A&M   12-5     Texas A&M   12-5     Texas A&M   12-5     Texas Tech   1-0   -   Towson   1-0   -   Troy   2-0   1-0   Tulane   16-0   -   Tulane   16-0   Tulane			•
Texas-El Paso (UTEP)   5-0   -   Texas-San Antonio   1-0   1-0   1-0   Texas A&M   12-5     Texas A&M-Commerce   1-0   -   Texas A&M-Commerce   1-0   -   Texas Tech   1-0   -   Towson   1-0   -   Troy   2-0   1-0   Tulane   16-0   -   Tulane   16-0   1-1   1-			
Texas-San Antonio			-
Texas A&M			
Texas A&M-Commerce			
Texas Tech			
Towson			-
Troy			-
Tulane         16-0           Tulsa         11-1           UCLA         4-5           Utah         2-2           Utah Valley         2-0           2-         -           Valparaiso         1-0           Vermont         3-0           Virginia         0-1           Virginia         0-1           Virginia Tech         3-0           Wake Forest         2-1           Washington         1-0           West Virginia         13-7           Western Kentucky         3-0           Winthrop         3-0           Wisconsin         1-1           Wofford         2-0           Wright State         1-0           Xavier         2-2           Yale         2-0           Totals         866-267			
Tulsa 11-1 UCLA 4-5 UCLA 4-5 ULA 4-5 U			1-0
UCLA			
Utah   2-2   -   Utah   Valley   2-0   -   Valparaiso   1-0   -   Vanderbilt   27-6   -   Vermont   3-0   -   Villanova   2-0   -   Virginia   0-1   -   Virginia   0-1   -   Virginia   1-0   Virginia   1-1   -   Virginia   1-1   Virginia   1-1   -   Virginia   1-1   Virginia   Virginia   Virginia   1-1   Virginia   Virginia   1-1   Virginia			-
Utah Valley   2-0   - Valparaiso   1-0   - Vanderbilt   27-6   Vermont   3-0   - Villanova   2-0   - Villanova   2-0   - Virginia   0-1   - Virginia   1-0   - Virginia   1-1   - V			
Valparaiso         1-0         -           Vanderbilt         27-6            Vermont         3-0            Virilanova         2-0         -           Viriginia         0-1         -           VMI         1-0         -           Viriginia Tech         3-0         -           Washe Forest         2-1         -           Washington         1-0         -           West Virginia         13-7         -           Wichita State         2-0         -           Winthrop         3-0         -           Wisconsin         1-1         -           Wofford         2-0         -           Wright State         1-0         -           Xavier         2-2         -           Yale         2-0         -           Totals         866-267         11-5			-
Vanderbilt         27-6            Vermont         3-0         -           Villanova         2-0         -           Viriginia         0-1         -           VMI         1-0         -           Viriginia Tech         3-0         -           Wake Forest         2-1         -           Washington         1-0         -           West Virginia         13-7         -           Western Kentucky         3-0         -           Winthrop         3-0         -           Wisconsin         1-1         -           Wofford         2-0         -           Wright State         1-0         -           Xavier         2-2         -           Yale         2-0         -           Totals         866-267         11-5			•
Vermont         3-0         -           Villanova         2-0         -           Virginia         0-1         -           VMI         1-0         -           Virginia Tech         3-0         -           Washington         1-0         -           West Virginia         13-7         -           Western Kentucky         3-0         -           Wichita State         2-0         -           Winthrop         3-0         -           Wisconsin         1-1         -           Wofford         2-0         -           Wright State         1-0         -           Xavier         2-2         -           Yale         2-0         -           Totals         866-267         11-5			
Villanova         2-0         -           Virginia         0-1         -           VMI         1-0         -           Virginia Tech         3-0         -           Wake Forest         2-1         -           Washington         1-0         -           West Virginia         13-7         -           Western Kentucky         3-0         -           Wichita State         2-0         -           Winthrop         3-0         -           Wisconsin         1-1         -           Wofford         2-0         -           Wright State         1-0         -           Xavier         2-2         -           Yale         2-0         -           Totals         866-267         11-5			
Virginia         0-1         -           VMI         1-0         -           Virginia Tech         3-0         -           Wake Forest         2-1         -           Washington         1-0         -           West Virginia         13-7         -           Western Kentucky         3-0         -           Wichita State         2-0         -           Winthrop         3-0         -           Wisconsin         1-1         -           Wofford         2-0         -           Wright State         1-0         -           Xavier         2-2         -           Yale         2-0         -           Totals         866-267         11-5			-
VM			-
Virginia Tech         3-0         -           Wake Forest         2-1         -           Washington         1-0         -           West Virginia         13-7         -           Western Kentucky         3-0         -           Wichita State         2-0         -           Winthrop         3-0         -           Wisconsin         1-1         -           Wofford         2-0         -           Wright State         1-0         -           Xavier         2-2         -           Yale         2-0         -           Totals         866-267         11-5			
Wake Forest         2-1         -           Washington         1-0         -           West Virginia         13-7         -           Western Kentucky         3-0         -           Wichita State         2-0         -           Wironsonsin         1-1         -           Wofford         2-0         -           Wright State         1-0         -           Xavier         2-2         -           Yale         2-0         -           Totals         866-267         11-5			
Washington         1-0         -           West Virginia         13-7         -           Western Kentucky         3-0         -           Wichita State         2-0         -           Winthrop         3-0         -           Wisconsin         1-1         -           Wofford         2-0         -           Wright State         1-0         -           Xavier         2-2         -           Yale         2-0         -           Totals         866-267         11-5			
West Virginia         13-7           Western Kentucky         3-0           Wichita State         2-0           Winthrop         3-0           Wisconsin         1-1           Wofford         2-0           Wright State         1-0           Xavier         2-2           Yale         2-0           Totals         866-267           11-5			
Western Kentucky         3-0         -           Wichita State         2-0         -           Winthrop         3-0         -           Wisconsin         1-1         -           Wofford         2-0         -           Wright State         1-0         -           Xavier         2-2         -           Yale         2-0         -           Totals         866-267         11-5			
Wichita State         2-0           Winthrop         3-0           Wisconsin         1-1           Wofford         2-0           Wright State         1-0           Xavier         2-2           Yale         2-0           Totals         866-267           11-5			-
Winthrop         3-0         -           Wisconsin         1-1         -           Wofford         2-0         -           Wright State         1-0         -           Xavier         2-2         -           Yale         2-0         -           Totals         866-267         11-5			
Wisconsin         1-1         -           Wofford         2-0         -           Wright State         1-0         -           Xavier         2-2         -           Yale         2-0         -           Totals         866-267         11-5			-
Worfford         2-0         -           Wright State         1-0         -           Xavier         2-2         -           Yale         2-0         -           Totals         866-267         11-5			
Wright State         1-0         -           Xavier         2-2         -           Yale         2-0         -           Totals         866-267         11-5			-
Xavier         2-2         -           Yale         2-0         -           Totals         866-267         11-5			•
Yale 2-0 - Totals 866-267 11-5			
Totals 866-267 11-5			
			11.E
OAL AT OFO ADENAG	Intals	000-701	11,2
	041 45 050	ABE	110

# CAL AT

	IUIAL	MHOO	UM	UN	или
Coleman Coliseum	5-5	0-0	1-0	4-5	0-0
Bud Walton Arena	8-5	0-0	1-1	7-4	(8-0)
Neville Arena ^	4-6	0-0	0-0	4-6	0-0
O'Connell Center	10-5	0-0	0-0	10-5	0-0
Stegman Colilseum	7-4	0-0	0-0	7-4	0-0
Rupp Arena	0-1	0-1	0-0	(248-26	0-0
Maravich Center	6-4	0-0	0-0	6-4	0-0
Black Pavilion #	3-1	0-0	0-0	3-1	0-0
Humphrey Coliseum	9-0	0-0	0-0	9-0	0-0
Mizzou Arena *	4-2	0-0	0-0	4-2	0-0
Lloyd Noble Center	1-1	1-1	0-0	0-0	0-0
Colonial Life Arena	5-6	0-0	0-0	5-6	0-0
Thompson-Boling Arena	9-10	0-0	1-2	8-7	0-1
Moody Center	0-0	0-0	0-0	0-0	0-0
Reed Arena	6-3	0-0	0-0	6-3	0-0
Memorial Gym	13-2	0-0	0-0	13-2	0-0
As Opposing Coach	90-55	1-2	3-3	86-49	0-1
	TOT	MASS	IIM	IIK	ARK

	101	MHJJ	UIII	UN	An
^ AUB Beard-Eaves-Memorial	1-0	0-0	0-0	1-0	0-
# OM Tad Smith Coliseum	3-2	0-0	1-1	2-1	0-
* MIZ Hearnes Center	0-1	0-0	0-0	0-1	

head coaching assignment at UMass. He has supported the Award and stood with his candidates and winners every step of the way. Coach Wooden had an appreciation for Coach Cal that carried through the years and Coach Calipari has demonstrated great reverence for Coach Wooden as both shared a 'players first' mentality, with emphasis on care for the student-athlete and in the value of competitive greatness. John Calipari is a wonderful addition to the fraternity of Wooden Award 'Legends of Coaching' recipients.'

Calipari's on-court success is well publicized and culminted with the highest honor in the sport by being inducted into the Naismith Hall of Fame. Off the court, Coach Calipari's impact has been felt in his community and abroad. In 2012, he founded the John Calipari Foundation which has partnered with many organizations, including: Samaritan's Feet, 4 Paws for Ability, One Parent Scholar House and Team Focus. He has partnered with the American Red Cross to raise millions of dollars to help people affected by disasters such as the 2010 Haitian earthquake, 2012 Superstorm Sandy, and the 2022 flooding in Eastern Kentucky. He helped spearhead the creation of the John McLendon Minority Leadership Initiative, a national coach-driven initiative to provide minorities with a jump-start to their careers.

#### CALIPARI RECEIVES JEFFERSON AWARD

John Calipari received the Jefferson Award for Outstanding Public Service in Sports by Multiplying Good on Nov. 2, 2022. For more than 50 years, Multiplying Good has honored those who put others first. Those receiving the Jefferson Award are empowered to do more, while their stories of extraordinary public service inspire others to action. It is an award that underscores impact.

Founded over 50 years ago by Jackie Kennedy Onassis, Sen. Bob Taft Jr., and Sam Beard, Multiplying Good is the world's most foremost and highly celebrated organization focused on and honoring public service.

Other recipients of the Jefferson Award include Arthur Ashe, Tom Brokaw, Larry Fitzgerald, Betty Ford, John Glenn, Bob Hope, Steve Jobs, Shaquille O'Neal, General Colin Powell, John D. Rockefeller and Oprah Winfrey. Calipari is the first men's college basketball coach

#### CALIPARI NAMED SPORTING NEWS' COACH OF THE DECADE

Underscored by more victories than any other coach or program, more Final Four appearances, a record number of NBA Draft picks and the 2012 national championship, John Calipari was named the College Basketball Coach of the Decade by Sporting News in January 2020.

In a piece penned by national writer Mike DeCourcy, Sporting News credited Calipari for changing the college basketball landscape. Detailing Calipari's success - what DeCourcy described as a "college basketball revolution" - DeCourcy wrote that "no one defined the 2010s in the same way as Calipari ... nor achieved the same degree of consistent success.'

#### CALIPARI UNRIVALED IN CONFERENCE

John Calipari has won a combined 16 league regular-season championships in his career (including six Southeastern Conference titles). That is seven more than the next-closest coach in the SEC (Bruce Pearl has nine). Calipari has won a combined 15 conference tournament titles in his career (six in the SEC), 10 more than his closest competitor (Nate Oats with five).

Calipari has tallied a 406-131 (75.6%) all-time record within conference play as a head coach and owns a 198-65 (75.3%) record since joining the SEC.

Although he's been publicly outspoken against conference tournaments - only because he doesn't favor playing three or more games on consecutive days to win the tournament – his teams have gotten up for them. Calipari's teams at UMass, Memphis and Kentucky have been to 19 conference championship games in his career, winning a remarkable 15 of them. Calipari is 58-16 (78.4%) all-time in conference tournaments, including 24-8 (75.0%) in the SEC. Calipari ranks third in SEC Tournament wins all-time.

## THERE'S NO PLACE LIKE HOME

John Calipari-coached teams have posted an all-time record of 473-58 (88.7%) record at home.

Calipari's best home winning streak came when he began his career at UK with a 54-game home win streak at Rupp Arena. He additionally had a 42-game home win streak at UK (2014-17).

He has gone undefeated at home 10 times overall – adding seven times with just one loss – while going undefeated at home in league play 14 times.

## LIFE AWAY FROM HOME ISN'T SO BAD EITHER

As good as John Calipari's team's have been at home, they're pretty good in hostile environments on the road. His teams are 215-131 (62.1%) overall on the road. However, dating back to the 2005-06 season, Calipari has recorded a 131-65 (66.8%) record on the road. At neutral-site venues, his teams are 167-73 (69.6%) including six seasons with at least 10 neutral-site wins.

# CALIPARI IN ELITE COMPANY WITH CONFERENCE CHAMPIONSHIPS

When Kentucky clinched a share of the 2017 Southeastern Conference championship, John Calipari became the first NCAA Division I coach to lead three different programs (UMass, Memphis, Kentucky) to five on-court regular-season league titles three different times.

- ^ UMass won five Atlantic 10 titles (1992, '93, '94, '95 and '96).
- ^ Memphis claimed five Conference USA crowns (2004, '06, '07, '08 and '09).
- ^ Kentucky captured the SEC Championship six times (2010, '12, '15, '16, '17 and '20).

Perhaps more impressive is that Calipari has 31 combined regular-season and tournament championships. That trails only Mark Few of Gonzaga (41 titles) and Kentucky's Adolph Rupp (41) for the most combined championships. Bill Self (Kansas) also has 31 combined titles.

# CALIPARI AT No. 1

John Calipari is one of just two coaches (Frank McGuire) to lead three programs to a No. 1 ranking in the Associated Press Top 25. Calipari has led 10 of his teams to a No. 1 AP ranking.

- ^ His teams are 110-13 (89.4%) as when ranked #1 by AP #1, including 69-8 at UK, 32-4 at UMass and 9-1 at Memphis
- ^ His 110 victories are the most among active coaches with victories at No. 1
- ^ Has coached 123 career games as #1, 4th-most in NCAA history, trailing Mike Krzyzewski (255), John Wooden (228) and Adolph Rupp (127)
- ^ Among coaches who have owned a #1 ranking in at least 119 games, Calipari's winning percentage of 89.4% trails only Wooden (95.2%)
- ^ Calipari is 6-5 all-time when playing an AP #1 team

# DREAM MAKER

As someone who prides himself on helping young men reach their dreams, John Calipari has helped 61 players earn selection in the NBA Draft during his college coaching career, more than any other coach.

- ^ Four No. 1 overall picks (Derrick Rose, John Wall, Anthony Davis and Karl-Anthony Towns) from 2008-16. No other coach had more than 3
- ^ In 2010, five of his players were selected in the first round for the first time in NBA history
- ^ His six players in both the 2012 and 2015 NBA drafts are the most in the two-round era
- ^ Churned out 43 first-rounders and 29 lottery picks
- ^ While at Kentucky, 58 of his 73 full-time scholarship players (79.5 success rate) who finished their college careers under Calipari (did not transfer or leave the program early) were either drafted or made an NBA roster This does not include the late Terrence Clarke.
- ^ Only coach to produce the top two picks in the same draft (2012, Anthony Davis and Michael Kidd-Gilchrist)
- ^ Produced 20 top-10 picks including at least one in 12 straight drafts from 2008-19, the only school to do so during that time period ^ He is the only coach in history to have a former player win each of the following NBA awards: Player of the Year, Rookie of the Year, Sixth Man of the Year, Most Improved Player of the Year and Clutch Player of the Year
- ^ Eleven of his former players have combined ot earn 39 NBA All-Star honors, 10 have been tabbed All-NBA (19 times), three were named NBA Rookie of the Year, and 19 players have made the NBA All-Rookie teams. Rose was named NBA MVP in 2011 and Davis won NBA All-Star MVP honors in 2017.

# CHANGING FAMILIES LIVES

John Calipari hasn't just signed the best talent in the country; he's been the best at developing that talent, making those players better prepared than anyone else and getting them ready for all things at the next level. The proof is in the numbers.

Entering the 2024-25 NBA season, Calipari's NBA pros have amassed almost \$4 billion in career NBA contracts, which doesn't include endorsement deals and players on overseas contracts. His former players that were on NBA rosters made nearly \$2.3 billion in their career while players on currrent NBA rosters are signed to make \$1.9 billion under current contracts. For the 2024-25 NBA season alone, Cal's players are set to earn over \$475 million.

# **#LaFamilia NBA Awards**

## NBA PLAYER OF THE YEAR

## NBA ROOKIE OF THE YEAR

Derrick Rose 2010 Tyreke Evans

2016 Karl-Anthony Towns

## NBA DEFENSIVE PLAYER OF THE YEAR

2007 Marcus Camby

## NBA MOST IMPROVED PLAYER

2021 Julius Randle 2024 Tyrese Maxey

## NBA SIXTH MAN OF THE YEAR

2022 Tyler Herro

## NBA CLUTCH PLAYER OF THE YEAR

2023 De'Aaron Fox

# NBA CARES COMMUNITY ASSIST AWARD

Devin Booke

DeMarcus Cousins (offseason)

2016 John Wall

# NBA SOCIAL JUSTICE CHAMPION

2024 Karl-Anthony Towns

## NBA SPORTSMANSHIP AWARD

2024 Tyrese Maxey

#### NBA CHAMPION

2020 Anthony Davis 2023 Jamal Murray

#### ALI-NRA TFAM

Derrick Rose (1st) 2011

Derrick Rose (1st) 2012 2015 Anthony Davis (1st)

DeMarcus Cousins (2nd)

2016 DeMarcus Cousins (2nd) 2017 Anthony Davis (1st)

John Wall (3rd) 2018

Anthony Davis (1st) Karl-Anthony Towns (3rd)

2020 Anthony Davis (1st)

Julius Randle (2nd)

Devin Booker (1st) Karl-Anthony Towns (3rd)

2023 Shai Gilgeous-Alexander (1st) De'Aaron Fox (3rd)

Julius Randle (3rd)

2024 Shai Gilgeous-Alexander (1st) Anthony Daivs (2nd) Devin Booker (3rd)

# ALL-NBA ROOKIE TEAM

Marcus Camby (1st) 1997 2010 Tyreke Evans (1st)

Derrick Rose (1st)

2011 DeMarcus Cousins (1st)

John Wall (1st) Eric Bledsoe (2nd)

Brandon Knight (1st) 2012

Anthony Davis (1st)

Michael Kidd-Gilchrist (2nd)

Nerlens Noel (1st)

Karl-Anthony Towns (1st) 2016

Devin Booker (1st) Willie Cauley-Stein (2nd)

2017 Jamal Murray (2nd)

Shai Gilgeous-Alexander (2nd) 2020

Tyler Herro (2nd) PJ Washington (2nd)

Immanuel Quickley (2nd)

2024 Cason Wallace (2nd)

## ALL-NBA DEFENSIVE TEAM

2005 Marcus Camby (2nd) 2006 Marcus Camby (2nd) 2007 Marcus Camby (1st)

2008 Marcus Camby (1st) 2015 Anthony Davis (2nd)

John Wall (2nd)

2017 Anthony Davis (2nd) 2018 Anthony Davis (1st)

Eric Bledsoe (1st)

2020 Anthony Davis (1st) Eric Bledsoe (2nd) Bam Adebayo (2nd)

2021 Bam Adebayo (2nd) Bam Adebayo (2nd)

2022 Bam Adebayo (2nd)

Anthony Davis (1st) Bam Adebayo (1st) 2024

#### NBA ALL-STAR TEAM

2010 Derrick Rose

2011 Derrick Rose 2012 Derrick Rose

2014 Anthony Davis

John Wall 2015 DeMarcus Cousins Anthony Davis

John Wall 2016 DeMarcus Cousins Anthony Davis

John Wall 2017 DeMarcus Cousins Anthony Davis

John Wall DeMarcus Cousins 2018 Anthony Davis Karl-Anthony Towns John Wall

**Anthony Davis** 2019 Karl-Anthony Towns

Bam Adebayo 2020 Devin Booker Anthony Davis

Devin Booker Anthony Davis Julius Randle

Devin Booker Karl-Anthony Towns

2023 Bam Adebayo De'Aaron Fox Shai Gilgeous-Alexander

Julius Randle Bam Adebayo Devin Booker Anthony Davis Shai Gilgeous-Alexander Tyrese Maxey Julius Randle

Karl-Anthony Towns

# ALL-STAR GAME MVP

2017 Anthony Davis

# RISING STARS CHALLENGE MVP

Tyreke Evans 2011 John Wall

# 2017 Jamal Murray

SLAM DUNK CONTEST WINNER 2014 John Wall

# 2019 Hamidou Diallo

3-POINT CONTEST WINNER 2018 Devin Booker 2022 Karl-Anthony Towns

# SKILLS CHALLENGE WINNER

2009 Derrick Rose 2016 Karl-Antony Towns 2020 Bam Adebayo



CAL	<u>.ipari vs r/</u>	NKED OF	PPONE	NTS (A	P RANKING)		CALIPARI	WHEN RAI	IKED (	AP RANK	ING)	Calipari's Teams in Top 25 Match-Ups
OTALS - UMass	<b>Overall: 114-100</b> <i>Overall: 19-12</i>	Home: 39-1 Home: 4-1	Away:		Neutral: 54-45 Neutral: 11-7	TOTALS - UMass	Overall: 621-144 Overall: 110-22	Home: 339-23	Away:		Neutral: 140-55 Neutral: 41-8	Home: 32-9 4-0 3-3 25-6 <b>0-0</b> Away: 14-24 4-2 1-5 9-16 <b>0-1</b>
- UM - UK <b>- ARK</b>	Overall: 20-33 Overall: 74-51 Overall: 1-4	Home: 10-6 Home: 25-8 Home: 0-2	Away: Away:	3-12 14-21	Neutral: 7-15 Neutral: 35-22 Neutral: 1-1	- UM - UK <b>- ARK</b>	Overall: 148-25 Overall: 357-94 Overall: 6-3	Home: 85-4 Home: 207-16 Home: 6-0	Away:	39-7 75-47	Neutral: 24-14 Neutral: 75-31 Neutral: 0-2	Neutral: 46-37 9-7 8-11 29-18 0-1  Calipari's Teams in Top 10 Match-Ups
/s. #1	Overall: 6-6	UMass: 3-0				As #1	Overall: 110-13	UMass: 32-4	UM: 9-1	UK: 69		Overall:         26-23         UMass:         5-2         UM. 5-5         UK:         16-16         ARK:         0-0           #1 vs Top 10:         10-5         22         0-1         8-2         0-0           #2 vs Top 10:         5-3         0-0         3-1         22         0-0
	Home: 1-0 Away: 0-2 Neutral: 5-4	0-0 0-0 3-0	0-0 0-0 0-2	0	-1 <b>0-1</b>		Home: 50-4 Away: 32-4 Neutral: 28-5	11-1 12-1 9-2	5-1 4-0 0-0	34· 16- 19-	3 <b>0-0</b> 3 <b>0-0</b>	#3 vs Top 10: 3-2 2-0 0-1 1-1 0-0 #4 vs Top 10: 1-5 0-0 1-1 0-4 0-0
ls. #2	Overall: 1-6  Home: 0-2  Away: 0-2	UMass: 0-1 0-0 0-0	UM: 0-1 0-1 0-0	0	-1 <b>0-0</b>	As #2	Overall: 63-4  Home: 28-0  Away: 12-1	UMass: 6-0 1-0 1-0	UM: 23-1 11-0 6-0	UK: <b>34</b> - 16- 5-	0 <b>0-0</b>	#5 vs Top 10: 5-3 1-0 1-1 3-2 0-0 #6 vs Top 10: 1-2 0-0 0-0 1-2 0-0 #7 vs Top 10: 0-1 0-0 0-0 0-1 0-0
ls. #3	Away: 0-2 Neutral: 1-2 <b>Overall: 3-3</b>	0-1 UMass: 1-1	0-0 UM: 1-0	1-	1 <b>0-0</b>	As #3	Neutral: 23-3 Overall: 41-4	4-0 UMass: 4-0	6-1 UM: 16-2	13-	2 <b>0-0</b>	#8 vs Tóp 10: 1-0 0-0 0-0 1-0 0-0 #9 vs Top 10: 0-0 0-0 0-0 0-0 0-0 #10 vs Top 10: 0-2 0-0 0-0 0-2 0-0
	Home: 1-1 Away: 0-0 Neutral: 2-2	0-0 0-0 1-1	0-0 0-0 1-0	1- 0-	1 <b>0-0</b> 0 <b>0-0</b>		Home: 27-0 Away: 6-1 Neutral: 8-3	2-0 0-0 2-0	8-0 4-1 4-1	17- 2-0 2-2	0-0	
ls. #4	Overall: 5-6 Home: 1-0	UMass: 1-0	UM: 1-2	UK: 3-	4 ARK: 0-0	As #4	Overall: 36-10 Home: 23-2	UMass: 4-0		UK: 17-	8 ARK: 0-0	Calipari As/Vs Ranked Team at ARK
ls. #5	Away: 3-3 Neutral: 1-3 <b>Overall: 7-5</b>	0-0 1-0 UMass: 0-0	1-1 0-1 <b>UM: 2-3</b>	0-	·2 <b>0-0</b>	As #5	Away: 6-4 Neutral: 7-4 <b>Overall: 49-6</b>	2-0 2-0 UMass: 10-2	1-0 3-1	3-, 2: UK: 21-	0-0	AS RANKED TEAM: 6-3 H: 6-0 A: 0-1 N: 0-2 VS RANKED TEAM: 1-4 H: 0-2 A: 0-1 N: 1-1
5. #J	Home: 2-1 Away: 2-0	0-0 0-0	2-0 0-0	0 2-	-1 <b>0-0</b> 0 <b>0-0</b>	42 #J	Home: 24-2 Away: 10-1	4-1 1-1	10-0 5-0	10: 4-	1 <b>0-0 0-0</b>	RANK: AP/COACH ARK OPP OPPONENT DATE RESULT
ls. #6	Neutral: 3-4 Overall: 5-6	0-0 UMass: 0-2	0-3 UM: <b>2-2</b>	UK: 3-	2 ARK: 0-0	As #6	Neutral: 15-3 Overall: 18-8	5-0 UMass: 2-1	3-1 UM: 2-0		7 ARK: 0-0	16/16 LIPSCOMB 11/06/24 W 76 6 16/16 8/8 vs Baylor (Dallas) 11/09/24 L 67 7
	Home: 3-1 Away: 0-1 Neutral: 2-4	0-0 0-0 0-2	1-1 0-1 1-0		0 <b>0-0</b>		Home: 9-1 Away: 7-5 Neutral: 2-2	2-0 0-1 0-0	0-0 2-0 0-0	7- 5- 2-2	1 0-0	18/21 TROY 11/13/24 W 65 4 20/24 PACIFIC 11/18/24 W 91 7
s. #7	Overall: 5-6 Home: 1-0	UMass: 0-1 0-0	UM: 1-1 1-0	0-	0 0-0	As #7	<b>Overall: 17-5</b> Home: 6-0	UMass: 5-1	UM: 3-0 2-0	3-0	0-0	20/24 LITTLE ROCK
ls. #8	Away: 1-3 Neutral: 3-3 <b>Overall: 7-3</b>	0-0 0-1 UMass: 2-0	0-0 0-1 UM: 1-0	3	-1 <b>0-0</b>	As #8	Away: 5-0 Neutral: 6-5 <b>Overall: 40-6</b>	1-0 3-1 UMass: 11-2	1-0 0-0 UM: 6-0	3-0 3-2 UK: 23-	1 0-0	19/21 vs Illinois (Kansas City)   11/28/24   L 77 9   rv/rv 14/14 vs Michigan (NYC/Jimmy V)   12/10/24   W 89 8
ю. по	Home: 4-1 Away: 1-0	1-0 1-0	1-0 0-0	2- 0-	0 <b>0-1</b> 0 <b>0-0</b>	no mo	Home: 21-1 Away: 10-3	4-0 4-1	2-0 4-0	15- 2-2	1 <b>0-0</b> 2 <b>0-0</b>	23/rv 1/1 at Tennessee 01/04/25 L 52 7
ls. #9	Neutral: 2-2 <b>Overall: 6-9</b> Home: 1-1	0-0 UMass: 0-0	0-0 UM: 2-3 0-0	UK: 4-	6 ARK: 0-0	As #9	Neutral: 9-2 <b>Overall: 17-3</b> Home: 9-0	3-1 UMass: 5-0	0-0 UM: <b>3-0</b> 2-0	0- UK: 9-	3 ARK: 0-0	ry/ry 23/22 OLE MISS 01/08/25 L 66 7 ry/ry 8/8 FLORIDA 01/11/25 L 63 7
	Away: 1-2 Neutral: 4-6	0-0 0-0	1-1 1-2	0 3-	-1 0-0 4 0-0		Away: 5-1 Neutral: 3-2	1-0 3-0	1-0 0-0	3- 0-	0-0 2 0-0	370 12011011 3711723 2 33 1
s. #10	Overall: 4-2 Home: 3-0 Away: 1-2	UMass: 2-0 1-0 1-0	UM: 1-0 1-0 0-0	1-	0 <b>0-0</b>	As #10	Overall: 20-12  Home: 17-3  Away: 2-7	UMass: 2-1 2-0 0-1	UM: 0-0 0-0 0-0	UK: 18- 15- 2-0	3 <b>0-0</b>	
/s. #11	Neutral: 0-0 Overall: 4-8	0-0 UMass: 1-2	0-0 UM: 1-4	0-	·0 <b>0-0</b>	As #11	Neutral: 1-2 Overall: 21-6	0-0 UMass: 5-2	0-0 UM: 5-1	1:2 UK: 11-	0-0	
	Home: 2-4 Away: 0-3 Neutral: 2-1	0-0 0-2 1-0	1-2 0-1 0-1	0-	0 <b>0-0</b>		Home: 10-0 Away: 5-3	3-0 1-1	3-0 1-0	4-1 3-2	2 0-0	
s. #12	Overall: 5-0 Home: 2-0	UMass: 1-0	UM: 0-0	) UK: 4-	O ARK: 0-0	As #12	Neutral: 6-3 Overall: 19-7 Home: 9-1	UMass: 0-0 0-0	1-1 UM: 8-3 5-0	4- UK: 11- 4-	4 ARK: 0-0	
. 440	Away: 0-0 Neutral: 3-0	0-0 0-0	0-0	3-	0 <b>0-0</b>		Away: 7-2 Neutral: 3-4	0-0 0-0	1-0 2-3	6-2 1-1	2 0-0 0-0	
s. #13	Overall: 8-4  Home: 3-1  Away: 1-1	UMass: 1-1 0-1 0-0	UM: 0-3 0-0 0-1	3-	0 <b>0-0</b>	As #13	Overall: 16-5  Home: 12-0  Away: 2-3	UMass: 2-0 1-0 1-0	UM: 5-1 3-0 0-0	UK: 9-4 8-1	0-0	Active Coaches Record as
s. #14	Neutral: 4-2 Overall: 4-6	1-0 UMass: 1-3	0-2 UM: 0-1	UK: 2-	2 ARK: 1-0	As #14	Neutral: 2-2 Overall: 16-4	0-0 UMass: 1-1	2-1 UM: 4-0	0-	0-0	AP Top-Ranked Coach
	Home: 0-0 Away: 1-3 Neutral: 3-3	0-0 0-2 1-1	0-0 0-1 0-0	1-	0 <b>0-0</b>		Home: 9-1 Away: 5-2 Neutral: 2-1	0-0 0-0 1-1	2-0 2-0 0-0	7- 3-2 1-0	0-0	Thru 12/01/24 Coach (Schools) Records
s. #15	Overall: 4-4  Home: 1-2	UMass: 0-0	0-1	1-	1 <b>0-0</b>	As #15	Overall: 12-0 Home: 5-0	UMass: 0-0	UM: 0-0		O ARK: 0-0	1. John Calipari (UMass, UM, UK, ARK) 110-13 2. Mark Few (Gonzaga) 68-8
s. #16	Away: 1-1 Neutral: 2-1 <b>Overall: 5-3</b>	0-0 0-0 UMass: 0-1	1-1 1-0 UM: 1-0		1 0-0	As #16	Away: 4-0 Neutral: 3-0 <b>Overall: 20-5</b>	0-0 0-0	0-0 0-0	4-( 3-( UK: 16-	0-0	3. Bill Self (Kansas) (7-2 this year) 60-13
J. #10	Home: 1-0 Away: 2-1	0-0 0-0	0-0 0-0	1- 2	0 <b>0-0</b> -1 <b>0-0</b>	AS #10	Home: 13-0 Away: 2-4	UMass: 0-0 0-0 0-0	UM: 3-2 2-0 0-2	UN: 10* 10* 2*2	0 <b>1-0</b>	4. Thad Matta (Ohio State, Butler) 22-3 5. Kelvin Sampson (Houston) 17-4
s. #17	Neutral: 2-2 <b>Overall: 4-1</b> Home: 1-0	0-1 UMass: 0-0 0-0	1-0 UM: 1-0 1-0	UK: 3	1 ARK: 0-0	As #17	Neutral: 5-1 Overall: 12-8	0-0 UMass: 2-1	1-0 UM: 2-1	UK: 8-	6 ARK: 0-0	6. Dan Hurley (UConn) 16-1 Scott Drew (Baylor) 16-4
	Away: 1-1 Neutral: 2-0	0-0 0-0	0-0 0-0	1- 2-	1 <b>0-0</b> 0 <b>0-0</b>		Home: 6-2 Away: 3-4 Neutral: 3-2	0-0 0-0 <i>2-</i> 1	1-0 1-1 0-0	5-1 2-1 1-1	0-0	8. Tom Izzo (Michigan State) 15-5 Matt Painter (Purdue) 15-6
s. #18	Overall: 3-4  Home: 1-0  Away: 2-3	UMass: 0-0 0-0 0-0	UM: 0-0	1-	0 <b>0-0</b>	As #18	Overall: 23-6 Home: 13-1	UMass: 2-1	UM: 6-1	9-	1-0	10. Sean Miller (Arizona) 12-1
/s. #19	Neutral: 0-1  Overall: 5-4	0-0 UMass: 1-0	0-0 UM: 1-2	0	-1 <b>0-0</b>	As #19	Away: 6-3 Neutral: 4-2 <b>Overall: 13-6</b>	1-0 1-1 UMass: 2-2	3-1 0-0 UM: 2-2	2:2 3: UK: 8-	0-0	CALIPARI MILESTONE ON-COURT COLLEGIATE WINS
	Home: 0-1 Away: 1-2 Neutral: 4-1	0-0 0-0 1-0	0-0 0-1 1-1	1-	1 <b>0-0</b>		Home: 10-0 Away 1-4	1-0 1-2	2-0 0-1	6-l 0-	) 1-0 1 0-0	OVERALL 1 11/26/88 SOUTHERN CONNECTICUT 84-61
/s. #20	Overall: 2-3 Home: 0-0	UMass: 0-0 0-0	UM: 1-2 0-0	UK: 1-	1 ARK: 0-0 0 0-0	As #20	Neutral: 2-2 <b>Overall: 14-5</b> Home: 10-0	0-0 UMass: <b>2-0</b>	0-1 UM: <b>5-1</b> 3-0	UK: 5-4	4 ARK: 2-0	100 03/11/93 TEMPLE (A10 Championship) 69-61 200 01/06/01 at Houston 86-78
/s. #21	Away: 0-1 Neutral: 2-2 <b>Overall: 7-3</b>	0-0 0-0 UMass: 3-0	0-1 1-1 <b>UM: 0-2</b>	1-	1 0-0		Away: 3-3 Neutral: 1-2	0-0 1-0	2-1 0-0	1-2 0-2	0-0 0-0	300 02/09/05 at #9 Louisville 85-68 400 02/20/08 at Tulane 97-71
3. #LI	Home: 3-0 Away: 1-3	0-0 1-0	0-0 0-2	3- 0	0 <b>0-0</b> -1 <b>0-0</b>	As #21	Overall: 4-2 Home: 2-0 Away: 1-2	UMass: 0-1 0-0 0-1	UM: 0-0 0-0 0-0	UK: 4- 2-0	0-0	500 02/26/11 #13 FLORIDA 76-68 600 11/18/14 vs #5 Kansas (Indianapolis) 72-40
ls. #22	Neutral: 3-0 Overall: 6-3	UMass: 0-0		UK: 5	1 ARK: 0-0	As #22	Neutral 1-0 Overall: 19-3	0-0 UMass: 7-1	0-0 UM: 4-1	1-0 UK: 8-	0-0 ARK: 0-0	700 11/26/17 ILLINOIS-CHICAGO 107-73 800 01/25/22 MISSISSIPPI STATE (0T) 82-74
	Home: 3-1 Away: 1-0 Neutral: 2-2	0-0 0-0 0-0	1-1 0-0 0-1	2	0		Home: 12-1 Away: 6-2 Neutral: 1-0	4-0 2-1 1-0	3-1 1-0 0-0	5-1 3- 0-1	0-0	#1 at UMass: SOUTHERN CONNECTICUT 11/26/88 84-61
s. #23	Overall: 2-3 Home: 1-0	UMass: 1-0 0-0	UM: 0-0	) UK: 1- 0-	2 ARK: 0-1 0 0-0	As #23	Overall: 11-7 Home: 7-2	UMass: 4-1 2-0	UM: 2-2 2-1	UK: 4-:	3 ARK: 1-1 1-0	GM1 at UMass · Amherst, Mass. #11/23/00 60-59
s. #24	Away: 1-2 Neutral: 1-1 <b>Overall: 2-1</b>	1-0 0-0 UMass: 0-0	0-0 0-0 UM: 0-0	1-	0 <b>0-1</b>	VC #31	Away: 2-3 Neutral: 2-2	0-1 2-0	0-0 0-1	2- 0-	0-1 0-0	GM2 at UM • Puerto Rico Shootout #1 at UK: SAM HOUSTON 11/19/09 102-92
J. #£7	Home: 1-0 Away: 0-1	0-0 0-0	0-0 0-0	1- 0	0	As #24	Overall: 6-4 Home: 4-1 Away: 0-1	UMass: 0-0 0-0 0-0	UM: 6-2 4-0 0-0	UK: 0-1	0-0	GMI at UK • Rupp Arena #1 at ARK: LIPSCOMB 11/06/24 76-6
ls. #25	Neutral: 1-0 <b>Overall: 4-1</b> Home: 4-0	0-0 UMass: 1-0	0-0 UM: 1-1	UK: 2-	O ARK: 0-0	As #25	Neutral: 2-2 Overall: 4-5	0-0 UMass: 2-1	2-2 UM: 1-1	0-i UK: 1-3	0-0 3 <b>ARK: 0-0</b>	GM1 at ARK • Bud Walton Arena
	Home: 4-0 Away: 0-1	1-0 0-0	1-0 0-1	2- 0-	0 <b>0-0</b> 0 <b>0-0</b>		Home: 3-1 Away: 0-3	1-1 0-0	1-0 0-0	1-0 0-:		AT ARKANSAS

# CALIPARI'S ALL-TIME COLLEGIATE PLAYER HONORS

L PLAYER OF THE YEAR4		HE YEAR12		NFERENCE		80	CONFERENCE ALL-DEFENSIVE TEAM
Jarous Camby		3		lim McCov			WEMPHIS (A10 Did Not Select an All-Defensive Team MEMPHIS (C-USA Started Team in 2007)
							2007 Antonio Anderson
Rupp, Basketball Times, Sporting News, CBS			1770				Joey Dorsey
	MEMPHIS	3	1991	Jim McCoy		1st	2008 Antonio Anderson
	2004 Antonio Burks			Harper Williams		3rd	Joey Dorsey
	2006 Rodney Carney		1992	Jim McCoy		1st	2009 Antonio Anderson
IILIIOIIY DAVIS Adoloh Runn AP CRS Raskethall Times				Harper Williams		1st	Robert Dozier
Naismith, Sporting News, USBWA, Wooden			1993				KENTUCKY
scar Tshiebwe							2010 Patrick Patterson
AP, CBS, College Hoops Today, NABC,							2011 DeAndre Liggins
			1994				2012 Anthony Davis
rield of 68, USBWA, USA loday, Wooden							Michael Kidd-Gilchrist
I EDECUMAN OF THE VEAD 2			4005				2013 Nerlens Noel
	2022 Oscar Ishiebwe	Coaches AP	1995				2014 Willie Cauley-Stein
	CONE EDUCA/NEMCOMED	NE THE VEAD 20					2015 Willie Cauley-Stein
		JF INE TEAR 20					2016 Tyler Ulis
		Erochman	1004				2019 Ashton Hagans 2020 Ashton Hagans
			1990				Nick Richards
							2021 Isaiah Jackson
							2022 Oscar Tshiebwe
RICANS 25							ZOZZ OSCAI ISINEDWE
3			МЕМРН			22	CONFERENCE ALL-ROOKIE/FRESHMAN TEAM
							UMASS
							1990 Tony Barbee
			LUUL				Harper Williams
OU RUE Wooden (1) Sporting News (1)			2003			1st	1992 Lou Roe
AP (2), USBWA (2), NABC (2), LIPI (2)	2010 DeMarcus Cousins	Coaches		Antonio Burks		3rd	1993 Dana Dingle
Basketball Times (2)	2010 John Wall	AP	2004			1st	1994 Marcus Camby
larcus Camby	2011 Terrence Jones	Coaches / AP	1	Antonio Burks		1st	1995 Derek Kellogg
AP (1), USBWA (1), Wooden, NABC (1), UPI (1)	2012 Anthony Davis	Coaches / AP	2005			2nd	1996 Gary Lumpkin
	2013 Nerlens Noel	Coaches / AP		Darius Washington Jr.		3rd	MEMPHIS
	2014 Julius Randle	Coaches / AP	2006	Rodney Carney		1st	2001 Scooter McFadgon
		Coaches / AP		Darius Washington Jr.		1st	2002 Dajuan Wagner
		Coaches / AP		Shawne Williams		3rd	2003 Rodney Carney
	2018 Kevin Knox	Coaches	2007			1st	2004 Sean Banks
	2019 Tyler Herro	AP	l .	Chris Douglas-Roberts		1st	2005 Joey Dorsey
		Coaches		Jeremy Hunt		2nd	Darius Washington
odney Carney	2024 Reed Sheppard	Coaches	2008				2006 Chris Douglas-Roberts
JSBWÁ (2), ESPN (2)							Shawne Williams
hris Douglas-Roberts							2008 Derrick Rose
			2000				2009 Tyreke Evans
		2	2009				KENTUCKÝ
							2010 Eric Bledsoe
			KENTII			211U	DeMarcus Cousins
Nooden, AP (3), NABC (3), Basketball Times (3)					1st Coaches 1		John Wall
yreke Evans			2010				2011 Brandon Knight Terrence Jones
CBS (3), SI (3), AP (HM)							Doron Lamb
			2011				2012 Anthony Davis
			1				Michael Kidd-Gilchrist
	LOLT NOD DITTINGTION	Couciles	2012	Anthony Davis			2013 Willie Cauley-Stein
	CONFERENCE DEFFNSIVE PL	YER OF THE YEAR 9					Archie Goodwin
				Terrence Jones			Nerlens Noel
	MEMPHIS	3		Doron Lamb	2nd Coaches		Alex Poythress
lichael Kidd-Gilchrist				Nerlens Noel	1st Coaches 1	lst AP	2014 Julius Randle
JSBWA (2), SN (2), AP (3), NABC (3)	2008 Joey Dorsey		2014			lst AP	James Young
ulius Randle	2009 Antonio Anderson			James Young	2nd Coaches		2015 Devin Booker
	KENTUCKY	6	2015				Trey Lyles
	2010 John Wall	Coaches/AP		Karl-Anthony Towns			Karl-Anthony Towns
	2012 Anthony Davis	Coaches/AP	l .	Aaron Harrison		nd AP	Tyler Ulis
	2016 Tyler Ulis	Coaches/AP				ا ۔ا	2016 Jamal Murray
	2017 Malik Monk	AP	2016				2017 Bam Adebayo
	2020 Immanuel Quickley	Coaches	2017				De'Aaron Fox
yler Ulis	2022 Oscar Tshiebwe	Coaches/AP	2017				Malik Monk
ÁP (1), SN (1), USBWA (2), NABC (2)			l .				2018 Shai Gilgeous-Alexander
			2010			na AP	Kevin Knox
			2018	Kevin Knox	1st Coaches		2019 Tyler Herro
SN (2), USBWA (2), NABC (2), AP (2)			1	Shai Gilgeous-Alexander PJ Washington		let AD	Keldon Johnson
SN (2), USBWA (2), NABC (2), AP (2) J Washington			2010				2020 Tyrese Maxey
SN (2), USBWA (2), NABC (2), AP (2) <b>J Washington</b> SN (3), USBWA (3), NABC (3), AP (3)			2019		1st Coaches 1	IST AI	
SN (2), USBWA (2), NABC (2), AP (2) J Washington SN (3), USBWA (3), NABC (3), AP (3) scar Tshiebwe			2019	Tyler Herro	2nd Coaches	IST AI	2021 Isaiah Jackson
SN (2), USBWA (2), NABC (2), AP (2) J Washington SN USBWA (3), NABC (3), AP (3) SCAT TShiebwe SN (1), USBWA (1), NABC (1), AP (1)				Tyler Herro Keldon Johnson	2nd Coaches 2nd Coaches		2021 Isaiah Jackson 2022 TyTy Washington Jr.
SN (2), USBWA (2), NABC (2), AP (2)  J Washington SN (3), USBWA (3), NABC (3), AP (3) SCAT TShiebwe SN (1), USBWA (1), NABC (1), AP (1) SCAT Tshiebwe				Tyler Herro Keldon Johnson Nick Richards	2nd Coaches 2nd Coaches 1st Coaches 1	Ist AP	2021 Isaiah Jackson 2022 TyTy Washington Jr. 2023 Chris Livingston
SN (2), USBWA (2), NABC (2), AP (2)  J Washington SN (3), USBWA (3), NABC (3), AP (3) scar Tshiebwe SN (1), USBWA (1), NABC (1), AP (1) SCAR TShiebwe SN (3), USBWA (2), NABC (2), AP (2)				Tyler Herro Keldon Johnson Nick Richards Immanuel Quickley	2nd Coaches 2nd Coaches 1st Coaches 1 1st Coaches 1		2021 Isaiah Jackson 2022 TyTy Washington Jr. 2023 Chris Livingston Cason Wallace
SN (2), USBWA (2), NABC (2), AP (2)  J Washington SN (3), USBWA (3), NABC (3), AP (3) SCAT TShiebwe SN (1), USBWA (1), NABC (1), AP (1) SCAT Tshiebwe			2020	Tyler Herro Keldon Johnson Nick Richards Immanuel Quickley Tyrese Maxey	2nd Coaches 2nd Coaches 1st Coaches 1st Coaches 2nd Coaches	Ist AP Ist AP	2021 Isaiah Jackson 2022 TyTy Washington Jr. 2023 Chris Livingston Cason Wallace 2024 Rob Dillingham
SN (2), USBWA (2), NABC (2), AP (2)  J Washington SN (3), USBWA (3), NABC (3), AP (3) SCAT TShiebwe SN (1), USBWA (1), NABC (1), AP (1) SCAT TShiebwe SN (2), USBWA (2), NABC (2), AP (2) Intonio Reeves			2020	Tyler Herro Keldon Johnson Nick Richards Immanuel Quickley Tyrese Maxey Oscar Tshiebwe	2nd Coaches 2nd Coaches 1st Coaches 1st Coaches 2nd Coaches 1st Coaches	Ist AP	2021 Isaiah Jackson 2022 TyTy Washington Jr. 2023 Chris Livingston Cason Wallace 2024 Rob Dillingham Reed Sheppard
SN (2), USBWA (2), NABC (2), AP (2)  J Washington SN (3), USBWA (3), NABC (3), AP (3) SCAT TShiebwe SN (1), USBWA (1), NABC (1), AP (1) SCAT TShiebwe SN (2), USBWA (2), NABC (2), AP (2) Intonio Reeves			2020	Tyler Herro Keldon Johnson Nick Richards Immanuel Quickley Tyrese Maxey Oscar Tshiebwe TyTy Washington Jr.	2nd Coaches 2nd Coaches 1st Coaches 1st Coaches 2nd Coaches 1st Coaches 2nd Coaches	Ist AP Ist AP	2021 Isaiah Jackson 2022 TyTy Washington Jr. 2023 Chris Livingston Cason Wallace 2024 Rob Dillingham
SM (2), USBWA (2), NABC (2), AP (2)  J Washington NI (3), USBWA (3), NABC (3), AP (3) scar Tshiebwe NI (1), USBWA (1), NABC (1), AP (1) scar Tshiebwe SM (3), USBWA (2), NABC (2), AP (2) ntonio Reeves NI (3)			2020 2022	Tyler Herro Keldon Johnson Nick Richards Immanuel Quickley Tyrese Maxey Oscar Tshiebwe TyTy Washington Jr. Sahvir Wheeler	2nd Coaches 2nd Coaches 1st Coaches 1st Coaches 2nd Coaches 1st Coaches 2nd Coaches 2nd Coaches	Ist AP Ist AP 1stAP	2021 Isaiah Jackson 2022 TyTy Washington Jr. 2023 Chris Livingston Cason Wallace 2024 Rob Dillingham Reed Sheppard
SN (2), USBWA (2), NABC (2), AP (2)  J Washington SN (3), USBWA (3), NABC (3), AP (3) scar Tshiebwe SN (1), USBWA (1), NABC (1), AP (1) sscar Tshiebwe SN (3), USBWA (2), NABC (2), AP (2) ntonio Reeves SN (3)  LCADEMIC ALL-AMERICA			2020 2022	Tyler Herro Keldon Johnson Nick Richards Immanuel Quickley Tyrese Maxey Oscar Tshiebwe TyTy Washington Jr. Sahvir Wheeler Oscar Tshiebwe	2nd Coaches 2nd Coaches 1st Coaches 1st Coaches 2nd Coaches 1st Coaches 2nd Coaches 2nd Coaches 1st Coaches 1st Coaches	Ist AP Ist AP IstAP	2021 Isaiah Jackson 2022 TyTy Washington Jr. 2023 Chris Livingston Cason Wallace 2024 Rob Dillingham Reed Sheppard
SN (2), USBWA (2), NABC (2), AP (2)  J Washington SN (3), USBWA (3), NABC (3), AP (3) scar Tshiebwe SN (1), USBWA (1), NABC (1), AP (1) sscar Tshiebwe SN (3), USBWA (2), NABC (2), AP (2) ntonio Reeves SN (3)  LCADEMIC ALL-AMERICA			2020 2022 2023	Tyler Herro Keldon Johnson Nick Richards Immanuel Quickley Tyrese Maxey Oscar Tshiebwe TyTy Washington Jr. Sahvir Wheeler	2nd Coaches 2nd Coaches 1st Coaches 1st Coaches 2nd Coaches 1st Coaches 2nd Coaches 2nd Coaches	lst AP lst AP 1stAP lst AP lst AP	2021 Isaiah Jackson 2022 TyTy Washington Jr. 2023 Chris Livingston Cason Wallace 2024 Rob Dillingham Reed Sheppard
イングスレンスング しょうしき ひしょく コープ・コング しってき フレンス・ファント	Ou Roe Sporting News (2), Basketball Weekly (2) NABC (3) Ou Roe Wooden (1), Sporting News (1) AP (2), USBWA (2), NABC (2), UPI (2) Basketball Times (2) Aarcus Camby AP (1), USBWA (1), Wooden, NABC (1), UPI (1) Basketball Times (1), Basketball Weekly (1)	Aarcus Camby AP UPI, USBWA, Wooden, Naismith, NABC, Rupp, Basketball Times, Sporting News, CBS Y John Wall Adolph Rupp, Yahool, Rivals Inthony Davis Adolph Rupp, AP CBS, Basketball Times, Naismith, Sporting News, USBWA, Wooden Scar Tshiebwe AP CBS, College Hoops Today, NABC, Naismith, Sporting News, USBWA, Wooden Scar Tshiebwe LI FRESHMAN OF THE YEAR.  2 Tyreke Evans USBWA, CBS, ESPN, Fox, Sporting News Y RICANS.  2 Tyreke Evans USBWA, CBS, ESPN, Fox, Sporting News Y RICANS.  2 Tyreke Evans USBWA, CBS, ESPN, Fox, Sporting News Y RICANS.  2 Tyreke Evans USBWA, CBS, ESPN, Fox, Sporting News Y RICANS.  2 Tyreke Evans USBWA, CBS, ESPN, Fox, Sporting News Y RICANS.  2 Tyreke Evans USBWA, CBS, ESPN, Fox, Sporting News USBWA, CBS, ESPN, Fox, Sporti	AB COLOR CARBON A COACHES AP PROCESS OF THE YEAR PROSMAR OF THE YEAR PROMISED AND A COACHES AP PROCESS ON STORM NABC. (C.) SOR RICAS COACHES AP PROCESS ON STORM NABC. (C.) SOR THE YEAR COACHES AP PROCESS ON STORM NABC. (C.) SOR THE YEAR COACHES AP PROCESS ON STORM NABC. (C.) SOR THE YEAR COACHES AP PROCESS ON STORM NABC. (C.) SOR THE YEAR COACHES AP PROCESS ON STORM NABC. (C.) SOR THE YEAR COACHES AP PROCESS ON STORM NABC. (C.) SOR THE YEAR COACHES AP PROCESS ON STORM NABC. (C.) SOR THE YEAR COACHES AP PROCESS ON STORM NABC. (C.) SOR THE YEAR COACHES AP PROCESS ON STORM NABC. (C.) SOR THE YEAR COACHES AP PROCESS ON STORM NABC. (C.) SOR THE YEAR COACHES AP PROCESS ON STORM NABC. (C.) SOR THE YEAR COACHES AP PROCESS ON STORM NABC. (C.) SOR THE YEAR COACHES AP PROCESS ON STORM NABC. (C.) SOR THE YEAR COACHES AP PROCESS ON STORM NABC. (C.) SOR THE YEAR COACHES AP PROCESS ON STORM NABC. (C.) ARC (C.) UPIC (C.) SOR THE YEAR COACHES AP PROCESS ON STORM NABC. (C.) SOR THE YEAR COACHES AP PROCESS ON STORM NABC. (C.) SOR THE YEAR COACHES AP PROCESS ON STORM NABC. (C.) SOR THE YEAR COACHES AP PROCESS ON STORM NABC. (C.) SOR THE YEAR COACHES AP PROCESS ON STORM NABC. (C.) SOR THE YEAR COACHES AP PROCESS ON STORM NABC. (C.) SOR THE YEAR COACHES AP PROCESS ON STORM NABC. (C.) SOR THE YEAR COACHES AP PROCESS ON STORM NABC. (C.) SOR THE YEAR COACHES AP COACH	### Agroup Gasketabil Times, Sporting News, CBS You have the work of the Wall Adolph Rupp, Arboot, Rivals withtony Davis Adolph Rupp, Arboot, Rivals withtony Davis Adolph Rupp, Arboot, Rivals withtony Davis Adolph Rupp, Arboot, Rivals withony Davis Coaches App 1992 (All Arbonia Burks, Adolph Rupp, Arboot, Rivals withony Davis Coaches App 2016 Fyler Ulis Coaches App 2016 Fyler Ulis Coaches App 2016 Fyler Ulis Coaches App 2018 Fyler Ulis Coaches App 2016 Fyler Ulis Coaches App 2017 Fyler Herro App 2019 Fyler H	Marcus Camby   1995	Marcus Camby   AP /P. W. SEAR Wooden Naismith, NAISC   Appl. Common Williams   1999	MASS   3   1992   Jam Well   1993   Jam McCoy   3rd   3rd   1994   Marco Camby   3rd   3

# **MOST POINTS BY..**

CAL	'S COLLE TEAM	EGE TEAMS OPPONENT	(46 gms) DATE	46-0 RESULT
118	Kentucky	Marshall	11/24/23	W, 118-82
117	Kentucky	Alabama	02/24/24	W, 110 02 W. 1147-95
115	Kentucky	vs Arizona State (Atlantis)	11/28/16	W, 115-69
112	Memphis	Howard	01/03/01	W, 112/42
111	Kentucky	Arkansas	03/02/24	W. 111-102
111	Kentucky	Tennessee-Martin	11/25/16	W. 111-76
111	Memphis	Jackson State	11/16/06	W, 111-69
111	Memphis	Eastern Kentucky	12/01/01	W, 111-74
110	Kentucky	Auburn	02/21/15	W. 110-75
109	Arkansas	Maryland Eastern Shore	11/25/24	W. 109-35
109	Kentucky	at Vanderbilt	02/06/24	W, 109-77
109	Memphis	Austin Peay	02/22/01	W, 109-68
108	Kentucky	Marist	11/11/11	W, 108-58
108	Memphis	Lamar	01/03/09	W, 108-75
108	Memphis	Lamar	11/28/05	W, 108-83
107	Kentucky	Tennessee	01/15/22	W, 107-79
107	Kentucky	UIC	11/26/17	W. 107-73
106	Kentucky	South Carolina State	11/17/22	W, 106-63
106	UMass	vs Rutgers (A-10)	03/08/92	W, 106-94
105	Kentucky	Georgia	01/20/24	W, 105-96
105	Kentucky	Texas-Arlington	11/19/13	W. 105-76
105	Memphis	at Tulane	02/18/06	W, 105-65
105	UMass	Rutgers	01/28/89	W. 105-89
104	Kentucky	Long Island	11/23/12	W. 104-75
104	Kentucky	Hartford	12/29/09	W, 104-61
104	Memphis	Austin Peay	11/27/07	W, 104-82
104	UMass	vs Arkansas (Tipofff Classic)	11/25/94	W. 104-80
104	UMass	St. Bonaventure	02/22/92	W. 104-67
103	Kentucky	vs. North Carolina (Brooklyn)	12/17/16	W, 103-100
103	Memphis	Tulane	02/12/05	W. 103-71
103	UMass	at Dugesne	11/25/64	W, 103-53
102	Kentucky	vs Indiana (NCAA)	03/23/12	W, 102-90
102	Kentucky	Sam Houston	11/19/09	W, 102-92
102	Memphis	Siena	01/03/08	W, 102-58
102	Memphis	Tennessee-Martin	11/05/07	W, 102-71
102	Memphis	Savannah State	11/11/04	W, 102-40
102	Memphis	UAB	01/23/02	W. 102-81
101	Kentucky	Stonehill	11/17/23	W, 101-67
101	Kentucky	Clevelnad State	11/23/16	W, 101-70
101	Kentucky	Lafayette	11/16/12	W, 101-49
101	Kentucky	Arkansas	01/23/10	W, 101-70
100	Kentucky	Robert Morris	11/12/21	W, 100-60
100	Kentucky	Texas A&M	01/03/17	W, 100-58
100	Kentucky	vs etsu (ncaa)	03/18/10	W, 100-71
100	Memphis	Marist	12/02/08	W, 100-61
100	Memphis	at South Florida	02/07/01	W, 100-89
	Í	TOE OPPONENTS		
		EGE OPPONENTS	(12 gms)	2-10
PTS		OPPONENT	DATE	RESULT
118	Kentucky	vs Duke	11/06/18	I 84-118

PTS	TEAM	OPPONENT	DATÉ	RESULT
118	Kentucky	vs Duke	11/06/18	L, 84-118
109	UMass	at Penn State	01/05/89	L, 79-109
105	UMass	at Duquesne	02/18/89	L, 74-105
104	UMass	at UConn	01/30/89	L, 75-104
103	Kentucky	Tennessee	02/03/24	L, 92-103
103	UMass	at Rutgers	02/24/91	L, 96-103
103	UMass	at George Washington	01/21/89	L, 77-103
102	Kentukcy	Arkansas	03/02/24	W, 111-102
102	Memphis	vs Missouri	03/26/09	L, 91-102
101	UMass	at George Washington	02/15/90	L, 95-101
100	Kentcuky	vs North Carolina	12/17/16	W. 103-100
100	UMass	at Rhode Island	02/09/89	L, 76-100

# **FEWEST POINTS BY....**

# **CAL'S COLLEGE TEAMS**

PTS	TEAM	OPPONENT	DATE	RESULT
44	Memphis	Louisville	02/26/05	L, 44-53
44	UMass	at Temple	01/09/93	L, 44-52
45	Memphis	vs UCLA	03/25/06	L, 45-50
46	Memphis	at UAB	02/08/02	L, 46-64
48	Kentucky	vs Vanderbilt	03/15/13	L, 48-64
50	Kentucky	at Notre Dame	11/29/12	L, 50-64
50	UMass	at Maryland	12/02/95	W, 50-47

# **CAL'S COLLEGE OPPONENTS**

SULT
86-28
109-35
59-35
86-37
63-37
58-38
78-39
64-39

# ARKANSAS PLAYFR GAMF HIGHS • CAL FRA:

MOST POINTS:  26 Adou Thiero vs UTSA 12/07/24 26 Adou Thiero vs Illinois 11/28/24 24 Boogie Fland vs Oakland 12/30/24 24 Adou Thiero vs Baylor 11/09/24 Season Opener: 17, Boogie Fland vs Lipscomb 11/06/24	л
26 Adou Thiero vs Illinois 11/28/24 24 Boogie Fland vs Oakland 12/30/24 24 Adou Thiero vs Baylor 11/09/24	
24 Boogie Fland vs Oakland 12/30/24 24 Adou Thiero vs Baylor 11/09/24	
24 Adou Thiero vs Baylor 11/09/24	
Season Opener: 17, Boogie Fland vs Lipscomb 11/06/24	
SEC Opener: 17, D.J. Wagner at Tennessee 01/04/25	
SEC Game: 17 (2x), LAST Adou Thiero vs Ole Miss 01/08/25	
SEC Tourney:	
NCAA Tourney:	
Bud Walton: 26, Adou Thiero vs UTSA 12/07/24	
Road Game: 18, Boogie Fland at Miami 12/03/24	
Neutral Site: 26, Adou Thiero vs Illinois 11/28/24	
Ranked Opp: 24, Adou Thiero vs #8 Baylor 11/09/24	
Freshman: 24, Boogie Fland vs Oakland 12/30/24	
Sophomore: 19, Zvonimir Ivisic vs Troy 11/13/24	
Junior: 26 (2x), Adou Thiero vs Illinois and UTSA	
Senior: 17, Jonas Aidoo vs NC A&T 12/21/24	
5th-Yr SR/Grad: 16 Johnell Davis vs UMES 11/25/24	

# **MOST POINTS IN AN SEC GAME:**

17	Adou Thiero vs Florida 01/11/25
17	Adou Thiero vs Ole Miss 01/08/25
17	D.J. Wagner at Tennessee 01/04/25
15	Johnell Davis vs Ole Miss 01/08/25

# **MOST POINTS IN A HALF:**

23	Boogle Fland (Znd) VS Dakland 12/30/24
18	Adou Thiero (2nd) vs Illinois 11/28/24
17	Adou Thiero (2nd) vs UTSA 12/07/24

# **MOST POINTS OFF THE BENCH:**

21	Karter Knox vs UMES 11/25/24
19	Zvonimir Ivisic (2nd) vs Troy 11/13/24
15	Trevon Brazile vs Michigan 12/10/24

# **MOST FIELD GOALS MADE:**

10	(10-15)	Adou Thiero vs Baylor 11/09/24
9	(9-16)	Boogie Fland vs Oakland 12/30/24
8	(8-10)	Adou Thiero vs UTSA 12/07/24
8	(8-14)	Karter Knox vs UMES 11/25/24
8	(8-15)	Adou Thiero vs Troy 11/13/214

# **BEST FIELD GOAL PERCENTAGE:**

6-9 FGA	1.000(6-6)	Jonas Aidoo vs UCA 12/14/24
	.778 (7-9)	Adou Thiero vs Little Rock 11/22/24
10-15 FGA	.800 (8-10)	Adou Thiero vs UTSA 12/07/24
	.667 (10-15)	Adou Thiero vs Baylor 11/09/24
	.636 (7-11)	Adou Thiero vs Oakland 12/30/24
16-20 FGA	.563 (9-16)	Boogie Fland vs Oakland 12/30/24
	.389 (7-18)	Boogie Fland vs Lipscomb 11/06/24)
20 PLUS FGA		

# **MOST 3-POINTERS MADE:**

6	(6-7)	Zvonimir Ivisic vs Troy 11/13/24
5	(5-8)	Boogie Fland vs Oakland 12/30/24

# **BEST 3-POINT PERCENTAGE:**

MIN 5 3PTA	.857 (6-7)	Zvonimir Ivisic vs Troy 11/13/24
	.625 (5-8)	Boogie Fland vs Oakland 12/30/24
	.600 (3-5)	Johnell Davis vs UTSA 12/07/24
	.600 (3-5)	Boogie Fland vs Little Rock 11/22/24
	.600 (3-5)	Boogie Fland vs Baylor 11/09/24
10 PLUS 3PTA		

# **MOST FREE THROWS MADE:**

12	(12-21)	Adou Thiero vs Illinois 11/28/24	
10	(10-13)	Adou Thiero vs UTSA 12/07/24	
9	(9-12)	Adou Thiero vs Florida 01/11/25	
9	(9-10)	Adou Thiero vs Little Rock 11/22/24	

# **MOST FREE THROWS ATTEMPTED:**

21	(12-21)	Adou Thiero vs Illinois 11/28/24
13	(10-13)	Adou Thiero vs UTSA 12/07/24
12	(9-12)	Adou Thiero vs Florida 01/11/25

# **REST FREE THROW PERCENTAGE:**

	DESIIKEE	HIROW FLAGLINIAGE.
6-9 FTA	1.000 (6-6)	Boogie Fland vs Michigan 12/10/24
	1.000 (6-6)	Boogie Fland vs Pacific 11/18/24
10-15 FTA	.900 (9-10)	Boogie Fland vs Little Rock 11/22/24
	.769 (10-13)	Adou Thiero vs UTSA 12/07/24
16 PLUS FT.	A .571 (12-21)	Adou Thiero vs Illinois 11/28/24

# **MOST REBOUNDS:**

11	Jonas Aidoo vs NC A&T 12/21/24
10	Adou Thiero vs UTSA 12/07/24
9	Jonas Aidoo vs Florida 01/11/25
9	Adou Thiero vs Ole Miss 01/08/25
9	Trevon Brazile vs NC A&T 12/21/24
9	Billy Richmond III vs UMES 11/25/24
Season Opener:	8, Trevon Brazile vs Lipscomb 11/06/2

SEC Opener: 5, Adou Thiero and Jonas Aidoo at Tennessee 01/04/25 SEC Game: 9, Adou Thiero vs Ole Miss 01/08/25

SEC Tourney: NCAA Tourney:

Bud Walton:

11, Jonas Aidoo vs NC A&T 12/21/24 5, (4x) Last by Thiero and Aidoo at Tennessee 01/04/25 Road Game: Neutral Site: 7 (2x), LAST Trevon Brazile vs UCA 12/14/24

Ranked Opp: 9, Jonas Aidoo vs Ole Miss 01/08/25 Freshman: 9, Billy Richmond III vs UMES 11/25/24 Sophomore: 6 (5x), LAST Zvonimir Ivisic vs UCA 12/14/24 10, Adou Thiero vs UTSA 12/07/24 Junior: 11, Jonas Aidoo vs NC A&T 12/21/24 Senior: 5th-Yr SR/Grad: 6 (2x), LAST: Johnell Davis vs Pacific 11/18/24

# **MOST OFFENSIVE REBOUNDS:**

Jonas Aidoo vs NC A&T 12/21/24 Adou Thiero vs Ole Miss 01/08/25

# **MOST DEFENSIVE REBOUNDS:**

7	Jonas Aidoo vs Florida 01/11/25
7	Adou Thiero vs UTSA 12/07/24
7	Trevon Brazile vs UCA 12/14/24
7	Trevon Brazile vs Lipscomb 11/06/24

# **MOST ASSISTS:**

Boogie Fland vs NC A&T 12/21/24 9 Boogie Fland vs UCA 12/14/24

All by Boogie Fland LAST vs Michigan 12/10/24 7 (5x) Season Opener: 3, Boogie Fland vs Lipscomb 11/06/24 3. Fland. Wagner. Thiero at Tennessee 01/04/25 SEC Opener: 5, Boogie Fland vs Ole Miss 01/08/25 SEC Game:

SEC Tourney: NCAA Tourney:

11, Boogie Fland vs NC A&T 12/21/24 Bud Walton: 6, Boogie Fland at Miami 12/03/24 Road Game: 9. Boogie Fland vs UCA 12/14/24 Neutral Site:

7 (2x), Boogie Fland LAST vs #14 Michigan 12/10/24 Ranked Opp:

9, Boogie Fland vs UCA 12/14/24 Freshman: Sophomore: 6, D.J. Wagner vs UCA 12/14/24 Junior: 6, Adou Thiero vs Oakland 12/30/24 2 (2x), Jonas Aidoo vs NC A&T 12/21/24 Senior: 5th-Yr SR/Grad: 6, Johnell Davis vs Illinois 11/28/24

# MOST POINTS-REBOUNDS-ASSISTS: (26-10-3) Adou Thiero vs UTSA 12/07/24

33 (26-6-1) Adou Thiero vs Illinois 11/28/24 (24-6-2) Boogie Fland vs Oakland 12/30/24 (24-6-2) Adou Thiero vs Baylor 11/09/24

# **MOST STEALS:**

Adou Thiero vs Little Rock 11/22/24 Boogie Fland vs UCA 12/14/24 Adou Thiero vs UMES 11/25/24 Adou Thiero vs Pacific 11/18/24 Boogie Fland vs Pacific 11/18/24 D.J. Wagner vs Troy 11/13/24 Season Opener: 3, Adou Thiero vs Lipscomb 11/06/24 3, Boogie Fland at Tennessee 01/04/25

SEC Opener: SEC Game: 3 (2x), LAST Trevon Brazile vs Florida 01/11/25 SEC Tourney: NCAA Tourney:

Bud Walton: 6, Adou Thiero vs Little Rock 11/22/24 Road Game: 2 (2x), LAST Davis and Wagner at Miami 12/03/24 Neutral Site:

5, Boogie Fland vs UCA 12/14/24 3. (3x) LAST Trevon Brazile vs Florida 01/11/25 Ranked Onn: 5, Boogie Fland vs UCA 12/14/24 Freshman: 4, D.J. Wagner vs Troy 11/13/24

Sophomore: Junior: 6, Adou Thiero vs Little Rock 11/22/24 Senior: 1, Jonas Aidoo vs UTSA 12/07/24 5th-Yr SR/Grad: 2 (3x) LAST: Johnell Davis at Miami 12/03/24

#### **MOST BLOCKED SHOTS:** Trevon Brazile vs Oakland 12/30/24 6 5 Trevon Brazile vs UCA 12/14/24 Zvonimir Ivisic vs Troy 11/13/24 Season Opener: 3, Zvonimir Ivisic vs Lipscomb 11/06/24 SEC Opener: 3, Ivisic and Aidoo at Tennessee 01/04/25 SEC Game: 3 (4x), LAST Jonas Aidoo vs Florida 01/11/25 SEC Tourney: NCAA Tourney: Bud Walton: 6, Trevon Brazile vs Oakland 12/30/24 Road Game: 3, Ivisic and Aidoo at Tennessee 01/04/25 Neutral Site: 5, Trevon Brazile vs UCA 12/14/24 3 (3x), LAST Jonas Aidoo vs Florida 01/11/25 2, Billy Richmond III vs Troy 11/13/24 Ranked Opp: Freshman: 5, Zvonimir Ivisic vs Troy 11/13/24 Sophomore: Junior: 6, Trevon Brazile vs Oakland 12/30/24 Senior: 3, (3x) LAST Jonas Aidoo vs Florida 01/11/25th-Yr SR/ Grad:1, Johnell Davis vs Lipscomb 11/06/24 **MOST MINUTES:** 39:01 Boogie Fland vs Baylor 11/09/24 D.J. Wagner vs Ole Miss 01/08/25 D.J. Wagner vs Florida 01/11/25 38-49 38:48 38:22 D.J. Wagner vs Little Rock 11/22/24 38:03 Boogie Fland vs Little Rock 11/22/24 Season Opener: 36:15, Johnell Davis vs Lipscomb 11/06/24 SEC Opener: 36:27, D.J. Wagner at Tennessee 01/04/25 SEC Game: 38:49, D.J. Wagner vs Ole Miss 01/08/25 SEC Tourney:

38:49, D.J. Wagner vs Ole Miss 01/08/25

39:01, Boogie Fland vs Baylor 11/09/24 39:01, Boogie Fland vs #8 Baylor 11/09/24

39:01, Boogie Fland vs Baylor 11/09/24

37:41, Adou Thiero at Miami 12/03/24

26:34, Jonas Aidoo vs UTSA 12/07/24 5th-Yr SR/Grad: 36:15, Johnell Davis vs Lipscomb 11/06/24

38:49, D.J. Wagner vs Ole Miss 01/08/25

36:27, D.J. Wagner at Tennessee 01/04/25

NCAA Tourney:

Bud Walton:

Road Game:

Neutral Site:

Ranked Opp:

Sophomore:

Freshman:

Junior:

Senior:

vs NC A&T 12/21/24	W, 95-67				
vs Oakland 12/30/24	W, 92-62			ST FIELD GO	OAL PERCENTAGE:
vs Pacific 11/18/24	W, 91-72	30-49			
		50-59	FGA	.603 (35-58)	vs Oakland 12/30/24
FEWEST POINTS:				.600 (33-55)	vs UCA 12/14/24
at Tennessee 01/04/25	L, 52-76	40-40	ECA	.596 (31-52)	vs Pacific 11/18/24 vs Lipscomb 11/06/24
vs Florida 01/11/25	L, 63, 71	60-69	FGA	.540 (34-63) .500 (33-66)	vs Michigan 12/10/24
vs Troy 11/13/24 vs Ole Miss 01/08/25	W, 65-49 L, 66-73	70 PI	US FGA	.556 (40-72)	vs UMES 11/25/24
VS OIE MISS 01/00/23	L, 00-13	1012	03104	.500 (37-74)	vs NC A&T 12/21/24
LADCECT MADEIN OF VICT	ODV.				
VS UMES 11/25/24	W, 109-35			FWFST FIFI	D GOALS MADE:
vs Oakland 12/30/24	W, 109-33 W, 92-62	18	(18-60)	vs Florida 01/11/	
vs NC A&T 12/21/24	W, 95-67	20	(20-53)	at Tennessee 0	
vs UCA 12/14/24	W. 82-57	22	(22-59)	vs Ole Miss 01/0	
	,	24	(24-56)	vs Troy 11/13/24	
SEC - LARGEST MARGIN OF V	CTORY.	24	(24-58)	vs Baylor 11/09/	24
SEO EAROEST MAROIN OF T	oroni.				
			FEW		GOALS ATTEMPTED:
LARGEST MARGIN OF VICTORY	a RWA.	52	(31-52)	vs Pacific 11/18/	
vs UMES 11/25/24	W. 109-35	53	(20-53)	at Tennessee 0	
vs Oakland 12/30/24	W, 92-62	53	(28-53)	vs UTSA 12/07/2	
vs NC A&T 12/21/24	W, 95-67	53	(25-53)	vs Little Rock 11	122/24
· ·	·		wo	DOT EIEI D 0	
C - LARGEST MARGIN OF VICTO	RY @ BWA:	200			OAL PERCENTAGE:
		.300	(18-60)	vs Florida 01/11/	
	_	.373 .377	(22-59) (20-53)	vs Ole Miss 01/0 at Tennessee 0	
LARGEST MARGIN IN ROAD VI	CTORY.	.311	(20 33)	at lellilessee 0	1/04/23
at Miami 12/03/24	W, 76-73			MOST 2-DO	INTERS MADE:
at mann izy ooyz i	.,, 10 10	14	(14-34)	vs UMES 11/25/2	
EC - LARGEST MARGIN IN ROAD	VICTORY.	11	(11-23)	at Miami 12/03/2	
LO EAROESI MAROIN IN ROAD	VIOTORI.	10	(10-22)	vs Oakland 12/3	
		10	(10-23)	vs Troy 11/13/24	
RGEST MARGIN IN NEUTRAL SIT	F VICTORY			•	
vs UCA 12/14/24	W. 82-57		MO	OST 3-POINT	ERS ATTEMPTED:
10 00K 12/1 1/2 1	11, 02 01	34	(14-34)	vs UMES 11/25/2	
RGEST MARGIN OF VICTORY SE	C TOURNEY.	24	(6-24)	vs NC A&T 12/21,	
ROEST MAROIN OF THOTORY SE	o lookitel.	24	(7-24)	vs Little Rock 11	/22/24
GEST MARGIN OF VICTORY NCA	A TOURNEY:	10.10			T PERCENTAGE:
		10-19		.429 (9-21)	vs Pacific 11/18/24
		20-29	3P1A	.478 (11-23) .455 (10-22)	at Miami 12/03/24 vs Oakland 12/30/24
LARGEST MARGIN OF DEF	FΔT•			.450 (9-20)	vs UCA 12/14/24
at Tennessee 01/04/25	L, 52-76	30-PI	US 3PTA	.441 (15-34)	vs UMES 11/25/24
vs Illinois 11/28/24	L, 77-90	00 1 2	00 01 171	.111 (10 0 1)	13 GINES TIJESJE I
vs Florida 01/11/25	L, 63-71			EEWEST 3-D	OINTERS MADE:
vs Ole Miss 01/08/25	L, 66-73	3	(3-16)	vs Florida 01/11/	
vs Baylor 11/09/24	L, 67-72	4	(4-19)	vs Lipscomb 11/	
		5	(5-23)	vs Ole Miss 01/0	
SEC - LARGEST MARGIN OF D	EFEAT:	5	(5-15)	vs UTSA 12/07/2	4
at Tennessee 01/04/25	L, 52-76	5	(5-17)	vs Illinois 11/28/	
vs Florida 01/11/25	L, 63-71	5	(5-20)	vs Baylor 11/09/	24
vs Ole Miss 01/08/25	L, 66-73				
			FEV	VEST 3-POIN	ITERS ATTEMPTED:
LARGEST MARGIN OF DEFEAT		15	(5-15)	vs UTSA 12/07/2	
vs Florida 01/11/25	L, 63-71	16	(3-16)	vs Florida 01/11/	
vs Ole Miss 01/08/25	L, 66-73	17	(5-17)	vs Illinois 11/28/	
		19	(4-19)	vs Baylor 11/09/	24
EC - LARGEST MARGIN OF DEFE			700	ADCT 2 DA	NT DEDCENTAGE.
vs Florida 01/11/25	L, 63-71	100	(2-16)	ORST 3-POII	NT PERCENTAGE:
ve Olo Mice OT/OR/25	1 66-72	IXX	(3-16)	VS FINCINA (II/III	1/2

# vs Ole Miss 01/08/25 L. 66-73 LARGEST MARGIN OF DEFEAT IN ROAD GAME: at Tennessee 01/04/25

# **SEC - LARGEST MARGIN OF DEFEAT IN ROAD GM:**

**ARKANSAS TEAM HIGHS/LOWS • CAL ERA:** 

vs UMES 11/25/24

vs NC A&T 12/21/24

52 63 65

66

LAR

LAR

SE

24

# at Tennessee 01/04/25

# LARGEST MARGIN OF DEFEAT NEUTRAL SITE:

# **LARGEST MARGIN OF DEFEAT SEC TOURNEY:**

# **LARGEST MARGIN OF DEFEAT NCAA TOURNEY:**

		MOST FIELD GOALS MADE:	:
40	(40-72)	vs UMES 11/25/24	
37	(37-74)	vs NC A&T 12/21/24	
35	(35-58)	vs Oakland 12/30/24	

10	(10-23)	vs Troy 11/13/24	L1
			RS ATTEMPTED:
34	(14-34)	vs UMES 11/25/24	
24	(6-24)	vs NC A&T 12/21/2	
24	(7-24)	vs Little Rock 11/2	72/24
		REST 3-POINT	PERCENTAGE:
10-19 3		.429 (9-21)	vs Pacific 11/18/24
20-29		.478 (11-23)	at Miami 12/03/24
		.455 (10-22)	vs Oakland 12/30/24
		.450 (9-20)	vs UCA 12/14/24
30-PL	US 3PTA	.441 (15-34)	vs UMES 11/25/24
			INTERO MARE
2	(3-16)	vs Florida 01/11/2	INTERS MADE:
3 4	(4-19)	vs Lipscomb 11/0	
5	(5-23)	vs Ole Miss 01/08	
5	(5-15)	vs UTSA 12/07/24	ILS
5	(5-17)	vs Illinois 11/28/24	l
5	(5-20)	vs Baylor 11/09/24	
		,	
	FEV	EST 3-POINT	ERS ATTEMPTED:
15	(5-15)	vs UTSA 12/07/24	
16	(3-16)	vs Florida 01/11/2	
17	(5-17)	vs Illinois 11/28/24	
19	(4-19)	vs Baylor 11/09/24	
	w	UDCT 3-DUIN	T PERCENTAGE:
.188	(3-16)	vs Florida 01/11/2	
.207	(6-29)	at Tennessee 01/0	
.211	(4-19)	vs Lipscomb 11/0	5/24
.217	(5-23)	vs Ole Miss 01/08	/25
		MOST EDEE T	UDOWC MADE.
24	(24-35)	vs Florida 01/11/2	HROWS MADE:
22	(22-27)	vs Little Rock 11/2	
20	(20-25)	vs Pacific 11/18/24	
	(20 20)	V3 I delile II/IO/E	
	MO	ST FREE THRO	OWS ATTEMPTED:
35	(24-35)	vs Florida 01/11/2	5
27	(16-27)	vs Illinois 11/28/24	
27	(22-27)	vs Little Rock 11/2	
25	(20-25)	vs Pacific 11/18/24	
_	DE	PT EDEE THE	W DEDCENTACE.
10-19 F		.824 (14-17)	DW PERCENTAGE: vs Baylor 11/09/24
ו לו־טו	IM.	.024 (14-11)	vs payi01 11/07/24

20-29 FTA

30-PLUS FTA

.800 (20-25)

.688 (24-35)

vs Pacific 11/18/24

vs Florida 01/11/25

**MOST FIELD GOALS ATTEMPTED:** 

vs NC A&T 12/21/24

vs UMES 11/25/24

vs Michigan 12/10/24

74 (37-74)

72 (40-72)

66 (33-66)

FEWEST FREE THROWS MADE: 4 (4-7) vs Lipscomb 11/06/24 5 (5-9) at Miami 12/03/24 6 (6-13) at Tennessee 01/04/25	4 6 6 8	V	FEWEST TURNOVERS:  vs UMES 11/25/24 vs Ole Miss 01/08/25 vs NC A&T 12/21/24 vs Florida 01/11/25	<b>OP</b> 90 87		T TEAM HIGHS/L MOST POINT vs Illinois 11/28/24 vs Michigan 12/10/24
FEWEST FREE THROWS ATTEMPTED: 7 (4-7) vs Lipscomb 11/06/24 9 (7-9) vs UCA 12/14/24				76 73 73		at Tennessee 01/04/25 vs Ole Miss 01/08/25 at Miami 12/03/24
9 (5-9) at Miami 12/03/24  WORST FREE THROW PERCENTAGE:  .462 (6-13) at Tennessee 01/04/25 .500 (7-14) vs Troy 11/13/24 .556 (5-9) at Miami 12/03/24	POINTS	29 23 23 22 21	PLAYER GAME HIGHS • CAL ERA: Chaz Lanier at Tennessee 01/04/25 Kasparas Jakucionis vs Illinois 11/28/24 Elijah Fisher vs Pacific 11/18/24 Nijel Pack at Miami 12/03/24 Malik Dia vs 01e Miss 01/08/25	35 49 34	(65-49)	vs UMES 11/25/24 vs Troy 11/13/24 WOST FIELD GOAL vs Michigan 12/10/24
MOST REBOUNDS:  49	FIELD GOALS	10 9	Tomislav Ivisic vs Illinois 11/28/24 Chaz Lanier at Tennessee 01/04/25 Tuburu Naivalurua vs Oakland 12/30/214 Nijel Pack at Miami 12/03/24	- 30 29	(30-57) (29-60)	vs Illinois 11/28/24 at Miami 12/03/24
39 vs Florida 01/11/25  MOST OFFENSIVE REBOUNDS: 15 vs Florida 01/11/25 14 vs NC A&T 12/21/24		21 20 6 5	Ryan Forrest vs NC A&T 12/21/24 Landon Glasper vs NC A&T 12/21/24 Chaz Lanier at Tennessee 01/04/25 Tomislav Ivisic vs Illinois 11/28/24 Chaz Lanier at Tennessee 01/04/25	75 69 - 64 <u>61</u>	(27-75) (27-69) (25-64)	vs NC A&T 12/21/24 at Tennessee 01/04/25 vs Florida 01/11/25 vs UMES 11/25/24
12 vs Michigan 12/10/24 12 vs Baylor 11/09/24 MOST DEFENSIVE REBOUNDS: 40 vs UMES 11/25/24 30 vs Little Rock 11/22/24	3PT ATT	4 4 11 9 9	Jalen Blackmon at Miami 12/03/24 Jefferson Kouilbaly vs Pacific 11/18/24 Jayden Nunn vs Baylor 11/09/24 Landon Glasper vs NC A&T 12/21/24 Walter Clayton Jr. vs Florida 01/11/25 Chaz Lanier at Tennessee 01/04/25	50-P	BE 30 FGA LUS FGA LUS FGA	
29 (3x) LAST vs UCA 12/14/24  FEWEST REBOUNDS: 29 at Tennessee 01/04/25 30 vs Pacific 11/18/24 30 vs Troy 11/13/24	FREE THROWS	9 9 7 6 6	Marcus Millender vs UTSA 12/07/24 Tomislav Ivisic vs Illinois 11/28/24 Elias Ralph vs Pacific 11/18/24 Kasparas Jakucionis vs Illinois 11/28/24 Dre Davis vs Ole Miss 01/08/25 Ante Beljan vs Little Rock 11/22/24 Mwani Wilkinson vs Little Rock 11/22/24	14 18 21	(14-61) (18-54)	FEWEST FIELD GOA vs UMES 11/25/24 vs UCA 12/14/24 vs Troy 11/13/24
31 vs Illinois 11/28/24  FEWEST OFFENSIVE REBOUNDS: 3 vs Pacific 11/18/24 6 vs Oakland 12/30/24 6 vs Lipscomb 11/06/24	FT ATT	10 9 8 8 8	Ante Beljan vs Little Rock 11/22/24 Malik Dia vs Ole Miss 01/08/25 Dre Davis vs Ole Miss 01/08/25 Kasparas Jakucionis vs Illinois 11/28/24 Igor Milicic Jr. at Tennessee 01/04/25	50 54 55 57	(23-50) (18-54) (21-55)	VEST FIELD GOALS vs 0Ie Miss 01/08/25 vs UCA 12/14/24 vs Troy 11/13/24 at Miami 12/03/24
FEWEST DEFENSIVE REBOUNDS: 20 at Tennessee 01/04/25 21 vs Illinois 11/28/24 21 vs Troy 11/13/24 22 vs Michigan 12/10/24		12 10 10 10 10	Johnathan Lawson vs Little Rock II/22/24 Norchad Omier vs Baylor II/09/24 Alex Condon vs Florida 01/II/25 Matthew Cleveland at Miami I2/03/24 Tomislav Ivisic vs Illinois II/28/24 Elias Ralph vs Pacific II/18/24	.230 .333 .360 .379	(14-61) (18/54) (27-75)	<b>RST FIELD GOAL P</b> vs UMES 11/25/24 vs UCA 12/14/24 vs NC A&T 12/21/24 vs Lipscomb 11/05/24
MOST ASSISTS:  26	OFF REB	4 4 4 4 4	Igor Milicic Jr. at Tennessee 01/04/25 Thomas Haugh vs Florida 01/11/25 Sam Alexis vs Florida 01/11/25 Camian Shell vs NC A&T 12/21/24 Elias Ralph vs Pacific 11/18/24 Jackson Fields vs Troy 11/13/24 Igor Milicic Jr. at Tennessee 01/04/25	15 12 10	(12-35)	WOST 3-POINTER vs Illinois 11/28/24 vs Pacific 11/18/24 at Tennessee 01/04/25
FEWEST ASSISTS:  9 at Tennessee 01/04/25 10 vs Florida 01/11/25 10 vs Lipscomb 11/06/24	DEF REB ASSISTS	9 7 6 6	Tomislav Ivisic vs Illinois 11/28/24  Danny Wolf vs Michigan 12/10/24  Zakai Zeigler at Tennessee 01/04/25  Jaylen Murray vs Ole Miss 01/08/25  Nijel Pack at Miami 12/03/24	- 35 31 29	(12-35) (15-31) (9-29)	vs Pacific 11/18/24 vs Illinois 11/28/24 at Miami 12/03/24
MOST STEALS:  16 vs Troy 11/13/24  15 vs Little Rock 11/22/24  11 vs Lipscomb 11/06/24  10 vs Pacific 11/18/24	TURNOVERS  BLK SHOTS	6 7 7 6 6	Kylan Boswell vs Illinois 11/28/24 Tayton Conerway vs Troy 11/13/24 Lamar Washington vs Pacific 11/18/24 Marcus Rigsby Jr. vs Troy 11/13/24 Isaiah Lewis vs Little Rock 11/22/24 Victor Baldes vs Troy 11/13/24 Mo Njie vs UTSA 12/07/24	20-29	3PTA 9 3PTA LUS 2PTA	385 3-POINT PER .444 (8-18) vs Mi .333 (9-27) vs Lig .391 (9-23) vs Old .385 (10-26) at Ter .310 (9-29) at Mi .484 (15-31) vs Illi .343 (12-35) vs Pa
FEWEST STEALS:  2	STEALS	3 3 3 3	Alex Condon vs Florida 01/11/25 Tomislav Ivisic vs Illinois 11/28/24 Zakai Zeigler at Tennessee 01/04/25 Jahmai Mashack at Tennessee 01/04/25 Jordan Gainey at Tennessee 01/04/25 Brayden Fagbemim, vs UCA 12/14/24 Tre Donaldson vs Michigan 12/10/24	2 3 4 4	(2-17) (3-19) (4-22)	FEWEST 3-POINTE vs Oakland 12/30/214 vs Troy 11/13/24 vs NC A&T 12/21/24 vs UMES 11/25/24
MOST BLOCKED SHOTS:  11 vs Troy 11/13/24 10 at Tennessee 01/04/25 10 vs Oakland 12/30/24		3 3 3	Tai'Reon Joseph vs UTŚA 12/07/24 Tayton Conerway vs Troy 11/13/24 Jayden Nunn vs Baylor 11/09/24 Joe Anderson vs Lipscomb 11/06/24	17 18 19	(2-17) (8-18)	VEST 3-POINTERS vs Oakland 12/30/214 vs Michigan 12/10/24 vs Troy 11/13/24
FEWEST BLOCKED SHOTS:  2 at Miami 12/03/24 2 vs Illinois 11/28/24 3 vs Michigan 12/10/24 3 vs Pacific 11/18/24				.111 .154 .158 .182	(2-17) (4-26) (3-19)	ORST 3-POINT PEI vs Oakland 12/30/214 vs UMES 11/25/24 vs Troy 11/13/24 vs NC A&T 12/21/24
MOST TURNOVERS:  19 vs Little Rock 11/22/24  15 at Tennessee 01/04/25  15 vs UTSA 12/07/24  15 vs Pacific 11/18/24						

# /LOWS • CAL ERA:

	MOST POINTS:	
90	vs Illinois 11/28/24	L, 77-90
87	vs Michigan 12/10/24	W, 89-87
76	at Tennessee 01/04/25	L, 52-76
73	vs Ole Miss 01/08/25	L, 66-73
73	at Miami 12/03/24	W, 76-73

# INTS:

# ALS MADE:

# ATTEMPTED:

# PERCENTAGE:

MIN 30 FGA		
50-PLUS FGA	.576 (34-59)	vs Michigan 12/10/24
	.520 (30-57)	vs Illinois 11/28/24
60-PLUS FGA	.483 (29-60)	at Miami 12/03/24
	400 (24-60)	vs Pacific 11/18/24

# DALS MADE:

# S ATTEMPTED:

# PERCENTAGE:

# RS MADE:

# ATTEMPTED:

# RCENTAGE:

10-19 3PTA	.444 (8-18)	vs Michigan 12/10/24
	.333 (9-27)	vs Lipscomb 11/06/24
20-29 3PTA	.391 (9-23)	vs Ole Miss 01/08/25
	.385 (10-26)	at Tennessee 01/04/25
	.310 (9-29)	at Miami 12/03/24
30-PLUS 2PTA	.484 (15-31)	vs Illinois 11/28/24
	.343 (12-35)	vs Pacific 11/18/24

# ERS MADE:

2	(2-17)	vs Oakland 12/30/214
3	(3-19)	vs Troy 11/13/24
4	(4-22)	vs NC A&T 12/21/24
4	(4-26)	vs UMES 11/25/24

# S ATTEMPTED:

# ERCENTAGE:

WORST S-POINT PERCENTAGE.			
.111	(2-17)	vs Oakland 12/30/214	
.154	(4-26)	vs UMES 11/25/24	
.158	(3-19)	vs Troy 11/13/24	
182	(4-22)	vs NC A&T 12/21/24	

	MOST FREE THROWS MADE:		MOST STEALS:
18 (18-28)		10	at Tennessee 01/04/25
17 (17-23)	vs Little Rock 11/22/24	10	vs Pacific 11/18/24
15 (15-22)		8	vs UTSA 12/07/24
14 (14-18)	vs UCA 12/14/24	<b>-</b> 8 8	vs Troy 11/13/24 vs Lipscomb 11/06/24
M	OST FREE THROWS ATTEMPTED:		70 Especial 1/700/E1
28 (18-23)	vs Ole Miss 01/08/25		FEWEST STEALS:
23 (17-23)	vs Little Rock 11/22/24	3	at Miami 12/03/24
22 (15-22)	vs Illinois 11/28/24	<b>-</b> 4/4	vs Florida 01/11/25 vs UMES 11/25/24
B	EST FREE THROW PERCENTAGE:	5	vs Ole Miss 01/08/25
10-19 FTA	.923 (12-13) vs Pacific 11/18/24	5	vs NC A&T 12/21/24
	.800 (12-15) at Tennessee 01/04/25		MOST BLOCKED SHOTS:
20-29 FTA	.778 (14-18) vs UCA 12/21/24 .739 (17-23) vs Little Rock 11/22/24	7	vs Florida 01/11/25
20 27 1 111	.682 (15-22) vs Illinois (11.28.24)	5	vs Troy 11/13/24
30 PLUS FTA		- <sup>4</sup> <sub>4</sub>	vs UTSA 12/07/24
	EEWEST EDEE TUDOWS MADE.	4	at Miami 12/03/24 vs Illinois 11/28/24
3 (3-8)	FEWEST FREE THROWS MADE: vs UMES 11/25/24		
4 (4-7)	vs Troy 11/13/24		FEWEST BLOCKED SHOTS
5 (5-5)	vs UTSA 12/07/24	0	vs Pacific 11/18/24
6 (6-8)	at Miami 12/03/24	1 (7x)	LAST at Tennessee 01/04/25
FF\	WEST FREE THROWS ATTEMPTED:		MOST TURNOVERS:
5 (5-5)	vs UTSA 12/07/24	24	vs Troy 11/13/24
7 (4-7)	vs Troy 11/13/24	19	vs UMES 11/25/24
8 (6-8) 8 (3-8)	at Miami 12/03/24 vs UMES 11/25/24	19 19	vs Little Rock 11/22/24 vs Lipscomb 11/06/24
0 (00)	V3 OMEO TI/ES/ET		V3 EIDSCOMB H/OO/E1
WC	ORST FREE THROW PERCENTAGE:		FEWEST TURNOVERS:
.375 (3-8)	vs UMES 11/25/24	5	vs Ole Miss 01/08/25
.529 (9-17) .571 (4-7)	vs NC A&T 12/21/24 vs Troy 11/13/24	8 8	vs NC A&T 12/21/24 vs Baylor 11/09/24
.011 (11)	73 110y 11/10/E1	<del>-</del> 9	vs UCA 12/14/24
	MOST REBOUNDS:	9	vs UTSA 12/07/24
51	at Tennessee 01/04/25	_	
49 41	vs Florida 01/11/25 vs NC A&T 12/21/24		
37	vs Troy 11/13/24	_	
	MOST OFFENSIVE REBOUNDS:		
24 17	at Tennessee 01/04/25 vs NC A&T 12/21/24		
16	vs Florida 01/11/25	_	
	ws Florida 01/11/25		
33 30	vs Ole Miss 01/08/25		
28	vs Illinois 11/28/24		
27	at Tennessee 01/04/25	_	
	FEWEST REBOUNDS:		
22	vs UCA 12/14/24	_	
22	vs UTSA 12/07/24		
28 28	vs Oakland 12/30/214 vs Pacific 11/18/24		
	vs racine n/10/24	_	
F	EWEST OFFENSIVE REBOUNDS:		
4	vs UTSA 12/07/24		
5 6	vs Lipscomb 11/06/24 vs Ole Miss 01/08/25		
6	vs UCA 12/14/24		
6	vs Illinois 11/28/24	_	
_	EWEST DEEFNSIVE DEPOSITIOS.		
16 F	vs UCA 12/14/24		
17	vs Oakland 12/30/214		
18	vs UTSA 12/07/24		
	MACT ACCIONS		
18	MOST ASSISTS: at Tennessee 01/04/25		
18	vs Michigan 12/10/24		
16	vs Illinois 11/28/24		
14 14	at Miami 12/03/24 vs Pacific 11/18/24		
	vo racine ny lojet	_	

FEWEST ASSISTS:
vs UMES 11/25/24
vs NC A&T 12/21/24
vs UTSA 12/07/24

6-4, 205, G, Grad. Sr. | Gary, Ind. | 21st Century Charter HS | Florida Atlantic



- First Name is Pronounced: john-ELL ... Known as "Nelly"
- Graduated from FAU in the summer of 2024 with a degree in Business ... Is pursuing a second undergraduate degree in Arts & Sciences at Arkansas
- · Son of John and Lucresia Davis ... Older siblings: Sister Jaunesia ... Brothers Jonathan and Jeffrey.
- 2024 NABC All-District 24 first team | · 2024 AAC co-Player of the Year | · 2024 All-AAC first team || • 2023 NABC All-District 17 first team || • 2023 Conference USA Sixth Player of the Year | • 2023 All-C-USA first team | • 2023 C-USA All-Tournament Team
- · Was slowed in the preseason and later missed two games (NC A&T and Oakland) with a wrist
- Has made at least 3 3-pointers in 5 of his last 8 games played.
- ^ 18-of-41 (.439) from deep over the last 8 ... was 4-of-19 (.211) from deep in GMS 1-5

#### 2024-25 HIGHLIGHTS

- LIPCOMB: 2nd on the team with 15 points and 2nd in six rebounds
- PACIFIC: Tied for the team lead with six rebounds and made 2-of-3 from deep.
- LITTLE ROCK: Was a team-best +20 in his 31:21 played with two assists and two steals
- UMES: Got on track, hitting his first 3-point attempt and finishing 4-of-7 from deep for 16 points ... Added five rebounds, four assists and two steals.
- •vs ILLINOIS: Dished out a season-high six assists (6 of the team's 12 for the game)
- at MIAMI: Tied for the team lead with five rebounds and twp steals ... Sank 3-of-6 from deep and scored 11 of his 12 points in the second half in the come-from-behind win.
- •vs UTSA: Once again had a strong second half to help the Hogs in the come-from-behind win ... Scored 13 points, 10 in the second half ... Was 4-of-5 from the field (2-of-3 3PT) in the period.
- vs MICHIGAN: Only scored six points (2-of-8 FG; 1-of-4 3PT) with four rebounds but made a big defensive play inside the final three seconds to help preserve the win as he tipped away a pass to a player at the basket to force a last-second shot, turn-around jumper at the free throw
- OLE MISS: Had 15 points, making three 3-pointers and going 4-of-4 from the line.

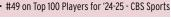
# **PRESEASON HONORS**

- John R. Wooden Award Preseason Top 50 List
- 1 of 20 on NABC Division I Player of the Year List
- 1 of 50 on Naismith Trophy Player of the Year List
- 1 of 50 on Lute Olson Player of the Year Watch List
- 1 of 20 on Jerry West Shooting Guard of the Year List
- · All-America (3rd Team) CBS Sports
- · All-America (3rd Team) Sports Illustrated
- · All-America (3rd Team) Fox Sports · All-America (HM) - AP
- · All-American (votes) by The Athletic
- · All-SEC (2nd Team) SEC Media
- All-SEC (2nd Team) SEC Coaches
- · All-SEC (2nd Team) USA TODAY Network
- · #1 overall transfer On3

naism¢th

TROPHY

- #1 "Impact Transfer" by Field of 68
- #2 overall transfer NCAA.com
- #2 overall transfer CBS Sports
- · 1 of 30 "Impact Transfers" College Hoops Today
- #22 on Top 100 Players for '24-25 ESPN







Opponent	Date	GS	Min	FG	FGA	Pct	3FG	3A	Pct	FT	FTA	Pct	0	D	Tot	Avg	PF	F0	A	TO	Blk	Stl	Pts	Avg
LIPSCOMB	11/06/24	*	36	7	12	.583	1	4	.250	0	0	.000	- 1	5	6	6.0	0	0	1	2	1	1	15	15.0
vs Baylor	11/09/24	*	22	2	9	.222	0	5	.000	4	4	1.000	2	1	3	4.5	3	0	1	1	0	0	8	11.5
TROY	11/13/24	*	32	3	9	.333	1	4	.250	0	0	.000	- 1	4	5	4.7	3	0	0	1	0	0	7	10.0
PACIFIC	11/18/24	*	33	3	5	.600	2	3	.667	0	0	.000	0	6	6	5.0	3	0	1	3	0	0	8	9.5
LITTLE ROCK	11/22/24	*	31	1	5	.200	0	3	.000	0	0	.000	- 1	2	3	4.6	2	0	2	2	0	2	2	8.0
UMES	11/25/24	*	26	5	8	.625	4	7	.571	2	2	1.000	0	6	6	4.8	0	0	4	1	0	2	16	9.3
vs Illinois	11/28/24	*	32	- 1	3	.333	1	2	.500	0	0	.000	- 1	1	2	4.4	2	0	6	1	0	2	3	8.4
at Miami (FL)	12/03/24	*	27	4	7	.571	3	6	.500	1	2	.500	- 1	4	5	4.5	4	0	0	1	0	2	12	8.9
UTSA	12/07/24	*	34	5	7	.714	3	5	.600	0	0	.000	0	1	1	4.1	1	0	3	4	1	0	13	9.3
vs Michigan	12/10/24	*	31	2	8	.250	1	4	.250	1	1	1.000	0	4	4	4.1	3	0	1	2	0	0	6	9.0
vs Central Arkansas	12/14/24	*	30	4	7	.571	3	6	.500	0	0	.000	0	1	- 1	3.8	1	0	1	1	0	0	11	9.2
N.C. A&T	12/21/24	DI	NP-Inj																					
OAKLAND	12/30/24	DI	NP-Inj																					
at Tennessee	01/04/25		25	0	4	.000	0	4	.000	0	0	.000	- 1	1	2	3.7	1	0	0	1	0	0	0	8.4
OLE MISS	01/08/25		30	4	9	.444	3	7	.429	4	4	1.000	0	3	3	3.6	4	0	1	0	0	0	15	8.9
FLORIDA	01/11/25		20	0	8	.000	0	5	.000	0	0	.000	0	3	3	3.6	2	0	0	3	0	0	0	8.3
Totals		11	409	41	101	406	22	65	338	12	13	923	8	42	50	36	29	0	21	23	2	9	116	83

**JOHNELL DAVIS 2024-25 GAME STATS** 



**DOUBLE-DOUBLES (6)** 

JUNIOR (at FAU) 11/14/22 • at Florida 19 pts 10 reb 12/17/22 • FIU 13 pts 10 reb 03/19/23 • vs Fairleigh-Dickinson 29 pts 12 reb

SENIOR (at FAU) 11/18/23 • BYRANT 17 pts 12 reb 12/02/23 • COLL OF CHARLESTON 24 pts 10 reb 02/08/24 • at UAB 17 pts 11 reb

# **DAVIS' PERSONAL BESTS**

#### POINTS

vs HMFS (11/25/24) Season. Career: vs Arizona (12/03/23) vs Ole Miss (01/08/

#### FG MADE Season:

vs Lipscomb (11/06/24) vs Arizona (12/03/23) Career: 15 vs Ole Miss (01/08/25)

#### FG ATTEMP

Season: vs Linscomh (11/06/24) Career: vs Arizona (12/03/23) vs Ole Miss (01/08/25) 3-POINT FG MADE

#### vs UMES (11/25/24) Season: 4

Career: 6 (2x) LAST vs North Texas (01/28/24) vs Ole Miss (01/08/25)

# 3-PT FG ATTEMPTS Season: 7 (2x) LAST vs Ole Miss (01/08/25

Career: 9 (3x) LAST vs North Texas (01/28/24) vs Ole Miss (01/08/25) FT MADE LAST vs Ole Miss (01/08/25)

# Season: 4 (2x)

Career: 10 vs UAB (01/05/23) vs Ole Miss (01/08/25) FT ATTEMPTED

#### Season: 4 (2x)

LAST vs Ole Miss (01/08/25) Career: vs UAB (01/05/23) 11 vs Ole Miss (01/08/25)

#### REBOUNDS Season: 6 (2x)

LAST vs Pacific (11/18/24) Career: 12 (2x) LAST vs Bryant (11/19/23)

# ASSISTS

vs Illinois (11/28/24 Season: Career: vs Tulane (01/11/24) vs Ole Miss (01/08/ STEALS

LAST at Miami (12/03/24) Season: 2 (3x)

Career: 5 vs Fairleigh Dickinson (03/19/23)

#### **BLOCKED SHOTS** Season: 1(2x)

LAST vs UTSA (12/07/24) Career: 2 (2x) LAST vs La. Tech (02/03/22)

# **MINUTES**

Season: 36:15 vs Linscomb (11/06/24) Career: 48:32 vs Arizona (12/23/23) vs Ole Miss (01/08/25)

								J0	HNEL	L DAV	IS CA	REER	STATI	STICS	5										
Year	GP	GS	Min	Avg	FG	FGA	Pct	3FG	3FGA	Pct	FT	FTA	Pct	Off	Def	Tot	Avg	PF	F0	Ast	TO	Blk	StI	Pts	Avg
2020-21 (FAU)	23	0	224	9.7	29	61	.475	6	26	.231	10	13	.769	25	39	64	2.8	27	0	24	17	4	13	74	3.2
2021-22 (FAU)	34	3	646	19.0	81	175	.463	23	69	.333	45	56	.804	37	106	143	4.2	70	0	34	44	7	37	230	6.8
2022-23 (FAU)	37	16	962	26.0	176	362	.486	45	126	.357	112	131	.855	43	158	201	5.4	66	1	61	68	5	56	509	13.8
2023-24 (FAU)	34	34	1098	32.3	214	443	.483	58	140	.414	132	154	.857	47	166	213	6.3	96	1	100	97	7	49	618	18.2
2024-25 (ARK)	14	11	409	29.2	41	101	.406	22	65	.338	12	13	.923	8	42	50	3.6	29	0	21	23	2	9	116	8.3
TOTAL	142	64	3339	23.5	541	1142	.474	154	426	.362	311	367	.847	160	511	671	4.7	288	2	240	249	25	164	1547	10.9



• First name is Johnuel (pronounced JOHN-well) but has been called "Boogie" since he was six as he was always dancing ... Major: Arts & Sciences • Son of Johnuel Fland and Shakima Smith ... • Has three younger siblings, Brother, RJ Archer, and Sisters Aly Fland and Riley Archer.

• HIGH SCHOOL: 2024 McDonald's All-American || • 2024 Jordan Brand Classic || • 2024 USA Basketball Nike Hoop Summit selection || • Voted Mr. New York Basketball ... • TEAM USA: 2024 USA Basketball Men's Junior National Select Team | Played for 2022 USA Basketball U17 National Team and helped team to a gold medal at the 2022 FIBA U17 World Cup

LEADS ALL NCAA FROSH IN TOTAL ASSISTS (928) and LEADS ALL NCAA Frosh in Assist/TO Ratio (3.54) Ranks 2nd among all NCAA Frosh in Assists/Gm (5.75)

## IN THE SEC / NCAA:

• FT% (82.8%): 14th SEC

- Assists (5.75): 2nd SEC / 29th NCAA
   AST/TO (3.54): 2nd SEC / 13th NCAA
- Minutes (33:56): 3rd SEC
- Steals (1.63): 17th SEC
- Scoring (15.50): 16th SEC

# 2024-25 HIGHLIGHTS

• LIPSCOMB: In his collegiate debut, led the Hogs in scoring with 17 while adding a team-best three assists.

• FG% (41.0%): 18th SEC

- vs BAYLOR: Pumped in 17 points, making 3-of-5 from deep and 4-of-4 at the line) with a team-best seven assists ... His five rebounds were second best on the team ... Five of his assist and four of his rebounds were in the second half.
- •TROY: Scored 12 points, going 2-of-3 from deep) with seven assists and three steals .. Had five second-half assists ... In a decisive 7-0 run, Fland had two assists, a steal and capped the run with a 3-pointer.
- PACIFIC: Scored a then season-high 20-points, going 2-of-4 from deep and 6-of-6 at the line ... Added a season-high four steals.
- LITTLE ROCK: For the second game in a row, eclipsed 20 points with 21, scoring 13 in the first half (5-of-5 FG, 2-of-2 3PT) ... For the third time, dished out a **season-high seven assists** while adding three steals.
- UMES: Led the team with six assists and scored 16 points (second-best on the team) with five rebounds ... Was 5-of-7 from the field (2-od-2 from 3PT) and 4-of-4 at the line.
- at MIAMI: Led Arkansas with 18 points and six assists in the come-from behind win ... Had 10 points and four assists in the second half ... More specifically, he scored five points in a decisive 8-0 run at the end of the game to help secure the win including two free throws with 2:25 left to tie the game at 71 and, after getting a key defensive rebound, sank a 3-pointer with 1:47 left to give the Hogs a lead it wouldn't surrender ... After Miami scored to get within one, Fland drilled a jumper off the left elbow to provide the 76-73 final score.
- SEC FROSH OF THE WEEK: Led Arkansas in both scoring and assists in victories over #14 Michigan and UCA ... Averaged 18.0 points, 8.0 assists and 3.5 steals ... vs MICHIGAN: Returned to his hometown ... Scored 20 points with seven assists, against just one turnover, and two steals ... Scored 16 of his 20 points and dished out five of his seven assists as Arkansas turned a 15-point deficit into an 18-point lead ... vs UCA: Had 16 points, a career-high nine assists, a career-high five steals and five rebounds .. Set the tone early with back-to-back steals and layups to put the Razorbacks up 22-7 ... Finished the first half with 13 points ... In the second half, Fland only took three shots but had six assists.
- NC A&T: Recorded his first career double-double with 12 points and 11 assists.
- OAKLAND: Scored a career-best 24 points while making a career-high five 3-pointers ... Scored 23 of his 24 points in the second half (Note, Oakland only scored 23 in the half) ... Was 9-of-10 from the field in the period including 5-of-5 from 3-point range.
- OLE MISS: Tied his career high with six rebounds, adding 14 points and five assists with zero turnovers.

					<u>ww</u>	513	3 7 A L	<u>ш</u>	<u> 2024</u>	-25	GA	ME 5	<u> </u>	5										
Opponent	Date	GS	Min	FG	FGA	Pct	3FG	3A	Pct	FT	FTA	Pct	0	D	Tot	Avg	PF	F0	A	TO	Blk	Stl	Pts	Avg
LIPSCOMB	11/06/24	*	36	7	18	.389	1	8	.125	2	2	1.000	0	3	3	3.0	0	0	3	1	0	1	17	17.0
vs Baylor	11/09/24	*	39	5	13	.385	3	5	.600	4	4	1.000	1	4	5	4.0	2	0	7	0	0	1	17	17.0
TROY	11/13/24	*	33	3	7	.429	2	3	.667	4	8	.500	0	0	0	2.7	0	0	7	4	0	3	12	15.3
PACIFIC	11/18/24	*	31	6	10	.600	2	4	.500	6	6	1.000	1	2	3	2.8	3	0	3	2	0	4	20	16.5
LITTLE ROCK	11/22/24	*	38	6	11	.545	3	5	.600	6	7	.857	1	3	4	3.0	3	0	7	4	0	3	21	17.4
UMES	11/25/24	*	27	5	7	.714	2	2	1.000	4	4	1.000	0	5	5	3.3	1	0	6	0	0	1	16	17.2
vs Illinois	11/28/24	*	25	2	12	.167	0	3	.000	4	5	.800	0	4	4	3.4	4	0	1	2	0	0	8	15.9
at Miami (FL)	12/03/24	*	33	6	13	.462	4	9	.444	2	2	1.000	0	4	4	3.5	3	0	6	2	0	0	18	16.1
UTSA	12/07/24	*	31	3	11	.273	0	3	.000	0	1	.000	1	5	6	3.8	- 1	0	7	4	0	1	6	15.0
vs Michigan	12/10/24	*	37	6	18	.333	2	7	.286	6	6	1.000	0	1	1	3.5	0	0	7	2	0	2	20	15.5
vs Central Arkansas	12/14/24	*	34	7	11	.636	2	4	.500	0	0	.000	0	5	5	3.6	2	0	9	1	0	5	16	15.5
N.C. A&T	12/21/24	*	36	5	10	.500	1	6	.167	1	1	1.000	0	3	3	3.6	1	0	11	2	0	1	12	15.3
OAKLAND	12/30/24	*	36	9	16	.563	5	8	.625	1	2	.500	0	2	2	3.5	0	0	6	0	0	0	24	15.9
at Tennessee	01/04/25	*	35	5	15	.333	2	9	.222	0	0	.000	3	0	3	3.4	2	0	3	1	0	3	12	15.6
OLE MISS	01/08/25	*	36	5	20	.250	1	8	.125	3	5	.600	1	5	6	3.6	1	0	5	0	0	0	14	15.5
FLORIDA	01/11/25	*	34	4	13	.308	2	3	.667	5	5	1.000	1	2	3	3.6	3	0	4	1	0	1	15	15.5
Totals		16	541	84	205	.410	32	87	.368	48	58	.828	9	48	57	3.6	26	0	92	26	0	26	248	15.5







# PRESEASON HONORS

• 1 of 20 on Jerry West Shooting Guard of the **Year Watch List** 

• #8 "Impact Freshman" by Field of 68

# **DOUBLE-DOUBLES (1)**

FRESHMAN 12/21/24 • vs NC A&T 12 pts 11 asts

#### **FLAND'S PERSONAL BESTS** POINTS vs Oakland (12/30/24) Career: 24 vs Florida (01/11/25)

FG MADE vs Oakland (12/30/24) **Career: 9** SEC: 5 (2x) LAST vs Ole Miss (01/08/25) FG ATTEMPTED

vs Ole Miss (01/08/25) Career: 20

vs Ole Miss (01/08/25) 3-POINT FG MADE vs Oakland (12/30/24) Career: 5

2 (2x) LAST vs Florida (01/11/25) **3-PT FG ATTEMPTS at Miami (12/03/24)** at Tennessee (01/04/25) Career: 9 SEC: 9

FT MADE Career: 6 (3x) LAST vs Michigan (12/10/24)

vs Florida (01/11/25 FT ATTEMPTED

Career: 8 vs Troy (11/13/24) 5 (2x)

REBOUNDS

Career: 6 (2x) LAST vs Ole Miss (01/08/25)

ASSISTS

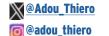
vs NC A&T (12/21/24) Career: 11 vs Ole Miss (01/08/25) STEALS vs UCA (12/14/24) Career: 5

BLOCKED SHOTS

Career: --SEC: --MINUTES

Career: 39:01 vs Baylor (11/09/24) 35:41 at Tennessee (01/04/25)

								BO	OGIE	FLAN	ID CA	REER	<b>STATIS</b>	STICS	}										
Year	GP	GS	Min	Avg	FG	FGA	Pct	3FG	3FGA	Pct	FT	FTA	Pct	0ff	Def	Tot	Avg	PF I	F0	Ast	TO	Blk	Stl	Pts	Avg
2024-25	16	16	541	33.8	84	205	.410	32	87	.368	48	58	.828	9	48	57	3.6	26	0	92	26	0	26	248	15.5



• Name is Pronounced: uh-DEW thEErow (like Hero) ... Major: Communications ... Son of Almamy Thiero and Mariam Sy, both natives of Mali ... Has three sisters, Oumou, Yassa, Nudiya ... Chose No. 3 because it was the same number his father wore ... His father played for Coach Calipari at Memphis (2002-06) ... His mother was a star at NAIA Oklahoma City University before being drafted No. 33 overall in the 2006 WNBA Draft by the Washington Mystics.

Has tied or set a career-bests in almost every stat (except rebounds and blocks) in 10 of the 12 games he played this season

- IN THE SEC/NCAA RANKINGS:
- FG% (.595): 1st SEC / 27th NCAA
- Scoring (16.93): 10th SEC
- FT Att (98 \*): 3rd SEC • Steals (1.93):
- FT Made (66 \*): 7th SEC
- 10th SEC • FG Made (91 \*): 8th SEC

#### \* - missed one game due to illness

#### 2024-25 HIGHLIGHTS

- LIPSCOMB: Tied his then career high with three steals
- vs BAYLOR: Had a then career-high 24 points, making career-highs with 10 FG and 3 3PT ... Also led the team with six rebounds while adding two assists and two blocked shots ... Scored six of Arkansas' 11 points in an 11-2 run to start the second half to tie the game at 42.
- TROY: Tied for the team lead with 19 points and led the team with seven rebounds ... 12 of the points and six of the rebounds came in the second half ... During a decisive 7-0 run, Thiero had an alley-oop dunk, a fastbreak layup and assist on a Boogie Fland 3-pointer.
- PACIFIC: Led the team with 23 points and tied for the team lead with six rebounds and four steals ... The four steals were then a career high Was 8-of-10 from the field with six dunks and going 1-of-2 from 3-point range ... Was 6-of-7 from the line.
- LITTLE ROCK: Led the team with 23 points thanks to career-highs in free throws made (9) and attempts (10) ... Also led the team with eight rebounds and a career-high six steals ... Was 7-of-9 from the field with four dunks ... Scored 16 of his points in the second half,
- UMES: Dished out a then career-high five assists with four steals and 11 points ... Was a team-best +66 in 26:01 played.
- •vs ILLINOIS: Scored a career-high 26 points, including 18 in the second half ... Also made a career-high 12 free throws while attempting a career-high 21 free throws ... Also tied for the team lead with six rebounds ... Tied his career-high with five assists ... Played all 20 minutes of the second half.
- UTSA: Led an impressive second-half charge in the come-from-behind win ... Recorded his first double-double of the season as he tied his career high with 26 points while grabbing 10 rebounds ... Did not miss a shot in the second half (5-of-5 FG and 7-of-7 FT) while scoring 17 of his 26 points ... Added six rebounds and two assists in the second half.
- vs MICHIGAN: Despite battling severe illness, started, played 22 minutes and scored 13 points with four rebounds ... Also had a key steal and deflection in the run to start the second half.
- OAKLAND: Scored 20 points (16 in the first half) ... Had a career-high six assists ... Added six rebounds, three steals and tied a season-high with two blocked shots.
- at TENNESSEE: Tied for the team lead in rebounds (5) and assists (3) ... His three assists tied an SEC high as did his two steals ... Added two blocked shots
- OLE MISS: Scored an SEC career-best 17 points (7-of-12 FG) with a team-best nine rebounds.
- FLORIDA: Matched his SEC career-high with 17 points (9-of-12 FT).

					ADO	U TI	HER	0 2	024-	25 (	GAN	AE ST	/A i	S										
Opponent	Date	GS	Min	FG	FGA	Pct	3FG	3A	Pct	FT	FTA	Pct	0	D	Tot	Avg	PF	F0	A	TO	Blk	StI	Pts	Avg
LIPSCOMB	11/06/24	*	19	4	6	.667	0	1	.000	0	2	.000	1	3	4	4.0	3	0	1	0	0	3	8	8.0
vs Baylor	11/09/24	*	31	10	15	.667	2	4	.500	2	4	.500	2	4	6	5.0	4	0	2	2	2	1	24	16.0
TROY	11/13/24	*	33	8	15	.533	1	4	.250	2	4	.500	2	5	7	5.7	2	0	1	3	1	1	19	17.0
PACIFIC	11/18/24	*	29	8	10	.800	1	2	.500	6	7	.857	1	5	6	5.8	3	0	2	1	0	4	23	18.5
LITTLE ROCK	11/22/24	*	29	7	9	.778	0	- 1	.000	9	10	.900	2	6	8	6.2	4	0	0	5	2	6	23	19.4
UMES	11/25/24	*	26	4	8	.500	0	2	.000	3	3	1.000	1	3	4	5.8	1	0	5	1	0	4	11	18.0
vs Illinois	11/28/24	*	35	7	13	.538	0	2	.000	12	21	.571	1	5	6	5.9	3	0	1	2	0	1	26	19.1
at Miami (FL)	12/03/24	*	37	3	10	.300	0	2	.000	1	3	.333	- 1	3	4	5.6	0	0	5	1	0	0	7	17.6
UTSA	12/07/24	*	30	8	10	.800	0	- 1	.000	10	13	.769	3	7	10	6.1	- 1	0	3	2	1	0	26	18.6
vs Michigan	12/10/24	*	22	6	9	.667	1	2	.500	0	0	.000	2	2	4	5.9	1	0	0	2	0	1	13	18.0
vs Central Arkansas	12/14/24	DI	NP-illne	SS																				
N.C. A&T	12/21/24	*	19	5	8	.625	1	- 1	1.000	3	4	.750	2	2	4	5.7	2	0	0	0	1	0	14	17.6
OAKLAND	12/30/24	*	30	7	11	.636	0	- 1	.000	6	6	1.000	1	5	6	5.8	3	0	6	3	2	3	20	17.8
at Tennessee	01/04/25	*	25	3	7	.429	0	2	.000	0	4	.000	0	5	5	5.7	4	0	3	2	2	2	6	16.9
OLE MISS	01/08/25	*	28	7	12	.583	0	0	.000	3	5	.600	4	5	9	5.9	3	0	2	1	1	2	17	16.9
FLORIDA	01/11/25	*	20	4	10	.400	0	1	.000	9	12	.750	2	1	3	5.7	5	1	0	0	1	1	17	16.9
Totals		15	413	91	153	.595	6	26	.231	66	98	.673	25	61	86	5.7	39	1	31	25	13	29	254	16.9



# **DOUBLE-DOUBLES (2)**

			•
<b>SOPHOMORE (at Kentucky</b>	)		(1)
11/14/23 • vs Kansas		16 pts	13 rebs
JUNIOR (at Arkansas)			(1)
12/07/24 • vs UTSA		26 pts	10 rebs

# THIERO'S PERSONAL BESTS

#### POINTS

Season: 26 (2x) LAST vs UTSA (12/07/24) **Career: 26 (2x) LAST vs UTSA (12/07/24)** SEC: 17 (2x) LAST vs Florida (01/11/25)

## FG MADE

Season: 10 vs Baylor (11/09/24) vs Baylor (11/09/24) LAST at Miss State (02/27/24) Career: 10 5 (2x)

# FG ATTEMPTED

 Season:
 15 (2x)
 LAST vs Troy (11/13/24)

 Career:
 15 (2x)
 LAST vs Troy (11/13/24)

 SEC:
 12
 vs Ole Miss (01/08/25)

# 3-POINT FG MADE

vs Baylor (11/09/24) Season: 2 Career: 2 SEC: 10 vs Baylor (11/09/24) LAST at Miss State (02/27/24) 1 (6x) 3-PT FG ATTEMPTS

#### LAST vs Troy (11/13/24) Season:

Career: 4 (2x) LAST at Troy (11/13/24) SEC: 4 LAST at Miss State (02/27 LAST at Miss State (02/27/24) FT MADE Season: 12 vs Illinois (11/28/24)

Career: 12 SEC: 9 vs Illinois (11/28/24) vs Florida (01/11/25) FT ATTEMP ED

# **Career: 21** SEC: 12

Season:

REBOUNDS vs UTSA (12/07/24 Season: 10 vs Kansas (11/14/23) Career: 13 LAST vs Ole Miss (01/11/25) 9(2x)

vs Illinois (11/28/24)

vs Illinois (11/28/24) vs Florida (01/11/25)

# ASSISTS

Season: vs Oakland (12/20/24) Career: 6 SEC: 3 vs Oakland (12/20/24) LAST at Tennessee (01/04/25) 3 (4x)

# STEALS

vs Pacific (11/18/24) Season: 4 vs Pacific (11/18/24) LAST at Tennessee (01/04/25) Career: 4

# **BLOCKED SHOTS**

Season: 2 (3x) LAST vs Oakland (12/30/24)
Career: 4 (2x) LAST at LSU (02/21/24) 4 (2x) at LSU (02/21/24)

# MINUTES

Season: 37:41 at Miami (12/03/24) at Miami (12/03/24) Career: 37:41 at Auburn (02/17/24) 32:36

								A	DOU 1	THIER	O CAR	EER S	STATIS	TICS											
Year	GP	GS	Min	Avg	FG	FGA	Pct	3FG	3FGA	Pct	FT	FTA	Pct	Off	Def	Tot	Avg	PF I	F0	Ast	TO	Blk	Stl	Pts	Avg
2022-23 (UK)	20	0	190	9.5	10	29	.345	3	9	.333	23	33	.697	16	21	37	1.9	26	0	8	13	6	9	46	2.3
2023-24 (UK)	25	19	536	21.4	65	132	.492	7	22	.318	44	55	.800	38	86	124	5.0	52	0	28	17	27	17	181	7.2
2024-25 (ARK)	15	15	413	27.5	91	153	.595	6	26	.231	66	98	.673	25	61	86	5.7	39	1	31	25	13	29	254	16.9
TOTAL	60	34	1139	19.0	166	314	.529	16	57	.281	133	186	.715	79	168	247	4.1	117	1	67	55	46	55	481	8.0



21 pts

13 pts 10 reb

# 14 pts

# 13 pts

19 pts 11 reb

13 pts

12 reb

17 reb

10 reb

12 reb

**CAREER DOUBLE-DOUBLES (6)** 

SOPHOMORE (at ARK) 11/07/22 • NORTH DAKOTA STATE

11/16/22 • SOUTH DAKOTA STATE

R-SOPHOMORE (at ARK)

03/13/24 • vs Vanderbilt (SEC)

11/22/23 • vs Stanford

11/23/23 • vs Memphis

# - back-to-back games

11/29/23 • DUKE

- Name is Pronounced: Trev-In "Brazil" ... Major: Communications
- The son of Phillip Brazile and Melissa Baldwin
- Siblings: Phillip Brazile II, Brittany Brazile, Reece Winn, Tamia Brazile, Mariah Fuller, Prince Fuller.
- Only played nine games in 2022-23 before suffering a season-ending knee injury to redshirt
- PARTICIPATED IN THE 2024 NBA DRAFT COMBINE
- Missed two-plus games after rolling his ankle early in the Troy win ... Returned vs UMES.
- Ranks 5th (SEC) and 56th (NCAA) in blocked shots at 1.71
- •Over the last 7 games ... Has 18 Blocked Shots (2.57 avg)

#### 2024-25 HIGHLIGHTS

- LIPSCOMB: Led the team with eight rebounds ... Added two steals
- vs BAYLOR: Only Razorback with a positive plus/minus at 1 in 21:46 played.
- TROY: Got his first start of the season but only played 9:25 before exiting with an ankle injury in the first half .. Still managed to grab five rebounds, get two steals and block
- at MIAMI: In his second start of the season, tied for the team with five rebounds, adding six points (3-of-4 shooting) and a steal.
- vs MICHIGAN: Had his best overall game of the season ... Had a career-high three steals with a season-high 13 points (6-of-8 FG; 1-3 3PT) ... His highlight-reel dunk was #4 Play of the Day on ESPN ... Came up with a huge blocked shot with 15 seconds left and hit a free throw with 14 ticks left to provide the eventual 89-87 final score.
- vs UCA: Continued his strong play with 11 points, team-best seven rebound and a season-best five blocked shots.
- NC A&T: Just missed a double-double with 11 points (5-of-6 FG) and a season-high nine rebounds ... Tied a career-high with three assists and added three blocked shots.
- OAKLAND: Continued his strong play with a career-high six blocked shots and leading the team with eight rebounds ... Added nine points.
- FLORIDA: Had a solid stat line with seven points, six rebounds and two blocked shots ... Tied his career high with three steals.

					11	JN D	11:17		LUL		<u> </u>	- 1111	$_{\rm OLL}$	шо										
Opponent	Date	GS	Min	FG	FGA	Pct	3FG	3A	Pct	FT	FTA	Pct	0	D	Tot	Avg	PF	F0	A	TO	Blk	Stl	Pts	Avg
LIPSCOMB	11/06/24		23	3	5	.600	0	0	.000	0	0	.000	- 1	7	8	8.Ó	2	0	1	1	0	2	6	6.0
vs Baylor	11/09/24		22	2	3	.667	0	1	.000	0	1	.000	1	2	3	5.5	3	0	1	1	1	1	4	5.0
TROY	11/13/24	*	9	2	4	.500	0	1	.000	0	0	.000	2	3	5	5.3	0	0	0	0	2	2	4	4.7
PACIFIC	11/18/24	DI	NP-Inj																					
LITTLE ROCK	11/22/24	DI	NP-Inj																					
UMES	11/25/24		12	1	2	.500	0	0	.000	0	0	.000	0	- 1	1	4.3	2	0	1	0	1	0	2	4.0
vs Illinois	11/28/24		6	2	2	1.000	1	- 1	1.000	0	0	.000	- 1	1	2	3.8	2	0	1	0	0	0	5	4.2
at Miami (FL)	12/03/24	*	19	3	4	.750	0	0	.000	0	0	.000	- 1	4	5	4.0	2	0	0	1	0	1	6	4.5
UTSA	12/07/24		15	3	4	.750	0	0	.000	0	0	.000	0	4	4	4.0	- 1	0	0	0	1	1	6	4.7
vs Michigan	12/10/24		26	6	8	.750	1	3	.333	2	6	.333	1	5	6	4.3	4	0	1	1	1	3	15	6.0
vs Central Arkansas	12/14/24	*	21	4	6	.667	0	1	.000	3	4	.750	3	4	7	4.6	3	0	1	3	5	0	11	6.6
N.C. A&T	12/21/24		27	5	6	.833	1	2	.500	0	0	.000	3	6	9	5.0	2	0	3	1	3	0	11	7.0
OAKLAND	12/30/24		25	4	7	.571	0	2	.000	- 1	2	.500	2	6	8	5.3	3	0	1	3	6	0	9	7.2
at Tennessee	01/04/25		13	0	2	.000	0	2	.000	2	2	1.000	0	2	2	5.0	4	0	0	1	1	0	2	6.8
OLE MISS	01/08/25		21	1	1	1.000	0	0	.000	- 1	2	.500	2	5	7	5.2	- 1	0	2	0	1	0	3	6.5
FLORIDA	01/11/25		27	2	3	.667	0	0	.000	3	6	.500	3	3	6	5.2	3	0	0	1	2	3	7	6.5
Totals		3	266	38	57	.667	3	13	.231	12	23	.522	20	53	73	5.2	32	0	12	13	24	13	91	6.5

TDEVON RDAZILE 2024-25 CAME STAT



# BRAZILE'S PERSONAL BESTS

	_
POINT	S
C	12

vs Michigan (12/10/24) Season: vs San Jose State (12/03/22) LAST vs Auburn (01/06/24) Career: 23 SEC:

11 (2x) FG MADE

vs Michigan (12/10/24) Season: Career: vs San Jose State (12/03/22)

at Alabama (013/09/24) FG ATTEMPTED

vs Michigan (12/10/24) Season: Career: 14 (2x)

LAST vs San Diego St (11/23/22) at Alabama (013/09/24)

3-POINT FG MADE

LAST vs NC A&T (12/21/24) Season: 1(3x) Career: 4 vs Duke (11/29/23)
SEC: 1 (9x) LAST vs Vanderbilt (02/27/24)

**3-PT FG ATTEMPTS** 

vs Michigan (12/10/24) Season: vs San Diego State (11/23/22) Career:

vs Auburn (01/06/24)

FT MADE

vs UCA (12/14/24) Season:

LAST vs Texas A&M (01/16/24) vs Texas A&M (01/16/24) Career: 6 (3x)

SFC:

FT ATTEMPTED

vs Michigan (12/10/24) Season: Career: 8 (2x)

LAST vs Texas A&M (01/16/24) vs Texas A&M (01/16/24)

REBOUNDS

vs NC A&T (12/21/24) Season:

Career: 17 vs Stanford (11/22/23)

vs Georgia (03/05/22)

ASSISTS

vs NC A&T (12/21/24) Season:

LAST vs NC A&T (12/21/24) Career: SEC: vs Alabama (01/08/22)

STEALS

Season: 3 (2x) LAST vs Florida (01/11/25) Career: 3 (2x) LAST vs Florida (01/11/25) SEC: 3 (2x) LAST vs Florida (01/11/25)

**BLOCKED SHOTS** 

vs UCA (12/14/24) Season: Career: 6 vs Illinois (12/22/21) LAST vs Georgia (03/05/22)

4(2x)MINUTES

26:51 vs NC A&T (12/21/24) Season: 45:52 vs Stanford (11/22/23) 34:20 vs Texas A&M (01/16/24) 45:52 SEC:

								TRE	VON	BRAZ	ILE CA	<u>1:499:</u>	STAT	<u>istic</u>	<u> </u>										
Year	GP	GS	Min	Avg	FG	FGA	Pct	3FG	3FGA	Pct	FT	FTA	Pct	0ff	Def	Tot	Avg	PF	F0	Ast	TO	Blk	Stl	Pts	Avg
2021-22 (MIZZOL	J) 24	22	507	21.1	57	105	.543	10	31	.323	27	46	.587	28	92	120	5.0	30	0	18	27	46	10	151	6.3
2022-23 (ARK)	* 9	0	243	27.0	37	77	.481	11	29	.379	21	31	.677	9	45	54	6.0	23	1	9	20	11	9	106	11.8
2023-24 (ARK)	26	23	665	25.6	79	162	.488	24	68	.353	41	59	.695	44	109	153	5.9	61	3	12	39	32	17	223	8.6
2024-25 (ARK)	14	3	266	19.0	38	57	.667	3	13	.231	12	23	.522	20	53	73	5.2	32	0	12	13	24	13	91	6.5
TOTAL	73	48	1681	23.0	211	401	.526	48	141	.340	101	159	.635	101	299	400	5.5	146	4	51	99	113	40	571	7.8

6-11, 240, F, Grad Sr. || Durham, N.C. || Liberty Heights Athletic Institute || Tennessee



**PRESEASON HONORS** 

· All-SEC (2nd Team) - SEC Media · All-SEC (2nd Team) - SEC Coaches

• #11 player - CBS Sports transfer rankings

• #59 - CBS Sports Top 100 Players for '24-25

• #64 - ESPN Top 100 Players for '24-25

• #23 "Impact Transfer" - Field of 68

• #10 overall transfer - 0n3

- Last is pronounced AY-doo
   Graduated from Tennessee in August 2024 (B.S. in Journalism & Electronic Media) ... Is pursuing a second undergraduate degree in Arts & Sciences from Arkansas.
- The son of Regina Parker-Aidoo and Tony Aidoo ... Brother: Billy
- 2024 NABC 2nd Team All-District || 2024 1st Team All-SEC (AP) || 2024 2nd Team All-SEC (Coaches) | • 2024 SEC All-Defensive Team
- 2022-23 Winter SEC Academic Honor Roll | 2021-22 First-Year SEC Academic Honor Roll
- Since entering the starting lineup (8 games); has 16 blocked shots and has at least 2 in 6 of the 8 ... In his 8 starts, he has led the team on blocked shots 6 times

#### 2024-25 HIGHLIGHTS

- vs ILLINOIS: Played his first extended minutes of the season, playing 10:54 ... Scored two points off an offensive rebound ... Finished with three rebounds.
- at MIAMI: Extended those minutes to 12:19 and was the first sub off the bench ... Scored four points, both dunks.
- UTSA: Got his first start of the year ... Just missed a double-double with seven points and eight rebounds .. Had two blocked shots, two assists and a steal in 26:34.
- vs MICHIGAN: Got his second start and once again just missed a double-double with 11 points and seven rebounds ... Added two steals and two blocked shots.
- vs UCA: Was 6-of-6 from the field and blocked two shots and his +24 was second-best on the team.
- NC A&T: Lead the team in scoring and rebounds while recording his first double-double as a Razorback ... Scored a season-high 17 points and grabbed a season-high 11 rebounds ... Also tied for the team lead with a season-high three blocked shots.
- at TENNESSEE: Tied for the team lead with five rebounds and three blocked shots ... Added two steals.
- FLORIDA: Just missed a double-double with 11 points and nine rebounds while playing a season-high 32:08 ... Added two assists and two blocked shots.

					7.11	. O L	11.0	<u> </u>			<u> </u>			_										
Opponent	Date	GS	Min	FG	FGA	Pct	3FG	3A	Pct	FT	FTA	Pct	0	D	Tot	Avg	PF	F0	A	TO	Blk	StI	Pts	Avg
LIPSCOMB	11/06/24		7	1	2	.500	0	0	.000	0	0	.000	1	2	3	3.0	0	0	0	2	0	0	2	2.0
vs Baylor	11/09/24		9	0	1	.000	0	0	.000	0	0	.000	0	- 1	- 1	2.0	0	0	0	1	0	0	0	1.0
TROY	11/13/24		4	0	0	.000	0	0	.000	0	0	.000	0	0	0	1.3	0	0	0	0	0	0	0	0.7
PACIFIC	11/18/24	D	NP-Inj																					
LITTLE ROCK	11/22/24		NP-Inj																					
UMES	11/25/24	D	NP-Inj																					
vs Illinois	11/28/24		11	- 1	1	1.000	0	0	.000	0	0	.000	1	2	3	1.8	0	0	0	0	0	0	2	1.0
at Miami (FL)	12/03/24		12	2	5	.400	0	0	.000	0	0	.000	0	2	2	1.8	0	0	0	0	0	1	4	1.6
UTSA	12/07/24	*	27	3	9	.333	0	0	.000	2	2	1.000	2	5	7	2.7	0	0	2	0	2	1	8	2.7
vs Michigan	12/10/24	*	26	3	6	.500	0	0	.000	5	8	.625	3	4	7	3.3	3	0	0	2	2	2	11	3.9
vs Central Arkansas	12/14/24	*	25	6	6	1.000	0	0	.000	1	2	.500	0	4	4	3.4	- 1	0	0	0	2	0	13	5.0
N.C. A&T	12/21/24	*	22	7	13	.538	0	- 1	.000	3	3	1.000	5	6	11	4.2	0	0	2	- 1	3	1	17	6.3
OAKLAND	12/30/24	*	16	3	4	.750	0	0	.000	0	0	.000	0	2	2	4.0	- 1	0	0	1	1	1	6	6.3
at Tennessee	01/04/25	*	29	2	3	.667	0	1	.000	0	2	.000	0	5	5	4.1	2	0	0	1	3	2	4	6.1
OLE MISS	01/08/25	*	17	0	0	.000	0	0	.000	2	3	.667	- 1	4	5	4.2	2	0	0	2	- 1	0	2	5.8
FLORIDA	01/11/25	*	32	4	5	.800	0	0	.000	3	6	.500	2	7	9	4.5	2	0	2	2	3	0	11	6.2
Totals		8	237	32	55	.582	0	2	.000	16	26	.615	15	44	59	4.5	11	0	6	12	17	8	80	6.2

JONAS AIDOO 2024-25 GAME STATS



DAODIE-DAODI	E	9 ( IU	"
SOPHOMORE (at Tennessee)			(1)
02/15/23 • at Alabama		12 pts	11 reb
JUNIOR (at Tennessee)			(8)
11/20/23 • vs Syracuse		14 pts	11 reb
12/12/23 • GA ŚOUTHERN		29 pts	11 reb
01/06/24 • OLE MISS		24 pts	10 reb
01/13/24 • at Georgia	#	10 pts	15 reb
01/16/24 • FLORIDÁ	#	19 pts	10 reb
02/03/24 • at Kentucky		11 pts	11 reb
02/114/24 • at Arkansas		23 pts	12 reb
02/24/24 • TEXAS A&M		18 pts	14 reb
SENIOR (at Arkansas)			(1)
12/21/24 • vs NC A&T		17 pts	11 rebs
# - back-to-back games			

DALIDI E\_DALIDI EC /10\

# - bac	:k-to-bac	k games
A	D00'	S PERSONAL BESTS
POINT	'S	
Season:	17	vs NC A&T (12/21/24)
Career:	29	vs Georgia Southern (12/12/23)
SEC:	24	vs Ole Miss (01/06/24)
FG MA	DE	
Season:	7	vs NC A&T (12/21/24)
Career:	11	at Arkansas (02/15/24)
SEC:	11	at Arkansas (02/15/24)
FG AT	TEMP1	
Season:	13	vs NC A&T (12/21/24)
Career:	19	vs Ole Miss (01/06/24)
SEC:	19	vs Ole Miss (01/06/24)
3-POI	NT FG	MADE
Season:		
Career:	2 (2x)	LAST vs George Mason (12/05/23)
SEC:	2	at South Carolina (01/07/23)
	FG AT1	TEMPTS
Season:	1 (2x)	LAST at Tennessee (01/04/25)
Career:	3 (2x)	LAST vs Ga Southern (12/12/23)
SEC:	2	at South Carolina (01/07/23)
FT MA		(-,-,-,
Season:	5	vs Michigan (12/10/24)
Career:	8	vs Georgia Southern (12/12/23)
SEC:	6	at Alabama (03/02/24)
	TEMP1	
Season:	8	vs Michigan (12/10/24)
Career:	11	vs Georgia Southern (12/12/23)
SEC:	9	at Alabama (03/02/24)
REBO	UNDS	
Season:	11	vs NC A&T (12/21/24)
Career:	15	at Georgia (01/13/24)
SEC:	15	at Georgia (01/13/24)
ASSIS		and the second s
Season:	2 (2x)	LAST vs NC A&T (12/21/24)
Career:	4 (4x)	LAST vs Georgia Mason (12/05/23)
SEC:	4	vs Mississippi State (01/02/23)
STEAL	LS	
Season:	2 (2x)	LAST at Tennessee (01/04/25)
Career:	3 (2x)	LAST vs Kansas (11/22/23)
SEC:	2 (2x)	LAST at South Carolina (03/06/24)
	KED SI	
Season:	3 (2x)	LAST at Tennessee (01/04/25)
Career:	5 (3x)	LAST vs Kentucky (03/09/24)
SEC:	5 (2x)	LAST vs Kentucky (03/09/24)
MINU1		
Season:	28:40	at Tennessee (01/04/25)
Career:	34:04	at Georgia (01/13/24)

34:04 at Georgia (01/13/24)

								J(	DNAS	<b>AIDO</b>	O CAR	EER S	STATIS	TICS											
Year	GP	GS	Min	Avg	FG	FGA	Pct	3FG	3FGA	Pct	FT	FTA	Pct	0ff	Def	Tot	Avg	PF	F0	Ast	TO	Blk	Stl	Pts	Avg
2021-22 (TENN)	19	0	148	7.8	13	40	.325	0	0	.000	14	17	.824	19	23	42	2.2	19	0	3	5	10	4	40	2.1
2022-23 (TENN)	25	9	637	18.2	76	150	.507	5	18	.278	21	28	.750	63	108	171	4.9	69	1	33	28	44	17	178	5.1
2023-24 (TENN)	36	36	895	24.9	173	336	.515	3	15	.20	62	99	.626	100	163	263	7.3	78	4	35	36	66	26	411	11.4
2024-25 (ARK)	13	8	237	18.2	32	55	.582	0	2	.000	16	26	.615	15	44	59	4.5	11	0	6	12	17	8	80	6.2
TOTAL	93	53	1917	20.6	294	581	.506	8	35	.229	113	170	.665	197	338	535	5.8	177	5	77	81	137	55	709	7.6



@karterknox

**PRESEASON HONORS** 

• #9 "Impact Freshman" by Field of 68

• Major: Communications ... Son of Kevin and Michell Knox ... Siblings are Kevin and Kobe ... His father, Kevin Sr., played wide receiver at Florid State and later with the Arizona Cardinals ... His older brother, Kevin II, was the ninth pick of the 2018 draft and played for Calipari at Kentucky where he was the 2018 SEC Freshman of the Year ... His older brother, Kobe, plays basketball at South Florida.

- HIGH SCHOOL: 2024 McDonald's All-American
- ^ 5 Star by 247 Composite (#22 national)
- ^ Consensus top 30 player in the 2024 recruiting class.
- TEAM USA: Played for 2022 USA Basketball U17 National Team and helped team to a gold medal at the 2022 FIBA U17 World Cup.
- · Had a streak of seven straight games with a 3-pointer made, going 0-of-2 vs Florida.

## 2024-25 HIGHLIGHTS

- •LIPSCOMB: Only scored five points, but it came in the final 1:08 of the first half with a 3-pointer and a dunk to turn a six-point lead into an 11-point lead at the break.
- vs BAYLOR: Grabbed four boards.
- LITTLE ROCK: Tied a season-high four rebounds.
- UMES: Had a breakout game, leading the team in scoring with a career-best 21 points ... Was 8-of014 from the field including 3-of-8 from 3-point ... Added a career-best six rebounds ... Also got his first career blocked shot ... Was +44 in 24:10 played.
- MICHIGAN: Scored six points including s 3-pointer in the first half and a key driving basket in the second ... Added three boards.
- UCA: Scored 14 points (second best on the team) with four rebounds and a career-high three assists.
- NC A&T: Got his first career start and responded with 11 points.
- OAKLAND: Had his most efficient game shooting, going 6-of-8 from the field, 3-of-5 from 3PT and 2-of-2 at the line ... Finished with 17 points.
- at TENNESSEE: Was -4 (best among those that played over 10 minutes) in the 24 point loss, going 2-of-4 from 3-point with a blocked shot in 17:13 played.



					1.11		<del></del>				<u></u>		<del></del>											
Opponent	Date	GS	Min	FG	FGA	Pct	3FG	3A	Pct	FT	FTA	Pct	0	D	Tot	Avg	PF	F0	A	TO	Blk	StI	Pts	Avg
LIPSCOMB	11/06/24		11	2	4	.500	1	3	.333	0	0	.000	1	1	2	2.0	1	0	0	0	0	1	5	5.0
vs Baylor	11/09/24		10	0	3	.000	0	2	.000	0	0	.000	1	3	4	3.0	2	0	1	1	0	0	0	2.5
TROY	11/13/24		15	0	5	.000	0	2	.000	0	0	.000	2	0	2	2.7	2	0	0	1	0	1	0	1.7
PACIFIC	11/18/24		22	0	2	.000	0	2	.000	2	2	1.000	0	3	3	2.8	3	0	2	0	0	0	2	1.8
LITTLE ROCK	11/22/24		18	2	11	.182	0	6	.000	2	4	.500	0	4	4	3.0	2	0	1	2	0	0	6	2.6
UMES	11/25/24		24	8	14	.571	3	8	.375	2	2	1.000	1	5	6	3.5	2	0	1	0	1	0	21	5.7
vs Illinois	11/28/24		7	0	0	.000	0	0	.000	0	0	.000	0	1	1	3.1	1	0	0	1	0	0	0	4.9
at Miami (FL)	12/03/24		8	1	3	.333	0	0	.000	0	0	.000	1	0	1	2.9	1	0	0	1	0	0	2	4.5
UTSA	12/07/24		19	2	4	.500	1	3	.333	2	3	.667	0	2	2	2.8	0	0	0	1	0	1	7	4.8
vs Michigan	12/10/24		13	2	2	1.000	1	- 1	1.000	0	1	.000	0	3	3	2.8	1	0	0	0	0	0	5	4.8
vs Central Arkansas	12/14/24		22	5	8	.625	1	2	.500	3	3	1.000	1	3	4	2.9	1	0	3	2	0	0	14	5.6
N.C. A&T	12/21/24	*	23	3	9	.333	1	5	.200	4	4	1.000	0	4	4	3.0	2	0	2	0	1	0	11	6.1
OAKLAND	12/30/24	*	28	6	8	.750	3	5	.600	2	2	1.000	0	3	3	3.0	1	0	2	1	0	1	17	6.9
at Tennessee	01/04/25	*	17	2	4	.500	2	4	.500	0	0	.000	0	0	0	2.8	2	0	0	2	1	0	6	6.9
OLE MISS	01/08/25	*	18	1	2	.500	1	2	.500	1	2	.500	0	1	1	2.7	2	0	1	1	1	0	4	6.7
FLORIDA	01/11/25	*	18	1	7	.143	0	2	.000	2	2	1.000	2	2	4	2.8	3	0	1	0	1	0	4	6.5
Totals		5	273	35	86	.407	14	47	.298	20	25	.800	9	35	44	2.8	26	0	14	13	5	4	104	6.5

KARTER KNOX 2024-25 GAME STATS

	KNOX	'S PERSONAL BESTS
POIN		
Career	: 21	vs UMES (11/25/24)
SEC:	6	at Tennessee (01/04/25)
	IADE	
Career		vs UMES (11/25/24)
SEC:	2	at Tennessee (01/04/25)
FG A		TED
Career	: 14	vs UMES (11/25/24)
SEC:	/	vs Florida (01/11/25)
3-P0		MADE
Career		
SEC:	2	at Tennessee (01/04/25)
3-PT Career		<b>TEMPTS</b> vs UMES (11/25/24)
Jareer SEC:	4	at Tennessee (01/04/25)
	ADE	at letitlessee (01/04/23)
areer		vs NC A&T (12/21/24)
SEC:	2	vs Florida (01/11/25)
FT A		
areer		
EC:	2 (2x)	LAST vs Florida (01/11/25)
REBO	DUNDS	
Career	: 6	vs UMES (11/25/24)
SEC:	1	vs Ole Miss (01/08/25)
ASSI		
Career	: 3	vs UCA (12/14/24)
SEC:	1 (2x)	vs Florida (01/11/25)
STE/		
Career	: 1 (4x)	LAST vs Oakland (12/30/24)
SEC:		
BLO		SHOTS
Career		
SEC:	1 (3x)	LAST vs Florida (01/11/25)
MINL		0.11 1.40/00/04
Career		
SEC:	17:47	vs Ole Miss (01/08/25)

								K	ARTE	R KNO	X CAF	REER :	STATIS	STICS										
Year	GP	GS	Min	Avg	FG	FGA	Pct	3FG	3FGA	Pct	FT	FTA	Pct	Off	Def	Tot	Avg	PF F0	Ast	T0	Blk	Stl	Pts	Avg
2024-25	16	5	273	17.1	35	86	.407	14	47	.298	20	25	.800	9	35	44	2.8	26 0	14	13	5	4	104	6.5



• Major: Communications ... Son of Syreeta Brittingham and Dajuan Wagner ... His father played college basketball at Memphis for John Calipari and was drafted sixth overall by the Cleveland Cavaliers in 2002 ... Grandfather is Milt Wagner who won a national championship at Louisville in 1986 (with Kenny Payne) and was a second round pick by the Dalla's Mavericks in 1986 ... Siblings are Dayonni Wagner and current Razorback Kareem Watkins.

- TEAM USA: Played for 2022 USA Basketball U17 National Team and helped team to a gold medal at the 2022 FIBA U17 World Cup
- 2024 SEC All-Freshman Team | Three-Time SEC Freshman of the Week in 2023-24
- Leads in the SEC in minutes (34:33)

# **PRESEASON HONORS**

- 1 of 30 "Impact Transfers" College Hoops Today
- #38 player CBS Sports transfer rankings
- #92 ESPN Top 100 Players for 2024-25

#### 2024-25 HIGHLIGHTS

- •vs BAYLOR: Played a career-high 37:50 vs Baylor and grabbed four rebounds.
- TROY: Had a career-high four steals while adding five assists and a blocked shot.
- PACIFIC: Posted a season-high in points (14) while tying season-highs in rebounds (4) and assists (5).
- LITTLE ROCK: Had season high in 3-pointers made (3) and rebounds (5) ... Made two 3's inside the final seven minutes to put the Hogs up 13 and later 17
- UMES: Had 13 points, making 5-of-11 from the field and a season-best 3-of-7 from 3-point ... Had a career-high six rebounds ... Added two steals.
- at MIAMI: Tied his season high with 14 points while making and attempting season highs in field goals (6) and attempts (12) ... Scored nine of his 14 points in the second half, including a 3-pointer to start the frame, in the come-from-behind win ... Finished with five assists and two steals with four assists and both steals coming in the second half.
- UTSA: Tied his career high with six rebounds.
- vs MICHIGAN: Played a key role in Arkansas' second-half surge, going from down eight at halftime to up 18 midway through the second ... Led the team with a +12 and was the only Hog in double-digits for +/- ... Scored a then season-high 16, including 14 in the second half ... Was 7-of-12 from the field and 2-of-3 from 3PT ... Tied his second-high with five assists.
- vs UCA: Scored 13 points (3-of-4 from 3PT) with six assists ... Had a team-best +31.
- at TENNESSEE: Led the team with a season-high 17 points and tied for the team lead with three assists ... Scored the team's first seven points as Arkansas took a 12-9 lead.

					J.J.	. WA	UNE	K 2	U24-	<b>25</b> (	9:11	<u>IE 51</u>		Š										
Opponent	Date	GS	Min	FG	FGA	Pct	3FG	3A	Pct	FT	FTA	Pct	0	D	Tot	Avg	PF	F0	A	TO	Blk	StI	Pts	Avg
IPSCOMB	11/06/24	*	32	3	7	.429	0	1	.000	1	1	1.000	0	2	2	2.0	2	0	2	3	0	1	7	7.0
vs Baylor	11/09/24	*	38	4	10	.400	0	3	.000	0	0	.000	0	4	4	3.0	3	0	1	3	1	1	8	7.5
TROY	11/13/24	*	37	0	4	.000	0	2	.000	0	0	.000	0	2	2	2.7	0	0	5	1	- 1	4	0	5.0
PACIFIC	11/18/24	*	35	5	9	.556	2	4	.500	2	3	.667	1	3	4	3.0	0	0	5	1	0	2	14	7.3
LITTLE ROCK	11/22/24	*	39	4	10	.400	3	6	.500	0	0	.000	0	5	5	3.4	1	0	1	3	0	3	11	8.0
UMES	11/25/24	*	25	5	11	.455	3	7	.429	0	0	.000	1	5	6	3.8	0	0	3	0	0	2	13	8.8
vs Illinois	11/28/24	*	30	4	9	.444	0	1	.000	0	0	.000	0	0	0	3.3	2	0	3	2	0	0	8	8.7
at Miami (FL)	12/03/24	*	36	6	12	.500	1	2	.500	1	2	.500	0	2	2	3.1	0	0	5	1	0	2	14	9.4
UTSA	12/07/24	*	33	3	7	.429	1	3	.333	0	0	.000	1	5	6	3.4	2	0	0	3	0	1	7	9.1
vs Michigan	12/10/24	*	35	7	12	.583	2	3	.667	0	0	.000	2	1	3	3.4	3	0	5	2	0	0	16	9.8
vs Central Arkansas	12/14/24	*	30	5	9	.556	3	4	.750	0	0	.000	0	1	1	3.2	2	0	6	3	0	0	13	10.1
N.C. A&T	12/21/24	*	36	3	8	.375	2	5	.400	2	2	1.000	0	4	4	3.3	1	0	3	1	0	0	10	10.1
OAKLAND	12/30/24	*	35	3	7	.429	2	5	.400	0	0	.000	1	4	5	3.4	2	0	2	2	0	2	8	9.9
at Tennessee	01/04/25	*	36	6	12	.500	1	5	.200	4	5	.800	0	2	2	3.3	2	0	3	4	0	0	17	10.4
OLE MISS	01/08/25	*	39	4	13	.308	0	5	.000	3	3	1.000	0	2	2	3.2	2	0	0	1	0	0	11	10.5
FLORIDA	01/11/25	*	39	3	11	.273	1	4	.250	2	4	.500	1	3	4	3.3		0	3	0	0	1	9	10.4
Totals		16	555	65	151	430	21	60	350	15	20	750	7	45	52	33	21	U	47	30	2	10	166	10 4



# **DOUBLE-DOUBLES (1)**

	•	•
FRESHMAN (at Kentucky)		(1)
01/20/24 • vs GEORGIA	18 pts	10 asts

01/20/2	_T · V3 U	LONGIA 10 pts 10 usts
WA	GNER	R'S PERSONAL BESTS
POINT	'S	
Season:	17	at Tennessee (01/04/25)
Career:	28	vs Marshall (11/24/23)
SEC:	19	vs Arkansas (03/02/24)
FG MA		
Season:	7	vs Michigan (12/10/24)
Career:	10	vs Marshall (11/24/23)
SEC:	8	vs Georgia (01/20/24)
	TEMP1	
Season:	13	vs Ole Miss (01/08/25)
Career:	15	at Texas A&M (01/13/24)
SEC:	15	at Texas A&M (01/13/24)
		MADE
Season:	3 (2x)	LAST vs UCA (12/14/24)
Career: SEC:	4	vs Arkansas (03/02/24)
		vs Arkansas (03/02/24) TEMPTS
Season:	ru Ali 7	vs UMES (11/25/24)
Career:	8	vs Stonehill (11/17/23)
SEC:	5 (3x)	LAST vs Ole Miss (01/08/25)
FT MA		2.10.10010 11100 (0.1,00) 207
Season:	4	at Tennessee (01/04/25)
Career:	7	vs St. Joseph's (11/20/23)
SEC:	6	at Auburn (02/17/24)
FT AT	TEMP	
Season:	5	at Tennessee (01/04/25)
Career:	8	vs St. Joseph's (11/20/23)
CEC.	7	vc Miccouri (01/00/24)

Career:	8	vs St. Joseph's (11/20/23)
SEC:	7	vs Missouri (01/09/24)
REBOU	UNDS	
Season:	6 (2x)	LAST vs UTSA (12/07/24)
Career:	6 (3x)	LAST vs UTSA (12/07/24)
SEC:	4 (2x)	LAST vs Texas A&M (03/15/24)
ASSIS	TS	

#### vs UCA (12/14/24) Season: Career: 10 vs Georgia (01/20/24) vs Georgia (01/20/24) STEALS vs Troy (11/13/24) vs Troy (1/13/24) Season: Career: 4

#### at South Carolina (01/23/24) SEC: **BLOCKED SHOTS** vs Troy (11/13/24) Season: 1(2x)

Career: 2 vs Stonehill (11/17/23)

MINUTES

Season: 38:49 vs Ole Miss (01/08/25) Career: 38:49 vs Ole Miss (01/08/25) 38:49 vs Ole Miss (01/08/25)

								D,	.J. W	AGNE	<u>r car</u>	EER S	<u>tatis</u>	TICS											
Year	GP	GS	Min	Avg	FG	FGA	Pct	3FG	3FGA	Pct	FT	FTA	Pct	0ff	Def	Tot	Avg	PF	F0	Ast	TO	Blk	Stl	Pts	Avg
2023-24 (UK)	29	28	748	25.8	105	259	.405	28	96	.292	49	64	.766	5	49	54	1.7	45	1	96	43	5	24	287	9.9
2024-25 (ARK)	16	16	555	34.7	65	151	.430	21	60	.350	15	20	.750	7	45	52	3.3	24	0	47	30	2	19	166	10.4
TOTAL	45	44	1303	29.0	170	410	.415	49	129	.380	64	84	.762	12	94	106	2.4	69	1	143	73	7	43	453	10.1



- Major: Communications ...
   Son of Billy Richmond Jr. and Kimberly Thomas ... Siblings: Brother, Trevor Richmond ... Sisters: Kristian Richmond and McKenzie Thomas
   His father, Billy Jr., began his career at Vanderbilt before transferring to Memphis and playing for John Calipari with the Tigers (2002-04).
- HIGH SCHOOL: 2024 Jordan Brand Classic National Team || 2024 Iverson Classic
- ^ 5 Star by 247 Composite (#25 national)
- ^ Consensus top 40 player in the 2024 recruiting class.
- Stat sheet doesn't show his impact through his high energy
- Only played one minute vs Michigan due to illness.

# 2024-25 HIGHLIGHTS

- TROY: Had three rebounds, two steals, two blocked shots and an assist in 14:47 played.
- PACIFIC: Had a breakout game with 9 points, including an alley-oop dunk.
- LITTLE ROCK: Was 2-of-2 from the field and 2-of-2 at the line ... Grabbed a season-high six rebounds.
- UMES: Led the team with a career-high nine rebounds (had three of the team's nine offensive boards) ... Also scored in double figures for the first time with 14 points (6-of-8 FG and 2-of-4 FT).
- vs ILLINOIS: For the second straight game, scored double figures with 12 on 6-of-9 shooting ... Added four rebounds.
- NC A&T: Scored 10 points with five rebounds while dishing out a then career-high three assists and tying a career-high with two steals.
- OAKLAND: Handed out a career-best four assists.



				<u> 311</u>	<b>Y</b>	10 i	MUN	<u>ו</u> ע	I 20	<u>49</u>	<u> 25 (</u>	7. W	131	<i>[:\</i> ]	5									
Opponent	Date	GS	Min	FG	FGA	Pct	3FG	3A	Pct	FT	FTA	Pct	0	D	Tot	Avg	PF	F0	A	TO	Blk	Stl	Pts	Avg
LIPSCOMB	11/06/24		15	2	3	.667	0	0	.000	0	0	.000	0	2	2	2.0	1	0	2	1	1	1	4	4.0
vs Baylor	11/09/24		12	1	1	1.000	0	0	.000	2	2	1.000	0	2	2	2.0	2	0	0	1	1	0	4	4.0
TROY	11/13/24		15	2	4	.500	0	0	.000	0	0	.000	1	2	3	2.3	0	0	1	1	2	2	4	4.0
PACIFIC	11/18/24		23	4	7	.571	0	1	.000	1	3	.333	0	3	3	2.5	0	0	1	1	0	0	9	5.3
LITTLE ROCK	11/22/24		20	2	2	1.000	0	0	.000	2	2	1.000	1	5	6	3.2	4	0	1	0	0	0	6	5.4
UMES	11/25/24		21	6	8	.750	0	0	.000	2	4	.500	3	6	9	4.2	2	0	1	1	0	0	14	6.8
vs Illinois	11/28/24		32	6	9	.667	0	2	.000	0	1	.000	2	2	4	4.1	3	0	0	1	0	2	12	7.6
at Miami (FL)	12/03/24		14	1	3	.333	0	0	.000	0	0	.000	1	1	2	3.9	2	0	0	1	0	1	2	6.9
UTSA	12/07/24		11	1	- 1	1.000	0	0	.000	0	0	.000	0	0	0	3.4	- 1	0	0	0	0	0	2	6.3
vs Michigan	12/10/24		1	0	0	.000	0	0	.000	0	0	.000	0	0	0	3.1	0	0	0	0	0	0	0	5.7
vs Central Arkansas	12/14/24		19	2	4	.500	0	0	.000	0	0	.000	3	2	5	3.3	3	0	1	1	0	0	4	5.5
N.C. A&T	12/21/24		19	4	6	.667	0	0	.000	2	5	.400	1	4	5	3.4	3	0	3	1	1	2	10	5.9
OAKLAND	12/30/24		23	3	4	.750	0	0	.000	2	2	1.000	1	3	4	3.5	3	0	4	2	0	1	8	6.1
at Tennessee	01/04/25		10	1	4	.250	0	0	.000	0	0	.000	1	1	2	3.4	1	0	0	1	0	1	2	5.8
OLE MISS	01/08/25		7	0	0	.000	0	0	.000	0	0	.000	0	0	0	3.1	2	0	1	1	0	0	0	5.4
FLORIDA	01/11/25		4	0	1	.000	0	0	.000	0	0	.000	1	0	1	3.0	1	0	0	0	0	0	0	5.1
Totale		0	246	25	67	614	0	2	nnn	11	10	<b>670</b>	15	22	40	2 0	20	Λ	15	12		10	01	E 1

RIC	IMUN	D'S PERSONAL BESTS
POINT	S	
Career:	14	vs UMES (11/25/24)
SEC:	2	at Tennessee (01/04/25)
FG MA	DE	
Career:	6 (2x)	LAST vs Illinois (11/28/24)
SEC:	1	at Tennessee (01/04/25)
FG AT	TEMPT	TED .
Career:	9	vs Illinois (11/28/24)
SEC:	4	at Tennessee (01/04/25)
3-POII	NT FG	MADE
Career:		
SEC:		
3-PT I		TEMPTS
Career:	2	vs Illinois (11/28/24)
SEC:		
FT MA	DE	
Career:	2 (4x)	LAST vs NC A&T (12/21/24)
SEC:		
FT AT	TEMPT	ED
Career:	5	vs NC A&T (12/21/24)
SEC:		
REBOU	JNDS	
REBOU Career:	JNDS 9	vs UMES (11/25/24)
		<b>vs UMES (11/25/24)</b> at Tennessee (01/04/25)
Career:	<b>9</b> 2	
Career: SEC:	<b>9</b> 2	
Career: SEC: ASSIS	9 2 TS	at Tennessee (01/04/25)
Career: SEC: ASSIS Career:	9 2 <b>TS</b> 4	at Tennessee (01/04/25)  vs OAKLAND (12/30/24)
Career: SEC: ASSIS Career: SEC: STEAL Career:	9 2 <b>TS</b> 4	at Tennessee (01/04/25)  vs OAKLAND (12/30/24) vs Ole Miss (01/08/25)  LAST vs NC A&T (12/21/24)
Career: SEC: ASSIS Career: SEC: STEAL	9 2 TS 4 1	at Tennessee (01/04/25)  vs OAKLAND (12/30/24) vs Ole Miss (01/08/25)
Career: SEC: ASSIS Career: SEC: STEAL Career:	9 2 TS 4 1 .S 2 (3x) 1	at Tennessee (01/04/25)  vs OAKLAND (12/30/24) vs Ole Miss (01/08/25)  LAST vs NC A&T (12/21/24) at Tennessee (01/04/25)
Career: SEC: ASSIS Career: SEC: STEAL Career: SEC: BLOCK Career:	9 2 TS 4 1 .S 2 (3x)	at Tennessee (01/04/25)  vs OAKLAND (12/30/24) vs Ole Miss (01/08/25)  LAST vs NC A&T (12/21/24) at Tennessee (01/04/25)
Career: SEC: ASSIS Career: SEC: STEAL Career: SEC: BLOCK	9 2 TS 4 1 .S 2 (3x) 1	at Tennessee (01/04/25)  vs OAKLAND (12/30/24) vs Ole Miss (01/08/25)  LAST vs NC A&T (12/21/24) at Tennessee (01/04/25)
Career: SEC: ASSIS Career: SEC: STEAL Career: SEC: BLOCK Career:	2 TS 4 1 .S 2 (3x) 1 KED SH 2	at Tennessee (01/04/25)  vs OAKLAND (12/30/24) vs Ole Miss (01/08/25)  LAST vs NC A&T (12/21/24) at Tennessee (01/04/25)
Career: SEC: ASSIS Career: SEC: STEAL Career: SEC: BLOCK Career: SEC:	2 TS 4 1 .S 2 (3x) 1 KED SH 2	at Tennessee (01/04/25)  vs OAKLAND (12/30/24) vs Ole Miss (01/08/25)  LAST vs NC A&T (12/21/24) at Tennessee (01/04/25)

								BILL	Y RIC	HMON	D III (	AREE	R STA	TIST	CS										
Year	GP	GS	Min	Avg	FG	FGA	Pct	3FG	3FGA	Pct	FT	FTA	Pct	Off	Def	Tot	Avg	PF	F0	Ast	TO	Blk	StI	Pts	Avg
2024-25	16	0	246	15.4	35	57	.614	0	3	.000	11	19	.579	15	33	48	3.0	28	0	15	13	5	10	81	5.1



- Name is pronounced **ZVON-uh-meer EE-Vee-sitch** ... Major: Communications ... Son of Mladenko and Marina Ivisic
- Has three siblings, Nikola, Jelena and Tomislav ... His twin (younger by four minutes) brother, Tomislav, plays at Illinois and is his life's greatest influence.
- THE FIRST PLAYER (on record) IN NCAA HISTORY to make six 3-pointers, have five blocked shots and have three steals in a single game (vs Troy) according to Jonathan Wesserman (@NBADraftWass)
- Has at least one blocked shot in 12 of his 15 games played. (NOTE: 1 of those 3 games, only played 4:02 vs Ole Miss due to an injury)
   His 1.87 blocks per game ranks 3rd in the SEC / 38th in the NCAA

## 2024-25 HIGHLIGHTS

- LIPSCOMB: Scored 12 points, including a personal 8-0 run that helped turn a four-point lead to an 11-Opoint cushion late int he game ... Specifically, hot a 3-pointer and later converted an old-fashioned 3-point play to start the run.
- TROY: Tied for the team lead with a career-high 19 points (going a career-high 6-of-7 from 3-point range) while adding career highs in both blocked shots (5) and steals (3) ... Played a key role in the Hogs second half dominance, out-scoring Troy 39-22 to erase a one-point halftime deficit) ... Scored 16 of his 19 points in the second half, going 5-of-6 from the field all 3-pointers ... Also, four of his blocked shots and two of his steals came in the second half.
- PACIFIC: Dished out a career-high three assists ... Had 15 points and three blocked shots .... 10 points (2 3-pointers) came in the first half to keep the Hogs close at the break.
- UMES: Had 14 points, making 3-of-6 from deep, with a season-high six rebounds, three blocked shots and two assists.
- vs ILLINOIS: Facing his twin brother Tomislav, played a strong game with 13 points, making 3-of-6 from 3-point, with two blocked shots (both against Tomislav) and two steals ... Also tied for the team lead with six rebounds.
- at MIAMI: Scored 11 points off the bench and was 3-of-3 from the field (2-of-2 3PT in the second half ... Made a key 3-pointer with 3:59 left to start an 8-0 run that gave Arkansas its first lead and a lead it would not relinquish.
- vs MICHIGAN: Only played 8:38 due to a lingering ankle injury, but hit a key 3-pointer in the first half and dished out two assists.
- vs UCA: Played just 15 minutes and was 0-for but had six rebounds (one shy of the team leader) with two blocked shots and two assists.

				4	LIVE	14117		916	<u>ZUZ</u>	14	10.	AWE:	<u> Ы.</u>	<b>TS</b>										
Opponent	Date	GS	Min	FG	FGA	Pct	3FG	3A	Pct	FT	FTA	Pct	0	D	Tot	Avg	PF	F0	A	TO	Blk	StI	Pts	Avg
LIPSCOMB	11/06/24	*	21	5	6	.833	1	2	.500	1	2	.500	1	2	3	3.0	2	0	0	2	3	1	12	12.0
vs Baylor	11/09/24	*	17	0	3	.000	0	0	.000	2	2	1.000	3	2	5	4.0	0	0	0	1	1	1	2	7.0
TROY	11/13/24		22	6	8	.750	6	7	.857	1	2	.500	0	2	2	3.3	4	0	0	3	5	3	19	11.0
PACIFIC	11/18/24	*	27	5	9	.556	2	5	.400	3	4	.750	0	5	5	3.8	2	0	3	7	3	0	15	12.0
LITTLE ROCK	11/22/24	*	25	3	5	.600	1	3	.333	3	4	.750	0	3	3	3.6	4	0	0	3	2	1	10	11.6
UMES	11/25/24	*	27	5	8	.625	3	6	.500	1	2	.500	1	5	6	4.0	2	0	2	0	3	0	14	12.0
vs Illinois	11/28/24	*	22	5	9	.556	3	6	.500	0	0	.000	2	4	6	4.3	3	0	0	2	2	2	13	12.1
at Miami (FL)	12/03/24		14	4	5	.800	3	4	.750	0	0	.000	1	1	2	4.0	2	0	1	2	2	0	11	12.0
UTSA	12/07/24	DN	IP-Inj																					
vs Michigan	12/10/24		9	1	3	.333	1	3	.333	0	0	.000	0	1	- 1	3.7	2	0	2	2	0	0	3	11.0
vs Central Arkansas	12/14/24		15	0	4	.000	0	3	.000	0	0	.000	0	6	6	3.9	0	0	2	1	2	0	0	9.9
N.C. A&T	12/21/24		13	4	12	.333	0	4	.000	0	0	.000	2	- 1	3	3.8	4	0	1	0	0	0	8	9.7
OAKLAND	12/30/24		7	0	- 1	.000	0	- 1	.000	0	0	.000	0	2	2	3.7	2	0	0	- 1	- 1	0	0	8.9
at Tennessee	01/04/25		10	- 1	2	.500	1	2	.500	0	0	.000	1	2	3	3.6	- 1	0	0	2	3	0	3	8.5
OLE MISS	01/08/25		4	0	2	.000	0	1	.000	0	0	.000	0	1	1	3.4	1	0	0	0	0	0	0	7.9
FLORIDA	01/11/25		6	0	2	.000	0	1	.000	0	0	.000	1	2	3	3.4	0	0	0	1	1	0	0	7.3
Totale		6	220	20	70	AQA	21	AΩ	138	11	16	699	12	30	51	3 /	20	Λ	11	27	20	Ω	110	72

7VANIMID IVISIC 2024-25 GAME STATS



	ISIC'	S PERSONAL BESTS
POINT	S	
Season:	19	vs Troy (11/13/24)
Career:	19	vs Troy (11/13/24)
SEC:	18	vs Alabama (02/24/24)
FG MA	DE	
Season:	6	vs Troy (11/13/24)
Career:	7	vs Alabama (02/24/24)
SEC:	7	vs Alabama (02/24/24)
FG AT		
Season:	8	vs Troy (11/13/24)
Career:	11	vs Alabama (02/24/24)
SEC:	11	vs Alabama (02/24/24)
3-POII		MADE
Season:	6	vs Troy (11/13/24)
Career:	6	vs Troy (11/13/24)
SEC:	3	vs Georgia (01/20/24)
		EMPTS
Season:	7	vs Troy (11/13/24)
Career:	7	vs Troy (11/13/24)
SEC:	4	vs Georgia (01/20/24)
FT MA		D 1 (11/00/04)
Season:	2 6	vs Baylor (11/09/24)
Career: SEC:	6	vs Arkansas (03/02/24) vs Arkansas (03/02/24)
FT AT	ГЕМРТ	'ED
FT AT1 Season:	<b>TEMPT</b> 2 (3x)	<b>'ED</b> LAST vs Troy (11/13/24)
FT ATT Season: Career:	7 (3x)	ED LAST vs Troy (11/13/24) vs Arkansas (03/02/24)
FT ATT Season: Career: SEC:	TEMPT 2 (3x) 7	<b>'ED</b> LAST vs Troy (11/13/24)
FT ATT Season: Career: SEC: REBOU	TEMPT 2 (3x) 7 7 JNDS	ED LAST vs Troy (11/13/24) vs Arkansas (03/02/24) vs Arkansas (03/02/24)
FT ATT Season: Career: SEC: REBOU Season:	7 7 7 7 7 1NDS 6	LAST vs Troy (11/13/24)  vs Arkansas (03/02/24)  vs Arkansas (03/02/24)  vs UMES (11/25/24)
Season: Career: SEC: REBOU Season: Career:	TEMPT 2 (3x) 7 7 JNDS	LAST vs Troy (11/13/24) vs Arkansas (03/02/24) vs Arkansas (03/02/24) vs UMES (11/25/24) vs Arkansas (03/02/24)
Season: Career: SEC: REBOU Season: Career: SEC:	7 (3x) 7 7 7 <b>JNDS</b> 6 9	LAST vs Troy (11/13/24)  vs Arkansas (03/02/24)  vs Arkansas (03/02/24)  vs UMES (11/25/24)
Season: Career: SEC: REBOU Season: Career: SEC: ASSIS*	7 (3x) 7 7 7 1 1 1 1 1 1 1 1 1 1 1 1 1 1 1 1	LAST vs Troy (11/13/24) vs Arkansas (03/02/24) vs Arkansas (03/02/24) vs UMES (11/25/24) vs Arkansas (03/02/24) vs Arkansas (03/02/24) vs Arkansas (03/02/24)
Season: Career: SEC: REBOU Season: Career: SEC:	7 (3x) 7 7 7 <b>JNDS</b> 6 9	LAST vs Troy (11/13/24) vs Arkansas (03/02/24) vs Arkansas (03/02/24) vs UMES (11/25/24) vs Arkansas (03/02/24) vs Arkansas (03/02/24) vs Pacific (11/18/24)
Season: Career: SEC: REBOU Season: Career: SEC: ASSIS*	7 (3x) 7 7 7 JNDS 6 9 9 TTS 3 3 3	LAST vs Troy (11/13/24) vs Arkansas (03/02/24) vs Arkansas (03/02/24) vs UMES (11/25/24) vs Arkansas (03/02/24) vs Arkansas (03/02/24) vs Pacific (11/18/24) vs Pacific (11/18/24)
Season: Career: SEC: REBOU Season: Career: SEC: ASSIS* Season: Career:	FEMPT 2 (3x) 7 7 7 7 1 1 1 1 1 1 1 1 1 1 1 1 1 1 1	LAST vs Troy (11/13/24) vs Arkansas (03/02/24) vs Arkansas (03/02/24) vs UMES (11/25/24) vs Arkansas (03/02/24) vs Arkansas (03/02/24) vs Pacific (11/18/24)
Season: Career: SEC: REBOU Season: Career: SEC: ASSIST Season: Career: SEC:	FEMPT 2 (3x) 7 7 7 7 1 1 1 1 1 1 1 1 1 1 1 1 1 1 1	LAST vs Troy (11/13/24) vs Arkansas (03/02/24) vs Arkansas (03/02/24) vs UMES (11/25/24) vs Arkansas (03/02/24) vs Arkansas (03/02/24) vs Arkansas (03/02/24) vs Pacific (11/18/24) LAST at Vanderbilt (01/06/24)
Season: Career: SEC: REBOU Season: Career: SEC: ASSIS' Season: Career: SEC: SEC: SEC: SEC: SEC:	FEMPT 2 (3x) 7 7 7 7 7 7 9 9 9 9 9 9 9 9 9 9 9 9 9	LAST vs Troy (11/13/24) vs Arkansas (03/02/24) vs Arkansas (03/02/24) vs UMES (11/25/24) vs Arkansas (03/02/24) vs Arkansas (03/02/24) vs Arkansas (03/02/24) vs Pacific (11/18/24) vs Pacific (11/18/24) LAST at Vanderbilt (01/06/24) vs Troy (11/13/24)
FT ATT Season: Career: SEC: REBOU Season: Career: SEC: ASSIST Season: Career: SEC: STEAL Season:	FEMPT 2 (3x) 7 7 7 7 9 9 9 9 9 1	LAST vs Troy (11/13/24) vs Arkansas (03/02/24) vs Arkansas (03/02/24) vs UMES (11/25/24) vs Arkansas (03/02/24) vs Arkansas (03/02/24) vs Arkansas (03/02/24) vs Pacific (11/18/24) LAST at Vanderbilt (01/06/24)
FT ATT Season: Career: SEC: REBOU Season: Career: SEC: ASSIS' Season: Career: SEC: STEAL Season: Career:	7 (3x) 7 7 7 7 7 7 7 7 7 7 7 9 9 9 9 9 9 9 9	LAST vs Troy (11/13/24) vs Arkansas (03/02/24) vs Arkansas (03/02/24) vs UMES (11/25/24) vs Arkansas (03/02/24) vs Arkansas (03/02/24) vs Arkansas (03/02/24) vs Pacific (11/18/24) vs Pacific (11/18/24) LAST at Vanderbilt (01/06/24) vs Troy (11/13/24) vs Troy (11/13/24) vs Georgia (01/20/24)
FT ATI Season: Career: SEC: REBOU Season: Career: SEC: ASSIS' Season: Career: SEC: SEC: Career: SEC: SEC: SEC: SEC: SEC: SEC:	7 (3x) 7 7 7 7 7 7 7 7 7 7 7 9 9 9 9 9 9 9 9	LAST vs Troy (11/13/24) vs Arkansas (03/02/24) vs Pacific (11/18/24) vs Pacific (11/18/24) LAST at Vanderbilt (01/06/24) vs Troy (11/13/24) vs Georgia (01/20/24) UTSToy (11/13/24) vs Troy (11/13/24) vs Froy (11/13/24) vs Froy (11/13/24)
FT ATI Season: Career: SEC: REBOU Season: Career: SEC: Season: Career: SEC: BLOCK: Season: Career: SEC: Career: SEC:	TEMPT 2 (3x) 7 7 7 1 1 1 1 1 1 1 1 1 1 1 1 1 1 1 1	LAST vs Troy (11/13/24) vs Arkansas (03/02/24) vs Pacific (11/18/24) vs Pacific (11/18/24) LAST at Vanderbilt (01/06/24) vs Troy (11/13/24) vs Georgia (01/20/24) IOTS vs Troy (11/13/24)
FT ATI Season: Career: SEC: Season: Career: SEC: ASSIS' Season: Career: SEC: STEAL Season: Career: SEC: BLOCK Season:	7 (20 ) (20	LAST vs Troy (11/13/24) vs Arkansas (03/02/24) vs Pacific (11/18/24) vs Pacific (11/18/24) LAST at Vanderbilt (01/06/24) vs Troy (11/13/24) vs Georgia (01/20/24) UTSToy (11/13/24) vs Troy (11/13/24) vs Froy (11/13/24) vs Froy (11/13/24)
FT ATI Season: Career: SEC: REBOU Season: Career: SEC: Season: Career: SEC: BLOCK: Season: Career: SEC: Career: SEC:	7 (3x) 7 7 7 7 7 9 9 9 9 9 9 9 9 9 9 9 9 9 9	LAST vs Troy (11/13/24) vs Arkansas (03/02/24) vs Pacific (11/18/24) vs Pacific (11/18/24) LAST at Vanderbilt (01/06/24) vs Troy (11/13/24) vs Georgia (01/20/24) IOTS vs Troy (11/13/24)
FT ATI Season: Career: SEC: REBOU Season: Career: SEC: ASSIS' Season: Career: SEC: BLOCK Season: Career: SEC: BLOCK Season: Career: SEC: BLOCK Season: Career: SEC: SEC: SEC: SEC: SEC: SEC: SEC: SEC	7 (3x) 7 7 7 7 7 7 7 7 7 7 7 7 7 7 7 7 7 7 7	LAST vs Troy (11/13/24) vs Arkansas (03/02/24) vs Arkansas (03/02/24) vs UMES (11/25/24) vs Arkansas (03/02/24) vs Arkansas (03/02/24) vs Pacific (11/18/24) vs Pacific (11/18/24) LAST at Vanderbilt (01/06/24) vs Troy (11/13/24) vs Georgia (01/20/24) IOTS vs Troy (11/13/24) vs Alabama (02/24/24) vs Pacific (11/18/24)
FT ATT Season: Career: SEC: REBOU Season: Career: SEC: ASSIS* Season: Career: SEC: STEAL Season: Career: SEC: BLOCK Season: Career: SEC: BLOCK Season: Career: SEC: MINUT	TEMPT 2 (3x) 7 7 1 1 1 1 1 1 1 1 1 1 1 1 1 1 1 1 1	LAST vs Troy (11/13/24) vs Arkansas (03/02/24) vs Pacific (11/18/24) vs Pacific (11/18/24) LAST at Vanderbilt (01/06/24) vs Troy (11/13/24) vs Alabama (02/24/24)

								ZVO	IMINO	R IVIS	SIC CA	REER	STAT	ISTIC	S										
Year	GP	GS	Min	Avg	FG	FGA	Pct	3FG	3FGA	Pct	FT	FTA	Pct	Off	Def	Tot	Avg	PF F	0	Ast	TO	Blk	Stl	Pts	Avg
2023-24 (UK)	15	0	1476	11.7	30	52	.577	6	16	.375	17	22	.723	16	33	49	3.3	23	1	9	15	20	5	83	5.5
2024-25 (ARK)	15	6	239	15.9	39	79	.494	21	48	.438	11	16	.688	12	39	51	3.4	29	וו	11	27	28	8	110	7.3
TOTAL	30	6	415	13.8	69	131	.527	27	64	.422	28	38	.737	28	72	100	3.3	52	1	20	42	48	13	193	6.4

- First Name is Pronounced: Car-RUE-leh-Twah
   Son of Arthur and Amy Karuletwa ... His dad played basketball at Master's University in Ventura, Calif.
   Has a younger sister, Zuri
- Missed the first 10 games of the season with a wrist injury.

# 2024-25 HIGHLIGHTS



				JA	DEN	JAR	ULE	TW	<u>A 20</u>	<u> 24-</u>	25 (	GAME	<b>S</b> 1	$\Delta$	<b>'S</b>									
Opponent	Date	GS	Min	FG	FGA	Pct	3FG	3A	Pct	FT	FTA	Pct	0	D	Tot	Avg	PF	F0	A	TO	Blk	Stl	Pts	Avg
LIPSCOMB	11/06/24	DI	NP-Inj																					
vs Baylor	11/09/24	DI	NP-Inj																					
TROY	11/13/24	DI	NP-Inj																					
PACIFIC	11/18/24		NP-Inj																					
LITTLE ROCK	11/22/24	DI	NP-Inj																					
UMES	11/25/24		NP-Inj																					
vs Illinois	11/28/24		NP-Inj																					
at Miami (FL)	12/03/24		NP-Inj																					
UTSA	12/07/24	DI	NP-Inj																					
vs Michigan	12/10/24	DI	NP-Inj																					
vs Central Arkansas	12/14/24		1	0	0	.000	0	0	.000	0	0	.000	0	0	0	0.0	0	0	0	0	0	0	0	0.0
N.C. A&T	12/21/24		2	0	1	.000	0	0	.000	0	0	.000	0	0	0	0.0	1	0	0	0	0	0	0	0.0
OAKLAND	12/30/24		DNP																					
at Tennessee	01/04/25		DNP																					
OLE MISS	01/08/25		DNP																					
FLORIDA	01/11/25		DNP																					
Totals		0	3	0	1	.000	0	0	.000	0	0	.000	0	0	0	0.0	1	0	0	0	0	0	0	0.0

POINTS	ETWA'S PERSONAL BESTS
Career:	
SEC:	
FG MADE	
Career:	
SEC:	
FG ATTE	APTED
Career: 1	vs NC A&T (12/21/24)
SEC:	
3-POINT	FG MADE
Career:	
SEC:	
3-PT FG	ATTEMPTS
Career:	
SEC:	
FT MADE	
Career:	
SEC:	
FT ATTEN	MPTED
Career:	
SEC:	
REBOUND	)S
Career: SEC:	
ASSISTS Career:	
SEC:	
STEALS	
Career:	
SEC:	
BLOCKED	SHOTS
Career:	
SEC:	
MINUTES	
Career: 1:3	3 vs NC A&T (12/21/24)
SEC:	

								JADI	EN KA	RULE	TWA (	CARE	R STA	TISTI	CS										
Year	GP	GS	Min	Avg	FG	FGA	Pct	3FG	3FGA	Pct	FT	FTA	Pct	0ff	Def	Tot	Avg	PF	F0	Ast	TO	Blk	Stl	Pts	Avg
2024-25	2	0	3	1.5	0	1	.000	0	0	.000	0	0	.000	0	0	0	0.0	1	0	0	0	0	0	0	0.0

@jiggy.cash11

Name is pronounced CASH-mere CHAY-vis ... Likes to be called "Cash" ... Originally signed with Washington (Fall 2023) but was released from his NLI.
 Major: Recreation and Sport Management ... Son of Tiarra Chavisi • Ssiblings, Chrisette Chambers and Chaing Ring

				C	<u>asm</u>	iir c	HAV	IS	<u> 2024</u>	1-25	GA	ME S	<u> </u>	ľS										
Opponent	Date	GS	Min	FG	FGA	Pct	3FG	3A	Pct	FT	FTA	Pct	0	D	Tot	Avg	PF	F0	A	T0	Blk	StI	Pts	Avg
LIPSCOMB	11/06/24		DNP																					
vs Baylor	11/09/24		DNP																					
TROY	11/13/24		DNP																					
PACIFIC	11/18/24		DNP																					
LITTLE ROCK	11/22/24		DNP																					
UMES	11/25/24		6	1	3	.333	0	0	.000	0	0	.000	0	1	1	1.0	0	0	0	1	0	0	2	2.0
vs Illinois	11/28/24		DNP																					
at Miami (FL)	12/03/24		DNP																					
UTSA	12/07/24		DNP																					
vs Michigan	12/10/24		DNP																					
vs Central Arkansas	12/14/24		DNP																					
N.C. A&T	12/21/24		DNP																					
OAKLAND	12/30/24		DNP																					
at Tennessee	01/04/25		DNP																					
OLE MISS	01/08/25		DNP																					
FLORIDA	01/11/25		DNP																					
Totals		0	6	1	3	.333	0	0	.000	0	0	.000	0	1	_ 1	1.0	0	0	0	_ 1	0	0	2	2.0

C	HAVI	S' PERSONAL BESTS
POINT	S	
Career:	2	vs UMES (11/25/24)
FG MA	DE	
Career:	1	vs UMES (11/25/24)
FG AT	TEMP	TED
Career:	3	vs UMES (11/25/24)
3-POI	NT FG	MADE
Career:		
	FG AT	TEMPTS
Career:		
FT MA	DE	
Career:		
FT AT	TEMP	TED
Career:		
REBO		
Career:		vs UMES (11/25/24)
ASSIS	TS	
Career:		
STEAL	.s	
Career:		
BLOCI	(ED S	HOTS
Career:		
MINUT		
Career:	5:44	vs UMES (11/25/24)

								CA	<u>SMIR</u>	CHAV	<u>is ca</u>	REER	STATI	STICS	5									
Year	GP	GS	Min	Avg	FG	FGA	Pct	3FG	3FGA	Pct	FT	FTA	Pct	0ff	Def	Tot	Avg	PF F0	Ast	T0	Blk	Stl	Pts	Avg
2024-25	1	0	6	6.0	1	3	.333	0	0	.000	0	0	.000	0	1	1	1.0	0 0	0	1	0	0	2	2.0

# MELO SANCHEZ

6-4, 185, G, Jr. | San Diego, Calif. | Veritas Academy | Hawai'i Pacific

@MeloSanchez23 @melo.\_\_.\_

• First Name is Emilio ... Major: Communications ... • Selected for the Mexican National Team for 2024-25 FIBA competition

• Son of Javier and Marisol Sanchez ... Siblings: Brothers: J.J. and Alek and Sisiter: Datalia

				V	IELO	SAI	NCH	74	2024	-25	GA	ME S	iΛ	S										
Opponent	Date	GS	Min	FG	FGA	Pct	3FG	3A	Pct	FT	FTA	Pct	0	D	Tot	Avq	PF	F0	A	T0	Blk	Stl	Pts	Avg
LIPSCOMB	11/06/24		DNP																					
vs Baylor	11/09/24		DNP																					
TROY	11/13/24		DNP																					
PACIFIC	11/18/24		DNP																					
LITTLE ROCK	11/22/24		DNP																					
UMES	11/25/24		2	0	1	.000	0	1	.000	0	0	.000	0	0	0	0.0	0	0	0	0	0	0	0	0.0
vs Illinois	11/28/24		DNP																					
at Miami (FL)	12/03/24		DNP																					
UTSA	12/07/24		DNP																					
vs Michigan	12/10/24		DNP																					
vs Central Arkansas	12/14/24		1_	0	0	.000	0	0	.000	0	0	.000	0	0	0	0.0	0	0	0	0	0	0	0_	0.0
N.C. A&T	12/21/24		DNP																					
OAKLAND	12/30/24		DNP																					
at Tennessee	01/04/25		DNP																					
OLE MISS	01/08/25		DNP																					
FLORIDA	01/11/25		DNP																					
Totals		0	3	0	1	.000	0	- 1	.000	0	0	.000	0	0	0	0.0	0	0	0	0	0	0	0	0.0

# **DOUBLE-DOUBLES (2)**

(1) 16 pts 12 rebs FRESHMAN (at Mawai'i Pacific) 07/03/23 • CONCORDIA-IRVINE

SOPHOMORE (at Mawai'i Pacific) 02/08/24 • CONCORDIA-IRVINE (1) 16 pts 10 rebs

SAI	ICH	EZ'S PERSONAL BESTS
POINT	S	
Career:	32	vs Slippery Rock (11/26/23)
FG MA	DE	
Career:	11	at Holy Names (01/26/23)

FG ATTEMPTED
Career: 18 (2x) LAST vs Point Loma (01/25/24) 3-POINT FG MADE Career: 6 (3x) LAST vs Slippery Rock (11/26/23)

3-PT FG ATTEMPTS
Career: 11 (3x) LAST vs Acad of Art (01/11/24)

FT MADE Career: 10 (3x) LAST vs CSUSB (12/17/23)

FT ATTEMPTED Career: 11 (2x) LAST vs CSUSB (12/17/23)

REBOUNDS vs Concordia-Irvine (01/03/23) Career: 12 ASSISTS

vs Azusa Pacific (01/23/24) Career: 5 STEALS
Career: 4 (2x) LAST vs CSUSB (12/17/23)

BLOCKED SHOTS Career: 2 (4x) at Academy of Art (01/24/23) MINUTES Career: 41:37 vs Lincoln (CA) (12/18/23)

								ME	LO S	ANCHI	Z CA	REER	STATI	STICS	;										
Year	GP	GS	Min	Avg	FG	FGA	Pct	3FG	3FGA	Pct	FT	FTA	Pct	Off	Def	Tot	Avg	PF	F0	Ast	TO	Blk	Stl	Pts	Avg
2022-23 (HPU)	28	28	1964	34.4	144	293	.491	74	158	.468	42	55	.764	21	90	111	4.0	60	0	40	49	17	29	404	14.4
2023-24 (HPU)	29	29	996	34.3	130	361	.360	73	211	.346	91	114	.798	14	126	140	4.8	60	0	49	46	9	26	424	14.6
2024-25 (ARK)	2	0	3	1.5	0	1	.000	0	1	.000	0	0	.000	0	0	0	0.0	0	0	0	0	0	0	0	0.0
Total	59	57	1963	34.3	274	655	.417	147	370	.396	133	169	.787	35	216	251	4.4	120	0	89	95	26	55	828	14.3

# 14 AYDEN KELLEY

5-10, 170, G, Fr. || Mmephis, Tenn. || Northpoint (Miss.) Christian HS

**@AydenKelley18** 

• Major: Busineess ... Son of Antonio Burks and Ayena Harris ... Siblings, Adrielle Harris, Antonio Harris, Breanna Burks ... His father, Antonio, played three seasons at Memphis under John Calipari at Memphis from 2001-04 ... Stepfather Tony Harris, a former Tennessee Volunteers star point guard from 1997-01.

					<u> </u>	N K	<u> </u>	1	2024	<u>-25</u>	GA	ME S'	<i>1</i> :\u	<u>S</u>										
Opponent	Date	GS	Min	FG	FGA	Pct	3FG	3A	Pct	FT	FTA	Pct	0	D	Tot	Avg	PF	F0	A	T0	Blk	StI	Pts	Avg
LIPSCOMB	11/06/24		DNP																					
vs Baylor	11/09/24		DNP																					
TROY	11/13/24		DNP																					
PACIFIC	11/18/24		DNP																					
LITTLE ROCK	11/22/24		DNP																					
UMES	11/25/24		2	0	2	.000	0	1	.000	0	0	.000	1	0	1	1.0	0	0	0	0	0	0	0	0.0
vs Illinois	11/28/24		DNP																					
at Miami (FL)	12/03/24		DNP																					
UTSA	12/07/24		DNP																					
vs Michigan	12/10/24		DNP																					
vs Central Arkansas	12/14/24		DNP																					
N.C. A&T	12/21/24		2	1	1	1.000	0	0	.000	0	0	.000	0	0	0	0.5	0	0	0	0	0	0	2	1.0
OAKLAND	12/30/24		DNP																					
at Tennessee	01/04/25		DNP																					
OLE MISS	01/08/25		DNP																					
FLORIDA	01/11/25		DNP																					
Totals		0	4	1	3	.333	0	1	.000	0	0	.000	1	0	1	1.0	0	0	0	0	0	0	2	1.0

KE	LLEY	'S PERSONAL BESTS
POINT	S	
Career:	2	vs NC A&T (12/21/24)
SEC:		
FG MA	DE	
Career:	1	vs NC A&T (12/21/24)
SEC:		
FG AT	TEMPT	TED .
Career:	2	vs UMES (11/25/24)
SEC:		
3-POII	NT FG	MADE
Career:		
SEC:		
3-PT I	FG AT1	TEMPTS
Career:	1	vs UMES (11/25/24)
SEC:		
FT MA	DE	
Career:		
SEC:		
FT AT	TEMPT	red
Career:		
SEC:		
REBOU	JNDS	
Career:	1	vs UMES (11/25/24)
SEC:		
ASSIS	TS	
Career:		
SEC:		
STEAL	.S	
Career:		
SEC:		
BLOCK	(ED SI	HOTS
Career:		
SEC:		
MINUT		
Career:	2	vs UMES (11/25/24)
SEC:		

								AY	DEN	KELLE	Y CAI	REER	STATI	STICS	,									
Year	GP	GS	Min	Avg	FG	FGA	Pct	3FG	3FGA	Pct	FT	FTA	Pct	0ff	Def	Tot	Avg	PF F0	Ast	T0	Blk	Stl	Pts	Avg
2024-25	2	0	4	2.0	1	3	.333	0	1	.000	0	0	.000	1	0	1	0.5	0 0	0	0	0	0	2	1.0

# **25 KAREEM WATKINS**

@reemwat

5-8, 175, G, Grd. Sr.. || Camden, N.J. || Kingsway Regional HS || Kentucky

• Mother is Syreeta Brittingham and his stepfather is Dajuan Wagner, who played at Memphis for John Calipari and was drafted sixth overall by the Cleveland Cavaliers in 2002 ... Siblings are Dayonni Wagner and current Razorback Dajuan (D.J.) Wagner Jr.

				KA	13 = =	MW	AHS	IN E	202	4-2	5 G	AME	ST	М	<u> </u>									
Opponent	Date	GS	Min	FG	FGA	Pct	3FG	3A	Pct	FT	FTA	Pct	0	D	Tot	Avg	PF	F0	A	T0	Blk	StI	Pts	Avg
LIPSCOMB	11/06/24		DNP																					
vs Baylor	11/09/24		DNP																					
TROY	11/13/24		DNP																					
PACIFIC	11/18/24		DNP																					
LITTLE ROCK	11/22/24		DNP																					
UMES	11/25/24		2	0	0	.000	0	0	.000	0	0	.000	0	1	1	1.0	0	0	0	0	0	0	0	0.0
vs Illinois	11/28/24		DNP																					
at Miami (FL)	12/03/24		DNP																					
UTSA	12/07/24		DNP																					
vs Michigan	12/10/24		DNP																					
vs Central Arkansas	12/14/24		2	0	0	.000	0	0	.000	0	0	.000	0	0	0	0.5	0	0	0	0	0	0	0	0.0
N.C. A&T	12/21/24		1	0	0	.000	0	0	.000	0	0	.000	0	0	0	0.3	0	0	1	0	0	0	0	0.0
OAKLAND	12/30/24		DNP																					
at Tennessee	01/04/25		DNP																					
OLE MISS	01/08/25		DNP																					
FLORIDA	01/11/25		DNP																					
Totals		0	5	0	0	.000	0	0	.000	0	0	.000	0	- 1	- 1	0.3	0	0	- 1	0	0	0	0	0.0

W/	TKIR	S' PERSONAL BESTS
POINT	S	
Career:		
SEC:		
FG MA	DE	
Career:		
SEC:		
FG AT		
Career:	1 (4x)	
SEC:	1 (2x)	
	NT FG	MADE
Career:		
SEC:		
		FEMPTS
Career:	1 (3x)	
SEC:	1 (2x)	Last at Vanderbilt (02/06/24)
FT MA		
Career:		
SEC:		
FT AT		red
Career:		
SEC:		
REBOU		1 ACT V4
Career: SEC:	1 (4x)	LAST vs Vanderbilt (03/06/24)
	1	vs Vanderbilt (03/06/24)
ASSIS		Leef up NC ACT (12 21/22)
Career: SEC:	1 (5x)	Last vs NC A&T (12.21/23)
	-	
STEAL		Last ve High Daint (12/21/21)
Career: SEC:	1 (2x)	Last vs High Point (12/31/21)
	 /ED 61	
BLOCK	LED SI	HUIS
Career: SEC:		
MINUT Career:	2:14	ve North Florida (11/22/22)
		vs North Florida (11/23/22)
SEC:	2:02	vs Auburn (01/25/23)

								KAR	REEM	WATK	INS C	AREE	R STAT	ISTIC	S										
Year	GP	GS	Min	Avg	FG	FGA	Pct	3FG	3FGA	Pct	FT	FTA	Pct	Off	Def	Tot	Avg	PF	FO I	Ast	TO	Blk	Stl	Pts	Avg
2020-21 (UK)	1	0	2	2.0	0	0	.000	0	0	.000	0	0	.000	0	0	0	0.0	0	0	0	0	0	0	0	0.0
2021-22 (UK)	9	0	13	1.4	0	1	.000	0	0	.000	0	0	.000	1	2	3	0.3	2	0	2	3	0	2	0	0.0
2022-23 (UK)	4	0	8	2.0	0	1	.000	0	1	.000	0	0	.000	0	0	0	0.0	0	0	1	1	0	0	0	0.0
2023-24 (UK)	5	1	5	0.8	0	2	.000	0	2	.000	0	0	.000	0	1	1	0.0	0	0	1	0	0	0	0	0.0
2024-25 (ARK)	3	0	5	1.7	0	0	.000	0	0	.000	0	0	.000	0	1	1	0.3	0	0	1	0	0	0	0	0.0
TOTAL	22	1	33	1.5	0	4	.000	0	3	.000	0	0	.000	1	4	5	0.2	2	0	5	4	0	2	0	0.0

# **ARKANSAS RAZORBACKS**

# **2024-25 SEASON RESULTS & LEADERS**

RECORD:	OVERALL	HOME	AWAY	NEUTRAL
ALL GAMES	11-5	8-2	1-1	2-2
CONFERENCE	0-3	0-2	0-1	0-0
NON-CONFERENCE	11-2	8-0	1-0	2-2

DATE	TIME (CT)	R A	NK	OPPONENT	TV		RESULT	ATTEND	RECORD	(SEC)	HIGH POINTS	HIGH REBOUNDS
11/06/24	7:00 pm	16/16	-/-	LIPSCOMB	SEC Network Plus	W	76-60	19200	1-0		(17)Boogie Fland	(8)Trevon Brazile
11/09/24	6:30 pm	^ 16/16	8/8	vs Baylor	ESPNU		67-72 L	10207	1-1		(24)Adou Thiero	(6)Adou Thiero
11/13/24	7:00 pm	18/21	-/-	TROY	SEC Network Plus	W	65-49	19200	2-1		(19)Adou Thiero (19)Zvonimir Ivisic	(7)Adou Thiero
11/18/24	7:00 pm	20/24	-/-	PACIFIC	SEC Network Plus	W	91-72	19200	3-1		(23)Adou Thiero	(6)Adou Thiero (6)Johnell Davis
11/22/24	8:00 pm	20/24	-/-	LITTLE ROCK	SEC Network	W	79-67	19200	4-1		(23)Adou Thiero	(8)Adou Thiero
11/25/24	7:00 pm	19/21	-/-	MD-EASTERN SHORE	SEC Network Plus	W	109-35	19200	5-1		(21)Karter Knox	(9)Billy Richmond III
11/28/24	3:00 pm	@ 19/21	RV/RV	vs Illinois	CBS		77-90 L	5707	5-2		(26)Adou Thiero	(6)Adou Thiero (6)Zvonimir Ivisic
12/03/24	6:00 pm	% RV/RV	-/-	at Miami (Fla.)	ESPN2	W	76-73	6389	6-2		(18)Boogie Fland	(5)Johnell Davis (5)Trevon Brazile
12/07/24	1:00 pm	RV/RV	-/-	UTSA	SEC Network Plus	W	75-60	19200	7-2		(26)Adou Thiero	(10)Adou Thiero
12/10/24	8:00 pm	! RV/RV	14/14	vs Michigan	ESPN	W	89-87	14846	8-2		(20)Boogie Fland	(7)Jonas Aidoo
12/14/24	3:00 pm	& RV/RV	-/-	vs Central Arkansas	SEC Network Plus	W	82-57	15535	9-2		(16)Boogie Fland	(7)Trevon Brazile
12/21/24	1:30 pm	RV/RV	-/-	NORTH CAROLINA A&T	SEC Network	W	95-67	19200	10-2		(17)Jonas Aidoo	(11)Jonas Aidoo
12/30/24	7:00 pm	TBD	-/-	OAKLAND	ESPN2	W	92-62	19200	11-2		(24)Boogie Fland	(8)Trevon Brazile
01/04/25	Noon	* 23/RV	1/1	at Tennessee	ESPN		52-76 L	21678	11-3	0-1	(17)D.J. Wagner	(5)Adou Thiero (5)Jonas Aidoo
01/08/25	6:00 pm	* RV/RV	22/23	OLE MISS	ESPN2		66-73 L	19200	11-4	0-2	(17)Adou Thiero	(9)Adou Thiero
01/11/25	3:00 pm	* RV/RV	8/8	FLORIDA	ESPN		63-71 L	19200	11-5	0-3	(17)Adou Thiero	(9)Jonas Aidoo
01/14/25	8:00 pm	*		at LSU	SEC Network							
01/18/25	5:00 pm	*		at Missouri	SEC Network							
01/22/25	8:00 pm	*		GEORGIA	SEC Network							
01/25/25	7:30 pm	*		OKLAHOMA	ESPN/2/U							
02/01/25	8:30 pm	*		at Kentucky	ESPN							
02/05/25	8:00 pm	*		at Texas	ESPN2							
02/08/25	7:00 pm	*		ALABAMA	ESPN							
02/12/25	8:00 pm	*		LSU	ESPN2/U							
02/15/25	11:00 am	*		at Texas A&M	ESPN/2							
02/19/25	8:00 pm	*		at Auburn	ESPN/2							
02/22/25	7:00 pm	*		MISSOURI	ESPN/2							
02/26/25	8:00 pm	*		TEXAS	ESPN2/U							
03/01/25	Noon	*		at South Carolina	SEC Network							
03/04/25	9:00 pm	*		at Vanderbilt	SEC Network							
03/08/25	11:00 am	*		MISSISSIPPI STATE	ESPN/SEC							
03/12-16/2	25	۸		SEC Tournament								

Home Games in CAPS | \* - Southeastern Conference game | ^ played in Dallas (American Airlines Center) | @ - played in Kansas City (T-Mobile Center) | % - SEC/ACC Challenge | ! - Jimmy V Classic (New York - Madison Square Gardner) | & - played in North Little Rock (Simmons Bank Arena) | ^ - SEC Tournament (Nashville, Tenn. - Bridgestone Arena) |

ATTENDANCE SUMMARY	GAMES	TOTALS	AVG/GAME
HOME	10	192000	19200
AWAY	2	28067	14034
NEUTRAL	4	46295	11574
TOTAL	16	266362	16648

# **ARKANSAS RAZORBACKS**

# 2024-25 COMBINED REPORT

RECORD:	OVERALL	HOME	AWAY	NEUTRAL
ALL GAMES	11-5	8-2	1-1	2-2
CONFERENCE	0-3	0-2	0-1	0-0
NON-CONFERENCE	11-2	8-0	1-0	2-2

						• T	OTAI	_ •	•	3-P.	rs •				• R	EB0	UND	5 •								
## Play	yer	GP (	3S	Min	Avg	FG	FGA	Pct	3FG	FGA	Pct	FT	FTA	Pct	Off	Def	Tot	Avg	PFI	-0	Α	TO	Blk	Stl	Pts	Avg
3 Add	ou Thiero	15	15	413	27.5	91	153	.595	6	26	.231	66	98	.673	25	61	86	5.7	39	1	31	25	13	29	254	16.9
2 Boo	ogie Fland	16	16	541	33.8	84	205	.410	32	87	.368	48	58	.828	9	48	57	3.6	26	0	92	26	0	26	248	15.5
21 D.J.	. Wagner	16	16	555	34.7	65	151	.430	21	60	.350	15	20	.750	7	45	52	3.3	24	0	47	30	2	19	166	10.4
1 Joh	nell Davis	14	11	409	29.2	41	101	.406	22	65	.338	12	13	.923	8	42	50	3.6	29	0	21	23	2	9	116	8.3
44 Zvo	nimir Ivisic	15	6	239	15.9	39	79	.494	21	48	.438	11	16	.688	12	39	51	3.4	29	0	11	27	28	8	110	7.3
4 Trev	von Brazile	14	3	266	19.0	38	57	.667	3	13	.231	12	23	.522	20	53	73	5.2	32	0	12	13	24	13	91	6.5
11 Kar	ter Knox	16	5	273	17.1	35	86	.407	14	47	.298	20	25	.800	9	35	44	2.8	26	0	14	13	5	4	104	6.5
9 Jon	nas Aidoo	13	8	237	18.2	32	55	.582	0	2	.000	16	26	.615	15	44	59	4.5	11	0	6	12	17	8	80	6.2
24 Billy	y Richmond III	16	0	246	15.4	35	57	.614	0	3	.000	11	19	.579	15	33	48	3.0	28	0	15	13	5	10	81	5.1
5 Cas	smir Chavis	1	0	6	6.0	1	3	.333	0	0	.000	0	0	.000	0	1	1	1.0	0	0	0	1	0	0	2	2.0
14 Ayd	den Kelley	2	0	4	2.0	1	3	.333	0	1	.000	0	0	.000	1	0	1	0.5	0	0	0	0	0	0	2	1.0
25 Kar	eem Watkins	3	0	5	1.7	0	0	.000	0	0	.000	0	0	.000	0	1	1	0.3	0	0	1	0	0	0	0	0.0
8 Mel	o Sanchez	2	0	3	1.5	0	1	.000	0	1	.000	0	0	.000	0	0	0	0.0	0	0	0	0	0	0	0	0.0
0 Jad	len Karuletwa	2	0	3	1.5	0	1	.000	0	0	.000	0	0	.000	0	0	0	0.0	1	0	0	0	0	0	0	0.0
TEA	λΜ														25	26	51	3.2	0			3			0	
THE	E HOGS	16				462	952	.485	119	353	.337	211	298	.708	146	428	574	35.9	245	1	250	186	96	126	1254	78.4
Орр	ponents	16				391	958	.408	120	399	.301	169	246	.687	161	379	540	33.8	257	8	185	212	38	104	1071	66.9

Team Statistics		ARK		OPP
SCORING		1191		1000
Points per game		79.4		66.7
Scoring margin		+12.7	,	-
FIELD GOALS-ATT		444-89	2	366-894
Field goal pct		.498		.409
3 POINT FG-ATT		116-33	7	112-371
3-point FG pct		.344		.302
3-pt FG made per game		7.7		7.5
FREE THROWS-ATT		187-26	3	156-226
Free throw pct		.711		.690
F-Throws made per game		12.5		10.4
REBOUNDS		535		491
Rebounds per game		35.7		32.7
Rebounding margin		+2.9		-
ASSISTS		240		172
Assists per game		16.0		11.5
TURNOVERS		178		202
Turnovers per game		11.9		13.5
Turnover margin		+1.6		-
Assist/turnover ratio		1.3		0.9
STEALS		120		100
Steals per game		8.0		6.7
BLOCKS		88		31
Blocks per game		5.9		2.1
ATTENDANCE		17280	0	74362
Home games-Avg/Game		9-1920	0	2-14034
Neutral site-Avg/Game		-		4-11574
SCORE BY PERIODS: Arkansas	1st 584	2nd 607	Total 1191	

516

484 1000

**Opponents** 

		Ark.				
	Date	Rank	Opponent	Result	Score	Attend
	11/06/24	16/16	LISPCOMB	W	76-60	19200
٨	11/09/24	16/16	vs 8/8 Baylor	L	67-72	10207
	11/13/24	18/21	TROY	W	65-49	19200
	11/18/24	20/24	PACIFIC	W	91-72	19200
	11/22/24	20/24	LITTLE ROCK	W	79-67	19200
	11/25/24	19/21	UMES	W	109-35	19200
@	11/28/24	19/21	vs Illinois	L	77-90	5707
%	12/03/24	RV/RV	at Miami (FL)	W	76-73	6389
	12/07/24	RV/RV	UTSA	W	75-60	19200
!	12/10/24	RV/RV	vs 14/14 Michigan	W	89-87	14846
&	12/14/24	RV/RV	vs Central Arkansas	W	82-57	15535
	12/21/24	RV/RV	N.C. A&T	W	95-67	19200
	12/30/24	23/RV	OAKLAND	W	92-62	19200
*	01/04/25	23/RV	at 1/1 Tennessee	L	52-76	21678
*	01/08/25	RV/RV	23/22 OLE MISS	L	66-73	19200

<sup>\* =</sup> SEC game || ^ played in Dallas (American Airlines Center) | @ - played in Kansas City (T-Mobile Center) |
% - SEC/ACC Challenge | ! - Jimmy V Classic (New York - Madison Square Gardner) |
& - played in North Little Rock (Simmons Bank Arena) | ^ - SEC Tournament (Nashville, Tenn. - Bridgestone Arena) |

# **ARKANSAS RAZORBACKS** 2024-25 SEASON STATISTICS • ALL GAMES



RECORD:	OVERALL	HOME	AWAY	NEUTRAL
ALL GAMES	11-5	8-2	1-1	2-2
CONFERENCE	0-3	0-2	0-1	0-0
NON-CONFERENCE	11-2	8-0	1-0	2-2

				• 1	OTAI	L •	• 3	3 - P T	<b>S</b> •				• R	EB0	UND	)S •								
## Player	GPGS	Min	Avg	FG	FGA	Pct	3FG	FGA	Pct	FT	FTA	Pct	Off	Def	Tot	Avg	PFI	FO	Α	TO	Blk	St	Pts	Avg
3 Adou Thiero	15 15	413	27.5	91	153	.595	6	26	.231	66	98	.673	25	61	86	5.7	39	1	31	25	13	29	254	16.9
2 Boogie Fland	16 16	541	33.8	84	205	.410	32	87	.368	48	58	.828	9	48	57	3.6	26	0	92	26	0	26	248	15.5
21 D.J. Wagner	16 16	555	34.7	65	151	.430	21	60	.350	15	20	.750	7	45	52	3.3	24	0	47	30	2	19	166	10.4
1 Johnell Davis	14 11	409	29.2	41	101	.406	22	65	.338	12	13	.923	8	42	50	3.6	29	0	21	23	2	9	116	8.3
44 Zvonimir Ivisic	15 6	239	15.9	39	79	.494	21	48	.438	11	16	.688	12	39	51	3.4	29	0	11	27	28	8	110	7.3
4 Trevon Brazile	14 3	266	19.0	38	57	.667	3	13	.231	12	23	.522	20	53	73	5.2	32	0	12	13	24	13	91	6.5
11 Karter Knox	16 5	273	17.1	35	86	.407	14	47	.298	20	25	.800	9	35	44	2.8	26	0	14	13	5	4	104	6.5
9 Jonas Aidoo	13 8	237	18.2	32	55	.582	0	2	.000	16	26	.615	15	44	59	4.5	11	0	6	12	17	8	80	6.2
24 Billy Richmond III	16 0	246	15.4	35	57	.614	0	3	.000	11	19	.579	15	33	48	3.0	28	0	15	13	5	10	81	5.1
5 Casmir Chavis	1 0	6	6.0	1	3	.333	0	0	.000	0	0	.000	0	1	1	1.0	0	0	0	1	0	0	2	2.0
14 Ayden Kelley	2 0	4	2.0	1	3	.333	0	1	.000	0	0	.000	1	0	1	0.5	0	0	0	0	0	0	2	1.0
25 Kareem Watkins	3 0	5	1.7	0	0	.000	0	0	.000	0	0	.000	0	1	1	0.3	0	0	1	0	0	0	0	0.0
8 Melo Sanchez	2 0	3	1.5	0	1	.000	0	1	.000	0	0	.000	0	0	0	0.0	0	0	0	0	0	0	0	0.0
0 Jaden Karuletwa	2 0	3	1.5	0	1	.000	0	0	.000	0	0	.000	0	0	0	0.0	1	0	0	0	0	0	0	0.0
TEAM													25	26	51	3.2	0			3			0	
Arkansas	16			462	952	.485	119	353	.337	211	298	.708	146	428	574	35.9	245	1	250	186	96	126	1254	78.4
Opponents	16			391	958	.408	120	399	.301	169	246	.687	161	379	540	33.8	257	8	185	212	38	104	1071	66.9

Total 1254 1071 SCORE BY PERIODS: 1st 2nd 645 527 Arkansas 609 Opponents 544 DEADBALL REBOUNDS: Arkansas 0FF DEF TOTAL 12 11 40 43 52 54 Opponents

> OVERALL HOME AWAY 0-2

0-3

0-1

RECORD: CONFERENCE

# **ARKANSAS RAZORBACKS**

2024-25 STATISTICS • SEC GAMES ONLY



			• T	OTAL	•	• 3	-PT	S •				• R	E B 0	UND	S •								
## Player	GPGS	Min Avg	FG	FGA	Pct	3FG	FGA	Pct	FT	FTA	Pct	Off	Def	Tot	Avg	PF	FO	Α	TO	Blk	St	Pts	Avg
2 Boogie Fland	3 3	105 35.0	14	48	.292	5	20	.250	8	10	.800	5	7	12	4.0	6	0	12	2	0	4	41	13.7
3 Adou Thiero	3 3	73 24.3	14	29	.483	0	3	.000	12	21	.571	6	11	17	5.7	12	1	5	3	4	5	40	13.3
21 D.J. Wagner	3 3	114 38.0	13	36	.361	2	14	.143	9	12	.750	1	7	8	2.7	6	0	6	5	0	1	37	12.3
9 Jonas Aidoo	3 3	78 26.0	6	8	.750	0	1	.000	5	11	.455	3	16	19	6.3	6	0	2	5	7	2	17	5.7
1 Johnell Davis	3 0	75 25.0	4	21	.190	3	16	.188	4	4	1.000	1	7	8	2.7	7	0	1	4	0	0	15	5.0
11 Karter Knox	3 3	53 17.7	4	13	.308	3	8	.375	3	4	.750	2	3	5	1.7	7	0	2	3	3	0	14	4.7
4 Trevon Brazile	3 0	61 20.3	3	6	.500	0	2	.000	6	10	.600	5	10	15	5.0	8	0	2	2	4	3	12	4.0
44 Zvonimir Ivisic	3 0	20 6.7	1	6	.167	1	4	.250	0	0	.000	2	5	7	2.3	2	0	0	3	4	0	3	1.0
24 Billy Richmond III	3 0	21 7.0	1	5	.200	0	0	.000	0	0	.000	2	1	3	1.0	4	0	1	2	0	1	2	0.7
TEAM												5	4	9	3.0	0			0			0	
RAZORBACKS	3		60	172	.349	14	68	.206	47	72	.653	32	71	103	34.3	58	1	31	29	22	16	181	60.3
Opponents	3		75	183	.410	27	77	.351	43	63	.683	46	90	136	45.3	60	4	44	28	10	19	220	73.3

SCORE BY PERIODS:	1st	2nd	Total
Arkansas	85	96	181
Opponents	103	117	220
DEADBALL REBOUNDS:	0FF	DEF	TOTAL
Arkansas	15	2	17
Opponents	9	0	9

# **2024-25 ARKANSAS RAZORBACKS GAME HIGHS AND LEADERS**

Opponent	DATE		RESULT	POINTS	REBOUNDS	ASSISTS	STEALS	BLOCKED SHOTS
LIPSCOMB	11/06/24	76-60	W	17-Boogie Fland	8-Trevon Brazile	3-Boogie Fland	3-Adou Thiero	3-Zvonimir Ivisic
vs Baylor	11/09/24	67-72	L	24-Adou Thiero	6-Adou Thiero	7-Boogie Fland	1-Trevon Brazile Adou Thiero Boogie Fland Zvonimir Ivisic D.J. Wagner	2-Adou Thiero
TROY	11/13/24	65-49	W	19-Zvonimir Ivisic Adou Thiero	7-Adou Thiero	7-Boogie Fland	4-D.J. Wagner	5-Zvonimir Ivisic
PACIFIC	11/18/24	91-72	W	23-Adou Thiero	6-Adou Thiero Johnell Davis	5-D.J. Wagner	4-Boogie Fland Adou Thiero	3-Zvonimir Ivisic
LITTLE ROCK	11/22/24	79-67	W	23-Adou Thiero	8-Adou Thiero	7-Boogie Fland	6-Adou Thiero	2-Zvonimir Ivisic Adou Thiero
UMES	11/25/24	109-35	W	21-Karter Knox	9-Billy Richmond III	6-Boogie Fland	4-Adou Thiero	3-Zvonimir Ivisic
vs Illinois	11/28/24	77-90	L	26-Adou Thiero	6-Zvonimir Ivisic Adou Thiero	6-Johnell Davis	2-Billy Richmond III Zvonimir Ivisic Johnell Davis	2-Zvonimir Ivisic
at Miami (FL)	12/03/24	76-73	W	18-Boogie Fland	5-Trevon Brazile Johnell Davis	6-Boogie Fland	2-D.J. Wagner Johnell Davis	2-Zvonimir Ivisic
UTSA	12/07/24	75-60	W	26-Adou Thiero	10-Adou Thiero	7-Boogie Fland	1-Boogie Fland Karter Knox Trevon Brazile D.J. Wagner Jonas Aidoo	2-Jonas Aidoo
vs Michigan	12/10/24	89-87	W	20-Boogie Fland	7-Jonas Aidoo	7-Boogie Fland	3-Trevon Brazile	2-Jonas Aidoo
vs Central Arkansas	12/14/24	82-57	W	16-Boogie Fland	7-Trevon Brazile	9-Boogie Fland	5-Boogie Fland	5-Trevon Brazile
N.C. A&T	12/21/24	95-67	W	17-Jonas Aidoo	11-Jonas Aidoo	11-Boogie Fland	2-Billy Richmond III	3-Jonas Aidoo Trevon Brazile
OAKLAND	12/30/24	92-62	W	24-Boogie Fland	8-Trevon Brazile	6-Adou Thiero Boogie Fland	3-Adou Thiero	6-Trevon Brazile
at Tennessee	01/04/25	52-76	L	17-D.J. Wagner	5-Jonas Aidoo Adou Thiero	3-Adou Thiero Boogie Fland D.J. Wagner	3-Boogie Fland	3-Jonas Aidoo Zvonimir Ivisic
OLE MISS	01/08/25	66-73	L	17-Adou Thiero	9-Adou Thiero	5-Boogie Fland	2-Adou Thiero	1-Trevon Brazile Jonas Aidoo Adou Thiero Karter Knox
FLORIDA	01/11/25	63-71	L	17-Adou Thiero	9-Jonas Aidoo	4-Boogie Fland	3-Trevon Brazile	3-Jonas Aidoo

LED TEAM II		LED TEAM I (including		LED TEAM I (includi	ng ties)	LED TEAM IN (including		LED TEAM (includir	
Thiero	8	Thiero	8	Fland	14	Thiero	7	lvisic	8
Fland	5	Brazile	4	Wagner	2	Fland	6	Aidoo	6
lvisic	1	Aidoo	4	Thiero	2	Wagner	4	Brazile	4
Aidoo	1	Davis	2	Davis	1	Brazile	3	Thiero	3
Wagner	1	lvisic	1			Davis	2	Knox	1
Knox	1	Richmond	1			Richmond	2		
						lvisic	1		
						lvisic	1		
						Knox	1		
						Brazile	1		
						Aidoo	1		

# **2024-25 RAZORBACK GAME-BY-GAME STATISTICS**

				• TC	TAL•		• 3-P	TRS	)				•	<b>REBO</b>	UNDS	•							
Opponent	Date	Score	W/L	FG	FGA	Pct	3FG	FGA	Pct	FT	FTA	Pct	Off	Def	Tot	Avg	PF	Α	TO	Blk	Stl	Pts	Avg
LIPSCOMB	11/06/24	76-60	W	34	63	.540	4	19	.211	4	7	.571	6	29	35	35.Õ	11	10	12	5	11	76	76.Õ
vs Baylor	11/09/24	67-72	L	24	58	.414	5	20	.250	14	17	.824	12	25	37	36.0	19	13	11	6	5	67	71.5
TROY	11/13/24	65-49	W	24	56	.429	10	23	.435	7	14	.500	9	21	30	34.0	11	14	14	11	16	65	69.3
PACIFIC	11/18/24	91-72	W	31	52	.596	9	21	.429	20	25	.800	3	27	30	33.0	14	17	15	3	10	91	74.8
LITTLE ROCK	11/22/24	79-67	W	25	53	.472	7	24	.292	22	27	.815	8	30	38	34.0	20	12	19	4	15	79	75.6
UMES	11/25/24	109-35	W	40	72	.556	15	34	.441	14	17	.824	9	40	49	36.5	10	23	4	5	9	109	81.2
vs Illinois	11/28/24	77-90	L	28	58	.483	5	17	.294	16	27	.593	10	21	31	35.7	20	12	11	2	7	77	80.6
at Miami (FL)	12/03/24	76-73	W	30	62	.484	11	23	.478	5	9	.556	9	24	33	35.4	14	17	11	2	7	76	80.0
UTSA	12/07/24	75-60	W	28	53	.528	5	15	.333	14	19	.737	9	29	38	35.7	7	15	15	5	5	75	79.4
vs Michigan	12/10/24	89-87	W	33	66	.500	9	23	.391	14	22	.636	12	22	34	35.5	17	16	14	3	8	89	80.4
vs Central Arkansas	12/14/24	82-57	W	33	55	.600	9	20	.450	7	9	.778	7	29	36	35.5	13	23	12	9	5	82	80.5
N.C. A&T	12/21/24	95-67	W	37	74	.500	6	24	.250	15	19	.789	14	33	47	36.5	16	26	6	9	4	95	81.8
OAKLAND	12/30/24	92-62	W	35	58	.603	10	22	.455	12	14	.857	6	27	33	36.2	15	21	13	10	8	92	82.5
at Tennessee	01/04/25	52-76	L	20	53	.377	6	29	.207	6	13	.462	9	20	29	35.7	19	9	15	10	8	52	80.4
OLE MISS	01/08/25	66-73	L	22	59	.373	5	23	.217	17	24	.708	8	27	35	35.7	18	12	6	4	2	66	79.4
FLORIDA	01/11/25	63-71	L	18	60	.300	3	16	.188	24	35	.686	15	24	39	35.9	21	10	8	8	6	63	78.4
Arkansas		1254		462	952	.485	119	353	.337	211	298	.708	146	428	574	35.9	245	250	186	96	126	1254	78.4
Opponents		1071		391	958	.408	120	399	.301	169	246	.687	161	379	540	33.8	257	185	212	38	104	1071	66.9

Games played: 16 Points/game: 78.4 FG Pct: 48.5 3FG Pct: 33.7 FT Pct: 70.8

Rebounds/game: 35.9 Assists/game: 15.6 Turnovers/game: 11.6 Assist/turnover ratio: 1.3

Steals/game: 7.9 Blocks/game: 6.0

# **2023-24 OPPONENT GAME-BY-GAME STATISTICS**

				• TC	TAL•		• 3-P	TRS •	)				•	<b>REBO</b>	UNDS	•							
Opponent	Date	Score	W/L	FG	FGA	Pct	3FG	FGA	Pct	FT	FTA	Pct	Off	Def	Tot	Avg	PF	Α	TO	Blk	Stl	Pts	Avg
LIPSCOMB	11/06/24	76-60	W	22	58	.379	9	27	.333	7	9	.778	5	24	29	29.Ŏ	12	8	19	1	8	60	60.0
vs Baylor	11/09/24	67-72	L	27	58	.466	7	24	.292	11	17	.647	9	23	32	30.5	16	12	8	1	6	72	66.0
TROY	11/13/24	65-49	W	21	55	.382	3	19	.158	4	7	.571	13	24	37	32.7	16	12	24	5	8	49	60.3
PACIFIC	11/18/24	91-72	W	24	60	.400	12	35	.343	12	13	.923	8	20	28	31.5	20	14	17	0	10	72	63.2
LITTLE ROCK	11/22/24	79-67	W	22	59	.373	6	22	.273	17	23	.739	13	23	36	32.4	19	13	19	1	7	67	64.0
UMES	11/25/24	109-35	W	14	61	.230	4	26	.154	3	8	.375	7	23	30	32.0	9	3	19	1	4	35	59.2
vs Illinois	11/28/24	77-90	L	30	57	.526	15	31	.484	15	22	.682	6	28	34	32.3	22	16	11	4	7	90	63.6
at Miami (FL)	12/03/24	76-73	W	29	60	.483	9	29	.310	6	8	.750	8	25	33	32.4	12	14	11	4	3	73	64.8
UTSA	12/07/24	75-60	W	24	59	.407	7	24	.292	5	5	1.000	4	18	22	31.2	17	7	9	4	8	60	64.2
vs Michigan	12/10/24	89-87	W	34	59	.576	8	18	.444	11	18	.611	8	24	32	31.3	19	18	17	2	7	87	66.5
vs Central Arkansas	12/14/24	82-57	W	18	54	.333	7	28	.250	14	18	.778	6	16	22	30.5	9	8	9	1	6	57	65.6
N.C. A&T	12/21/24	95-67	W	27	75	.360	4	22	.182	9	17	.529	17	24	41	31.3	13	7	8	1	5	67	65.8
OAKLAND	12/30/24	92-62	W	24	60	.400	2	17	.118	12	18	.667	11	17	28	31.1	13	9	13	3	6	62	65.5
at Tennessee	01/04/25	52-76	L	27	69	.391	10	26	.385	12	15	.800	24	27	51	32.5	16	18	13	1	10	76	66.2
OLE MISS	01/08/25	66-73	L	23	50	.460	9	23	.391	18	28	.643	6	30	36	32.7	21	13	5	2	5	73	66.7
FLORIDA	01/11/25	63-71	L	25	64	.391	8	28	.286	13	20	.650	16	33	49	33.8	23	13	10	7	4	71	66.9
Opponents		1071		391	958	.408	120	399	.301	169	246	.687	161	379	540	33.8	257	185	212	38	104	1071	66.9
Arkansas		1254		462	952	.485	119	353	.337	211	298	.708	146	428	574	35.9	245	250	186	96	126	1254	78.4

Games played: 16 Points/game: 66.9 FG Pct: 40.8 3FG Pct: 30.1 FT Pct: 68.7

Rebounds/game: 33.8 Assists/game: 11.6 Turnovers/game: 13.3 Assist/turnover ratio: 0.9

Steals/game: 6.5 Blocks/game: 2.4

# **ARKANSAS RAZORBACKS**

# 2024-25 GAME-BY-GAME POINTS-ASSISTS-REBOUNDS

				0	1	2	3	4	5	8	9	11	14	21	24	25	44	45
Opponent	Date	Score	WL	Karuletwa	Davis	Fland	Thiero	Brazile	Chavis	Sanchez	Aidoo	Knox	Kelley	Wagner	Richmond	Watkins	lvisic	Blake
LIPSCOMB	11/06/24	76-60	W	DNP-Inj	15-6-1	17-3-3	8-4-1	6-8-1	DNP	DNP	2-3-0	5-2-0	DNP	7-2-2	4-2-2	DNP	12-3-0	DNP-Inj
vs Baylor	11/09/24	67-72	L	DNP-Inj	8-3-1	17-5-7	24-6-2	4-3-1	DNP	DNP	0-1-0	0-4-1	DNP	8-4-1	4-2-0	DNP	2-5-0	DNP-Inj
TROY	11/13/24	65-49	W	DNP-Inj	7-5-0	12-0-7	19-7-1	4-5-0	DNP	DP	0-0-0	0-2-0	DNP	0-2-5	4-3-1	DNP	19-2-0	DNP-Inj
PACIFIC	11/18/24	91-72	W	DNP-Inj	8-6-1	20-3-3	23-6-2	DNP-Inj	DNP	DNP	DNP-Inj	2-3-2	DNP	14-4-5	9-3-1	DNP	15-5-3	DNP-Inj
LITTLE ROCI	K 11/22/24	79-67	W	DNP-Inj	2-3-2	21-4-7	23-8-0	DNP-Inj	DNP	DNP	DNP-Inj	6-4-1	DNP	11-5-1	6-6-1	DNP	10-3-0	DNP-Inj
UMES	11/25/24	109-35	W	DNP-Inj	16-6-4	16-5-6	11-4-5	2-1-1	2-1-0	0-0-0	DNP-Inj	21-6-1	0-1-0	13-6-3	14-9-1	0-1-0	14-6-2	DNP-Inj
vs Illinois	11/28/24	77-90	L	DNP-Inj	3-2-6	8-4-1	26-6-1	5-2-1	DNP	DNP	2-3-0	0-1-0	DNP	8-0-3	12-4-0	DNP	13-6-0	DNP-Inj
at Miami	12/03/24	76-73	W	DNP-Inj	12-5-0	18-4-6	7-4-5	6-5-0	DNP	DNP	4-2-0	2-1-0	DNP	14-2-5	2-2-0	DNP	11-2-1	DNP-Inj
UTSA	12/07/24	75-60	W	DNP-Inj	13-1-3	6-6-7	26-10-3	6-4-0	DNP	DNP	8-7-2	7-2-0	DNP	7-6-0	2-0-0	DNP	DNP-Inj	DNP-Inj
vs MICH	12/10/24	89-87	W	DNP-Inj	6-4-1	20-1-7	13-4-0	15-6-1	DNP	DNP	11-7-0	5-3-0	DNP	16-3-5	0-0-0	DNP	3-1-2	DNP-Inj
vs UCA	12/14/24	82-57	W	0-0-0	11-1-1	16-5-9	DNP-III	11-7-1	DNP	0-0-0	13-4-0	14-4-3	DNP	13-1-6	4-5-1	0-0-0	0-6-2	DNP-Inj
NCA&T	12/21/24	95-67	W	0-0-0	DNP-Inj	12-3-11	14-4-0	11-9-3	DNP	DNP	17-11-2	11-4-2	2-0-0	10-4-3	10-5-3	0-0-1	8-3-1	DNP-Inj
OAK	12/30/24	92-62	W	DNP	DNP-Inj	24-2-6	20-6-6	9-8-1	DNP	DNP	6-2-0	17-3-2	DNP	8-5-2	8-4-4	DNP	0-2-0	DNP-Inj
at UT	01/04/25	52-76	L	DNP	0-2-0	12-3-3	6-5-3	2-2-0	DNP	DNP	4-5-0	6-0-0	DNP	17-2-3	2-2-0	DNP	3-3-0	DNP-Inj
OM	01/08/25	66-73	L	DNP	15-3-1	14-6-5	17-9-2	3-7-2	DNP	DNP	2-5-0	4-1-1	DNP	11-2-0	0-0-1	DNP	0-1-0	DNP-Inj
UF	01/11/25	63-71	L	DNP	0-3-0	15-3-4	17-3-0	7-6-0	DNP	DNP	11-9-2	4-4-1	DNP	9-4-3	0-1-0	DNP	0-3-0	DNO-Inj

# **ARKANSAS RAZORBACKS**

# **2024-25 STARTING LINEUPS**

Date	Opponent						1st SUB(S)	Outcome
Nov. 6	Lipscomb	Fland	Wagner	Davis	Thiero	lvisic	Brazile/Aidoo	W, 76-60
Nov. 9	vs Baylor	Fland	Wagner	Davis	Thiero	lvisic	Knox	L, 67-72
Nov. 13	Troy	Fland	Wagner	Davis	Thiero	Brazile	Knox	W, 65-49
Nov. 18	Pacific	Fland	Wagner	Davis	Thiero	lvisic	Richmond/Knox	W, 91-72
Nov. 22	Little Rock	Fland	Wagner	Davis	Thiero	lvisic	Knox	W, 79-67
Nov. 25	UMES	Fland	Wagner	Davis	Thiero	lvisic	Brazile/Richmond	W, 109-35
Nov. 28	vs Illinois	Fland	Wagner	Davis	Thiero	lvisic	Richmond	L, 77-90
Dec. 3	at Miami	Fland	Wagner	Davis	Thiero	Brazile	Aidoo	W, 76-73
Dec. 7	UTSA	Fland	Wagner	Davis	Thiero	Aidoo	Knox/Brazile	W, 75-60
Dec. 10	vs Michigan	Fland	Wagner	Davis	Thiero	Aidoo	Brazile	W, 89-87
Dec. 14	vs UCA	Fland	Wagner	Davis	Brazile	Aidoo	Knox/Ivisic	W, 82-57
Dec. 21	NC A&T	Fland	Wagner	Knox	Thiero	Aidoo	Brazile/Ivisic	W, 95-67
Dec. 30	Oakland	Fland	Wagner	Knox	Thiero	Aidoo	Brazile	W, 92-62
Jan. 4	at Tennessee	Fland	Wagner	Knox	Thiero	Aidoo	Davis/Richmond	L, 52-76
Jan. 8	Ole Miss	Fland	Wagner	Knox	Thiero	Aidoo	Brazile/Davis	L, 66-73

RECORD B	Y LINEUP:					RECORD BY	STAF	RTER
Fland	Wagner	Davis	Thiero	lvisic	4-2	Fland	15	11-4
Fland	Wagner	Davis	Thiero	Brazile	2-0	Wagner	15	11-4
Fland	Wagner	Davis	Thiero	Aidoo	2-0	Thiero	14	10-4
Fland	Wagner	Davis	Brazile	Aidoo	1-0	Davis	12	10-2
Fland	Wagner	Knox	Thiero	Aidoo	2-2	Aidoo	7	5-2
						lvisic	6	4-2
						Knox	4	2-2
						Brazile	3	3-0
						RECORD BY		
						(includ	ing tie	
						Brazile	7	6-1
						Knox	6	5-1
						Richmond	4	2-2
						Aidoo	2	2-0
						lvisic	2	2-0
						Davis	2	0-2

# **ARKANSAS RAZORBACKS**

# **2024-25 SPECIALTY STATS (ARKANSAS/OPPONENT)**

	Pts Off	Pts In	2nd	Fast		Lead			Best Ark		Best Opp	Ark	Орр	
Opponent	TO	Paint	Chance	Break	Bench	Chng	Ties	Ark Largest Lead	Run	Opp Largest Lead	Run	Led	Led	Gm Tied
LIPSCOMB	25 / 13	<b>54</b> / 22	6 / 18	23 / 5	17 / 11	2	5	17 2:04 2nd	11-0	5 10:01 1st	11-0	30:50	5:25	3:45
vs Baylor	10 / 10	28 / 38	10 / 11	15 / 13	8 / 13	0	3		9-0	11 11:18 2nd	6-0		38:07	1:41
TROY	24 / 15	22 / 34	4 / 12	15/8	23 / 11	3	7	17 4:05 2nd	8-0	6 13:58 1st	5-0	16:59	16:47	6:40
PACIFIC	22 / 9	40 / 20	2/6	20 / 10	11 / 0	0	0	22 0:34 2nd	10-0		11-0	39:02		0:58
LITTLE ROCK	28 / 17	32 / 24	12 / 11	22 / 9	12 / 11	0	0	22 3:46 2nd	9-0		10-0	37:10		1:07
UMES	<b>31</b> /0	46 / 20	15 / 8	18 / 5	39 / 18	0	0	74 6:32 2nd	29-0		4-0	39:44	-	0:16
vs Illinois	11/9	42 / 28	<b>18</b> /9	16/9	19 / 19	0	0		6-0	17 1:01 1st	11-0		39:18	0:42
at Miami	11/17	36 / 30	11 / 8	9 / 11	19 / <b>29</b>	1	2	3 1:47 2nd	8-0	11 7:33 1st	8-0	1:47	36:15	1:58
UTSA	18 / 12	40 / 22	13 / 0	12 / 13	15 / 11	4	6	16 4:59 2nd	11-0	8 0:25 1st	8-0	24:54	6:15	8:57
vs Michigan	21 / 17	42 / <b>46</b>	12/9	10 / 4	23 / 24	4	2	18 10:15 2nd	12-0	15 8:58 1st	12-0	21:22	15:18	3:20
vs UCA	11/9	44 / 18	11 / 8	21 / 0	18 / 8	0	0	31 10:34 2nd	9-0		5-0	39:38		0:22
NC A&T	12/6	52 / 40	14 / 12	11 / <b>18</b>	<b>31</b> / 19	0	0	37 9:14 2nd	9-0		8-0	39:48	-	0:12
OAKLAND	21 / 11	38 / 42	8/2	<b>28</b> / 10	17 / 6	7	7	30 0:26 2nd	11-0	2 19:08 1st	6-0	32:31	1:35	5:44
at Tennessee	6 / 13	22 / 26	10 / 16	8/3	7/9	4	3	3 16:13 1st	5-0	27 0:57 2nd	12-0	3:09	34:00	2:51
OLE MISS	6/4	28 / 26	15 / 7	4/8	18 / 12	1	3	9 16:19 1st	7-0	11 4:54 2nd	7-0	18:05	19:09	2:45
FLORIDA	12 / 8	22 / 32	6/ <b>19</b>	10 / 12	7 / 19	1	2	9 16:19 1st	7-0	11 9:21 2nd	11-0	8:03	30:00	1:57

**BOLD** INDICATES SEASON HIGHS

BLACK BOX INDICATES LARGEST UA LEAD IN A LOSS RED BOX INDICATES
LARGEST UA DEFICIT
IN A WIN

# LAST TIME AN ARKANSAS PLAYER...

Scored 30 Points: 34 Khalif Battle at Kentucky (03/02/24) Scored 40 Points: 42 Khalif Battle vs Missouri (02/24/24) Scored 50 Points: 51 Rotnei Clarke vs. Alcorn State (11/13/09) RECORD: 51 Rotnei Clarke vs. Alcorn State (11/13/09)

# FIELD GOALS MADE

Made 15 Field Goals: 15 (15-21) Rotnei Clarke vs. Alcorn State (11/13/09) Made 20 Field Goals: 20 (2-30) Dean Tolson vs. Texas A&M (03/02/74) RECORD: 20 (20-30) Dean Tolson vs. Texas A&M (03/02/74)

# FIELD GOALS ATTEMPTED •

Attempted 20 Field Goals: 20 (10-20) Tramon Mark at Kentucky (03/02/24) Attempted 25 Field Goals: 26 (11-26) JD Notae vs Mercer (11/09/21)

# RECORD: 30 (20-30) Dean Tolson vs. Texas A&M (03/02/74)

 FIELD GOAL PERCENTAGE Shot 100% FG (Min. 8 att): 100% Moses Kingsley (8-8) at Missouri (01/12/16) RECORD (min 10 att): 100% Daryll Saulsberry (10-10) (01/14/75)

# 3-POINTERS MADE

Made 7 3-pointers: 8 (8-11) Mason Jones at Texas A&M (03/07/20) Made 10 3-pointers: 10 (10-13) by Isaiah Joe vs. FIU (12/01/18) Made 11-Plus 3-pointers: 13 (13-17) by Rotnei Clarke vs. Alcorn State (11/13/09) RECORD: 13 (13-17) by Rotnei Clarke vs. Alcorn State (11/13/09) (SEC record)

# 3-POINTERS ATTEMPTED •

Attempted 15 3-Pointers: 15 (6-15) Isaiah Joe at Texas A&M (03/07/20) Attempted 20 3-Pointers: 24 (10-24) Pat Bradley vs. North Texas (12/30/98) RECORD: 24 (10-24) Pat Bradley vs. North Texas (12/30/98) (SEC record)

# • FREE THROWS MADE •

Made 10 Free Throws: 12 (12-21) Adou Thiero vs Illinois (11/28/24) Made 15 Free Throws: 17 (17-18) Khalif Battle (03/02/24) Made 20 Plus Free Throws: 22 (22-24) Martin Terry vs. Texas A&M (01/22/72) RECORD: 22 (22-24) by Martin Terry vs. Texas A&M (01/22/72)

# FREE THROWS ATTEMPTED •

Attempted 15 Free Throws: 18 (17-18) Khalif Battle at Kentucky (03/02/24) Attempted 20 Free Throws: 21 (12-21) Adou Thiero vs Illinois (11/28/24) Attempted 24 Plus Free Throws: 24 (22-24) Martin Terry vs. Texas A&M (01/22/72) RECORD: 24 (22-24) Martin Terry vs. Texas A&M (01/22/72)

# FREE THROW PERCENTAGE

Shot 94% FT (min 15 att): 94.4% (17-18) Khalif Battle at Kentucky (03/02/24) Shot 100% FT (min 10 att): 100% (11-11) Khalif Battle at Alabama (03/09/24) RECORD (min. 11 att): 9x - Best: Tommy Boyer (18-18) in 1963

# REBOUNDS •

Grabbed 15-19 Rebounds: 17 Trevon Brazile vs Stanford (11/22/23) Grabbed 20-Plus Rebounds: 23 Nick Davis vs. Jackson State (11/21/97) RECORD: 23 by Nick Davis vs. Jackson State (11/21/97)

Grabbed 10 Offensive Rebounds: 111 Justin Smith vs Oral Roberts (03/27/21)
 Grabbed 10 Defensive Rebounds: 14 Khi Mltchell & Devo Davis vs UNCG (12/06/22)

# ASSISTS •

Had 10 Assists: 11 by Boogie Fland vs NC A&T (12/21/24)
Had 15 Assists: 15 by Dontell Jefferson vs. Portland State (11/18/05)
RECORD: 15 by Dontell Jefferson vs. Portland State (11/18/05)

Had 5 Steals: 5 Boogie Fland vs UCA (12/14/24) Had 6-7 Steals: 6 Adou Thiero vs Little Rock (11/22/24) Had 8-9 Steals: 8 JD Notae vs New Mexico State (03/19/22) RECORD: 9 by Robert Shepard at Arizona (12/06/92)

# BLOCKED SHOTS

Had 5 Blocks: 5 Trevon Brazile vs UCA (12/14/24 Had 6-9 Blocks: 7 Makhel Mitchell vs Texas A&M (01/31/23) Had 10 Blocks: 10 Steven Hill vs. Texas State (12/06/05)

RECORD: 10 Steven Hill vs. Texas St. (12/06/05) & Oliver Miller vs. Texas (02/04/90)

# TURNOVERS •

Committed 5-9 Turnovers: 7 Zvonimir Ivisic vs Pacific (11/18/24) Committed 10 Plus Turnovers: 10 Courtney Fortson at South Carolina (02/21/09)

# MINUTES PLAYED •

40 Minutes (Regulation): 40:00 Khalif Battle vs South Carolina (03/14/24) 40+ Min w/OT: 42:17 Trevon Brazile & 40:24 Khalif Battle vs Vandy (03/13/24) 45+ Minutes: 2 vs Stanford (11/22/23) - Brazile (45:52) - Davis (45:14)

# MISCELLANEOUS

# 2 Players Scored 20+ Pts In Same Game:

Boogie Fland (24) and Adou Thiero (20) vs Oakland (12/30/24)

3 Players Scored 20+ Pts in Same Game: at Alabama (02/25/23)
Nick Smith Jr. (24), Davonte Davis (21) and Ricky Council IV (20)

2 Players Scored 20+ Pts In Back-To-Back Gms: Nick Smith Jr. (26/24) & Ricky Council IV (22/20) vs Georgia (02/21/23) and at Alabama (02/25/23)

2 Players Scored 20+ Pts In 3 Straight: Mason Jones (41/20/21) & Isaiah Joe (20/21/24) vs Tulsa (12/14/19), Valpo (12/21/19) and Indiana (12/29/19) 8 Players Scored in Double Digits: Mississippi Valley State (11/25/20)

Connor Vanover (25), Desi Sills (19), Moses Moody (16), Vance Jackson (15) Khalen Robinson (15), Justin Smith (13), JD Notae (13), Jalen Tate 12)

Scored 20-Plus in 5+ Consecutive Gms: (7) Khalif Battle 42, 36, 34, 29, 22, 24, 20 (02/24 to 03/14/24) Scored 20 or More Points in 10-Plus Consecutive Games: (11) Todd Day 20, 23, 26, 26, 22, 31, 23, 21, 27, 21, 20 (12/01/90 to 01/12/91)

Scored 30-plus Points in 3 Straight Games: Khalif Battle and Mason Jones (only Razorbacks)
LAST - Battle; 42 vs. Mizzou (02/24/24), 36 vs Vandy (02/27/24), 34 at UK (03/02/24)
Most Pts Consecutive Gms: 82 Martin Terry 35 at TCU (02/20/73) & 47 vs. SMU (02/24/73)
Most Pts 3-Straight: 112 Khalif Battle 2024 43 vs MIZ (2/24), 36 vs VU (2/27) & 34 at UK (3/2) Most Pts 4-Straight: 141 Khalif Battle 2024 - 43 vs MIZ (2/24), 36 vs VU (2/27), 34 at UK (3/2), 29 vs LSÚ (3/6)

Consecutive Free Throws Made: 48 Ricky Medlock (20 gms; 12/21/74 to 03/04/75) Double-Double: Pts/Rebs: Jonas Aidoo (17 & 11) vs NC A&T (12/21/24)
Double-Double: Pts/Assists: Boogie Fland (12 & 11) vs NC A&T (12/21/24)

Two Players with Double-Double in Same Game: vs NC A&T (12/21/24)

Jonas Aidoo (17 pts & 11 rebs) and Boogie Fland (12 pts & 11 rebs)

5 Straight Double-Doubles: (7) Jaylin Williams 13 & 11 vs AUB); 22 & 10 at BAMA; 13 & 11 at MIZ; 13 & 16 vs TENN; 15 & 10 at FLA; 16 & 12 vs UK; 19 & 10 vs LSU 3+ Straight Double-Doubles in SEC: (5) Jaylin Williams (AUB/@Bama/@MIZ/TEN/@FLA/UK/LSU) Most Consecutive Double-Doubles: 9 Dean Tolson (1973-74) and 6 by Derek Hood (1998-99) Three Players with Double-Double in Same Game: vs Alabama (01/16/10) – Marshawn Powell

18 pts, 10 rebs), Mike Washington (17 pts, 13 rebs) and Courtney Fortson (12 pts, 10 assists)

5-Plus Assists in 5-Plus Consecutive Games: (6) Boogie Fland 6, 7, 7, 9, 11, 6 (12/03/24 thru 12/30/24)

Had 10 or More Assists in Back-to-Back Games: Jalen Harris 10 vs. FIU (12/01/18) and 12 at Colorado State (12/05/18)

Three-Plus Players with 5-Plus Assists in a Game: at Miami (12/03/24) Boogie Fland (6), Adou Thiero (5) and D.J. Wagner (5)

Had 5 or More Steals in Back-to-Back Games: Ronnie Brewer

5 vs. Western Illinois (01/01/06) and 5 vs. Mississippi State (01/07/06)

# LAST TIME AN OPPONENT PLAYER...

SCORING •

Scored 30 Points: 33 Shawn East II vs Missouri (02/24/24) Scored 40 Points: 41 Wade Taylor IV vs Texas A&M (01/16/24)

Scored 50 Points: 56 Oscar Robertson vs. Cincinnati (03/15/58) (most on record)

# FIELD GOALS MADE

Made 15 Field Goals: 17 (17-24) Jodie Meeks vs. Kentucky (02/14/09) Made 20 Field Goals: 21 Oscar Robertson vs. Cincinnati (03/15/58) **(most on record)** 

# FIELD GOALS ATTEMPTED •

Att 30 Field Goals: 32 (13-32) Wade Taylor IV vs Texas A&M (01/16/24) (record) Attempted 35 Field Goals: 36 Oscar Robertson vs. Cincinnati (03/15/58) (most on record)

# FIELD GOAL PERCENTAGE

Shot 100% FG (Min. 7 att): Adam Wing (8-8) vs. Evansville (12/08/15)

# • 3-POINTERS MADE •

Made 7 3-pointers: 7 (7-15) Tyler Hall vs. Montana State (11/21/18) Made 10 3-pointers: 10 (10-19) Lance Weems at Auburn (01/06/96)

# 3-POINTERS ATTEMPTED •

Attempted 15 3-pointers: 15 (7-15) Tyler Hall vs. Montana State (11/21/18) Attempted 20 3-pointers: 22 (5-22) Jeff Fryer vs. Loyola Marymount (03/16/89)

# FREE THROWS MADE

Made 10 Free Throws: 11 (11-12) Justin Hill vs Georgia (02/10/24) Made 15 Free Throws: 15 (15-16) Shawn ast II (02/24/24)

# FREE THROWS ATTEMPTED •

Attempted 15 Free Throws: 15 (9-15) Trazarien White UNCW (12/30/23) Attempted 20 Free Throws: 24 (18-24) Frank Williams vs. Illinois (12/08/01)

# FREE THROW PERCENTAGE

Shot 100% FT (min 10 att): 10-10 Tamar Bates at Missouri (01/31/24)

# REBOUNDS •

Grabbed 15-19 Rebounds: 18 Igo Milicic Jr. at Tennessee (01/04/25)

Grabbed 20 Rebounds: 20 Antonio McDyess vs. Alabama (03/11/95)

Grabbed 10 Offensive Rebounds: 11 Tyler Davis at Texas A&M (01/30/18)

Grabbed 10 Defensive Rebounds: 12 Igo Milicic Jr. at Tennessee (01/04/25)

# ASSISTS •

Had 10 Assists: 11 Tremont Waters vs. LSU (01/12/19)

Had 13 Assists: 13 Chuck Evans at Mississippi State (01/27/93) (most on record)

# STEALS •

Had 5 Steals: 6 Alpha Diallo at Providence (03/19/19) Had 8 Steals: 8 Terry Conerway vs. Texas State (12/21/02)

# BLOCKED SHOTS

Had 6-9 Blocks: 6 Johni Broome at Auburn (01/07/23) Had 10 Plus Blocks: 10 P.J. Roberson vs. Grambling State (11/26/11)

# TURNOVERS •

Committed 7-9 Turnovers: 7 Lamar Washington vs Pacific (11/18/24) Committed 10 Plus Turnovers: 12 Devin Gibson vs. UTSA (12/12/07)

# AST TIME ARKANSAS HIGHS...

# SCORING •

Scored 100-119 Points: 109 vs UMES (11/26/24)

Scored 120-Plus Points: 142 vs. Mississippi Valley State (11/25/20) Scored 50 Points in 1st Half: 54 vs NC A&T (12/21/24)

Scored 50 Points in 2nd Half: 50 vs Oakland (12/30/24)
Scored 60 or More Points in a Half: 60 (1st) vs UMES (11/26/24)
Scored 70 or More Points in a Half: 71 (1st) vs. Alcorn (11/13/09)

Scored 80 or More Points in a Half: 81 (2nd) vs. Miss Valley State (11/2520) Most Points in a Half: 88 (2nd) vs. U.S. International (12/09/89)

# FIELD GOALS MADE

Made 40 Field Goals: 40 (40-72) vs UMES (11/26/24) Made 50 Field Goals: 57 (57-99) vs. Troy (12/10/96) RECORD: 68 (68-101) vs. U.S. International (12/09/89)

# FIELD GOALS ATTEMPTED •

Attempted 80 Field Goals: 86 (48-86) vs Miss Valley State (11/25/20) Attempted 90 Field Goals: 99 (57-99) vs. Troy (12/10/96)

Attempted 100 Field Goals: 101 (68-101) vs. US International (12/09/89) RECORD: 101 (68-101) vs. U.S. International (12/09/89)

# FIELD GOAL PERCENTAGE

**Shot 60% FG: .603 (35-58) vs Oakland (12/30/24)** Shot 70% or Better FG: .727 (32-44) vs. Alabama State (12/21/83)

RECORD: .794 (27-34) vs. Texas Tech (1979)

# • 3-POINTERS MADE •

Made 15 3-pointers: 15 (15-34) vs UMES (11/26/24) Made 20 3-pointers: 20 (20-40) vs Miss Valley State (11/25/20)

RECORD: 21 (21-37) vs. Troy (12/10/96)

# 3-POINTERS ATTEMPTED •

Attempted 30 3-pointers: 34 (15-34) vs UMES (11/26/2

Attempted 40 3-pointers: 40 (20-40) vs Miss Valley State (11/25/20)

RECORD: 54 (19-54) vs. North Texas (12/30/98)

# • 3-POINT PERCENTAGE •

Shot 50% 3PT FG (min. 15 att): .550 (11-22) vs Georgia (02/21/23) Shot 60% or Better 3PT FG (min. 15 att): .611 (11-18) at Vanderbilt (03/06/19)

RECORD (min. 15 att): .667 (16-24) vs. Mississippi State (01/09/16)

# • FREE THROWS MADE •

Made 30 Free Throws: 31 (31-40) vs Texas A&M (01/16/24) Made 40 Free Throws: 41 (41-49) at Kentucky (01/25/92)

RECORD: 48 (48-53) vs. Ole Miss (01/17/04)

# FREE THROW ATTEMPTS

Attempted 40 Free Throws: 40 (31-40) vs Texas A&M (01/16/24) Attempted 50 Free Throws: 54 (36-54) vs LSU (03/04/20)

Attempted 60 Free Throws: 65 vs. TCU (1955)

RECORD: 65 vs. TCU (1955)

# • FREE THROW PERCENTAGE •

Shot 85% FT (min. 20 att): .889 (24-27) at Alabama (03/09/24)

Shot 90% or Better FT (min. 20 att): .964 (27-28) at Kentucky (03/02/24)

RECORD (min 10 att): 100 3x - Best 16-16 at Kentucky (02/27/14)

# REBOUNDS •

Grabbed 45 Rebounds: 47 vs NC A&T (12/21/24)

Grabbed 50 Rebounds: 52 vs Stanford (11/22/23)

Grabbed 55-Plus Rebounds: 58 vs Oral Roberts (12/20/20)

RECORD: 77 vs. Jackson State (01/22/02)

# ASSISTS •

Had 25 Assists: 26 vs NC A&T (12/21/2

Had 30 Assists: 32 vs. Jackson State (11/22/96) Had 40 Assists: 40 vs. Troy (12/10/96)

RECORD: 47 vs. U.S. International (12/09/89)

# STEALS •

Had 15 Steals: 15 vs Little Rocl (11/22/24)

Had 20 Steals: 24 vs. Maryland-Eastern Shore (01/02/01)

Had 25 Steals: 26 vs. Louisiana-Monroe (11/25/00)

RECORD: 26 vs. Louisiana-Monroe (11/25/00)

# BLOCKED SHOTS

Had 10 Blocks: 10 at Tennessee (01/04/25 Had 13 Blocks: 13 vs Texas A&M (01/31/23)

Had 15 Blocks: 15 vs Gardner-Webb (11/10/23)

RECORD: 18 vs. Missouri (12/05/95)

# MOST TURNOVERS

Had 25 Turnovers: 25 at South Carolina (02/21/09) Had 30 Turnovers: 32 vs. Providence (11/16/07)

RECORD: 32 vs. Providence (11/16/07)

# FOULS

Committed 25 Fouls: 27 at Texas A&M (02/20/24) Committed 30 Fouls: 33 at Missouri (01/18/23)

RECORD: 38 vs. Missouri (12/04/61)

# AST TIME ARKANSAS LOWS...

# SCORING •

Held to 40-45 Points: 43 at Florida (01/22/11) Held to 46-49 Points: 46 at Mississippi State (02/09/16)

Held to 50-55 Points: 52 at Tennessee (01/04/25) Held to 56-59 Points: 57 vs Kentucky (01/27/24)

Held to 19 Points or Less in a Half: 19 (1st half) at LSU (12/28/22)

# FIELD GOALS

Held to Below 20 Field Goals Made: 17 (17-51) at Ole Miss (01/24/24)

# FIELD GOAL PERCENTAGE

Held to 20-29% FG: .275 (14-51) vs New Mexico State (03/19/22)

Held to 30-35% FG: .300 (18-60) vs Florida (01/11/25)

# 3-POINTERS

Did not Make a 3-pointer: 0 (0-1) vs South Carolina (01/18/22) Held to 1-2 3-PT FG Made: 2 (2-16) at Auburn (01/07/23)

Attempted Single-Digit 3-pointers: 6 (4-6) at Missouri (01/31/24)

# 3-POINT PERCENTAGE •

Shot 10% or Worse 3PT FG: 0.0 (0-11) vs South Carolina (01/18/22) Shot 11-19% 3PT FG: .188 (3-16) vs Florida (01/11/25)

# FREE THROWS

Made 5 or Less Free Throws: 5 (5-9) vs Miami (12/03/24) Attempted Single Digit Free Throws: 9 (5-9) vs Miami (12/03/24)

# FREE THROW PERCENTAGE

Shot 40-49% FT: .462 (6-13) at Tennessee (01/04/25) Shot Below 40% FT: .267 (4-15) at Texas A&M (01/09/13)

# REBOUNDING

Had 19 or Fewer Rebounds: 19 at Missouri (03/05/13)

Had 20-25 Rebounds: 25 vs Oklahoma (12/10/22)

# ASSISTS •

Held to 6 Assists or less: 6 vs Stanford (11/22/23)

# STEALS •

Had O Steals: vs Texas Tech (03/21/21) (only time on record)

Had 1 Steal: 1 vs Texas A&M (01/16/24)

Had 2-3 Steals: 3 at Vanderbilt (01/14/23)

# BLOCKED SHOTS •

Had No Blocked Shots: 0 vs Missouri (1/23/19)

# FEWEST TURNOVERS

Had 1-4 Turnovers: 4 vs UMES (11/26/24)

Had 5 Turnovers: 5 vs South Carolina 013/20/24)

# FOULS

Had Single Digit Fouls: 7 vs UTSA (12/07/24)

# ARKANSAS IN OVERTIME...

Overall Record	71-60	Cal Era: 0-0
<ul> <li>Single OT</li> </ul>	62-57	Cal Era:
<ul> <li>Double OT</li> </ul>	9-2	Cal Era:
<ul> <li>Triple OT</li> </ul>	0-1	Cal Era:

# LAST TIME:

Played in a Single OT game: 03/13/24 vs Vanderbilt W, 80-85 (OT)

Cal Era

Played in a 20T game: 11/22/23 vs Stanford W, 77-74 (2 OT)

• Cal Era Played in a 30T game: 02/09/80 vs Houston L, 90-84 (3 OT)

Cal Era

# LAST TIME AN OPPONENT HIGHS...

SCORING •

Scored 100 Points: 106 at Tennessee (01/15/19) Scored 111 Points: 111 at Kentucky (03/02/24)

Scored 50 Points in 1st Half: 53 at Kentucky (03/02/24)

Scored 50 Points in 2nd Half: 58 at Kentucky (03/02/24) Scored 60 or More Points in a Half: 63 (2nd half) at Vanderbilt (01/14/23)

# FIELD GOALS MADE

Made 40 Field Goals: 40 (40-68) by Texas (01/05/10) Made 45 Field Goals: 45 (45-80) vs. Pittsburgh (12/29/86)

# FIELD GOALS ATTEMPTED •

Attempted 70 Field Goals: 75 (25-75) vs NC A&T (12/21/24) Attempted 80 Field Goals: 80 (30-80) by Auburn (02/08/22)

# FIELD GOAL PERCENTAGE

Shot 60% FG: .611 (15-23) vs. Auburn (02/17/16) Shot 65% FG: .677 (4-65) vs. North Carolina (03/23/08) Shot 69% FG: .698 (37-53) at Auburn (01/14/95)

# 3-POINTERS MADE

Made 15 3-pointers: 15 (15-31) vs Illinois (11/28/24) Made 17 3-pointers: 17 (17-37) vs UNI (11/17/21) - TIES RECORD BY OPP (3x)

# 3-POINTERS ATTEMPTED •

Attempted 30 3-pointers: 31 (15-31) vs Illinois (11/28/24) Attempted 35 3-pointers: 37 (17-7) vs UNI (11/17/21)

# 3-POINT PERCENTAGE

Shot 50% 3PT FG (min 15 att): .522 (12-23) at LSU (02/03/24) Shot 60% or Better 3PT FG (min 15 att): .667 (12-18) at Tennessee (03/05/22)

# FREE THROWS

Made 30 Free Throws: 34 (34-42) at Kentucky (03/02/24) Made 40 Free Throws: 40 (40-50) vs. UMass (11/25/94)

# FREE THROW ATTEMPTS

Attempted 35 Free Throws: 39 (25-39) at Texas A&M (02/20/24) Attempted 40 Free Throws: 42 (34-42) at Kentucky (03/02/24) Attempted 50 Free Throws: 50 (39-50) vs. South Carolina (03/11/04)

# FREE THROW PERCENTAGE

Shot 85% FT (min. 10 att): .875 (21-24) vs Tennessee (02/14/24) Shot 90% or Better FT (min. 10 att): 909 (20-22) at Missouri (01/31/24) Shot 100% (min. 10 att): 1.000 (14-14) vs Florida (02/16/21)

# REBOUNDING

Grabbed 45 Rebounds: 49 vs Florida (01/11/25) Grabbed 50 Rebounds: 51 at Tennessee (01/04/25) Grabbed 55-Plus Rebounds: 60 vs Auburn (02/08/22)

Grabbed 20 Offensive Rebounds: 24 at Tennessee (01/04/25)

# ASSISTS •

Had 25 Assists: 25 vs. Louisville (11/17/09) Had 30 Assists: 30 at UAB (01/27/90)

# • STEALS •

Had 15 Steals: 15 at LSU (02/24/10) Had 18 Steals: 18 vs. Alcorn State (12/02/95)

# BLOCKED SHOTS

Had 10 Blocks: 10 at Tennessee (01/22/14) Had 13 Blocks: 13 at Mississippi State (01/14/10)

# MOST TURNOVERS

Had 20 Turnovers: 24 vs Troy (11/13/24) Had 25 Turnovers: 27 vs Bradley (12/17/22) Had 30 Turnovers: 30 vs. Fordham (11/11/22)

MOST ON RECORD: 42 vs. Grambling (12/31/00) and Bethune-Cookman (12/02/97)

Committed 30-plus Fouls: 32 vs Alabama (02/24/21)

**RECORD: 36 vs. Centenary (12/04/82)** 

# LAST TIME AN OPPONENT LOWS

# • SCORING •

Held to 30-39 Points: 35 vs UMES (11/26/24) Held to 40-45 Points: 40 vs LSU (01/24/23) Held to 46-49 Points: 49 vs Troy (11/13/24) Held to 50-55 Points: 50 vs Lipscomb (12/05/20) Held to 56-59 Points: 57 vs UCA (12/14/24)

Held Below 20 Points in 1st Half: 15 vs UMES (11/26/24) Held Below 20 Points in 2nd Half: 18 vs Savannah State (12/12/13) No Opponent Player Scored in Double-Digits: vs UMES (11/26/24)

# FIELD GOAL PERCENTAGE

Held to 21% or Worse FG: .209 (13-62) vs. Jackson State (11/22/02) Held to 20-29% FG: .230 (14-61) vs UMES (11/26/24) Held to 30-35% FG: .333 (18-54) vs UCA (12/14/24)

# 3-POINTERS •

Did not Make a 3-pointer: 0 (0-10) by Mississippi State (02/07/15) Held to 1 3-PT FG Made: 1 (1-10) vs Texas A&M (03/10/23) Held to 2 3-PT FG Made: 2 (2-17) vs Oakland (12/30/24)

# 3-POINT PERCENTAGE

Shot 10% or Worse 3PT FG: .100 (1-10) vs Texas A&M (03/10/22 Shot 11-16% 3PT FG: .118 (2-17) vs Oakland (12/30/24) Shot 17-19% 3PT FG: .182 (4-22) vs NCA &T (12/21/24)

# FREE THROWS

Made Fewer than 5 Free Throws: 3 (3-8) vs UMES (11/25/24) Made 5-9 Free Throws: 5 (5-5) vs UTSA (12/07/24)

# FREE THROW ATTEMPTS

Attempted Single Digit Free Throws: 5 (5-5) vs UTSA (12/07/24)

# FREE THROW PERCENTAGE

Shot Below 40% FT: 38.1 (8-21) vs. Texas State (12/22/18) Shot 40-49% FT: 46.2 (5-13) vs Ole Miss (01/21/23)

# REBOUNDING

Had 19 or Fewer Rebounds: 19 vs Auburn (03/09/23) Had 20-25 Rebounds: 22 vs UTSA (12/07/23)

# ASSISTS •

Held 5 Assists or Fewer: 3 vs UMES (11/26/24

# STEALS •

Had No Steals: 0 vs Vanderbilt (01/15/20) Had 1 Steal: 1 vs South Carolina (01/20/24) Had 2 Steals: 2 vs UNCW (12/30/23)

# BLOCKED SHOTS

Had No Blocked Shots: 0 vs Pacific (11/18/24)

# FEWEST TURNOVERS

Had 0-2 Turnovers: 2 vs Texas A&M (01/16/24) Had 3-5 Turnovers: 5 vs Ole Miss (01/08/25)

Had Single Digit Fouls: 9 vs UMES (11/26/24) Committed 10-14 Fouls: 14 vs UNI (11/17/21)







28 32 39 37 76 Nov. 6, 2024 • Fayetteville, Ark. • Bud Walton Arena





16.7%

81.8%

2nd half: 3-8

2nd half:

#16/16 ARKANSAS #8/8 Lipscomb

33 34 42 30

Nov. 9, 2024 • Dallas, Texas • American Airlines Cent

Game: 5-20

14-17



Rebounds

# Lipscomb 60 • 1-1

			Total	3-Ptr											
##	Player		FG-FGA	FG-FGA	FT-FTA	Off	Def	Tot	PF	TP	Α	TO	Blk	Stl	Min
06	Charlie Williams	f	1-5	1-2	0-0	0	0	0	0	3	2	2	0	0	17
41	Jacob Ognacevic	f	5-12	1-5	5-6	0	6	6	3	16	1	4	0	0	35
02	Will Pruitt	g	4-12	3-6	1-1	1	7	8	2	12	0	2	1	0	32
10	Gyasi Powell	g	5-12	2-6	0-1	0	2	2	1	12	1	1	0	2	32
22	Joe Anderson	g	2-5	2-5	0-0	0	5	5	2	6	3	3	0	3	33
01	Rylan Houck		1-2	0-0	0-0	1	1	2	0	2	0	0	0	0	8
05	Miles White		0-1	0-1	0-0	0	0	0	0	0	0	1	0	0	13
11	Logan Suber		2-3	0-0	1-1	1	0	1	2	5	0	2	0	2	11
35	Grant Asman		2-6	0-2	0-0	1	1	2	2	4	1	3	0	1	19
	Team					1	2	3				1			
	Totals		22-58	9-27	7-9	5	24	29	12	60	8	19	1	8	200

FG % 1st Half: 10-27 37.0% 30.8% Deadball Rebounds 3FG % 1st Half: 4-13 FT % 1st Half: 4-5 2nd half: 5-14 3-4 35.7% 75.0% Game: 9-27 7-9 33.3% 77.8% 80.0% 2nd half: Game:

# Arkansas 76 • 1-0

			Total	3-Ptr		ке	boun	as							
##	Player		FG-FGA	FG-FGA	FT-FTA	Off	Def	Tot	PF	TP	Α	TO	Blk	Stl	Min
03	Adou Thiero	f	4-6	0-1	0-2	1	3	4	3	8	1	0	0	3	19
44	Zvonimir Ivisic	f	5-6	1-2	1-2	1	2	3	2	12	0	2	3	1	21
01	Johnell Davis	g	7-12	1-4	0-0	1	5	6	0	15	1	2	1	1	36
02	Boogie Fland	g	7-18	1-8	2-2	0	3	3	0	17	3	1	0	1	36
21	D.J. Wagner	g	3-7	0-1	1-1	0	2	2	2	7	2	3	0	1	32
04	Trevon Brazile		3-5	0-0	0-0	1	7	8	2	6	1	1	0	2	23
09	Jonas Aidoo		1-2	0-0	0-0	1	2	3	0	2	0	2	0	0	7
11	Karter Knox		2-4	1-3	0-0	1	1	2	1	5	0	0	0	1	11
24	Billy Richmond III		2-3	0-0	0-0	0	2	2	1	4	2	1	1	1	15
	Team					0	2	2							
	Totals		34-63	4-19	4-7	6	29	35	11	76	10	12	5	11	200
	FG % 1st Half: 17-33 3FG % 1st Half: 2-11 FT % 1st Half: 3-3	18.2% 2	nd half: 2	2-8 25.	.0% Ga	me: me: me:	34-63 4-19 4-7	- 2	54.0% 21.1% 57.1%						Deadball Rebounds 2

Officials: Devyn Page, James Breeding, Joe Lindsay Attendance: 19200

Score by periods	1st	2nd	Total
Lipscomb	28	32	60
Arkansas	39	37	76

Last FG - LIPS 2nd-00:41, ARK 2nd-00:18. Largest lead - LIPS by 5 1st-10:01, ARK by 17 2nd-02:04. LIPS led for 05:25. ARK led for 30:50. Game was tied for 03:45.

Points LIPS	In Paint 22	Off T/O 13	2nd Chance 11	Fast Break 5	
ARK	54	25	6	23	

Score tied - 5 times. Lead changed - 2 times.







27 22 26 39







# Troy 49 • 2-1

**GAME 3** 

			Total	3-Ptr	1 1			Rebounds							
nn	Player		FG-FGA	FG-FGA	FT-FTA	Off	Def	Tot	PF	TP	Α	TO	Blk	Stl	Min
01	Thomas Dowd	f	1-4	1-4	0-0	2	5	7	0	3	1	1	0	2	27
04	Myles Rigsby	f	5-15	0-4	2-3	1	3	4	3	12	0	0	1	1	31
15	Jackson Fields	f	6-8	0-1	1-2	4	2	6	1	13	1	2	1	0	30
02	Marcus Rigsby Jr.	g	3-6	2-5	0-0	0	1	1	4	8	0	7	1	1	22
12	Tayton Conerway	g	1-11	0-3	0-0	1	1	2	5	2	6	4	1	3	28
00	Kerrington Kiel		0-0	0-0	0-0	0	2	2	0	0	0	1	0	0	8
03	Cooper Campbell		0-1	0-1	0-0	0	1	1	0	0	2	2	0	0	14
10	Jerrell Bellamy		4-7	0-0	1-2	1	1	2	2	9	0	0	1	0	10
11	Victor Valdes		0-1	0-1	0-0	0	3	3	1	0	2	6	0	1	17
33	Theo Seng		1-2	0-0	0-0	1	3	4	0	2	0	1	0	0	13
	Team					3	2	5							
	Totals		21-55	3-19	4-7	13	24	37	16	49	12	24	5	8	200
	FG % 1st Half: 11-27	40.7% 2	nd half: 10	)-28 35.	.7% Ga	me:	21-55	3	8.2%						Deadball
	3FG % 1st Half: 3-11					me:	3-19		5.8%					F	Rebounds
	FT % 1st Half: 2-3	66.7% 2	nd half:	2-4 50.	.0% Ga	me:	4-7	5	7.1%						3,3

# Arkansas 65 • 2-1

			TOLAI	3-PU		. ne	DOUIII	us .							
##	Player		FG-FGA	FG-FGA	FT-FTA	Off	Def	Tot	PF	TP	Α	TO	Blk	Stl	Min
03	Adou Thiero	f	8-15	1-4	2-4	2	5	7	2	19	1	3	1	1	33
04	Trevon Brazile	f	2-4	0-1	0-0	2	3	5	0	4	0	0	2	2	9
01	Johnell Davis	g	3-9	1-4	0-0	1	4	5	3	7	0	1	0	0	32
02	Boogie Fland	g	3-7	2-3	4-8	0	0	0	0	12	7	4	0	3	33
21	D.J. Wagner	g	0-4	0-2	0-0	0	2	2	0	0	5	1	1	4	37
09	Jonas Aidoo		0-0	0-0	0-0	0	0	0	0	0	0	0	0	0	4
11	Karter Knox		0-5	0-2	0-0	2	0	2	2	0	0	1	0	1	15
24	Billy Richmond III		2-4	0-0	0-0	1	2	3	0	4	1	1	2	2	15
44	Zvonimir Ivisic		6-8	6-7	1-2	0	2	2	4	19	0	3	5	3	22
	Team					1	3	4							
	Totals		24-56	10-23	7-14	9	21	30	11	65	14	14	11	16	200
	FG % 1st Half: 10-34 29.4% 3FG % 1st Half: 2-11 18.2%			-22 63. -12 66.			24-56 10-23		12.9%						Deadball Rebounds
	3FG /0 13t Fidil. 2*11 10.2/0	211	u IIaii. o	12 00.	770 Ga	me.	10-23		13.370						icoounas

33.3%

7-14

Officials: Shaun Seales Rob Rorke Owen Shortt Technical fouls: Troy-None. Arkansas-None Attendance: 19200

FT % 1st Half: 4-5

Score by periods	1st	2nd	Total
Troy	27	22	49
Δrkansas	26	39	65

80.0% 2nd half:

Last FG - TROY 2nd-02:16, AR 2nd-01:17. Largest lead - TROY by 6 1st-13:58, AR by 17 2nd-04:05. TROY led for 16:21. AR led for 16:59. Game was tied for 06:40.

Off T/O Points TROY AR Chance 10 15 26 11 23

Score tied - 7 times. Lead changed - 3 times.

#### Arkansas 67 ● 1-1

			Total	3-Ptr		Re	ooun	ds							
##	Player		FG-FGA	FG-FGA	FT-FTA	Off	Def	Tot	PF	TP	Α	TO	Blk	Stl	Min
03	Adou Thiero	f	10-15	2-4	2-4	2	4	6	4	24	2	2	2	1	31
44	Zvonimir Ivisic	f	0-3	0-0	2-2	3	2	5	0	2	0	1	1	1	17
01	Johnell Davis	g	2-9	0-5	4-4	2	1	3	3	8	1	1	0	0	22
02	Boogie Fland	g	5-13	3-5	4-4	1	4	5	2	17	7	0	0	1	39
21	D.J. Wagner	g	4-10	0-3	0-0	0	4	4	3	8	1	3	1	1	38
04	Trevon Brazile		2-3	0-1	0-1	1	2	3	3	4	1	1	1	1	22
09	Jonas Aidoo		0-1	0-0	0-0	0	1	1	0	0	0	1	0	0	9
11	Karter Knox		0-3	0-2	0-0	1	3	4	2	0	1	1	0	0	10
24	Billy Richmond III		1-1	0-0	2-2	0	2	2	2	4	0	1	1	0	12
	Team					2	2	4							
	Totals		24-58	5-20	14-17	12	25	37	19	67	13	11	6	5	200
	FG % 1st Half: 11-30 36.7%	2r	nd half: 13	3-28 46.	4% Ga	me:	24-58	4	11.4%						Deadbal

37.5%

83.3%

#### Baylor 72 • 1-1

3FG % 1st Half: 2-12

FT % 1st Half: 9-11

			Total	3-Ptr		Re	boun	ds							
##	Player		FG-FGA	FG-FGA	FT-FTA	Off	Def	Tot	PF	TP	Α	TO	Blk	Stl	Min
15	Norchad Omier	f	7-10	0-1	1-2	3	9	12	4	15	1	0	0	0	29
17	Josh Ojianwuna	f	2-2	0-0	0-0	0	3	3	2	4	0	2	0	1	20
02	Jayden Nunn	g	6-13	4-7	0-0	2	0	2	1	16	0	1	0	3	35
03	Jeremy Roach	g	5-10	1-4	2-4	0	1	1	2	13	2	2	0	0	30
07	V.J. Edgecombe	g	3-12	1-7	4-6	2	6	8	2	11	5	1	1	1	36
01	Robert Wright		3-4	0-0	4-5	0	1	1	3	10	2	2	0	0	17
05	Jason Asemota		0-1	0-0	0-0	0	0	0	0	0	0	0	0	0	2
32	Jalen Celestine		1-6	1-5	0-0	2	3	5	2	3	2	0	0	1	31
	Team					0	0	0							
	Totals		27-58	7-24	11-17	9	23	32	16	72	12	8	1	6	200
	FG % 1st Half: 16-32	50.0% 21	nd half: 11	1-26 42	3% Ga	me:	27-58	4	46.6%						Deadball
	3FG % 1st Half: 3-9						7-24		29.2%					F	Rebounds
	FT % 1st Half: 7-9	77.8% 21	nd half: 4	I-8 50.	.0% Ga	me:	11-17	6	54.7%						3

Officials: Doug Sirmons, Bryon Jarrett, Tony Padilla Technical fouls: Arkansas-Billy Richmond III. Baylor-Jeremy Roach. Attendance: 10207

Score by periods	1st	2nd	Total
Arkansas	33	34	67
Baylor	42	30	72

Last FG - ARK 2nd-00:24, BAYLOR 2nd-02:33. Largest lead - ARK None, BAYLOR by 11 1st-07:46. ARK led for 00:00. BAYLOR led for 38:08. Game was tied for 01:41.

Score tied - 3 times. Lead changed - 0 times. 72

91

37 35 Pacific #20/24 ARKANSAS 44 47

**GAME 4** Nov. 18, 2024 • Fayetteville, Ark. • Bud Walton Arena

2nd half: 11-11 100.0%



1,1

Rebounds

2.1

# Pacific 72 • 3-3

			Total	3-Ptr	r Rebounds										
##	Player		FG-FGA	FG-FGA	FT-FTA	Off	Def	Tot	PF	TP	Α	TO	Blk	Stl	Min
02	Elias Ralph	f	3-12	1-9	5-6	4	6	10	3	12	3	5	0	2	37
00	Jefferson Koulibaly	g	4-7	4-6	0-0	0	3	3	4	12	2	2	0	2	36
01	Lamar Washington	g	7-16	2-5	3-3	0	5	5	2	19	5	7	0	1	40
03	Petar Krivokapic	g	2-8	2-5	0-0	1	4	5	5	6	2	0	0	0	20
22	Elijah Fisher	g	8-10	3-4	4-4	0	0	0	3	23	2	1	0	2	40
07	Seth Jones		0-5	0-5	0-0	2	0	2	1	0	0	1	0	2	15
08	Kris Keinys		0-2	0-1	0-0	1	0	1	2	0	0	0	0	1	9
10	Jazz Gardner		0-0	0-0	0-0	0	0	0	0	0	0	0	0	0	3
	Team					0	2	2				1			
	Totals		24-60	12-35	12-13	8	20	28	20	72	14	17	0	10	200
	FG % 1st Half: 14-29	48.3% 2	nd half: 10	)-31 32.	3% Ga	me:	24-60	4	10.0%						Deadball
	3FG % 1st Half: 8-18	44.4% 2	nd half: 4	-17 23.	.5% Ga	me:	12-35	3	4.3%					F	Rebounds

# Arkansas 91 • 3-1

FT % 1st Half: 1-2

3FG % 1st Half: 6-12 FT % 1st Half: 2-2

50.0%

			Total	3-Ptr											
##	Player		FG-FGA	FG-FGA	FT-FTA	Off	Def	Tot	PF	TP	Α	TO	Blk	Stl	Min
03	Adou Thiero	f	8-10	1-2	6-7	1	5	6	3	23	2	1	0	4	29
44	Zvonimir Ivisic	f	5-9	2-5	3-4	0	5	5	2	15	3	7	3	0	27
01	Johnell Davis	g	3-5	2-3	0-0	0	6	6	3	8	1	3	0	0	33
02	Boogie Fland	g	6-10	2-4	6-6	1	2	3	3	20	3	2	0	4	31
21	D.J. Wagner	g	5-9	2-4	2-3	1	3	4	0	14	5	1	0	2	35
11	Karter Knox		0-2	0-2	2-2	0	3	3	3	2	2	0	0	0	22
24	Billy Richmond III		4-7	0-1	1-3	0	3	3	0	9	1	1	0	0	23
	Team					0	0	0							
	Totals		31-52	9-21	20-25	3	27	30	14	91	17	15	3	10	200
	FG % 1st Half: 18-29 62 1%	21	nd half· 13	1-23 56	5% Ga	me.	31-52		9 6%						Deadhall

33.3%

9-21

42.9%

Officials: Marques Pettigrew, Courtney Green, Jeb Hartness Technical fouls: Pacific-None. Arkansas-None. Attendance: 19200

50.0%

100.0%

2nd half:

2nd half: 18-23

Score by periods 1st 2nd Total Pacific 37 35 72 44 47 91

Off T/O 9 22

Last FG - UOP 2nd-00:17. AR 2nd-00:34 Largest lead - UOP None, AR by 22 2nd-00:34.
UOP led for 00:00. AR led for 39:02. Game was tied for 00:58. Score tied - 0 times Lead changed - 0 times.











79





Nov. 22, 2024 • Fayetteville, Ark. • Bud Walton Arena

Game: 25-53 Game: 7-24

Game: 22-27

29.2%

81.5%

## Little Rock 67 • 3-3

			Total	3-Ptr		Re	boun	ds							
##	Player		FG-FGA	FG-FGA	FT-FTA	Off	Def	Tot	PF	TP	Α	TO	Blk	Stl	Min
05	Mwani Wilkinson	f	5-14	2-8	6-6	3	2	5	5	18	1	2	0	2	37
21	Ante Beljan	f	2-6	0-0	6-10	1	3	4	4	10	2	2	0	1	31
32	Tuongthach Gatkek	f	0-1	0-0	0-0	0	0	0	0	0	0	0	0	0	5
03	Isaiah Lewis	g	5-14	2-5	1-2	1	5	6	4	13	1	6	0	2	29
11	Johnathan Lawson	g	5-14	2-8	3-3	3	9	12	3	15	5	3	1	2	40
00	Christian Hughes		3-5	0-1	0-0	3	2	5	1	6	2	1	0	0	30
10	Caleb Pennyfeather		1-3	0-0	1-2	0	1	1	1	3	2	1	0	0	12
12	Jordan Jefferson		1-2	0-0	0-0	0	1	1	1	2	0	2	0	0	15
13	Kristiyan Popov		0-0	0-0	0-0	0	0	0	0	0	0	0	0	0	1
	Team					2	0	2				2			
	Totals		22-59	6-22	17-23	13	23	36	19	67	13	19	1	7	200
	FG % 1st Half: 8-27 3FG % 1st Half: 1-11 FT % 1st Half: 7-8	9.1% 2	nd half: 5	-11 45.	5% Ga	me:	22-59 6-22 17-23	2	7.3% 7.3% 3.9%						Deadball Rebounds 0,1

# Arkansas 79 • 4-1

			Total	3-Ptr		Re	boun	ds							
##	Player		FG-FGA	FG-FGA	FT-FTA	Off	Def	Tot	PF	TP	Α	TO	Blk	Stl	Min
03	Adou Thiero	f	7-9	0-1	9-10	2	6	8	4	23	0	5	2	6	29
44	Zvonimir Ivisic	f	3-5	1-3	3-4	0	3	3	4	10	0	3	2	1	25
01	Johnell Davis	g	1-5	0-3	0-0	1	2	3	2	2	2	2	0	2	31
02	Boogie Fland	g	6-11	3-5	6-7	1	3	4	3	21	7	4	0	3	38
21	D.J. Wagner	g	4-10	3-6	0-0	0	5	5	1	11	1	3	0	3	39
11	Karter Knox		2-11	0-6	2-4	0	4	4	2	6	1	2	0	0	18
24	Billy Richmond III		2-2	0-0	2-2	1	5	6	4	6	1	0	0	0	20
	Team					3	2	5							
	Totals		25-53	7-24	22-27	8	30	38	20	79	12	19	4	15	200

30.0%

80.0%

FT % 1st Half: 2-2 100.0% 2nd half: 20-25 Officials: Jason Deering, William Covington, Mike Nance

28.6%

2nd half: 3-10

Technical fouls: Little Rock-None. Arkansas-None. Attendance: 19200

FG % 1st Half: 18-31

3FG % 1st Half: 4-14

Score by periods	1st	2nd	Total
Little Rock	24	43	67
Arkansas	42	37	79

Last EG - LR OT2-00:45, AR OT2-00:19. Largest lead - LR None, AR by 22 1st-03:46. LR led for 00:00. AR led for 48:53. Game was tied for 01:07.

Points	In Paint	Off T/O	2nd Chance	Fast Break	Bench
LR	30	17	14	11	11
AR	38	33	14	22	12

Score tied - 0 times

# **GAME 7**



RV/RV Illinois

3-Ptr

Total

49 41

Rehounds

90









# Illinois 90 • 6-1

			rotai	3-Ptr		ке	boun	as							
nn	Player		FG-FGA	FG-FGA	FT-FTA	Off	Def	Tot	PF	TP	Α	TO	Blk	Stl	Min
03	Ben Humrichous	f	3-4	3-4	0-0	1	1	2	4	9	1	0	0	1	29
13	Tomislav Ivisic	с	7-14	6-9	1-2	0	10	10	5	21	2	2	3	2	30
04	Kylan Boswell	g	6-10	1-4	5-7	1	4	5	2	18	6	3	1	1	31
22	Tre White	g	0-1	0-1	0-0	0	2	2	2	0	0	0	0	0	11
32	Kasparas Jakucionis	g	7-13	2-5	7-8	2	4	6	3	23	4	5	0	0	34
00	Carey Booth		0-0	0-0	0-0	0	0	0	0	0	0	0	0	0	1
02	Dra Gibbs-Lawhorn		2-3	1-2	0-0	0	1	1	0	5	0	0	0	0	13
07	Will Riley		2-9	1-5	0-1	0	0	0	0	5	2	0	0	1	30
15	Jake Davis		1-1	1-1	0-0	0	0	0	3	3	1	0	0	0	6
21	Morez Johnson Jr.		2-2	0-0	2-4	1	3	4	3	6	0	0	0	2	15
	Team					1	3	4				1			
	Totals		30-57	15-31	15-22	6	28	34	22	90	16	11	4	7	200
	FG % 1st Half: 16-29 55.2% 2nd half: 14-28 50.0% Game: 30-57 52.6% Deadball														

# Arkansas 77 • 5-2

			Total	3-Ptr	1 1 1										
nn	Player		FG-FGA	FG-FGA	FT-FTA	Off	Def	Tot	PF	TP	Α	TO	Blk	Stl	Min
03	Adou Thiero	f	7-13	0-2	12-21	1	5	6	3	26	1	2	0	1	35
44	Zvonimir Ivisic	f	5-9	3-6	0-0	2	4	6	3	13	0	2	2	2	22
01	Johnell Davis	g	1-3	1-2	0-0	1	1	2	2	3	6	1	0	2	32
02	Boogie Fland	g	2-12	0-3	4-5	0	4	4	4	8	1	2	0	0	25
21	D.J. Wagner	g	4-9	0-1	0-0	0	0	0	2	8	3	2	0	0	30
04	Trevon Brazile		2-2	1-1	0-0	1	1	2	2	5	1	0	0	0	6
09	Jonas Aidoo		1-1	0-0	0-0	1	2	3	0	2	0	0	0	0	11
11	Karter Knox		0-0	0-0	0-0	0	1	1	1	0	0	1	0	0	7
24	Billy Richmond III		6-9	0-2	0-1	2	2	4	3	12	0	1	0	2	32
	Team					2	1	3							
	Totals		28-58	5-17	16-27	10	21	31	20	77	12	11	2	7	200
	FG % 1st Half: 12-27 44.49	6 21	nd half: 16	-31 51	.6% Ga	me:	28-58	4	8.3%						Deadball
	3FG % 1st Half: 0-7 0.09	6 2ı	nd half: 5	10 50.	.0% Ga	me:	5-17	2	9.4%					F	Rebounds

50.0%

Game: 16-27

FT % 1st Half: 10-15 66.7% Officials: Todd Austin. Verne Harris, K.B. Burdett Jr. Technical fouls: Illinois-None. Arkansas-None. Attendance: 5707

Score by periods	1st	2nd	Total
Illinois	49	41	90
Arkansas	34	43	77

2nd half: 6-12

Last FG - ILLINI 2nd-01:16, AR 2nd-01:41.

2nd Fast Chance Break 9 9 16 16

Score tied - 0 times. Lead changed - 0 times.





Marvland Eastern Shore 15 20 #19/21 ARKANSAS

60 49

119 Nov. 25, 2024 • Fayetteville, Ark. • Bud Walton Arena



UMES 35 • 2-7

			Total	3-Ptr	r Rebounds										
##	Player		FG-FGA	FG-FGA	FT-FTA	Off	Def	Tot	PF	TP	Α	TO	Blk	Stl	Min
24	Jalen Ware	f	0-5	0-1	1-2	0	4	4	2	1	0	4	0	0	24
35	Christopher Flippin	f	3-7	0-0	0-0	3	2	5	1	6	0	2	0	0	19
00	Ketron Shaw	g	3-11	0-2	1-2	0	4	4	0	7	0	3	0	1	26
03	Evan Johnson	g	0-5	0-5	0-0	0	2	2	2	0	0	4	0	0	22
05	Cardell Bailey	g	1-7	1-5	0-0	0	3	3	1	3	1	2	1	1	24
01	Ralph Martino Jr.		1-4	0-2	0-0	0	1	1	0	2	1	0	0	0	16
02	Hassan Perkins		0-4	0-1	0-0	0	0	0	1	0	0	0	0	1	12
04	Kyrell Shaw		2-7	2-7	0-0	0	1	1	0	6	1	0	0	0	20
10	Jose Cuello		3-7	1-3	0-0	1	1	2	1	7	0	2	0	0	16
22	Maurice Vassel		1-4	0-0	1-4	2	3	5	1	3	0	0	0	1	21
	Team					1	2	3				2			
	Totals		14-61	4-26	3-8	7	23	30	9	35	3	19	1	4	200
	FG % 1st Half: 6-28 21.4%	21	nd half: 8	-33 24.	2% Ga	me:	14-61	2	23.0%						Deadba

#### Arkansas 109 • 5-1

			Total	3-Ptr		Re	boun	ds							
##	Player		FG-FGA	FG-FGA	FT-FTA	Off	Def	Tot	PF	TP	Α	то	Blk	Stl	Min
03	Adou Thiero	f	4-8	0-2	3-3	1	3	4	1	11	5	1	0	4	26
44	Zvonimir Ivisic	f	5-8	3-6	1-2	1	5	6	2	14	2	0	3	0	27
01	Johnell Davis	g	5-8	4-7	2-2	0	6	6	0	16	4	1	0	2	26
02	Boogie Fland	g	5-7	2-2	4-4	0	5	5	1	16	6	0	0	1	27
21	D.J. Wagner	g	5-11	3-7	0-0	1	5	6	0	13	3	0	0	2	25
04	Trevon Brazile		1-2	0-0	0-0	0	1	1	2	2	1	0	1	0	12
05	Casmir Chavis		1-3	0-0	0-0	0	1	1	0	2	0	1	0	0	6
08	Melo Sanchez		0-1	0-1	0-0	0	0	0	0	0	0	0	0	0	2
11	Karter Knox		8-14	3-8	2-2	1	5	6	2	21	1	0	1	0	24
14	Ayden Kelley		0-2	0-1	0-0	1	0	1	0	0	0	0	0	0	2
24	Billy Richmond III		6-8	0-0	2-4	3	6	9	2	14	1	1	0	0	21
25	Kareem Watkins		0-0	0-0	0-0	0	1	1	0	0	0	0	0	0	2
	Team					1	2	3							
	Totals		40-72	15-34	14-17	9	40	49	10	109	23	4	5	9	200
				3-39 46. -21 38.			40-72 15-34		5.6% 4.1%						Deadball Rebounds

83.3%

Game: 14-17

FT % 1st Half: 9-11 Officials: Matt Jarman.Ron Groover.Don Daily Technical fouls: UMES-None. Arkansas-None Attendance: 19200

Score by periods	1st	2nd	Total
UMES	15	20	35
Arkansas	60	49	109

Off T/O 0 31 UMES

Last FG - UMES OT-01:53, AR OT-02:25. Largest lead - UMES None, AR by 75 OT-03:58. UMES led for 00:00. AR led for 44:44. Game w ,. was tied for 00:16.

76 73 Dec. 3, 2024 • Miami, Fla. • Watsco Center





81.8% 2nd half:



RV/RV ARKANSAS Miami

32 44 40 33



# Arkansas 76 • 6-2

		Total	3-Ptr	1 1 1 1 1										
Player		FG-FGA	FG-FGA	FT-FTA	Off	Def	Tot	PF	TP	Α	TO	Blk	Stl	Min
Adou Thiero	f	3-10	0-2	1-3	1	3	4	0	7	4	1	0	0	37
Trevon Brazile	f	3-4	0-0	0-0	1	4	5	2	6	0	1	0	1	19
Johnell Davis	g	4-7	3-6	1-2	1	4	5	4	12	1	1	0	2	27
Boogie Fland	g	6-13	4-9	2-2	0	4	4	3	18	6	2	0	0	33
D.J. Wagner	g	6-12	1-2	1-2	0	2	2	0	14	5	1	0	2	36
Jonas Aidoo		2-5	0-0	0-0	0	2	2	0	4	0	0	0	1	12
Karter Knox		1-3	0-0	0-0	1	0	1	1	2	0	1	0	0	8
Billy Richmond III		1-3	0-0	0-0	1	1	2	2	2	0	1	0	1	14
Zvonimir Ivisic		4-5	3-4	0-0	1	1	2	2	11	1	2	2	0	14
Team					3	3	6				1			
Totals		30-62	11-23	5-9	9	24	33	14	76	17	11	2	7	200
3FG % 1st Half: 3-9 33.	3% 21	nd half: 8	14 57	.1% Ga	me:		4	7.8%						Deadball Rebounds 1
	Adou Thiero Trevon Brazile Johnell Davis Boogie Fland D.J. Wagner Jonas Aidoo Karter Knox Billy Richmond III Zvonimir Ivisic Team Totals F6 % 1st Half: 13-31 41: 376 % 1st Half: 3-9 33.	Adou Thiero   f   Trevon Brazile   f   Johnell Davis   g   Boogie Fland   g   E   Johnell Davis   g   Johnell Davis   g   Johnell Davis   g   Johnell Davis   g   Johnell Davis   Johnell Da	Player   FG-FGA   Adou Thiero   f   3-10   Trevon Brazile   f   3-4   Johnell Davis   g   4-7   Boogie Fland   g   6-12   Jonas Aidoo   2-5   Karter Knox   1-3   Billy Richmond III   1-13   Zvonimir Ivisic   Team   Totals   30-62   F6% 1st Half: 13-31   41.9%   2nd half: 17   376 % 1st Half: 3-9   33.3%   2nd half: 18   30-10   20   30   30   30   30   30   30   3	Player	Player	Player	Player	Player	Player	Player	Player	Player	Player	Player

# Miami (FL) 73 • 3-5

			Total	3-Ptr	Rebounds										
##	Player		FG-FGA	FG-FGA	FT-FTA	Off	Def	Tot	PF	TP	Α	TO	Blk	Stl	Min
02	Brandon Johnson	f	2-7	1-5	0-1	1	2	3	1	5	4	1	1	0	34
01	Lynn Kidd	с	4-7	0-0	0-0	1	1	2	2	8	2	2	1	0	26
11	A.J. Staton-McCray	g	1-5	0-3	0-0	0	1	1	1	2	1	1	0	2	14
23	Austin Swartz	g	2-7	1-6	2-2	0	3	3	2	7	0	0	0	0	21
24	Nijel Pack	g	9-16	3-7	1-2	3	3	6	1	22	6	2	0	0	33
00	Matthew Cleveland		7-9	0-0	1-1	2	8	10	2	15	0	2	1	1	25
03	Jalil Bethea		0-1	0-1	0-0	0	2	2	1	0	1	0	0	0	9
05	Jalen Blackmon		4-7	4-7	0-0	1	2	3	2	12	0	3	0	0	20
10	Paul Djobet		0-1	0-0	2-2	0	1	1	0	2	0	0	1	0	18
	Team					0	2	2							
	Totals		29-60	9-29	6-8	8	25	33	12	73	14	11	4	3	200
	FG % 1st Half: 15-30 3FG % 1st Half: 4-13 FT % 1st Half: 6-7	30.8% 2	nd half: 5	-30 46. -16 31. -1 0.	3% Ga		29-60 9-29 6-8	3	8.3% 1.0% 5.0%						Deadball ebounds 1,1

Officials: Eric Lewis, Clarence Armstrong, Ron Groover Technical fouls: Arkansas-None. Miami (FL)-None Attendance: 6389

Score by periods	1st	2nd	Total
Arkansas	32	44	76
Miami (FL)	40	33	73

Last FG - AR 2nd-00:54, UM 2nd-01:22. Largest lead - AR by 3 2nd-01:47, UM by 11 1st-07:33. AR led for 01:47. UM led for 36:15. Game was tied for 01:58. T/O 11 17 Chance 11 6 Break 9 11

> Score tied - 2 times. Lead changed - 1 time.





41.9%

33 3%

2nd half: 11-28

2nd half: 3-12 3-3

# 60 UTSA RV/RV ARKANSAS

32 28 48 27





14/14 Michigan RV/RV ARKANSAS 49 38 45 44

89

44.4%

61.1%

Dec. 10. 2024 • New York, N.Y. • Madison Square Garden

Deadball Rebounds

#### UTSA 60 • 3-5

		Tota	3-Ptr											
##	Player	FG-FG	A FG-FGA	FT-FTA	Off	Def	Tot	PF	TP	Α	TO	Blk	Stl	Min
05	Raekwon Horton	2-4	0-1	2-2	2	3	5	1	6	2	1	0	1	33
06	Mo Njie	1-3	0-1	0-0	1	2	3	2	2	0	0	4	0	9
01	Primo Spears	8-19	3-6	0-0	0	0	0	3	19	2	3	0	1	37
03	Tai'Reon Joseph	2-6	0-2	0-0	0	2	2	1	4	0	1	0	3	21
04	Marcus Millender	6-14	3-9	3-3	1	1	2	0	18	2	1	0	1	36
02	Jaquan Scott	2-7	0-2	0-0	0	1	1	4	4	0	1	0	1	17
12	Damari Monsanto	1-2	1-2	0-0	0	4	4	2	3	1	0	0	0	19
15	Jonnivius Smith	2-3	0-0	0-0	0	4	4	4	4	0	1	0	1	22
88	Skylar Wicks	0-1	0-1	0-0	0	1	1	0	0	0	0	0	0	6
	Team				0	0	0				1			
	Totals	24-5	7-24	5-5	4	18	22	17	60	7	9	4	8	200

39.3%

25.0%

Game: 24-59

7-24 29.2%

40.7%

#### Arkansas 75 • 7-2

FG % 1st Half: 13-31

3FG % 1st Half: 4-12 FT % 1st Half: 2-2

			Total	3-Ptr		Re	boun	ds							
##	Player		FG-FGA	FG-FGA	FT-FTA	Off	Def	Tot	PF	TP	Α	TO	Blk	Stl	Min
03	Adou Thiero	f	8-10	0-1	10-13	3	7	10	1	26	3	2	1	0	30
09	Jonas Aidoo	f	3-9	0-0	2-2	2	5	7	0	8	2	0	2	1	27
01	Johnell Davis	g	5-7	3-5	0-0	0	1	1	1	13	3	4	1	0	34
02	Boogie Fland	g	3-11	0-3	0-1	1	5	6	1	6	7	4	0	1	31
21	D.J. Wagner	g	3-7	1-3	0-0	1	5	6	2	7	0	3	0	1	33
04	Trevon Brazile		3-4	0-0	0-0	0	4	4	1	6	0	0	1	1	15
11	Karter Knox		2-4	1-3	2-3	0	2	2	0	7	0	1	0	1	19
24	Billy Richmond III		1-1	0-0	0-0	0	0	0	1	2	0	0	0	0	11
	Team					2	0	2				1			
	Totals		28-53	5-15	14-19	9	29	38	7	75	15	15	5	5	200
	FG % 1st Half: 10-26 3FG % 1st Half: 3-9 FT % 1st Half: 4-8	33.3% 2	nd half: 2	2-6 33.	3% Ga	me:	28-53 5-15 14-19	3	52.8% 13.3% 73.7%						Deadball Rebounds 1,2

Officials: Bharat Ramnanan, Steven Anderson, Doug Shows Technical fouls: UTSA-None. Arkansas-None. Attendance: 19200

Score by periods	1st	2nd	Total
UTSA	32	28	60
Arkansas	27	48	75

Last FG - UTSA 2nd-02:25, AR 2nd-01:17. Last FG - 015A 210-02:25, AR 210-01:17. Largest lead - UTSA by 8 1st-00:25, AR by 16 2nd-04:59. UTSA led for 05:43. AR led for 25:20. Game was tied for 08:57. Points UTSA AR

Lead changed - 4 times.







28 29 46 36 Dec. 14, 2024 • North Little Rock, Ark. • Simmons Bank Arena











66 North Carolina A&T RV/RV ARKANSAS Dec. 21, 2024 • Fayetteville, Ark. • Bud Walton Arena

31 36 54 41

95 67 95



# Central Arkansas 57 • 2-8

			Total	3-Ptr		Re	boun	ds							
##	Player		FG-FGA	FG-FGA	FT-FTA	Off	Def	Tot	PF	TP	Α	то	Blk	Stl	Min
00	Ubong Abasi Etim	f	0-0	0-0	0-0	0	1	1	0	0	0	0	0	1	16
03	Brayden Fagbemi	g	3-11	2-5	1-2	2	0	2	0	9	2	2	0	3	34
13	Ben Fox	g	2-7	2-6	6-8	0	2	2	2	12	0	0	0	0	30
25	Elias Cato	g	4-11	0-5	7-8	0	2	2	3	15	0	1	1	0	33
32	Layne Taylor	g	5-13	3-8	0-0	0	3	3	1	13	3	2	0	0	36
04	Nehemiah Turner		0-1	0-0	0-0	0	1	1	1	0	1	1	0	0	8
10	Owen Derhmann		0-0	0-0	0-0	0	0	0	0	0	0	0	0	0	1
15	Michael Evbagharu		2-6	0-1	0-0	1	4	5	1	4	2	0	0	0	18
17	Ethan Thomas		0-0	0-0	0-0	0	0	0	0	0	0	0	0	0	1
23	Diogo Seixas		0-0	0-0	0-0	0	1	1	0	0	0	1	0	0	6
24	Cole McCormick		2-5	0-3	0-0	0	1	1	1	4	0	1	0	2	17
	Team					3	1	4				1			
	Totals		18-54	7-28	14-18	6	16	22	9	57	8	9	1	6	200
	FG % 1st Half: 9-27						18-54		3.3%						Deadball
	3FG % 1st Half: 3-15					me:	7-28		5.0%					F	Rebounds
	FT % 1st Half: 7-8	87.5% 2	nd half: 7	-10 70	.0% Ga	me:	14-18	7	7.8%						1

# Arkansas 82 • 9-2

			TOLAI	3-PU		Rebounds									
##	Player		FG-FGA	FG-FGA	FT-FTA	Off	Def	Tot	PF	TP	Α	TO	Blk	Stl	Min
04	Trevon Brazile	1	4-6	0-1	3-4	3	4	7	3	11	1	3	5	0	21
09	Jonas Aidoo	1	6-6	0-0	1-2	0	4	4	1	13	0	0	2	0	25
01	Johnell Davis	8	4-7	3-6	0-0	0	1	1	1	11	1	1	0	0	30
02	Boogie Fland	E	7-11	2-4	0-0	0	5	5	2	16	9	1	0	5	34
21	D.J. Wagner	E	5-9	3-4	0-0	0	1	1	2	13	6	3	0	0	30
00	Jaden Karuletwa		0-0	0-0	0-0	0	0	0	0	0	0	0	0	0	1
08	Melo Sanchez		0-0	0-0	0-0	0	0	0	0	0	0	0	0	0	1
11	Karter Knox		5-8	1-2	3-3	1	3	4	1	14	3	2	0	0	22
24	Billy Richmond III		2-4	0-0	0-0	3	2	5	3	4	1	1	0	0	19
25	Kareem Watkins		0-0	0-0	0-0	0	0	0	0	0	0	0	0	0	2
44	Zvonimir Ivisic		0-4	0-3	0-0	0	6	6	0	0	2	1	2	0	15
	Team					0	3	3							
	Totals		33-55	9-20	7-9	7	29	36	13	82	23	12	9	5	200
	FG % 1st Half: 19-28 3FG % 1st Half: 5-11					me: me:	33-55 9-20		0.0% 5.0%						Deadball Rebounds
	FT % 1st Half: 3-3	100.0%	2nd half:	1-6 66	.7% Ga	me:	7-9	7	7.8%						1,4

Officials: Michael Swoboda, Michael Wallace, Garrick Shannon Technical fouls: Central Arkansas-None. Arkansas-None. Attendance: 15535

Score by periods	1st	2nd	Total
Central Arkansas	28	29	57
Arkansas	46	36	82

Last FG - UCA 2nd-00:29, AR 2nd-04:44. Largest lead - UCA None, AR by 31 2nd-10:34. UCA led for 00:00. AR led for 39:38. Game was tied for 00:22. Score tied - 0 times. Lead changed - 0 times.

Mic	chigan 87 • 8-2														
			Total	3-Ptr		Re	boun	ds							
##	Player		FG-FGA	FG-FGA	FT-FTA	Off	Def	Tot	PF	TP	Α	TO	Blk	StI	Min
01	Danny Wolf	f	6-11	0-2	2-3	2	7	9	3	14	9	3	0	0	33
50	Vladislav Goldin	С	7-9	0-0	3-5	1	8	9	2	17	1	1	2	0	28
03	Tre Donaldson	g	3-7	1-3	2-4	0	2	2	3	9	3	4	0	3	32
04	Nimari Burnett	g	4-8	1-3	1-2	2	1	3	4	10	0	3	0	0	25
11	Roddy Gayle Jr.	g	6-13	0-2	1-2	0	3	3	2	13	2	3	0	2	29
10	Justin Pippen		1-1	1-1	0-0	0	0	0	1	3	0	0	0	0	3
15	Rubin Jones		1-3	0-1	0-0	0	1	1	0	2	3	1	0	2	19
24	Sam Walters		2-2	2-2	0-0	0	0	0	1	6	0	0	0	0	14
42	Will Tschetter		4-5	3-4	2-2	0	0	0	3	13	0	2	0	0	17
	Team					3	2	5							
	Totals		34-59	8-18	11-18	8	24	32	19	87	18	17	2	7	200
	FG % 1st Half: 19-31	61.3% 2	nd half: 15	5-28 53	6% Ga	me:	34-59	5	7.6%						Deadba

Game: 8-18

Game: 11-18

# FT % 1st Half: Arkansas 89 • 8-2

3FG % 1st Half:

7-12

4-5

58.3%

80.0%

2nd half: 1-6 16.7%

2nd half: 7-13 53.8%

Deadball

Rebounds

0.1

			Total	3-Ptr		Re	boun	ds							
##	Player		FG-FGA	FG-FGA	FT-FTA	Off	Def	Tot	PF	TP	Α	TO	Blk	Stl	Min
03	Adou Thiero	f	6-9	1-2	0-0	2	2	4	1	13	0	2	0	1	22
09	Jonas Aidoo	f	3-6	0-0	5-8	3	4	7	3	11	0	2	2	2	26
01	Johnell Davis	g	2-8	1-4	1-1	0	4	4	3	6	1	2	0	0	31
02	Boogie Fland	g	6-18	2-7	6-6	0	1	1	0	20	7	2	0	2	37
21	D.J. Wagner	g	7-12	2-3	0-0	2	1	3	3	16	5	2	0	0	35
04	Trevon Brazile		6-8	1-3	2-6	1	5	6	4	15	1	1	1	3	26
11	Karter Knox		2-2	1-1	0-1	0	3	3	1	5	0	0	0	0	13
24	Billy Richmond III		0-0	0-0	0-0	0	0	0	0	0	0	0	0	0	1
44	Zvonimir Ivisic		1-3	1-3	0-0	0	1	1	2	3	2	2	0	0	9
	Team					4	1	5				1			
	Totals		33-66	9-23	14-22	12	22	34	17	89	16	14	3	8	200
	FG % 1st Half: 17-33 51.5%	_					33-66		0.0%						Deadball Rebounds
	3FG % 1st Half: 4-11 36.4%	21	nd half: 5	-12 41	7% Ga	me:	9-23		9.1%						.euuunas

50.0%

14-22

Points MICH AR

FT % 1st Half: 7-8

Officials: Owen Shortt,Paul Szelc,Keith Kimble Technical fouls: Michigan-Will Tschetter. Arkansas-D.J. Wagner. Attendance: 14846

87 5%

2nd half: 7-14

Score by periods	1st	2nd	Total
Michigan	49	38	87
Arkansas	45	44	89

Last FG - MICH 2nd-01:28, AR 2nd-03:01. Largest lead - MICH by 15 1st-08:58, AR by 18 2nd-10:15. MICH led for 15:18. AR led for 21:22. Game was tied for 03:20.

Score tied - 2 times. Lead changed - 4 times

Off T/O 17 21

# N.C. A&T 67 • 3-10

**GAME 12** 

			Total	3-Ptr	3-Ptr Rebounds										
##	Player		FG-FGA	FG-FGA	FT-FTA	Off	Def	Tot	PF	TP	Α	TO	Blk	Stl	Min
16	Nikolaos Chitikoudis	f	2-2	0-0	1-2	3	3	6	1	5	0	1	0	1	12
01	Ryan Forrest	g	8-28	1-5	2-6	3	5	8	2	19	3	1	0	1	35
03	Camian Shell	g	2-4	0-0	0-1	4	1	5	2	4	1	0	0	1	36
05	Jahnathan Lamothe	g	2-11	0-4	0-0	1	5	6	3	4	0	2	0	0	34
07	Landon Glasper	g	7-21	2-11	0-0	0	1	1	0	16	3	2	0	1	34
11	Jordan Martin		0-1	0-0	0-0	0	0	0	0	0	0	0	0	0	2
13	Jason Murphy		3-3	0-0	0-0	3	1	4	1	6	0	1	0	0	11
15	Jalal McKie		2-3	1-2	4-6	0	1	1	0	9	0	0	0	0	16
20	Chanler Montgomery		0-0	0-0	0-0	0	0	0	0	0	0	0	0	0	1
31	Efstratios Kalliontz		1-2	0-0	0-0	2	1	3	4	2	0	1	1	1	18
33	Julius Reese		0-0	0-0	2-2	0	1	1	0	2	0	0	0	0	1
	Team					1	5	6							
	Totals		27-75	4-22	9-17	17	24	41	13	67	7	8	1	5	200
	FG % 1st Half: 11-31 35.5%	2	nd half: 16	5-44 36.	.4% Ga	me:	27-75	3	6.0%						Deadball

# Arkansas 95 • 10-2

			Total	3-Ptr	Rebounds										
##	Player		FG-FGA	FG-FGA	FT-FTA	Off	Def	Tot	PF	TP	Α	TO	Blk	Stl	Min
03	Adou Thiero	f	5-8	1-1	3-4	2	2	4	2	14	0	0	1	0	19
09	Jonas Aidoo	f	7-13	0-1	3-3	5	6	11	0	17	2	1	3	1	22
11	Karter Knox	f	3-9	1-5	4-4	0	4	4	2	11	2	0	1	0	23
02	Boogie Fland	g	5-10	1-6	1-1	0	3	3	1	12	11	2	0	1	36
21	D.J. Wagner	g	3-8	2-5	2-2	0	4	4	1	10	3	1	0	0	36
00	Jaden Karuletwa		0-1	0-0	0-0	0	0	0	1	0	0	0	0	0	2
04	Trevon Brazile		5-6	1-2	0-0	3	6	9	2	11	3	1	3	0	27
14	Ayden Kelley		1-1	0-0	0-0	0	0	0	0	2	0	0	0	0	2
24	Billy Richmond III		4-6	0-0	2-5	1	4	5	3	10	3	1	1	2	19
25	Kareem Watkins		0-0	0-0	0-0	0	0	0	0	0	1	0	0	0	1
44	Zvonimir Ivisic		4-12	0-4	0-0	2	1	3	4	8	1	0	0	0	13
	Team					1	3	4							
	Totals		37-74	6-24	15-19	14	33	47	16	95	26	6	9	4	200
	FG % 1st Half: 21-40	52.5% 2	nd half: 16	5-34 47.	1% Ga	me:	37-74	5	0.0%						Deadball
	3FG % 1st Half: 3-12						6-24		5.0%					F	tebounds
	FT % 1st Half: 9-10	90.0% 2	nd half: (	5-9 66.	.7% Ga	me:	15-19	7	8.9%						2

Officials: Chris Ford,Mike Nance,Joe Lindsay Technical fouls: N.C. A&T-None. Arkansas-Nor Attendance: 19200

Score by periods	1st	2nd	Total
N.C. A&T	31	36	67
Arkansas	54	41	95

Last FG - NCA&T 2nd-00:37, AR 2nd-00:53. Largest lead - NCA&T None, AR by 37 2nd-09:14. NCA&T led for 00:00. AR led for 39:48. Game was tied for 00:12.

2nd Chance 12 14 Score tied - 0 times. Lead changed - 0 times.





62 Oakland
23/RV ARKANSAS

39 23 42 50 Dec. 30, 2024 • Fayetteville, Ark. • Bud Walton Arena





#23/RV ARKANSAS #1/1 Tennessee

27 25 42 34

76 Jan. 4, 2025 • Knoxville, Tenn. • Thompson-Boling Arena

Oakland 62 • 4-10

				Total	3-Ptr		Re	boun	ds							
un	Player			FG-FGA	FG-FGA	FT-FTA	Off	Def	Tot	PF	TP	Α	TO	Blk	Stl	Min
10	DQ Cole		f	4-7	1-4	0-0	2	1	3	1	9	2	2	1	2	34
12	Tuburu Naivalurua		f	9-15	0-0	0-0	2	7	9	2	18	0	1	0	0	37
23	Allen David Mukeba		f	7-13	0-0	3-6	1	5	6	4	17	2	5	1	2	32
06	Malcolm Christie		g	1-10	1-8	3-4	0	0	0	1	6	2	0	0	0	30
07	Isaiah Jones		g	1-5	0-3	4-6	2	3	5	3	6	0	1	0	0	20
00	Nassim Mashhour			0-1	0-0	0-0	0	0	0	0	0	0	1	0	0	5
01	Jaylen Jones			1-4	0-0	2-2	0	0	0	0	4	3	1	0	2	18
02	Jeremiah Bembry			1-3	0-0	0-0	0	0	0	0	2	0	1	0	0	3
11	Jayson Woodrich			0-1	0-1	0-0	0	0	0	1	0	0	0	0	0	9
13	Warren Marshall IV			0-0	0-0	0-0	0	0	0	0	0	0	0	0	0	1
22	Deng Majak			0-0	0-0	0-0	1	0	1	1	0	0	0	0	0	5
25	Cooper Craggs			0-1	0-1	0-0	0	0	0	0	0	0	0	1	0	6
	Team						3	1	4				1			
	Totals			24-60	2-17	12-18	11	17	28	13	62	9	13	3	6	200
		55.2%					me:	24-60		0.0%						Deadball
		20.0%					me:	2-17		1.8%					F	Rebounds
	FT % 1st Half: 6-8	75.0%	2nd	half: 6	-10 60.	0% Ga	me:	12-18	6	6.7%						3,1

Ari	Arkansas 92 • 11-2														
			Total	3-Ptr		Re	boun	ds							
un	Player		FG-FGA	FG-FGA	FT-FTA	Off	Def	Tot	PF	TP	Α	TO	Blk	Stl	Min
03	Adou Thiero	f	7-11	0-1	6-6	1	5	6	3	20	6	3	2	3	30
09	Jonas Aidoo	f	3-4	0-0	0-0	0	2	2	1	6	0	1	1	1	16
11	Karter Knox	f	6-8	3-5	2-2	0	3	3	1	17	2	1	0	1	28
02	Boogie Fland	g	9-16	5-8	1-2	0	2	2	0	24	6	0	0	0	36
21	D.J. Wagner	g	3-7	2-5	0-0	1	4	5	2	8	2	2	0	2	35
04	Trevon Brazile		4-7	0-2	1-2	2	6	8	3	9	1	3	6	0	25
24	Billy Richmond III		3-4	0-0	2-2	1	3	4	3	8	4	2	0	1	23
44	Zvonimir Ivisic		0-1	0-1	0-0	0	2	2	2	0	0	1	1	0	7
	Team					1	0	1							
	Totals		35-58	10-22	12-14	6	27	33	15	92	21	13	10	8	200
	FG % 1st Half: 16-28 3FG % 1st Half: 3-9 FT % 1st Half: 7-8	33.3% 2	nd half: 7	-13 53.	.8% Ga	me:	35-58 10-22 12-14	4	60.3% 15.5% 15.7%						Deadball ebounds 1,1

Officials: Josue Nieves, Vladimir Toyard-Tadal, Chuck Jones Technical fouls: Oakland-None, Arkansas-None Attendance: 19200

Score by periods	1st	2nd	Total
Oakland	39	23	62
Arkansas	42	50	92

Last FG - OAK 2nd-02:55, AR 2nd-00:26. Largest lead - OAK by 2 1st-19:08, AR by 30 2nd-00:26. OAK led for 01:45. AR led for 32:31. Game was tied for 05:44.

nd Fast
ince Break Bench
2 10 6
8 28 17
2

Jan. 8, 2025 • Fayetteville, Ark. • Bud Walton Arena



#23/22 Ole Miss RV/RV ARKANSAS

33 40 33 33

73 66







Total

2-10 18-27 20.0% 66.7%

2nd half: 2nd half:

3-Ptr

#8/8 Florida RV/RV ARKANSAS 28 43 35 38

71 73



Ole Miss 73 • 13-2.2-0 SEC

**GAME 15** 

			Total	3-Ptr		Re	boun	ds							
##	Player		FG-FGA	FG-FGA	FT-FTA	Off	Def	Tot	PF	TP	Α	TO	Blk	Stl	Min
00	Malik Dia	f	7-12	2-4	5-9	1	7	8	4	21	1	0	1	0	28
03	Sean Pedulla	g	4-8	3-4	5-7	1	0	1	4	16	3	0	0	1	35
07	Davon Barnes	g	2-3	1-1	0-0	0	0	0	1	5	0	1	0	0	19
11	Matthew Murrell	g	3-7	2-5	1-2	0	4	4	2	9	0	0	0	1	28
14	Dre Davis	g	2-4	0-2	6-8	2	5	7	3	10	1	1	0	1	19
04	Jaemyn Brakefield		1-4	0-1	1-2	2	4	6	5	3	2	0	0	0	22
05	Jaylen Murray		2-9	0-4	0-0	0	6	6	2	4	6	2	0	2	34
08	Eduardo Klafke		2-3	1-2	0-0	0	2	2	0	5	0	0	0	0	11
10	John Bol		0-0	0-0	0-0	0	0	0	0	0	0	0	1	0	4
	Team					0	2	2				1			
	Totals		23-50	9-23	18-28	6	30	36	21	73	13	5	2	5	200
	FG % 1st Half: 11-27 3FG % 1st Half: 4-12 FT % 1st Half: 7-11	33.3% 2	nd half: 5	-11 45	.5% Ga	me:	23-50 9-23 18-28	3	16.0% 39.1% 54.3%						Deadball Rebounds 4

Arkansas 66 • 11-4,0-2 SEC

##	Player		FG-FGA	FG-FGA	FT-FTA	Off	Def	Tot	PF	TP	Α	TO	Blk	Stl	Min
03	Adou Thiero	f	7-12	0-0	3-5	4	5	9	3	17	2	1	1	2	28
09	Jonas Aidoo	f	0-0	0-0	2-3	1	4	5	2	2	0	2	1	0	17
11	Karter Knox	f	1-2	1-2	1-2	0	1	1	2	4	1	1	1	0	18
02	Boogie Fland	g	5-20	1-8	3-5	1	5	6	1	14	5	0	0	0	36
21	D.J. Wagner	g	4-13	0-5	3-3	0	2	2	2	11	0	1	0	0	39
01	Johnell Davis		4-9	3-7	4-4	0	3	3	4	15	1	0	0	0	30
04	Trevon Brazile		1-1	0-0	1-2	2	5	7	1	3	2	0	1	0	21
24	Billy Richmond III		0-0	0-0	0-0	0	0	0	2	0	1	1	0	0	7
44	Zvonimir Ivisic		0-2	0-1	0-0	0	1	1	1	0	0	0	0	0	4
	Team					0	1	1							
	Totals		22-59	5-23	17-24	8	27	35	18	66	12	6	4	2	200
	FG % 1st Half: 13-30 43.3%	21	nd half: 9	-29 31.	0% Ga	me:	22-59	-	7.3%						Deadhall

9.1%

Game: Game: 5-23 21.7%

Rebounds

Total 3-Ptr

Officials: Brian Dorsey, Steven Anderson, Terry Oglesby Technical fouls: Ole Miss-None. Arkansas-None. Attendance: 19200

3FG % 1st Half: 4-12

FT % 1st Half:

Score by periods	1st	2nd	Total
Ole Miss	33	40	73
Arkansas	33	33	66

33.3%

2nd half: 1-11

2nd half:

Last FG - OM 2nd-01:10, AR 2nd-00:21. Largest lead - OM by 11 2nd-08:31, AR by 9 1st-16:19. OM led for 19:09. AR led for 18:06. Game was tied for 02:45.

Score tied - 3 times. Lead changed - 1 time

## Arkansas 52 • 11-3,0-1 SEC

			Total	3-Ptr		Re	boun	ds							
##	Player		FG-FGA	FG-FGA	FT-FTA	Off	Def	Tot	PF	TP	Α	TO	Blk	Stl	Min
03	Adou Thiero	f	3-7	0-2	0-4	0	5	5	4	6	3	2	2	2	25
09	Jonas Aidoo	f	2-3	0-1	0-2	0	5	5	2	4	0	1	3	2	29
11	Karter Knox	f	2-4	2-4	0-0	0	0	0	2	6	0	2	1	0	17
02	Boogie Fland	g	5-15	2-9	0-0	3	0	3	2	12	3	1	0	3	35
21	D.J. Wagner	g	6-12	1-5	4-5	0	2	2	2	17	3	4	0	0	36
01	Johnell Davis		0-4	0-4	0-0	1	1	2	1	0	0	1	0	0	25
04	Trevon Brazile		0-2	0-2	2-2	0	2	2	4	2	0	1	1	0	13
24	Billy Richmond III		1-4	0-0	0-0	1	1	2	1	2	0	1	0	1	10
44	Zvonimir Ivisic		1-2	1-2	0-0	1	2	3	1	3	0	2	3	0	10
	Team					3	2	5							
	Totals		20-53	6-29	6-13	9	20	29	19	52	9	15	10	8	200
	FG % 1st Half: 10-24 3FG % 1st Half: 4-12 FT % 1st Half: 3-8	33.3% 2	nd half: 2	-17 11.	8% Ga	me: me: me:	20-53 6-29 6-13	2	17.7% 10.7% 16.2%						Deadball Rebounds 4

3FG % 1st Half: 4-12 FT % 1st Half: 3-8 Tennessee 76 • 14-0.1-0 SEC

	11103300 70 - 14 0,1 0	JLC													
			Total	3-Ptr		Re	boun	ds							
##	Player		FG-FGA	FG-FGA	FT-FTA	Off	Def	Tot	PF	TP	Α	TO	Blk	Stl	Min
07	Igor Milicic Jr.	f	4-11	2-5	3-5	6	12	18	3	13	5	4	1	1	36
34	Felix Okpara	С	4-8	0-0	2-2	3	1	4	3	10	0	0	0	0	23
02	Chaz Lanier	g	10-20	5-9	4-4	0	2	2	2	29	0	1	0	0	36
05	Zakai Zeigler	g	4-11	2-5	2-2	2	3	5	1	12	7	2	0	3	37
15	Jahmai Mashack	g	1-4	0-0	1-2	0	3	3	3	3	3	0	0	3	22
03	Bishop Boswell		0-0	0-0	0-0	0	0	0	0	0	0	1	0	0	1
08	Darlinstone Dubar		0-3	0-1	0-0	1	1	2	0	0	1	1	0	0	9
11	Jordan Gainey		3-10	1-6	0-0	3	2	5	1	7	2	3	0	3	25
12	Cade Phillips		1-2	0-0	0-0	4	2	6	3	2	0	0	0	0	11
	Team					5	1	6				1			
	Totals		27-69	10-26	12-15	24	27	51	16	76	18	13	1	10	200
	FG % 1st Half: 15-37						27-69	-	9.1%						Deadball Rebounds
	3FG % 1st Half: 5-14 FT % 1st Half: 7-8						10-26 12-15		8.5% 80.0%					,	1

Officials: Wil Howard, Courtney Green, Don Daily Technical fouls: Arkansas-None. Tennessee-None

Attendance: 21678

	Score by periods	1st	2nd	Total
Tennessee 42 34 <b>76</b>	Arkansas	27	25	52
	Tennessee	42	34	76

Last FG - AR 2nd-00:33, UT 2nd-00:57. Largest lead - AR by 3 1st-16:13, UT by 27 2nd-00:57. AR led for 03:09. UT led for 34:00. Game was tied for 02:51.

Score tied - 3 times. Lead changed - 4 times.

Off T/O 6 13

Jan. 8, 2025 • Fayetteville, Ark. • Bud Walton Arena

Rehounds

3-16 24-35

Game:

# Florida 71 • 15-1,2-1 SEC

			. IUtai	J-F U		. 110	Douill	us .							
##	Player		FG-FGA	FG-FGA	FT-FTA	Off	Def	Tot	PF	TP	Α	TO	Blk	Stl	Min
21	Alex Condon	f	4-7	1-1	3-5	2	8	10	3	12	4	0	3	0	26
09	Rueben Chinyelu	С	1-2	0-0	0-1	1	6	7	5	2	1	0	2	0	20
01	Walter Clayton Jr.	g	4-15	2-9	2-2	1	2	3	1	12	5	3	0	0	34
05	Will Richard	g	4-11	1-6	3-5	1	7	8	3	12	1	1	0	2	35
15	Alijah Martin	g	5-11	4-7	0-0	3	1	4	5	14	1	1	1	1	27
04	Sam Alexis		2-5	0-0	2-3	4	3	7	1	6	0	0	0	0	13
10	Thomas Haugh		3-6	0-2	2-2	4	3	7	5	8	0	1	1	1	21
11	Denzel Aberdeen		2-7	0-3	1-2	0	2	2	0	5	1	3	0	0	24
	Team					0	1	1				1			
	Totals		25-64	8-28	13-20	16	33	49	23	71	13	10	7	4	200
	FG % 1st Half: 11-35 3FG % 1st Half: 3-16 FT % 1st Half: 3-6	18.8% 2	nd half: 5	-12 41	7% Ga	me:	25-64 8-28 13-20	2	9.1% !8.6%  5.0%						Deadball Rebounds 4

FT % 1st Half: Arkansas 63 • 11-5,0-3 SEC

			Total 3-Ptr Rebounds												
##	Player		FG-FGA	FG-FGA	FT-FTA	Off	Def	Tot	PF	TP	Α	TO	Blk	Stl	Min
03	Adou Thiero	f	4-10	0-1	9-12	2	1	3	5	17	0	0	1	1	20
09	Jonas Aidoo	f	4-5	0-0	3-6	2	7	9	2	11	2	2	3	0	32
11	Karter Knox	f	1-7	0-2	2-2	2	2	4	3	4	1	0	1	0	18
02	Boogie Fland	g	4-13	2-3	5-5	1	2	3	3	15	4	1	0	1	34
21	D.J. Wagner	g	3-11	1-4	2-4	1	3	4	2	9	3	0	0	1	39
01	Johnell Davis		0-8	0-5	0-0	0	3	3	2	0	0	3	0	0	20
04	Trevon Brazile		2-3	0-0	3-6	3	3	6	3	7	0	1	2	3	27
24	Billy Richmond III		0-1	0-0	0-0	1	0	1	1	0	0	0	0	0	4
44	Zvonimir Ivisic		0-2	0-1	0-0	1	2	3	0	0	0	1	1	0	6
	Team					2	1	3							
	Totals		18-60	3-16	24-35	15	24	39	21	63	10	8	8	6	200
	FG % 1st Half: 9-31 29.0% 2nd half: 9-29 31.0% Game: 18-60 30.0% Deadball												Deadball		

Officials: Rob Rorke, Chuck Jones, Joe Lindsay Technical fouls: Florida-None. Arkansas-None Attendance: 19200

3FG % 1st Half: FT % 1st Half:

Rebounds

Score by periods	1st	2nd	Total
Florida	28	43	71
Arkansas	25	38	63

Last FG - UF 2nd-01:23, AR 2nd-00:04. Largest lead - UF by 12 2nd-01:23, AR by 9 1st-16:46. UF led for 30:00. AR led for 08:03. Game was tied for 01:57.

Score tied - 2 times. Lead changed - 1 time.

T/O 8

Chance 19 6 Break 12 10

Paint 32 22