TEXAS WOMEN'S BASKETBALL

36 NCAA TOURNAMENT APPEARANCES | 1986 NCAA CHAMPIONS | THREE FINAL FOUR APPEARANCES | 13-TIME CONFERENCE CHAMPIONS

2024-25 SCHEDIILE AND RESULTS

		2024-25 SCHEDUL	.E AND RESUL	lδ
DAY	DATE	OPPONENT	TV	TIME /RESULT
SUN	N. 10	SOUTHEAST MISSOURI STATE	SECN+	W, 119-47
WED	N. 13	LAMAR	SECN+	W, 95-58
SUN	N. 17	at DePaul	FS1	W, 91-61
WED	N. 20	TARLETON STATE	SECN+	W, 83-41
FRI	N. 29	New Mexico State (Gulf Coast)	FloCollege	W, 90-50
SAT	N. 30	Butler	FloCollege	W, 94-59
SUN	D. 01	No. 12/10 West Virginia	FloCollege	W, 78-73
THUR	D. 05	at No. 10/10 Notre Dame	ESPN	L, 70-80
SUN	D. 08	at James Madison	ESPN+	W, 93-62
WED	D. 11	SOUTHERN UNIVERSITY	SECN+	W, 97-39
SUN	D. 15	at RV Richmond	ESPN+	W, 65-54
TUES	D. 17	LA SALLE	SECN+	W, 111-49
SUN	D. 22	RV SOUTH DAKOTA STATE	SECN+	W, 103-57
SUN	D. 29	UTRGV	SEC Network	W, 94-35
THUR	J. 02	at No. 9/10 Oklahoma*	ESPN2	W, 80-73
SUN	J. 05	ARKANSAS*	SECN+	2 PM
THUR	J. 09	ALABAMA*	SECN+	7 PM
SUN	J. 12	at South Carolina*	ESPN	12 PM
THUR	J. 16	at Auburn*	SECN+	6 PM
MON	J. 20	vs Maryland (Coretta Scott King)	FOX	4:30 PM
THUR	J. 23	TENNESSEE*	SEC Network	8 PM
SUN	J. 26	at Mississippi*	ESPN/ESPN2	2 PM
THUR	J. 30	MISSOURI	SEC Network	8 PM
SUN	F. 02	at Texas A&M*	SEC Network	5 PM
THUR	F. 06	VANDERBILT*	SEC Network	8 PM
SUN	F. 09	SOUTH CAROLINA*	ESPN	1 PM
THUR	F. 13	at Kentucky*	ESPN2	6 PM
SUN	F. 16	LSU*	ABC	2 PM
MON	F. 24	at Georgia*	SEC Network	6 PM
THUR	F. 27	at Mississippi State*	SECN+	6:30 PM
SUN	M. 2	FLORIDA*	SEC Network	1 PM
		SEC Championship (Mar. 5-9)		

^{* -} SEC Conference game | All times Central. #Exhibition Game Rankings: Associated Press Top 25 / USA Today Coaches Poll

NCAA ALL-TIME WINS LEADERS

Tennessee	1,474
UConn	1,304
Stanford	1,242
James Madison	1,232
Texas	1,230
Louisiana Tech	1,217
Stephen F. Austin	1,210

ALL-TIME NCAA TOURNAMENT APPEARANCE LEADERS

Tennessee	42
Stanford	37
Texas	36
Georgia	36
UConn	35

TEXAS MEDIA RELATIONS

Jeremy Rosenthal (SID)
Associate Director of Communications

765-586-6624 [cell]

jeremy.rosenthal@athletics.utexas.edu • TexasSports.com @TexasWBB [Twitter/Instagram/Facebook]

GAME CAPSULE TEXAS at OKLAHOMA



at Texas: 123-33, 5th season Career: 424-205, 20th season

Head Coach: Mike Neighbors at **Arkansas:** 145-101, 8th season **Career:** 243-142, 12th season

Head Coach: Vic Schaefer



7-9, 0-1 SEC

ARKANSAS

Date: Jan. 5, 2025 Time: 2:00 PM CT Location: Austin, Texas Arena: Moody Center Series: Texas leads the all-time series 22-3. The most recent game was 12/20/15, 61-50 Texas



SECN+
Play-by-Play: David Saltzman
Analyst: Andrea Lloyd
Online: Watch ESPN/ESPN App



103.1 FM
Play-by-Play: Craig Way
Analyst: Kathy Harston
Online: TexasLonghorns.com

TALE OF THE TAPE

*	Statistics	100
14-1	Overall Record	7-9
1-0	Conference Record	0-1
90.9	Points Per Game	72.6
41.6	Rebounds Per Game	38.0
+12.5	Rebound Margin	-5.2
17.5	Assists Per Game	10.8
13.1	Steals Per Game	5.2
5.7	Blocks Per Game	3.8

• THE 23-24 SEASON Texas went 33-5, their most wins in a season since the 1985-86 championship season where they went 34-0. For the second time in the last three seasons the Longhorns captured the conference tournament championship with a 70-53 win over lowa State in the final. Texas has earned a conference regular season or tournament championship in each of the last three seasons.

- MADISON BOOKER COMES UP BIG: Madison Booker (3X gold medalist with USA basketball prior to UT) is showing why she is one of the best players in the country. Booker earned WBCA First Team All-American honors and was selected the Cheryl Miller Small Forward of the Year in 23-24. Going into this season Booker has been selected one of 5 AP Preseason All-Americans. Booker is shooting 51.9 FG, 48.1 3FG and 87.5 FT this season.
- VIC SCHAEFER ENTERS 40TH YEAR OF COACHING: Texas head coach Vic Schaefer enters his 40th season of coaching and 20th season as a head coach. Schaefer is 123-33 at Texas and 424-205 in his career as a head coach.
- RORI HARMON REACHES 1,000 POINTS: Harmon tore her ACL 12 games into the 23-24 season. Harmon was cleared for full contact on Oct. 17,2024. On Dec. 8 at JMU Harmon passed 1,000 career points. Harmon is only the third player in program history with 1,000+ pts and 500+ assists. Harmon is 4 assists from 600.
- HOLLE 5TH YEAR: Shay Holle returns for her fifth season. Holle has played in 146 games, a UT program record for games played in the NCAA Era. She is 2 wins from becoming the winningest Longhorn in the NCAA Era.
- TEAM EFFORT: The Longhorns have had 10 different players score in double figures this season and four different players have had 20 point games. No player is averaging more than 26.7 minutes per game. And the Longhorns are averaging 38.6 bench points per game.
- JUSTICE DROPS 30: Against Butler freshman Justice Carlton scored 30 points on 12-15 shooting. Carlton is the first freshman in program history to have a 30-point game in her first 6 collegiate games. The last UT freshman to score 30 in a game was Rori Harmon in the 2022 season. Carlton was named the USBWA National Freshman of the Week and the SEC Freshman of the Week on Dec. 3. Carlton was named the SEC Freshman of the Week on Dec. 23. She has scored in double figures in five games this season. She has 19 points and nine rebounds in the Texas win over South Dakota State.

STAT NOTES

- Rori Harmon is third on the Texas all-time career assist list and now has 596 career assists. She is 10 assists from moving into second on the all-time list. Harmon would become 2nd player in UT WBB history with 1,000 pts/600 assist
- Harmon NCAA ranks: assist to TO ratio 8th (3.39), assists 4th (95), assists per game 9th (6.3)
- Taylor Jones reached 1,500 career points at Notre Dame on Dec. 5/Rori Harmon reached 1,000 career points at JMU on Dec. 8.
- Texas leads opponents in points off turnovers this season 474-167. (31.6 per game-11.1 per game)
- The Longhorns are forcing 25.5 turnovers per game this season and forced OU into 27 turnovers last time out.
- The Longhorns have made 291 free-throws this season and opponents have attempted 267. Texas is +100 on opponents in free-throws made this season.
- Texas NCAA ranks: 4th in FG% (49.9), 1st in FT made/game (19.40), 4th in scoring offense (90.9), 4th in turnove margin (12.0), 10th in offensive rebounds per game (16.8).

TEXAS BASKETBALL GAME NOTES

QUICK FACTS

UNIVERSITY INFORMATION	
School	The University of Texas
Location	Austin, Texas 78713
	1883
Enrollment52,273	
Nickname	Longhorns
School Colors _ Burnt Or	
Conference	Big 12 Conference
President	Jay Hartzell
Athletics Director	Chris Del Conte
Athletic Department Phone	e 512-471-4787
Website Texas	Sports.com / UTexas.edu
Arena	Moody Center
MEDIA RELATIONS	
Office Phone	
Office Fax	
Sr. Associate AD, Media R	
Office Phone	512-471-1346
	ianco@athletics.utexas.edu
Primary WBB Contact	
	765-586-6624
	512-471-6039
E-mail: jeremy.rosentha	l@athletics.utexas.edu

LIMITUTE DOLLAR INTO DATA TION

PROGRAM HISTORY
First Season of Women's Basketball1974-75
All-Time Record1230-441 [.731]
Conference membership
Southwest [1982-96]; Big 12 [1996-2024]
Conference titles [regular season]13
1982-83, 1983-84, 1984-85, 1985-86, 1986-87,
1987-88, 1988-89, 1989-90, 1992-93, 1995-96,
2002-03, 2003-04, 2022-23
Conference titles [tournament]12
1982-83, 1983-84, 1984-85, 1985-86, 1986-87,
1987-88, 1988-89, 1989-90, 1993-94, 2002-03,
2021-22, 2023-24
NCAA Tournament appearances36 [51-34, .600]
1982-83, 1983-84, 1984-85, 1985-86, 1986-87,
1987-88, 1988-89, 1989-90, 1990-91, 1991-92,
1992-93, 1993-94, 1995-96, 1996-97, 1998-99,
1999-00, 2000-01, 2001-02, 2002-03, 2003-04,
2004-05, 2007-08, 2008-09, 2009-10, 2010-11,
2011-12, 2013-14, 2014-15, 2015-16, 2016-17,
2017-18, 2019-20, 2020-21, 2021-22, 2022-23
NCAA Final Four appearances 3
1985-86, 1986-87, 2002-03
NCAA titles 1
1985-86

Head CoachVic Schaefer [Texas A&M '8	
Record at Texas 123-33 / .767 [5th season	on]
Career Record 424-205/ .664 [20th season	on]
Associate Head CoachElena Lova	ato
[Missouri Southern State '(
Assistant Coach Lindsay Wisdom-Hylt	on
[Purdue '0)9]
Assistant Coach Blair Schae	
[Mississippi State '18]	
TEAM INFORMATION	
2023-24 Overall Record33	3-5
Big 12 Conference Record / Finish 14-4 / 2	
2022-23 Final Ranking [AP/Coaches]	
2023-24 Big 12 Championship	
2023-24 NCAA Championship 3-1 [Elite Eig	
Starters Returning / Lost4	
Letterwinners Returning / Lost:8	
Newcomers	
Breakdown by Class	
Seniors [5] Shay Holle, Taylor Jones, Aaliyah Moore, Ror	i
Harmon, Laila Phelia	
Juniors [3] Jordana Codio, Sarah Graves, Ndjakalenga	
Mwenentanda	
Sophomores [3] Madison Booker, Kyla Oldacre, Abbie	
Boutilier	

COACHING STAFF

AWARDS

Website _____ TexasSports.com/tickets

TICKETS

SEC PRESEASON AWARDS

Media

Co-SEC POY: Madison Booker First Team All-SEC: Madison Booker Second Team All-SEC: Rori Harmon

Coaches

SEC POY: Madison Booker

First Team All-SEC: Madison Booker Second Team All-SEC: Rori Harmon

POSITION WATCH LISTS

Rori Harmon (Nancy Lieberman Award) Laila Phelia (Ann Meyers Drysdale Award) Madison Booker (Cheryl Miller Award) Aaliyah Moore (Katrina McClain Award) Taylor Jones (Lisa Leslie Award)

*Texas one of 2 schools that have a player on each position award watch list.

PRESEASON AP ALL-AMERICAN

512-471-3333

Madison Booker

NAISMITH TROPHY WATCH LIST

Madison Booker Rori Harmon Laila Phelia

WOODEN AWARD WATCH LSIT

Madison Booker Rori Harmon Laila Phelia

WADE TROPHY WATCH LIST

Madison Booker Rori Harmon

SEC FRESHMAN OF THE WEEK

Freshmen [3] Jordan Lee, Justice Carlton, Bryanna Preston

Justice Carlton Dec. 3 Justice Carlton Dec. 23

USBWA FRESHMAN OF THE WEEK

Justice Carlton Dec. 3

TEXAS WBB 30 WIN SEASONS

1978-79: 37-4 1976-77: 36-10 1981-82: 35-4 1985-86: 34-0 1979-80: 33-4 2023-24: 33-5 1983-84: 32-3 1987-88: 32-3 1986-87: 31-2 2015-16: 31-5 1982-83: 30-3 2003-04: 30-5

	CAREER ASSISTS						
Asts. Player			G	Years			
1.	776	Kamie Ethridge	132	1982-86			
2.	605	Terri Mackey	108	1980-83			
3. 596 Rori Harmon		94 20	94 2021-present				
4.	537	Amy Claborn	106	1987-91			
5.	517	Edwina Brown	116	1996-00			
6.	480	Carla Cortijo	104	2005-09			
7.	454	Celina Rodrigo	134	2012-16			
8.	450	NeKeshia Henderson	96	1991-95			
9.	446	Beverly Williams	130	1984-88			
10.	419	Sug Sutton	131	2016-20			
	419	Nina Norman	126	2002-06			

TRIPLE-DOUBLE HISTORY

Triple doubles in Texas program history

Rori Harmon: 1/4/2023: 17 points/11 assists/10 rebounds

Ellen Bayer: 1/2/1990: 12 points/10 rebounds/12 blocks.

Edwina Brown: 12/12/1998: 13 points/10 as-

sists/10 rebounds

Edwina Brown: 2/12/2000: 18 points, 10 assists,

10 rebounds

Ashleigh Fontenette: 12/8/2010: 17 points, 10

assists, 10 rebounds.

COUNTDOWN TO 1,000 POINTS

Rori Harmon Reached 1,000 (1,078) Madison Booker Needs 169 Shay Holle Needs 239 Needs 260 Aaliyah Moore

Taylor Jones 1,590 points (840 at UT) Laila Phelia

1,292 points

FOULS DRAWN

66 Kayla Oldacre Rori Harmon 55 38 Aaliyah Moore Madison Booker 32 Bryanna Preston 31 Justice Carlton 26

		KEN

Rori Harmon	22
Bryanna Preston	8
Shay Holle	7
Ndjakalenga Mwenentanda	5
Kayla Oldacre	4
Justice Carlton	2
Laila Phelia	1
Jordan Lee	1
Total	50

MCDONALDS ALL-AMERICANS ON THE TEXAS ROSTER

Rori Harmon Aaliyah Moore Madison Booker Jordan Lee Justice Carlton Kyla Oldacre

1,0001 0111 0200
Rank/Player Points Years
1. Annette Smith 2,523 1981-86
2. Linda Waggoner 2,256 1976-80
3. Clarissa Davis 2,008 1985-89
4. Cinietra Henderson 1,983 1989-93
5. Tiffany Jackson 1,917 2003-07
6. Vicki Hall 1,831 1988-93
7. Fran Harris 1,798 1982-86
8. Retha Swindell 1,795 1975-79
9. Chassidy Fussell 1,717 2010-14
10. Stacy Stephens 1,708 2000-04
Heather Schreiber 1,708 2001-05
12. Edwina Brown 1,705 1996-2000
13. Brittainey Raven 1,698 2006-10
14. Danielle Viglione 1,658 1993-97
15. Brooke McCarty 1,619 2014-18
16. Andrea Lloyd 1,596 1983-87
17. Beverly Williams 1,544 1984-88
18. Kim Basinger 1,518 1976-79
19. Kathleen Nash 1,517 2007-11
20. Ariel Atkins 1,497 2014-18
21. Yulonda Wimbish 1,485 1984-88
22. Nell Fortner 1,466 1977-81
23. Jackie Swaim 1,405 1978-81
24. Imani McGee-Stafford 1,361 2012-16
25. Ashleigh Fontenette 1,317 2008-12
26. Cathy Burns 1,310 1976-78
27. Angela Jackson 1,305 1994-98
28. Lashann Higgs 1,288 2015-20
29. Joyner Holmes 1,270 2016-20
30. Susan Anderson 1,236 1986-90
31. Amie Smith 1,228 1993-97
32. Charli Collier 1,167 2018-21
33. Joy Williams 1,164 1979-83
34. NeKeshia Henderson 1,152 1991-95
35. Sherryl Hauglum 1,141 1980-84
36. Erica Routt 1,134 1992-96
37. Terri Mackey 1,123 1980-83
38. Nneka Enemkpali 1,116 2011-15
39. Johnna Pointer 1,099 1988-92
40. Sug Sutton 1,091 2016-20
41. Kelsey Lang 1,086 2013-17
42. Nina Norman 1,079 2002-06
43. Cheryl Hartman 1,078 1978-83
Rori Harmon 1,078 2021-present
45. Jamie Carey * 1,074 2002-05
46. Yvonne Anderson 1,047 2008-12
47. Earnesia Williams 1,015 2006-10
48. Tracy Cook 1,004 1998-02
TO. 1140y OOON 1,007 1000"02
* - Includes only points scored at Texas.
merades omy points scored at rexas.

1,000 POINT CLUB

THE LONGHORNS WHEN		STREA	KS	SEASON BY	THE NUMBERS	
				Double figure scoring	g games	Con.
Home	7-0	TEAM		Madison Booker	11	
Away	4-1	Current streak	W7	Taylor Jones	9	6
Neutral	3-0	Current home streak	W7	Kayla Oldacre	8	2
Playing in overtime	0-1	Current road streak	W3	Rori Harmon	7	1
Leading at half	14-0	Current conference streak		Justice Carlton	5	•
Trailing at half	0-1			Shay Holle	4	
Tied at half	0-0	SEASON		Jordan Lee	4	1
UT outrebounds opponent	12-1	Wins W7		Bryanna Preston	3	'
UT ges outrebounded	2-0	Home Wins W7		Aaliyah Moore	2	
Ties in rebounds	0-0	Road wins W3		Laila Phelia	1	
UT shoots 50 percent or better	10-0	Conference wins		Lalia Filelia	ı	
UT shoots less than 50 percent	4-1					
Opponent shoots 50 percent or better	3-0			20+ scoring games		
Opponent shoots less than 50 percent	11-1			Madison Booker	5	
Opponent shoots less than 40 percent	8-0			Kayla Oldacre	2	
UT shoots 70 percent or better from FT line	11-1	OE VOUN DOUD!	L DUIDI LO	Justice Carlton	1	
UT shoots less than 70 percent from FT line	3-0	SEASON DOUBL	T-DOORTE2		1	
UT makes more free-throws than opponent	11-0			Aaliyah Moore	1	
UT makes less free-throws than opponent	3-1			30+ cooring ======		
UT is equal in free-throws made	0-0	Madison Booker		30+ scoring games Justice Carlton	1 (va. Dutlar 11/20	(24)
UT hits 5 or less 3-pointers	13-0	18 pts, 11 reb vs. SEMO		Justice Cariton	1 (vs. Butler 11/20)	24)
UT hits 6-9 3-pointers	1-1	25 pts, 11 reb at Richmond		D 11 C 1	ı.	
UT hits 10+ 3-pointers	0-0	pto,os at		Double figure rebour		
	0-0	Kayla Oldacre		Taylor Jones	4	
UT scorers 59 points or less		21 pts, 14 reb vs. SEMO		Kyla Oldacre	2	
UT scorers 60-69 points	1-0	21 pts, 14 100 vs. OLIVIO		Madison Booker	2	
UT scores 70-79 points	1-1	Taylor Jones				
UT scorers 80-89 points	2-0	22 pts, 12 reb vs. DePaul				
UT scorers 90+ points	6-0	19 pts, 11 reb vs. Southern		5+ assists		
UT scores 100+ points	4-0			Rori Harmon	13	
Holding opponent to 59 points or less	10-0	13 pts, 11 reb vs. La Salle		Madison Booker	4	
Holding opponent to 50 points or less	6-0	15 pts, 11 reb vs. SDSU		Shay Holle	1	
Holding opponent to 60-69 points	2-0	Caroar daubla daublaa				
Opponent scorers 70 or more points	2-1	Career double-doubles				
UT wins offensive glass	12-1	Taulan lanaa 00				
UT loses offensive glass	2-0	Taylor Jones 22				
Ties offensive glass	0-0	Rori Harmon 10		Led Texas in		
UT has 12 or fewer turnovers	6-0	Madison Booker 4		Scoring		
UT has more than 12 turnovers	8-1	Laila Phelia 1		Madison Booker	4	
UT forces 15+ turnovers	14-1			Kyla Oldacre	3	
Leading with 5 minutes in regulation	14-0			Taylor Jones	2	
Trailing with 5 minutes in regulation	0-1			Justice Carlton	2	
Tied with 5 minutes in regulation	0-0				1	
3 players scoring in double figures	7-1			Shay Holle	1	
4 players scoring in double figures	3-0			Aaliyah Moore	1	
5 players scoring in double figures	1-0			Jordan Lee	I	
6 players scoring in double figures	2-0			Debermeline		
7 players scoring in double figures	0-0			Rebounding	-	
Margin is 5 points or fewer	1-0			Madison Booker	5	
Margin is 6-10 points	1-1			Taylor Jones	5	
Margin is 11-20 points	1-0			Kyla Oldacre	5	
Margin is 21 or more points				Justice Carlton	1	
Playing against ranked opponents				Rori Harmon	1	
Playing against Top-10 teams						
Day games				Assists		
Night games				Rori Harmon	12	
	. • 1			Madison Booker	3	

TEAM NOTES

	TUDNOVE	TOO VO ODDONENT
	IUKNUVE	ERS VS. OPPONENT
Game	UT	Opponent
SEMO	16	33
Lamar	10	28
DePaul	15	25
TS	14	29
NMSU	15	25
Butler	14	29
WVU	15	20
ND	23	17
JMU	13	24
SU	11	18
RU	11	24
LS	10	26
SDSU	7	21
UTRGV	11	37
OU	18	27
Total	203	383

POII	NTS OFF TU	IRNOVERS VS. OPPONENT
Game	UT	Opponent
SEMO	37	8
Lamar	41	8
DePaul	29	22
TS	35	6
NMSU	37	8
Butler	39	12
WVU	18	20
ND	15	24
JMU	24	13
SU	29	4
RU	26	9
LS	38	8
SDSU	31	4
UTRGV	47	6
OU	28	15
Total	474	167

В	ENCH POI	NTS VS. OPPONENT
Game	UT	Opponent
SEMO	54	18
Lamar	46	18
DePaul	39	17
TS	22	16
NMSU	37	17
Butler	59	29
WVU	25	10
ND	18	0
JMU	36	32
SU	42	25
RU	8	11
LS	70	25
SDSU	46	28
UTRGV	44	11
OU	33	20
Total	579	277

SECOND CHANCE POINTS VS. OPPONENT

Game	UT	Opponent
SEMO	29	2
Lamar	17	12
DePaul	22	5
TS	13	7
NMSU	25	4
Butler	21	9
WVU	26	6
ND	17	7
JMU	4	8
SU	19	1
RU	13	8
LS	27	7
SDSU	24	7
UTRGV	18	2
OU	17	23
Total	292	108

FAST BREAK POINTS VS. OPPONENT

Game	UT	Opponent
SEMO	26	8
Lamar	14	4
DePaul	14	6
TS	15	3
NMSU	4	0
Butler	6	2
WVU	2	4
ND	10	21
JMU	26	14
SU	12	9
RU	8	7
LS	24	0
SDSU	19	4
UTRGV	14	11
OU	10	1
Total	204	94

POINTS IN THE PAINT VS. OPPONENT

Game	UT	Opponent
SEMO	86	18
Lamar	48	30
DePaul	62	24
TS	38	16
NMSU	44	20
Butler	54	34
WVU	36	38
ND	24	34
JMU	38	36
SU	40	16
RU	36	24
LS	70	14
SDSU	60	30
UTRGV	52	14
OU	26	34
Total	714	383

TEXAS BASKETBALL GAME NOTES | **NOTEBOOK**

THE 51ST SEASON

• Texas tips off its 51st season of intercollegiate basketball when it faces Southeast Missouri State on November 10, 2024. The Longhorns hold an all-time record of 1216-440 [.731] in their previous 50 years of competition. UT played its first varsity basketball contest on Nov. 26, 1974 and recorded a 68-17 win at Huston-Tillotson.

THE 2023-24 SEASON

- In the 2023-24 season Texas won 33 games, their most in a season since the 1985-86 season. The Longhorns won the Big 12 Tournament Championship, marking their third straight conference championship. Texas advanced to the Elite Eight for the third time in the last four seasons. Madison Booker earned WBCA All-America honors and was named the Cheryl Miller Small Forward of the Year. Booker was also selected Big 12 Player of the Year and Big 12 Freshman of the Year.
- Texas is just one of five programs in the history of the Associated Press women's basketball poll to make 500 or more all-time appearances. The Longhorns accomplished the milestone on March 14, 2016. Texas joined Tennessee and Georgia as one of only three programs to accomplish the feat. Stanford and UConn since have also reached 500 appearances. The AP poll for women's basketball began in 1976.

AND THE SEC PRESEASON SURVEY SAYS...

- · The University of Texas women's basketball team was picked to finish second in the SEC by both the media and coaches.
- Madison Booker was selected Preseason Co-Player of the Year by the media and Preseason Player of the Year alone by the coaches.

NO. 5 RECRUITING CLASS FOR 2024

 Head coach Vic Schaefer has signed what is the No. 5 recruiting class for 2024. The class features Justice Carlton (Katy, Texas, ESPN No. 7 recruit), Jordan Lee (Stockton, Calif., ESPN No. 8 recruit) and Bryanna Preston (Jonesboro, Ga., ESPN No. 38 ranked recruit.

Justice Carlton - Katy, Texas - 6-1 F

- McDonalds All-American
- · Averaged 25 points/10 rebounds in the 2022-23
- · First Team All-State Honors.
- · Holds high school school records points in a game (46), rebounds in a game (23) and blocks in a game

Jordan Lee - Stockton, Calif. - 6-0 G

- McDonalds All-American
- · Averaged 20.1 points, 2.7 assists, 7.4 rebounds per game in 2022-23 season.
- First Team All-State Honors.
- · Also exceled in track and field and won state championships in 800m and 1600m

Bryanna Preston - Jonesboro, Ga. - 5-9 G

- Averaged 18.7 points, 6.7 assists, 3.6 rebounds and 2.2 steals per game in 2022-23 season.
- First Team All-State Honors.
- · Led HS team to state championship in 2021-22 season.

Texas recruiting class rankings under head coach Vic Schaefer

2024: No. 5

2023: No. 10

2022: No. 15

2021: No. 4

BOOKER EFFICIENCY

Madison Booker is averaging 15.7 points in 26.7 minutes per game this season.

- Shooting 51.8 percent from the field
- Shooting 48.1 percent from 3-point range
- Shooting 87.5 percent from the free-throw line

NEWCOMER KYLA OLDACRE

Transfer Kyla Oldacre (Miami) has made a significant impact already for Texas.

- Averaging 11.0 points and 6.6 rebounds per game
 Scored 21 points and grabbed 14 rebounds in her first game with Texas
- 13 points off the bench in game at Notre Dame.
- 12 points in the win on the road at Oklahoma.
- · Has scored in double figures in eight games.

WINNING THE GULF COAST SHOWCASE

The Longhorns won the Gulf Coast Showcase Nov. 29-Dec. 1 in Estero, Florida with wins over New Mexico State, Butler and then No. 10 West Virginia

- · Rori Harmon was named the tournament MVP
- · Madison Booker was also selected to the All-Tournament Team.
- · Freshman Justice Carlton scored 30 points in the Texas win over Butler.

CARLTON NATIONAL FRESHMAN OF THE WEEK

Justice Carlton was named the USBWA National Freshman of the Week on Dec. 3. Carlton helped the Longhorns go 3-0 to win the Gulf Coast Showcase.

• Against Butler Carlton scored 30 points on 12-15 shooting from the field. In the championship game of the tournament Carlton scored 10 points and had a key steal in the final seconds to secure the victory for Texas.

JORDAN LEE GOES OFF

In the Longhorns win at James Madison on Dec. 8, freshman Jordan Lee connected on 6-of-6 3-pointers and scored 20 points off the bench. Lee made 4-of-5 threes in the win at Oklahoma.

WINNING WITH SHAY HOLLE

Shay Holle has played in 147 games a Texas record for games played in the NCAA Era. She is 3 wins away from becoming the winningest player in school history.

Texas WBB W-L records

In games Shay Holle has played: 117-30 (.794) In games Shay Holle has started 57-12 (.823)

TEXAS BASKETBALL GAME NOTES | NOTEBOOK

Jones

Moore

vs. SEMO Harmon Booker Holle Moore Jones vs. Lamar Harmon Lee Holle Moore Jones at DePaul Harmon Booker Holle Moore Jones vs. Tarleton State Harmon Booker Holle Moore Jones vs. NMSU Harmon Booker Holle Moore Jones vs. WVU Harmon Booker Holle Moore Jones at ND Harmon Booker Holle Moore Jones at JMU Harmon Booker Holle Moore Jones at JMU Harmon Booker Holle Moore Jones					
05140		Б			
vs. SEMO	Harmon	Booker	Holle	Moore	Jones
vs. Lamar	Harmon	Lee	Holle	Moore	Jones
at DePaul	Harmon	Booker	Holle	Moore	Jones
vs. Tarleton State	Harmon	Booker	Holle	Moore	Jones
vs. NMSU	Harmon	Booker	Holle	Moore	Jones
vs. WVU	Harmon	Booker	Holle	Moore	Jones
at ND	Harmon	Booker	Holle	Moore	Jones
at JMU	Harmon	Booker	Holle	Moore	Jones
SU	Harmon	Booker	Holle	Moore	Jones
RU	Harmon	Booker	Holle	Moore	Jones
LS	Harmon	Booker	Holle	Moore	Jones
SDSU	Harmon	Booker	Holle	Lee	Jones
UTRGV	Harmon	Booker	Holle	Lee	Jones

Holle

SERIES HISTORY VS. ARKANSAS

Harmon Booker

ARKANSAS [22-3]

OU

01-29-81 N W 110-61

01-30-82 N W 68-53

02-21-83 H W 89-67

03-13-83 H W 80-54 01-16-84 H W 89-63

02-18-84 A W 71-70

01-12-85 A W 85-60

02-12-85 H W 89-71

03-07-85 N W 104-62

01-07-86 H W 75-44

02-08-86 A W 75-57

01-06-87 A W 59-56

02-03-87 H W 91-96

03-07-87 N W 72-70

01-05-88 A W 89-70

02-06-88 H W 84-54

01-07-89 H W 104-67

02-07-89 A W 87-67

03-11-89 N W 101-99

01-24-90 A W 84-75

02-23-90 H L 77-82

02-23-90 H L 77-82 01-08-91 A L 61-76

02-09-91 H L 68-73

03-25-03 N W 67-50

12-20-15 N W 61-50

TEXAS BASKETBALL GAME NOTES | ROSTERS & STAFF

NUI	WERICAL	
#	NIAME	

#	NAME	POS.	HT.	CLASS	HOMETOWN	HIGH SCHOOL/PREVIOUS SCHOOL
00	Kyla Oldacre	F	6-6	Jr.	Mason, Ohio	William Mason/Miami
1	Bryanna Preston	G	5-9	Fr.	Jonesboro, Ga.	Wesleyan
3	Rori Harmon	G	5-6	Sr.	Houston, Texas	Cypress Creek
5	Laila Phelia	G	6-0	Sr.	Cincinnati, Ohio	Mount Notre Dame/Michigan
7	Jordan Lee	G	6-0	Fr.	Stockton, Calif.	Saint Mary's
10	Shay Holle	G	6-0	Sr.	Austin, Texas	Westlake
11_	Justice Carlton	F	6-1	Fr.	Katy, Texas	Seven Lakes
13	Jordana Codio	G	6-1	Jr.	Winter Garden, Fla.	Montverde Academy
23	Aaliyah Moore	F	6-1	Sr.	Moore, Okla.	Moore
25	Sarah Graves	G	5-9	Jr.	Keller, Texas	Keller
32	Ndjakalenga Mwenentanda	F	6-2	Jr.	Sioux Falls, S.D.	Washington
35	Madison Booker	F	6-1	So.	Ridgeland, Miss.	Germantown
44	Taylor Jones	F	6-4	Sr.	Forney, Texas	Dallas Christian School/Oregon State
50	Abbie Boutilier	С	6-9	So.	Flower Mound, Texas	Flower Mound

ALPHABETICAL

35	Madison Booker	F	6-1	So.	Ridgeland, Miss.	Germantown
50	Abbie Boutilier	С	6-9	So.	Flower Mound, Texas	Flower Mound
11	Justice Carlton	F	6-1	Fr.	Katy, Texas	Seven Lakes
13	Jordana Codio	G	6-1	Jr.	Winter Garden, Fla.	Montverde Academy
25	Sarah Graves	G	5-9	Jr.	Keller, Texas	Keller
3	Rori Harmon	G	5-6	Sr.	Houston, Texas	Cypress Creek
10	Shay Holle	G	6-0	Sr.	Austin, Texas	Westlake
44	Taylor Jones	F	6-4	Sr.	Forney, Texas	Dallas Christian School/Oregon State
22	Jordan Lee	G	6-0	Fr.	Stockton, Calif.	Saint Mary's
23	Aaliyah Moore	F	6-1	Sr.	Moore, Okla.	Moore
32	Ndjakalenga Mwenentanda	F	6-2	Jr.	Sioux Falls, S.D.	Washington
00	Kyla Oldacre	F	6-6	Jr.	Mason, Ohio	William Mason/Miami
5	Laila Phelia	G	6-0	Sr.	Cincinnati, Ohio	Mount Notre Dame/Michigan
1	Bryanna Preston	G	5-9	Fr.	Jonesboro, Ga.	Wesleyan
	•					•

COACHING STAFF

Head Coach: Vic Schaefer, 5th Season [Texas A&M, '84]

Record at Texas: 123-33 [fifth season]
Record at Mississipi State: 221-62 [eight seasons]

Career Record: 424-205 [20th season]

Associate Head Coach: Elena Lovato, 3rd Season, [Missouri Southern State '05]

Assistant Coach: Lindsay Wisdom-Hylton, 3rd Season [Purdue, 09] **Assistant Coach:** Blair Schaefer, 3rd, 5th overall [Mississippi State, '18]

SUPPORT STAFF

Director of Basketball Operations: Tory Teykl Director of Player Development: Sydney Carter Sports Performance Coach: Zack Zillner Assistant Athletic Trainer: Cheyanne Goyen Administrative Associate: Dennis Colwell Communications Director: Jeremy Rosenthal

PRONUNCIATION GUIDE

Shay Holle	. Holly
Aaliyah Moore	
Ndjakalenga Mwenentanda	. JACK-EL-ENGA, MWEN-EN-TANDA
Bryanna Preston	. BRY-ONN-AH
Laila Phelia	. LAY-LUH FEEL-YUH
Kyla Oldacre	. OLD-ACRE (as in plot of land)

2024-25 TEXAS WOMEN'S BASKETBALL



00 KYLA **OLDACRE** 6-6 • JR • F MASON, OHIO



BRYANNA PRESTON 5-9 • FR • G JONESBORO, GA.



RORI HARMON 5-6 • SR • G HOUSTON, TEXAS



LAILA **PHELIA** 6-0 • SR • G CINCINNATI, OHIO




JORDAN LEE 6-0 • FR • G STOCKTON, CALIF.



SHAY HOLLE 5-10 • SR • G AUSTIN, TEXAS



JUSTICE CARLTON 6-1 • FR • F KATY, TEXAS



CODIO 6-1 • JR • G WINTER GARDEN, FLA.



23 AALIYAH **MOORE** 6-1 • SR • F MOORE, OKLA.



SARAH 25 GRAVES 5-9 • JR • G KELLER, TEXAS



NDJAKALENGA 35 MADISON MWENENTANDA 6-2 • JR • G SIOUX FALLS, S.D.



BOOKER 6-1 • SO • F RIDGELAND, MISS.



TAYLOR **IONES** 6-4 • SR • F FORNEY, TEXAS



50 ABBIE BOUTILIER 6-9 • SO • C FLOWER MOUND, TEXAS



VIC **SCHAEFER** HEAD COACH



ELENA LOVATO ASSOCIATE HEAD COACH



LINDSAY WISDOM-HYLTON ASSISTANT COACH



BLAIR SCHAEFER ASSISTANT COACH



CARTER DIRECTOR OF **PLAYER** DEVELOPMENT



TORY TEYKL DIRECTOR OF **OPERATIONS**







TEXAS BASKETBALL GAME NOTES | 2024-25 SEASON STATISTICS

ALL GAMES

Game Records						
Record	Overall	Home	Away	Neutral		
ALL GAMES	14-1	7-0	4-1	3-0		
CONFERENCE	1-0	0-0	1-0	0-0		
NON CONFEDENCE	12.1	7.0	2.1	3.0		

_	Score by Periods						
I	Team	1st	2nd	3rd	4th	ОТ	тот
	Texas	351	353	336	321	2	1363
	Opponents	197	202	201	226	12	838

Team Box Score

NI.a	Places				Total		3-Poi	nt	F-Thr	ow		Rebo	unds	;								
NO.	Player	GP-GS	MIN	AVG	FG-FGA	FG%	3FG-3FGA	3FG%	FT-FTA	FT%	OFF	DEF	TOT	AVG	PF	DQ	Α	то	BLK	STL	PTS	AVG
35	BOOKER, Madison	14-14	373:34	26.7	86-166	.518	13-27	.481	35-40	.875	25	61	86	6.1	32	0	42	22	7	20	220	15.7
44	JONES, Taylor	15-15	284:07	18.9	74-112	.661	0-0	.000	28-41	.683	44	51	95	6.3	35	1	7	21	27	15	176	11.7
00	OLDACRE, Kyla	15-0	278:26	18.6	53-78	.679	0-0	.000	60-81	.741	54	46	100	6.7	43	3	6	22	18	13	166	11.1
3	HARMON, Rori	15-15	385:20	25.7	58-144	.403	4-21	.190	33-40	.825	10	42	52	3.5	15	0	95	28	1	41	153	10.2
11	CARLTON, Justice	15-0	226:50	15.1	52-97	.536	2-9	.222	23-29	.793	19	35	54	3.6	21	0	7	9	9	14	129	8.6
23	MOORE, Aaliyah	13-13	228:27	17.6	33-66	.500	0-3	.000	33-47	.702	20	31	51	3.9	33	2	8	22	2	16	99	7.6
10	HOLLE, Shay	15-15	331:03	22.1	33-89	.371	13-46	.283	22-29	.759	12	24	36	2.4	27	1	26	15	11	15	101	6.7
7	LEE, Jordan	15-3	254:51	17.0	37-79	.468	18-36	.500	8-11	.727	9	11	20	1.3	22	0	14	12	1	12	100	6.7
5	PHELIA, Laila	8-0	155:21	19.4	15-37	.405	2-16	.125	17-19	.895	8	9	17	2.1	14	0	8	10	0	9	49	6.1
1	PRESTON, Bryanna	15-0	223:41	14.9	33-68	.485	1-9	.111	22-32	.688	6	13	19	1.3	20	0	35	13	2	19	89	5.9
32	MWENENTANDA, Ndjakalenga	14-0	188:49	13.5	23-52	.442	1-9	.111	6-10	.600	11	16	27	1.9	22	0	11	20	7	15	53	3.8
13	CODIO, Jordana	11-0	72:34	6.6	11-23	.478	2-6	.333	2-3	.667	4	6	10	0.9	11	0	2	6	0	5	26	2.4
25	GRAVES, Sarah	6-0	21:55	3.7	0-7	.000	0-3	.000	2-2	1.000	1	0	1	0.2	2	0	2	0	0	2	2	0.3
Tea	m										29	27	56					3				
Tot	al	15	3025		508-1018	.499	56-185	.303	291-384	.758	252	372	624	41.6	297	7	263	203	85	196	1363	90.9
Op	ponents	15	3025		294-775	.379	59-210	.281	191-267	.715	136	300	436	29.1	351	8	145	383	29	101	838	55.9

Team Statistics

	TX	OPI
Scoring	1363	838
Points per game	90.9	55.9
Scoring margin	+35.0	-
Field goals-att	508-1018	294-775
Field goal pct	.499	.379
3 point fg-att	56-185	59-210
3-point FG pct	.303	.281
3-pt FG made per game	3.7	3.9
Free throws-att	291-384	191-267
Free throw pct	.758	.715
F-Throws made per game	19.4	12.7
Rebounds	624	436
Rebounds per game	41.6	29.1
Rebounding margin	+12.5	-
Assists	263	145
Assists per game	17.5	9.7
Turnovers	203	383
Turnovers per game	13.5	25.5
Turnover margin	+12.0	
Assist/turnover ratio	1.3	0.4
Steals	196	101
Steals per game	13.1	6.7
Blocks	85	29
Blocks per game	5.7	1.9
Winning streak	7	
Home win streak	7	
Attendance	46317	24988
Home games-Avg/Game	7-6617	5-4998
Neutral site-Avg/Game	-	3-400

Team Results

Date	Opponent		Score	Att.
11/10/2024	Southeast Mo. St.	W	119-47	6878
11/13/2024	Lamar University	W	95-58	6243
11/17/2024	at DePaul	W	91-61	1725
11/20/2024	Tarleton St.	W	83-41	6173
11/29/2024	vs New Mexico St.	W	90-50	332
11/30/2024	vs Butler	W	94-59	412
12/01/2024	vs West Virginia	W	78-73	457
12/05/2024	at Notre Dame	Lot	70-80	9149
12/08/2024	at James Madison	W	93-62	3361
12/11/2024	Southern U.	W	97-39	6460
12/15/2024	at Richmond	W	65-54	2714
12/17/2024	La Salle	W	111-49	6386
12/22/2024	South Dakota St.	W	103-57	7020
12/29/2024	UTRGV	W	94-35	7157
01/02/2025	at Oklahoma	w	80-73	8039

TEXAS BASKETBALL GAME NOTES | 2024-25 SEASON STATISTICS

GAME BY GAME

				Total		3-Point	ers	Free thi	ows		Rebo	unds								
Opponent	Date	Score		FG-FGA	PCT	3FG-3FGA	PCT	FT-FTA	PCT	OFF	DEF	TOT	AVG	PF	Α	то	BLK	STL	PTS	AVG
Southeast Mo. St.	11/10/2024	119-47	W	48-82	.585	2-9	.222	21-30	.700	19	40	59	59.0	18	27	16	6	19	119	119.0
Lamar University	11/13/2024	95-58	W	32-62	.516	5-12	.417	26-33	.788	14	13	27	43.0	21	20	10	2	17	95	107.0
at DePaul	11/17/2024	91-61	W	39-76	.513	0-7	.000	13-22	.591	23	22	45	43.7	24	18	15	5	11	91	101.7
Tarleton St.	11/20/2024	83-41	W	30-62	.484	3-11	.273	20-23	.870	14	23	37	42.0	14	13	14	8	16	83	97.0
vs New Mexico St.	11/29/2024	90-50	W	32-60	.533	4-17	.235	22-31	.710	16	22	38	41.2	25	12	15	3	11	90	95.6
vs Butler	11/30/2024	94-59	W	34-67	.507	4-12	.333	22-30	.733	20	21	41	41.2	24	16	14	3	14	94	95.3
vs West Virginia	12/01/2024	78-73	W	25-58	.431	2-9	.222	26-33	.788	18	19	37	40.6	26	10	15	1	5	78	92.9
at Notre Dame	12/05/2024	70-80	Lot	27-73	.370	8-24	.333	8-11	.727	19	27	46	41.3	17	15	23	4	8	70	90.0
at James Madison	12/08/2024	93-62	W	34-63	.540	9-17	.529	16-19	.842	6	28	34	40.4	16	21	13	11	13	93	90.3
Southern U.	12/11/2024	97-39	W	29-57	.509	3-15	.200	36-45	.800	15	34	49	41.3	15	19	11	10	6	97	91.0
at Richmond	12/15/2024	65-54	W	29-69	.420	2-12	.167	5-10	.500	16	21	37	40.9	15	15	11	5	9	65	88.6
La Salle	12/17/2024	111-49	W	44-82	.537	3-12	.250	20-30	.667	26	31	57	42.3	16	20	10	7	19	111	90.5
South Dakota St.	12/22/2024	103-57	W	41-76	.539	4-11	.364	17-19	.895	18	27	45	42.5	17	25	7	10	12	103	91.5
UTRGV	12/29/2024	94-35	W	35-70	.500	3-11	.273	21-26	.808	17	27	44	42.6	20	18	11	6	21	94	91.6
at Oklahoma	01/02/2025	80-73	W	29-61	.475	4-6	.667	18-22	.818	11	17	28	41.6	29	14	18	4	15	80	90.9
Total		1363		508-1018	.499	56-185	.303	291-384	.758	252	372	624	41.6	297	263	203	85	196	1363	90.9
Opponents		838		294-775	.379	59-210	.281	191-267	.715	136	300	436	29.1	351	145	383	29	101	838	55.9

Texas Averages

· CXUS / II	ciages									
Games Played	Points/ game	FG Pct	3FG Pct	FT Pct	Rebounds/ game	Assists/ game	Turnovers/ game	Assist/Turnover ratio	Steals/ game	Blocks/ game
15	90.9	49.9	30.3	75.8	41.6	17.5	13.5	1.3	13.1	5.7

NCAA TEAM RANKINGS

Statistic	National Rank	Conference Rank	Value	National Leader	Value	Conference Leader	Value
Assist/Turnover Ratio (353 ranked)	22	5	1.30	UConn	2.01	Kentucky	1.59
Assists Per Game (353 ranked)	30	6	17.5	Kansas St.	22.9	Oklahoma	22.4
Bench Points Per Game (353 ranked)	2	2	38.6	South Carolina	42.9	South Carolina	42.9
Blocks Per Game (353 ranked)	15	5	5.7	Kentucky	8.0	Kentucky	8.0
Field Goal Percentage (353 ranked)	4	1	49.9	Kansas St.	51.0	Texas	49.9
Field Goal Percentage Defense (353 ranked)	89	9	37.9	Kansas St.	31.4	Mississippi St.	33.1
Fouls Per Game (353 ranked)	324	15	19.8	NC State	11.9	Arkansas	12.9
Free Throw Attempts Per Game (353 ranked)	2	1	25.60	Michigan St.	25.71	Texas	25.60
Free Throw Percentage (353 ranked)	41	4	75.8	Kent St.	83.6	Kentucky	80.8
Free Throws Made Per Game (353 ranked)	1	1	19.40	Texas	19.40	Texas	19.40
Rebound Margin (353 ranked)	7	3	12.5	UCLA	19.1	Oklahoma	18.1
Rebounds (Defensive) Per Game (353 ranked)	188	13	24.8	Oklahoma	33.9	Oklahoma	33.9
Rebounds (Offensive) Per Game (353 ranked)	10	5	16.8	Tennessee	21.6	Tennessee	21.6
Rebounds Per Game (348 ranked)	40	10	41.60	Oklahoma	50.50	Oklahoma	50.50
Scoring Defense (353 ranked)	35	5	55.9	Ole Miss	47.5	Ole Miss	47.5
Scoring Margin (349 ranked)	2	1	35.0	Kansas St.	35.1	Texas	35.0
Scoring Offense (353 ranked)	4	3	90.9	Tennessee	98.2	Tennessee	98.2
Steals Per Game (353 ranked)	15	4	13.1	Longwood	15.5	Tennessee	14.6
Three Point Attempts Per Game (353 ranked)	345	15	12.3	Tennessee	36.5	Tennessee	36.5
Three Point Percentage (353 ranked)	205	15	30.3	Notre Dame	42.9	Missouri	38.7
Three Point Percentage Defense (353 ranked)	99	8	28.1	Bradley	20.6	Kentucky	25.0
Three Pointers Per Game (353 ranked)	332	16	3.7	Tennessee	12.2	Tennessee	12.2
Turnover Margin (353 ranked)	4	2	12.00	Col. of Charleston	12.73	Tennessee	12.62
Turnovers Forced Per Game (353 ranked)	9	2	25.53	Tennessee	27.38	Tennessee	27.38
Turnovers Per Game (353 ranked)	33	5	13.5	Minnesota	9.3	South Carolina	11.8
Winning Percentage (350 ranked)	8	3	93.3	7 teams tied	100.0	LSU Tennessee	100.0 100.0



TROPHY CASE

- 2023 Big 12 Coach of the Year
- 2022 Texas Association of Basketball Coaches Division I Coach of the Year
- 2019 espnW National Coach of the Year
- 2019 SEC Coach of the Year [Associated Press & SEC Coaches]
- 2018 Naismith National Coach of the Year
- 2018 WBCA National Coach of the Year
- 2018 USBWA National Coach of the Year
- 2018 College Sports Madness National Coach of the Year
- 2018 SEC Coach of the Year [Associated Press & SEC Coaches]
- 2017 WBCA Region Coach of the Year
- 2017 Naismith National Coach of the Year Finalist
- 2017 ESPY [Best Upset]
- 2015 Associated Press SEC Coach of the Year & SEC Coaches' Co-Coach of the Year
- 2015 Naismith National Coach of the Year Semifinalist
- 2009 BasketballScoop.com Assistant Coach of the Year
- 1996 Southland Conference Coach of the Year

VIC SCHAEFER

Two-Time National Coach of the Year Vic Schaefer is 123-33 in four seasons as the head coach of the Texas Longhorns. The 2024-25 season will mark his 20th season as a head coach and 40th season in coaching.

Schaefer, a Texas native who has spent 25 of his 39 years in coaching within the state of Texas and 29 years in the Southwest, is the fifth head coach in program history.

In 19 seasons as a collegiate head coach, which also includes eights seasons at Mississippi State and seven seasons at Sam Houston State, Schaefer now owns a career record of 424-205.

In the 2023-24 season Texas won 33 games, their most in a season since the 1985-86 season. The Longhorns won the Big 12 Tournament Championship, marking their third straight conference championship. Texas advanced to the Elite Eight for the third time in the last four seasons. Madison Booker earned WBCA All-America honors and was named the Cheryl Miller Small Forward of the Year. Booker was also selected Big 12 Player of the Year and Big 12 Freshman of the Year.

In the 2022-23 season the Longhorns went 26-10 and captured the Big 12 regular season title, their first regular season crown since the 2003-04 season. Schaefer earned Big 12 Coach of the Year honors. Rori Harmon earned All-America honorable mentions honors and was selected the Big 12 Defensive Player of the Year and an All-Big 12 First Team honoree. Joining Harmon the All-Big 12 First Team was DeYona Gastona. Shaylee Gonzales earned Big 12 Newcomer of the Year and a spot on the All-Big 12 Second Team. Amina Muhammad earned selection to the Big 12 All Freshman Team.

The Longhorns put together a historic 2021-22 campaign during Schaefer's second year on the Forty Acres, culminating in the program claiming its first Big 12 Championship Title since 2003 and making a second-consecutive run to the Elite Eight round of the NCAA Tournament.

UT finished the season 29-7 overall, which marked its highest win total since the 2015-16 season, and finished as the No. 6-ranked team in the county in the final Associated Press Top-25 poll, its highest finish since the 2003-04 season.

Entering the Phillips 66 Big 12 Championship in Kansas City as the No. 3 seed, the Longhorns earned victories over Kansas State, No. 2-seeded lowa State and top-seeded Baylor to capture the crown. The Longhorns' victory over the Lady Bears snapped a 13-game losing streak dating back to Feb. 20, 2017.

With its automatic bid, Texas earned a No. 2 seed in the NCAA Tournament and the right to host the regional rounds. The Longhorns took down No. 15 seed Fairfield in the opening round before defeating No. 7 seed Utah in the Round of 32, in what was the final game played inside the historic Frank Erwin Center.

Securing a trip the Sweet Sixteen in Spokane, Wash., the Longhorns earned a wire-to-wire victory over No. 5 seed Ohio State to punch a ticket to their second-straight Elite Eight, where they fell just short of the Final Four with a narrow 59-50 loss to No. 1 seed Stanford. UT's back-to-back appearances in the regional final was their first repeat appearance since the Longhorns made five-straight Elite 8 appearances from 1986-90.

As a head or assistant coach, Schaefer has now been a part of one NCAA Championship, three NCAA Championship Games, four Final Fours, Eight Elite Eights and 11 Sweet 16s. Schaefer has led his teams to an astounding five-straight Elite Eight appearances and has made the Sweet Sixteen in six-straight years dating back to the 2015-16 season.

Four Longhorns received All-Big 12 recognition in 2021-22 under Schaefer's watch, highlighted my freshman phenom point guard Rori Harmon, who was tabbed the Big 12 Freshman of the Year and named to the All-Big 12 Second Team, All-Defensive Team and All-Freshman Team. Senior guard Joanne Allen-Taylor earned a spot on the All-Big 12 Second Team while senior center Lauren Ebo and junior guard Aliyah Matharu received All-Big 12 Honorable Mention.

Harmon also garnered plenty of national attention as she put together one of the best seasons by a freshman in school history. The Houston native received All-America Honorable Mention honors from the Associated Press and the Women's Basketball Coaches Association, becoming the first freshman in school history to earn All-American status from either organization.

Harmon finished the 2021-22 season with 180 total assists which ranked No. 17 in the NCAA and broke the school record for single-season assists by a freshman. She also led the Big 12, ranked No.17 nationally with 86 steals on the year which placed her at the No. 2 spot in program history for single-season steals by a freshman.

Schaefer made quite an impression during his initial campaign on the Forty Acres by leading the Longhorns to

TEXAS BASKETBALL GAME NOTES | VIC SCHAEFER FILE

21 wins in 2020-21 as well as to the program's 10th all-time NCAA Elite Eight (first since 2016). With a magical run through the NCAA Tournament, that included victories over No. 2-seed Maryland, No. 3-seed UCLA and No. 11-seed Bradley, Schaefer became just the ninth coach in Division I history to lead two different programs to the Elite Eight.

During the 2020-21 season, Schaefer helped mentor No. 1 WNBA Draft pick (Dallas Wings – first Texas player to be the top selection) and 2021 USBWA and WBCA (honorable mention) All-America center Charli Collier. The Mont Belvieu, Texas, native averaged 19.0 points and 11.3 rebounds per game, making her just the second Longhorn to average a double-double in multiple years (Retha Swindell; 1976-77 & 1977-78). She recorded 19 double-doubles, the second-most of any Division I player, and ranked in the top-15 nationally in field goals made (211), final points (590), free throws made (153), minutes played (1010:31), offensive rebounds per game (4.4) and rebounds (35). Collier also scored at least 20 points on 17 occasions, the second-most of any Big 12 player.

Schaefer also boasted four All-Big 12 Conference selections as Collier received unanimous first-team recognition, while guards Joanne Allen-Taylor, Celeste Taylor and Kyra Lambert all reaped honorable mention All-Big 12 accolades.

Before coming to Texas, Schaefer spent eight seasons as the head coach at Mississippi State (2011-20), where he led the Bulldogs to a 221-62 [.781] record and five NCAA Tournament berths, including two NCAA Championship Game appearances. Under his direction, Mississippi State won the program's first SEC regular-season championship and SEC Tournament championship and made five consecutive appearances in the SEC Tournament Championship Game, tying the University of Tennessee's record for consecutive tournament final appearances.

As a head or assistant coach, Schaefer has now been a part of one NCAA Championship, three NCAA Championship Games, four Final Fours, seven Elite Eights and 10 Sweet 16s.

Schaefer's last seven teams at Mississippi State won 20 or more games, including 30-win campaigns in three of the last four years. Under his leadership, the Bulldogs posted a school record for victories each season from 2014-18, capped by a nation-best 37-2 mark during the 2017-18 run to the NCAA Championship Game.

In 2019, Schaefer was the SEC Coach of the Year and the espnW National Coach of the Year. In 2018, he was named the Naismith National Coach of the Year and earned the same accolade from the USBWA, WBCA and College Sports Madness, in addition to being selected as the SEC Coach of the Year.

During his time in Starkville, Schaefer mentored a pair of All-Americans in Teaira McCowan and Victoria Vivians, who finished their careers as two of the most decorated players in program history. McCowan was the 2019 SEC Player of the Year and a two-time WBCA All-American. Vivians was a 2018 Associated Press All-American and won the Ann Meyers Drysdale Award as the nation's top shooting guard that same year.

Schaefer's success quickly translated to the stands, as Mississippi State was one of the national leaders in attendance in each of his final seven seasons. The top-20 largest crowds in school history occurred during his time at the helm. In 2018-19, Mississippi State set program records for total attendance [143,578] and average attendance [8,446], which ranked fourth and fifth in the country, respectively. The Bulldogs were 118-17 [.874] inside Humphrey Coliseum during his tenure.

During the summer of 2019, he was tabbed an assistant coach for the USA Basketball women's team at the Pan American Games in Lima, Peru, helping the team win the silver medal. That same summer, his Mississippi State squad represented Team USA at the World University Games in Naples, Italy, earning a silver medal at that event, as well. In 2007, he became the first associate head coach to be named head coach of the United States William Jones Cup Team, guiding the team to a bronze medal in Taipei, Taiwan.

Schaefer spent nine years as associate head coach to Gary Blair at Texas A&M. Nicknamed the "Secretary of Defense," Schaefer's teams consistently placed atop the Big 12 rankings in turnovers forced, steals and turnover margin. In 2011, the Aggies won the National Championship in the program's first trip to the Final Four.

Schaefer was also part of Texas A&M squads that won two Big 12 Tournament titles [2010 & 2008] and the conference regular-season title in 2007.

Schaefer accompanied Blair to Texas A&M following a six-year stint as associate head coach at Arkansas from 1997-2003. During that run, he helped the Razorbacks to four NCAA Tournament appearances, including a Final Four berth in his inaugural season.

Schaefer went to Arkansas after serving as head women's coach at Sam Houston State from 1990-97. In 1996, he was tabbed the Southland Conference Coach of the Year after leading the Bearkats to their most wins in a decade [18]. During his first year with the program, he coached Sierena Autman to Southland Conference Player of the Year accolades.

A native of Austin, Texas, Schaefer served as a men's assistant coach at Sam Houston State [1987-89] between stints as the assistant boys' basketball coach and head tennis coach at Houston's Milby High School. As a player, Schaefer was an all-state performer in basketball, football and baseball at Houston Lutheran High School before going on to play two seasons of collegiate basketball at Alvin Community College. He graduated from Texas A&M in 1984.

Schaefer and his wife, Holly, who played basketball at Arkansas State and later served as an assistant coach at UT Arlington, have twin children, Blair and Logan, both of whom graduated from Mississippi State during the 2017-18 year. Blair Schaefer currently serves as Texas' Assistant Coach.

Coaching history for Vic Schaefer

2020-present	Texas	Head Coach
2011-20	Mississippi State	Head Coach
2003-11	Texas A&M	Associate Head Coach
1997-03	Arkansas	Associate Head Coach
1990-97	Sam Houston State	Head Coach
1989-90	Milby HS (Houston)	Assistant Boys Coach
1987-89	Sam Houston State	Assistant Men's Coach
1985-87	Milby HS (Houston)	Assistant Boys Coach



#00 · KYLA OLDACRE

Jr. • F • 6-6
Mason, Ohio • William Mason
Major: Human Dimensions of Organizations

NOTES ON OLDACRE

- Played her freshman season at Miami
- Season high six blocked shots vs. Wake Forest
- Scored 11 points and grabbed 6 rebounds against Baylor
- 2022 McDonald's All-American
- Scored 21 points and grabbed 14 rebounds in her first game for Texas.

GAME AND CAREER HIGHS

2024-25 GAME-BY-GAME

2024-25 Game Highs
Points21 (SEMO, 11/10/24)
Rebounds14 (SEMO, 11/10/24)
Assists2 (Oklahoma, 1/2/25)
Steals3 (UTRGV, 12/29/24)
Blocks4 (JMU, 12/8/24)
Field Goals8 (SEMO, 11/10/24)
3-Point FG
Free Throws9 (UTRGV, 12/29/24)

				Tot	:al	3-Pointe	ers	Free th	irows		Rebo	ound	5							
Opponent	Date	GS	MIN	FG-FGA	PCT	3FG-3FGA	PCT	FT-FTA	PCT	OFF	DEF	тот	AVG	PF	Α	то	BLK	STL	PTS	AVG
Southeast Mo. St.	11/10/2024		16:48	8-12	.667	0-0	.000	5-6	.833	6	8	14	14.0	2	0	2	1	1	21	21.0
Lamar University	11/13/2024		22:01	2-4	.500	0-0	.000	3-3	1.000	2	5	7	10.5	1	0	0	0	1	7	14.0
at DePaul	11/17/2024		17:20	3-4	.750	0-0	.000	3-6	.500	4	3	7	9.3	5	1	2	1	1	9	12.3
Tarleton St.	11/20/2024		21:26	3-3	1.000	0-0	.000	3-4	.750	3	7	10	9.5	1	1	2	1	0	9	11.5
vs New Mexico St.	11/29/2024		12:16	2-2	1.000	0-0	.000	2-3	.667	1	1	2	8.0	5	0	2	1	1	6	10.4
vs Butler	11/30/2024		14:29	3-7	.429	0-0	.000	4-4	1.000	3	0	3	7.2	4	0	1	0	0	10	10.3
vs West Virginia	12/01/2024		30:23	3-7	.429	0-0	.000	7-10	.700	6	1	7	7.1	3	0	1	1	0	13	10.7
at Notre Dame	12/05/2024		27:45	5-9	.556	0-0	.000	3-6	.500	6	2	8	7.3	1	0	4	3	0	13	11.0
at James Madison	12/08/2024		16:49	1-2	.500	0-0	.000	0-0	.000	2	3	5	7.0	3	0	1	4	1	2	10.0
Southern U.	12/11/2024		16:41	4-4	1.000	0-0	.000	8-9	.889	3	5	8	7.1	2	0	0	2	1	16	10.6
at Richmond	12/15/2024		05:34	2-2	1.000	0-0	.000	0-0	.000	1	0	1	6.5	2	0	0	0	0	4	10.0
La Salle	12/17/2024		20:44	7-10	.700	0-0	.000	4-8	.500	7	2	9	6.8	3	0	1	1	1	18	10.7
South Dakota St.	12/22/2024		11:17	1-3	.333	0-0	.000	3-4	.750	3	2	5	6.6	5	1	2	2	0	5	10.2
UTRGV	12/29/2024		23:55	6-6	1.000	0-0	.000	9-10	.900	2	5	7	6.6	2	1	1	0	3	21	11.0
at Oklahoma	01/02/2025		20:57	3-3	1.000	0-0	.000	6-8	.750	5	2	7	6.7	4	2	3	1	3	12	11.1
Totals		0	278:26	53-78	.679	0-0	.000	60-81	.741	54	46	100	6.7	43	6	22	18	13	166	11.1

C	Career Highs
Points	21 (SEMO, 11/10/24)
Rebounds	14 (SEMO 11/10/24)
Assists	2 (Jacksonville 11/9/23)
Steals	3 (North Carolina
1/5/23)	
Blocks6 (Wa	ake Forest 1/7/24)
Field Goals	9 (Virginia 2/6/23)
Free Throws	8 (Southern 12/11/24)

CAREER STATISTICS

OLDACRE, Kyla

				Field G	oals	3-Poi	nt	F-Thro	ws		Rebo	unds							Sco	ring
SEASO	N TEA	M GP-G	S MIN/AVG	FG-FGA	FG%	3FG-3FGA	3FG%	FT-FTA	FT%	OFF	DEF	TOT	AVG	PF-FO	Α	то	BLK	STL	PTS	AVG
2022-2	3 UM	23-0	263/11.5	36-79	.456	0-0	.000	19-27	.704	26	45	71	3.1	35-0	4	23	9	13	91	4.0
2023-2	4 UM	31-23	501/16.2	65-114	.570	0-0	.000	26-45	.578	60	77	137	4.4	56-1	15	34	27	15	156	5.0
2024-2	5 TX	15-0	278/18.6	53-78	.679	0-0	.000	60-81	.741	54	46	100	6.7	43-3	6	22	18	13	166	11.1
TOTAL	FOR T	X 15-0	278/18.6	53-78	.679	0-0	.000	60-81	.741	54	46	100	6.7	43-3	6	22	18	13	166	11.1
то	TAL	69-2	L 1043/15.1	154-271	.568	0-0	.000	105-153	.686	140	168	308	4.5	134-4	25	79	54	41	413	6.0



#1 • BRYANNA PRESTON

Fr. • G • 5-9
Jonesboro, Ga. • Wesleyan
Major: Kinesiology

NOTES ON PRESTON

- No. 38 ranked player in 2024 class by ESPN
- Helped high school team to 2021-22 state championship
- Earned Class 6A First Team All-State and 6A Best Passer Award

2024-25 GAME-BY-GAME

2024-25 Game Highs

Points11 (SEMO, 11/10/24)
Rebounds3 (SEMO, 11/10/24)
Assists6 (SDSU, 12/22/24)
Steals3 (Butler, 11/30/24)
Blocks1 (JMU 12/8/24)
Field Goals5 (SEMO, 11/10/24)
3-Point Field Goals1 (Butler 11/30/24)
Free Throws4 (NMSU, 11/29/24)

Career Highs

Points11 (SEMO, 11/10/24)
Rebounds3 (SEMO, 11/10/24)
Assists6 (SDSU, 12/22/24)
Steals3 (Butler, 11/30/24)
Blocks1 (JMU 12/8/24)
Field Goals5 (SEMO, 11/10/24)
3-Point Field Goals1 (Butler 11/30/24)
Free Throws4 (NMSU, 11/29/24)

#1 PRESTON, Bryanna

#I FRESTON,	D. yaa									_				_						
				Tota	al	3-Point	ers	Free th	irows		Rebo	unds	5							
Opponent	Date	GS	MIN	FG-FGA	PCT	3FG-3FGA	PCT	FT-FTA	PCT	OFF	DEF	тот	AVG	PF	Α	то	BLK	STL	PTS	AVG
Southeast Mo. St.	11/10/2024		19:18	5-10	.500	0-0	.000	1-2	.500	1	2	3	3.0	1	3	2	0	1	11	11.0
Lamar University	11/13/2024		21:50	3-6	.500	0-0	.000	3-4	.750	1	0	1	2.0	1	4	0	0	2	9	10.0
at DePaul	11/17/2024		11:07	2-3	.667	0-0	.000	1-1	1.000	0	0	0	1.3	2	1	2	0	0	5	8.3
Tarleton St.	11/20/2024		20:27	3-5	.600	0-0	.000	1-2	.500	1	1	2	1.5	1	0	1	1	3	7	8.0
vs New Mexico St.	11/29/2024		14:56	2-7	.286	0-3	.000	4-7	.571	2	1	3	1.8	4	1	0	0	1	8	8.0
vs Butler	11/30/2024		15:35	3-5	.600	1-1	1.000	3-4	.750	0	2	2	1.8	0	4	1	0	3	10	8.3
vs West Virginia	12/01/2024		06:01	0-1	.000	0-0	.000	0-0	.000	0	0	0	1.6	2	0	1	0	1	0	7.1
at Notre Dame	12/05/2024		00:37	0-0	.000	0-0	.000	0-0	.000	0	0	0	1.4	0	0	0	0	0	0	6.3
at James Madison	12/08/2024		17:24	0-4	.000	0-2	.000	2-2	1.000	0	2	2	1.4	3	4	2	1	1	2	5.8
Southern U.	12/11/2024		19:56	2-5	.400	0-2	.000	3-5	.600	0	1	1	1.4	2	3	0	0	0	7	5.9
at Richmond	12/15/2024		05:07	0-2	.000	0-0	.000	0-0	.000	0	0	0	1.3	0	1	0	0	1	0	5.4
La Salle	12/17/2024		23:30	5-6	.833	0-0	.000	1-1	1.000	0	2	2	1.3	1	5	0	0	0	11	5.8
South Dakota St.	12/22/2024		18:48	3-6	.500	0-0	.000	2-2	1.000	0	0	0	1.2	1	6	0	0	2	8	6.0
UTRGV	12/29/2024		19:20	4-6	.667	0-1	.000	1-2	.500	0	2	2	1.3	1	3	3	0	3	9	6.2
at Oklahoma	01/02/2025		09:46	1-2	.500	0-0	.000	0-0	.000	1	0	1	1.3	1	0	1	0	1	2	5.9
Totals		0	223:41	33-68	.485	1-9	.111	22-32	.688	6	13	19	1.3	20	35	13	2	19	89	5.9

CAREER STATISTICS

PRESTON, Bryanna

					Field G	ioals	3-Poir	nt	F-Thr	ows	l	Rebo	unds	5						Sco	ring
SE	ASON	TEAM	GP-GS	MIN/AVG	FG-FGA	FG%	3FG-3FGA	3FG%	FT-FTA	FT%	OFF	DEF	тот	AVG	PF-FO	Α	то	BLK	STL	PTS	AVG
20	24-25	TX	15-0	224/14.9	33-68	.485	1-9	.111	22-32	.688	6	13	19	1.3	20-0	35	13	2	19	89	5.9
	TOTA	AL	15-0	224/14.9	33-68	.485	1-9	.111	22-32	.688	6	13	19	1.3	20-0	35	13	2	19	89	5.9



2024-25 Game Highs

Career Highs

Points......30 (Iowa St. 3/12/22)

Rebounds11 (Oklahoma (1/29/22)
Assists13 (2X last ORU, 11/29/23)
Steals6 (3X last Long Beach St.
12/6/23)
Blocks1 (West Virginia 2/20/22)
Field Goals9 (Iowa St. 2/16/22)
3FG5 (Iowa St. 3/12/22)
Free Throws10 (WVU 2/19/23)

#3 · RORI HARMON

Sr. • G • 5-6

Houston, Texas • Cypress Creek

Major: Eanred undergrad degree in Applied Movement Science in 3 years and working toward master's in sport management

NOTES ON HARMON

- 2023-24 Preseason AP Honorable Mention All-America
- 2023 Big 12 Defensive Player of the Year
- At time of ACL injury through 12 games of 23-24 season led the country in assist to turnover ratio with 93 assists and 14 turnovers (6.64 a/t)
- 2X All-American honorable mention
- Became fastest player in school history to reach 500 assists in 79 games.

2024-25 GAME-BY-GAME

#3 HARMON, Rori

				Tota	ıl	3-Point	ers	Free th	irows		Rebo	und	5							
Opponent	Date	GS	MIN	FG-FGA	PCT	3FG-3FGA	PCT	FT-FTA	PCT	OFF	DEF	тот	AVG	PF	Α	то	BLK	STL	PTS	AVG
Southeast Mo. St.	11/10/2024	*	20:42	5-10	.500	0-1	.000	0-2	.000	2	2	4	4.0	0	7	3	0	2	10	10.0
Lamar University	11/13/2024	*	18:10	3-6	.500	0-0	.000	2-2	1.000	0	2	2	3.0	1	8	3	0	5	8	9.0
at DePaul	11/17/2024	*	24:04	3-8	.375	0-1	.000	1-1	1.000	1	1	2	2.7	0	9	1	0	2	7	8.3
Tarleton St.	11/20/2024	*	20:32	4-10	.400	1-3	.333	2-2	1.000	1	3	4	3.0	0	2	3	1	4	11	9.0
vs New Mexico St.	11/29/2024	*	24:41	2-5	.400	0-2	.000	4-4	1.000	1	2	3	3.0	1	5	1	0	1	8	8.8
vs Butler	11/30/2024	*	24:25	6-13	.462	1-3	.333	0-0	.000	1	5	6	3.5	1	9	3	0	4	13	9.5
vs West Virginia	12/01/2024	*	34:16	3-10	.300	0-1	.000	3-4	.750	0	3	3	3.4	2	6	1	0	1	9	9.4
at Notre Dame	12/05/2024	*	44:23	2-9	.222	0-4	.000	2-2	1.000	0	5	5	3.6	2	5	4	0	3	6	9.0
at James Madison	12/08/2024	*	22:36	8-11	.727	2-2	1.000	1-2	.500	0	4	4	3.7	2	5	0	0	1	19	10.1
Southern U.	12/11/2024	*	20:04	2-6	.333	0-1	.000	4-4	1.000	1	1	2	3.5	0	9	1	0	0	8	9.9
at Richmond	12/15/2024	*	34:53	3-12	.250	0-2	.000	0-0	.000	0	5	5	3.6	2	7	0	0	3	6	9.5
La Salle	12/17/2024	*	16:30	4-9	.444	0-1	.000	2-3	.667	1	2	3	3.6	0	6	2	0	4	10	9.6
South Dakota St.	12/22/2024	*	25:45	4-9	.444	0-0	.000	5-5	1.000	0	2	2	3.5	2	7	2	0	6	13	9.8
UTRGV	12/29/2024	*	20:40	4-13	.308	0-0	.000	1-1	1.000	2	2	4	3.5	1	2	0	0	2	9	9.8
at Oklahoma	01/02/2025	*	33:38	5-13	.385	0-0	.000	6-8	.750	0	3	3	3.5	1	8	4	0	3	16	10.2
Totals		15	385:20	58-144	.403	4-21	.190	33-40	.825	10	42	52	3.5	15	95	28	1	41	153	10.2

CAREER STATISTICS

HARMON, Rori

				Field Go	als	3-Poi	nt	F-Thro	ws		Rebo	unds	;						Scor	ring
SEASON	TEAM	GP-GS	MIN/AVG	FG-FGA	FG%	3FG-3FGA	3FG%	FT-FTA	FT%	OFF	DEF	TOT	AVG	PF-FO	Α	то	BLK	STL	PTS	AVG
2021-22	TX	36-34	1081/30.0	144-363	.397	22-69	.319	99-135	.733	26	134	160	4.4	92-2	180	80	1	86	409	11.4
2022-23	TX	31-31	1117/36.0	140-380	.368	8-51	.157	59-105	.562	34	129	163	5.3	55-2	228	99	8	72	347	11.2
2023-24	TX	12-12	332/27.7	69-132	.523	7-22	.318	24-36	.667	16	51	67	5.6	12-0	93	14	2	37	169	14.1
2024-25	TX	15-15	385/25.7	58-144	.403	4-21	.190	33-40	.825	10	42	52	3.5	15-0	95	28	1	41	153	10.2
тот	AL	94-92	2916/31.0	411-1019	.403	41-163	.252	215-316	.680	86	356	442	4.7	174-4	596	221	12	236	1078	11.5



2024-25 Game Highs

Free Throws......3 (NMSU, 11/29/24)

Career Highs

Points30 (Indiana, 3/8/24)
Rebounds11 (UNLV, 3/17/23)
Assists7 (Northwestern, 2/24/24)
Steals4 (Toledo 12/8/22)
Blocks3 (Delaware St. 11/9/22)
Field Goals12 (Indiana, 3/8/24)
3-Point Field Goals4 (Delaware St. 11/9/22)
Free Throws 11 (Ole Miss 11/20/23)

#5 · LAILA PHELIA

Sr. • G • 6-0
Cincinnati, Ohio • Mount Notre Dame
Major: Communications & Leadership
NOTES ON PHELIA

- Came to Texas after 3 seasons at Michigan
- 2023-24 All-Big Ten First Team selection
- WBCA All-Region
- Named to the 2024 Big Ten All-Tournament Team
- Became the 31st Michigan player to score 1,000 points with 1,243

2024-25 GAME-BY-GAME

#5 PHELIA, Laila

				Tota	al	3-Point	ers	Free tl	nrows		Rebo	unds	5							
Opponent	Date	GS	MIN	FG-FGA	PCT	3FG-3FGA	PCT	FT-FTA	PCT	OFF	DEF	тот	AVG	PF	Α	то	BLK	STL	PTS	AVG
Lamar University	11/13/2024		21:15	3-6	.500	0-2	.000	2-2	1.000	0	0	0	0.0	2	0	1	0	1	8	8.0
at DePaul	11/17/2024		22:22	5-9	.556	0-1	.000	0-0	.000	2	2	4	2.0	3	3	1	0	1	10	9.0
vs New Mexico St.	11/29/2024		21:33	2-3	.667	0-1	.000	3-3	1.000	0	2	2	2.0	4	2	3	0	2	7	8.3
vs Butler	11/30/2024		20:14	2-5	.400	1-3	.333	4-4	1.000	2	1	3	2.3	0	1	1	0	2	9	8.5
vs West Virginia	12/01/2024		23:02	0-1	.000	0-1	.000	2-2	1.000	2	1	3	2.4	2	0	3	0	1	2	7.2
at Notre Dame	12/05/2024		15:05	1-5	.200	1-5	.200	0-0	.000	2	1	3	2.5	0	0	0	0	1	3	6.5
at James Madison	12/08/2024		20:45	2-6	.333	0-2	.000	3-4	.750	0	2	2	2.4	2	2	1	0	0	7	6.6
Southern U.	12/11/2024		11:05	0-2	.000	0-1	.000	3-4	.750	0	0	0	2.1	1	0	0	0	1	3	6.1
Totals		0	155:21	15-37	.405	2-16	.125	17-19	.895	8	9	17	2.1	14	8	10	0	9	49	6.1

CAREER STATISTICS

PHELIA, Laila

				Field Go	als	3-Poi	nt	F-Thro	ws		Rebo	unds							Sco	ring
SEASON	TEAM	GP-GS	MIN/AVG	FG-FGA	FG%	3FG-3FGA	3FG%	FT-FTA	FT%	OFF	DEF	TOT	AVG	PF-FO	Α	то	BLK	STL	PTS	AVG
2021-22	Mich	29-14	664/22.9	90-240	.375	15-54	.278	60-76	.789	27	53	80	2.8	43-0	24	46	3	23	255	8.8
2022-23	Mich	26-24	861/33.1	153-350	.437	35-84	.417	92-111	.829	43	65	108	4.2	49-1	37	59	14	37	433	16.7
2023-24	Mich	33-33	1157/35.0	195-461	.423	36-112	.321	129-161	.801	39	80	119	3.6	53-0	66	69	9	41	555	16.8
2024-25	TX	8-0	155/19.4	15-37	.405	2-16	.125	17-19	.895	8	9	17	2.1	14-0	8	10	0	9	49	6.1
TOTAL F	OR TX	8-0	155/19.4	15-37	.405	2-16	.125	17-19	.895	8	9	17	2.1	14-0	8	10	0	9	49	6.1
тот	AL	96-71	2837/29.5	453-1088	.416	88-266	.331	298-367	.812	117	207	324	3.4	159-1	135	184	26	110	1292	13.5



#7 • JORDAN LEE

Fr. • G • 6-0

Stockton, Calif. • Saint Mary's Major: Sport Management/Human Biology

NOTES ON LEE

- Won gold medal with USA Basketball U18 team this summer at AmeriCup in Colombia
- 2024 McDonald's All-American
- No. 9 ranked player in the 2024 class by ESPN
- 1600-meter and 800-meter state champion in track & field

GAME AND CAREER HIGHS

2024-25 GAME-BY-GAME

2024-25 Game Highs

Career Highs

#7 LEE, Jordan

				Tota	al	3-Point	ers	Free th	nrows	ı	Rebo	unds	s							
Opponent	Date	GS	MIN	FG-FGA	PCT	3FG-3FGA	PCT	FT-FTA	PCT	OFF	DEF	тот	AVG	PF	Α	то	BLK	STL	PTS	AVG
Southeast Mo. St.	11/10/2024		14:18	2-7	.286	0-2	.000	2-2	1.000	1	1	2	2.0	2	2	0	0	0	6	6.0
Lamar University	11/13/2024	*	20:18	4-7	.571	2-4	.500	2-2	1.000	0	0	0	1.0	1	3	1	0	1	12	9.0
at DePaul	11/17/2024		18:52	2-4	.500	0-0	.000	2-2	1.000	0	0	0	0.7	1	0	1	0	2	6	8.0
Tarleton St.	11/20/2024		14:33	0-4	.000	0-3	.000	0-0	.000	0	0	0	0.5	1	2	1	0	0	0	6.0
vs New Mexico St.	11/29/2024		13:12	2-6	.333	0-2	.000	0-0	.000	2	1	3	1.0	2	0	0	0	0	4	5.6
vs Butler	11/30/2024		17:01	0-3	.000	0-1	.000	0-2	.000	1	2	3	1.3	1	0	2	0	0	0	4.7
vs West Virginia	12/01/2024		05:46	0-1	.000	0-1	.000	0-0	.000	0	2	2	1.4	0	0	0	0	0	0	4.0
at Notre Dame	12/05/2024		02:56	0-0	.000	0-0	.000	0-0	.000	0	0	0	1.3	0	1	0	0	0	0	3.5
at James Madison	12/08/2024		23:22	7-9	.778	6-6	1.000	0-0	.000	1	1	2	1.3	2	2	2	0	2	20	5.3
Southern U.	12/11/2024		12:14	1-3	.333	1-3	.333	1-2	.500	0	0	0	1.2	0	0	0	1	1	4	5.2
at Richmond	12/15/2024		07:31	0-1	.000	0-1	.000	0-0	.000	1	0	1	1.2	1	0	1	0	0	0	4.7
La Salle	12/17/2024		22:19	3-6	.500	2-2	1.000	0-0	.000	0	1	1	1.2	3	1	0	0	1	8	5.0
South Dakota St.	12/22/2024	*	20:37	6-9	.667	2-3	.667	0-0	.000	3	1	4	1.4	3	0	1	0	2	14	5.7
UTRGV	12/29/2024	*	28:46	4-8	.500	1-3	.333	0-0	.000	0	1	1	1.4	1	2	1	0	1	9	5.9
at Oklahoma	01/02/2025		33:06	6-11	.545	4-5	.800	1-1	1.000	0	1	1	1.3	4	1	2	0	2	17	6.7
Totals		3	254:51	37-79	.468	18-36	.500	8-11	.727	9	11	20	1.3	22	14	12	1	12	100	6.7

CAREER STATISTICS

LEE, Jordan

		Field Goo ASON TEAM GP-GS MIN/AVG FG-FGA F					3-Poi	nt	F-Thr	ows	Rebo	unds				Sco	oring
S	EASON	TEAM	GP-GS	MIN/AVG	FG-FGA	FG%	3FG-3FGA	3FG%	FT-FTA	FT%	OFF DEF	TOT AVG	PF-FO A	\ TO	BLK S	L PTS	AVG
2	2024-25	TX	15-3	255/17.0	37-79	.468	18-36	.500	8-11	.727	9 11	20 1.3	22-0 1	4 12	1 1	2 100	6.7
	TOTA	ΔL	15-3	255/17.0	37-79	.468	18-36	.500	8-11	.727	9 11	20 1.3	22-0 1	4 12	1 1	2 100	6.7



#10 · SHAY HOLLE

Sr. • G • 6-0
Austin, Texas • Westlake
Major: Finance

NOTES ON HOLLE

- Graduated from McCombs Business school in 3 years. Now doing a masters in strategic communications.
- Father, Eric (who she shares a birthday with Sept. 5) played college football for Texas from 1980-83 and for the NFL's Kansas City Chiefs.
- Also competed in track and field at Westlake, where she holds several records in the sprints.
- 2024 Big 12 All Defensive Team and All Big 12 Honorable Mention.

2024-25 GAME-BY-GAME

2024-25 Game Highs

Free Throws......6 (Tarleton State 11/20/24)

Career Highs

Points...22 (OU, 1/24/24)

Rebounds......10 (Idaho 12/9/20)

Assists......6 (KSU, 2/5/24

and SEMO 11/10/24)

Steals.....5 (Louisiana 11/11/22)

Blocks....4 (Drexel, 3/22/24)

Field Goals......10 (OU, 1/24/24)

3-Point FG....4 Notre Dame 12/5/24)

Free Throws......6 (Tarleton State,

11/20/24)

#10 HOLLE, Shav

-				Tota	al	3-Point	ers	Free t	hrows		Rebo	und	5							
Opponent	Date	GS	MIN	FG-FGA	PCT	3FG-3FGA	PCT	FT-FTA	PCT	OFF	DEF	тот	AVG	PF	Α	то	BLK	STL	PTS	AVG
Southeast Mo. St.	11/10/2024	*	19:47	4-8	.500	2-4	.500	1-2	.500	0	2	2	2.0	1	6	0	1	1	11	11.0
Lamar University	11/13/2024	*	21:51	6-11	.545	3-5	.600	0-0	.000	1	1	2	2.0	2	2	0	0	1	15	13.0
at DePaul	11/17/2024	*	20:14	3-9	.333	0-4	.000	2-4	.500	0	1	1	1.7	2	0	0	0	1	8	11.3
Tarleton St.	11/20/2024	*	23:44	4-7	.571	0-2	.000	6-6	1.000	0	1	1	1.5	2	2	2	0	0	14	12.0
vs New Mexico St.	11/29/2024	*	18:27	0-2	.000	0-2	.000	0-0	.000	0	4	4	2.0	2	1	0	0	1	0	9.6
vs Butler	11/30/2024	*	17:51	1-4	.250	1-3	.333	2-2	1.000	0	3	3	2.2	1	0	0	1	1	5	8.8
vs West Virginia	12/01/2024	*	16:41	0-2	.000	0-1	.000	1-2	.500	0	0	0	1.9	3	0	0	0	0	1	7.7
at Notre Dame	12/05/2024	*	29:55	5-9	.556	4-8	.500	0-0	.000	1	1	2	1.9	3	3	3	0	1	14	8.5
at James Madison	12/08/2024	*	19:15	1-5	.200	0-4	.000	2-2	1.000	1	1	2	1.9	1	2	3	1	2	4	8.0
Southern U.	12/11/2024	*	22:10	0-4	.000	0-4	.000	2-2	1.000	3	2	5	2.2	2	3	3	2	1	2	7.4
at Richmond	12/15/2024	*	32:29	3-9	.333	1-4	.250	0-0	.000	2	0	2	2.2	0	2	2	2	0	7	7.4
La Salle	12/17/2024	*	16:50	1-4	.250	0-2	.000	2-4	.500	1	2	3	2.3	0	3	1	1	3	4	7.1
South Dakota St.	12/22/2024	*	21:34	2-5	.400	0-1	.000	2-2	1.000	0	2	2	2.2	1	1	0	3	0	6	7.0
UTRGV	12/29/2024	*	27:51	2-7	.286	2-2	1.000	1-2	.500	2	2	4	2.4	2	1	0	0	2	7	7.0
at Oklahoma	01/02/2025	*	22:24	1-3	.333	0-0	.000	1-1	1.000	1	2	3	2.4	5	0	1	0	1	3	6.7
Totals		15	331:03	33-89	.371	13-46	.283	22-29	.759	12	24	36	2.4	27	26	15	11	15	101	6.7

CAREER STATISTICS

HOLLE. Shav

IIOLLL,	, Jiia	y																		
				Field G	oals	3-Poii	nt	F-Thre	ows		Rebo	unds							Sco	ring
SEASON	TEAM	GP-GS	MIN/AVG	FG-FGA	FG%	3FG-3FGA	3FG%	FT-FTA	FT%	OFF	DEF	TOT	AVG	PF-FO	Α	то	BLK	STL	PTS	AVG
2020-21	TX	23-0	172/7.5	10-32	.313	3-14	.214	3-7	.429	10	23	33	1.4	22-0	12	14	5	10	26	1.1
2021-22	TX	35-14	565/16.1	55-134	.410	9-33	.273	12-26	.462	30	37	67	1.9	36-0	17	31	13	13	131	3.7
2022-23	TX	36-14	914/25.4	80-195	.410	35-90	.389	19-31	.613	22	48	70	1.9	75-2	57	54	19	35	214	5.9
2023-24	TX	38-26	1242/32.7	115-240	.479	35-93	.376	24-41	.585	41	67	108	2.8	77-0	77	48	25	41	289	7.6
2024-25	TX	15-15	331/22.1	33-89	.371	13-46	.283	22-29	.759	12	24	36	2.4	27-1	26	15	11	15	101	6.7
тот	AL	147-69	3224/21.9	293-690	.425	95-276	.344	80-134	.597	115	199	314	2.1	237-3	189	162	73	114	761	5.2



#11 · JUSTICE CARLTON

Fr. • F • 6-1
Katy, Texas • Seven Lakes
Major: Nursing

NOTES ON CARLTON

- 2024 McDonald's All-American
- No. 12 ranked player in 2024 class by ESPN
- Averaged 25 points and 10 rebounds per game in the 2022-23 season
- Holds seven high school records including points in a game (46)

2024-25 GAME-BY-GAME

2024-25 Game Highs

Points	30 (Butler 11/30/24)
Rebounds	9 (SDSU 12/22/24)
Assists	2 (SDSU 12/22/24)
Steals	.4 (La Salle 12/17/24)
Blocks	2 (SEMO 11/10/24)
Field Goals	12 (Butler 11/30/24)
3-Point Field	Goals1 (JMU 12/8/24)
Free Throws.	7 (Lamar 11/13/24)

Career Highs

D 1 1 0 (0D 0TT 10 (00 (0 1)
Rebounds9 (SDSU 12/22/24)
Assists1 (Southern 12/11/24)
Steals4 (La Salle 12/17/24)
Blocks2 (SEMO 11/10/24)
Field Goals12 (Butler 11/30/24)
3-Point Field Goals1 (JMU 12/8/24)
Free Throws7 (Lamar 11/13/24)


#11 CARLTON, Justice

				Tot	al	3-Point	ers	Free t	irows		Rebo	unds	5						
Opponent	Date	GS	MIN	FG-FGA	PCT	3FG-3FGA	PCT	FT-FTA	PCT	OFF	DEF	тот	AVG	PF	Α	TO BL	K STI	. PTS	AVG
Southeast Mo. St.	11/10/2024		16:15	3-4	.750	0-0	.000	2-2	1.000	0	6	6	6.0	1	0	0	2 0	8	8.0
Lamar University	11/13/2024		19:14	4-9	.444	0-0	.000	7-9	.778	2	0	2	4.0	1	0	0	1 3	15	11.5
at DePaul	11/17/2024		12:24	2-2	1.000	0-0	.000	0-0	.000	0	3	3	3.7	2	0	1	0 0	4	9.0
Tarleton St.	11/20/2024		13:47	1-4	.250	0-0	.000	0-0	.000	2	1	3	3.5	2	0	0	1 1	2	7.3
vs New Mexico St.	11/29/2024		21:41	3-7	.429	0-1	.000	0-2	.000	2	2	4	3.6	0	0	1	1 2	6	7.0
vs Butler	11/30/2024		23:29	12-15	.800	0-1	.000	6-7	.857	3	2	5	3.8	3	0	0	0 0	30	10.8
vs West Virginia	12/01/2024		14:17	4-9	.444	0-1	.000	2-2	1.000	4	2	6	4.1	3	0	2) 2	10	10.7
at Notre Dame	12/05/2024		03:45	1-2	.500	0-0	.000	0-0	.000	0	0	0	3.6	0	0	0	0 0	2	9.6
at James Madison	12/08/2024		12:32	2-4	.500	1-1	1.000	0-0	.000	0	3	3	3.6	0	0	0	0 0	5	9.1
Southern U.	12/11/2024		09:42	2-4	.500	0-0	.000	1-1	1.000	1	1	2	3.4	1	1	0	1 0	5	8.7
at Richmond	12/15/2024		04:45	0-1	.000	0-0	.000	0-0	.000	1	0	1	3.2	0	0	0	0 0	0	7.9
La Salle	12/17/2024		20:47	8-13	.615	0-1	.000	1-2	.500	0	6	6	3.4	2	2	1	1 4	17	8.7
South Dakota St.	12/22/2024		25:29	8-12	.667	1-3	.333	2-2	1.000	3	6	9	3.8	1	2	0	1 0	19	9.5
UTRGV	12/29/2024		07:10	2-2	1.000	0-0	.000	2-2	1.000	1	0	1	3.6	2	1	2	1 1	6	9.2
at Oklahoma	01/02/2025		21:33	0-9	.000	0-1	.000	0-0	.000	0	3	3	3.6	3	1	2) 1	0	8.6
Totals		0	226:50	52-97	.536	2-9	.222	23-29	.793	19	35	54	3.6	21	7	9 !	14	129	8.6

CAREER STATISTICS

CARLTON, Justice

			Field G	ioals	3-Poi	nt	F-Thr	ows	F	Rebou	ınds						Sco	ring
SEASON TEAM	GP-GS MIN	N/AVG	FG-FGA	FG%	3FG-3FGA	3FG%	FT-FTA	FT%	OFF	DEF 1	TOT AVO	PF-FO	Α	то	BLK S	STL	PTS	AVG
2024-25 TX	15-0 227	7/15.1	52-97	.536	2-9	.222	23-29	.793	19	35	54 3.6	21-0	7	9	9	14	129	8.6
TOTAL	15-0 227	7/15.1	52-97	.536	2-9	.222	23-29	.793	19	35	54 3.6	21-0	7	9	9	14	129	8.6



#13 · JORDANA CODIO

Jr. • G • 6-1 Winter Garden, Fla. • Montverde Academy **Major: Business**

NOTES ON CODIO

- Came back from knee injury from high school after missing all of freshman season.
- No. 67 recruit in 2022 class.
- Daughter of two college basketball coaches.
- Nickname is Jordy

#13 CODIO, Jordana

South Dakota St.

at Oklahoma

UTRGV

Totals

2024-25 GAME-BY-GAME

000 0-0

.000 0-0

.000 0-0

.333 2-3 .000 0

.000 2 0

.000

.667

1 0.9

2 1.0

0

2 0 0

0 0.9 0 0 0

3 0 0 0

6 10 0.9 11 2 6 0 5 26 2.4

0 0

0

2024-25 Game Highs

Points...7 (La Salle 12/17/24) Rebounds..3 (La Salle 12/17/24) Assists......1 (Lamar 11/13/24) Steals......3 (UTRGV 12/29/24) Blocks.... Field Goals......2 (NMSU 11/29/24) 3-Point FG...... (NMSU 11/29/24) Free Throws......2 (La Salle 12/17/24)

				Tot	al	3-Point	ers	Free t	hrows		Rebo	unds	5							
Opponent	Date	GS	MIN	FG-FGA	PCT	3FG-3FGA	PCT	FT-FTA	PCT	OFF	DEF	тот	AVG	PF	Α	то	BLK	STL	PTS	AVG
Southeast Mo. St.	11/10/2024		08:35	1-1	1.000	0-0	.000	0-0	.000	0	1	1	1.0	2	0	1	0	0	2	2.0
Lamar University	11/13/2024		06:21	0-2	.000	0-1	.000	0-0	.000	0	0	0	0.5	1	1	1	0	0	0	1.0
at DePaul	11/17/2024		03:37	0-0	.000	0-0	.000	0-0	.000	0	1	1	0.7	0	0	0	0	0	0	0.7
Tarleton St.	11/20/2024		02:48	0-1	.000	0-0	.000	0-0	.000	0	0	0	0.5	1	0	0	0	0	0	0.5
vs New Mexico St.	11/29/2024		04:19	2-3	.667	1-2	.500	0-0	.000	0	0	0	0.4	0	1	1	0	1	5	1.4
vs Butler	11/30/2024		02:26	0-0	.000	0-0	.000	0-0	.000	0	0	0	0.3	0	0	0	0	0	0	1.2
Southern U.	12/11/2024		08:44	2-3	.667	0-0	.000	0-1	.000	1	1	2	0.6	1	0	1	0	0	4	1.6
La Salle	12/17/2024		16:59	2-6	.333	1-2	.500	2-2	1.000	1	2	3	0.9	1	0	2	0	1	7	2.3

0-1

0-0

0-0

500

.500

1.000

.478

Career Highs

Points...8 (LA Tech, 1/19/23) Rebounds..3 (UT Arlington, 11/14/23) Assists......1 (Lamar 11/13/24) Steals...... (UTRGV, 12/29/24) Blocks....1 (UT Arlington, 11/14/23) Field Goals......2 (UT Arlington, 11/14/23) 3-Point FG......1 (La Salle 12/17/24) Free Throws......2 (La Salle 12/17/24)

CAREER STATISTICS

06:50

09:41

02:14

0 72:34 11-23

2-4

1-2

1-1

12/22/2024

12/29/2024

01/02/2025

CODIO, Iordana

				Field G	ioals	3-Poir	nt	F-Thr	ows	R	ebo	unds	5						Sco	ring
SEASON	TEAM	GP-GS	MIN/AVG	FG-FGA	FG%	3FG-3FGA	3FG%	FT-FTA	FT%	OFF I	DEF	тот	AVG	PF-FO	Α.	ΤО	BLK	STL	PTS	AVG
2023-24	TX	15-0	60/4.0	10-16	.625	5-8	.625	1-2	.500	3	5	8	0.5	9-0	0	3	1	2	26	1.7
2024-25	TX	11-0	73/6.6	11-23	.478	2-6	.333	2-3	.667	4	6	10	0.9	11-0	2	6	0	5	26	2.4
тот	AL	26-0	132/5.1	21-39	.538	7-14	.500	3-5	.600	7	11	18	0.7	20-0	2	9	1	7	52	2.0



#23 · AALIYAH MOORE

Sr. • F • 6-1 Moore, Okla. • Moore

Major: Earned undergradate degree in Communication & Leadership and pursuing master's in Strategic Communications

NOTES ON MOORE

- Nickname is AMO
- Played 9 games in 2022-23 season before tearing her ACL.
- 2X Oklahoma Gatorade Player of the Year
- Participated in USA Basketball U23 3X3 Nations League Final in Romania
- 2024 All Big 12 Second Team

2024-25 GAME-BY-GAME

2024-25 Game Highs

Points...20 (WVU 12/1/24) Rebounds...8 (Richmond 12/15/24)

Assists.....3 (WVU 12/1/24)

Steals......3 (Tarleton State

11/20/24)

Blocks....1 (RU, 12/15/24)

Field Goals......8 (WVU 12/11/24)

3-Point FG.....

Free Throws.......7 (Southern 12/11/24)

#23 MOORE, Aaliyah

				Tota	al	3-Pointe	ers	Free t	hrows	ı	Rebo	unds	5							
Opponent	Date	GS	MIN	FG-FGA	PCT	3FG-3FGA	PCT	FT-FTA	PCT	OFF	DEF	тот	AVG	PF	Α	то	BLK	STL	PTS	AVG
Southeast Mo. St.	11/10/2024	*	16:46	3-4	.750	0-1	.000	2-3	.667	0	4	4	4.0	5	1	3	0	0	8	8.0
Lamar University	11/13/2024	*	16:30	3-4	.750	0-0	.000	2-3	.667	3	2	5	4.5	3	0	2	0	2	8	8.0
at DePaul	11/17/2024	*	10:52	2-6	.333	0-0	.000	1-2	.500	2	1	3	4.0	3	2	1	0	0	5	7.0
Tarleton St.	11/20/2024	*	22:13	1-3	.333	0-1	.000	3-4	.750	1	2	3	3.8	1	2	0	0	3	5	6.5
vs New Mexico St.	11/29/2024	*	15:01	1-3	.333	0-1	.000	2-2	1.000	1	2	3	3.6	1	0	1	0	1	4	6.0
vs Butler	11/30/2024	*	11:28	4-5	.800	0-0	.000	2-5	.400	2	1	3	3.5	3	0	2	0	1	10	6.7
vs West Virginia	12/01/2024	*	25:43	8-11	.727	0-0	.000	4-5	.800	3	2	5	3.7	5	3	2	0	0	20	8.6
at Notre Dame	12/05/2024	*	33:04	2-9	.222	0-0	.000	0-0	.000	3	4	7	4.1	4	0	3	0	1	4	8.0
at James Madison	12/08/2024	*	10:25	2-4	.500	0-0	.000	3-4	.750	0	0	0	3.7	0	0	1	0	3	7	7.9
Southern U.	12/11/2024	*	16:37	1-5	.200	0-0	.000	7-8	.875	1	4	5	3.8	1	0	4	0	0	9	8.0
at Richmond	12/15/2024	*	22:37	4-8	.500	0-0	.000	1-5	.200	3	5	8	4.2	2	0	2	1	2	9	8.1
La Salle	12/17/2024	*	10:06	1-2	.500	0-0	.000	2-2	1.000	1	3	4	4.2	2	0	0	1	1	4	7.8
at Oklahoma	01/02/2025	*	17:05	1-2	.500	0-0	.000	4-4	1.000	0	1	1	3.9	3	0	1	0	2	6	7.6
Totals		13	228:27	33-66	.500	0-3	.000	33-47	.702	20	31	51	3.9	33	8	22	2	16	99	7.6

Career Highs

Points21 (2X last Louisville 11/20/22)
Rebounds15 (UTRGV 1/9/22)
Assists6 (Gonzaga 3/29/24)
Steals3 (KSU,
1/13/24)
Blocks2 (2X last Ohio St. 3/25/22)
Field Goals9 (Utah 3/20/22)
3-Point Field Goals1 (Alabama 3/24/24
Free Throws10 (Fairfield 3/18/22)

CAREER STATISTICS

MOORE, Aaliyah

				Field G	oals	3-Poi	nt	F-Thro	ws		Rebo	unds							Sco	ring
SEASON	TEAM	GP-GS	MIN/AVG	FG-FGA	FG%	3FG-3FGA	3FG%	FT-FTA	FT%	OFF	DEF	TOT	AVG	PF-FO	Α	TO	BLK	STL	PTS	AVG
2021-22	TX	28-9	362/12.9	58-113	.513	0-4	.000	52-70	.743	41	46	87	3.1	62-2	7	30	6	14	168	6.0
2022-23	TX	9-9	186/20.7	34-61	.557	0-1	.000	33-46	.717	16	27	43	4.8	23-1	16	27	3	4	101	11.2
2023-24	TX	33-19	727/22.0	138-261	.529	4-14	.286	92-139	.662	70	131	201	6.1	69-2	38	56	6	24	372	11.3
2024-25	TX	13-13	228/17.6	33-66	.500	0-3	.000	33-47	.702	20	31	51	3.9	33-2	8	22	2	16	99	7.6
тоти	AL	83-50	1504/18.1	263-501	.525	4-22	.182	210-302	.695	147	235	382	4.6	187-7	69	135	17	58	740	8.9



#25 · SARAH GRAVES

Jr. • G • 5-9 Keller, Texas • Keller Major: Finance

NOTES ON GRAVES

- Walk on, was put on scholarship prior to 2023-24 season.
- HS record holder for charges taken.
- Came into gym at 5AM to shoot in the summer with Rori Harmon prior to 2023-24 season
- Hit back-to-back 3-pointers in win over UTRGV on 12-20-23

2024-25 GAME-BY-GAME

2024-25 Game Highs

Field Goals.......
3-Point FG......
Free Throws......

#25 GRAVES, Sarah

				Tota	al	3-Point	ers	Free t	hrows		Rebo	unds								
Opponent	Date	GS	MIN	FG-FGA	PCT	3FG-3FGA	PCT	FT-FTA	PCT	OFF	DEF	TOT	AVG	PF	Α.	то	BLK	STL	PTS	AVG
Southeast Mo. St.	11/10/2024		06:15	0-3	.000	0-1	.000	0-0	.000	0	0	0	0.0	0	1	0	0	1	0	0.0
Lamar University	11/13/2024		02:59	0-2	.000	0-0	.000	2-2	1.000	1	0	1	0.5	1	0	0	0	0	2	1.0
at DePaul	11/17/2024		01:07	0-0	.000	0-0	.000	0-0	.000	0	0	0	0.3	0	0	0	0	0	0	0.7
vs Butler	11/30/2024		01:55	0-0	.000	0-0	.000	0-0	.000	0	0	0	0.3	0	1	0	0	0	0	0.5
La Salle	12/17/2024		05:29	0-2	.000	0-2	.000	0-0	.000	0	0	0	0.2	1	0	0	0	1	0	0.4
South Dakota St.	12/22/2024		04:10	0-0	.000	0-0	.000	0-0	.000	0	0	0	0.2	0	0	0	0	0	0	0.3
Totals		0	21:55	0-7	.000	0-3	.000	2-2	1.000	1	0	1	0.2	2	2	0	0	2	2	0.3

Career Highs

CAREER STATISTICS

GRAVES. Sarah

	, - u.																			
				Field G	ioals	3-Poii	nt	F-Thi	ows	R	ebo	unds	5						Sco	ring
SEASON	TEAM	GP-GS	MIN/AVG	FG-FGA	FG%	3FG-3FGA	3FG%	FT-FTA	FT%	OFF D)EF	тот	AVG	PF-FO	Α	то	BLK	STL	PTS	AVG
2022-23	TX	1-0	1/1.1	0-0	.000	0-0	.000	0-0	.000	0	0	0	0.0	0-0	0	0	0	0	0	0.0
2023-24	TX	2-0	9/4.6	2-3	.667	2-3	.667	0-0	.000	1	0	1	0.5	1-0	1	0	0	0	6	3.0
2024-25	TX	6-0	22/3.7	0-7	.000	0-3	.000	2-2	1.000	1	0	1	0.2	2-0	2	0	0	2	2	0.3
TOTA	AL	9-0	32/3.6	2-10	.200	2-6	.333	2-2	1.000	2	0	2	0.2	3-0	3	0	0	2	8	0.9



#32 · NDJAKALENGA MWENENTANDA

Jr. • G • 6-2

Sioux Falls, S.D. • Washinton HS

Major: Health Promotion and Behavioral Science

NOTES ON MWENENTANDA

#32 MWENENTANDA, Ndjakalenga

12/17/2024

12/22/2024

12/29/2024

01/02/2025

La Salle

UTRGV

Totals

South Dakota

at Oklahoma

- Mother Mamissa played at Old Dominion and represented Congo in 1996 Olympics.
- 2022 South Dakota Gatorade Player of the Year

2024-25 GAME-BY-GAME

2024-25 Game Highs

Points...10 (SDSU 12/22/24)

Rebounds..5 (SEMO 11/10/24)

Assists......2 (Lamar 11/13/24) Steals......6 (SEMO 11/10/24)

Blocks....1 (DePaul, 11/17/24)

Field Goals......5 (SDSU 12/22/24)

3-Point FG...... (Southern 12/11/24) Free Throws......1 (Lamar 11/13/24)

Career Highs

Points......16 (2X last Long Beach St.

12/4/23)

Rebounds.....9 (Marquette, 11/19/22)

Assists......4 (Louisville, 11/20/22)

Steals......6 (SEMO 11/10/24)

Blocks...... (DePaul, 11/17/24)

Field Goals......7 (Long Beach St. 12/4/23)

3-Point Field Goals.....1 (Southern 12/11/24)

Free Throws......8 Louisiana, 11/11/22)

				100	aı	3-Pullin	215	riee ui	IUWS		/eno	unus	•							
Opponent	Date	GS	MIN	FG-FGA	PCT	3FG-3FGA	PCT	FT-FTA	PCT	OFF	DEF	тот	AVG	PF	A	то	BLK	STL	PTS	AVG
Southeast Mo. St.	11/10/2024		17:27	3-5	.600	0-0	.000	0-0	.000	2	3	5	5.0	1	0	3	0	6	6	6.0
Lamar University	11/13/2024		11:32	2-2	1.000	0-0	.000	1-2	.500	0	0	0	2.5	3	2	1	0	1	5	5.5
at DePaul	11/17/2024		21:33	2-5	.400	0-0	.000	1-2	.500	1	2	3	2.7	1	0	1	1	1	5	5.3
Tarleton St.	11/20/2024		17:47	2-5	.400	0-0	.000	0-0	.000	1	1	2	2.5	2	1	3	2	2	4	5.0
vs New Mexico St.	11/29/2024		15:23	0-1	.000	0-0	.000	1-2	.500	0	1	1	2.2	0	1	0	0	1	1	4.2
vs Butler	11/30/2024		14:33	0-2	.000	0-0	.000	0-0	.000	1	2	3	2.3	4	1	2	0	0	0	3.5
at Notre Dame	12/05/2024		08:11	0-2	.000	0-0	.000	0-0	.000	1	0	1	2.1	2	0	3	0	0	0	3.0
at James Madison	12/08/2024		08:56	0-4	.000	0-0	.000	0-0	.000	0	1	1	2.0	1	1	2	1	1	0	2.6
Southern U.	12/11/2024		13:41	1-4	.250	1-2	.500	0-0	.000	1	1	2	2.0	0	1	0	1	0	3	2.7
at Richmond	12/15/2024		13:33	2-5	.400	0-2	.000	0-0	.000	1	1	2	2.0	2	0	1	0	1	4	2.8

.000

.000 0-0

.000 0-0

.000 0-0 .750

.000

.000

.000

1 0

0 2 2 2.1 4 1 3

4 2.2

0 0 0 1.9 1 0 1

.111 6-10 .600 11 16 27 1.9 22 11 20 7 15 53 3.8

1 2.1 0 0 0 0 0 10 3.9

1 0 0 3.8

16:21

11:26

16:34

01:54

0 188:49 23-52

3-5

5-6

3-6

0-0

.600

.833

.500

.000

.442

0-2

0-1

0-2

0-0

1-9

CAREER STATISTICS

MWENENTANDA, Ndjakalenga

				Field G	oals	3-Poir	nt	F-Thre	ows		Rebo	ounds	;						Sco	ring
SEASON	TEAM	GP-GS	MIN/AVG	FG-FGA	FG%	3FG-3FGA	3FG%	FT-FTA	FT%	OFF	DEF	TOT	AVG	PF-FO	Α	то	BLK	STL	PTS	AVG
2022-23	TX	31-3	373/12.0	44-131	.336	3-17	.176	44-63	.698	36	33	69	2.2	52-2	18	29	4	15	135	4.4
2023-24	TX	35-0	372/10.6	52-116	.448	3-10	.300	21-34	.618	22	36	58	1.7	41-0	23	33	9	11	128	3.7
2024-25	TX	14-0	189/13.5	23-52	.442	1-9	.111	6-10	.600	11	16	27	1.9	22-0	11	20	7	15	53	3.8
TOT	AL	80-3	934/11.7	119-299	.398	7-36	.194	71-107	.664	69	85	154	1.9	115-2	52	82	20	41	316	4.0



#35 · MADISON BOOKER

So. • G/F • 6-1 Ridgeland, Miss • Germantown HS **Major: Mechanical Engineering**

NOTES ON BOOKER

- 3X Gold Medalist with USA Basketball.
- Father Carlos is 6-10 and played at USM.
- 2024 WBCA First Team All-American
- 2024 Big 12 Player of the Year and Freshman of the Year
- · Cheryl Miller Small Forward of the Year

2024-25 GAME-BY-GAME

2024-25 Game Highs

Career Highs

Points..29 (OU, 1/24/24) Rebounds......12 (WVU, 1/6/24) Assists.....14 (Drexel, 3/22/24) Steals......5 (OSU, 1/20/24) Blocks......2 (ORU, 11/29/23) Field Goals......10 (OU, 1/24/24) 3-Point FG......2 (KU, 1/16/24) Free Throws......10 (TTU, 2/21/24)

#35 BOOKER, Madison

2024-25 Game Highs	#33 BOOKEN,	Mauison	l																	
2024-23 Gaine Highs					Tota	al	3-Point	ers	Free t	hrows	F	Rebo	unds	5						
	Opponent	Date	GS	MIN	FG-FGA	PCT	3FG-3FGA	PCT	FT-FTA	PCT	OFF	DEF	тот	AVG	PF	A T	О ВІ	LK ST	L PTS	AVG
	Southeast Mo. St.	11/10/2024	*	24:58	6-10	.600	0-0	.000	6-7	.857	4	7	11	11.0	3	6	2	1	2 18	3 18.0
Points25 (Tarleton State 11/20/24)	at DePaul	11/17/2024	*	17:25	5-13	.385	0-1	.000	0-1	.000	1	3	4	7.5	4	2	2	1	2 10	14.0
Dahaum da 11 (CEMO 11/10/24)	Tarleton St.	11/20/2024	*	24:09	10-14	.714	2-2	1.000	3-3	1.000	1	1	2	5.7	1	3	0	0	0 25	5 17.7
Rebounds11 (SEMO 11/10/24)	vs New Mexico St.	11/29/2024	*	22:52	8-10	.800	3-3	1.000	2-2	1.000	1	3	4	5.3	2	1	3	1	0 21	18.5
Assists 6 (SEMO 11/10/24)	vs Butler	11/30/2024	*	23:55	1-6	.167	0-0	.000	1-2	.500	3	2	5	5.2	2	0	1	1	1 3	3 15.4
Assists (SENIO 11/10/24)	vs West Virginia	12/01/2024	*	34:20	5-14	.357	2-4	.500	7-8	.875	1	7	8	5.7	3	1	3	0	0 19	16.0
Steals3 (UTRGV 12/29/24)	at Notre Dame	12/05/2024	*	42:04	7-21	.333	3-7	.429	3-3	1.000	0	8	8	6.0	4	5	3	1	2 20	16.6
` ` ` ` ` ` ` ` ` ` ` ` ` ` ` ` ` ` ` `	at James Madison	12/08/2024	*	24:45	10-13	.769	0-0	.000	1-1	1.000	0	3	3	5.6	1	4	0	1	2 21	17.1
Blocks1 (SEMO 11/10/24)	Southern U.	12/11/2024	*	25:47	6-8	.750	1-2	.500	4-5	.800	2	4	6	5.7	2	1	2	0	1 17	7 17.1
`	at Richmond	12/15/2024	*	39:05	10-17	.588	1-3	.333	4-4	1.000	4	7	11	6.2	3	4	2	0	2 25	17.9
Field Goals10 (Tarleton State	La Salle	12/17/2024	*	16:38	5-10	.500	0-0	.000	0-0	.000	3	3	6	6.2	1	0	2	0	2 10	17.2
11/20/24)	South Dakota St.	12/22/2024	*	29:19	4-11	.364	1-2	.500	0-0	.000	2	5	7	6.3	1	6	1	0	2 9	16.5
11/20/24)	UTRGV	12/29/2024	*	29:58	5-11	.455	0-3	.000	4-4	1.000	2	5	7	6.3	1	7	0	1	3 14	16.3
3-Point FG2 (WVU 12/1/24)	at Oklahoma	01/02/2025	*	18:20	4-8	.500	0-0	.000	0-0	.000	1	3	4	6.1	4	2	1	0	1 8	3 15.7
·	Totals		14	373:34	86-166	.518	13-27	.481	35-40	.875	25	61	86	6.1	32	42 2	22	7 2	0 220	15.7
Free Throws (SEMO 11/10/24)																				

CAREER STATISTICS

BOOKER, Madison

				Field G	oals	3-Poi	nt	F-Thro	ws		Rebo	unds							Sco	ring
SEASON	TEAM	GP-GS	MIN/AVG	FG-FGA	FG%	3FG-3FGA	3FG%	FT-FTA	FT%	OFF	DEF	TOT	AVG	PF-FO	Α	то	BLK	STL	PTS	AVG
2023-24	TX	37-37	1140/30.8	229-501	.457	19-62	.306	134-153	.876	30	154	184	5.0	90-0	185	109	13	54	611	16.5
2024-25	TX	14-14	374/26.7	86-166	.518	13-27	.481	35-40	.875	25	61	86	6.1	32-0	42	22	7	20	220	15.7
тот	AL	51-51	1514/29.7	315-667	.472	32-89	.360	169-193	.876	55	215	270	5.3	122-0	227	131	20	74	831	16.3



GAME AND CAREER HIGHS

2024-25 Game Highs

Career Highs

Free Throws...9 (San Francisco 12/3/20)

#44 • TAYLOR JONES

Sr. • F • 6-4

Forney, Texas • Dallas Christian School/Oregon State Major: Earned undergradate degree in Human Dimensions of Organizations and pursing master's in Sport Management

NOTES ON JONES

- Scored her 1,000th career point in the 2022-23 season.
- Father played Rugby at Texas A&M and growing up Jones never considered going to Texas.
- 62 blocks in 22-23 season to help Texas set single season blocks record with 214.
- Tied school record with 11 makes without a miss against Oral Roberts in 23-24 season

2024-25 GAME-BY-GAME

#44 JONES, Taylor

				Tot	al	3-Point	ers	Free tl	nrows	ı	Rebo	unds	5							
Opponent	Date	GS	MIN	FG-FGA	PCT	3FG-3FGA	PCT	FT-FTA	PCT	OFF	DEF	тот	AVG	PF	Α	то	BLK	STL	PTS	AVG
Southeast Mo. St.	11/10/2024	*	18:51	8-8	1.000	0-0	.000	2-4	.500	3	3	6	6.0	0	1	0	1	5	18	18.0
Lamar University	11/13/2024	*	17:59	2-3	.667	0-0	.000	2-4	.500	1	0	1	3.5	4	0	1	1	0	6	12.0
at DePaul	11/17/2024	*	19:03	10-13	.769	0-0	.000	2-3	.667	9	3	12	6.3	1	0	3	2	1	22	15.3
Tarleton St.	11/20/2024	*	18:34	2-6	.333	0-0	.000	2-2	1.000	2	4	6	6.3	2	0	2	2	3	6	13.0
vs New Mexico St.	11/29/2024	*	15:39	8-11	.727	0-0	.000	4-6	.667	5	1	6	6.2	4	0	2	0	0	20	14.4
vs Butler	11/30/2024	*	12:39	2-2	1.000	0-0	.000	0-0	.000	2	1	3	5.7	5	0	1	1	2	4	12.7
vs West Virginia	12/01/2024	*	09:31	2-2	1.000	0-0	.000	0-0	.000	0	1	1	5.0	3	0	0	0	0	4	11.4
at Notre Dame	12/05/2024	*	17:15	4-7	.571	0-0	.000	0-0	.000	3	2	5	5.0	1	1	3	0	0	8	11.0
at James Madison	12/08/2024	*	23:11	1-1	1.000	0-0	.000	4-4	1.000	1	6	7	5.2	1	1	1	3	0	6	10.4
Southern U.	12/11/2024	*	23:19	8-9	.889	0-0	.000	3-4	.750	2	9	11	5.8	3	1	0	3	1	19	11.3
at Richmond	12/15/2024	*	34:26	5-12	.417	0-0	.000	0-1	.000	2	3	5	5.7	3	1	3	2	0	10	11.2
La Salle	12/17/2024	*	13:47	5-9	.556	0-0	.000	3-4	.750	7	4	11	6.2	1	0	1	3	1	13	11.3
South Dakota St.	12/22/2024	*	24:45	6-11	.545	0-0	.000	3-4	.750	4	7	11	6.5	1	2	1	4	0	15	11.6
UTRGV	12/29/2024	*	16:05	4-9	.444	0-0	.000	3-5	.600	3	6	9	6.7	3	0	1	3	1	11	11.6
at Oklahoma	01/02/2025	*	19:03	7-9	.778	0-0	.000	0-0	.000	0	1	1	6.3	3	0	2	2	1	14	11.7
Totals		15	284:07	74-112	.661	0-0	.000	28-41	.683	44	51	95	6.3	35	7	21	27	15	176	11.7

CAREER STATISTICS

JONES, Taylor 3-Point **Field Goals** F-Throws Rebounds Scoring SEASON TEAM **GP-GS** MIN/AVG FG-FGA FG% 3FG-3FGA 3FG% FT-FTA FT% OFF DEF TOT AVG PF-FO A TO **BLK STL** PTS **AVG** 2019-20 32-32 749/23.4 165-283 63-94 .670 155 234 86-4 15 60 393 12.3 2020-21 OSU 20-20 479/23.9 99-178 .556 0-0 .000 47-72 .653 46 130 176 8.8 57-2 14 36 10 245 12.3 28 2021-22 OSU 9-9 182/20.2 48-74 .649 0-0 .000 16-27 .593 14 48 62 6.9 15-0 3 13 10 0 112 12.4 2022-23 27-4 532/19.7 102-180 .567 0-0 .000 53-79 .671 57 97 154 5.7 66-2 4 32 62 11 257 9.5 TX 2023-24 TX 33-27 667/20.2 153-255 .600 0-1 .000 101-146 .692 69 140 209 6.3 83-1 11 45 60 30 407 12.3 0-0 .683 27 2024-25 TX 15-15 284/18.9 74-112 .661 28-41 44 51 95 35-1 7 21 15 176 11.7 1484/19.8 329-547 .000 182-266 .684 170 288 458 **TOTAL FOR TX** 75-46 .601 0-1 6.1 184-4 22 98 149 56 840 11.2 TOTAL 136-107 2893/21.3 641-1082 .592 .000 308-459 .671 309 621 930 342-10 54 196 255 1590 11.7



Flower Mound, Texas • Flower Mound HS **Major: Human Dimensions of Organizations**

#50 · ABBIE BOUTILIER

So. • C • 6-9

NOTES ON BOUTILIER

- 6-9 center and wears size 18 shoes.
- Averaged 7.5 points, 4.5 rebounds and 1.6 blocks per game in the 2021-22 season, whie shooting 54 percent from the field.
- Her most notable game came against Denton Guyer, when she poured in 24 points to go along with six rebounds and two blocked shots.

2024-25 GAME-BY-GAME

2024-25 Game Highs

Points... Rebounds.. Assists..... Steals..... Blocks.... Field Goals..... 3-Point FG..... Free Throws.....

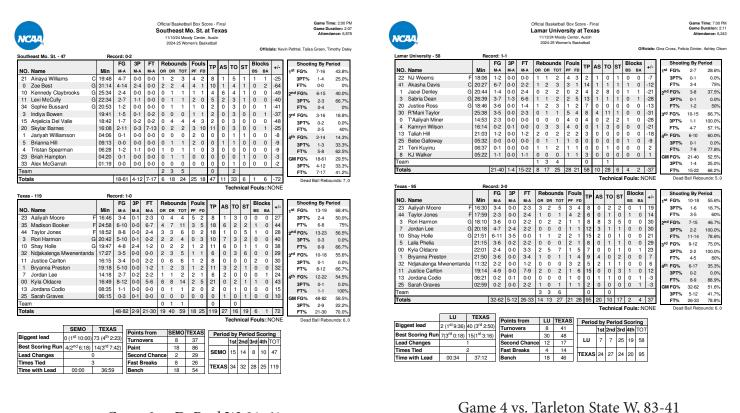
Career Highs

Points... Rebounds..... Assists..... Steals..... Blocks..... Field Goals..... 3-Point FG.... Free Throws.....

CAREER STATISTICS

Game 1 vs. SEMO W, 119-47

Game 2 vs. Lamar W, 95-58



Game 3 at DePaul W, 91-61

Tarleton St. at Texas Tarleton St. - 41 eriod 33.39 NO. Name 23 Alani Fluker M-A 1-3 2-8 3-13 0-4 2-5 0-1 0-0 4-7 0-3 2-3 0-1 1-1 0-1 20:45 1-5 1-2 20.0% 23 Alani Fluker
24 Elise Turrubiates
25 Arieona Rosborough
11 Jakoriah Long
15 Karyn Sanford
11 Mar'Cyah Willis
22 Tyler Jackson
10 Miannah Little
6 Andjela Bigovic
55 Faith Acker
2 Niki Yon Muk 20:45 21:31 32:25 14:34 0-3 1-2 0-0 5-8 0-0 0-0 1-3 2-2 0-1 0-0 0-0 0-0 2-4 0-0 0-2 0-0 0-0 0-0 0-1 0-0 0-1 0-0 d FG%
3PT%
FT%
3 FG%
3PT%
FT%
1 FG%
3PT%
FT%
A FG%
3PT%
FT% 55.6% 50.0% 50% 26.7% 0.0% 83.3% 14.3% 20.0% 30.0% 20.0% 66.7% 25:02 08:17 02:00 26:22 11:43 19:15 3 Niki Van Wyk 12 Grace Booth 4 Kyriana Jones 03:27 11:55 4 Kyriana Jones 0 Mylasia Smith Texas - 83 | Records 4-0 | NO. Name

23 Aaliyah Moore

35 Madison Booker

44 Taylor Jones

3 Rori Harmon

10 Shay Holle

00 Kyla Oldacre

7 Jordan Lee

1 Bryanna Preston

32 Ndjakalenga Mwen

11 Justice Carlton

13 Jordan Codio 60.0% 33.3% 100% 52.9% 25.0% 100% 36.4% 0.0% 75% 35.7% 33.3% 100% 48.4% 27.3% 87.0% 3PT% FT% 3PT% FT% FG% 3PT% FT% 5PT% FT% 13 Jordana Codio | Period by Period Scoring | 1st | 2nd | 3rd | 4th | TOT | | TSU | 10 | 13 | 13 | 5 | 41 | Biggest lead 0 (1st 10:00) 42 (4th 1:09) 6 35 16 38 7 13 Best Scoring Run 5(2nd 9:28) 10(1st 4:10) Lead Changes Second Chance 3 15 16 22

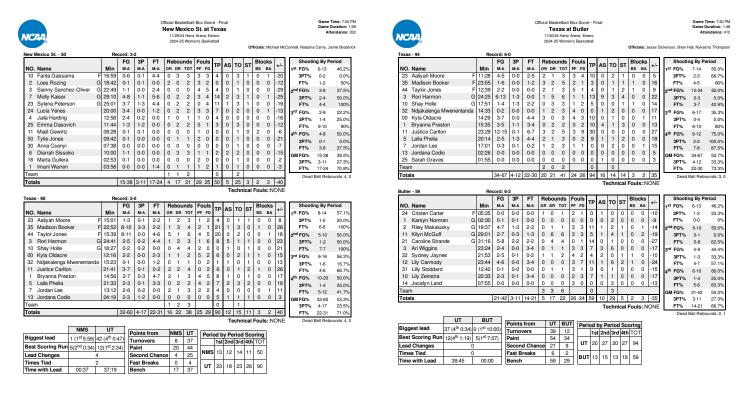
00:00 39:25

TEXAS 31 22 17 13 83

K	aa _e					C	11/1	Tex 7/24 \	etball as at Vintrusi Wome	De t Aren	Pau na, Ch	l icago				Officia	als: Fa	itau Cis	soko-Stephens	Game I Atter	Fime: 6:30 Duration: ndance: 1 s, Rod Cri
exas	s - 91		Re	cord: 3-																	
	Name		Min	FG	3P	FT		boui DR		Fou		TP	AS	то	ST		cks	+/-	Shoot	ing By Po 9-20	eriod 45.09
_	Aalivah Moore	· F	10:52	M-A 2-6	M-A	M-A 1-2		DR 1	тот 3	••	FD 2	-	_		^	BS	BA 1	_	1st FG% 3PT%	0-20	45.05
35			17:25	5-13	0-0	0-1	2	3	4	3	- 1	5 10	2	1	2	0		9	3P1% FT%	5-9	55.6
	Madison Book	ter F					9	3		1		22	0	3		1 2	0	16 17	, .		
44	Taylor Jones	G	19:03	10-13 3-8	0-0	2-3		1	12	•	3	7	9	1	1		0	22	2 nd FG%	9-21	42.9
3	Rori Harmon		24:04		0-1	1-1	1		- 1	0						0			3PT%	0-1	0.0
10	Shay Holle	G	20:14	3-9	0-4	2-4	0	1	1	2	3	8	0	0	1	0	0	19	FT%	2-2	100°
32	Ndjakalenga N	Awenentanda	21:33	2-5	0-0	1-2	1	2	3	1	1	5	0	1	1	1	0	11	3rd FG%	10-19	52.6
00	Kyla Oldacre		17:20	3-4	0-0	3-6	4	3	7	5	6	9	1	2	1	1	0	18	3PT%	0-2	0.09
7	Jordan Lee		18:52	2-4	0-0	2-2	0	0	0	1	2	6	0	1	2	0	0	16	FT%	6-11	54.5
1	Bryanna Prest	ton	11:07	2-3	0-0	1-1	0	0	0	2	3	5	1	2	0	0	0	10	4th FG%	11-16	68.8
5	Laila Phelia		22:22	5-9	0-1	0-0	2	2	4	3		10	3	1	1	0	0	14	3PT%	0-2	0.0
11	Justice Carlton		12:24	2-2	0-0	0-0	0	3	3	2	0	4	0	1	0	0	0	8	FT%	0-0	01
13	Jordana Codio		03:37	0-0	0-0	0-0	0	1	1	0	0	0	0	0	0	0	0	-5	GM FG%	39-76	51.39
25	Sarah Graves		01:07	0-0	0-0	0-0	0	0	0	0	0	0	0	0	0	0	0	-5	3PT%	0-7	0.09
Гear	m						3	2	5			0		0					FT%	13-22	59.19
Γota	do			39-76	0-7	13-22	23	22	45	24	24	91	18	15	11	5	1	30	D	Ball Reb	nunde: 4
	ul - 61		Re	cord: 2-	2									echn		Fou		ONE			
lePa	ul - 61			cord: 2-	2 3P	FT	Re	bou	nds	For	uls	TP				Fou	cks		Shoot	ing By P	eriod
ePa	ul - 61 . Name		Min	FG M-A	2 3P M-A	FT M-A	Re	bou	nds тот	Fou	uls FD	TP	AS	то	ical ST	Fou Blo BS	cks BA	e-/-	Shoot 1st FG%	ing By Pe	eriod 18.8
NO.	ul - 61 Name Meg Newman	F	Min 19:05	FG M-A	3P M-A	FT M-A 1-2	Re or 2	bou DR 3	nds TOT	For PF	uls FD	TP 1	AS 1	TO	ST 1	Blo BS 0	cks BA	+/- -20	Shoot 1st FG% 3PT%	3-16 0-1	18.8°
NO. 9 33	ul - 61 Name Meg Newman Jorie Allen	F	Min 19:05 28:43	FG M-A 0-4 8-17	3P M-A 0-0 0-1	FT M-A 1-2 7-8	Re or 2	DR 3	nds TOT 5	For PF 4 3	uls FD 3 6	TP 1 23	AS 1 3	TO 2 1	ST 1 0	Blo BS 0	Cks BA 0	+/- -20 -22	Shoot 1st FG% 3PT% FT%	3-16 0-1 6-8	18.8° 0.0° 75°
NO. 9 33 0	Name Meg Newman Jorie Allen Taylor Johnso	F n-MatthewsG	Min 19:05 28:43 37:53	0-4 8-17 3-8	3P M-A 0-0 0-1 0-1	FT M-A 1-2 7-8 7-8	Re or 2 2	DR 3 1	nds TOT 5 3	For PF 4 3 1	uls FD 3 6 7	TP 1 23 13	AS 1 3 2	TO 2 1 5	ST 1 0	Blo BS 0 1	Cks BA 0 1	+/- -20 -22 -30	Shoot 1st FG% 3PT% FT% 2nd FG%	3-16 0-1 6-8 5-12	18.8° 0.0° 75° 41.7°
NO. 9 33 0	ul - 61 Name Meg Newman Jorie Allen Taylor Johnso Sumer Lee	r-MatthewsG G	Min 19:05 28:43 37:53 22:26	0-4 8-17 3-8 0-3	3P M-A 0-0 0-1 0-1 0-2	FT M-A 1-2 7-8 7-8 1-2	Re or 2 2 0 0	DR 3 1 2	nds TOT 5 3 2	For PF 4 3 1 3	3 6 7 5	TP 1 23 13	AS 1 3 2 1	TO 2 1 5 4	ST 1 0 1 1	Blo BS 0 1 0	0 1 0 0	+/- -20 -22 -30 -19	Shoot 1st FG% 3PT% FT% 2nd FG% 3PT%	3-16 0-1 6-8 5-12 2-3	18.8° 0.0° 75° 41.7° 66.7°
9 33 0 11 30	ul - 61 Name Meg Newman Jorie Allen Taylor Johnso Sumer Lee Angelina Smith	n-MatthewsG G h G	Min 19:05 28:43 37:53 22:26 31:35	0-4 8-17 3-8 0-3 2-5	3P M-A 0-0 0-1 0-1 0-2 1-1	FT M-A 1-2 7-8 7-8 1-2 1-2	2 2 0 0	3 1 2 3 0	nds TOT 5 3 2 3 0	For PF 4 3 1 3 2	3 6 7 5	TP 1 23 13 1 6	AS 1 3 2 1 1	TO 2 1 5 4 6	ST 1 0 1 1 1 1	Blo BS 0 1 0 0	0 1 0 0 3	+/- -20 -22 -30 -19	Shoot 1st FG% 3PT% FT% 2nd FG% 3PT% FT%	3-16 0-1 6-8 5-12 2-3 4-4	18.8° 0.0° 75° 41.7° 66.7°
9 33 0 11 30 20	Mame Meg Newman Jorie Allen Taylor Johnso Sumer Lee Angelina Smitt Shakara McCl	n-MatthewsG G h G	Min 19:05 28:43 37:53 22:26 31:35 16:15	0-4 8-17 3-8 0-3 2-5 1-5	3P M-A 0-0 0-1 0-1 0-2 1-1 0-2	FT M-A 1-2 7-8 7-8 1-2 1-2 0-0	Re or 2 2 0 0 0	DR 3 1 2 3 0 1	nds TOT 5 3 2 3 0 3	For PF 4 3 1 3 2 4	3 6 7 5 3	TP 1 23 13 1 6 2	1 3 2 1 1 1 1	TO 2 1 5 4 6 3	ST 1 0 1 1 1 0 0	Blo BS 0 1 0 0 0	0 1 0 0 3	+/- -20 -22 -30 -19 -22 -19	Shoot 1st FG% 3PT% FT% 2nd FG% 3PT% FT% 3rd FG%	3-16 0-1 6-8 5-12 2-3 4-4 5-11	18.8° 0.0° 75° 41.7° 66.7° 100°
9 33 0 11 30 20 35	Name Meg Newman Jorie Allen Taylor Johnso Sumer Lee Angelina Smitt Shakara McCl Emory Klatt	F n-MatthewsG G h G line	Min 19:05 28:43 37:53 22:26 31:35 16:15 15:04	0-4 8-17 3-8 0-3 2-5 1-5 0-1	3P M-A 0-0 0-1 0-1 0-2 1-1 0-2 0-0	FT M-A 1-2 7-8 7-8 1-2 1-2 0-0 0-0	2 2 0 0 0 2	3 1 2 3 0 1 2	nds TOT 5 3 2 3 0 3 3	For PF 4 3 1 3 2 4 4	3 6 7 5 3 0 0	TP 1 23 13 1 6 2	AS 1 3 2 1 1 1 0	TO 2 1 5 4 6 3	ST 1 0 1 1 1 0 1 1	Blo BS 0 1 0 0 0 0	0 1 0 0 3 0 1	+/- -20 -22 -30 -19 -22 -19 -7	Shoot 1st FG% 3PT% FT% 2nd FG% 3PT% FT% 3rd FG% 3PT%	3-16 0-1 6-8 5-12 2-3 4-4 5-11 1-3	18.8° 0.0° 75° 41.7° 66.7° 100° 45.5° 33.3°
9 33 0 11 30 20 35 3	Meg Newman Jorie Allen Taylor Johnso Sumer Lee Angelina Smith Shakara McCl Emory Klatt Charlece Ohia	Fon-MatthewsG G h G line	Min 19:05 28:43 37:53 22:26 31:35 16:15 15:04 09:11	0-4 8-17 3-8 0-3 2-5 1-5 0-1 2-4	2 3P M-A 0-0 0-1 0-1 0-2 1-1 0-2 0-0 2-3	FT M-A 1-2 7-8 7-8 1-2 1-2 0-0 0-0	2 2 0 0 0 2 1	DR 3 1 2 3 0 1 2	nds TOT 5 3 2 3 0 3 3	For PF 4 3 1 3 2 4 4 4 2	3 6 7 5 3 0	TP 1 23 13 1 6 2 0 6	1 3 2 1 1 1 0 0 0	TO 2 1 5 4 6 3 0	ST 1 0 1 1 0 1 0 0	Blo BS 0 1 0 0 0 0	0 1 0 0 3 0 1	+/- -20 -22 -30 -19 -22 -19 -7 -5	Shoot 1st FG% 3PT% FT% 2nd FG% 3PT% FT% 3rd FG% 3PT% FT%	3-16 0-1 6-8 5-12 2-3 4-4 5-11 1-3 2-4	18.8° 0.0° 75° 41.7° 66.7° 100° 45.5° 33.3°
9 33 0 11 30 20 35 3	Mame Meg Newman Jorie Allen Taylor Johnso Sumer Lee Angelina Smitt Shakara McCl Emory Klatt Charlece Ohia Grace Carster	Fon-MatthewsG G h G line	Min 19:05 28:43 37:53 22:26 31:35 16:15 15:04 09:11 10:01	0-4 8-17 3-8 0-3 2-5 1-5 0-1 2-4 1-2	3P M-A 0-0 0-1 0-1 0-2 1-1 0-2 0-0 2-3 1-2	FT M-A 1-2 7-8 7-8 1-2 1-2 0-0 0-0 0-0	Re or 2 2 0 0 0 2 1 0 0 0	3 1 2 3 0 1 2 2	nds TOT 5 3 2 3 0 3 3 2	For PF 4 3 1 3 2 4 4 2 0	3 6 7 5 3 0 0 0 0 0	TP 1 23 13 1 6 2 0 6 3	1 3 2 1 1 1 0 0 2	TO 2 1 5 4 6 3 0 1	ST 1 0 1 1 0 1 0 1 1	Blo BS 0 1 0 0 0 0 0 0 0 0 0 0 0 0 0 0 0 0 0	0 1 0 0 3 0 1 0	+/- -20 -22 -30 -19 -22 -19 -7 -5 0	Shoot 1st FG% 3PT% FT% 2nd FG% 3PT% FT% 3rd FG% 3PT% FT% 4th FG%	3-16 0-1 6-8 5-12 2-3 4-4 5-11 1-3 2-4 6-12	18.8° 0.0° 75° 41.7° 66.7° 100° 45.5° 33.3° 50°
9 33 0 11 30 20 35 3 2	Meg Newman Jorie Allen Taylor Johnso Sumer Lee Angelina Smitt Shakara McCl Emory Klatt Charlece Ohia Grace Carster Haley Walker	Fon-MatthewsG G h G lline teri	Min 19:05 28:43 37:53 22:26 31:35 16:15 15:04 09:11 10:01 02:59	0-4 8-17 3-8 0-3 2-5 1-5 0-1 2-4 1-2 0-0	3P M-A 0-0 0-1 0-1 0-2 1-1 0-2 0-0 2-3 1-2 0-0	FT M-A 1-2 7-8 7-8 1-2 1-2 0-0 0-0 0-0 0-0	Re or 2 2 0 0 0 2 1 0 0 0 0	3 1 2 3 0 1 2 2 1 0	nds TOT 5 3 2 3 0 3 3 2 1	For PF 4 3 1 3 2 4 4 4 2 0 0	3 6 7 5 3 0 0 0 0 0 0	TP 1 23 13 1 6 2 0 6 3 0	AS 1 3 2 1 1 1 0 0 2 0 0	TO 2 1 5 4 6 3 0 1 0	ST 1 0 1 1 0 1 0 1 0 0 1	Bio BS 0 1 0 0 0 0 0 0 0 0 0 0 0 0 0 0 0 0 0	0 1 0 0 3 0 1 0 0 0 0 0	+/20 -22 -30 -19 -22 -19 -7 -5 0 -1	Shoot 1st FG% 3PT% FT% 2nd FG% 3PT% FT% 3rd FG% 3PT% FT% 4 th FG% 3PT%	3-16 0-1 6-8 5-12 2-3 4-4 5-11 1-3 2-4 6-12 3-7	18.8° 0.0° 75° 41.7° 66.7° 100° 45.5° 33.3° 50° 42.9°
9 33 0 11 30 20 35 3 2 10 21	Meg Newman Jorie Allen Taylor Johnso Sumer Lee Angelina Smith Shakara McCI Emory Klatt Charlece Ohia Grace Carster Haley Walker Natiah Nelson	Fon-MatthewsG G h G lline teri	Min 19:05 28:43 37:53 22:26 31:35 16:15 15:04 09:11 10:01 02:59 03:02	PG M-A 0-4 8-17 3-8 0-3 2-5 1-5 0-1 2-4 1-2 0-0 0-0	2 3P M-A 0-0 0-1 0-1 0-2 1-1 0-2 0-0 2-3 1-2 0-0 0-0	FT M-A 1-2 7-8 7-8 1-2 1-2 0-0 0-0 0-0 0-0 0-0	Record 2 2 0 0 0 2 1 0 0 0 0 0 0 0	3 1 2 3 0 1 2 2 1 0 0	nds TOT 5 3 2 3 0 3 3 2 1 0 0	For PF 4 3 1 3 2 4 4 2 0 0 1	3 6 7 5 3 0 0 0 0 0 0 0 0	TP 1 23 13 1 6 2 0 6 3 0 0	AS 1 3 2 1 1 1 0 0 2 0 1	TO 2 1 5 4 6 3 0 1 0 0 0	ST 1 0 1 1 0 1 0 0 0 0 0	Blo BS 0 1 0 0 0 0 0 0 0 0 0 0 0 0 0 0 0 0 0	0 1 0 0 0 0 0 0 0 0 0 0 0 0 0 0 0 0 0 0	+/20 -22 -30 -19 -22 -19 -7 -5 0 -1 -3	Shoot 1st FG% 3PT% FT% 2nd FG% 3PT% FT% 3rd FG% 3PT% 4th FG% 3PT% FT%	3-16 0-1 6-8 5-12 2-3 4-4 5-11 1-3 2-4 6-12 3-7 5-6	18.8° 0.0° 75° 41.7° 66.7' 100° 45.5° 33.3° 50° 42.9° 83.3°
9 33 0 11 30 20 35 3 2 10 21 12	Mame Meg Newman Jorie Allen Taylor Johnso Sumer Lee Angelina Smitt Shakara McCl Emory Klatt Charlece Ohia Grace Carster Haley Walker Natiah Nelson Ellery Minch	Fon-MatthewsG G h G lline teri	Min 19:05 28:43 37:53 22:26 31:35 16:15 15:04 09:11 10:01 02:59	0-4 8-17 3-8 0-3 2-5 1-5 0-1 2-4 1-2 0-0	2 3P M-A 0-0 0-1 0-2 1-1 0-2 0-0 2-3 1-2 0-0	FT M-A 1-2 7-8 7-8 1-2 1-2 0-0 0-0 0-0 0-0	Re OR 2 2 0 0 0 0 2 1 0 0 0 0 0 0 0	3 1 2 3 0 1 2 2 1 0 0 0	nds TOT 5 3 2 3 0 3 2 1 0 0 0	For PF 4 3 1 3 2 4 4 4 2 0 0	3 6 7 5 3 0 0 0 0 0 0	TP 1 23 13 1 6 2 0 6 3 0 6	AS 1 3 2 1 1 1 0 0 2 0 0	TO 2 1 5 4 6 3 0 1 0 0 0 0 0	ST 1 0 1 1 0 1 0 1 0 0 1	Bio BS 0 1 0 0 0 0 0 0 0 0 0 0 0 0 0 0 0 0 0	0 1 0 0 3 0 1 0 0 0 0 0	+/20 -22 -30 -19 -22 -19 -7 -5 0 -1	Shoot 1st FG% 3PT% FT% 2nd FG% 3PT% FT% 3rd FG% 3PT% FT% 4th FG% 3PT% FT% GM FG% GM FG%	3-16 0-1 6-8 5-12 2-3 4-4 5-11 1-3 2-4 6-12 3-7 5-6 19-51	18.8° 0.0° 75° 41.7° 66.7° 100° 45.5° 33.3° 50° 42.9° 83.3°
9 33 0 11 30 20 35 3 2 10 21 12	Mame Meg Newman Jorie Allen Taylor Johnso Sumer Lee Angelina Smitt Shakara McCi Emory Klatt Charlece Ohia Grace Carster Haley Walker Natiah Nelson Ellery Minch	Fon-MatthewsG G h G lline teri	Min 19:05 28:43 37:53 22:26 31:35 16:15 15:04 09:11 10:01 02:59 03:02	0-4 8-17 3-8 0-3 2-5 1-5 0-1 2-4 1-2 0-0 0-0 2-2	2 3P M-A 0-0 0-1 0-1 0-2 1-1 0-2 0-0 2-3 1-2 0-0 0-0 2-3	FT M-A 1-2 7-8 7-8 1-2 1-2 0-0 0-0 0-0 0-0 0-0 0-0	Re or 2 2 0 0 0 0 2 1 0 0 0 0 0 0 3	3 1 2 3 0 1 2 2 1 0 0 0 4	nds TOT 5 3 2 3 0 3 2 1 0 0 7	For PF 4 3 1 3 2 4 4 2 0 0 1 0	uls 3 6 7 5 3 0 0 0 0 0 0 0 0 0 0	TP 1 23 13 1 6 2 0 6 3 0 6 0	AS 1 3 2 1 1 1 0 0 2 0 1 0	2 1 5 4 6 3 0 1 0 0 0 0	ST 1 0 1 1 0 1 0 0 0 0	Blo BS 0 1 0 0 0 0 0 0 0 0 0 0 0 0 0 0 0 0 0	0 1 0 0 0 0 0 0 0 0	+/20 -22 -30 -19 -22 -19 -7 -5 0 -1 -3 -2	Shoot 1st FG% 3PT% FT% 2nd FG% 3PT% FT% 3pT FG% 3PT% FT% 4th FG% 3PT% FT% GM FG% 3PT%	3-16 0-1 6-8 5-12 2-3 4-4 5-11 1-3 2-4 6-12 3-7 5-6 19-51 6-14	eriod 18.8° 0.0° 75° 41.7° 66.7° 100° 45.5° 33.3° 50° 50.0° 42.9° 83.3° 37.3° 42.9°
9 33 0 11 30 20 35 3 2 10 21 12	Mame Meg Newman Jorie Allen Taylor Johnso Sumer Lee Angelina Smitt Shakara McCi Emory Klatt Charlece Ohia Grace Carster Haley Walker Natiah Nelson Ellery Minch	Fon-MatthewsG G h G lline teri	Min 19:05 28:43 37:53 22:26 31:35 16:15 15:04 09:11 10:01 02:59 03:02	PG M-A 0-4 8-17 3-8 0-3 2-5 1-5 0-1 2-4 1-2 0-0 0-0	2 3P M-A 0-0 0-1 0-1 0-2 1-1 0-2 0-0 2-3 1-2 0-0 0-0	FT M-A 1-2 7-8 7-8 1-2 1-2 0-0 0-0 0-0 0-0 0-0	Re OR 2 2 0 0 0 0 2 1 0 0 0 0 0 0 0	3 1 2 3 0 1 2 2 1 0 0 0	nds TOT 5 3 2 3 0 3 2 1 0 0 0	For PF 4 3 1 3 2 4 4 2 0 0 1 0	uls 3 6 7 5 3 0 0 0 0 0 0 0 0 0 0	TP 1 23 13 1 6 2 0 6 3 0 6	AS 1 3 2 1 1 1 0 0 2 0 1 0 0 12	TO 2 1 5 4 6 3 0 1 0 0 0 0 0 3 2 5	ST 1 0 1 1 1 0 0 1 0 0 0 0 6	Blo BS 0 1 0 0 0 0 0 0 0 0 0 0 0 1	Cks BA 0 1 0 0 3 0 1 0 0 0 0 0 5	+/20 -22 -30 -19 -22 -19 -7 -5 0 -1 -3 -2	Shoot 1st FG% 3PT% FT% 2nd FG% 3PT% FF% 3rd FG% 3PT% FF% 4th FG% 3PT% FF% GM FG% 3PT% FT%	3-16 0-1 6-8 5-12 2-3 4-4 5-11 1-3 2-4 6-12 3-7 5-6 19-51 6-14 17-22	eriod 18.8° 0.0° 75° 41.7° 66.7° 100° 45.5° 33.3° 50.0° 42.9° 83.3° 37.3° 42.9° 77.3°
9 33 0 11 30 20 35 3 2 10 21 12	Mame Meg Newman Jorie Allen Taylor Johnso Sumer Lee Angelina Smitt Shakara McCi Emory Klatt Charlece Ohia Grace Carster Haley Walker Natiah Nelson Ellery Minch	Fin-MatthewsG G h G line leri	Min 19:05 28:43 37:53 22:26 31:35 16:15 15:04 09:11 10:01 02:59 03:02 03:46	0-4 8-17 3-8 0-3 2-5 1-5 0-1 2-4 1-2 0-0 0-0 2-2	2 3P M-A 0-0 0-1 0-1 0-2 1-1 0-2 0-0 2-3 1-2 0-0 0-0 2-3	FT M-A 1-2 7-8 7-8 1-2 1-2 0-0 0-0 0-0 0-0 0-0 0-0	Re or 2 2 0 0 0 0 2 1 0 0 0 0 0 0 3	3 1 2 3 0 1 2 2 1 0 0 0 4	nds TOT 5 3 2 3 0 3 2 1 0 0 7	For PF 4 3 1 3 2 4 4 2 0 0 1 0	uls 3 6 7 5 3 0 0 0 0 0 0 0 0 0 0	TP 1 23 13 1 6 2 0 6 3 0 6 0	AS 1 3 2 1 1 1 0 0 2 0 1 0 0 12	TO 2 1 5 4 6 3 0 1 0 0 0 0 0 3 2 5	ST 1 0 1 1 1 0 0 1 0 0 0 0 6	Blo BS 0 1 0 0 0 0 0 0 0 0 0 0 0 1	Cks BA 0 1 0 0 3 0 1 0 0 0 0 0 5	+/20 -22 -30 -19 -22 -19 -7 -5 0 -1 -3 -2	Shoot 1st FG% 3PT% FT% 2nd FG% 3PT% FF% 3rd FG% 3PT% FF% 4th FG% 3PT% FF% GM FG% 3PT% FT%	3-16 0-1 6-8 5-12 2-3 4-4 5-11 1-3 2-4 6-12 3-7 5-6 19-51 6-14	eriod 18.8° 0.0° 75° 41.7° 66.7° 100° 45.5° 33.3° 50.0° 42.9° 83.3° 37.3° 42.9° 77.3°
9 33 0 11 30 20 35 3 2 10 21 12 Tear	ul - 61 Name Meg Newman Jorie Allen Taylor Johnso Sumer Lee Angelina Smitt Shakara McCl Emory Klatt Charlece Ohia Grace Carster Haley Walker Natiah Nelson Ellery Minch m	Fin-MatthewsG G h G line heri	Min 19:05 28:43 37:53 22:26 31:35 16:15 15:04 09:11 10:01 02:59 03:02 03:46	Coord: 2- FG M-A 0-4 8-17 3-8 0-3 2-5 1-5 1-2 0-0 0-0 2-2 19-51	2 3P M-A 0-0 0-1 0-1 0-2 1-1 0-2 0-0 2-3 1-2 0-0 0-0 2-3 1-2 0-0 0-0 2-3 1-2 0-0 0-0 1-2 0-0 1-2 1-2 1-2 1-2 1-2 1-2 1-2 1-2	FT M-A 1-2 7-8 7-8 1-2 1-2 0-0 0-0 0-0 0-0 0-0 0-0	Re or 2 2 0 0 0 0 2 1 0 0 0 0 0 0 3	3 1 2 3 0 1 2 2 1 0 0 0 4	nds TOT 5 3 2 3 0 3 2 1 0 0 7	For PF 4 3 1 3 2 4 4 2 0 0 1 1 0 24	3 6 7 5 3 0 0 0 0 0 0 0 0 0 0 0 0 0 0 0 0 0 0	1 23 13 1 6 2 0 6 3 0 0 6 0 61	AS 1 3 2 1 1 1 0 0 2 0 1 1 0 Te	TO 2 1 5 4 6 3 0 1 0 0 0 3 25	ST 1 0 1 1 0 0 1 0 0 0 0 0 6 ical	Blo BS 0 1 0 0 0 0 0 0 0 0 0 0 0 0 T Foul	Cks BA 0 1 0 0 3 0 1 0 0 0 0 5 Is::N	+/20 -22 -30 -19 -22 -19 -7 -5 0 -1 -3 -2	Shoot 1st FG% 3PT% FT% 2nd FG% 3PT% FF% 3rd FG% 3PT% FF% 4th FG% 3PT% FF% GM FG% 3PT% FT%	3-16 0-1 6-8 5-12 2-3 4-4 5-11 1-3 2-4 6-12 3-7 5-6 19-51 6-14 17-22	eriod 18.8° 0.0° 75° 41.7° 66.7° 100° 45.5° 33.3° 50° 42.9° 83.3° 37.3° 42.9° 77.3°
9 33 0 11 30 20 35 3 2 10 21 12 Tear	ul - 61 Name Meg Newman Jorie Allen Taylor Johnso Sumer Lee Angelina Smitt Shakara McCl Emory Klatt Charlece Ohia Grace Carster Haley Walker Natiah Nelson Ellery Minch m	Fin-MatthewsG G h G line leri	Min 19:05 28:43 37:53 22:26 31:35 16:15 15:04 09:11 10:01 02:59 03:02 03:46	Doord: 2- FG M-A 0-4 8-17 3-8 0-3 2-5 1-5 0-1 2-4 1-2 0-0 0-0 2-2	2 3P M-A 0-0 0-1 0-1 0-2 1-1 0-2 0-0 2-3 1-2 0-0 0-0 2-3 1-2 0-0 0-0 2-3 1-2 0-0 0-0 1-2 0-0 1-2 1-2 1-2 1-2 1-2 1-2 1-2 1-2	FT M-A 1-2 7-8 1-2 1-2 1-2 1-2 1-2 1-2 1-2 1-2 1-2 1-7 1-2 1-7 1-7 1-7 1-7 1-7 1-7 1-7 1-7 1-7 1-7	Re or 2 2 0 0 0 0 2 1 0 0 0 0 0 0 3	3 1 2 3 0 1 2 2 1 0 0 4 19	5 3 2 3 0 3 3 2 1 0 0 0 7 29	For PF 4 3 1 3 2 4 4 2 0 0 1 0 1 0	3 6 7 5 3 0 0 0 0 0 0 0 0 0 0 0 0 0 0 0 0 0 0	TP 1 23 13 1 6 2 0 6 3 0 0 6 0 61	AS 1 3 2 1 1 1 0 0 2 0 1 1 0 0 12 Te	TO 2 1 5 4 6 3 0 1 0 0 0 0 3 25 echn	ST 1 0 1 1 1 0 0 0 0 0 0 6 ical	Blo BS 0 1 0 0 0 0 0 0 0 0 0 0 0 0 T Foul	Cks BA 0 1 0 0 3 0 1 0 0 0 0 5 s::N	+/20 -22 -30 -19 -22 -19 -7 -5 0 -1 -3 -2	Shoot 1st FG% 3PT% FT% 2nd FG% 3PT% FF% 3rd FG% 3PT% FF% 4th FG% 3PT% FF% GM FG% 3PT% FT%	3-16 0-1 6-8 5-12 2-3 4-4 5-11 1-3 2-4 6-12 3-7 5-6 19-51 6-14 17-22	eriod 18.8° 0.0° 75° 41.7° 66.7° 100° 45.5° 33.3° 50° 42.9° 83.3° 37.3° 42.9° 77.3°
9 33 0 11 30 20 35 3 2 10 21 12 Tear	ul - 61 Name Meg Newman Jorie Allen Taylor Johnso Sumer Lee Angelina Smitt Shakara McCl Emory Klatt Charlece Ohia Grace Carster Haley Walker Natiah Nelson Ellery Minch m	Fin-MatthewsG G G G G G G G G G G G G G G G G G G	Min 19:05 28:43 37:53 22:26 31:35 16:15 16:04 09:11 10:01 02:59 03:02 03:46 DPU	Doord: 2- FG M-A 0-4 8-17 3-8 0-3 2-5 1-5 0-1 2-4 1-2 0-0 0-0 2-2	2 3P M-A 0-0 0-1 0-1 0-2 1-1 0-2 2-3 1-2 0-0 0-0 2-2 6-14	FT M-A 1-2 7-8 1-2 1-2 1-2 1-2 1-2 1-2 1-2 1-2 1-2 1-7 1-2 1-7 1-7 1-7 1-7 1-7 1-7 1-7 1-7 1-7 1-7	Re or 2 2 0 0 0 0 2 1 0 0 0 0 0 0 3	3 1 2 3 0 1 2 2 1 0 0 4 19	nds TOT 5 3 2 3 0 3 3 2 1 0 0 0 7 29	For PF 4 3 1 3 2 4 4 2 0 0 1 0 24	3 6 7 5 3 0 0 0 0 0 0 0 0 0 0 0 0 0 0 0 0 0 0	TP 1 23 13 1 6 2 0 6 3 0 0 6 0 61	AS 1 3 2 1 1 1 0 0 2 0 1 1 0 Te	TO 2 1 5 4 6 3 0 1 0 0 0 0 3 25 echn	ST 1 0 1 1 1 0 0 0 0 0 0 6 ical	Blo BS 0 1 0 0 0 0 0 0 0 0 0 0 0 0 T Foul	Cks BA 0 1 0 0 3 0 1 0 0 0 0 5 s::N	+/20 -22 -30 -19 -22 -19 -7 -5 0 -1 -3 -2	Shoot 1st FG% 3PT% FT% 2nd FG% 3PT% FF% 3rd FG% 3PT% FF% 4th FG% 3PT% FF% GM FG% 3PT% FT%	3-16 0-1 6-8 5-12 2-3 4-4 5-11 1-3 2-4 6-12 3-7 5-6 19-51 6-14 17-22	eriod 18.8° 0.0° 75° 41.7° 66.7° 100° 45.5° 33.3° 50° 42.9° 83.3° 37.3° 42.9° 77.3°
9 33 0 11 30 20 35 3 2 10 21 12 Tear Tota	ul - 61 Name Meg Newman Jorie Allen Taylor Johnso Sumer Lee Angelina Smitt Charlece Onia Grace Carster Haley Walker Natian Nelson Ellery Minch mits gest lead L Scoring Run	Fin-MatthewsG G h G line UT 35 (4 th 3:58) (0 9(3 rd 0:51)	Min 19:05 28:43 37:53 22:26 31:35 16:15 15:04 09:11 10:01 02:59 03:02 03:46	Coord: 2- FG M-A 0-4 8-17 3-8 2-5 0-1 2-4 1-2 0-0 0-0 2-2 19-51	2 3P M-A 0-0 0-1 0-1 0-2 1-1 0-2 0-0 2-3 1-2 0-0 0-0 2-2 6-14	FT M-A 1-2 7-8 7-8 1-2 1-2 0-0 0-0 0-0 0-0 0-0 0-0 17-22	Re OR 2 2 0 0 0 0 0 0 0 0 3 1 1 0	3 1 2 3 0 1 2 2 1 0 0 0 4 19	nds TOT 5 3 2 3 0 3 3 2 1 0 0 7 29	For PF 4 3 1 3 2 4 4 2 0 0 1 0 24	3 6 7 5 3 0 0 0 0 0 0 0 0 0 0 0 0 0 0 0 0 0 0	TP 1 23 13 1 6 2 0 6 3 0 0 6 0 61	AS 1 3 2 1 1 1 0 0 2 0 1 1 0 0 12 Te	TO 2 1 5 4 6 3 0 1 0 0 0 3 25 eechn	ST 1 0 1 1 1 0 0 0 0 0 6 ical 4tl	Blo BS 0 1 0 0 0 0 0 0 0 0 0 0 0 0 0 0 0 0 0	Cks BA 0 1 0 0 0 0 0 0 0 0 0 0 0 0 0 0 0 0 0	+/20 -22 -30 -19 -22 -19 -7 -5 0 -1 -3 -2	Shoot 1st FG% 3PT% FT% 2nd FG% 3PT% FF% 3rd FG% 3PT% FF% 4th FG% 3PT% FF% GM FG% 3PT% FT%	3-16 0-1 6-8 5-12 2-3 4-4 5-11 1-3 2-4 6-12 3-7 5-6 19-51 6-14 17-22	eriod 18.8° 0.0° 75° 41.7° 66.7° 100° 45.5° 33.3° 50° 42.9° 83.3° 37.3° 42.9° 77.3°
9 33 0 11 30 20 35 3 2 10 21 12 Tear Tota Bigg	ul - 61 Name Nam	Fin-MatthewsG G G G G G G G G G G G G G G G G G G	Min 19:05 28:43 37:53 22:26 31:35 16:15 16:04 09:11 10:01 02:59 03:02 03:46 DPU	Dord: 2- FG M-A 0-4 8-17 3-8 0-3 2-5 1-5 1-2 0-0 0-0 2-2 19-51	2 3P M-A 0-0 0-1 0-2 1-1 0-2 0-0 2-3 1-2 0-0 0-0 2-2 6-14	FT M-A 1-2 7-8 1-2 1-2 1-2 1-2 1-2 1-2 1-2 1-2 1-2 1-7 1-2 1-7 1-7 1-7 1-7 1-7 1-7 1-7 1-7 1-7 1-7	Re OR 2 2 0 0 0 0 0 0 0 0 3 1 1 0	3 1 2 3 0 1 2 2 1 0 0 4 19	nds TOT 5 3 2 3 0 3 3 2 1 0 0 0 7 29	For PF 4 3 1 3 2 4 4 2 0 0 1 0 24	uls FD 3 6 7 5 3 0 0 0 0 0 0 0 Peri	TP 1 23 13 1 6 2 0 6 3 0 6 0 61	AS 1 3 2 1 1 1 0 0 2 0 1 1 0 0 12 Te	TO 2 1 5 4 6 3 0 1 0 0 0 3 25 eechn	ST 1 0 1 1 1 0 0 0 0 0 6 ical 4tl	Blo BS 0 1 0 0 0 0 0 0 0 0 0 0 0 0 0 0 0 0 0	Cks BA 0 1 0 0 0 0 0 0 0 0 0 0 0 0 0 0 0 0 0	+/20 -22 -30 -19 -22 -19 -7 -5 0 -1 -3 -2	Shoot 1st FG% 3PT% FT% 2nd FG% 3PT% FF% 3rd FG% 3PT% FF% 4th FG% 3PT% FF% GM FG% 3PT% FT%	3-16 0-1 6-8 5-12 2-3 4-4 5-11 1-3 2-4 6-12 3-7 5-6 19-51 6-14 17-22	eriod 18.8° 0.0° 75° 41.7° 66.7° 100° 45.5° 33.3° 50° 42.9° 83.3° 37.3° 42.9° 77.3°

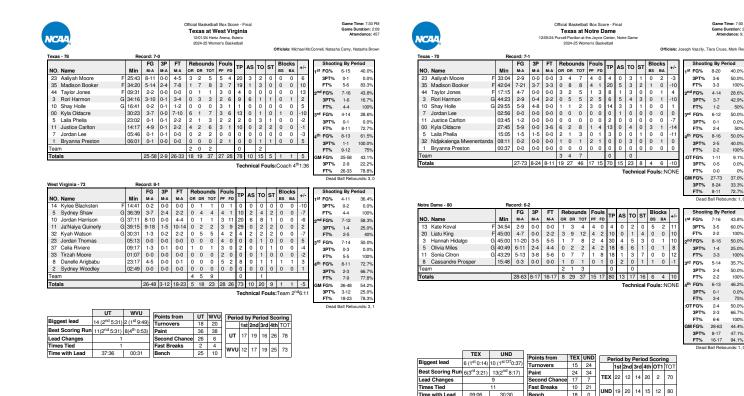
Game 5 vs. New Mexico State W, 90-50

Game 6 vs. Butler W, 94-59



Game 7 vs. West Virginia W, 78-73

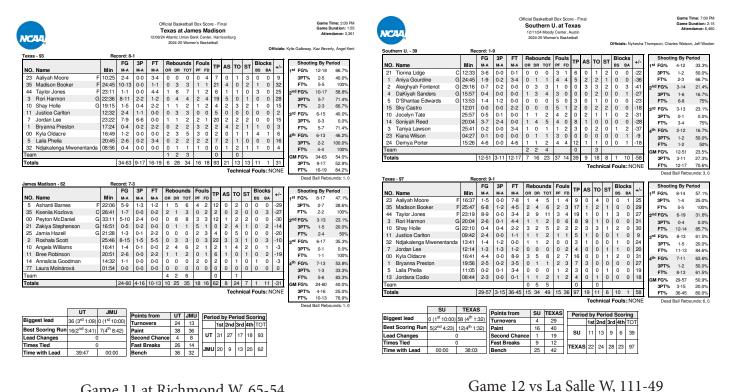
Game 8 at Notre Dame L, 70-80



TEXAS BASKETBALL GAME NOTES | **BOX SCORES**

Game 9 at James Madison W, 93-62

Game 10 vs Southern W, 97-39



Game 11 at Richmond W, 65-54

al Basketball Box Score -La Salle at Texas VC44 La Salle - 49 M-A 2-2 1-2 4-4 NO. Name 25 Mackenzie Daleba M-A 2-9 3-7 0-3 1-4 1-5 2-5 0-1 2-8 1-7 2-5 1-3 14:32 1 1 2 2 2 4 0 1 1 1 2 3 1 1 2 1 0 1 1 3 4 0 0 0 0 1 1 0 3 3 2 0 2 1 0 1 3PT% FT% 0.0% 100% 20.0% 25.0% 100% 27.3% 0.0% 33.3% 37.5% 71.4% 26.3% 18.2% 71.4% Mackerizie Daleda
 Aryss Macktoon
 Joan Quinn
 Jolene Armendariz
 Ayisse Magassa
 Alisa Blalock 19:00 PG FG%
SPT%
FT%
FG%
SPT%
FT%
FG%
SPT%
FT%
FT%
FF%
FF% 2-10 1-4 4-4 3-11 0-3 2-6 6-17 3-8 5-7 15-57 4-22 15-21 0-3 1-3 0-0 0-1 0-0 1-5 0-5 1-2 1-1 0-0 2-2 0-1 0-2 0-0 2-2 2-2 17:36 18:28 20 Anna Przyszlak 21 Ty'Renisha Bowe 15:24 21:01 24 Sania Jenkins 11 Ivy Fox 8 Diora Ressaissi 9 Irene Garcia 16:06 1-7 0-5 14:45 2-5 1-2 11:46 1-3 1-1 09:57 0-0 0-0 NO. Name
23 Aaliyah Moore
35 Madison Booker
44 Taylor Jones
3 Rori Harmon
10 Shay Holle
7 Jordan Lee
11 Justice Carlton
22 Moljákalenga Mv
13 Jordana Codio
1 Bryanna Preston
00 Kyla Oldacre
25 Sarah Graves
Team FG M-A 1-2 5-10 5-9 4-9 1-4 3-6 8-13 3-5 2-6 5-6 7-10 FG%
3PT%
FT%
d FG%
3PT%
FT%
d FG%
3PT%
FT%
d FG%
3PT%
FG% 8-17 1-3 2-3 16-30 1-3 5-10 12-20 1-1 8-11 8-15 47.19 33.39 66.79 53.39 33.39 509 60.09 100.09 72.79 53.39 M-A 0-0 0-0 0-1 0-2 2-2 0-1 0-2 1-2 0-0 0-0 0 0 0 6 3 1 2 3 0 5 0 10:06 16:38 13:47 16:30 16:50 22:19 20:47 16:21 16:59 23:30 20:44 0-5 5-6 44-82 3-12 20-30 3PT% FT% 0.09 M FG% 3PT% FT% 53.7% 25.0% 66.7% 20 10 19 7 2 62 LSU TEXAS 2 (1st 7:32) 67 (4th 0:56 Best Scoring Run 5(4th 4:04) 15(2nd 6:30) Lead Changes 4

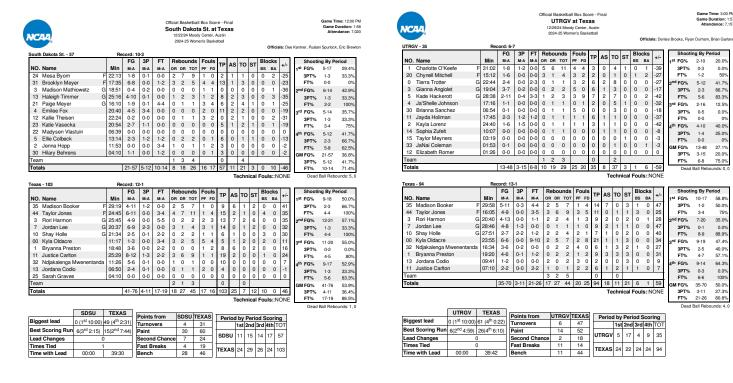
TEXAS 19 38 33 21 111

~	7.7					•	1	exa	ketbal s at l Robins	Ric	hmo	nd									Game I	Time: 1:00 Duration: 1 ndance: 2,7
ŭ	· ·						2	024-2	5 Wom	en's	Baske	etball				0	fficial	s: Mark	McCle	nnev. Kaz	Beverley	, Kiara Neg
'exas	s - 65		Re	cord: 10	-1															.,		
				FG	3P	FT	Re	bou	nds	Fo	uls	TP	AS	то	ST	Blo	cks	+/-		Shootin	ng By P	eriod
NO.	Name		Min	M-A	M-A	M-A	OR	DR	TOT	PF	FD	11	АЗ	10	31	BS	BA	+/-	1 st	FG%	8-18	44.4%
23	Aaliyah Moore	F	22:37	4-8	0-0	1-5	3	5	8	2	5	9	0	2	2	1	1	20		3PT%	1-1	100.0%
35	Madison Booker	F	39:05	10-17	1-3	4-4	4	7	11	3	2	25	4	2	2	0	1	13		FT%	3-7	42.9%
44	Taylor Jones	F	34:26	5-12	0-0	0-1	2	3	5	3	3	10	1	3	0	2	2	9	2 nd	FG%	5-16	31.3%
3	Rori Harmon	G	34:53	3-12	0-2	0-0	0	5	5	2	1	6	7	0	3	0	0	13		3PT%	1-4	25.0%
10	Shay Holle	G	32:29	3-9	1-4	0-0	2	0	2	0	2	7	2	2	0	2	0	11		FT%	2-3	66.7%
00	Kyla Oldacre		05:34	2-2	0-0	0-0	1	0	1	2	0	4	0	0	0	0	0	2	3rd	FG%	10-19	52.6%
1	Bryanna Preston		05:07	0-2	0-0	0-0	0	0	0	0	1	0	1	0	1	0	0	-2	ľ	3PT%	0-2	0.0%
11			04:45	0-1	0-0	0-0	1	0	1	0	0	0	0	0	0	0	0	-1	1	FT%	0-0	0%
7	Jordan Lee		07:31	0-1	0-1	0-0	1	0	1	1	0	0	0	1	0	0	0	0	4 th	FG%	6-16	37.5%
32	Ndjakalenga Mwe	nentanda	13:33	2-5	0-2	0-0	1	1	2	2	1	4	0	1	1	0	0	-10	1	3PT%	0-5	0.0%
Tear	m						1	0	1			0		0						FT%	0-0	0%
Tota	ıls			29-69	2-12	5-10	16	21	37	15	15	65	15	11	9	5	4	11	GM	FG%	29-69	42 0%
						_							_	$\overline{}$		_						16.7%
																		ONE		3PT%	2-12	
ichn	mond - 54		Re	cord: 9-2	2								Т	ecnn	nical	Fou	ls::N	ONE		FT%	5-10	50.0%
				FG	3P	FT		bou		Fo		TP	AS	TO	ST	Blo	cks	+/-		FT% Dead I	5-10 Ball Rebi	50.0% ounds: 2, 0
NO.	Name	-	Min	FG M-A	3P M-A	M-A	OR	DR	тот	PF	FD		AS	то	ST	Blo	cks BA	+/-	1 st	PT% Dead I	5-10 Ball Rebi	50.0% ounds: 2, 0 eriod 33.3%
NO. 20	. Name Addie Budnik	F	Min 27:49	FG M-A 4-10	3P M-A 3-6	M-A 1-2	OR O	DR 3	тот	PF 4	FD 3	12	AS 1	TO 2	ST 0	Blo BS	cks BA	+/-	1 st	Dead I Shootin FG% 3PT%	5-10 Ball Rebi	50.0% ounds: 2, 0 eriod 33.3% 16.7%
NO. 20 44	Name Addie Budnik Maggie Doogan	F	Min 27:49 30:50	FG M-A 4-10 3-8	3P M-A 3-6 1-3	M-A 1-2 3-4	0 0	3 5	тот 3 5	PF 4 4	3 5	12 10	AS 1 4	TO 2 7	ST 0 1	Blo BS 2 0	cks BA 1	+/- -4 -4	·	FT% Dead I Shootii FG% 3PT% FT%	5-10 Ball Rebi ng By Po 5-15 1-6 0-0	50.0% ounds: 2, 0 eriod 33.3% 16.7% 0%
NO. 20 44 14	Addie Budnik Maggie Doogan Ally Sweeney	F G	Min 27:49 30:50 21:46	FG M-A 4-10 3-8 0-4	3P M-A 3-6 1-3 0-2	M-A 1-2 3-4 0-0	OR 0 0	3 5 2	3 5 3	PF 4 4 0	3 5 0	12 10 0	1 4 3	TO 2 7 2	ST 0 1 2	Blo BS 2 0	cks BA 1 1	+/- -4 -4	·	PT% Dead I Shootin FG% 3PT% FT% FG%	5-10 Ball Rebi ng By Pi 5-15 1-6 0-0 4-9	50.0% ounds: 2, 0 eriod 33.3% 16.7% 0% 44.4%
NO. 20 44 14 22	Addie Budnik Maggie Doogan Ally Sweeney Rachel Ullstrom	F G G	Min 27:49 30:50 21:46 38:55	FG M-A 4-10 3-8 0-4 8-15	3P M-A 3-6 1-3 0-2 2-6	M-A 1-2 3-4 0-0 2-2	OR 0 1 1	DR 3 5 2 5	3 5 3 6	PF 4 4 0 2	3 5	12 10 0 20	1 4 3 0	TO 2 7 2 2	ST 0 1 2 0	BIO BS 2 0 0	cks BA 1 1 0	+/- -4 -4 -3 -7	·	Dead I Shootin FG% 3PT% FT% FG% 3PT%	5-10 Ball Rebo ng By Po 5-15 1-6 0-0 4-9 1-4	50.0% ounds: 2, 0 eriod 33.3% 16.7% 0% 44.4% 25.0%
NO. 20 44 14 22 25	Addie Budnik Maggie Doogan Ally Sweeney Rachel Ullstrom Katie Hill	F G	Min 27:49 30:50 21:46 38:55 30:15	FG M-A 4-10 3-8 0-4 8-15 0-4	3P M-A 3-6 1-3 0-2 2-6 0-1	M-A 1-2 3-4 0-0 2-2 1-2	OR 0 0 1 1 1 1	3 5 2 5 4	3 5 3 6 5	PF 4 4 0 2 1	3 5 0 1 4	12 10 0 20 1	1 4 3 0 5	TO 2 7 2 2 2	0 1 2 0	Blo BS 2 0 0 1	1 1 0 1 2	+/- -4 -4 -3 -7	2 nd	Dead I Shootin FG% 3PT% FT% FG% 3PT% FT%	5-10 Ball Rebi ng By Pr 5-15 1-6 0-0 4-9 1-4 3-4	50.0% ounds: 2, 0 eriod 33.3% 16.7% 0% 44.4% 25.0% 75%
NO. 20 44 14 22	Addie Budnik Maggie Doogan Ally Sweeney Rachel Ullstrom	F G G	Min 27:49 30:50 21:46 38:55	FG M-A 4-10 3-8 0-4 8-15	3P M-A 3-6 1-3 0-2 2-6	M-A 1-2 3-4 0-0 2-2	OR 0 1 1	DR 3 5 2 5	3 5 3 6	PF 4 4 0 2 1 2	3 5 0	12 10 0 20 1	1 4 3 0	TO 2 7 2 2	ST 0 1 2 0	Blo BS 2 0 0	cks BA 1 1 0	+/- -4 -4 -3 -7	2 nd	PT% Dead I Shootii FG% 3PT% FG% 3PT% FT% FF% FG%	5-10 Ball Rebi 1-6 0-0 4-9 1-4 3-4 5-12	50.0% ounds: 2, 0 eriod 33.3% 16.7% 0% 44.4% 25.0% 75% 41.7%
20 44 14 22 25 11	Name Addie Budnik Maggie Doogan Ally Sweeney Rachel Ullstrom Katie Hill Anna Camden Faith Alston	F G G	Min 27:49 30:50 21:46 38:55 30:15 23:36 16:48	FG M-A 4-10 3-8 0-4 8-15 0-4 1-3	3P M-A 3-6 1-3 0-2 2-6 0-1 0-2 0-1	M-A 1-2 3-4 0-0 2-2 1-2 0-0 0-0	OR 0 0 1 1 1 1 1 0	3 5 2 5 4 2	TOT 3 5 3 6 5 3	PF 4 4 0 2 1 2 2	3 5 0 1 4 1	12 10 0 20 1 2 6	1 4 3 0 5 1 1	TO 2 7 2 2 3 4 1	0 1 2 0 0 0	BIO BS 2 0 0 1 0 1	1 1 0 1 2 0 0	+/4 -4 -3 -7 -10 -11	2 nd	FT% Dead I Shootii FG% 3PT% FG% 3PT% FT% FG% 3PT%	5-10 Ball Rebo ng By Po 5-15 1-6 0-0 4-9 1-4 3-4 5-12 3-7	50.0% ounds: 2, 0 eriod 33.3% 16.7% 0% 44.4% 25.0% 75% 41.7% 42.9%
20 44 14 22 25 11	Addie Budnik Maggie Doogan Ally Sweeney Rachel Ullstrom Katie Hill Anna Camden	F G G	Min 27:49 30:50 21:46 38:55 30:15 23:36	FG M-A 4-10 3-8 0-4 8-15 0-4 1-3 3-4	3P M-A 3-6 1-3 0-2 2-6 0-1 0-2	M-A 1-2 3-4 0-0 2-2 1-2 0-0	OR 0 1 1 1 1 1	DR 3 5 2 5 4 2	3 5 3 6 5 3	PF 4 4 0 2 1 2	3 5 0 1 4 1	12 10 0 20 1	1 4 3 0 5 1	TO 2 7 2 2 3 4	ST 0 1 2 0 0 0	Blo BS 2 0 0 1 0	1 1 0 1 2	+/4 -4 -3 -7 -10	2 nd	FT% Dead I Shootin FG% 3PT% FG% 3PT% FT% FG% 3PT% FG% 3PT% FF%	5-10 Ball Rebo ng By Po 5-15 1-6 0-0 4-9 1-4 3-4 5-12 3-7 0-0	50.0% ounds: 2, 0 eriod 33.3% 16.7% 0% 44.4% 25.0% 75% 41.7% 42.9% 0%
NO. 20 44 14 22 25 11 12 33	Name Addie Budnik Maggie Doogan Ally Sweeney Rachel Ullstrom Katie Hill Anna Camden Faith Alston Steph Ouderkirk Sam Dewey	F G G	Min 27:49 30:50 21:46 38:55 30:15 23:36 16:48 02:13	FG M-A 4-10 3-8 0-4 8-15 0-4 1-3 3-4 0-0	3P M-A 3-6 1-3 0-2 2-6 0-1 0-2 0-1 0-0	M-A 1-2 3-4 0-0 2-2 1-2 0-0 0-0 0-0	OR 0 0 1 1 1 1 0 0 0	3 5 2 5 4 2 1	3 5 3 6 5 3 1	PF 4 4 0 2 1 2 2 0	3 5 0 1 4 1 1 0	12 10 0 20 1 2 6	1 4 3 0 5 1 1 0	TO 2 7 2 2 3 4 1 0	0 1 2 0 0 0 1	Blo BS 2 0 0 1 0 1 0 0	1 1 0 1 2 0 0 0	+/4 -4 -3 -7 -10 -11 -4 -5	2 nd	FT% Dead I Shootin FG% 3PT% FT% 5G% 3PT% FT% FG% 3PT% FF% FG% FF% FG%	5-10 Ball Rebi 5-15 1-6 0-0 4-9 1-4 3-4 5-12 3-7 0-0 6-13	50.0% ounds: 2, 0 eriod 33.3% 16.7% 0% 44.4% 25.0% 75% 41.7% 42.9% 0% 46.2%
NO. 20 44 14 22 25 11 12 33 13	Addie Budnik Maggie Doogan Ally Sweeney Rachel Ullstrom Katie Hill Anna Camden Faith Alston Steph Ouderkirk Sam Dewey m	F G G	Min 27:49 30:50 21:46 38:55 30:15 23:36 16:48 02:13	FG M-A 4-10 3-8 0-4 8-15 0-4 1-3 3-4 0-0 1-1	3P M-A 3-6 1-3 0-2 2-6 0-1 0-2 0-1 0-0 1-1	M-A 1-2 3-4 0-0 2-2 1-2 0-0 0-0 0-0	OR 0 0 1 1 1 1 0 0 0 0 5	DR 3 5 2 5 4 2 1 0 1	TOT 3 5 3 6 5 3 1 0 1 9	PF 4 4 0 2 1 2 2 0 0	3 5 0 1 4 1 1 0	12 10 0 20 1 2 6 0 3	1 4 3 0 5 1 1 0 0	TO 2 7 2 2 3 4 1 0 1 2	ST 0 1 2 0 0 0 1 0 0	Blo BS 2 0 0 1 0 1 0 0 0	1 1 0 1 2 0 0 0 0 0	+/4 -3 -7 -10 -11 -4 -5 -7	2 nd	FT% Dead I Shootin FG% 3PT% FT% 3PT% FT% FG% 3PT% FT% FG% 3PT% FT% FG% 3PT%	5-10 Ball Rebi 19 By Po 5-15 1-6 0-0 4-9 1-4 3-4 5-12 3-7 0-0 6-13 2-5	50.0% ounds: 2, 0
NO. 20 44 14 22 25 11 12 33 13	Addie Budnik Maggie Doogan Ally Sweeney Rachel Ullstrom Katie Hill Anna Camden Faith Alston Steph Ouderkirk Sam Dewey m	F G G	Min 27:49 30:50 21:46 38:55 30:15 23:36 16:48 02:13	FG M-A 4-10 3-8 0-4 8-15 0-4 1-3 3-4 0-0	3P M-A 3-6 1-3 0-2 2-6 0-1 0-2 0-1 0-0	M-A 1-2 3-4 0-0 2-2 1-2 0-0 0-0 0-0	OR 0 0 1 1 1 1 0 0 0 0	3 5 2 5 4 2 1 0	3 5 3 6 5 3 1 0	PF 4 4 0 2 1 2 2 0 0	3 5 0 1 4 1 1 0	12 10 0 20 1 2 6 0 3	AS 1 4 3 0 5 1 1 0 0 0	TO 2 7 2 2 3 4 1 0 1 2 24	ST 0 1 2 0 0 0 1 0 0 0	Blo BS 2 0 0 1 0 1 0 0 0 0 4	1 1 0 1 2 0 0 0 0 0 5	+/4 -4 -3 -7 -10 -11 -4 -5 -7	2 nd 3 rd	FT% Dead! Shootii FG% 3PT% FT% FG% 3PT% FT% FG% 3PT% FG% 3PT% FT% FG% 3PT% FT%	5-10 Ball Rebi ng By Pr 5-15 1-6 0-0 4-9 1-4 3-4 5-12 3-7 0-0 6-13 2-5 4-6	50.0% ounds: 2, 0
NO. 20 44 14 22 25 11 12 33 13	Addie Budnik Maggie Doogan Ally Sweeney Rachel Ullstrom Katie Hill Anna Camden Faith Alston Steph Ouderkirk Sam Dewey m	F G G	Min 27:49 30:50 21:46 38:55 30:15 23:36 16:48 02:13	FG M-A 4-10 3-8 0-4 8-15 0-4 1-3 3-4 0-0 1-1	3P M-A 3-6 1-3 0-2 2-6 0-1 0-2 0-1 0-0 1-1	M-A 1-2 3-4 0-0 2-2 1-2 0-0 0-0 0-0	OR 0 0 1 1 1 1 0 0 0 0 5	DR 3 5 2 5 4 2 1 0 1	TOT 3 5 3 6 5 3 1 0 1 9	PF 4 4 0 2 1 2 2 0 0	3 5 0 1 4 1 1 0	12 10 0 20 1 2 6 0 3	AS 1 4 3 0 5 1 1 0 0 0	TO 2 7 2 2 3 4 1 0 1 2 24	ST 0 1 2 0 0 0 1 0 0 0	Blo BS 2 0 0 1 0 1 0 0 0 0 4	1 1 0 1 2 0 0 0 0 0 5	+/4 -3 -7 -10 -11 -4 -5 -7	2 nd 3 rd	FT% Dead I Shootlii FG% 3PT% FT% FG% 3PT% FT% FG% 3PT% FT% FG% 3PT% FT% FG% 5PT% FG%	5-10 Ball Rebi 5-15 1-6 0-0 4-9 1-4 3-4 5-12 3-7 0-0 6-13 2-5 4-6 20-49	50.0% ounds: 2, 0
NO. 20 44 14 22 25 11 12 33 13	Addie Budnik Maggie Doogan Ally Sweeney Rachel Ullstrom Katie Hill Anna Camden Faith Alston Steph Ouderkirk Sam Dewey m	F G G	Min 27:49 30:50 21:46 38:55 30:15 23:36 16:48 02:13	FG M-A 4-10 3-8 0-4 8-15 0-4 1-3 3-4 0-0 1-1	3P M-A 3-6 1-3 0-2 2-6 0-1 0-2 0-1 0-0 1-1	M-A 1-2 3-4 0-0 2-2 1-2 0-0 0-0 0-0	OR 0 0 1 1 1 1 0 0 0 0 5	DR 3 5 2 5 4 2 1 0 1	TOT 3 5 3 6 5 3 1 0 1 9	PF 4 4 0 2 1 2 2 0 0	3 5 0 1 4 1 1 0	12 10 0 20 1 2 6 0 3	AS 1 4 3 0 5 1 1 0 0 0	TO 2 7 2 2 3 4 1 0 1 2 24	ST 0 1 2 0 0 0 1 0 0 0	Blo BS 2 0 0 1 0 1 0 0 0 0 4	1 1 0 1 2 0 0 0 0 0 5	+/4 -4 -3 -7 -10 -11 -4 -5 -7	2 nd 3 rd	FT% Dead I Shootin FG% 3PT% FT% FG% 3PT% FT% FG% 3PT% FT% FG% 3PT% FG% 3PT% FG% 3PT% FG% 3PT%	5-10 Ball Rebi ng By Pi 5-15 1-6 0-0 4-9 1-4 3-4 5-12 3-7 0-0 6-13 2-5 4-6 20-49 7-22	50.0% ounds: 2, 0 ounds: 25.0% 44.4% 25.0% 45.2% 40.6.7% 66.7% 64.8% 31.8%
NO. 20 44 14 22 25 11 12 33 13	Addie Budnik Maggie Doogan Ally Sweeney Rachel Ullstrom Katie Hill Anna Camden Faith Alston Steph Ouderkirk Sam Dewey m	F G G	Min 27:49 30:50 21:46 38:55 30:15 23:36 16:48 02:13	FG M-A 4-10 3-8 0-4 8-15 0-4 1-3 3-4 0-0 1-1	3P M-A 3-6 1-3 0-2 2-6 0-1 0-2 0-1 0-0 1-1	M-A 1-2 3-4 0-0 2-2 1-2 0-0 0-0 0-0	OR 0 0 1 1 1 1 0 0 0 0 5	DR 3 5 2 5 4 2 1 0 1	TOT 3 5 3 6 5 3 1 0 1 9	PF 4 4 0 2 1 2 2 0 0	3 5 0 1 4 1 1 0	12 10 0 20 1 2 6 0 3	AS 1 4 3 0 5 1 1 0 0 0	TO 2 7 2 2 3 4 1 0 1 2 24	ST 0 1 2 0 0 0 1 0 0 0	Blo BS 2 0 0 1 0 1 0 0 0 0 4	1 1 0 1 2 0 0 0 0 0 5	+/4 -4 -3 -7 -10 -11 -4 -5 -7	2 nd 3 rd	FT% Dead I Shootin FG% 3PT% FT% FG% 3PT% FT% FG% 3PT% FT% FG% 3PT% FG% 3PT% FG% 5PT% FG% 5PT% FG% 5PT%	5-10 Ball Rebi ng By Pi 5-15 1-6 0-0 4-9 1-4 3-4 5-12 3-7 0-0 6-13 2-5 4-6 20-49 7-22 7-10	50.0% ounds: 2, 0 eriod 33.3% 16.7% 0% 44.4% 25.0% 75% 42.9% 40.0% 66.7% 40.8% 70.0% 70.0%
NO. 20 44 14 22 25 11 12 33 13 Tear	Name Addie Budnik Maggie Doogan Ally Sweeney Rachel Ulistrom Katie Hill Anna Camden Faith Alston Steph Ouderkirk Sam Dewey m	F G G	Min 27:49 30:50 21:46 38:55 30:15 23:36 16:48 02:13	FG M-A 4-10 3-8 0-4 8-15 0-4 1-3 3-4 0-0 1-1	3P M-A 3-6 1-3 0-2 2-6 0-1 0-2 0-1 0-0 1-1 7-22	M-A 1-2 3-4 0-0 2-2 1-2 0-0 0-0 0-0 0-0	OR 0 0 1 1 1 1 1 0 0 0 5 9	DR 3 5 2 5 4 2 1 0 1 4 27	3 5 3 6 5 3 1 0 1 9 36	PF 4 4 4 0 2 1 2 2 0 0 0 15	3 5 0 1 4 1 1 0 0 0 15	12 10 0 20 1 2 6 0 3 0 54	1 4 3 0 5 1 1 0 0 0 To	7 2 2 3 4 1 0 1 2 24 echr	ST 0 1 2 0 0 0 1 0 0 0 4	Blo BS 2 0 0 1 0 1 0 0 0 4 Four	1 1 0 1 2 0 0 0 0 0 5	+/4 -4 -3 -7 -10 -11 -4 -5 -7	2 nd 3 rd	FT% Dead I Shootin FG% 3PT% FT% FG% 3PT% FT% FG% 3PT% FT% FG% 3PT% FG% 3PT% FG% 5PT% FG% 5PT% FG% 5PT%	5-10 Ball Rebi ng By Pi 5-15 1-6 0-0 4-9 1-4 3-4 5-12 3-7 0-0 6-13 2-5 4-6 20-49 7-22 7-10	50.0% ounds: 2, 0 ounds: 25.0% 44.4% 25.0% 45.2% 40.6.7% 66.7% 64.8% 31.8%
NO. 20 44 14 22 25 11 12 33 13 Tear	Name Addie Budnik Maggie Doogan Ally Sweeney Rachel Ullstrom Katle Hill Anna Camden Faith Alston Steph Ouderkirk Sam Dewey Mas	F G G G G	Min 27:49 30:50 21:46 38:55 30:15 23:36 16:48 02:13 07:48	FG M-A 4-10 3-8 0-4 8-15 0-4 1-3 3-4 0-0 1-1	3P M-A 3-6 1-3 0-2 2-6 0-1 0-2 0-1 0-0 1-1 7-22	M-A 1-2 3-4 0-0 2-2 1-2 0-0 0-0 0-0 0-0 7-10	OR 0 0 1 1 1 1 1 0 0 0 5 9	DR 3 5 2 5 4 2 1 0 1 4 27	70T 3 5 3 6 5 3 1 0 1 9 9 36 RIC	PF 4 4 4 0 2 1 2 2 0 0 0 15	3 5 0 1 4 1 1 0 0 0 15	12 10 0 20 1 2 6 0 3 0 54	1 4 3 0 5 1 1 0 0 0 15 To	7 2 2 3 4 1 0 1 2 24 echr	ST 0 1 2 0 0 0 1 0 0 0 4 1 ical	Blo BS 2 0 0 1 0 1 0 0 0 4 Fou	1 1 0 1 2 0 0 0 0 0 5	+/4 -4 -3 -7 -10 -11 -4 -5 -7	2 nd 3 rd	FT% Dead I Shootin FG% 3PT% FT% FG% 3PT% FT% FG% 3PT% FT% FG% 3PT% FG% 3PT% FG% 5PT% FG% 5PT% FG% 5PT%	5-10 Ball Rebi ng By Pi 5-15 1-6 0-0 4-9 1-4 3-4 5-12 3-7 0-0 6-13 2-5 4-6 20-49 7-22 7-10	50.0% ounds: 2, 0 eriod 33.3% 16.7% 0% 44.4% 25.0% 75% 42.9% 40.0% 66.7% 40.8% 70.0% 70.0%
NO. 20 44 14 22 25 11 12 33 13 Tear	Name Addie Budnik Maggie Doogan Ally Sweeney Rachel Ullstrom Katie Hill Anna Camden Faith Alston Steph Ouderkrik Sam Dewey m steph Ouderkrik Sam Dewey 159	F G G G G	Min 27:49 30:50 21:46 38:55 30:15 23:36 16:48 02:13 07:48	FG M-A 4-10 3-8 0-4 8-15 0-4 1-3 3-4 0-0 1-1 20-49	3P M-A 3-6 1-3 0-2 2-6 0-1 0-2 0-1 0-0 1-1 7-22	M-A 1-2 3-4 0-0 2-2 1-2 0-0 0-0 0-0 0-0 7-10	OR 0 0 1 1 1 1 1 0 0 0 5 9	DR 3 5 2 5 4 2 1 0 1 4 27	707 3 5 3 6 5 3 1 0 1 9 36	PF 4 4 4 0 2 1 2 2 0 0 0 15	3 5 0 1 4 1 1 0 0 0 15	12 10 0 20 1 2 6 0 3 0 54	1 4 3 0 5 1 1 0 0 0 15 To	7 2 2 3 4 1 0 1 2 24 echr	ST 0 1 2 0 0 0 1 0 0 0 4 1 ical	Blo BS 2 0 0 1 0 1 0 0 0 4 Four	1 1 0 1 2 0 0 0 0 0 5	+/4 -4 -3 -7 -10 -11 -4 -5 -7	2 nd 3 rd	FT% Dead I Shootin FG% 3PT% FT% FG% 3PT% FT% FG% 3PT% FT% FG% 3PT% FG% 3PT% FG% 5PT% FG% 5PT% FG% 5PT%	5-10 Ball Rebi ng By Pi 5-15 1-6 0-0 4-9 1-4 3-4 5-12 3-7 0-0 6-13 2-5 4-6 20-49 7-22 7-10	50.0% ounds: 2, 0 eriod 33.3% 16.7% 0% 44.4% 25.0% 75% 42.9% 40.0% 66.7% 40.8% 70.0% 70.0%
NO. 20 44 14 22 25 11 12 33 13 Tear Tota	Name Addie Budnik Maggie Doogan Ally Sweeney Rachel Ullstrom Katle Hill Anna Camden Faith Alston Steph Ouderkirk Sam Dewey als jest lead 19 (1 Scoring Run) 9 (1 Scoring Run) 9 (1 Scoring Run) 9 (1 Scoring Run) 9 (1 Scoring Run)	F G G G G	Min 27:49 30:50 21:46 38:55 30:15 23:36 16:48 02:13 07:48	FG M-A 4-10 3-8 0-4 8-15 0-4 1-3 3-4 0-0 1-1 20-49	3P M-A 3-6 1-3 0-2 2-6 0-1 0-2 0-1 0-0 1-1 7-22	M-A 1-2 3-4 0-0 2-2 1-2 0-0 0-0 0-0 0-0 7-10	OR 0 0 1 1 1 1 0 0 0 5 9	DR 3 5 2 5 4 2 1 0 1 4 27	70T 3 5 3 6 5 3 1 0 1 9 9 36 RIC	PF 4 4 4 0 2 1 2 2 0 0 15	3 5 0 1 4 1 1 0 0 0 15	12 10 0 20 1 2 6 0 3 0 54	1 4 3 0 5 1 1 0 0 0 15 To	7 2 2 3 4 1 0 1 2 24 echr	ST 0 1 2 0 0 0 1 0 0 0 4 1 ical	Blo BS 2 0 0 1 0 1 0 0 0 4 Fou	1 1 0 1 2 0 0 0 0 0 5	+/4 -4 -3 -7 -10 -11 -4 -5 -7	2 nd 3 rd	FT% Dead I Shootin FG% 3PT% FT% FG% 3PT% FT% FG% 3PT% FT% FG% 3PT% FG% 3PT% FG% 5PT% FG% 5PT% FG% 5PT%	5-10 Ball Rebi ng By Pi 5-15 1-6 0-0 4-9 1-4 3-4 5-12 3-7 0-0 6-13 2-5 4-6 20-49 7-22 7-10	50.0% ounds: 2, 0 eriod 33.3% 16.7% 0% 44.4% 25.0% 75% 42.9% 40.0% 66.7% 40.8% 70.0% 70.0%
NO. 20 44 14 22 25 11 12 33 13 Tear Tota	Name Addie Budnik Maggie Doogan Ally Sweeney Rachel Ullstrom Katie Hill Anna Camden Faith Alston Steph Ouderkrik Sam Dewey m steph Ouderkrik Sam Dewey 159	F G G G G G	Min 27:49 30:50 21:46 38:55 30:15 23:36 16:48 02:13 07:48	FG M-A 4-10 3-8 0-4 8-15 0-4 1-3 3-4 0-0 1-1 20-49	3P M-A 3-6 1-3 0-2 2-6 0-1 0-2 0-1 0-0 1-1 7-22	M-A 1-2 3-4 0-0 0-0 0-0 0-0 7-10 Chan	OR 0 0 1 1 1 1 0 0 0 5 9	DR 3 5 2 5 4 2 1 0 1 4 27 TEX 26 36	3 5 3 6 5 3 1 0 1 9 36 RICC 9 24	PF 4 4 4 0 2 1 2 2 0 0 0 15	3 5 0 1 4 1 1 0 0 0 Peri	12 10 0 20 1 2 6 0 3 0 54	1 4 3 0 5 1 1 0 0 0 15 To	2 7 2 2 3 4 1 0 1 2 24 echr	ST 0 1 2 0 0 0 1 0 0 0 4 4 mical	Blo BS 2 0 0 1 0 0 0 0 4 Four Four Four Forms	1 1 0 1 2 0 0 0 0 0 5	+/4 -4 -3 -7 -10 -11 -4 -5 -7	2 nd 3 rd	FT% Dead I Shootin FG% 3PT% FT% FG% 3PT% FT% FG% 3PT% FT% FG% 3PT% FG% 3PT% FG% 5PT% FG% 5PT% FG% 5PT%	5-10 Ball Rebi ng By Pi 5-15 1-6 0-0 4-9 1-4 3-4 5-12 3-7 0-0 6-13 2-5 4-6 20-49 7-22 7-10	50.0% ounds: 2, 0 eriod 33.3% 16.7% 0% 44.4% 25.0% 75% 42.9% 40.0% 66.7% 40.8% 70.0% 70.0%

TEXAS BASKETBALL GAME NOTES | BOX SCORES

Game 13 vs. South Dakota State W, 103-57

Game 14 vs. UTRGV W, 94-35



Game 15 at Oklahoma W, 80-73

ic	AA.							T 01/02	exa:	ketball s at C yd Nob s Wome	Okla le Ca	aho enter,	ma Norm					Offic	cials: F	hualani Spur	lock, E	Atter	uration dance:
exas	s - 80			Re	cord: 14	1-1 (1-	0)																
					FG	3P	FT	Re	bour	nds	Fo	uls	TP	AS	то	ST	Blo	cks	+/-			ıg By Pe	eriod
	. Name			Min	M-A	M-A	M-A	OR	DR	TOT	PF	FD		2	2		BS	BA	T /-	1 st FG	%	7-15	46.7
23	Aaliyah Moore	е	F	17:05	1-2	0-0	4-4	0	1	1	3	3	6	0	1	2	0	0	0	3P1		0-1	0.0
35	Madison Book	ker	F	18:20	4-8	0-0	0-0	1	3	4	4	2	8	2	1	1	0	0	-1	FT9	-	3-3	10
44	Taylor Jones		F	19:03	7-9	0-0	0-0	0	1	1	3	0	14	0	2	1	2	0	14	2 nd FG	%	7-18	38.9
3	Rori Harmon		G	33:38	5-13	0-0	6-8	0	3	3	1	9	16	8	4	3	0	0	18	3P		3-4	75.0
10	Shay Holle		G	22:24	1-3	0-0	1-1	1	2	3	5	3	3	0	1	1	0	0	6	FT	%	6-6	100
7	Jordan Lee			33:06	6-11	4-5	1-1	0	1	1	4	3	17	1	2	2	0	0	1	3rd FG	%	8-14	57.1
00	Kyla Oldacre			20:57	3-3	0-0	6-8	5	2	7	4	5	12	2	3	3	1	0	-7	3P	Г%	1-1	100.0
13	Jordana Codio			02:14	1-1	0-0	0-0	0	0	0	0	0	2	0	0	0	0	0	-3	FT	%	3-5	61
1	Bryanna Pres			09:46	1-2	0-0	0-0	1	0	1	1	0	2	0	1	1	0	0	-6	4th FG	%	7-14	50.0
11	Justice Carlto			21:33	0-9	0-1	0-0	0	3	3	3	0	0	1	2	1	0	1	9	3P	F%	0-0	0.0
32	Ndjakalenga N	Mwenentand	a	01:54	0-0	0-0	0-0	0	0	0	1	0	0	0	1	0	1	0	4	FT	%	6-8	75
Tear	m							3	1	4			0		0					GM FG	%	29-61	47.5
Fota	ıls				29-61	4-6	18-22	11	17	28	29	25	80	14	18	15	4	1	7	201	T%	4-6	66.
	noma - 73			Re	cord: 12	2-2 (0-	1)					Т	ech	nical	Fou	ıls:C	ldac	re 3 ^{rc}	_	FT		18-22 Ball Rebo	
Oklah					FG	3P	FT	1	bou			uls	TP		Fou		Blo	cks	0:42	FT*	ead E	Ball Rebo	unds:
klah	Name			Min	FG M-A	3P M-A	FT M-A	OR	DR	тот	PF	uls FD	TP	AS	то	ST	Blo	cks BA	0:42 +/-	She 1 st FG	ead E	Ball Rebo	eriod 50.0
NO.	Name Sahara Willian			Min 20:17	FG M-A 2-5	3P M-A 1-2	FT M-A 0-0	OR 3	DR 1	тот	PF 3	uls FD	TP	AS 1	TO	ST 2	Blo BS	cks BA	0:42 +/-	She 1st FG 3P	ead B ootin % F%	3all Rebo 1g By Pe 10-20 1-7	eriod 50.0
NO. 6 52	Name Sahara Willian Raegan Beers	S	C	Min 20:17 16:40	FG M-A 2-5 4-8	3P M-A 1-2 0-1	FT M-A 0-0 3-4	OR 3	DR 1 3	тот 4 6	PF 3 4	uls FD 2 5	TP 5	AS 1 0	TO 3 2	ST 2 0	Blo BS 0	cks BA 0 2	+/- -9 -5	Sho 1st FG 3P	ead B ootin % F%	10-20 1-7 5-8	50.0 14.1 62.1
NO. 6 52	Name Sahara Willian Raegan Beers Nevaeh Tot	S	C	Min 20:17 16:40 27:53	FG M-A 2-5 4-8 3-3	3P M-A 1-2 0-1 0-0	FT M-A 0-0 3-4 0-0	3 3 0	DR 1 3 2	TOT 4 6 2	PF 3 4 2	uls FD 2 5	TP 5 11 6	1 0 1	TO 3 2 6	ST 2 0 1	BIO BS 0 0	0 2 0	+/- -9 -5	Sho 1st FG 3P' FT'	ead B potin % F% %	10-20 1-7 5-8 5-16	50.0 50.0 14.3 62.5
NO. 6 52 1	Name Sahara Willian Raegan Beers Nevaeh Tot Payton Verhul	s	C G	Min 20:17 16:40 27:53 35:02	FG M-A 2-5 4-8 3-3 7-23	3P M-A 1-2 0-1 0-0 1-11	FT M-A 0-0 3-4 0-0 8-9	OR 3 0 3	DR 1 3 2 5	4 6 2 8	PF 3 4 2 4	uls FD 2 5 1 8	TP 5 11 6 23	1 0 1 4	3 2 6 2	ST 2 0 1 0	Blo BS 0 0 0	0 2 0 1	+/- -9 -5 -14	Shirt FG 3P' 2nd FG 3P'	ead B potin % F% %	10-20 1-7 5-8 5-16 1-3	50.0 14.3 62.5 31.3 33.3
NO. 6 52 1 12 24	Name Sahara Willian Raegan Beers Nevaeh Tot Payton Verhul Skylar Vann	s	C G G	Min 20:17 16:40 27:53 35:02 26:14	FG M-A 2-5 4-8 3-3 7-23 3-6	3P M-A 1-2 0-1 0-0 1-11 0-1	FT M-A 0-0 3-4 0-0 8-9 2-4	OR 3 0 3 2	DR 1 3 2 5 2	TOT 4 6 2 8 4	PF 3 4 2 4 2	uls 2 5 1 8 5	5 11 6 23 8	1 0 1 4 1	TO 3 2 6 2 4	2 0 1 0	BIO BS 0 0 0 1	0 2 0 1	+/- -9 -5 -14 -9	Shi 1st FG 3P' FT' 2nd FG 3P' FT'	ead B potin % F% % F%	ng By Pe 10-20 1-7 5-8 5-16 1-3 2-3	50.0 14.3 62.5 31.3 33.3 66.3
NO. 6 52 1 12 24 3	Name Sahara Willian Raegan Beers Nevaeh Tot Payton Verhul Skylar Vann Zya Vann	s	G G G	Min 20:17 16:40 27:53 35:02 26:14 11:40	FG M-A 2-5 4-8 3-3 7-23 3-6 0-5	3P M-A 1-2 0-1 0-0 1-11 0-1 0-0	FT M-A 0-0 3-4 0-0 8-9 2-4 0-0	OR 3 3 0 3 2	DR 1 3 2 5 2	TOT 4 6 2 8 4 1	PF 3 4 2 4 2 3	uls FD 2 5 1 8 5	TP 5 11 6 23 8 0	1 0 1 4 1 3	3 2 6 2 4 2	2 0 1 0 1 3	Blo BS 0 0 0 1 0	0 2 0 1 0	+/- -9 -5 -14 -9 -5 7	Shirt FG 3P' 2nd FG 3P'	ead B potin % F% % F%	10-20 1-7 5-8 5-16 1-3	50.0 14.3 62.5 31.3 33.3 66.3
NO. 6 52 1 12 24 3 15	Name Sahara Willian Raegan Beers Nevaeh Tot Payton Verhul Skylar Vann Zya Vann Lexy Keys	s	C G G	Min 20:17 16:40 27:53 35:02 26:14 11:40 22:17	FG M-A 2-5 4-8 3-3 7-23 3-6 0-5 0-2	3P M-A 1-2 0-1 0-0 1-11 0-1 0-0 0-1	FT M-A 0-0 3-4 0-0 8-9 2-4 0-0 0-0	OR 3 3 0 3 2 0	DR 1 3 2 5 2 1 1	TOT 4 6 2 8 4 1 1	9F 3 4 2 4 2 3 3	uls FD 2 5 1 8 5 1 0	5 11 6 23 8 0	1 0 1 4 1 3 2	3 2 6 2 4 2	2 0 1 0 1 3	Blo BS 0 0 0 1 0 0	0 2 0 1 0 1 0	+/- -9 -5 -14 -9 -5 7	Shid 1st FG 3P' FT' 2nd FG 3P' FT' 3rd FG 3P'	ead B ootin % F% % % F% %	10-20 1-7 5-8 5-16 1-3 2-3 5-8 0-0	eriod 50.0 14.3 62.5 31.3 66.7 62.5
NO. 6 52 1 12 24 3 15 34	Sahara William Raegan Beers Nevaeh Tot Payton Verhul Skylar Vann Zya Vann Lexy Keys Liz Scott	s	C G G	Min 20:17 16:40 27:53 35:02 26:14 11:40 22:17 20:05	FG M-A 2-5 4-8 3-3 7-23 3-6 0-5 0-2 5-6	3P M-A 1-2 0-1 0-0 1-11 0-1 0-0 0-1	FT M-A 0-0 3-4 0-0 8-9 2-4 0-0 0-0 4-7	OR 3 3 0 3 2 0 0 1	DR 1 3 2 5 2 1 1 2	TOT 4 6 2 8 4 1 1 3	PF 3 4 2 4 2 3 3 0	uls FD 2 5 1 8 5 1 0 4	TP 5 11 6 23 8 0 0 14	1 0 1 4 1 3 2 0	3 2 6 2 4 2 1 3	ST 2 0 1 0 1 3 1 1	Blo BS 0 0 0 1 0 0 0	0 2 0 1 0 1 0 0	+/- -9 -5 -14 -9 -5 7 2	Shint FG 3P' FT' 2nd FG 3P' FT' 3rd FG	ead B ootin % F% % % F% %	10-20 1-7 5-8 5-16 1-3 2-3 5-8	eriod 50.0 14.3 62.5 31.3 66.7 62.5
NO. 6 52 1 12 24 3 15 34 0	Name Sahara William Raegan Beers Nevaeh Tot Payton Verhull Skylar Vann Zya Vann Lexy Keys Liz Scott Beatrice Cullin	s	CGGG	Min 20:17 16:40 27:53 35:02 26:14 11:40 22:17 20:05 15:21	FG M-A 2-5 4-8 3-3 7-23 3-6 0-5 0-2 5-6 2-2	3P M-A 1-2 0-1 0-0 1-11 0-1 0-0 0-1 0-0 0-0	FT M-A 0-0 3-4 0-0 8-9 2-4 0-0 0-0 4-7 0-0	OR 3 3 0 3 2 0 0 1 3	DR 1 3 2 5 2 1 1 2	TOT 4 6 2 8 4 1 1 3 6	PF 3 4 2 4 2 3 3 0 2	uls FD 2 5 1 8 5 1 0 4 1	TP 5 11 6 23 8 0 0 14 4	1 0 1 4 1 3 2 0 1	3 2 6 2 4 2 1 3	ST 2 0 1 0 1 3 1 1 1 1	Blo BS 0 0 0 1 0 0 0 0 0 0 0 0 0	0 2 0 1 0 0 0 0 0	+/9 -5 -14 -9 -5 7 2 -1	Shint FG 3P FT' 2nd FG 3P FT' 3rd FG 3P FT' 4th FG	ead E ootin % F% % F% % F% % % F% % %	10-20 1-7 5-8 5-16 1-3 2-3 5-8 0-0 11-14 6-16	50.0 14.3 62.5 31.3 33.3 66.7 62.5 0.0 78.6
NO. 6 52 1 12 24 3 15 34 0 5	Name Sahara William Raegan Beers Nevaeh Tot Payton Verhul Skylar Vann Lexy Keys Liz Scott Beatrice Cullit Kiersten John	s	C G G G	Min 20:17 16:40 27:53 35:02 26:14 11:40 22:17 20:05 15:21 01:40	FG M-A 2-5 4-8 3-3 7-23 3-6 0-5 0-2 5-6 2-2 0-0	3P M-A 1-2 0-1 0-0 1-11 0-0 0-1 0-0 0-0 0-0	FT M-A 0-0 3-4 0-0 8-9 2-4 0-0 0-0 4-7 0-0	OR 3 0 3 2 0 0 1 3 0	DR 1 3 2 5 2 1 1 2 3 0	TOT 4 6 2 8 4 1 1 3 6 0	PF 3 4 2 4 2 3 3 0 2 1	uls FD 2 5 1 8 5 1 0 4 1 0	TP 5 11 6 23 8 0 0 14 4 0	1 0 1 4 1 3 2 0 1 0	3 2 6 2 4 2 1 3 3 1	ST 2 0 1 0 1 3 1 1 1 0 0	Blo BS 0 0 0 0 1 0 0 0 0 0 0 0 0 0 0 0 0 0 0	Cks BA 0 2 0 1 0 1 0 0 0	+/- -9 -5 -14 -9 -5 7 2 -1 1	Shint FG 3P FT' 2nd FG 3P FT' 3rd FG 3P FT' 4th FG 3P	ead E pootin Fr% Fr% Fr% Fr% Fr% Fr% Fr% Fr	10-20 1-7 5-8 5-16 1-3 2-3 5-8 0-0 11-14 6-16 0-6	sunds:: 50.0 14.3 62.5 31.3 33.3 66.7 62.5 0.0 78.6 37.5
NO. 6 52 1 12 24 3 15 34 0 5 2	Name Sahara William Raegan Beers Nevaeh Tot Payton Verhul Skylar Vann Lexy Keys Liz Scott Beatrice Cullin Kiersten John Reyna Scott	s	C G G G	Min 20:17 16:40 27:53 35:02 26:14 11:40 22:17 20:05 15:21	FG M-A 2-5 4-8 3-3 7-23 3-6 0-5 0-2 5-6 2-2	3P M-A 1-2 0-1 0-0 1-11 0-1 0-0 0-1 0-0 0-0	FT M-A 0-0 3-4 0-0 8-9 2-4 0-0 0-0 4-7 0-0	OR 3 3 0 3 2 0 0 1 3 0 2	DR 1 3 2 5 2 1 1 2 3 0	TOT 4 6 2 8 4 1 1 3 6 0 2	PF 3 4 2 4 2 3 3 0 2	uls FD 2 5 1 8 5 1 0 4 1	5 11 6 23 8 0 0 14 4 0 2	1 0 1 4 1 3 2 0 1	TO 3 2 6 2 4 2 1 3 3 1 0	ST 2 0 1 0 1 3 1 1 1 1	Blo BS 0 0 0 1 0 0 0 0 0 0 0 0 0	0 2 0 1 0 0 0 0 0	+/9 -5 -14 -9 -5 7 2 -1	Shint FG 3P' FT' 2nd FG 3P' FT' 3rd FG 3P' FT' 4th FG 3P' FT'	ead E 6 7 7 7 7 7 7 7 7 7 7 7 7	10-20 1-7 5-8 5-16 1-3 2-3 5-8 0-0 11-14 6-16 0-6 1-1	50.0 14.3 62.5 31.3 33.3 66.7 62.5 0.0 78.6 37.5 0.0
NO. 6 52 1 12 24 3 15 34 0 5 2	Name Sahara William Raegan Beers Nevaeh Tot Payton Verhul Skylar Vann Lexy Keys Liz Scott Beatrice Cullit Kiersten John Reyna Scott	s	C G G G	Min 20:17 16:40 27:53 35:02 26:14 11:40 22:17 20:05 15:21 01:40	FG M-A 2-5 4-8 3-3 7-23 3-6 0-5 0-2 5-6 2-2 0-0 0-0	3P M-A 1-2 0-1 0-0 1-11 0-1 0-1 0-0 0-0 0-0 0-0	FT M-A 0-0 3-4 0-0 8-9 2-4 0-0 0-0 4-7 0-0 0-0 2-2	OR 3 3 0 3 2 0 0 1 1 3 0 2 4	DR 1 3 2 5 2 1 1 1 2 3 0 0	TOT 4 6 2 8 4 1 1 3 6 0 2 7	PF 3 4 2 4 2 3 3 0 2 1 1	uls 5 1 8 5 1 0 4 1 0 1	TP 5 11 6 23 8 0 14 4 0 2 0	1 0 1 4 1 3 2 0 1 0 1	TO 3 2 6 2 4 2 1 3 3 1 0 0	ST 2 0 1 0 1 3 1 1 1 0 0 0	Blo BS 0 0 0 0 0 0 0 0 0 0 0 0 0 0 0 0 0 0	0 2 0 1 0 0 0 0 0 0 0	+/9 -5 -14 -9 -5 7 2 -1 1 -4 2	Shint FG 3P' FT' 2nd FG 3P' FT' 3rd FG 3P' FT' 4th FG 3P' FT' GM FG	ead E ootin % % % % % % % fr% % % fr% % % % % % % % % % % % %	3all Rebo 10-20 1-7 5-8 5-16 1-3 2-3 5-8 0-0 11-14 6-16 0-6 1-1 26-60	50.0 14.3 31.6 62.2 31.6 66.2 0.0 78.1 37.5 100 43.3
NO. 6 52 1 12 24 3 15 34 0 5 2	Name Sahara William Raegan Beers Nevaeh Tot Payton Verhul Skylar Vann Lexy Keys Liz Scott Beatrice Cullit Kiersten John Reyna Scott	s	C G G G	Min 20:17 16:40 27:53 35:02 26:14 11:40 22:17 20:05 15:21 01:40	FG M-A 2-5 4-8 3-3 7-23 3-6 0-5 0-2 5-6 2-2 0-0	3P M-A 1-2 0-1 0-0 1-11 0-0 0-1 0-0 0-0 0-0	FT M-A 0-0 3-4 0-0 8-9 2-4 0-0 0-0 4-7 0-0 0-0 2-2	OR 3 3 0 3 2 0 0 1 3 0 2	DR 1 3 2 5 2 1 1 2 3 0	TOT 4 6 2 8 4 1 1 3 6 0 2	PF 3 4 2 4 2 3 3 0 2 1	uls FD 2 5 1 8 5 1 0 4 1 0	5 11 6 23 8 0 0 14 4 0 2	AS 1 0 1 4 1 3 2 0 1 0 1 1 1 1 1 1 1 1	3 2 6 2 4 2 1 3 3 1 0 0 0 27	ST 2 0 1 0 1 3 1 1 1 0 0 0 10	Blo BS 0 0 0 0 0 0 0 0 0 0 0 0 0 0 0 0 0 0	0 2 0 1 0 0 0 0 0 0 0 0	+/9 -5 -14 -9 -5 7 2 -1 1 -4 2	Shit FG 3P' 2nd FG 3P' 3rd FG 3P' 4th FG 3P' FT' GM FG	ead E ootin % F%	3all Rebo 10-20 1-7 5-8 5-16 1-3 2-3 5-8 0-0 11-14 6-16 0-6 1-1 26-60 2-16	97.5 97.5
NO. 6 52 1 12 24 3 15 34 0 5 2	Name Sahara William Raegan Beers Nevaeh Tot Payton Verhul Skylar Vann Lexy Keys Liz Scott Beatrice Cullit Kiersten John Reyna Scott	s	C G G G	Min 20:17 16:40 27:53 35:02 26:14 11:40 22:17 20:05 15:21 01:40	FG M-A 2-5 4-8 3-3 7-23 3-6 0-5 0-2 5-6 2-2 0-0 0-0	3P M-A 1-2 0-1 0-0 1-11 0-1 0-1 0-0 0-0 0-0 0-0	FT M-A 0-0 3-4 0-0 8-9 2-4 0-0 0-0 4-7 0-0 0-0 2-2	OR 3 3 0 3 2 0 0 1 1 3 0 2 4	DR 1 3 2 5 2 1 1 1 2 3 0 0	TOT 4 6 2 8 4 1 1 3 6 0 2 7	PF 3 4 2 4 2 3 3 0 2 1 1	uls 5 1 8 5 1 0 4 1 0 1	TP 5 11 6 23 8 0 14 4 0 2 0	AS 1 0 1 4 1 3 2 0 1 0 1 1 1 1 1 1 1 1	3 2 6 2 4 2 1 3 3 1 0 0 0 27	ST 2 0 1 0 1 3 1 1 1 0 0 0 10	Blo BS 0 0 0 0 0 0 0 0 0 0 0 0 0 0 0 0 0 0	0 2 0 1 0 0 0 0 0 0 0	+/9 -5 -14 -9 -5 7 2 -1 1 -4 2	Shints FG 3P' FT' 2nd FG 3P' 3rd FG 3P' FT' 4th FG 3P' FT' GM FG 3P' FT'	ead E ootin % F% %	3all Rebo 10-20 1-7 5-8 5-16 1-3 2-3 5-8 0-0 11-14 6-16 0-6 1-1 26-60 2-16 19-26	50.0 14.3 62.5 31.5 33.3 66.7 78.6 2.5 0.0 100 43.3 12.5 73.1
NO. 6 52 1 12 24 3 15 34 0 5 2	Name Sahara William Raegan Beers Nevaeh Tot Payton Verhul Skylar Vann Lexy Keys Liz Scott Beatrice Cullit Kiersten John Reyna Scott	s	C G G G	Min 20:17 16:40 27:53 35:02 26:14 11:40 22:17 20:05 15:21 01:40	FG M-A 2-5 4-8 3-3 7-23 3-6 0-5 0-2 5-6 2-2 0-0 0-0	3P M-A 1-2 0-1 0-0 1-11 0-1 0-0 0-1 0-0 0-0 0-0 0-	FT M-A 0-0 3-4 0-0 8-9 2-4 0-0 0-0 4-7 0-0 2-2	OR 3 3 0 3 2 0 0 1 1 3 0 2 4	DR 1 3 2 5 2 1 1 1 2 3 0 0 0 3 2 3	TOT 4 6 2 8 4 1 1 3 6 0 2 7 44	PF 3 4 2 4 2 3 3 0 2 1 1	uls FD 2 5 1 8 5 1 0 4 1 0 1	TP 5 11 6 23 8 0 14 4 0 2 0 73	AS 1 0 1 4 1 3 2 0 1 0 1 1 4 To	3 2 6 2 4 2 1 3 3 1 0 0 27	ST 2 0 1 0 1 3 1 1 1 0 0 0 1 1 0 1 0 1 1 0	Blo BS 0 0 0 0 0 0 0 0 0 0 0 0 0 0 T 1 Four	0 2 0 1 0 0 0 0 0 0 0 0 0 0 0 0 0 0 0 0	+/9 -5 -14 -9 -5 7 2 -1 1 -4 2	Shints FG 3P' FT' 2nd FG 3P' 3rd FG 3P' FT' 4th FG 3P' FT' GM FG 3P' FT'	ead E ootin % F% %	3all Rebo 10-20 1-7 5-8 5-16 1-3 2-3 5-8 0-0 11-14 6-16 0-6 1-1 26-60 2-16	50.0 14.3 62.5 31.5 33.3 66.7 78.6 2.5 0.0 100 43.3 12.5 73.1
NO. 6 52 1 12 24 3 15 34 0 5 2 Tear	Name Sahara William Raegan Beers Nevaeh Tot Payton Verhul Skylar Vann Lexy Keys Liz Scott Beatrice Cullit Kiersten John Reyna Scott	lst on soon	CGGGG	Min 20:17 16:40 27:53 35:02 26:14 11:40 22:17 20:05 15:21 01:40 02:51	FG M-A 2-5 4-8 3-3 7-23 3-6 0-5 0-2 5-6 2-2 0-0 0-0	3P M-A 1-2 0-1 0-0 1-111 0-0 0-1 0-0 0-0 0-0 0-0 0	FT M-A 0-0 3-4 0-0 8-9 2-4 0-0 0-0 4-7 0-0 2-2 19-26	OR 3 3 0 3 2 0 0 1 1 3 0 2 4	DR 1 3 2 5 2 1 1 1 2 3 0 0 0 3 23	TOT 4 6 2 8 4 1 1 3 6 0 2 7 44	PF 3 4 2 4 2 3 3 0 2 1 1	uls FD 2 5 1 8 5 1 0 4 1 0 1	TP 5 11 6 23 8 0 0 14 4 0 2 0 73	1 0 1 4 1 3 2 0 1 0 1 1 To	3 2 6 2 4 2 1 3 3 1 0 0 27 echn	ST 2 0 1 0 1 3 1 1 1 0 0 0 1 1	810 0 0 0 1 0 0 0 0 0 0 1 Four	0 2 0 1 0 0 0 0 0 0 0 0 0 0 0 0 0 0 0 0	+/9 -5 -14 -9 -5 7 2 -1 1 -4 2	Shints FG 3P' FT' 2nd FG 3P' 3rd FG 3P' FT' 4th FG 3P' FT' GM FG 3P' FT'	ead E ootin % F% %	3all Rebo 10-20 1-7 5-8 5-16 1-3 2-3 5-8 0-0 11-14 6-16 0-6 1-1 26-60 2-16 19-26	50.0 14.3 62.5 31.5 33.3 66.7 78.6 2.5 0.0 100 43.3 12.5 73.1
NO. 6 52 1 12 24 3 15 34 0 5 2 Tear	Name Sahara William Raegan Beers Nevaeh Tot Payton Verhüld Skylar Vann Lexy Keys Liz Scott Beatrice Cullin Kiersten John Reyna Scott m Is	ist ton son UT 7 (3 rd 7:01)	C G G G	Min 20:17 16:40 27:53 35:02 26:14 11:40 22:17 20:05 15:21 01:40 02:51	FG M-A 2-5 4-8 3-3 7-23 3-6 0-5 0-2 5-6 2-2 0-0 0-0	3P M-A 1-2 0-1 0-0 1-11 0-1 0-0 0-1 0-0 0-0 0-0 0-	FT M-A 0-0 3-4 0-0 8-9 2-4 0-0 0-0 4-7 0-0 2-2 19-26	OR 3 3 0 3 2 0 0 1 1 3 0 2 4	DR 1 3 2 5 2 1 1 1 2 3 0 0 0 3 2 3	TOT 4 6 2 8 4 1 1 3 6 0 2 7 44	PF 3 4 2 4 2 3 3 0 2 1 1	uls FD 2 5 1 8 5 1 0 4 1 0 1	TP 5 11 6 23 8 0 0 14 4 0 2 0 73	1 0 1 4 1 3 2 0 1 0 1 To by Po	3 2 6 2 4 2 1 3 3 1 0 0 27 echnological and a serioo	ST 2 0 1 0 1 3 1 1 1 0 0 0 iical	Blo BS 0 0 0 0 0 0 0 0 0 0 0 0 0 0 0 0 0 0	0 2 0 1 0 0 0 0 0 0 0 0 0 0 0 0 0 0 0 0	+/9 -5 -14 -9 -5 7 2 -1 1 -4 2	Shints FG 3P' FT' 2nd FG 3P' 3rd FG 3P' FT' 4th FG 3P' FT' GM FG 3P' FT'	ead E ootin % F% %	3all Rebo 10-20 1-7 5-8 5-16 1-3 2-3 5-8 0-0 11-14 6-16 0-6 1-1 26-60 2-16 19-26	50.0 14.3 62.5 31.5 33.3 66.7 78.6 2.5 0.0 100 43.3 12.5 73.1
NO. 6 52 1 12 24 3 15 34 0 5 2 Tear Tota	Name Sahara William Raegan Beers Nevaeh Tot Payton Verhüld Skylar Vann Lexy Keys Liz Scott Beatrice Cullin Kiersten John Reyna Scott m Is	ut 7 (3 rd 7:01) 7(2 nd 4:15)	C G G G	Min 20:17 16:40 27:53 35:02 26:14 11:40 22:17 20:05 15:21 01:40 02:51	FG M-A 2-5 4-8 3-3 7-23 3-6 0-5 0-2 5-6 2-2 0-0 0-0 26-60	3P M-A 1-2 0-1 0-0 1-11 0-0 0-1 0-0 0-0 0-	FT M-A 0-0 3-4 0-0 8-9 2-4 0-0 0-0 4-7 0-0 2-2 19-26	OR 3 3 0 3 2 0 0 1 1 3 0 2 4 21	DR 1 3 2 5 2 1 1 1 2 3 0 0 0 3 23	TOT 4 6 6 2 8 4 1 1 3 6 0 2 7 44 OU 15	PF 3 4 2 4 2 3 3 0 2 1 1	uls FD 2 5 1 8 5 1 0 4 1 0 1	TP 5 11 6 23 8 0 0 14 4 0 2 0 73	1 0 1 4 1 3 2 0 1 0 1 1 To	3 2 6 2 4 2 1 3 3 1 0 0 27 echn	ST 2 0 1 0 1 3 1 1 1 0 0 0 1 1	810 0 0 0 1 0 0 0 0 0 0 1 Four	0 2 0 1 0 0 0 0 0 0 0 0 0 0 0 0 0 0 0 0	+/9 -5 -14 -9 -5 7 2 -1 1 -4 2	Shints FG 3P' FT' 2nd FG 3P' 3rd FG 3P' FT' 4th FG 3P' FT' GM FG 3P' FT'	ead E ootin % F% %	3all Rebo 10-20 1-7 5-8 5-16 1-3 2-3 5-8 0-0 11-14 6-16 0-6 1-1 26-60 2-16 19-26	50.0 14.3 62.5 31.5 33.3 66.7 78.6 2.5 0.0 100 43.3 12.5 73.1
NO. 6 52 1 12 24 3 15 34 0 5 2 Tear Tota	Name Sahara William Raegan Beers Nevaeh Tot Payton Verhulus Skylar Vann Zya Vann Laxy Keys Liz Scott Beatrice Cullit Kiersten John Reyna Scott m sits	ut 7 (3 rd 7:01) 7(2 nd 4:15)	12 6	Min 20:17 16:40 27:53 35:02 26:14 11:40 22:17 20:05 15:21 01:40 02:51	FG M-A 2-5 4-8 3-3 7-23 3-6 0-5 0-2 5-6 2-2 0-0 0-0 26-60	3P M-A 1-2 0-1 0-0 1-11 0-0 0-1 0-0 0-0 0-0 0-0 2-16	FT M-A 0-0 3-4 0-0 8-9 2-4 0-0 0-0 4-7 0-0 0-0 2-2 19-26 s from vers	OR 3 3 0 3 2 0 0 1 1 3 0 2 4 21	DR 1 3 2 5 2 1 1 1 2 3 0 0 3 23 UT 2 2 3 2 2 4 4 4 4 4 4 4 4 4 4 4 4 4 4 4	TOT 4 6 6 2 8 4 1 1 3 6 0 0 2 7 44 OU 15 344	PF 3 4 2 4 2 3 3 0 2 1 1	uls FD 2 5 1 8 5 1 0 4 1 0 1	TP 5 11 6 23 8 0 0 14 4 0 2 0 73	1 0 1 4 1 3 2 0 1 0 1 To by Po	3 2 6 2 4 2 1 3 3 1 0 0 27 echnological and a serioo	ST 2 0 1 0 1 3 1 1 1 0 0 0 iical	Blo BS 0 0 0 0 0 0 0 0 0 0 0 0 0 0 0 0 0 0	0 2 0 1 0 0 0 0 0 0 0 0 0 0 0 0 0 0 0 0	+/9 -5 -14 -9 -5 7 2 -1 1 -4 2	Shints FG 3P' FT' 2nd FG 3P' 3rd FG 3P' FT' 4th FG 3P' FT' GM FG 3P' FT'	ead E ootin % F% %	3all Rebo 10-20 1-7 5-8 5-16 1-3 2-3 5-8 0-0 11-14 6-16 0-6 1-1 26-60 2-16 19-26	50.0 14.3 62.5 31.5 33.3 66.7 78.6 2.5 0.0 10.0 43.3 12.5 73.1