_	AR		SCHEDULE	RESU			ARKANSAS RAZO	RBACK
e v. 6	Wed	K RANK OPP RAN AP/COACH 16/16 -/-		SEC +	RESULT • <u>(1</u> W	LTIMES(ED) 76 60	GAME 21: ARKANSAS RAZORBACKS AT KENT	UCKY WILDCATS
<u>vettevill</u> v. 9		id Walton Arena 16/16 8/8	- Nolan Richardson Court VS Bavlor	Links to: Video • ESPNU	Live Stats	• Final Stats 67 72	Feb. 1, 2025 • Saturday • 9 pm (ET)/8 pm (CT) • Lexington, Ky. • Rupp Arena at Cent	ral Bank Center/Cawood's Court (20,
illas, Tex v 13		can Airlines Cen 18/21 -/-		Links to: Video • SEC +	<u>Live Stats</u> W	• Final Stats 65 49	ARKANSAS	TV: ESPN Karl Ravech (PxP)
<u>vettevill</u> v. 18	e, Ark. Bu		- Nolan Richardson Court	Links to: Video • SEC +	Live Stats		OVERALL 12-8 John Calipari (Clarion '82) vs. Kentucky: 2-4	Jimmy Dykes (Analyst) Alyssa Lang (Reporter) <u>Watch ESPN</u>
yettevill	e, Ark. Bu	d Walton Arena	- Nolan Richardson Court	Links to: Video •		• Final Stats	to: nontaoky: 2 1	RADIO: Learfield Razorback Sports Net Chuck Barrett (PxP)
	e, Ark. Bu	d Walton Arena	ITTLE ROCK - Nolan Richardson Court	SEC Network			12/12 KENTUCKY	Matt Zimmerman (Analyst)
v. 25 vettevill		d Walton Arena	MD-EASTERN SHORE - Nolan Richardson Court	SEC + Links to: Video •	Live Stats	109 35 • Final Stats	WILDCATS	SATELLITE RADIO: Sirius: 385 XM: 385
v 28	Thur	19/21 RV/RV	CBS THANKSGIVING GA vs Illinois	CBS		77 90	OVERALL 15-5 Mark Pope (Kentucky '96) SEC 4-3 at UK: 15-5 (1st yr) Career: 202-113 (10th yr)	SXM App/Online Channel <u>975</u> MORE: Live Stats • 2024-25 Arkansas Media
		Mobile Center	ESPN SEC/ACC CHALLEN	Links to: Video •				
c. 3		RV/RV -/- a		ESPN2	W	76 73	Versus Kentucky Arkansas and Kentucky have met on 50 previous occasions, all but four 	VS KENTUCKY: ALL SI OVERALL (ARK-OPP)14-3614
iami, Fl C. 7	<u>a. Watsc</u> Sat	co Center RV/RV -/-	UTSA	Links to: <u>Video</u> • SEC +	Live Stats	• Final Stats 75 60	 since Arkansas joined the SEC (1991-92). Kentucky owns a 36-14 advantage in the series, including a 32-14 mark in 	Home: (ARK-OPP) 8-108 Away: (ARK-OPP) 5-165 Neutral: (ARK-OPP)1-101
yettevill	e, Ark. Bu	ıd Walton Arena	- Nolan Richardson Court JIMMY V CLASSIC	Links to: Video •	Live Stats	• Final Stats	SEC games.	MOST RECENT MEETINGS:
		RV/RV 14/14 Madison Square	vs Michigan	ESPN Links to: Video •	W Live State	89 87 • Final Stats	 Arkansas lost in Rupp Arena last season, 111-102, but has won two of the last three meetings in Lexington. However, Kentucky owns a 16-5 advantage 	01/21/2016 -/23 L 80-66 01/07/2017 -/6 L 97-71
c. 14	Sat	RV/RV -/- V	vs Central Arkansas	SEC +	W	82 57	 all-time in games played at Kentucky. Kentucky has won three straight in the series. 	03/12/2017 -/8 L 82-65 N (Nash 02/20/2018 L 87-72
c. 21	Sat		NORTH CAROLINA A&T	Links to: Video • SEC Networl	W	95 67	 Razorback head coach John Calipari is 2-4 all-time when facing Kentucky and is 0-2 when facing the Wildcats in Rupp Arena. However, Calipari did 	02/26/2019 -/4 L 70-66 01/18/2020 -/10 L 73-66
^{vettevill} c. 30		id Walton Arena 23 / RV -/-	- Nolan Richardson Court DAKLAND	Links to: <u>Video</u> • ESPN2	<u>Live Stats</u>	• Final Stats 92 62	post a 248-26 record as Kentucky's head coach in Rupp Arena.	02/09/2021 W 81-80 02/26/2022 18/6 W 75-73
<i>rettevill</i> n. 4			- Nolan Richardson Court at Tennessee *	Links to: Video • ESPN		• Final Stats 52 76	Strong 2nd Halves Allow Rallies as Opponents Go O-for 3PT	02/07/2023 W 88-73 03/04/2023 -/23 L 88-79
	Tenn. Tho		Irena at Food City Center - The Summi	Links to: Video • ESPN2			• In each of the last two games, Arkansas has faced a significant deficit in	01/27/2024 -/6 L 63-57 03/02/2024 -/16 L 111-102
rettevill	e, Ark. Bu	d Walton Arena	- Nolan Richardson Court	Links to: Video •		• Final Stats	the first half but made rallies thanks to defending the 3-point shot. ^ First, Arkansas was down 15 to Georgia with 1:10 to play in the first half	'24-25 NCAA STAT
	e, Ark. Bu		- Nolan Richardson Court	ESPN Links to: Video •	Live Stats		and was down 12 at halftime. The Hogs outscored the 'Dogs 42-27 in the second half to win by three (68-65).	(BOLD = Leads Conf)
n. 14 ton Roug		- - 6 Maravich Assemb	at LSU * Iy Center - Dale Brown/Sue Gunter Court	SEC Network		74 78 • Final Stats	^ Second, Arkansas was down 13 to Oklahoma with 4:05 left in the first half and trailed by 4 at halftime. Arkansas outscored the Sooners 31-30 in the	76.2 135th Scoring Off. 87.6 3
n. 18 Iumbia	Sat , <u>Mo. Miz</u>		at Missouri * Norm Stewart Court	SEC Network		65 83 • Final Stats	second half but fell 65-62.	68.1 83rd Scoring Def. 75.9 28 +8.1 84th Scoring Margin +11.8 30
n. 22 vettevill		-/- RV/RV	GEORGIA * - Nolan Richardson Court	SEC Network		68 65 • Final Stats	• WHAT WAS THE DIFFERENCE? UGA was 1ST HALF: 7-of-16 3PT 2ND HALF: 0-of-5 3PT	.464 96th FG% .485 28
n. 25	Sat	-//RV (DKLAHOMA * - Nolan Richardson Court	ESPN2 Links to: Video •	L	62 65	• In fact, in the last three games, Arkansas opponents are:	.412 75th F6% Def415 84
) . 1	Sat	-/- 12/12 6	at Kentucky *	ESPN	8:	00 pm	^ 21-of-42 (50%) from 3PT in the 1st Half	.325 248th 3PT% .374 38 7.3 232nd 3PT Made/Gm 10.2 19
). 5	Wed		at Texas *	Links to: Video • ESPN2	8:	00 pm	^ 2-of-16 (12.5%) from 3PT in the 2nd Half	.315 98th 3PT% Def288 14
stin, T 1 . 8	exas Moo Sat	ody Center	ALABAMA *	Links to: Video • ESPN		• Final Stats 00 pm	• Arkansas has blocked at least five shots 12 times this season, including	18.5 229th FTA/Gm 21.8 63
ettevill . 12	e, Ark. Bu Wed		- Nolan Richardson Court SU *	Links to: Video • ESPN2/U		• Final Stats 00 pm	7 of the last 10 games and ranks 7th nationally in blocked shots,	.726 153rd FT% .7348 12
		ıd Walton Arena	- Nolan Richardson Court at Texas A&M *	Links to: Video • ESPN/2	Live Stats		averaging 5.8 per game. ^ Arkansas only had one blocked shot in the Georgia win. Adou Thiero	13.4 207th FT Made/Gm 16.0 58 35.9 165th Reb./Gm 40.7 16
van-Co	llege Stati	ion, Texas R	eed Arena - Gary Blair Court	Links to: Video •	Live Stats	• Final Stats	swatted a layup attempt with 1:34 left and it played a huge role in the outcome of the game.	+1.8 169th Reb. Margin +4.5 61
	Wed	ille Arena	at Auburn *	ESPN/2 Links to: Video •	Live Stats		^ Arkansas had 11 rejections vs Troy, 10 each versus Oakland and Tennessee,	1.27 118th A/TO Ratio 1.72 51
ettevill		d Walton Arena	MISSOURI * - Nolan Richardson Court	ESPN/2 Links to: Video •		00 pm • Final Stats		14.6 127th Assists/Gm 18.1 10 +1.6 97th TO Margin -0.2 22
. 26 ettevill			IEXAS * - Nolan Richardson Court	ESPN2/U Links to: Video •		00 pm • Final Stats	of 6.9 per contest, including highs of: 9 vs UCA • 9 vs NC A&T • 9 vs Oakland • 10 at Tennessee • 8 vs	13.1 122nd TO Forced 10.3 3
r. 1	Sat		at South Carolina *	SEC Network		DON • Final Stats	Florida • 8 at Missouri	11.5 132nd TO/Gm 10.5 50
r. 4	Tues	i	at Vanderbilt *	SEC Network	(9:	00 pm	shots while Adou Thiero had two.	7.6 114th Steals/Gm 6.8 19
r. 8	Sat		MISSISSIPPI STATE *	ESPN/SEC Net	work 11	:00 am	lvisic added three rejections vs Oklahoma.	16.0 99th Fouls/Gm 17.4 21 5.8 7th Blocks/Gm 4.7 42
			- Nolan Richardson Court SEC TOURNAMENT	Links to: Video •		• rinai Stats	• Zvonimir Ivisic has blocked at least one shot in 14 of his 19 games ^ He ranks 3rd in the SEC/41st NCAA in blocked shots (1.79 avg).	18.2 269th Bench Pts/Gm 24.5 92
	16 WED Tenn. Brid	J-SUN Sigestone Arena	SEC TOURNAMENT	SEC Network		• Final Stats	^ He blocked five shots vs Troy and had three each vs Lipscomb, Pacific,	.525 130th Effective FG% .565 20
	& 22	NCAA	TOURNAMENT 1st & 2nd Lexington • Providence •	Rounds			 • Trevon Brazile has 19 blocked shots over the last 10 games (1.9 avg) 	13.9 44th Fastbreak Pts 15.7 13
	& 22 & 23		Cleveland • Denver • Milv	iaukee • Rale	igh		including a career-high 6 vs Oakland and 5 vs UCA ^ Brazile ranks 10th in the SEC in blocked shots (1.39 avg)	VS C
r 27	& 29		NCAA REGIONALS EAST: Newark • WEST: Sar	Francisco			 Jonas Aidoo has 21 blocked shots over the last 12 games (since entering the starting lineup) including at least two in 7 of the 12. 	
28	& 30		SOUTH: Atlanta • MIDWES	i: Indianapoli s	s		^ Despite playing limited minutes in the first five games and missing three	2-6 6 R
. 5			IAL FOUR (San Antonio, Texa: SEMIFINALS	s Alamodome)			games (GMS 6-8) due to injury, Aidoo ranks 15th in the SEC in blocked shots with an average of 1.24 per game	
: 5 : 7			NCAA CHAMPIONSHIP				 In seven SEC games, Arkansas has 41 blocked shots (5.86 avg). 	STAR OF THE GAME

THE DATODDACKS

E	THE RAZO	RBACKS						Wing	Standing	MAX
No.	Name		Pos.	Yr.	Ht.	Wt.	Hometown High School / Previous School	Span	Reach	Vertical
0	Jaden Karuletwa	Car-Rue-leh-Twah	G	Fr.	6-5	180	Sun Valley, Calif. / Village Christian HS	6-3	8-0	34"
1	Johnell "Nelly" Davis	john-ELL	G	Grad. Sr.	6-4	205	Gary, Ind. / 21st Century Charter HS / Florida Atlantic	6-8	8-4	32.5"
2	Boogie Fland		G	Fr.	6-2	180.	Bronx, N.Y. / Archbishop Stepinac HS	6-5.5	8-4	36"
3	Adou Thiero	uh-DEW thEErow (like Hero)	F	Jr.	6-8	220	Pittsburgh, Pa. / Quaker Valley HS / Kentucky	7-0	8-9	38.5"
4	Trevon Brazile	Trev-In "Brazil"	F	Jr.	6-10	230	Springfield, Mo. / Kickapoo HS / Missouri	7-3	9-1	41″
5	Casmir "Cash" Chavis	CASH-mere CHAY-vis	G	Fr.	6-0	180	Minneapolis, Minn.Park Center Senior HS	•	-	-
8	Melo Sanchez		G	Jr.	6-4	185	San Diego, Calif. / Veritas Academy / Hawai'i Pacific	•	-	-
9	Jonas Aidoo	AY-doo	F	Grad. Sr.	6-11	240	Durham, N.C. / Liberty Heights Athletic Institute / Tennessee	7-5	9-6	28"
11	Karter Knox		F	Fr.	6-6	220.	Tampa, Fla. / Overtime Elite – RWE	6-10	8-10	38.5"
14	Ayden Kelley		G	Fr.	5-10	170	Memphis, Tenn. / Northpoint (Miss.) Christian School	6-1.5	7-7	40″
21	D.J. Wagner		G	So.	6-4	195	Camden, N.J. / Camden HS / Kentucky	6-5.5	8-3	38"
24	Billy Richmond III		F	Fr.	6-5	205	Memphis, Tenn. / Camden (N.J.) HS	6-8.5	8-8	40″
25	Kareem Watkins		G	Grad. Sr.	5-8	175	Camden, N.J. / Kingsway Regional HS / Kentucky	5-7	6-9	39″
44	Zvonimir Ivišić	ZVON-uh-meer EE-Vee-sitch	F	So.	7-2	245	Vodice, Croatia / Kentucky	7-3.5	9-8	26"
	Lawson Blake		F	Sr.	6-10	245	Fayetteville, Ark. / Fayetteville HS / Link Year (Mo.) Prep	6' 6.5"	8' 8.5"	31.0"
Hea	ad Coach: John Calipa	ri (Clarion, 1982)					General Manager:	Chris Wo	olard (UCL	A, 1997)

Associate Head Coach: Kenny Payne (Louisville, 2003)

Associate Head Coach: Chin Coleman (Lamar, 1997)

Director of Operations: Riley Hall (Arkansas, 2016)

Dir. of Student-Athlete Devel./Mid-South Recruitingr:Ronnie Brewer (Arkansas, 2015) Video Coordinator: Kevin Butty (San Diego State, 2020)

Assistant Coach/Recruiting Coordinator: Chuck Martin (Monmouth, 1993) Assistant Coach/Dir. of On-Court Player Development: Brad Calipari (Kentucky, 2019)

Special Assistant to the Head Coach: Bruiser Flint (Saint Joseph's, 1987)

Basketballl Assistant: Tyler Ulis (Kentucky, Dec. 2024)

Chief of Staff: Lunetha Pryor

Head Athletic Trainer: Matt Townsend (Idaho, 2017)

Head Strength Coach: Dave Richardson (Louisiana-Monroe, 1989)

Graduate Assistants: Tony Hall (Arkansas Tech '21) • Darin Minniefield (Our Lady of the Lake '22) • Timajh Parker-Rivera (Towson '16) • Ray Surratt (Kentucky '24)



Business



Johnell "Nelly" DAVIS FAU '24 (Business) • pursuing 2nd undergrad degree in Arts & Sciences



Boogie FLAND Arts & Sciences



Communications



Trevon BRAZILE Communications




Head Coach

Associate Head Coach

Kenny PAYNE Associate Head Coach



Casmir "Cash" CHAVIS **Recreation & Sport Management**



Jonas AIDOO Communications

Tenneessee '24 (Journalism & Electronic Media) • pursuing 2nd undergrad degree in Arts & Sciences



Karter KNOX Communications



Ayden KELLEY Rusiness





Chuck MARTIN Assistant Coach/ **Recruiting Coordinator**



D.J. WAGNER Communications



Communications



Kentucky '24 (Finance) • pursuing Master's in Adult & Lifelong Learning



Riley HALL



44

45 Zvonimir IVIŠIĆ Communications



Lawson BLAKE Exercise Science (Pre-Med)





Bruiser FLINT Special Assistant to the Head Coach



Tyler ULIS Basketball Assistant

Chris WOOLARD General Manager

Director of Operations





Court Player Development

Dave RICHARDSON Head Strength & Conditioning Coach

Matt TOWNSEND

Head Athletic Trainer

Shooting Woes But Still Pretty Good Inside the Arc

- Prior to SEC play, Arkansas ranked 4th in the NCAA in field goal percentage at 50.8%.
- ^ In SEC games, Arkansas is shooting just 36.8% from the field and has fallen to 97th in the NCAA at 46.4% overall.
- HOWEVER, that SEC overall percentage has suffered due to the Razorbacks shooting just 24.8% from 3-point range.
 Arkansas is shooting 36.8% from the field overall in SEC games
- For the season, Arkansas is shooting 54.7% (410-of-750) from 2-point range.

Playing Short Handed

- Arkansas has had at least one of its top 9 players miss a game or not be fully healthy 15 times this year. Most recently Boogie
 Fland missed the Georgia and Oklahoma games after having surgery on his thumb.
- ^ Arkansas is 12-3 this year when the rotation has been shortened to 8 or more.
- ^ Arkansas is 0-5 when each of its top 9 players were fully available and healthy.

Numbers Not Adding Up

- Arkansas only had nine offensive rebounds at Tennessee and just eight versus Ole Miss.
- However, in four of the last five games, Arkansas grabbed double-digit offensive rebounds including 15 versus Florida (who led the NCAA in rebounds entering the game), 17 at LSU, 10 at Missouri and 18 versus Georgia.
- ^ Ironically, Arkansas won just one of those games and is just 3-5 this year when grabbing at least 10 offensive rebounds.
- Arkansas has committed just 58 turnovers over the last six games (9.7 avg.).
- ^ Among the low turnover numbers included six versus Ole Miss, eight versus Florida, 10 versus Georgia and nine versus Oklahoma.
- ^ However, Arkansas is just 9-7 this year when committing less than 15 turnovers.
- Arkansas fell to 3-1 this year in one-possession games with its 3-pont loss to Oklahoma.
- Arkansas has only scored in the 60's in each of its last two games but its opponent only scored in the 60's as well.
 Arkansas fell to 6-1 this year when holding opponents in the 60's and 9-1 when holding opponents to less than 70 points.
 However, Arkansas is just 2-5 this year when scoring in the 60's and 2-5 when scoring less than 70 points.

Few Whistles

• Arkansas is among the SEC's best in not fouling ... even though there were 63 free throws and 49 combined fouls in the Georgia game recently.

- In fact, no Razorback fouled out of a game in the first 15 games. In game 16 (vs Florida), Adou Thiero was the first H
 (and only Hog this year) to foul out. Going the first 15 games without a Razorback fouling out is the best streak to
 start the year in program history.
- ^ Arkansas ranks 2nd in the SEC in fewest fouls/gm (16.0).
- Arkansas only committed one foul in the first half vs UTSA and was only whistled seven times total for the game.
 Arkansas committed just 11 fouls vs Lipscomb, 11 vs Troy and 10 vs UMES.
- FIVE TIMES, opponents attempted single-digit free throws
- ^ Lipscomb: 7-of-9 FT Troy: 4-of-7 FT UMES 3-of-8 FT Miami: 6-of-8 FT UTSA 5-of-5 FT

Two Wins This Year When Trailing by 15

- Earlier this season, Arkansas trailed Michigan by 15 midway through the first half before out-scoring the Wolverines 57-24 over the next 15:51 to take an 18-point lead (78-60) with 10:15 left. The Razorbacks held on for an 89-87 victory in the Jimmy V Classic at Madison Square Garden.
- Last time out, Arkansas was down 15 (48-33) to Georgia with 15:24 left in the game. Trevon Brazile hit a 3-pointer and two free throws to cut the Razorback deficit to 10 (48-38) and to start a 35-17 Arkansas run to end the game in the 68-65 victory.
- In the run, Karter Knox led the Hogs with 10 points and Adou Thiero had 9.
- OVER THE FINAL 15:15 OF THE GAME:

^ FG	Arkansas:	8-of-26	Georgia:	4-of-10
^ 3PT	Arkansas:	1-of-10	Georgia:	0-of-3
^ FT	Arkansas:	18-of-21	Georgia:	9-of-14
	NOTE: Knox (8	-of-9) & Thiero ((5-of-6) UGA n	nissed 4 straight over 2 trips
^ REBS	Arkansas:	19 (11 off)	Georgia:	8 (1 off)
^ TO	Arkansas:	2	Georgia:	7

2nd-Largest Comeback in Bud Walton Arena

 Arkansas trailed Georgia by 12 points at halftime (38-26) and rallied to win 68-65. The victory tied for the second-largest halftime deficit in a win at Bud Walton Arena.

^ Give Zvonimir Ivisic some credit as he hit a 3-pointer at the buzzer before halftime to make it 12 points and give the Hogs some life.

^ Almost four years ago to the date (Jan. 20, 2021), Arkansas trailed Auburn by 12 in Bud Walton Arena at halftime, 43-31, only to win 75-73.

^ The largest halftime deficit Arkansas had in Bud Walton was overcoming a 13-point deficit (37-24) when beating Alabama 65-63 on Feb. 21, 2006.

^ Overall, the 12-point, come-from-behind win vs UGA ties for ninth overall.

• It marked the 23rd time in Arkansas history it has won a game when trailing by as many as 10 at halftime.

• Arkansas is 5-5 this year when trailing at halftime.

Get Your Motor Running

 Arkansas is one of the best teams in the nation in transition as the Hogs rank 45th in the NCAA in fast break points at 13.9 ppg.

- ^ Arkansas out-scored Georgia 10-3 on fast breaks.
- ^ Arkansas had 16 fast break points at LSU.
- ^ Arkansas has scored 20-plus points on fast breaks five times this season, including a season-best 28 versus Oakland.

A COMPARISON Coach Cal & Arkansas Histories (prior to 2024-25)

		IPARI (15 yrs SEC)	ARKANSAS 101 yrs - (33 yrs SEC)			
National Championships	1	(1)	1	(1)		
National Runners-Up	2	(1)	1	(1)		
Final Fours	6	(4)	6	(2)		
Elite 8	12	(7)	11	(4)		
Sweet 16	15	(8)	14	(7)		
All-Americans	24	(14)	33	(11)		
NCAA Berths	23	(12)	36	(18)		
Conf Reg-Season Titles	18	(6)	26	(4)		
Conf Tourney Titles	15	(6)	7	(1)		
NBA Draft Picks	61	(50)	44	(17)		
NBA 1st Rd Picks	43	(37)	15	(10)		
As AP #1 Team	110- 13	(69-8)	16-4	(15-3)		
As a AP Top 5 Team	299 -37	(162-24)	109-23	(43-7)		
Vs AP #1 Team	6-6	(3-3)	3-11	(2-6)		
In AP Top 25 Matchups	89-66	(60-41)	48-52	(28-30)		

Fland Has Thumb Surgery

- Arkansas freshman guard Boogie Fland had successful surgery on Jan. 22 to repair an injury to his Ulnar Collateral Ligament (UCL) on his right thumb, performed by Dr. Bob Hotchkiss at Hospital for Special Surgery in New York City.
 The injury originally occurred in Arkansas' game against
- Florida (Jan. 11) and he attempted to play through it over the Razorbacks' past two games (at LSU and at Missouri). • After consulting with team physicians and multiple hand

specialists, surgery was selected as the best option for full recovery.

- There is no timetable for his return. Fland will begin his rehab immediately and will continue to work with the training staff at the University of Arkansas.
- Fland started the first 18 games of the season for the Razorbacks and was leading the SEC in minutes played per game (34:07). As of Jan. 20, Fland:

^ was second on the team in scoring (15.1).

^ led all NCAA freshmen in assist-turnover ratio (3.68).
^ ranked eighth overall in the NCAA and first in the SEC in

- assist-turnover ratio.
- ^ led all NCAA freshmen in assists per game (5.72)
- ^ ranked 29th overall in the NCAA in assists per game.
- ^ tallied 103 total assists with just 28 turnovers.

^ was shooting 36.5% from 3-point range and 83.9% from the free throw line.

^ led the team in scoring six times (second-best on the team) and led the team in assists in 16 of his 18 games.



PLAYER MISCELLANEOUS STATS

indicates p	na) ca m	John G			cea chai	
LED HIS TE	AM IN	SCORI	NG (INC	LUDES T	IES)	
Player	20-21	21-22	22-23	23-24	24-25	Career
Aidoo	-	1	0	4	1	6
Brazile	-	0	2 *	0	0	2
Davis	0	1	11	15	1	28
Fland	-	-	-	-	6	6
lvisic	-	-	-	0	2	2
Knox	-	-	-	-	1	1
Richmond III	-	-	-	-	0	0
Sanchez	-	-	7	10	0	17
Thiero	-	-	0	0	9	9
Wagner	-	-	-	2	1	3

LED HIS TE	AM IN	REBOU	INDING	(INCLU	DES TIE	S)
Player	20-21	21-22	22-23	23-24	24-25	Career
Aidoo	-	0	9	17	5	31
Brazile	-	7	5 *	12	4	28
Davis	0	5	6	10	2	23
lvisic	-	-	-	3	3	6
Knox	-	-	-	-	0	0
Richmond III	-	-	-	-	1	1
Sanchez	-	-	3	9	0	12
Thiero	-	-	0	8	10	18
Wagner	-	-	-	2	0	2

LED HIS 1	FEAM IN	ASSIS'	TS (INCI	UDES T	IES)	
Player	20-21	21-22	22-23	23-24	24-25	Career
Brazile	-	0	0	0	0	0
Davis	0	1	5	12	1	19
Fland	-	-	-	-	16	16
Sanchez	-	-	4	4	0	8
Thiero	-	-	0	1	2	3
Wagner	-	-	-	7	4	11

IGURE S	SCORIN	IG GAM	ES		
20-21	21-22	22-23	23-24	24-25	Career
-	0	4	22	5	31
-	4	6 *	9	3	12
0	6	24	31	8	69
-	-	-	-	15	15
-	-	-	4	9	13
-	-	-	-	5	5
-	-	-	-	3	3
-	-	21	20	0	41
-	-	0	5	16	21
-	-	-	13	11	24
	20-21 - - 0 - - - - - - -	20-21 21-22 - 0 - 4 0 6 	20-21 21-22 22-23 - 0 4 - 4 6* 0 6 24 - - - - - - - - - - - - - - - - - - - - - - - - - - - - - - - - 21	$\begin{array}{cccccccccccccccccccccccccccccccccccc$	$\begin{array}{c ccccccccccccccccccccccccccccccccccc$

DOUBLE	FIGURE R	EBOUI	NDING	GAMES	3	
Player	20-21	21-22	22-23	23-24	24-25	Career
Aidoo	-	0	2	10	2	14
Brazile	-	1	2 *	4	0	7
Davis	0	0	3	3	0	6
lvisic	-	-	-	0	1	1
Sanchez	-	-	1	2	0	3
Thiero	-	-	0	1	3	4

DOUBLE FIGURE ASSISTS GAMES											
Player	20-21	21-22	22-23	23-24	24-25	Career					
Fland	-	-	-	-	1	1					
Wanner	-	-	-	1	0	1					

DOUBLE-	DOUBLES	5				
Player	20-21	21-22	22-23	23-24	24-25	Career
Aidoo	-	0	1	8	2	11
Brazile	-	0	2 *	4	0	6
Davis	0	0	3	3	0	6
Fland	-	-	-	-	1	1
lvisic	-	-	-	0	1	1
Sanchez	-	-	1	1	0	2
Thiero	-	-	0	1	3	4
Wagner	-	-	-	1	0	1

TRIPLE-DOUBLES

21-22 22-23 23-24 24-25 Career Player 20-21

IN MEMORY OF BOB HOLT Sept. 21, 1959 - Dec. 4, 2024

Bob was a long-time sports writer at the Arkansas emocrat-Gazette, AP MBB voter and member of e USBWA Board of Directors. He was part owner of the Green Bay Packers (owned one share) and fan of the Detroit Tigers. He was universally liked ind respected by media, coaches, players and idministrators across the country. More importantly, ie was a friend of everyone that crossed his path.

Hogs Score 57 Points in 16 Minutes vs Michigan

- Arkansas got off to a good start versus Michigan before the Wolverines went on a 24-6 run (with a 12-0 spurt and UM making 11-of-11 field goals at one stretch) to lead by 15 (29-14) with 8:58 left in the first half. Michigan also led by 15 (31-16) with 8:31 left and led by 15 (36-21) with 6:27 left.
- From that point in the first half, Arkansas out-scored Michigan 57-24 over the next 15:51 to take an 18-point lead (78-60) with 10:15 left in the game.
 - ^ Arkansas out-scored UM 33-11 to start the second half, including a 12-0 spurt to open the period, to take the 18-point lead.
- ^ Boogie Fland scored 16 points with five assists in the overall run.
- ^ Arkansas forced 10 UM turnovers in the first 10 minutes of the 2nd half.

Much Adou About Something

- · Adou Thiero is having a career year. He tied or set career highs in every stat (but rebounding and blocked shots) 10 times this year.
 - ^ Set or Tied Career highs in:
 - POINTS: Set career high with 26 points vs Illinois and tied that vs UTSA
 - FIELD GOALS: Set career highs with 10 FG made and 15 FGA vs Baylor
 - 3-POINTERS: Tied career highs with 2 3FG and 4 3FGA vs Troy and Baylor
 - FREE THROWS: Set career highs with 12 FT made and 21 FTA vs Illinois
 - ASSISTS: Set career high with 5 assists vs UMES and backed it up with five at Miami only to set a new high of six vs Oakland - STEALS: Set career high with 6 steals vs Little Rock
 - MINUTES: Set career high with 37:41 minutes played at Miami
- Thiero has scored in double digits in 16 of his 19 games this season.
- In 19 games at Arkansas, he is destroying what he did in 45 games over two years at Kentucky. In fact, he has already surpassed his numbers from 45 games at Kentucky in: Made EC Att ET Made ET Att B

ro Made, ro	ALL, FT Mdue, F	i All, Redoullu I	avy, stears and	POINTS					
		45 gms @ UK	19 gm	ns at ARK					
Scored 16 poir	nts or more	0		10					
Scored Double	e-Digits	5		16					
Had 6 or more	e Rebounds	11		11					
Had 5+ Assist	S	0		3					
Had 3+ Steals		1		5					
Dunks		25		34					
	FG	3PT	FT	REB/AVG	AST	BLK	STL	POINTS	
45 gms at UK	75-161 (.466)	10-31 (.323)	57-88 (.761)	161 / 3.6	36	33	26	227	5.0 ppg
19 gms at ARK	107-183 (.572)	7-31 (.226)	85-121 (.702)	1118 / <mark>6.2</mark>	36	18	35	306	16.1 ppg

Adou is #2

- Adou Thiero ranks 2nd in the SEC / 32nd in the NCAA in field goal percentage at 57.2%.
- ^ He has shot over 60% from the field eight times this season.
- ^ He is shooting an impressive 64.1% (100-of-156) from inside the 3-point arc.
- Three times in seven SEC games, Thiero led the team (and posted SEC career highs) with 17 points each.
- ^ Thiero has led the team in scoring a team-best nine times, led the team in rebounding a team-best 10 times and led the team in steals a team-best eight times.
- In seven SEC games, Thiero has scored in double digits six times. He scored six points in the SEC opener at Tennessee and has scored double digits in six straight SEC games.

Thiero The Hero vs Georgia

- Adou Thiero's last name rhymes with "hero." Versus Georgia, he was THE hero ... along with Knox.
- Thiero led Arkansas to the win with his third double-double of the season (17 points and 11 rebounds)
- * The team-best 17 points tied an SEC career best and the 11 boards were both a season high and SEC career high ^ Had five offensive rebounds, including two in the last three seconds to win the game
- Overall, made four game-winning plays inside the final 1:35
- ^ First, at 1:34 and the game tied, blocked a shot,
- ^ Second, with 30 seconds left and the game still tied, made a jumper in the lane for a 2-point lead
- ^ Third, with 2 ticks left and the game tied, grabbed an offensive rebound, was fouled and made the first of two free throws
- ^ Fourth, he missed the second free throw, grabbed his own rebound and made the putback as the buzzer sounded.

Big Z Coming On

- Zvonimir lvisic did not play versus UTSA (Dec. 7) due to injury ... After that, he only scored 14 points with 19 rebounds in the next eight games.
- ^ Broke out of the slump at Missouri with game highs in points (14), a career-high 10 rebounds and in steals (2).
- ^ Two games later vs Oklahoma, had 10 points with a team-best 6 rebounds, 3 blocked shots and a career-high 4 assists
- 1stT 4 SEC GAMES: 6.8 min/gm 3 pts 0.8 ppg (1-8 FG; 1-5 3PT) 1.8 rpg (7 total) 1.0 blocks/gm (4 total) • LAST 3 SEC GAMES: 26.3 min/gm 31 pts 10.3 ppg (12-26 FG; 5-15 3PT) 6.7 rpg (20 total) 2.0 blocks/gm (6 total)
- ^ Has led the team in rebounding and blocked shots in 2 of the 3
- ^ Recorded his first career double-double (at Missouri)

Ivisic in 30 / 25 Club

- · Zvonimir Ivisic is one of nine players in the NCAA to have at least 30 blocked shots and 25 made 3-pointers.
 - ^ Andrew Holifield Lamar 39 blocks | 27 3's 38 blocks | 29 3's
 - ^ Ileri Ayo-Faleye Vermont
 - ^ Zvonimir Ivisic Arkansas 34 blocks | 26 3's 34 blocks | 45 3's
 - ^ Mwani Wilkinson Little Rock ^ Alex Karaban - UConn 33 blocks | 46 3's
 - ^ AJ Clayton Ohio
 - 33 blocks | 47 3's
 - ^ Rasheer Fleming Saint Joseph's 31 blocks | 36 3's
 - ^ Connor Withers Bryant 31 blocks | 54 3's ^ Zack Austin - Pitt 30 blocks | 34 3's

Ivisic Makes NCAA History	TEAM MISCELLANEOUS STATS
· Zvonimir Ivisic made NCAA history in the win over Troy when he became the first player in recorded history to make six	RECORD BREAKDOWN
3-pointers, have five blocked shots and have three steals in a single game - via Jonathan Wesserman (@NBADraftWass)	At Bud Walton Arena 2024-25: 9-3 Cal Era: 9-3
 Ivisic tied for the team lead with a career-high 19 points (going a career-high 6-of-7 from 3-point range) while adding career-highs in both blocked shots (5) and steals (3). 	On The Road 2024-25: 1-3 Cal Era: 1-3
 Ivisic played a key role in the Hogs' second half dominance, out-scoring Troy 39-22 to erase a one-point halftime deficit. 	Neutral Site 2024-25: 2-2 Cal Era: 2-2 White "Razorbacks" Uni 2024-25: 11-4 * Cal Era: 11-4 *
^ Scored 16 of his 19 points in the second half.	White '94 "Razorbacks" Uni 2024-25: 0-1 Cal Era: 0-1
^ Was 5-of-6 from the field - all 3-pointers in the period.	White "Hog" Uni 2024-25: 0-0 Cal Era: 0-0
^ Four of his blocked shots and two of his steals came in the second half.	Cardinal "Arkansas" Uni 2024-25: 1-2 Cal Era: 1-2 Cardinal '94 "Razorbacks" Uni 2024-25: 0-1 Cal Era: 0-1
Ivisic Had Career Game at Mizzou	* L at Mizzou '25 STARTING THE GAME
 Zvonimir Ivisic had a career game at Missouri and personally ended an eight-game slump. The sophomore not only led the team in scoring (14 pts) and rebounds (10 rebs) but also did so in blocked shots (3) and steals (2). 	When ARK wins tip 2024-25: 10-6 Cal Era: 10-6
 A His first career double-double (14 pts and 10 rebs). 	When OPP wins tip 2024-25: 2-2 Cal Era: 2-2
^ A career-high 10 rebounds.	When ARK scores first 2024-25: 8-5 Cal Era: 8-5 When OPP scores first 2024-25: 4-3 Cal Era: 4-3
^ A career-high 29:30.	LEADS AND DEFICITS
 Ivisic did not play versus UTSA due to injury and didn't produce much over the next eight games as he only scored 14 points with 19 rebounds in the next eight games. 	Leading at the half 2024-25: 7-1 Cal Era: 7-1
^ Scored zero points in 5 of those 8 games	• 2024-25: home: 6-0 road: 0-1 neutral 1-0
^ Was just 2-of-16 from deep and did not make more than one triple	Trailing at the half 2024-25: 5-6 Cal Era: 5-6 • 2024-25: home: 2-1 road: 1-2 neutral 1-2
However at Missouri, he scored 14 points and grabbed 10 rebounds.	Tied at the half 2024-25:0-1 Cal Era: 0-1
^ Was 2-of-5 from deep ^ Snapped a nine-game streak with zero steals, leading the team with two	• 2024-25: home: 0-0 road: 0-0 neutral 0-0 '24-25 W/ 10:00 left Leading: 10-2 Trailing: 2-6 Tied: 0-0
^ Snapped a five-game streak with zero stears, leading the team with two	• Cal Era Leading: 10-2 Trailing: 2-6 Tied: 0-0
	'24-25 W/ 5:00 left Leading: 10-0 Trailing: 2-7 Tied: 0-1
Wagner Picking Up Slack	• Cal Era Leading: 10-0 Trailing: 2-7 Tied: 0-1 '24-25 W/ 2:00 left Leading: 10-0 Trailing: 1-7 Tied: 1-1
• With Boogie Fland's injury, D.J. Wagner has moved to the point guard spot.	Cal Era Leading: 10-0 Trailing: 1-7 Tied: 1-1
^ In his two games at the point, Wagner led the team in assists with 3 vs Georgia and 5 vs Oklahoma. ^ Has only committed three turnovers.	1 Possession GMS (3 pts or less) 2024-25: 3-1 Cal Era: 3-1 GMS decided by 4-to-10 pts 2024-25: 0-4 Cal Era: 0-4
• Versus Oklahoma, Wagner	GMS decided by 11-to-20 pts 2024-25: 5-2 Cal Era: 5-2
^ had 13 points and led the team with five assists, both his bests in an SEC game this season.	GMS decided by 21-plus pts 2024-25: 4-1 Cal Era: 4-1 Overtime games 2024-25: 0-0 Cal Era: 0-0
^ Added four rebounds, which tied his career SEC high.	,
 His play should not come as a surprise. Remember, last year, Wagner: ^ was an All-Southeastern Conference Freshman Team selection A three-time SEC Freshman of the Week honoree 	PLAYER SCORING 1 Hog in Double Figures 2024-25: 0-0 Cal Era: 0-0
ranked seventh in the SEC in assists/turnover ratio (2.23) and 12th in assists per game (3.3)	2 Hogs in Double Figures 2024-25: 3-2 Cal Era: 3-2
^ recorded 20 games with three or more assists	3 Hogs in Double Figures 2024-25: 3-2 Cal Era: 2-2 4 Hogs in Double Figures 2024-25: 3-2 Cal Era: 3-2
	5 Hogs in Double Figures 2024-25 : 1-1 Cal Era: 1-1
Davis on the Defensive; 7 Steals Last 2 Games	6 Hogs in Double Figures 2024-25: 1-0 Cal Era: 1-0
 Johnell Davis, who had 10 steals in his first 16 games of the season, has seven in the last two games (Georgia and Oklahoma). 8 of those 10 steals came in four-straight games where he had two each (Little Rock, UMES, Illinois, Miami) 	7 Hogs in Double Figures 2024-25: 2-0 Cal Era: 2-0 8+ Hogs in Double Figures 2024-25: 0-0 Cal Era: 0-0
 GEORGIA: Davis was just 1-of-10 from 3-point range in the win over Georgia but he was still praised for his overall contributions. 	1 Hog Scores 20+ 2024-25: 4-2 Cal Era: 4-2
^ Specifically, he had a then season-high three steals, including one critical theft, while being credited with several	2 Hogs Score 20+ 2024-25: 3-0 Cal Era: 3-0 3+ Hogs Score 20+ 2024-25: 0-0 Cal Era: 0-0
deflections that resulted in turnovers as well.	SCORING ARK OPP
• His biggest steal came with 53 seconds left and the game tiled. It led to a Thiero basket with 30 ticks left. • He scored seven points with four rebounds and two assists.	30-39 pts '24-25 : 0-0 Cal Era : 0-0 '24-25 : 1-0 Cal Era : 1-0
^ He was +15 in the second half, playing 17:38 the same plus/minus as two Hogs that played all 20 minutes of the half).	40-49 pts '24-25: 0-0 Cal Era: 0-0 '24-25: 1-0 Cal Era: 1-0
• OKLAHOMA: For the first time this season, Davis led the team in scoring with a season-high 18 points.	50-59 pts '24-25: 0-1 Cal Era: 0-1 '24-25: 1-0 Cal Era: 1-0 60-69 pts '24-25: 2-5 Cal Era: 2-5 '24-25: 6-1 Cal Era: 6-1
A Had season-highs in free throws made and attempted (5-of-6)	70-79 pts '24-25: 4-2 Cal Era: 4-2 '24-25: 2-5 Cal Era: 2-5
 A Had a season-high four steals. Was 1 of 2 Razorbacks with a positive plus/minus at +1 in 35:16 minutes played. 	80-89 pts '24-25: 2-0 Cal Era: 2-0 '24-25: 1-1 Cal Era: 1-1 90-99 pts '24-25: 3-0 Cal Era: 3-0 '24-25: 0-1 Cal Era: 0-1
	100+ pts '24-25: 1-0 Cal Era: 1-0 '24-25: 0-0 Cal Era: 0-0
Fort Knox	ARK SHOOTING PCT FG% 3PT% 50% or Better '24-25: 7-0 Cal Era: 7-0 '24-25: 0-0 Cal Era: 0-0
 Razorback freshman Karter Knox was good as gold in the win over Georgia. Played a career-high 33:56 including ALL 20 MINUTES OF THE SECOND HALF 	40% - 49.9% '24-25: 4-3 Cal Era: 4-3 '24-25: 5-1 Cal Era: 5-1
^ Was a team-best +11, in fact, he was the only Hog better than +5 in the 3-point win	30% - 39.9% '24-25: 1-5 Cal Era: 1-5 '24-25: 2-1 Cal Era: 2-1
^ Was a career-best 11-of-13 from the line en route to an SEC-best 13 points	20% - 29.9% '24-25: 0-0 Cal Era: 0-0 '24-25: 4-5 Cal Era: 4-5 19.9% or Worse '24-25: 0-0 Cal Era: 0-0 '24-25: 1-1 Cal Era: 1-1
^ Scored 12 of his 13 points in the second half and a team-best 10 in the final 35-17 run to close the game ^ Tied his career-high with six rebounds	OPP SHOOTING PCT FG% 3PT%
 Down four with 7:51 left, Knox grabbed an offensive rebound and converted an old-fashion, 3-point play to get the Hogs to 	50% or Better '24-25: 2-0 Cal Era: 2-0 '24-25: 0-0 Cal Era: 0-0
within one.	40% - 49.9% '24-25: 5-6 Cal Era: 5-6 '24-25: 2-2 Cal Era: 2-2
• With 6:36 left, he made two free throws to once again get the Hogs to within one.	30% - 39.9% '24-25: 4-2 Cal Era: 4-2 '24-25: 3-4 Cal Era: 3-4 20% - 29.9% '24-25: 1-0 Cal Era: 1-0 '24-25: 3-2 Cal Era: 3-2
 With 4:40 left, made two free throws, the first tying the game for the first time and the second giving Arkansas' its first lead of the game. 	19.9% or Worse '24-25: 0-0 Cal Era: 0-0 '24-25: 4-0 Cal Era: 4-0
• With 2:51 left, he made two free throws to tie the game at 61.	REBOUNDING/TURNOVERS
• NOTE: Knox entered the Georgia game just 20-of-25 from the free throw line for the season (18 games).	Out-rebounding opponent 2024-25: 10-1 Cal Era: 10-1 Out-rebounded by opp. 2024-25: 1-7 Cal Era: 1-7
^ In the Georgia game (GM19), Knox was 11-of-13 at the free throw line.	Rebounds are even 2024-25 : 1-0 Cal Era: 1-0
• Versus Oklahoma, Knox played 35:21 and joined Johnell Davis as the only Razorbacks with a positive plus/minus (+1).	<u>Grabbing 10+ off reb</u> 2024-25: 3-5 Cal Era: 3-5
Just a Minute Or 30-Plus	Forcing 15+ turnovers 2024-25: 6-1 Cal Era: 6-1 Committing less than 15 TO 2024-25: 9-7 Cal Era: 9-7
• Razorback guards Boogie Fland and D.J. Wagner ranked among the SEC top three in minutes played all season prior to Fland's	BY MONTH
Injury.	In November 2024-25: 5-2 Cal Era: 5-2
* Wagner led the SEC in each of the first 10 weeks of the season, but fell to #2 after Missouri.	In December 2024-25: 6-0 Cal Era: 6-0 In January 2024-25: 1-6 Cal Era: 1-6
^ Fland ranked 2nd or 3rd in the league the first 10 weeks before taking the top spot after Missouri.	
^ Wagner ranks 2nd in the SEC at 34:13 minutes ner game	In February 2024-25: 0-0 Cal Era: 0-0
 Wagner ranks 2nd in the SEC at 34:13 minutes per game Wagner has played over 30 minutes in 18 of 20 games with the exceptions being UMES and at Missouri. 	In February 2024-25: 0-0 Cal Era: 0-0 In March 2024-25: 0-0 Cal Era: 0-0
 Wagner has played over 30 minutes in 18 of 20 games with the exceptions being UMES and at Missouri. Played a career-high 38:49 vs Ole Miss and 38:48 vs Florida 	In February 2024-25: 0-0 Cal Era: 0-0
- Wagner has played over 30 minutes in 18 of 20 games with the exceptions being UMES and at Missouri.	In February 2024-25: 0-0 Cal Era: 0-0 In March 2024-25: 0-0 Cal Era: 0-0

PLAYER MISCELLANEOUS STATS licates plaved in some games but redshirted that seaso

		· · · ·				
20+ POINT	SCORI	NG GA	MES			
Player	20-21	21-22	22-23	23-24	24-25	Career
Aidoo	-	0	0	3	0	3
Brazile	-	0	3 *	0	0	3
Davis	0	0	4	12	0	16
Fland	-	-	-	-	4	4
lvisic	-	-	-	0	0	0
Knox	-	-	-	-	1	1
Richmond III	-	-	-	-	0	0
Sanchez	-	-	6	5	0	11
Thiero	-	-	0	0	6	6
Wagner	-	-	-	2	0	2
-						

30+/40+ POINT SCORING GAMES						
Player	20-21	21-22	22-23	23-24	24-25	Career
Davis	0/0	0/0	1/0	3/0	0/0	4/0
Sanchez	-	-	1/0	3/0	0/0	4/0

1+/3+ THR	EE-POI	NTERS	MADE	IN A G	AME	
Player	20-21	21-22	22-23	23-24	24-25	Career
Aidoo	-	0/0	4/0	2/0	0/0	6/0
Brazile	-	10/0	5/3 *	15/2	6/0	36/5
Davis	5/0	20/0	24/4	27/7	13/6	89/17
Fland	-	-	-	-	15/5	15/5
lvisic	-	-	-	4/1	12/4	16/5
Knox	-	-	-	-	11/2	11/2
Richmond III	-	-	-	-	0/0	0/0
Sanchez	-	-	27/13	28/14	0/0	55/27
Thiero	-	-	3/0	7/0	6/0	16/0
Wagner	-	-	-	16/3	13/3	29/6

5+ REBOUNDS IN A GAM

Player	20-21	21-22	22-23	23-24	24-25	Career
Aidoo	-	5	16	27	8	56
Brazile	-	16	6 *	15	9	46
Davis	7	16	24	25	5	77
Fland	-	-	-	-	5	5
lvisic	-	-	-	5	7	12
Knox	-	-	-	-	2	2
Richmond III	-	-	-	-	3	3
Sanchez	-	-	9	13	0	22
Thiero	-	-	3	16	13	32
Wagner	-	-	-	2	4	6

3+/5+ ASS	ISTS II	A GA	ME			
Player	20-21	21-22	22-23	23-24	24-25	Career
Davis	3/3	4/3	9/5	18/11	3/1	37/23
Aidoo	-	0/0	1/0	4/0	0/0	5/0
Brazile	-	0	0 *	0	1/0	1/0
Fland	-	-	-	-	17/13	17/13
lvisic	-	-	-	0/0	2/0	2/0
Knox	-	-	-	-	1/0	1/0
Richmond III	-	-	-	-	2/0	2/0
Sanchez	-	-	4	10	0	14
Thiero	-	-	0/0	3/0	5/3	8/3
Wagner	-	-	-	20/7	12/7	32/14

3+ BLOCI	KS IN A Q	GAME				
Player	20-21	21-22	22-23	23-24	24-25	Career
Aidoo	-	3	6	11	4	24
Brazile	-	5 *	1	4	3	13
lvisic	-	-	-	4	7	11
Thiero	-	-	0	4	1	5
Wagner	-	-	-	0	0	0

3+ STEALS IN A GAME <u>Player</u> Aidoo 20-21 21-22 22-23 24-25 <u>Career</u> 0 0 3 Brazile 0 * Davis 0 9 6 2 21 4 4 Fland lvisic 0 0 0 Sanchez 1 0 2 Thiero 6 0 Wagner 4

20-21	21-22	22-23	23-24	24-25	Career
-	3	21	47	16	87
-	NA	12 *	28	21	61
NA	NA	NA	NA	2	
-	-	-	-	0	0
-	-	-	15	8	23
-	-	-	-	4	4
-	-	-	-	6	6
-	-	NA	NA	0	NA
-	-	2	23	33	58
-	-	-	1	2	3
	NA -	- 3 - NA NA NA 	- 3 21 - NA 12* NA NA NA NA	- 3 21 47 - NA 12 * 28 NA NA NA NA 15 15 - NA NA	- 3 21 47 16 - NA 12 * 28 21 NA NA NA NA 2 0 15 8 4 6 NA NA 0 - 2 23 33

Played played 39:01 vs Baylor and 38:14 at LSU

PLAYING 20 MINUTES OF A HALF D.J. Wagner

- Baylor (2nd) Ole Miss (2nd) Florida (2nd) vs Georgia (2nd) Baylor (2nd) • Little Rock (2nd) • Michigan (2nd) • at LSU (2nd) Lipscomb (2nd)
- Adou Thiero Troy (2nd) • Illinois (2nd) Georgia (2nd)
- Karter Knox

Boogie Fland Johnell Davis

Fland Named SEC Freshman of the Week (Dec. 16)

- · Boogie Fland led Arkansas in both scoring and assists in victories over #14 Michigan and UCA to earn SEC Freshman of the Week honors.
- Fland averaged 18.0 points, 8.0 assists and 3.5 steals in the two wins.
- First, Fland excelled as he returned to his hometown and was able to play in historic Madison Square Garden for the first time. He scored 20 points with seven assists, against just one turnover, and two steals in the win. More specifically, Fland scored 16 of his 20 points and dished out five of his seven assists as Arkansas turned a 15-point deficit into an 18-point lead. Overall, Arkansas out-scored Michigan 57-24 over a 15:51 span to take that 18-point lead.
- Versus UCA, Fland had 16 points, a career-high nine assists, a career-high five steals and five rebounds. He set the tone early with back-to-back steals and layups to put the Razorbacks up 22-7. He finished the first half with 13 points to give Arkansas a 46-28 lead at the break. In the second half, Fland only took three shots, making a 3-pointer, and had six assists in the period. Fland became the first Razorback since Kareem Reid in 1997 to have at least 13 points, seven assists, five steals and five rebounds in a game.

FAMILY AFFAIR

· Coach Calipari likes to describe is teams as family. This year, he has taken that to a new level as five Razorbacks had either their dad or brother also play for him.

Karter Knox

- His brother, Kevin, played for Coach Cal at Kentucky
- ^ Kevin was the 2018 SEC Freshman of the Year
- ^ Kevin was 1st team All-SEC
- ^ Kevin was the 9th pick in the 2018 NBA Draft

Adou Thiero

- His father, Almamy, played for Coach Cal at Memphis
- ^ "Al" was a member of the Tigers from 2002-06

D.J. Wagner (Kareem Watkins)

- His father, Dajuan, played for Coach Cal at Memphis
- ^ Dajuan is also the stepfather of Kareem Watkins
- ^ Daiuan was an All-American & 1st team All-CUSA in 2002
- ^ Dajuan was a "1-and-done" at Memphis and was the 6th pick in the 2002 NBA Draft
- ^ D.J.'s grandfather, Milt Wagner, was a college teammate at Louisville of Kenny Payne and the two won a national championship in 1986

Billy Richmond III

- His father, Billy Jr., played for Coach Cal at Memphis
- ^ Billy Jr., was a member of the Tigers from 2002-04

Ayden Kelley

- His father, Antonio Burks, played for Coach Cal at Memphis
- ^ Antonio was with the Tigers from 2001-04
- ^ Antonio was 2004 CUSA Player of the Year and two-time All-CUSA selection
- ^ Antonio was a 2nd Rd NBA Draft pick in 2004

ACADEMIC RECOGNITION **FALL 2024**

Champions Honor Roll (4.00)

Lawson Blake

- Fall 2021 University Dean's List (3.8 GPA)
- Spring 2022 Departmental Honor Roll (3.46 GPA) Fall 2022 - University's Chancellor's List (4.0 GPA)
- Spring 2023 Departmental Honor Roll (3.25 GPA)
- Fall 2023 University's Chancellor's List (4.0 GPA)
- Spring 2024 University Dean's List (3.769 GPA) Fall 2024 - University's Chancellor's List (4.0 GPA)

AD's Honor Roll (3.50-3.99) **Johnell Davis**

Departmental Honor Roll (3.0-3.49) **Jonas Aidoo**



Hogs Sign 3; Cal Gets 55th & 56th 5 Stars

 Arkansas signed the #1 point guard (Darius Acuff Jr.), the #1 shooting guard (Meleek Thomas) and the top-rated player from Arkansas (Isaiah Sealy) for its class of 2025.

- Arkansas was the only school to sign two players inside the ESPN Top 10 (#8 Acuff and #9 Thomas). ESPN rates Acuff the #1 point guard and Thomas #2 point guard.
- Acuff and Thomas become the 55th and 56th ESPN five-stars to commit to Calipari since 2007 (as far back as records go). They are the 13th and 14th players to be rated among the top two point guards by ESPN. Since 2007, Coach Calipari has landed at least one fivestar point guard in every class except 2008, 2012 and 2019.

•THE CLASS CURRENTLY RANKS:

#3 overall	#1 SEC	0n3
#3 overall	#1 SEC	ESPN
#4 overall	#1 SEC	247Sports
#4 overall	#1 SEC	Rivals

Darius Acuff Jr.

6-2, 180, G

Detroit, Mich. || IMG Academy (Fla.)

- 1 of 10 players named to the MaxPreps National Player of the Year watch list
- Named to the 2024-25 Jersey Mike's Naismith Trophy Boy's High School Player of the Year Midseason Team

2025 McDonald's All-American

Publication	Rating N	lational	Position	State
247Sports	****	5	1 PG	2 FLA
ESPN	****	8	1 PG	1 MICH
On3 Composite	****	9	1 PG	2 FLA
247 Composite	****	12	2 PG	3 FLA
Rivals	****	13	4 PG	-
0n3	****	22	4 PG	4 FLA

Meleek Thomas 6-4, 180, G

6-4, 180, 6

Pittsburgh, Pa. || Overtime Elite - City Reapers (Ga.) • Named to the 2024-25 Jersey Mike's Naismith Trophy Boy's High School Player of the

- Year Midseason Team
- 2025 McDonald's All-American

Publication	Rating N	ational	Position	State
0n3	****	7	2 SG	2 GA
Rivals	****	7	2 SG	-
247 Composite	****	8	1 SG	2 GA
On3 Composite	****	8	2 SG	2 GA
ESPN	****	9	2 PG	1 PA
247Sports	****	11	1 SG	2 GA

Isaiah Sealy

6-7, 200, F

Springdale, Ark. || Springdale HS

Publication	Rating	National	Position	State
ESPN	****	55	15 SF	1 ARK
On3 Composite	****	69	17 SF	1 ARK
247 Composite	****	70	15 SF	1 ARK
0n3	****	82	17 SF	1 ARK
Rivals	****	88	26 SG	-
247Sports	****	98	25 SF	1 ARK

ARKANSAS IN 2024-25 RANKINGS

Inru Jan. 29							
TEAM IN THE NCAA/SEC	NCAA	SEC	NO.				
Assist/Turnover Ratio (355 ranked)	118	10	1.27				
Assists Per Game (355 ranked)	127	10	14.6				
Bench Points per game (355 ranked)	269	16	18.15				
Blocks Per Game (355 ranked)	7	2	5.8				
Effective FG pct (355 ranked)	130	12	0.525				
Fastbreak Points (355 ranked)	44	6	13.9				
Field Goal Percentage (355 ranked)	96	9	46.4				
Field Goal Percentage Defense (355 ranked)	75	9	41.2				
Fouls Per Game (355 ranked)	99	2	16				
Free Throw Attempts Per Game (355 ranked)	229	16	18.5				
Free Throw Percentage (355 ranked)	153	9	72.6				
Free Throws Made Per Game (355 ranked)	207	16	13.4				
Rebound Margin (355 ranked)	169	13	1.8				
Rebounds (Defensive) Per Game (355 ranked)	93	6	26				
Rebounds (Offensive) Per Game (355 ranked)	239	13	9.9				
Rebounds Per Game (355 ranked)	165	11	35.9				
Scoring Defense (355 ranked)	83	8	68.1				
Scoring Margin (355 ranked)	84	14	8.1				
Scoring Offense (355 ranked)	135	12	76.2				
Steals Per Game (355 ranked)	114	11	7.6				
Three Point Attempts Per Game (355 ranked)	196	13	22.3				
Three Point Percentage (355 ranked)	248	13	32.5				
Three Point Percentage Defense (355 ranked)	98	10	31.5				
Three Pointers Per Game (355 ranked)	232	13	7.3				
Turnover Margin (355 ranked)	97	10	1.6				
Turnovers Forced Per Game (354 ranked)	122	9	13.1				
Turnovers Per Game (355 ranked)	132	10	11.5				
Winning Percentage (354 ranked)	133	14	60				

RAZORBACKS IN THE NCAA/SEC	PLAYER	NCAA	SEC	NO.
Assist/Turnover Ratio (350 ranked)	Boogie Fland	5	1	3.68
Assists (349 ranked)	Boogie Fland	50	3	103
Assists Per Game (348 ranked)	Boogie Fland	34	2	5.7
Blocks (336 ranked)	Zvonimir Ivisic	53	5	34
	Trevon Brazile	145	13	25
	Jonas Aidoo	223	21	21
	Adou Thiero	295	29	18
Blocks Per Game (349 ranked)	Zvonimir Ivisic	41	3	1.79
	Trevon Brazile	118	10	1.39
	Jonas Aidoo	154	15	1.24
	Adou Thiero	286	29	0.95
Double Doubles (272 ranked)	Adou Thiero	174	11	3
	Jonas Aidoo	272	14	2
Field Goal Attempts (345 ranked)	Boogie Fland	246	10	235
Field Goal Percentage (344 ranked)	Adou Thiero	32	2	57.2
	Boogie Fland	325	16	39.1
Field Goals (340 ranked)	Adou Thiero	255	13	107
Free Throw Attempts (344 ranked)	Adou Thiero	64	3	121
Free Throw Percentage (349 ranked)	Boogie Fland	107	12	83.9
Free Throws (349 ranked)	Adou Thiero	96	5	85
Minutes Per Game (350 ranked)	D.J. Wagner	89	2	34:13
	Boogie Fland	91	3	34:07
Points (348 ranked)	Adou Thiero	268	15	306
Points Per Game (987 ranked)	Adou Thiero	162	10	16.1
	Boogie Fland	247	16	15.1
Rebounds (343 ranked)				
Rebounds (Defensive) Per Game (344 ranked)	Adou Thiero	315	17	4.26
Rebounds (Offensive) Per Game (347 ranked)	Adou Thiero	347	25	1.95
Rebounds Per Game (350 ranked)	Adou Thiero	280	16	6.2
Steals (348 ranked)	Adou Thiero	115	13	35
	Boogie Fland	348	24	27
Steals Per Game (348 ranked)	Adou Thiero	92	11	1.84
	Boogie Fland	234	23	1.5
Three Point Attempts (347 ranked)				
Three Point Percentage (125 ranked)				
Three Pointers Per Game (350 ranked)	Boogie Fland	331	23	1.94
Total 3-point EGM (3/6 ranked)				

Total 3-point FGM (346 ranked) Triple Doubles (2 ranked)

2024-25 SEC STANDINGS



	Т	hru Ja	an. I	29,	2025				থ	17
SEC	PCT.	HOME	AWA	Y	OVERALL	PCT.	HOME	ROAD	NEUTRAL	STRK
7-0	1.000	3-0	4-0)	19-1	.950	9-0	4-1	6-0	W12
7-1	.875	3-1			18-3	.857	9-1	6-1	3-1	W4
5-2	.714	3-1	2-1		18-2	.900	10-1	3-1	5-0	W3
5-2	.714	4-0			16-4	.800	15-0	1-3	0-1	W1
5-3	.625	3-1	2-2		16-5	.762	10-1	3-3	3-1	W1
5-3	.625	3-1	2-2	2	16-5	762	10-1	2-3	4-1	W1
4-3	.571	2-1	2-2	2	15-5	.750	11-1	2-3	2-1	W1
4-3	.571	3-1	1-2		16-4	.800	11-1	2-2	3-1	W1
4-4	.500	2-2			16-5	.762	8-2	4-2	3-1	L1
4-4	.500	3-1	1-3		17-4	.810	11-1	3-3	3-0	L2
3-5	.375	2-2	1-3		14-7	.667	10-3	2-3	2-1	L1
3-5	.375	3-1	0-4	ļ.	15-6	.714		1-4	2-1	W1
2-5	.286	1-2			15-5	.750		1-3	5-0	L1
1-6	.143	1-3	0-3	3	12-8	.600	9-3	1-3	2-2	- L1
1-6	.143	1-2	0-4	ļ.	12-8	.600	10-2	1-4	1-2	L3
0-8	.000	0-4	0-4	Ļ.	10-11	.476	8-5	1-5	1-1	L8
an. i	27)				CO/	ACHI	ES <mark>(</mark> J	an.	27)	
	(18-1)	155(0	1	AUBUR	N (31)	1	8-1 '	775
	(17-2)				Duke		·			741
				3	Iowa St	ate				689
			2	4	ALABA	MA		1	7-3 (676
	(18-2)	127	B	5	Housto	n		1	6-3	635
	,									534
			-	-			te			583
										564
				-						536
										476
	(14-5)									429
			-				CTATI	_		399 324
TATE							SIAI			32 4 318
IAIC										310 310
										242
	,		· ·							214
	,		· ·							201
	•		3	19		ech		1	5-4	169
	(16-4) (16-4)	38		19 20	Texas T				5-4 1-6	169 166
	(16-4)	38	2	20		IS		14	1-6	
	(16-4) (16-4) (15-5) (15-4)	38 35 34 30	2 6 8	20 21 22	Texas T ILLINO MISSO Louisvi	IS URI Ile		14 16 1	1-6 5-4 5-5	166 163 162
	(16-4) (16-4) (15-5)	38 35 34	2 6 8 5	20 21 22 23	Texas T Illino Misso	IS URI Ile		14 10 1	1-6 5-4 5-5 5-5	166 163
	7-0 7-1 5-2 5-3 5-3 5-3 4-3 4-3 4-3 4-3 4-4 4-4 3-5 2-5 2-5 1-6 1-6 0-8 an.	SEC PCI. 7-0 1.000 7-1 .875 5-2 .714 5-3 .625 5-3 .625 4-3 .571 4-4 .500 3-5 .375 3-5 .375 3-5 .375 2-5 .286 1-6 .143 0-8 .000 an. 277 (17-2) (17-2) (17-3) (16-3) (17-2) (17-3) (16-5) (14-5) (17-5) (16-5) (14-5) (17-3) (16-5) (14-5) (17-3) (16-4) (16-4) (16-4)	SEC PCI. HOME 7-0 1.000 3-0 7-1 .875 3-1 5-2 .714 3-1 5-2 .714 4-0 5-3 .625 3-1 5-3 .625 3-1 4-3 .571 2-1 4-3 .571 2-1 4-3 .571 3-1 4-4 .500 2-2 4-4 .500 3-1 3-5 .375 2-2 3-5 .375 3-1 2-5 .286 1-2 1-6 .143 1-3 1-6 .143 1-2 0-8 .000 0-4 (17-2) 148 (17-2) (16-3) 124 (17-2) (16-3) 124 (17-2) (16-3) 124 (17-3) (16-5) 89 (14-5) (14-5) 87 (15-5) 7	SEC PCT. HOME AWA 7-0 1.000 3-0 4-0 7-1 .875 3-1 4-0 5-2 .714 3-1 2-1 5-2 .714 4-0 1-2 5-3 .625 3-1 2-2 4-3 .571 2-1 2-2 4-3 .571 2-1 2-2 4-3 .571 3-1 1-2 4-3 .571 3-1 1-2 4-4 .500 2-2 2-2 4-4 .500 3-1 1-3 3-5 .375 2-2 1-3 3-5 .375 3-1 0-4 2-5 .286 1-2 1-3 3-6 .143 1-2 0-4 0-8 .000 0-4 0-4 (17-2) 1484 (17-2) 1404 (17-3) 1342 (18-2) 1278 (16-3) 1242 <td>SEC PCI. HOME AWAY 7-0 1.000 3-0 4-0 7-1 8.75 3-1 4-0 5-2 .714 3-1 2-1 5-2 .714 3-1 2-1 5-2 .714 3-1 2-1 5-3 .625 3-1 2-2 5-3 .625 3-1 2-2 4-3 .571 2-1 2-2 4-3 .571 2-1 2-2 4-4 .500 2-2 2-2 4-4 .500 3-1 1-3 3-5 .375 2-2 1-3 3-5 .375 3-1 0-4 2-5 .286 1-2 1-3 3-5 .375 3-1 0-4 2-5 .286 1-2 1-3 1-6 .143 1-2 0-4 0-8 .000 0-4 0-4 (17-2) 1404 <t< td=""><td>7.0 1.000 3.0 4.0 19-1 7.1 .875 3.1 4.0 18-3 5-2 .714 3.1 2.1 18-2 5-2 .714 3.1 2.1 18-2 5-2 .714 4.0 1-2 16-4 5-3 .625 3.1 2.2 16-5 5-3 .625 3.1 2.2 16-5 4-3 .571 2.1 2.2 16-5 4-3 .571 3.1 1.2 16-4 4-4 .500 2.2 2.2 16-5 4-3 .571 3.1 1.2 16-4 4-4 .500 3.1 1.3 17-4 3-5 .375 3.1 0-4 15-6 2-5 .286 1-2 1.3 15-5 1-6 .143 1-2 0-4 12-8 0-8 .000 0-4 0-4 10-11 an. .272 1484 2 Duke (17-2) 1484</td><td>SEC PCI. HOME AWAY OVERALL PCI. 7-0 1.000 3-0 4-0 19-1 .950 7-1 .875 3-1 4-0 18-3 .857 5-2 .714 3-1 2-1 18-2 .900 5-2 .714 4-0 1-2 16-4 .800 5-3 .625 3-1 2-2 16-5 .762 5-3 .625 3-1 2-2 16-5 .762 4-3 .571 2-1 2-2 16-5 .762 4-3 .571 3-1 1-2 16-4 .800 4-4 .500 2-2 2-2 16-5 .762 4-4 .500 3-1 1-3 17-4 .810 3-5 .375 2-2 1-3 14-7 .667 3-5 .375 3-1 0-4 15-6 .714 2-5 .286 1-2 1-3 15-5<td>SEC PCI. HOME AWAY OVERALL PCI. HOME 7-0 1.000 3-0 4-0 19-1 .950 9-0 7-1 .875 3-1 4-0 18-3 .857 9-1 5-2 .714 3-1 2-1 18-2 .900 10-1 5-2 .714 4-0 1-2 16-4 .800 15-0 5-3 .625 3-1 2-2 16-5 .762 10-1 4-3 .571 2-1 2-2 16-5 .762 10-1 4-3 .571 3-1 1-2 16-4 .800 11-1 4-3 .571 3-1 1-2 16-5 .762 8-2 4-4 .500 2-2 2-2 16-5 .767 8-2 4-4 .500 3-1 1-3 17-4 .810 11-1 3-5 .375 3-1 0-4 15-6 .714 12-1 <td>SEC PCT. HOME AWAY OVERALL PCT. HOME ROAD 7-0 1.000 3-0 4-0 19-1 .950 9-0 4-1 7-1 1.875 3-1 4-0 18-3 .857 9-1 6-1 5-2 .714 3-1 2-1 18-2 .900 10-1 3-1 5-2 .714 4-0 1-2 16-4 .800 15-0 1-3 5-3 .625 3-1 2-2 16-5 .762 10-1 2-3 4-3 .571 2-1 2-2 16-5 .762 10-1 2-3 4-3 .571 3-1 1-2 16-4 .800 11-1 2-3 4-4 .500 2-2 2-2 16-5 .762 8-2 4-2 4-4 .500 3-1 1-3 17-4 .810 11-1 3-3 3-5 .375 3-1 0-4 15-6 .</td><td>SEC PCT. HOME AWAY OVERALL PCT. HOME ROAD NEUTRAL 7-0 1.000 3-0 4-0 19-1 .950 9-0 4-1 6-0 7-1 .875 3-1 4-0 18-3 .857 9-1 6-1 3-1 5-2 .714 3-1 2-1 18-2 .900 10-1 3-1 5-0 5-2 .714 4-0 1-2 16-4 .800 15-0 1-3 0-1 5-3 .625 3-1 2-2 16-5 .762 10-1 2-3 4-1 4-3 .571 2-1 2-2 16-5 .762 8-2 4-2 3-1 4-4 .500 2-2 2-2 16-5 .762 8-2 4-2 3-1 4-4 .500 3-1 1-3 17-4 .810 11-1 3-3 3-0 3-5 .375 3-1 0-4 15-6 .</td></td></td></t<></td>	SEC PCI. HOME AWAY 7-0 1.000 3-0 4-0 7-1 8.75 3-1 4-0 5-2 .714 3-1 2-1 5-2 .714 3-1 2-1 5-2 .714 3-1 2-1 5-3 .625 3-1 2-2 5-3 .625 3-1 2-2 4-3 .571 2-1 2-2 4-3 .571 2-1 2-2 4-4 .500 2-2 2-2 4-4 .500 3-1 1-3 3-5 .375 2-2 1-3 3-5 .375 3-1 0-4 2-5 .286 1-2 1-3 3-5 .375 3-1 0-4 2-5 .286 1-2 1-3 1-6 .143 1-2 0-4 0-8 .000 0-4 0-4 (17-2) 1404 <t< td=""><td>7.0 1.000 3.0 4.0 19-1 7.1 .875 3.1 4.0 18-3 5-2 .714 3.1 2.1 18-2 5-2 .714 3.1 2.1 18-2 5-2 .714 4.0 1-2 16-4 5-3 .625 3.1 2.2 16-5 5-3 .625 3.1 2.2 16-5 4-3 .571 2.1 2.2 16-5 4-3 .571 3.1 1.2 16-4 4-4 .500 2.2 2.2 16-5 4-3 .571 3.1 1.2 16-4 4-4 .500 3.1 1.3 17-4 3-5 .375 3.1 0-4 15-6 2-5 .286 1-2 1.3 15-5 1-6 .143 1-2 0-4 12-8 0-8 .000 0-4 0-4 10-11 an. .272 1484 2 Duke (17-2) 1484</td><td>SEC PCI. HOME AWAY OVERALL PCI. 7-0 1.000 3-0 4-0 19-1 .950 7-1 .875 3-1 4-0 18-3 .857 5-2 .714 3-1 2-1 18-2 .900 5-2 .714 4-0 1-2 16-4 .800 5-3 .625 3-1 2-2 16-5 .762 5-3 .625 3-1 2-2 16-5 .762 4-3 .571 2-1 2-2 16-5 .762 4-3 .571 3-1 1-2 16-4 .800 4-4 .500 2-2 2-2 16-5 .762 4-4 .500 3-1 1-3 17-4 .810 3-5 .375 2-2 1-3 14-7 .667 3-5 .375 3-1 0-4 15-6 .714 2-5 .286 1-2 1-3 15-5<td>SEC PCI. HOME AWAY OVERALL PCI. HOME 7-0 1.000 3-0 4-0 19-1 .950 9-0 7-1 .875 3-1 4-0 18-3 .857 9-1 5-2 .714 3-1 2-1 18-2 .900 10-1 5-2 .714 4-0 1-2 16-4 .800 15-0 5-3 .625 3-1 2-2 16-5 .762 10-1 4-3 .571 2-1 2-2 16-5 .762 10-1 4-3 .571 3-1 1-2 16-4 .800 11-1 4-3 .571 3-1 1-2 16-5 .762 8-2 4-4 .500 2-2 2-2 16-5 .767 8-2 4-4 .500 3-1 1-3 17-4 .810 11-1 3-5 .375 3-1 0-4 15-6 .714 12-1 <td>SEC PCT. HOME AWAY OVERALL PCT. HOME ROAD 7-0 1.000 3-0 4-0 19-1 .950 9-0 4-1 7-1 1.875 3-1 4-0 18-3 .857 9-1 6-1 5-2 .714 3-1 2-1 18-2 .900 10-1 3-1 5-2 .714 4-0 1-2 16-4 .800 15-0 1-3 5-3 .625 3-1 2-2 16-5 .762 10-1 2-3 4-3 .571 2-1 2-2 16-5 .762 10-1 2-3 4-3 .571 3-1 1-2 16-4 .800 11-1 2-3 4-4 .500 2-2 2-2 16-5 .762 8-2 4-2 4-4 .500 3-1 1-3 17-4 .810 11-1 3-3 3-5 .375 3-1 0-4 15-6 .</td><td>SEC PCT. HOME AWAY OVERALL PCT. HOME ROAD NEUTRAL 7-0 1.000 3-0 4-0 19-1 .950 9-0 4-1 6-0 7-1 .875 3-1 4-0 18-3 .857 9-1 6-1 3-1 5-2 .714 3-1 2-1 18-2 .900 10-1 3-1 5-0 5-2 .714 4-0 1-2 16-4 .800 15-0 1-3 0-1 5-3 .625 3-1 2-2 16-5 .762 10-1 2-3 4-1 4-3 .571 2-1 2-2 16-5 .762 8-2 4-2 3-1 4-4 .500 2-2 2-2 16-5 .762 8-2 4-2 3-1 4-4 .500 3-1 1-3 17-4 .810 11-1 3-3 3-0 3-5 .375 3-1 0-4 15-6 .</td></td></td></t<>	7.0 1.000 3.0 4.0 19-1 7.1 .875 3.1 4.0 18-3 5-2 .714 3.1 2.1 18-2 5-2 .714 3.1 2.1 18-2 5-2 .714 4.0 1-2 16-4 5-3 .625 3.1 2.2 16-5 5-3 .625 3.1 2.2 16-5 4-3 .571 2.1 2.2 16-5 4-3 .571 3.1 1.2 16-4 4-4 .500 2.2 2.2 16-5 4-3 .571 3.1 1.2 16-4 4-4 .500 3.1 1.3 17-4 3-5 .375 3.1 0-4 15-6 2-5 .286 1-2 1.3 15-5 1-6 .143 1-2 0-4 12-8 0-8 .000 0-4 0-4 10-11 an. .272 1484 2 Duke (17-2) 1484	SEC PCI. HOME AWAY OVERALL PCI. 7-0 1.000 3-0 4-0 19-1 .950 7-1 .875 3-1 4-0 18-3 .857 5-2 .714 3-1 2-1 18-2 .900 5-2 .714 4-0 1-2 16-4 .800 5-3 .625 3-1 2-2 16-5 .762 5-3 .625 3-1 2-2 16-5 .762 4-3 .571 2-1 2-2 16-5 .762 4-3 .571 3-1 1-2 16-4 .800 4-4 .500 2-2 2-2 16-5 .762 4-4 .500 3-1 1-3 17-4 .810 3-5 .375 2-2 1-3 14-7 .667 3-5 .375 3-1 0-4 15-6 .714 2-5 .286 1-2 1-3 15-5 <td>SEC PCI. HOME AWAY OVERALL PCI. HOME 7-0 1.000 3-0 4-0 19-1 .950 9-0 7-1 .875 3-1 4-0 18-3 .857 9-1 5-2 .714 3-1 2-1 18-2 .900 10-1 5-2 .714 4-0 1-2 16-4 .800 15-0 5-3 .625 3-1 2-2 16-5 .762 10-1 4-3 .571 2-1 2-2 16-5 .762 10-1 4-3 .571 3-1 1-2 16-4 .800 11-1 4-3 .571 3-1 1-2 16-5 .762 8-2 4-4 .500 2-2 2-2 16-5 .767 8-2 4-4 .500 3-1 1-3 17-4 .810 11-1 3-5 .375 3-1 0-4 15-6 .714 12-1 <td>SEC PCT. HOME AWAY OVERALL PCT. HOME ROAD 7-0 1.000 3-0 4-0 19-1 .950 9-0 4-1 7-1 1.875 3-1 4-0 18-3 .857 9-1 6-1 5-2 .714 3-1 2-1 18-2 .900 10-1 3-1 5-2 .714 4-0 1-2 16-4 .800 15-0 1-3 5-3 .625 3-1 2-2 16-5 .762 10-1 2-3 4-3 .571 2-1 2-2 16-5 .762 10-1 2-3 4-3 .571 3-1 1-2 16-4 .800 11-1 2-3 4-4 .500 2-2 2-2 16-5 .762 8-2 4-2 4-4 .500 3-1 1-3 17-4 .810 11-1 3-3 3-5 .375 3-1 0-4 15-6 .</td><td>SEC PCT. HOME AWAY OVERALL PCT. HOME ROAD NEUTRAL 7-0 1.000 3-0 4-0 19-1 .950 9-0 4-1 6-0 7-1 .875 3-1 4-0 18-3 .857 9-1 6-1 3-1 5-2 .714 3-1 2-1 18-2 .900 10-1 3-1 5-0 5-2 .714 4-0 1-2 16-4 .800 15-0 1-3 0-1 5-3 .625 3-1 2-2 16-5 .762 10-1 2-3 4-1 4-3 .571 2-1 2-2 16-5 .762 8-2 4-2 3-1 4-4 .500 2-2 2-2 16-5 .762 8-2 4-2 3-1 4-4 .500 3-1 1-3 17-4 .810 11-1 3-3 3-0 3-5 .375 3-1 0-4 15-6 .</td></td>	SEC PCI. HOME AWAY OVERALL PCI. HOME 7-0 1.000 3-0 4-0 19-1 .950 9-0 7-1 .875 3-1 4-0 18-3 .857 9-1 5-2 .714 3-1 2-1 18-2 .900 10-1 5-2 .714 4-0 1-2 16-4 .800 15-0 5-3 .625 3-1 2-2 16-5 .762 10-1 4-3 .571 2-1 2-2 16-5 .762 10-1 4-3 .571 3-1 1-2 16-4 .800 11-1 4-3 .571 3-1 1-2 16-5 .762 8-2 4-4 .500 2-2 2-2 16-5 .767 8-2 4-4 .500 3-1 1-3 17-4 .810 11-1 3-5 .375 3-1 0-4 15-6 .714 12-1 <td>SEC PCT. HOME AWAY OVERALL PCT. HOME ROAD 7-0 1.000 3-0 4-0 19-1 .950 9-0 4-1 7-1 1.875 3-1 4-0 18-3 .857 9-1 6-1 5-2 .714 3-1 2-1 18-2 .900 10-1 3-1 5-2 .714 4-0 1-2 16-4 .800 15-0 1-3 5-3 .625 3-1 2-2 16-5 .762 10-1 2-3 4-3 .571 2-1 2-2 16-5 .762 10-1 2-3 4-3 .571 3-1 1-2 16-4 .800 11-1 2-3 4-4 .500 2-2 2-2 16-5 .762 8-2 4-2 4-4 .500 3-1 1-3 17-4 .810 11-1 3-3 3-5 .375 3-1 0-4 15-6 .</td> <td>SEC PCT. HOME AWAY OVERALL PCT. HOME ROAD NEUTRAL 7-0 1.000 3-0 4-0 19-1 .950 9-0 4-1 6-0 7-1 .875 3-1 4-0 18-3 .857 9-1 6-1 3-1 5-2 .714 3-1 2-1 18-2 .900 10-1 3-1 5-0 5-2 .714 4-0 1-2 16-4 .800 15-0 1-3 0-1 5-3 .625 3-1 2-2 16-5 .762 10-1 2-3 4-1 4-3 .571 2-1 2-2 16-5 .762 8-2 4-2 3-1 4-4 .500 2-2 2-2 16-5 .762 8-2 4-2 3-1 4-4 .500 3-1 1-3 17-4 .810 11-1 3-3 3-0 3-5 .375 3-1 0-4 15-6 .</td>	SEC PCT. HOME AWAY OVERALL PCT. HOME ROAD 7-0 1.000 3-0 4-0 19-1 .950 9-0 4-1 7-1 1.875 3-1 4-0 18-3 .857 9-1 6-1 5-2 .714 3-1 2-1 18-2 .900 10-1 3-1 5-2 .714 4-0 1-2 16-4 .800 15-0 1-3 5-3 .625 3-1 2-2 16-5 .762 10-1 2-3 4-3 .571 2-1 2-2 16-5 .762 10-1 2-3 4-3 .571 3-1 1-2 16-4 .800 11-1 2-3 4-4 .500 2-2 2-2 16-5 .762 8-2 4-2 4-4 .500 3-1 1-3 17-4 .810 11-1 3-3 3-5 .375 3-1 0-4 15-6 .	SEC PCT. HOME AWAY OVERALL PCT. HOME ROAD NEUTRAL 7-0 1.000 3-0 4-0 19-1 .950 9-0 4-1 6-0 7-1 .875 3-1 4-0 18-3 .857 9-1 6-1 3-1 5-2 .714 3-1 2-1 18-2 .900 10-1 3-1 5-0 5-2 .714 4-0 1-2 16-4 .800 15-0 1-3 0-1 5-3 .625 3-1 2-2 16-5 .762 10-1 2-3 4-1 4-3 .571 2-1 2-2 16-5 .762 8-2 4-2 3-1 4-4 .500 2-2 2-2 16-5 .762 8-2 4-2 3-1 4-4 .500 3-1 1-3 17-4 .810 11-1 3-3 3-0 3-5 .375 3-1 0-4 15-6 .

RECEIVING VOTES: MICHIGAN 129, Maryland 116, Utah St. 99, Clemson 92, Arizona 47, Saint Mary's 45, Gonzaga 34, TEXAS 22, Creighton 12, BAYLOR 8, New Mexico 4, VCU 4, West Virginia 3, OKLA-HOMA 2, Bradley 1, UCLA 1.

(14-6)

131

25 Clemson

25 UConn

SEC SCHED		HO	GS RANK	INC	
SATURDAY, FEBRUARY 1	ту	ст	WEEK	AP	
Florida at Tennessee	ESPN	11:00a	Preseason	16	
Missouri at Mississippi State	SEC	12:00p	Nov. 11	18	
Auburn at Ole Miss	ESPN	1:00p	Nov. 18	20	
Vanderbilt at Oklahoma	SEC	2:30p	Nov. 25	19	
Georgia at Alabama	ESPN2	3:00p	Dec. 2	RV (#27)	
Texas at LSU Texas A&M at South Carolina	SEC SEC	5:00p 7:30p	Dec. 9	RV (#31)	
Arkansas at Kentucky	ESPN	8:00p	Dec. 16	RV (#27)	
			Dec. 23	23	
TUESDAY, FEBRUARY 4	TV	CT	Dec. 30	23	
Vanderbilt at Florida	SEC	6:00p	Jan. 6	RV (#28)	
Kentucky at Ole Miss Oklahoma at Auburn	ESPN SEC	6:00p 8:00p	Jan. 13		
	JLC	0.000	Jan. 20		
WEDNESDAY, FEBRUARY 5	TV	CT	Jan. 27		
Missouri at Tennessee	SEC	6:00p			
LSU at Georgia	SEC	8:00p			
Arkansas at Texas	ESPN2	8:00p			

RECEIVING VOTES: MICHIGAN 67; Gonzaga 55; Maryland 50; VANDERBILT 44; Saint Mary's 41; Arizona 41; Utah State 22; Creighton 18; West Virginia 17; GEOR-GIA 6; BAYLOR 4; New Mexico 3; UC Irvine 1

17-4

96

LACT THE H

HOC	GS RANKI	NG BY WE	EK
WEEK	AP	COACH	NET
Preseason	16	16	No Poll
Nov. 11	18	21	No Poll
Nov. 18	20	24	No Poll
Nov. 25	<u>19</u>	21	No Poll
Dec. 2	RV (#27)	RV (#33)	51
Dec. 9	RV (#31)	RV (#42)	49
Dec. 16	RV (#27)	RV (#32)	47
Dec. 23	23	RV (#29)	47
Dec. 30	23	RV (#27)	43
Jan. 6	RV (#28)	RV (#39)	40
<u>Jan. 13</u>			49
Jan. 20			57
<u>Jan. 27</u>			57

			Pankin		ARKANSAS IN THE POLL	
As ()verall		A	N	Last Meeting	Last Win
As #1	16-4	8-0	6-2	2-2		Same
As #2	38-4	17-1	7-0	14-3	W, 76-72 vs #2 Duké @NCAA (4/4/94)	Same
As #3	29-5	13-0	10-5	6-0	W, 97-79 vs Tennessee (1/7/95)	Same
As #4	13-2	8-0	3-2	2-0	W, 94-71 at Missouri (12/3/94)	Same
As #5	13-8	1-1	2-4	10-3	L (OT), 95-93 vs #3 Kentucky @SEC (3/12/95)	69-58 vs #20 Alabama @SEC (3/11/95)
As #6	18-3	6-0	5-0	7-3	L, 89-78 vs #1 UCLA @NCAA (4/3/95)	75-68 vs #4 N. Carolina @NCAA (4/1/95)
As #7	18-1	4-0	7-0	7-1	W, 68-66 vs Auburn (3/4/95)	Same
As #8	9-10	6-1	1-5	2-4	L, 78-71 vs LSU @SEC (3/13/21)	70-64 vs Missouri @SEC (3/12/21)
As #9	27-7	7-1	6-2	15-4	L, 60-57 at LSU (12/28/22)	88-78 vs Oklahoma (12/10/22) @ Tulsa
As #10		11-1	2-1	7-2	W, 85-51 vs UNC Asheville (12/21/22)	Same
As #11		12-2	6-4	4-0	W, 99-58 vs San Jose St (12/03/22)	Same
As #12		11-0	8-5	2-4	L, 88-66 vs Oklahoma (12/11/21)	86-66 vs Charlotte (12/8/21)
As #13		12-1	3-5	3-0	L, 72-59 at #22 Auburn (1/7/23)	74-68 vs #20 Missouri (1/4/23)
As #14		16-1	8-2	8-3	L, 78-72 vs UNCG (11/17*23)	86-77 vs Old Dominion (11/13/23)
As #15		4-2	9-2	3-2	L, 97-84 at Vanderbilt (1/14/23)	90-68 vs Tennessee State (11/17/00)
As #16		13-0	3-4	2-2	L, 72-67 vs Baylor @ Dallas (11/09/24)	Same
As #17		5-0		****8-7	W, 69-78 vs #9 Duke @NCAA (3/26/22)	74-68 vs #1 Gonzaga @NCAA (3/24/22)
As #18		*11-4	8-4	2-1	W, 65-49 vs Troy (11/13/24)	Same
As #19		9-2	3-3	5-3		109-35 vs UMES (11/25/24)
As #20		**13-0		***13-6	W, 79-67 vs Little Rock (11/22/24)	Same
As #21		3-0	0-1	3-3	L, 87-78 vs #15 N. Carolina @NCAA (3/21/15)	
As #22		4-1	2-3	2-1		84-79 (OT) vs Miss State @SEC (3/6/99)
As #23		5-0	2-2	0-0	L, 76-52 vs #1 Tennessee (1/4/25)	58-48 vs #16 Tennessee (2/19/22)
As #24		4-0	3-0	0-1	L, 89-81 vs Hofstra @ NLR (12/18/21)	Same
<u>As #25</u>		6-0	0-3	0-1	W, 69-57 vs Ole Miss (01/21/23)	Same
TOT.	446-135	209-18	110-61	127-56	L, 76-52 at #1 Tennessee (1/4/25)	92-62 vs Oakland (12/30/24)
			Dent		ANSAS VERSUS THE P Poll unless "*" indicating only ranked in t	

92-62 vs Oakland (12/30/24)

ARKANSAS VERSUS THE POLLS

	Ranking in AP Poll unless "*" indicating <u>only ranked</u> in the Coaches Poll									
	Dverall	H	A	N	Last Meeting	Last Win				
Vs #1	3-12	1-2	0-3	2-7	L, 76-52 at Tennessee (1/4/25)	74-68 vs Gonzaga @NCAA (03/24/22)				
Vs #2	6-9	5-2	0-6	1-1	L, 86-83 at Alabama (2/25/23)	Same				
Vs #3	0-15	0-1	0-3	0-11	L, 81-72 vs Baylor @ NCAA (3/29/21)					
Vs #4	6-13	2-3	1-7	3-3	W, 72-71 vs Kansas @ NCAA (3/18/23)	Same				
Vs #5	4-4	4-1	0-1	0-2	W, 74-71 vs Texas A&M (1/27/16)	Same				
Vs #6	7-12	4-4	0-5	3-3	L, 63-57 vs Kentucky (1/27/24)	75-73 vs Kentucky (2/26/22)				
Vs #7	2-5	2-0	0-1	0-4	W, 80-75 vs Duke *11/29/23)	Same				
Vs #8	3-7	2-2	1-3	0-2	L, 71-63 vs Florida (1119/25)	88-61 vs Alabama (1/6/07)				
Vs #9	2-6	0-0	1-4	1-2	L, 78-69 vs Duke @NCAA (3/26/22)	91-82 vs Arizona @NCAA (4/2/94)				
Vs #10	5-6	2-2	2-1	1-3	L, 88-65 vs UConn @NCAA (03/23/23)	(OT), 86-81 at Missouri (2/13/21)				
Vs #11	5-8	2-2	1-4	2-2	L (OT), 79-76 vs Auburn (2/4/20)	104-93 vs Missouri (12/5/95)				
Vs #12	7-10	2-2	2-5	*3-3		Same				
Vs #13	6-4	3-0	0-2	3-2	L, 78-74 at Tennessee (3/5/22)	87-85 vs Kentucky (1/14/14)				
Vs #14		3-2	0-3	3-3	W, 89-87 vs Michigan (12/10/24)	Same				
Vs #15	3-5	3-0	0-2	0-3	L, 87-78 vs N. Carolina @NCAA (3/21/15)	98-88 vs Mississippi State (1/7/12)				
Vs #16	4-9	2-2	0-6	2-1	L, 92-88 OT at Alabama (3/9/24)	Same				
Vs #17	4-4	1-2	1-1	2-1	L, 67-64 at Baylor (1/28/23)	(OT), 78-74 vs San Diego St (11/23/22)				
Vs #18	5-8	1-2	2-3	2-3	L, 67-61 vs Texas A&M @SEC (3/10/23)	80-73 at Ole Miss (1-31-10)				
Vs #19	8-4	3-1	3-1	2-2	L, 79-70 vs Oklahoma @ Tulsa (12/9/23)	90-89 at LSU (2/2/19)				
Vs #20		5-2	1-2	5-1	W, 74-68 vs Missouri (1/5/23)	Same				
Vs #21	5-3	2-1	1-0	2-2	W, 68-66 vs TX Tech @NCAA (3/21/21)	Same				
Vs #22		4-1	0-2	0-0	L, 72-59 at Auburn (1/7/23)	(OT), 77-76 vs Kentucky (2/23/11)				
Vs #23		1-3	0-3	2-2	L, 73-66 vs Ole Miss (1/8/25)	106-92 (OT) vs LSU (3/3/92)				
Vs #24		1-2	*0-1	*1-1	*L, 90-59 at Alabama (1/16/21)	*86-72 vs Indiana @NCAA (3/21/08)				
<u>Vs #25</u>		*3-3	*0-1	1-2	<u>L, 83-51 vs Auburn (1/6/24)</u>	<u>82-74 vs Vanderbilt (1/31/12)</u>				
TOT.	115-179	58-42	16-70	41-67	L, 71-63 vs #8 Florida (1/11/25)	89-87 vs #14 Michigan @ NYC (12/10/24)				

RANKED ARKANSAS VERSUS RANKED OPPONENT

Overall H A N 48-53 18-5 4-17 26-31 LAST TIME: #23 ARK at #1 TENN - L, 76-52 (1/4/25) LAST W LAST W at Home: #13 ARK v #20 MIZ - W, 74-68 (01/04/23) LAST W on Road: #10 ARK at #18 BAMA - W, 86-80 (2/15/95) LAST W on Road: #10 ARK at #18 BAMA - W, 86-80 (2/15/95) LAST W: 74-68 v #20 MIZ (01/04/23)

LASI W VS Neutral: #9 ARK VS #1	/ AZIECS - W, 78-74 (OT) (11/23/22)
AAA WAN AR TAD AF	LAGT THE HAAA WAN TO TAD AF

	AST TI									OGS W		STO	25
	• HON			۱D •	• NEUTR				ME •	• RO		 NEUTR 	
#1:	Miss State	3/5/94	LSU	3/2/94	Georgetown		#1:	Auburn	2/9/22		(0-2)	Gonzaga	3/124/22
#2:	NW (La) St	12/4/93	Baylor	1/26/91	Duke	4/4/94	#2:	Florida	2/5/13		(0-6)	UCLA	3/16/78
#3:	Tennessee	1/7/95	Ole Miss	1/4/95	lowa	12/30/94	#3:		(0-1)	•	(0-3)	••	(0-11)
#4:	Jackson St.		Missouri	12/03/94	SMU	3/2/78	#4:	Oklahoma		Kentucky		Kansas	3/18/23
#5:	Miss State	1/11/95	Tennessee		Alabama	3/11/95	#5:	Texas A&M		•	(0-1)	••	(0-2)
#6:	Montevallo	2/5/94	UAB	1/27/90	N. Carolina	4/1/95	#6:	Kentucky	2/26/22		(0-5)	Duke	4/4/94
#7:	Auburn		Florida	2/28/95	Texas	3/24/90	#7:	Duke	11/29-23		(0-1)		(0-4)
#8	Montevallo	2/25/95	LSU	2/22/95	Missouri	3/12/21	#8	Alabama	1/6/07	Kentucky	1/25/92		(0-1)
#9 :	Oklahoma	12/10/22	S. Carolina	1/21/95	San Diego St	. 11/23/22	#9 :	-		Arizona		Arizona	4/2/94
#10:	UNCA	12/21/22	Alabama	2/15/95	Oral Roberts	s 3/27/21	#10:	Florida	2/18/06	Missouri	2/13/21	LSU	3/11/00
#11:	San Jose St	12/03/22	S. Alabama	11/29/89	Alabama St.	12/2/91	#11:	Missouri	12/5/95	Texas	2/1/79	Missouri	11/28/80
#12:	Charlotte		S. Carolina			12/26/97		Texas	2/6/82	LSU		Fresno St.	11/29/97
#13:	Missouri		S. Carolina		San Diego S	t. 12/3/81	#13:	Kentucky	1/14/14		(0-1)	Virginia	3/26/95
#14:	Old Dominion	11/13/23	Alabama	2/13/93	St. John's	3/20/93	#14:	Auburn	2/27/18		(0-3)	Michigan	12/10/24
#15:	Tenn State	11/27/00	Miss State	1/31/98	LSU	03/11/22	#15:	Miss State			(0-2)		(0-3)
#16:	Lipscomb	11/07/24	S. Alabama	12/30/91	Tennessee	3/6/98	#16:	Tennessee	2/19/22		(0-4)	Florida	3/10/06
#17:	SE Mo. State	11/27/82	Florida	2/6/93	Gonzaga	3/24/22	#17:	Ole Miss	2/5/10	Kentucky	2/27/14	San Diego S	t 11/23/22
#18:	Troy	11/13/24	Florida	2/22/22	VCU	11/18/07	#18:	Vanderbilt	3/1/08	Ole Miss	1/31/10	Vanderbilt	3/14/08
#19:	UMES	11/25/07	Wake Forest	12/23/98	N. Mexico St.	. 11/21/98	#19:	Auburn	3/5/00	LSU	2/2/19	Alabama	3/21/91
#20:	Little Rock	11/18/24	LSU	1/2/99	Stanford	11/22/23	#20	Missouri	1/05/23	Alabama	2/28/01	Marquette	3/16/96
#21:	North Texas	12/05/00		(0-1)	Wofford	3/19/15	#21:	Texas A&M	2/17/18	S. Carolina	2/15/17	Texas Tech	3/21/21
#22:	Providence	1/23/99	Memphis	1/10/98	Miss State	3/6/99	#22	Kentucky	2/23/11		(0-1)		
#23:	Tennessee	2/19/22	Missouri	2/15/22		(0-1)							
#24:	Florida	2/16/21	Ole Miss	2/14/15			#24	UAB	1/2/00		(0-1*)	Indiana *	3/21/08
#25:	lona	11/30/14		(0-1)		(0-1)	#25	Vanderbilt	1/31/12		(0-0)	Syracuse	3/19/95

VERSUS 2024-25 OPPONENTS

NON-CONFERENCE

School	Gms	Series Record	Strk	Н	Α	N	Last Meeting
Baylor	146	Arkansas Leads, 96-50	L4	53-11	37-33	6-6	N - L, 72-67 (11/09/24) @ Dallas
Central Arkansas	9	Arkansas Leads, 9-0	W9	5-0	3-0	1-0	N - W, 8-57 (12/14/24) @ NLR
Illinois	7	Arkansas Trails, 1-6	L1		0-1	1-5	N - L, 90-77 (11/28/24) @ KC
Little Rock	2	Arkansas Leads, 2-0	W2	2-0			H - W, 79-67 (11/22/24)
Lipscomb	5	Arkansas Leads, 4-0	W4	3-0		1-0	H - W, 76-60 (11/06/24)
UMES	2	Arkansas Leads, 2-0	W2	2-0			H - W, 109-35 (01/02/24)
Miami	2	Series Tied, 1-1	W1		1-0	0-1	A - W, 76-73 (12/03/24)
Michigan	8	Series Tied, 4-4	W1	2-0	0-2	2-2	N - W, 89-87 (12/10/24) @ NYC
North Carolina A&T	4	Arkansas Leads, 4-0	W4	3-0		1-0	H - W, 95-67 (12/21/24)
Oakland	3	Arkansas Leads, 3-0	W3	3-0			H - W, 92-62 (12/30/24)
Pacific	1	Arkansas Leads, 2-0	W1	1-0			H - W, 91-72 (11/18/24)
UTSA	7	Arkansas Leads, 7-0	W7	4-0	1-0	2-0	H - W, 75-60 (12/07/24)
Troy	7	Arkansas Leads, 6-1	W5	4-1		2-0	H - W, 65-49 (11/13/24)

SOUTHEASTERN CONFERENCE

School	Gms	Series Record	Strk	Н	Α	Ν	Last Meeting
Alabama • SEC Only	68 58	Arkansas Leads, 36-32 Series Tied, 29-29	L3	20-7 20-7	8-23 8-21	8-2 1-1	A - L, 86-83 (02/25/23)
Auburn • SEC Only	60 59	Arkansas Leads, 38-22 Arkansas Leads, 38-21	L1	23-6 23-6	13-15 13-15	2-1 2-0	H - L, 83-51 (01/06/24)
Florida • SEC Only	43 SAME	Arkansas Trails, 15-28	L2	10-8	3-15	2-5	H - L, 71-63 (01/11/25)
Georgia • SEC Only	45 SAME	Arkansas Leads, 28-17	W2	15-3	6-11	6-3	H - W, 68-65 (01/23/25)
• SEC Only	50 45	Arkansas Trails, 14-36 Arkansas Trails, 14-32	L3	8-10 8-10	5-16 5-14	1-10 <i>1-8</i>	A - L, 111-102 (03/02/24)
LSU • SEC Only	80 71	Arkansas Leads, 43-37 Arkansas Leads, 39-32	L1	24-8 23-8	13-22 1221	6-7 3-3	A - L, 78-74 (01/15/25)
Ole Miss • SEC Only	87 58	Arkansas Leads, 52-35 Arkansas Leads. 30-29	L2	18-12 18-11	10-21 10-19	24-2 1-0	H - L, 66-73 (01/09/25)
Mississippi State • SEC Only	69 60	Arkansas Leads, 35-34 Series Tied, 30-30	L2	23-9 22-8	7-24 6-22	5-1 2-0	A - L, 77-67 (02/18/24)
Missouri • SEC Only	63 26	Arkansas Leads, 35-28 Arkansas Leads, 16-10	L1	19-10 9-2	1 3-18 5-8	2-0 1-0	A - L, 83-65 (01/18/25)
Oklahoma • SEC Only	32 1	Arkansas Leads, 17-15 Arkansas Trails, 0-1	L2	8-5 <i>0-1</i>	3-8 0-0	6-2 <i>0-0</i>	H - L, 65-62 (01/25/25)
South Carolina • SEC Only	39 SAME	Arkansas Leads, 23-16	L1	12-6	8-8	3-2	H - L, 77-64 (01/20/24)
Tennessee • SEC Only	49 45	Arkansas Trails, 22-27 Arkansas Trails, 19-26	L4	12-5 12-5	4-17 4-17	6-5 <i>3-4</i>	A - L, 75-52 (01/014/25)
Texas • SEC Only	169 -	Arkansas Leads, 87-68	L1	46-22	27-42	14-4	N - L, 73-71 OT (11/09/18)
Texas A&M • SEC Only	169 23	Arkansas Leads, 108-61 Arkansas Leads 13-10	W2	62-15 10-1	39-40 3-7	7-6 0-2	A - W, 78-71 (02/20/24)
Vanderbilt • SEC Only	44 42	Arkansas Leads, 29-15 Arkansas Leads 28-14	L3	16-5 15-5	8-9 8-8	5-1 5-1	H - L, 85-82 (02/27/24)

0٧

Rec

Opponent

Alabama

Arizona State

Cal St-Fullerton

Arizona

Baylor

Bucknell Butler

Cincinnati Colgate

Connecticut

Georgia State

Gonzaga Holy Cross

Illinois Indiana Indiana State

lowa

1 SU

Kansas

Kansas State Kentucky

Louisville

Marquette UMass

Memphis Mercer

Michigan

Miami (Fla.)

Lovola-Marvmount 1-

Davton

Duke Georaetown

AT THE SEC TOURNEY 30-30

1st Rd:		
2nd Rd:		2-2
Quarterfi	nal [.]	
		1-6
F IIIdI		1-0
DECUDU	RV	OPPONENT
		Last Meeting
Alabama	1-1	1995, W, 69-58 (Semis)
Auburn	2-0	2023, W, 76-73 (2nd)
Florida	2-5	2019, L, 66-50 (2nd)
Georgia	6-3	2015, W, 60-49 (Semis)
Kentucky	1-9	2017, L, 82-65 (Final)
LSU	3-3	2022, W, 79-67 (Semis)
Ole Miss	1-0	2017, W, 73-72 (Quart)
Mississippi State	2-0	2007. W. 81-72 (Semis)
Missouri	1-0	2021, W. 70-64 (Quart)
Oklahoma		
South Carolina	3-2	2018. W. 69-64 (2nd)
Tennessee	3-4	2018. L. 84-66 (Semis)
Texas		2010, 2, 01 00 (301113)
Texas A&M	0-2	2023, L, 67-61 (Quart)
Vanderbilt	5-1	2020, W, 86-73 (1st)





AT	THE NCAA	TOURNEY	
/erall:			50-35
1st Rd:			19-8
2nd Rd:			12-10

Sweet 16: .8-6 Elite 8 .6-5 Final Four 2-4 Championship: .1-1 Regional/Final Consolations: 2-1

	RECORD BY OPPONENT							
Record	Last Meeting	Opponent	Record	Last Meeting				
1-0	1991, W, 93-70 (Sweet 16)	Murray State	1-0	1992, W, 80-60 (1st)				
1-0	1994, W, 91-82 (Final 4)	Nebraska	1-0	1998. W, 74-65 (1st)				
1-0	1991, W, 97-90 (2nd)	New Mexico State		2022, W, 53-48 (2nd)				
0-1	2021, L, 81-72 (Elite 8)	Notre Dame	1-0	1979, W, 71-69 (Final 4)				
0-1	2006, L, 59-55 (1st)	North Carolina	2-4	2017, L, 72-65 (2nd)				
0-1	2018, L, 79-62 (1st)	N.C. A&T	1-0	1994, W, 94-79 (1st)				
1-0	1979, W, 61-58 (Elite 8)	Oklahoma State	0-2	1958. L, 65-4 (Sweet 16)				
0-1	1958, L, 97-62 (Final 4 con)	Oral Roberts	1-0	2021, W, 72-70 (Sweet 16)				
1-0	2021, W, 85-68 (1st)	Oregon	1-0	1945, W, 79-76 (Elite 8)				
0-1	2023, L, 88-65 (Sweet 16)	Oregon State	0-1	1949, L, 56-38 (Elite 8)				
1-0	1990, W, 86-84 (2nd)	Penn State	1-0	1996, W, 86-80 (1st)				
1-2	2022, L, 78-69 (Elite 8)	Princeton	1-0	1990, W, 68-64 (1st)				
1-1	2001, L, 63-61 (1st)	Purdue	1-0	1983, W, 78-68 (2nd)				
1-0	1991, W, 117-76 (1st)	St. John's	1-1	1993, W, 80-74 (2nd)				
1-0	2022, W, 74-68 (Sweet 16)	Seton Hall	1-0	2017, W, 77-71 (1st)				
1-0	1993, W, 94-64 (1st)	Siena	1-0	1999, W, 94-80 (1st)				
1-0 1-0	2023, W, 73-74 (1st)	Southern Cal	0-1 1-0	2007, L, 77-60 (1st) 1995, W. 96-94 OT (2nd)				
1-0 0-1	2008, W, 86-72 (1st) 1979, L, 73-71 (Elite 8)	Syracuse Texas	1-0 1-0	1995, W, 96-94 01 (210) 1990, W. 88-85 (Elite 8)				
1-1	1979, L, 13-77 (Ente 8) 1999, L, 82-72 (2nd)	Texas Southern	1-0	1990, W, 88-85 (Eitle 8) 1995, W. 79-78 (1st)				
1-1	2023, W, 72-71 (2nd)	Texas Tech	1-0	2021, W. 68-66 (2nd)				
0-2	1982, L, 65-64 (2nd)	Tulsa	1-0	1994. W. 103-84 (Sweet 16)				
0-1	1979, L. 64-59 (Final 4)	UCLA	1-1	1995, L. 89-78 (Final)				
0-1	1981, L. 75-56 (Sweet 16)	Utah	0-1	1998, L. 69-65 (2nd)				
2-2	1989, L, 93-74 (2nd)	Vermont	1-0	2022, W. 75-71 (1st)				
t 1-0	1989, W. 120-101 (1st)	Villanova	0-1	1988. L. 82-74 (1st)				
1-0	1996, W. 65-56 (2nd)	Virginia	1-1	1995, W. 68-61 (Elite 8)				
0-1	1996, L, 79-63 (Sweet 16)	Wake Forest	0-1	1977, L, 86-80 (1st)				
1-1	1995, W. 96-91 OT (Sweet 16)	Washington State	0-1	1941, L. 64-53 (Final 4)				
1-0	1981, W, 73-67 (1st)	Weber State	2-0	1980, W, 74-63 (2nd)				
0-1	2000, L, 75-71 (1st)	Wofford	1-0	2015, W, 56-53 (2nd*)				
1-0	1994, W, 76-68 (Elite 8)	Wyoming	2-0	1949, W, 61-48 (Reg con)				



PROHOGS AROUND THE WORLD

Adrio Bailey NH Ostrava (Czech Republic) Jaylen Barford Patrick Beverley Coty Clarke Jeantal Cylla Jeremiah Davenport Tamis PN'(Serbia) El Ellis Jalen Graham Dusty Hannahs Kamani Johnson Joe Johnson Chandler Lawson Chris Lykes Daryl Macon

Rashad Madden

Keyon Menifield

Janerro Pargo

Michael Qualls

Charles Thomas

Dustin Thomas

Sonny Weems

Justin Smith

Jalen Tate

JD Notae

Reggio Emilia (Italy) Hapoel Shlomo (Israel) Shimane Susanoo Magic (Japan) Selenge Bodons Sukhbaatar (Mongolia) Iowa Wolves (G League) Hapoel Eilat (Israel) Hapoel Eilat (Israel) Memphis Hustle (G League) Triplets (USA BIG3) Orbi (Georgia) Spirou Basket Charleroi (Belgium) Maccabi Playtika Tel-Aviv (Israel) Doxa Lefkadas (Greece) Texas Legends (G League) Sportinvest Trapani (Italy) Triplets (USA BIG3) Borneo (Indonesia) Hapoel Bank Yahav (Israel) Castello (Spain) Regatas (Argentina) Haremspor (Turkey) Shenzhen Leopards (China)





ON-COURT SUCCESS

A "players-first" coach whose biggest goal is helping people reach their dreams, John Calipari, a Naismith Memorial Basketball Hall of Famer, has guided six teams to the Final Four, led one to a national championship and helped 58 players earn selection in the NBA Draft during his 32-year college coaching career

Calipari took UMass to the Final Four in 1996, guided Memphis to the National Championship game in 2008 and led Kentucky to four Final Fours - including the 2012 National Championship, to become only the second coach in NCAA history to lead three different schools to the Final Four. He has racked up more than 850 on-court victories, 23 NCAA Tournament appearances, six Final Fours and numerous National Coach of the Year honors

At every collegiate stop, Calipari's career has been successful throughout, but his 10-year stretch at Kentucky (2009-19) was among the best decades in NCAA history, reaching four Final Fours (with a 2012 championship and 2014 national runner-up), seven Elite 8 berths and nine trips to the Sweet 16.

The 2015 campaign was highlighted by Coach Cal directing the first ever college basketball team to own a 38-0 record (before falling in the Final Four) and became one of just three coaches to make four Final Fours in a five-year span. At the end of that 2015 season, Calipari became the 96th coach to join the Naismith Memorial Basketball Hall of Fame.

Coach Cal bas led three teams to an NCAA-record 38 wins on the court in a season (once at Memphis and twice at Kentucky) led the NCAA in wins six times (at least once at UMass, Memphis and Kentucky) and tallied 29, 20-win seasons (including 11 30-win campaigns). With his sustained success, Coach Cal received the John R. Wooden Award Legends of Coaching honor in 2024.

While building a program out of obscurity at UMass and returning Memphis and Kentucky to national contenders, he has totaled the second-most wins in NCAA history in the first 20 years of a college coaching career.

PLAYER SUCCESS

Quite honestly, though, Calipari's on-court success overshadows a much more significant picture.

In his goal to lead a players-first program, he has helped 61 young men realize their dreams by earning NBA Draft selections. He has had four No. 1 overall picks, which are more than any other coach, and a total of 43 first-round picks. In 2010, he had a record five first-round draft picks. Two years later, six of his players heard their names called at the 2012 draft, the most in the two-round draft era. Them in 2015, Cal would have six picks again, including a record-tying four lottery selections.

Calipari's players have entered the league NBA-ready. His players have garnered 39 All-Star selections, including a record-breaking seven in 2024, with Anthony Davis winning the game's MVP honor in 2017. Derrick Rose was named NBA MVP in 2011. Nine of his players have been tabbed All-NBA (16 times), three have been named NBA Rookie of the Year and 18 players have made the NBA All-Rookie teams. He is the only coach in history to have a player win each of the NBA's major honors: MVP, Rookie of the Year, Most Improved Player, Sixth Man of the Year and Clutch Player of the Year

While producing top-noth talent, Calipari has stressed academics at each of his stops. At UMass, nearly 80% of his players graduated. Seventeen of his last 20 seniors at Memphis earned their bachelor's degrees. All 33 players at UK who were eligible to graduate by the end of their senior years walked away with a diploma in hand, including five players who earned their degree in just three years. Calipari's teams routinely have posted a combined team grade-point average of 3.0 or better.

COMMUNITY SUCCESS

Calipari has raised millions of dollars to help the lives of those in need. He has had a particular passion to assist those impacted by natural disasters. For instance, in 2010, he used a telethon to raise more than \$1 million for victims of the devastating earthquake in Haiti. He followed that up with telethons in 2012, raising \$1 million for victims of Superstorm Sandy, in 2017 for victims of Hurricane Harvey, played a leading role in the "Kentucky United" efforts that generated more than \$5 million for victims of devastating tornadoes in Western Kentucky in 2021, and raised nearly \$4 million with the Kentucky Flood Relief Telethon and open practice at Rupp Arena in 2022.

Calipari launched his THE CALIPARI FOUNDATION in 2012 and has worked with several key partners to donate more than \$1.5 million, a figure that does not include matching funds that have been contributed from individuals and corporations. In 2013, Calipari initiated hosting an annual alumni weekend around his basketball fantasy experience with the intent to raise money for charity. After generating \$350,000 for selected organizations and charities during the inaugural game, the weekend has generated millions of dollars for charity since its inception.

In 2019, when federal workers were without pay due to a government shutdown, he, his wife and his foundation assisted workers with financial help and grocery gift cards. He and his wife, Ellen, teamed up with Fayette County Public Schools to help families in need during the COVID-19 pandemic.

Additional efforts include spearheading the creation of the JOHN MCLENDON MINORITY LEADERSHIP INITIATIVE, a nationwide coach-driven initiative to provide minorities a jump-start to their careers through practical experiences, opportunities to build their network and instilling the values of John McLendon: integrity, education, leadership and mentorship. Participants in the initiative will be known as MITE Future Leaders

He was awarded the Jefferson Award for Outstanding Public Service in Sports by Multiplying Good in 2022. For more than 50 years, Multiplying Good has honored those who put others first. Those receiving the Jefferson Award are empowered to do more, while their stories of ex traordinary public service inspire others to action. It is an award that underscores impact. He earned the Race Amity Medal of Honor in 2023. **OTHER SUCCESS**

In 2017, Coach Cal was named the head coach of the 2017 USA Basketball Men's U19 World Cup Team, which finished third at the 2017 FIBA U19 World Cup in Cairo. Also, he won gold as head coach of the 2012Dominican Republic team at the Centrobasket Championship.

Author of five books, including the New York Times Best Seller "Players First: Coaching from the Inside Out," Calipari is a master of communication and maximizing talent. He lives by the motto that "it's never a matter of how far you have fallen, but instead it's about how high you bounce back."

CALIPARI COMPOSITE COACHING RECORD Cont

Avorall

			Uvciali	UUIII .
COLLEGIATE		32 Years	867-271	407-137
UMass	1988-96	8 years	193-71	91-41
Memphis	2000-09	9 years	252-69	117-25
Kentucky	2009-24	15 years	410-123	196-65
ARKANSAS	2024-pres.	1st year	12-8	1-6
PROFESSIONAL		3 Years	72-112	
New Jersey	1996-99	3 years	72-112	
INTERNATIONAL		3 Years	20-8	
Dominican Republic	2011-12	2 years	15-7	
USA U-19	2017	1 year	5-1	
	041104	NUCLE		


Hometown: Moon Township, Pa. (Moon Area HS, 1978) Collegiate Career: UNC Wilmington (1978-80); Clarion (1980-82) Alma Mater: Clarion State, 1982 (Business Marketing) Family: Wife: Ellen. Children: Erin, Megan, Brad

COACHING CAREER

- Kansas (Associate Assistant Coach) 1982-85
- 1985-88 Pittsburgh (Assistant Coach)
- 1988-96 UMass (Head Coach)
- New Jersey Nets (Head Coach & Exec. VP of BB Ops) 1996-99 1999-00
- Philadelphia 76ers (Assistant Coach) 2000-09 Memphis (Head Coach)
- 2000-24 Kentucky (Head Coach)
- 2024-pres. Arkansas (Head Coach)

COACHING AWARDS

- 2024 John R. Wooden Award "Legends of Coaching" honor President of the NABC Board of Directors (2024-25)
- 2023 Race Amity Medal of Honor
- 2022 Jefferson Award for Outstanding Public Service in Sports
- 2022 Conference USA Hall of Fame
- 2021 NABC Guardians of the Game Pillar Award Inclusion NABC District 20 Coach of the Year USBWA District IV Coach of the Year
- 2020 SEC Coach of the Year (Coaches)
- 2019 The Sporting News Coach of the Decade
- 2018 Naismith Hall of Fame 'Service Above Self' Honoree NABC Metropolitan Award
- 2015 Naismith Memorial Basketball Hall of Fame Inductee AP National Coach of the Year Naismith National Coach of the Year NABC National Coach of the Year The Sporting News National Coach of the Year Adolph Rupp National Coach of the Year SEC Coach of the Year (AP/Coaches) USBWA District IV Coach of the Year
- 2012 Nell & John Wooden Coach of the Year Leadership Award Naismith National Coach of the Year Finalist SEC Coach of the Year (AP/Coaches)
- 2010 Adolph Rupp National Coach of the Year Naismith National Coach of the Year Finalist SEC Coach of the Year (AP) Sporting News SEC Coach of the Year Yahoo! Sports SEC Coach of the Year USBWA District IV Coach of the Year
- 2009 NABC National Co-Coach of the Year Sports Illustrated National Coach of the Year Phelan National Coach of the Year Iba National Coach of the Year Finalist C-USA Coach of the Year
- 2008 Naismith National Coach of the Year C-USA Coach of the Year Iba National Coach of the Year Finalist Phelan National Coach of the Year Finalist
- 2007 Phelan National Coach of the Year Finalist USBWA District IV Coach of the Year Basketball Times South Region Coach of the Year
- 2006 C-USA Coach of the Year 2004 NABC District 7 Coach of the Year
- 1996 Naismith National Coach of the Year NABC National Coach of the Year The Sporting News National Coach of the Year Atlantic 10 Coach of the Year
- 1995 Naismith National Coach of the Year Finalist 1994 Naismith National Coach of the Year Finalist Atlantic 10 Coach of the Year
- 1993 USBWA District I Coach of the Year Atlantic 10 Coach of the Year
- 1992 Eastern Basketball Coach of the Year



CALIPARI BY YEAR

- CONFERENCE- Final Rank					
Year	School	Reg Season		Postseason	AP/Coach
1988-89	UMass	8th			
1989-90	UMass	6th	Won	NIT 1st Rd	
1990-91	UMass	T-3rd		NIT Final Four (4th)	(
1991-92	UMass	1st	Won	NCAA SWEET 16	17 / 21
1992-93	UMass	1st	Won	NCAA Rd of 32	14 / 22
1993-94	UMass	1st	Won	NCAA Rd of 32	8 / 15
1994-95	UMass	1st	Won	NCAA ELITE 8	7/7
1995-96	UMass	1st	Won	NCAA FINAL FOUR	₹ 1/1
2000-01	Memphis	2nd (Nationa	I)	NIT Final Four (3rd)	
2001-02	Memphis	1st (Nationa)	NIT Champion	
2002-03	Memphis	1st (Nationa	l)	NCAA Rd of 64	19 /
2003-04	Memphis	T-1st		NCAA Rd of 32	24 /
2004-05	Memphis	T-6th		NIT Final Four	
2005-06	Memphis	1st	Won	NCAA ELITE 8	4/6
2006-07	Memphis	1st	Won	NCAA ELITE 8	5/7
2007-08	Memphis	1st	Won	NCAA RUNNER-UP	
2008-09	Memphis	1st	Won	NCAA SWEET 16	3/9
2009-10	Kentucky	1st (East)	Won	NCAA ELITE 8	2/5
2010-11	Kentucky	2nd (East)	Won	NCAA FINAL FOUR	
2011-12	Kentucky	1st		NCAA CHAMPION	1/1
2012-13	Kentucky	T-2nd		NIT First Rd	
2013-14	Kentucky	T-2nd		NCAA RUNNER-UP	
2014-15	Kentucky	1st	Won	NCAA FINAL FOUR	
2015-16	Kentucky	T-1st	Won	NCAA Rd of 32	10 / 16
2016-17	Kentucky	1st	Won	NCAA ELITE 8	6/5
2017-18	Kentucky	T-4th	Won	NCAA SWEET 16	18 / 17
2018-19	Kentucky	T-2nd		NCAA ELITE 8	7/7
2019-20	Kentucky		C & NCAA	Postseason Canceled	• 8/7
2020-21	Kentucky	8th			
2021-22	Kentucky	T-2nd		NCAA Rd of 64	7 / 16
2022-23	Kentucky	3rd		NCAA Rd of 32	RV / RV
2023-24	Kentucky	T-2nd		NCAA Rd of 64	20 / 19
2024-25	Arkansas	-		-	-

2024-25 Arkansa

- 1 NCAA National Championship
- 1 NIT Championship (4 total NIT Final Fours)
- 3 NCAA National Title Games
- 6 Final Fours • 12 NCAA Elite 8's
- 15 NCAA Sweet 16's
- 15 Conference Tournaments Titles Won
- 18 Regular Season Conference Titles Won or Shared
- 23 NCAA Tournament Berths
- 29 Combined NCAA and NIT Berths
- 72.2 winning percentage (57-22) in NCAA Tourney
- 78.4 winning percentage (58-16) in Conference Tourneys
 130 Total Postseason Wins (130-42 75.6%) ^ Including Conference Tourneys, NIT and NCAA

		OVERALL	н	A	N	CONF.	H	A
CAREER	33 YRS	867-271	482-61	216-134	169-76	407-137	233-38	174-99
UMASS	8 YRS	193-71	86-14	54-42	53-15	91-41	54-11	37-30
• UM	9 YRS	252-69	153-19	69-28	30-22	117-25	63-8	54-17
• UK	15 YRS	410-123	234-25	92-61	84-37	198-65	115-16	83-49
• ARK	1 YR	12-8	9-3	1-3	2-2	1-6	1-3	0-3

	All	-Time On-Cour) <u>-1</u> Wir	
	1.	Mike Krzyzews	ki		1,202
	2.	Jim Boeheim			1,116
	3.	Roy Williams			903
		Bob Knight			902
	5.	Dean Smith			879
		Jim Calhoun			877
	7.	Adolph Rupp			876
	8.	Rick Pitino (ac	tive)		872
	9.	JOHN CALIP	RI (activ	e)	867
	10.	Bob Huggins			863
	11.	Cliff Ellis			833
	12.	Rick Barnes (a	ctive)		823
-	13.	Bill Self (activ	e)		821
-	14.	Eddie Sutton			806
1 111					
ion I	AC	TIVE BEST ON	-CODT W		
1115					
	N	<u>CAA Division I</u> (min			
			731-149		
		Bill Self	821-253		
11-0		JOHN CALIPARI	867-270		
1.1		Rick Pitlno	868-309		
8-0		Bruce Pearl	681-265		
ten		Randy Bennett			
n P	7.	Tom Izzo	725-297	.709	30th yr

6. Jim Calhoun 877	LOU ROE (UMASS)		1995	Secona (30)
7. Adolph Rupp 876	Marcus Camby (UMASS)	Ś	1996	First (2)
8. Rick Pitino (active) 872		2 Pl		1 1st Rd • 1 2nd Rd
9. JOHN CALIPARI (active) 867				
10. Bob Huggins 863	Dajuan Wagner (MEM)	\$	2002	First (6)
11. Cliff Ellis 833	Antonio Burks (MEM)		2004	Second (36)
12. Rick Barnes (active) 823	Rodney Carney (MEM)		2006	First (16)
13. Bill Self (active) 821 14. Eddie Sutton 806	Shawne Williams (MEM)			
14. Edule Sulton 000	· · · ·		2006	First (17
	DERRICK ROSE (MEM)	\$	2008	FIRST (1)
ACTIVE BEST ON-CORT WINNING PCT.	Joey Dorsey (MEM)		2008	Second (33)
NCAA Division I (min. 10 yrs coaching DI teams)	Chris Douglas-Roberts (MEM)		2008	Second (40)
1. Mark Few 731-149 .831 .26th yr		~		
2. Bill Self 821-253 .764 32nd yr	Tyreke Evans (MEM)	\$	2009	First (4)
3. JOHN CALIPARI 4. Rick Pitlno 868-309 .738 37th yr	Robert Dozier (MEM)		2009	Second (60)
4. Rick Pitlno 868-309 .738 37th yr 5. Bruce Pearl 681-265 .720 30th yr	MEMPHIS	9 Pla	ayers	5 1st Rd • 4 2nd Rd
6. Randy Bennett 552-219 .716 24th yr	JOHN WALL (UK)	\$	2010	FIRST (1)
7. Tom Izzo 725-297 .709 30th yr	DeMarcus Cousins (UK)	Ş	2010	
8. Thad Matta 480-199 .707 20th ýr				First (5)
9. Chris Beard 273-115 .705 13th yr	Patrick Patterson (UK)	\$	2010	First (14)
10. Grant McCasland 248-104 .705 11th yr	Eric Bledsoe (UK)		2010	First (18)
	Daniel Orton (UK)		2010	First (29)
	Enes Kanter (UK)	\$	2011	First (3)
DID YOU KNOW				
Calipari Record in Conference Games:	Brandon Knight (UK)	\$	2011	First (8)
Calipari's April Record:	Josh Harrellson (UK)		2011	Second (45)
Calipari's NCAA Tournament Record:	DeAndre Liggins (UK)		2011	Second (53)
	ANTHONY DAVIS (UK)	\$	2012	FIRST (1)
Record in Conference Tournaments:		-		
Calipari's players have earned: A Anational Diavara of the Year (2.11/, 1.11/Jaco)	Michael Kidd-Gilchrist (UK)	\$	2012	First (2)
^ 4 National Players of the Year (3 UK, 1 UMass)	Terrence Jones (UK)		2012	First (18)
^ 2 National Freshmen of the Year (1 UK, 1 MEM) ^ 12 Conference Players of the Year (6 UK, 3 MEM, 3 UMass)	Marquis Teague (UK)		2012	First (29)
^ 20 Conference Frosh/Newcomers of the Year (12 UK, 6 MEM, 2 UMass)	Doron Lamb (UK)		2012	Second (42)
^ 25 All-American Honors (14 UK, 8 MEM, 3 UMass)				
^ 80 All-Conference Selections (36 UK, 22 MEM, 22 UMass)	Darius Miller (UK)		2012	Second (46
Calipari has won an NCAA, single-season record 38 games three times	Nerlens Noel (UK)	\$	2013	First (6)
in his career Memphis in '08, UK in '12 and UK in 2015. Also, his 35	Archie Goodwin (UK)		2013	First (29)
wins at UMass in '96 led the NCAA and are a UMass record.	Julius Randle (UK)	Ś	2014	First (7)
Calipari's teams have led the NCAA in wins six times.		Ş	2014	
	James Young (UK)		2011/2	
^ 38 - '08 (MEM) • '12 (UK) •'15 (UK)			2014	First (17)
^ 38 - '08 (MEM) • '12 (UK) • 15 (UK) ^ 35 - '10 tied (UK) • '96 (UMass)	KARL-ANTHONY TOWNS (UK)	\$	2015	FIRST (1)
^ 35 - '10 tied (UK) • '96 (UMass) ^ 33 - '06 tied (Memphis)	KARL-ANTHONY TOWNS (UK)		2015	FIRST (1)
^ 35 – '10 tied (UK) • '96 (UMass)	KARL-ANTHONY TOWNS (UK) Willie Cauley-Stein (UK)	\$	2015 2015	FIRST (1) First (6)
 35 - '10 tied (UK) • '96 (UMass) 33 - '06 tied (Memphis) Calipari is the winningest coach in NCAA Division I history for a five- year span with 173 victories from 2008-12. 	KARL-ANTHONY TOWNS (UK) Willie Cauley-Stein (UK) Trey Lyles (UK)	\$ \$	2015 2015 2015	FIRST (1) First (6) First (12)
 35 - '10 tied (UK) • '96 (UMass) 33 - '06 tied (Memphis) Calipari is the winningest coach in NCAA Division I history for a five-year span with 173 victories from 2008-12. Calipari is the first coach in NCAA Division I history to record five 	KARL-ANTHONY TOWNS (UK) Willie Cauley-Stein (UK) Trey Lyles (UK) Devin Booker (UK)	\$	2015 2015 2015 2015	FIRST (1) First (6) First (12) First (13)
 35 - '10 tied (UK) • '96 (UMass) 33 - '06 tied (Memphis) Calipari is the winningest coach in NCAA Division I history for a five-year span with 173 victories from 2008-12. Calipari is the first coach in NCAA Division I history to record five straight 30-win seasons. 	KARL-ANTHONY TOWNS (UK) Willie Cauley-Stein (UK) Trey Lyles (UK)	\$ \$	2015 2015 2015	FIRST (1) First (6) First (12)
 35 - '10 tied (UK) • '96 (UMass) 33 - '06 tied (Memphis) Calipari is the winningest coach in NCAA Division I history for a five-year span with 173 victories from 2008-12. Calipari is the first coach in NCAA Division I history to record five straight 30-win seasons. Calipari is one of only two coaches (Rick Pitino) to lead three different 	KARL-ANTHONY TOWNS (UK) Willie Cauley-Stein (UK) Trey Lyles (UK) Devin Booker (UK)	\$ \$	2015 2015 2015 2015	FIRST (1) First (6) First (12) First (13)
 35 - '10 tied (UK) • '96 (UMass) 33 - '06 tied (Memphis) Calipari is the winningest coach in NCAA Division I history for a five-year span with 173 victories from 2008-12. Calipari is the first coach in NCAA Division I history to record five straight 30-win seasons. Calipari is one of only two coaches (Rick Pitino) to lead three different schools to a Final Four. 	KARL-ANTHONY TOWNS (UK) Willie Cauley-Stein (UK) Trey Lyles (UK) Devin Booker (UK) Andrew Harrison (UK) Dakari Johnson (UK)	\$ \$ \$	2015 2015 2015 2015 2015 2015 2015	FIRST (1) First (6) First (12) First (13) Second (44) Second (48)
 35 - '10 tied (UK) • '96 (UMass) 33 - '06 tied (Memphis) Calipari is the winningest coach in NCAA Division I history for a five-year span with 173 victories from 2008-12. Calipari is the first coach in NCAA Division I history to record five straight 30-win seasons. Calipari is one of only two coaches (Rick Pitino) to lead three different schools to a Final Four. Calipari is one of only three coaches (John Wooden, Mike Kzryzewski) 	KARL-ANTHONY TOWNS (UK) Willie Cauley-Stein (UK) Trey Lyles (UK) Devin Booker (UK) Andrew Harrison (UK) Dakari Johnson (UK) Jamal Murray (UK)	\$ \$	2015 2015 2015 2015 2015 2015 2015 2016	FIRST (1) First (6) First (12) First (13) Second (44) Second (48) First (7)
 35 - '10 tied (UK) • '96 (UMass) 33 - '06 tied (Memphis) Calipari is the winningest coach in NCAA Division I history for a five-year span with 173 victories from 2008-12. Calipari is the first coach in NCAA Division I history to record five straight 30-win seasons. Calipari is one of only two coaches (Rick Pitino) to lead three different schools to a Final Four. Calipari is one of only three coaches (John Wooden, Mike Kzryzewski) to go to four Final Fours in a five-season span. 	KARL-ANTHONY TOWNS (UK) Willie Cauley-Stein (UK) Trey Lyles (UK) Devin Booker (UK) Andrew Harrison (UK) Dakari Johnson (UK) Jamal Murray (UK) Skal Labissière (UK)	\$ \$ \$	2015 2015 2015 2015 2015 2015 2015 2016 2016	FIRST (1) First (6) First (12) First (13) Second (44) Second (48) First (7) First (28)
 35 - '10 tied (UK) • '96 (UMass) 33 - '06 tied (Memphis) Calipari is the winningest coach in NCAA Division I history for a five-year span with 173 victories from 2008-12. Calipari is the first coach in NCAA Division I history to record five straight 30-win seasons. Calipari is one of only two coaches (Rick Pitino) to lead three different schools to a Final Four. Calipari is one of only three coaches (John Wooden, Mike Kzryzewski) to go to four Final Fours in a five-season span. Calipari has advanced to the Sweet 16 in 12 of the last 18 NCAA Tour- 	KARL-ANTHONY TOWNS (UK) Willie Cauley-Stein (UK) Trey Lyles (UK) Devin Booker (UK) Andrew Harrison (UK) Dakari Johnson (UK) Jamal Murray (UK)	\$ \$ \$	2015 2015 2015 2015 2015 2015 2015 2016	FIRST (1) First (6) First (12) First (13) Second (44) Second (48) First (7)
 35 - '10 tied (UK) • '96 (UMass) 33 - '06 tied (Memphis) Calipari is the winningest coach in NCAA Division I history for a five-year span with 173 victories from 2008-12. Calipari is the first coach in NCAA Division I history to record five straight 30-win seasons. Calipari is one of only two coaches (Rick Pitino) to lead three different schools to a Final Four. Calipari is one of only three coaches (John Wooden, Mike Kzryzewski) to go to four Final Fours in a five-season span. Calipari has advanced to the Sweet 16 in 12 of the last 18 NCAA Tournaments played and the Elite Eight 10 times. 	KARL-ANTHONY TOWNS (UK) Willie Cauley-Stein (UK) Trey Lyles (UK) Devin Booker (UK) Andrew Harrison (UK) Dakari Johnson (UK) Jamal Murray (UK) Skal Labissière (UK) Tyler Ulis (UK)	\$ \$ \$	2015 2015 2015 2015 2015 2015 2015 2016 2016 2016 2016	FIRST (1) First (6) First (12) First (13) Second (44) Second (48) First (7) First (28) Second (34)
 35 - '10 tied (UK) • '96 (UMass) 33 - '06 tied (Memphis) Calipari is the winningest coach in NCAA Division I history for a five-year span with 173 victories from 2008-12. Calipari is the first coach in NCAA Division I history to record five straight 30-win seasons. Calipari is one of only two coaches (Rick Pitino) to lead three different schools to a Final Four. Calipari is one of only three coaches (John Wooden, Mike Kzryzewski) to go to four Final Fours in a five-season span. Calipari has advanced to the Sweet 16 in 12 of the last 18 NCAA Tournaments played and the Elite Eight 10 times. Calipari has helped 61 players earn selection in the NBA Draft, includ- 	KARL-ANTHONY TOWNS (UK) Willie Cauley-Stein (UK) Trey Lyles (UK) Devin Booker (UK) Andrew Harrison (UK) Dakari Johnson (UK) Jamal Murray (UK) Skal Labissière (UK) Tyler Ulis (UK) De'Aaron Fox (UK)	\$ \$ \$ \$	2015 2015 2015 2015 2015 2015 2016 2016 2016 2016 2017	FIRST (1) First (6) First (12) First (13) Second (44) Second (48) First (7) First (28) Second (34) First (5)
 35 - '10 tied (UK) • '96 (UMass) 33 - '06 tied (Memphis) Calipari is the winningest coach in NCAA Division I history for a five-year span with 173 victories from 2008-12. Calipari is the first coach in NCAA Division I history to record five straight 30-win seasons. Calipari is one of only two coaches (Rick Pitino) to lead three different schools to a Final Four. Calipari is one of only three coaches (John Wooden, Mike Kzryzewski) to go to four Final Fours in a five-season span. Calipari has advanced to the Sweet 16 in 12 of the last 18 NCAA Tournaments played and the Elite Eight 10 times. Calipari has helped 61 players earn selection in the NBA Draft, including 43 first-round picks, and has had at least two players selected 	KARL-ANTHONY TOWNS (UK) Willie Cauley-Stein (UK) Trey Lyles (UK) Devin Booker (UK) Andrew Harrison (UK) Dakari Johnson (UK) Jamal Murray (UK) Skal Labissière (UK) Tyler Ulis (UK) De'Aaron Fox (UK) Malik Monk (UK)	\$ \$ \$ \$ \$	2015 2015 2015 2015 2015 2015 2016 2016 2016 2017 2017	FIRST (1) First (6) First (12) First (13) Second (44) Second (48) First (7) First (28) Second (34) First (5) First (11)
 35 - '10 tied (UK) • '96 (UMass) 33 - '06 tied (Memphis) Calipari is the winningest coach in NCAA Division I history for a five-year span with 173 victories from 2008-12. Calipari is the first coach in NCAA Division I history to record five straight 30-win seasons. Calipari is one of only two coaches (Rick Pitino) to lead three different schools to a Final Four. Calipari is one of only three coaches (John Wooden, Mike Kzryzewski) to go to four Final Fours in a five-season span. Calipari has advanced to the Sweet 16 in 12 of the last 18 NCAA Tournaments played and the Elite Eight 10 times. Calipari has helped 61 players earn selection in the NBA Draft, including 43 first-round picks, and has had at least two players selected in 18 straight years (since 2007) with 11 times having three players 	KARL-ANTHONY TOWNS (UK) Willie Cauley-Stein (UK) Trey Lyles (UK) Devin Booker (UK) Andrew Harrison (UK) Dakari Johnson (UK) Jamal Murray (UK) Skal Labissière (UK) Tyler Ulis (UK) De'Aaron Fox (UK) Malik Monk (UK) Bam Adebayo (UK)	\$ \$ \$ \$ \$ \$ \$	2015 2015 2015 2015 2015 2016 2016 2016 2016 2017 2017 2017	FIRST (1) First (6) First (12) First (13) Second (44) Second (48) First (7) First (28) Second (34) First (5) First (11) First (14)
 35 - '10 tied (UK) • '96 (UMass) 33 - '06 tied (Memphis) Calipari is the winningest coach in NCAA Division I history for a five-year span with 173 victories from 2008-12. Calipari is the first coach in NCAA Division I history to record five straight 30-win seasons. Calipari is one of only two coaches (Rick Pitino) to lead three different schools to a Final Four. Calipari is one of only three coaches (John Wooden, Mike Kzryzewski) to go to four Final Fours in a five-season span. Calipari has advanced to the Sweet 16 in 12 of the last 18 NCAA Tournaments played and the Elite Eight 10 times. Calipari has helped 61 players earn selection in the NBA Draft, including 43 first-round picks, and has had at least two players selected 	KARL-ANTHONY TOWNS (UK) Willie Cauley-Stein (UK) Trey Lyles (UK) Devin Booker (UK) Andrew Harrison (UK) Dakari Johnson (UK) Jamal Murray (UK) Skal Labissière (UK) Tyler Ulis (UK) De'Aaron Fox (UK) Malik Monk (UK)	\$ \$ \$ \$ \$ \$ \$ \$ \$	2015 2015 2015 2015 2015 2015 2016 2016 2016 2017 2017	FIRST (1) First (6) First (12) First (13) Second (44) Second (48) First (7) First (28) Second (34) First (5) First (11)
 35 - '10 tied (UK) • '96 (UMass) 33 - '06 tied (Memphis) Calipari is the winningest coach in NCAA Division I history for a five-year span with 173 victories from 2008-12. Calipari is the first coach in NCAA Division I history to record five straight 30-win seasons. Calipari is one of only two coaches (Rick Pitino) to lead three different schools to a Final Four. Calipari is one of only three coaches (John Wooden, Mike Kzryzewski) to go to four Final Fours in a five-season span. Calipari has advanced to the Sweet 16 in 12 of the last 18 NCAA Tournaments played and the Elite Eight 10 times. Calipari round picks, and has had at least two players selected in 18 straight years (since 2007) with 11 times having three players drafted including five times with at least four. 	KARL-ANTHONY TOWNS (UK) Willie Cauley-Stein (UK) Trey Lyles (UK) Devin Booker (UK) Andrew Harrison (UK) Dakari Johnson (UK) Jamal Murray (UK) Skal Labissière (UK) Tyler Ulis (UK) De'Aaron Fox (UK) Malik Monk (UK) Bam Adebayo (UK)	\$ \$ \$ \$ \$ \$ \$ \$ \$	2015 2015 2015 2015 2015 2016 2016 2016 2016 2017 2017 2017	FIRST (1) First (6) First (12) First (13) Second (44) Second (48) First (7) First (28) Second (34) First (5) First (11) First (14)
 35 - '10 tied (UK) • '96 (UMass) 33 - '06 tied (Memphis) Calipari is the winningest coach in NCAA Division I history for a five-year span with 173 victories from 2008-12. Calipari is the first coach in NCAA Division I history to record five straight 30-win seasons. Calipari is one of only two coaches (Rick Pitino) to lead three different schools to a Final Four. Calipari is one of only three coaches (John Wooden, Mike Kzryzewski) to go to four Final Fours in a five-season span. Calipari has advanced to the Sweet 16 in 12 of the last 18 NCAA Tournaments played and the Elite Eight 10 times. Calipari has helped 61 players earn selection in the NBA Draft, including 43 first-round picks, and has had at least two players selected in 18 straight years (since 2007) with 11 times having three players drafted including five times with at least four. Calipari had seven players make the 2024 NBA All-Star game rosters. The next closest was Duke with two. Also, Calipari had a nation's best 22 players on 2024 NBA Playoff rosters (on 13 of the 22 teams). 	KARL-ANTHONY TOWNS (UK) Willie Cauley-Stein (UK) Trey Lyles (UK) Devin Booker (UK) Andrew Harrison (UK) Dakari Johnson (UK) Jamal Murray (UK) Skal Labissière (UK) Tyler Ulis (UK) De'Aaron Fox (UK) Malik Monk (UK) Bam Adebayo (UK) Kevin Knox (UK) Shai Gilgeous-Alexander (UK)	\$ \$ \$ \$ \$ \$ \$	2015 2015 2015 2015 2015 2016 2016 2016 2016 2017 2017 2017 2017 2018 2018	FIRST (1) First (6) First (12) First (13) Second (44) Second (48) First (7) First (28) Second (34) First (5) First (11) First (9) First (11)
 35 - '10 tied (UK) • '96 (UMass) 33 - '06 tied (Memphis) Calipari is the winningest coach in NCAA Division I history for a five-year span with 173 victories from 2008-12. Calipari is the first coach in NCAA Division I history to record five straight 30-win seasons. Calipari is one of only two coaches (Rick Pitino) to lead three different schools to a Final Four. Calipari is one of only three coaches (John Wooden, Mike Kzryzewski) to go to four Final Four: in a five-season span. Calipari has advanced to the Sweet 16 in 12 of the last 18 NCAA Tournaments played and the Elite Eight 10 times. Calipari has helped 61 players earn selection in the NBA Draft, including 43 first-round picks, and has had at least two players selected in 18 straight years (since 2007) with 11 times having three players drafted including five times with at least four. Calipari had seven players make the 2024 NBA All-Star game rosters. The next closest was Duke with two. Also, Calipari had a nation's best 22 players on 2024 NBA Playoff rosters (on 13 of the 22 teams). Calipari had seven players on the Olympic rosters in 2024, the most 	KARL-ANTHONY TOWNS (UK) Willie Cauley-Stein (UK) Trey Lyles (UK) Devin Booker (UK) Andrew Harrison (UK) Dakari Johnson (UK) Jamal Murray (UK) Skal Labissière (UK) Tyler Ulis (UK) De'Aaron Fox (UK) Malik Monk (UK) Bam Adebayo (UK) Kevin Knox (UK) Shai Gilgeous-Alexander (UK) Jarred Vanderbilt (UK)	\$ \$ \$ \$ \$ \$ \$ \$ \$	2015 2015 2015 2015 2015 2016 2016 2016 2016 2017 2017 2017 2017 2018 2018 2018	FIRST (1) First (6) First (12) First (13) Second (44) Second (48) First (7) First (28) Second (34) First (5) First (11) First (9) First (11) Second (41)
 35 - '10 tied (UK) • '96 (UMass) 33 - '06 tied (Memphis) Calipari is the winningest coach in NCAA Division I history for a five-year span with 173 victories from 2008-12. Calipari is the first coach in NCAA Division I history to record five straight 30-win seasons. Calipari is one of only two coaches (Rick Pitino) to lead three different schools to a Final Four. Calipari is one of only three coaches (John Wooden, Mike Kzryzewski) to go to four Final Four: Calipari has advanced to the Sweet 16 in 12 of the last 18 NCAA Tournaments played and the Elite Eight 10 times. Calipari has helped 61 players earn selection in the NBA Draft, including 43 first-round picks, and has had at least two players selected in 18 straight years (since 2007) with 11 times having three players drafted including five times with at least four. Calipari had seven players make the 2024 NBA All-Star game rosters. The next closest was Duke with two. Also, Calipari had a nation's best 22 players on 2024 NBA Playoff rosters (on 13 of the 22 teams). Calipari had seven players on the Olympic rosters in 2024, the most of any coach. 	KARL-ANTHONY TOWNS (UK) Willie Cauley-Stein (UK) Trey Lyles (UK) Devin Booker (UK) Andrew Harrison (UK) Dakari Johnson (UK) Jamal Murray (UK) Skal Labissière (UK) Tyler Ulis (UK) De'Aaron Fox (UK) Malik Monk (UK) Bam Adebayo (UK) Kevin Knox (UK) Shai Gilgeous-Alexander (UK) Jarred Vanderbilt (UK)	\$ \$ \$ \$ \$ \$ \$ \$ \$ \$	2015 2015 2015 2015 2015 2016 2016 2016 2016 2017 2017 2017 2017 2018 2018 2018 2018 2018	FIRST (1) First (6) First (12) First (13) Second (44) Second (48) First (7) First (28) Second (34) First (5) First (11) First (9) First (11) Second (41) Second (41)
 ^ 35 - '10 tied (UK) · '96 (UMass) ^ 33 - '06 tied (Memphis) Calipari is the winningest coach in NCAA Division I history for a five-year span with 173 victories from 2008-12. Calipari is the first coach in NCAA Division I history to record five straight 30-win seasons. Calipari is one of only two coaches (Rick Pitino) to lead three different schools to a Final Four. Calipari is one of only three coaches (John Wooden, Mike Kzryzewski) to go to four Final Four. Calipari has advanced to the Sweet 16 in 12 of the last 18 NCAA Tournaments played and the Elite Eight 10 times. Calipari has helped 61 players earn selection in the NBA Draft, including 43 first-round picks, and has had at least two players selected in 18 straight years (since 2007) with 11 times having three players drafted including five times with at least four. Calipari had seven players make the 2024 NBA All-Star game rosters. The next closest was Duke with two. Also, Calipari had a nation's best 22 players on 2024 NBA Playoff rosters (on 13 of the 22 teams). Calipari had seven players on the Olympic rosters in 2024, the most of any coach. ^ USA: Bam Adebayo, Anthony Davis and Devin Booker 	KARL-ANTHONY TOWNS (UK) Willie Cauley-Stein (UK) Trey Lyles (UK) Devin Booker (UK) Andrew Harrison (UK) Dakari Johnson (UK) Jamal Murray (UK) Skal Labissière (UK) Tyler Ulis (UK) De'Aaron Fox (UK) Malik Monk (UK) Bam Adebayo (UK) Kevin Knox (UK) Shai Gilgeous-Alexander (UK) Jarred Vanderbilt (UK) Hamidou Diallo (UK)	\$ \$ \$ \$ \$ \$ \$ \$ \$ \$ \$ \$ \$ \$ \$ \$ \$	2015 2015 2015 2015 2016 2016 2016 2016 2017 2017 2017 2017 2018 2018 2018 2018 2018 2019	FIRST (1) First (6) First (12) First (13) Second (44) Second (48) First (7) First (28) Second (34) First (5) First (11) First (9) First (11) Second (41)
 35 - '10 tied (UK) • '96 (UMass) 33 - '06 tied (Memphis) Calipari is the winningest coach in NCAA Division I history for a five-year span with 173 victories from 2008-12. Calipari is the first coach in NCAA Division I history to record five straight 30-win seasons. Calipari is one of only two coaches (Rick Pitino) to lead three different schools to a Final Four. Calipari is one of only three coaches (John Wooden, Mike Kzryzewski) to go to four Final Fours in a five-season span. Calipari has helped of players earn selection in the NBA Draft, including 43 first-round picks, and has had at least two players selected in 18 straight years (since 2007) with 11 times having three players drafted including five times with at least four. Calipari had seven players make the 2024 NBA All-Star game rosters. The next closest was Duke with two. Also, Calipari had a nation's best 22 players on 2024 NBA Playoff rosters (on 13 of the 22 teams). Calipari had seven players on the Olympic rosters in 2024, the most of any coach. VJSA: Bam Adebayo, Anthony Davis and Devin Booker CANADA: Shai Gilgeous-Alexander, Jamal Murray and Trey Lyles 	KARL-ANTHONY TOWNS (UK) Willie Cauley-Stein (UK) Trey Lyles (UK) Devin Booker (UK) Andrew Harrison (UK) Dakari Johnson (UK) Jamal Murray (UK) Skal Labissière (UK) Tyler Ulis (UK) De'Aaron Fox (UK) Malik Monk (UK) Bam Adebayo (UK) Kevin Knox (UK) Shai Gilgeous-Alexander (UK) Jarred Vanderbilt (UK)	\$ \$ \$ \$ \$ \$ \$ \$ \$ \$	2015 2015 2015 2015 2015 2016 2016 2016 2016 2017 2017 2017 2017 2018 2018 2018 2018 2018	FIRST (1) First (6) First (12) First (13) Second (44) Second (48) First (7) First (28) Second (34) First (5) First (11) First (9) First (11) Second (41) Second (41)
 35 - '10 tied (UK) • '96 (UMass) 33 - '06 tied (Memphis) Calipari is the winningest coach in NCAA Division I history for a five-year span with 173 victories from 2008-12. Calipari is the first coach in NCAA Division I history to record five straight 30-win seasons. Calipari is one of only two coaches (Rick Pitino) to lead three different schools to a Final Four. Calipari is one of only three coaches (John Wooden, Mike Kzryzewski) to go to four Final Fours in a five-season span. Calipari has advanced to the Sweet 16 in 12 of the last 18 NCAA Tournaments played and the Elite Eight 10 times. Calipari has helped 61 players earn selection in the NBA Draft, including 43 first-round picks, and has had at least two players selected in 18 straight years (since 2007) with 11 times having three players drafted including five times with at least four. Calipari had seven players make the 2024 NBA All-Star game rosters. The next closest was Duke with two. Also, Calipari had anation's best 22 players on 2024 NBA Playoff rosters (on 13 of the 22 teams). Calipari had seven players on the Olympic rosters in 2024, the most of any coach. ^ USA: Bam Adebayo, Anthony Davis and Devin Booker ^ CANADA: Shai Gilgeous-Alexander, Jamal Murray and Trey Lyles ^ SOUTH SUDAN: Wenyen Gabriel 	KARL-ANTHONY TOWNS (UK) Willie Cauley-Stein (UK) Trey Lyles (UK) Devin Booker (UK) Andrew Harrison (UK) Dakari Johnson (UK) Jamal Murray (UK) Skal Labissière (UK) Tyler Ulis (UK) De'Aaron Fox (UK) Malik Monk (UK) Bam Adebayo (UK) Kevin Knox (UK) Shai Gilgeous-Alexander (UK) Jarred Vanderbilt (UK) Hamidou Diallo (UK) PJ Washington (UK) Tyler Herro (UK)	\$ \$ \$ \$ \$ \$ \$ \$ \$ \$ \$ \$ \$ \$ \$ \$ \$	2015 2015 2015 2015 2016 2016 2016 2016 2017 2017 2017 2017 2018 2018 2018 2018 2018 2019 2019	FIRST (1) First (6) First (12) First (13) Second (44) Second (48) First (7) First (28) Second (34) First (5) First (11) First (12) First (11) Second (41) Second (42) First (11) First (12) First (13)
 35 - '10 tied (UK) • '96 (UMass) 33 - '06 tied (Memphis) Calipari is the winningest coach in NCAA Division I history for a five-year span with 173 victories from 2008-12. Calipari is the first coach in NCAA Division I history to record five straight 30-win seasons. Calipari is one of only two coaches (Rick Pitino) to lead three different schools to a Final Four. Calipari is one of only three coaches (John Wooden, Mike Kzryzewski) to go to four Final Fours in a five-season span. Calipari has advanced to the Sweet 16 in 12 of the last 18 NCAA Tournaments played and the Elite Eight 10 times. Calipari has helped 61 players earn selection in the NBA Draft, including 43 first-round picks, and has had at least two players selected in 18 straight years (since 2007) with 11 times having three players drafted including five times with at least four. Calipari had seven players make the 2024 NBA All-Star game rosters. The next closest was Duke with two. Also, Calipari had a nation's best 22 players on 2024 NBA Playoff rosters (on 13 of the 22 teams). Calipari had seven players on the Olympic rosters in 2024, the most of any coach. ^ USA: Bam Adebayo, Anthony Davis and Devin Booker ^ CANADA: Shai Gilgeous-Alexander, Jamal Murray and Trey Lyles ^ SOUTH SUDAN: Wenyen Gabriel In his career, his players have won each of the six NBA major awards: 	KARL-ANTHONY TOWNS (UK) Willie Cauley-Stein (UK) Trey Lyles (UK) Devin Booker (UK) Andrew Harrison (UK) Dakari Johnson (UK) Jamal Murray (UK) Skal Labissière (UK) Tyler Ulis (UK) De'Aaron Fox (UK) Malik Monk (UK) Bam Adebayo (UK) Kevin Knox (UK) Shai Gilgeous-Alexander (UK) Jarred Vanderbilt (UK) Hamidou Diallo (UK) PJ Washington (UK) Tyler Herro (UK)	\$ \$ \$ \$ \$ \$ \$ \$ \$ \$ \$ \$ \$ \$ \$ \$ \$	2015 2015 2015 2015 2016 2016 2016 2016 2016 2017 2017 2017 2017 2018 2018 2018 2018 2018 2019 2019 2019	FIRST (1) First (6) First (12) First (13) Second (44) Second (48) First (7) First (28) Second (34) First (5) First (11) First (12) First (11) Second (41) Second (42) First (11) First (12) First (13) First (29)
 ^ 35 - '10 tied (UK) · '96 (UMass) ^ 33 - '06 tied (Memphis) Calipari is the winningest coach in NCAA Division I history for a five-year span with 173 victories from 2008-12. Calipari is the first coach in NCAA Division I history to record five straight 30-win seasons. Calipari is one of only two coaches (Rick Pitino) to lead three different schools to a Final Four. Calipari is one of only three coaches (John Wooden, Mike Kzryzewski) to go to four Final Four. Calipari has advanced to the Sweet 16 in 12 of the last 18 NCAA Tournaments played and the Elite Eight 10 times. Calipari has helped 61 players earn selection in the NBA Draft, including 43 first-round picks, and has had at least two players selected in 18 straight years (since 2007) with 11 times having three players drafted including five times with at least four. Calipari had seven players make the 2024 NBA All-Star game rosters. The next closest was Duke with two. Also, Calipari had a nation's best 22 players on 2024 NBA Playoff rosters (on 13 of the 22 teams). Calipari da Seven players on the Olympic rosters in 2024, the most of any coach. ^ USA: Bam Adebayo, Anthony Davis and Devin Booker ^ CANADA: Shai Gilgeous-Alexander, Jamal Murray and Trey Lyles ^ SOUTH SUDAN: Wenyen Gabriel In his career, his players have won each of the six NBA major awards: ^ 1 NBA Player of the Yan 	KARL-ANTHONY TOWNS (UK) Willie Cauley-Stein (UK) Trey Lyles (UK) Devin Booker (UK) Andrew Harrison (UK) Dakari Johnson (UK) Jamal Murray (UK) Skal Labissière (UK) Tyler Ulis (UK) De'Aaron Fox (UK) Malik Monk (UK) Bam Adebayo (UK) Kevin Knox (UK) Shai Gilgeous-Alexander (UK) Jarred Vanderbilt (UK) Hamidou Diallo (UK) Tyler Herro (UK) Keldon Johnson (UK) Tyrese Maxey (UK)	\$ \$ \$ \$ \$ \$ \$ \$ \$ \$ \$ \$ \$ \$ \$ \$ \$	2015 2015 2015 2015 2016 2016 2016 2016 2016 2017 2017 2017 2017 2018 2018 2018 2018 2018 2019 2019 2019 2020	FIRST (1) First (6) First (12) First (13) Second (44) Second (48) First (7) First (28) Second (34) First (5) First (11) First (12) First (11) First (11) Second (41) Second (41) Second (42) First (11) Second (41) Second (42) First (13) First (29) First (21)
 ^ 35 - '10 tied (UK) • '96 (UMass) ^ 33 - '06 tied (Wemphis) Calipari is the winningest coach in NCAA Division I history for a five-year span with 173 victories from 2008-12. Calipari is the first coach in NCAA Division I history to record five straight 30-win seasons. Calipari is one of only two coaches (Rick Pitino) to lead three different schools to a Final Four. Calipari is one of only three coaches (John Wooden, Mike Kzryzewski) to go to four Final Fours in a five-season span. Calipari has advanced to the Sweet 16 in 12 of the last 18 NCAA Tournaments played and the Elite Eight 10 times. Calipari has helped 61 players earn selection in the NBA Draft, including 43 first-round picks, and has had at least two players selected in 18 straight years (since 2007) with 11 times having three players drafted including five times with at least four. Calipari had seven players make the 2024 NBA All-Star game rosters. The next closest was Duke with two. Also, Calipari had a nation's best 22 players on 2024 NBA Playoff rosters (on 13 of the 22 teams). Calipari had seven players on the Olympic rosters in 2024, the most of any coach. VISA: Bam Adebayo, Anthony Davis and Devin Booker ^ CANADA: Shai Gilgeous-Alexander, Jamal Murray and Trey Lyles ^ SOUTH SUDAN: Wenyen Gabriel In his career, his players have won each of the six NBA major awards: ^ 1 NBA Player of the Year 	KARL-ANTHONY TOWNS (UK) Willie Cauley-Stein (UK) Trey Lyles (UK) Devin Booker (UK) Andrew Harrison (UK) Dakari Johnson (UK) Jamal Murray (UK) Skal Labissière (UK) Tyler Ulis (UK) De'Aaron Fox (UK) Malik Monk (UK) Bam Adebayo (UK) Kevin Knox (UK) Shai Gilgeous-Alexander (UK) Jarred Vanderbilt (UK) Hamidou Diallo (UK) PJ Washington (UK) Tyler Herro (UK)	\$ \$ \$ \$ \$ \$ \$ \$ \$ \$ \$ \$ \$ \$ \$ \$ \$	2015 2015 2015 2015 2016 2016 2016 2016 2016 2017 2017 2017 2017 2018 2018 2018 2018 2018 2019 2019 2019 2020 2020	FIRST (1) First (6) First (12) First (13) Second (44) Second (48) First (7) First (28) Second (34) First (5) First (11) First (12) First (11) Second (41) Second (42) First (11) First (12) First (13) First (29)
 35 - '10 tied (UK) • '96 (UMass) 33 - '06 tied (Memphis) Calipari is the winningest coach in NCAA Division I history for a five-year span with 173 victories from 2008-12. Calipari is the first coach in NCAA Division I history to record five straight 30-win seasons. Calipari is one of only two coaches (Rick Pitino) to lead three different schools to a Final Four. Calipari is one of only three coaches (John Wooden, Mike Kzryzewski) to go to four Final Fours in a five-season span. Calipari has advanced to the Sweet 16 in 12 of the last 18 NCAA Tournaments played and the Elite Eight 10 times. Calipari has helped 61 players earn selection in the NBA Draft, including 43 first-round picks, and has had at least two players selected in 18 straight years (since 2007) with 11 times having three players drafted including five times with at least four. Calipari had seven players make the 2024 NBA All-Star game rosters. The next closest was Duke with two. Also, Calipari had a nation's best 22 players on 2024 NBA Playoff rosters (on 13 of the 22 teams). Calipari had seven players on the Olympic rosters in 2024, the most of any coach. ^ USA: Bam Adebayo, Anthony Davis and Devin Booker ^ CANADA: Shai Gilgeous-Alexander, Jamal Murray and Trey Lyles ^ SOUTH SUDAN: Wenyen Gabriel In his career, his players have won each of the six NBA major awards: ^ 1 NBA Player of the Year ^ 1 NBA Sixth Man of the Year 	KARL-ANTHONY TOWNS (UK) Willie Cauley-Stein (UK) Trey Lyles (UK) Devin Booker (UK) Andrew Harrison (UK) Dakari Johnson (UK) Jamal Murray (UK) Skal Labissière (UK) Tyler Ulis (UK) De'Aaron Fox (UK) Malik Monk (UK) Bam Adebayo (UK) Kevin Knox (UK) Shai Gilgeous-Alexander (UK) Jarred Vanderbilt (UK) Hamidou Diallo (UK) Tyler Herro (UK) Keldon Johnson (UK) Tyrese Maxey (UK)	\$ \$ \$ \$ \$ \$ \$ \$ \$ \$ \$ \$ \$ \$ \$ \$ \$	2015 2015 2015 2015 2016 2016 2016 2016 2016 2017 2017 2017 2017 2018 2018 2018 2018 2018 2019 2019 2019 2020	FIRST (1) First (6) First (12) First (13) Second (44) Second (48) First (7) First (28) Second (34) First (5) First (11) First (12) First (11) First (11) Second (41) Second (41) Second (42) First (11) Second (41) Second (42) First (13) First (29) First (21)
 35 - '10 tied (UK) • '96 (UMass) 33 - '06 tied (Memphis) Calipari is the winningest coach in NCAA Division I history for a five-year span with 173 victories from 2008-12. Calipari is the first coach in NCAA Division I history to record five straight 30-win seasons. Calipari is one of only two coaches (Rick Pitino) to lead three different schools to a Final Four. Calipari is one of only three coaches (John Wooden, Mike Kzryzewski) to go to four Final Fours in a five-season span. Calipari has advanced to the Sweet 16 in 12 of the last 18 NCAA Tournaments played and the Elite Eight 10 times. Calipari has helped 61 players earn selection in the NBA Draft, including 43 first-round picks, and has had at least two players selected in 18 straight years (since 2007) with 11 times having three players drafted including five times with at least four. Calipari had seven players make the 2024 NBA All-Star game rosters. The next closest was Duke with two. Also, Calipari had a nation's best 22 players on 2024 NBA Playoff rosters (on 13 of the 22 teams). Calipari had seven players on the Olympic rosters in 2024, the most of any coach. ^ USA: Bam Adebayo, Anthony Davis and Devin Booker ^ CANADA: Shai Gilgeous-Alexander, Jamal Murray and Trey Lyles ^ SOUTH SUDAN: Wenyen Gabriel In his career, his players have won each of the six NBA major awards: ^ 1 NBA Defensive Player of the Year ^ 1 NBA Diefensive Players 	KARL-ANTHONY TOWNS (UK) Willie Cauley-Stein (UK) Trey Lyles (UK) Devin Booker (UK) Andrew Harrison (UK) Dakari Johnson (UK) Jamal Murray (UK) Skal Labissière (UK) Tyler Ulis (UK) De'Aaron Fox (UK) Malik Monk (UK) Bam Adebayo (UK) Kevin Knox (UK) Shai Gilgeous-Alexander (UK) Jarred Vanderbilt (UK) Hamidou Diallo (UK) PJ Washington (UK) Tyler Herro (UK) Keldon Johnson (UK) Tyrese Maxey (UK) Immanuel Quickley (UK) Nick Richards (UK)	\$ \$ \$ \$ \$ \$ \$ \$ \$ \$ \$ \$ \$ \$ \$ \$ \$	2015 2015 2015 2015 2016 2016 2016 2016 2016 2017 2017 2017 2017 2018 2018 2018 2018 2018 2019 2019 2019 2019 2020 2020 2020	FIRST (1) First (6) First (12) First (13) Second (44) Second (48) First (7) First (28) Second (34) First (5) First (11) First (11) First (11) Second (41) Second (42) First (11) Second (42) First (12) First (13) First (29) First (21) First (22) Second (42)
 35 - '10 tied (UK) • '96 (UMass) 33 - '06 tied (Memphis) Calipari is the winningest coach in NCAA Division I history for a five-year span with 173 victories from 2008-12. Calipari is the first coach in NCAA Division I history to record five straight 30-win seasons. Calipari is one of only two coaches (Rick Pitino) to lead three different schools to a Final Four. Calipari is one of only three coaches (John Wooden, Mike Kzryzewski) to go to four Final Four. Calipari has advanced to the Sweet 16 in 12 of the last 18 NCAA Tournaments played and the Elite Eight 10 times. Calipari has helped 61 players earn selection in the NBA Draft, including 43 first-round picks, and has had at least two players selected in 18 straight years (since 2007) with 11 times having three players drafted including five times with at least four. Calipari had seven players make the 2024 NBA All-Star game rosters. The next closest was Duke with two. Also, Calipari had a ation's best 22 players on 2024 NBA Playoff rosters (on 13 of the 22 teams). Calipari had seven players on the Olympic rosters in 2024, the most of any coach. ^ USA: Bam Adebayo, Anthony Davis and Devin Booker ^ CANADA: Shai Gilgeous-Alexander, Jamal Murray and Trey Lyles ^ SOUTH SUDAN: Wenyen Gabriel In his career, his players have won each of the six NBA major awards: ^ 1 NBA Player of the Year ^ 1 NBA Defensive Player of the Year ^ 1 NBA Sixth Man of the Year ^ 1 NBA Rookies of the Year 	KARL-ANTHONY TOWNS (UK)Willie Cauley-Stein (UK)Trey Lyles (UK)Devin Booker (UK)Andrew Harrison (UK)Dakari Johnson (UK)Jamal Murray (UK)Skal Labissière (UK)Tyler Ulis (UK)De'Aaron Fox (UK)Malik Monk (UK)Bam Adebayo (UK)Kevin Knox (UK)Shai Gilgeous-Alexander (UK)Jarred Vanderbilt (UK)Hamidou Diallo (UK)PJ Washington (UK)Tyler Herro (UK)Keldon Johnson (UK)Tyrese Maxey (UK)Immanuel Quickley (UK)Nick Richards (UK)Isaiah Jackson (UK)	\$ \$ \$ \$ \$ \$ \$ \$ \$ \$ \$ \$ \$ \$ \$ \$ \$	2015 2015 2015 2015 2016 2016 2016 2016 2016 2017 2017 2017 2017 2018 2018 2018 2018 2018 2019 2019 2019 2020 2020 2020 2021	FIRST (1) First (6) First (12) First (13) Second (44) Second (48) First (7) First (28) Second (34) First (5) First (11) First (11) First (11) Second (41) Second (42) First (12) First (13) First (12) First (13) First (29) First (21) First (25) Second (42) First (22)
 ^ 35 - '10 tied (UK) · '96 (UMass) ^ 33 - '06 tied (Wemphis) Calipari is the winningest coach in NCAA Division I history for a five-year span with 173 victories from 2008-12. Calipari is one of only two coaches (Rick Pitino) to lead three different schools to a Final Four. Calipari is one of only three coaches (Rick Pitino) to lead three different schools to a Final Four. Calipari is one of only three coaches (John Wooden, Mike Kzryzewski) to go to four Final Fours in a five-season span. Calipari has advanced to the Sweet 16 in 12 of the last 18 NCAA Tournaments played and the Elite Eight 10 times. Calipari has helped 61 players earn selection in the NBA Draft, including 43 first-round picks, and has had at least two players selected in 18 straight years (since 2007) with 11 times having three players drafted including five times with at least four. Calipari had seven players make the 2024 NBA All-Star game rosters. The next closest was Duke with two. Also, Calipari had a nation's best 22 players on 2024 NBA Playoff rosters (on 13 of the 22 teams). Calipari had seven players on the Olympic rosters in 2024, the most of any coach. ^ USA: Bam Adebayo, Anthony Davis and Devin Booker ^ CANADA: Shai Gilgeous-Alexander, Jamal Murray and Trey Lyles ^ SOUTH SUDAN: Wenyen Gabriel In his career, his players have won each of the six NBA major awards: ^ NIBA Player of the Year ^ NIBA Player of the Year ^ NIBA Rokvies of the Year ^ NIBA Rokvies of the Year ^ NIBA Rokvies of the Year ^ AIBA move wins in a 10-year period than any other coach in 	KARL-ANTHONY TOWNS (UK) Willie Cauley-Stein (UK) Trey Lyles (UK) Devin Booker (UK) Andrew Harrison (UK) Dakari Johnson (UK) Jamal Murray (UK) Skal Labissière (UK) Tyler Ulis (UK) De'Aaron Fox (UK) Malik Monk (UK) Bam Adebayo (UK) Kevin Knox (UK) Bam Adebayo (UK) Kevin Knox (UK) Shai Gilgeous-Alexander (UK) Jarred Vanderbilt (UK) Hamidou Diallo (UK) PJ Washington (UK) Tyler Herro (UK) Keldon Johnson (UK) Tyrese Maxey (UK) Immanuel Quickley (UK) Nick Richards (UK) Brandon Boston Jr. (UK)	\$ \$ \$ \$ \$ \$ \$ \$ \$ \$ \$ \$ \$ \$ \$ \$ \$ \$ \$	2015 2015 2015 2015 2016 2016 2016 2016 2017 2017 2017 2017 2017 2018 2018 2018 2018 2018 2019 2019 2019 2020 2020 2020 2020 2021 2021	FIRST (1) First (6) First (12) First (13) Second (44) Second (48) First (7) First (28) Second (34) First (7) First (28) Second (34) First (7) First (10) First (11) First (11) First (11) Second (41) Second (42) First (12) First (13) First (29) First (21) First (22) Second (42) First (22) Second (51)
 35 - '10 tied (UK) • '96 (UMass) 33 - '06 tied (Memphis) Calipari is the winningest coach in NCAA Division I history for a five-year span with 173 victories from 2008-12. Calipari is the first coach in NCAA Division I history to record five straight 30-win seasons. Calipari is one of only two coaches (Rick Pitino) to lead three different schools to a Final Four. Calipari is one of only three coaches (John Wooden, Mike Kzryzewski) to go to four Final Fours in a five-season span. Calipari has advanced to the Sweet 16 in 12 of the last 18 NCAA Tournaments played and the Elite Eight 10 times. Calipari has helped 61 players earn selection in the NBA Draft, including 43 first-round picks, and has had at least two players selected in 18 straight years (since 2007) with 11 times having three players drafted including five times with at least four. Calipari had seven players make the 2024 NBA All-Star game rosters. The next closest was Duke with two. Also, Calipari had a nation's best 22 players on 2024 NBA Playoff rosters (on 13 of the 22 teams). Calipari had seven players on the Olympic rosters in 2024, the most of any coach. USA: Bam Adebayo, Anthony Davis and Devin Booker ^ CANADA: Shai Gilgeous-Alexander, Jamal Murray and Trey Lyles ^ SOUTH SUDAN: Wenyen Gabriel In his career, his players fine Year 1 NBA Player of the Year 1 NBA Nost Improved Players 2 AIBA Most Improved Players 2 Calipari had more wins in a 10-year period than any other coach in college basketball history with 327 from 2006-15. 	KARL-ANTHONY TOWNS (UK)Willie Cauley-Stein (UK)Trey Lyles (UK)Devin Booker (UK)Andrew Harrison (UK)Dakari Johnson (UK)Jamal Murray (UK)Skal Labissière (UK)Tyler Ulis (UK)De'Aaron Fox (UK)Malik Monk (UK)Bam Adebayo (UK)Kevin Knox (UK)Shai Gilgeous-Alexander (UK)Jarred Vanderbilt (UK)Hamidou Diallo (UK)PJ Washington (UK)Tyler Herro (UK)Keldon Johnson (UK)Tyrese Maxey (UK)Immanuel Quickley (UK)Nick Richards (UK)Isaiah Jackson (UK)	\$ \$ \$ \$ \$ \$ \$ \$ \$ \$ \$ \$ \$ \$ \$ \$ \$	2015 2015 2015 2015 2016 2016 2016 2016 2016 2017 2017 2017 2017 2018 2018 2018 2018 2018 2019 2019 2019 2020 2020 2020 2021	FIRST (1) First (6) First (12) First (13) Second (44) Second (48) First (7) First (28) Second (34) First (5) First (11) First (11) First (11) Second (41) Second (42) First (12) First (13) First (12) First (13) First (29) First (21) First (25) Second (42) First (22)
 35 - '10 tied (UK) • '96 (UMass) 33 - '06 tied (Memphis) Calipari is the winningest coach in NCAA Division I history for a five-year span with 173 victories from 2008-12. Calipari is the first coach in NCAA Division I history to record five straight 30-win seasons. Calipari is one of only two coaches (Rick Pitino) to lead three different schools to a Final Four. Calipari is one of only three coaches (John Wooden, Mike Kzryzewski) to go to four Final Fours in a five-season span. Calipari has advanced to the Sweet 16 in 12 of the last 18 NCAA Tournaments played and the Elite Eight 10 times. Calipari has helped 61 players earn selection in the NBA Draft, including 43 first-round picks, and has had at least two players selected in 18 straight years (since 2007) with 11 times having three players drafted including five times with at least four. Calipari had seven players make the 2024 NBA All-Star game rosters. The next closest was Duke with two. Also, Calipari had a nation's best 22 players on 2024 NBA Playoff rosters (on 13 of the 22 teams). Calipari had seven players on the Olympic rosters in 2024, the most of any coach. ^ USA: Bam Adebayo, Anthony Davis and Devin Booker ^ CANADA: Shai Gilgeous-Alexander, Jamal Murray and Trey Lyles ^ SOUTH SUDAN: Wenyen Gabrie! In his career, his players for the Year ^ NBA Defensive Players of the Year ^ NBA Defensive Player of the Year ^ NBA Defensive Player of the Year ^ NBA Netokies of the Year ^ S NBA Rookies of the Year ^ Calipari was the fourth-fastest coach to 800 on-court wins, behind 	KARL-ANTHONY TOWNS (UK)Willie Cauley-Stein (UK)Trey Lyles (UK)Devin Booker (UK)Andrew Harrison (UK)Dakari Johnson (UK)Jamal Murray (UK)Skal Labissière (UK)Tyler Ulis (UK)De'aron Fox (UK)Malik Monk (UK)Bam Adebayo (UK)Kevin Knox (UK)Shai Gilgeous-Alexander (UK)Jarred Vanderbilt (UK)PJ Washington (UK)Tyler Herro (UK)Keldon Johnson (UK)Tyrese Maxey (UK)Immanuel Quickley (UK)Nick Richards (UK)Brandon Boston Jr. (UK)Shaedon Sharpe (UK)	\$ \$ \$ \$ \$ \$ \$ \$ \$ \$ \$ \$ \$ \$ \$ \$ \$ \$ \$	2015 2015 2015 2015 2016 2016 2016 2016 2017 2017 2017 2017 2017 2018 2018 2018 2018 2018 2019 2019 2019 2020 2020 2020 2020 2021 2021	FIRST (1) First (6) First (12) First (13) Second (44) Second (48) First (7) First (28) Second (34) First (7) First (28) Second (34) First (7) First (10) First (11) First (11) First (11) Second (41) Second (42) First (12) First (13) First (29) First (21) First (22) Second (42) First (22) Second (51)
 35 - '10 tied (UK) • '96 (UMass) 33 - '06 tied (Memphis) Calipari is the winningest coach in NCAA Division I history for a five-year span with 173 victories from 2008-12. Calipari is the first coach in NCAA Division I history to record five straight 30-win seasons. Calipari is one of only two coaches (Rick Pitino) to lead three different schools to a Final Four. Calipari is one of only three coaches (John Wooden, Mike Kzryzewski) to go to four Final Fours in a five-season span. Calipari has advanced to the Sweet 16 in 12 of the last 18 NCAA Tournaments played and the Elite Eight 10 times. Calipari has helped 61 players earn selection in the NBA Draft, including 43 first-round picks, and has had at least two players selected in 18 straight years (since 2007) with 11 times having three players drafted including five times with at least four. Calipari had seven players make the 2024 NBA All-Star game rosters. The next closest was Duke with two. Also, Calipari had a nation's best 22 players on 2024 NBA Playoff rosters (on 13 of the 22 teams). Calipari had seven players on the Olympic rosters in 2024, the most of any coach. USA: Bam Adebayo, Anthony Davis and Devin Booker ^ CANADA: Shai Gilgeous-Alexander, Jamal Murray and Trey Lyles ^ SOUTH SUDAN: Wenyen Gabriel In his career, his players fine Year 1 NBA Player of the Year 1 NBA Nost Improved Players 2 AIBA Most Improved Players 2 Calipari had more wins in a 10-year period than any other coach in college basketball history with 327 from 2006-15. 	KARL-ANTHONY TOWNS (UK) Willie Cauley-Stein (UK) Trey Lyles (UK) Devin Booker (UK) Andrew Harrison (UK) Dakari Johnson (UK) Jamal Murray (UK) Skal Labissière (UK) Tyler Ulis (UK) De'Aaron Fox (UK) Malik Monk (UK) Bam Adebayo (UK) Kevin Knox (UK) Bam Adebayo (UK) Kevin Knox (UK) Shai Gilgeous-Alexander (UK) Jarred Vanderbilt (UK) Hamidou Diallo (UK) PJ Washington (UK) Tyler Herro (UK) Keldon Johnson (UK) Tyrese Maxey (UK) Immanuel Quickley (UK) Nick Richards (UK) Isaiah Jackson (UK) Brandon Boston Jr. (UK)	\$ \$ \$ \$ \$ \$ \$ \$ \$ \$ \$ \$ \$ \$ \$ \$ \$ \$ \$	2015 2015 2015 2015 2016 2016 2016 2016 2017 2017 2017 2017 2017 2017 2018 2018 2018 2018 2018 2019 2019 2019 2020 2020 2020 2020 2021 2021	FIRST (1) First (6) First (12) First (13) Second (44) Second (48) First (7) First (28) Second (34) First (7) First (28) Second (34) First (7) First (10) First (11) First (11) Second (41) Second (41) Second (45) First (12) First (12) First (29) First (21) First (22) Second (42) First (22) Second (51) First (7) First (29)
 35 - '10 tied (UK) • '96 (UMass) 33 - '06 tied (Memphis) Calipari is the winningest coach in NCAA Division I history for a five-year span with 173 victories from 2008-12. Calipari is the first coach in NCAA Division I history to record five straight 30-win seasons. Calipari is one of only two coaches (Rick Pitino) to lead three different schools to a Final Four. Calipari is one of only three coaches (John Wooden, Mike Kzryzewski) to go to four Final Fours in a five-season span. Calipari has advanced to the Sweet 16 in 12 of the last 18 NCAA Tournaments played and the Elite Eight 10 times. Calipari has helped 61 players earn selection in the NBA Draft, including 43 first-round picks, and has had at least two players selected in 18 straight years (since 2007) with 11 times having three players drafted including five times with at least four. Calipari had seven players make the 2024 NBA All-Star game rosters. The next closest was Duke with two. Also, Calipari had a nation's best 22 players on 2024 NBA Playoff rosters (on 13 of the 22 teams). Calipari had seven players on the Olympic rosters in 2024, the most of any coach. ^ USA: Bam Adebayo, Anthony Davis and Devin Booker ^ CANADA: Shai Gilgeous-Alexander, Jamal Murray and Trey Lyles ^ SOUTH SUDAN: Wenyen Gabriel In his career, his players have won each of the six NBA major awards: ^ 1 NBA Player of the Year ^ 1 NBA Nefensive Players of the Year ^ 2 NBA Most Improved Players ^ 3 NBA Rookies of the Year ^ 2 NBA Rookies of the Year Calipari had more wins in a 10-year period than any other coach in college basketball history with 327 from 2006-15. Calipari was the fourth-fastest coach to 800 on-court wins, behind Adolph Rupp, Roy Williams and Dean Smith. 	KARL-ANTHONY TOWNS (UK)Willie Cauley-Stein (UK)Trey Lyles (UK)Devin Booker (UK)Andrew Harrison (UK)Dakari Johnson (UK)Jamal Murray (UK)Skal Labissière (UK)Tyler Ulis (UK)De'Aaron Fox (UK)Malik Monk (UK)Bam Adebayo (UK)Kevin Knox (UK)Shai Gilgeous-Alexander (UK)Jarred Vanderbilt (UK)PJ Washington (UK)Tyler Herro (UK)Keldon Johnson (UK)Tyrese Maxey (UK)Immanuel Quickley (UK)Nick Richards (UK)Brandon Boston Jr. (UK)TyTy Washington Jr. (UK)Cason Wallace (UK)	\$ \$ \$ \$ \$ \$ \$ \$ \$ \$ \$ \$ \$ \$ \$ \$ \$ \$ \$	2015 2015 2015 2015 2016 2016 2016 2016 2017 2017 2017 2017 2017 2017 2018 2018 2018 2018 2018 2019 2019 2019 2020 2020 2020 2020 2021 2021	FIRST (1) First (6) First (12) First (13) Second (44) Second (48) First (7) First (28) Second (34) First (7) First (28) Second (34) First (7) First (1) First (11) First (11) Second (41) Second (41) Second (42) First (12) First (12) First (29) First (21) First (22) Second (42) First (22) Second (51) First (7) First (29) First (10)
 ^ 35 - '10 tied (UK) · '96 (UMass) ^ 33 - '06 tied (Memphis) Calipari is the winningest coach in NCAA Division I history for a five-year span with 173 victories from 2008-12. Calipari is one of only two coaches (Rick Pitino) to lead three different schools to a Final Four. Calipari is one of only three coaches (John Wooden, Mike Kzryzewski) to go to four Final Fours in a five-season span. Calipari has advanced to the Sweet 16 in 12 of the last 18 NCAA Tournaments played and the Elite Eight 10 times. Calipari has helped 61 players earn selection in the NBA Draft, including 43 first-round picks, and has had at least two players selected in 18 straight years (since 2007) with 11 times having three players drafted including five times with at least four. Calipari has deven players make the 2024 NBA All-Star game rosters. The next closest was Duke with two. Also, Calipari had a nation's best 22 players on 2024 NBA Playoff rosters (on 13 of the 22 teams). Calipari had seven players on the Olympic rosters in 2024, the most of any coach. ^ USA: Bam Adebayo, Anthony Davis and Devin Booker ^ CANADA: Shai Gilgeous-Alexander, Jamal Murray and Trey Lyles ^ SOUTH SUDAN: Wenyen Gabriel In his career, his players have won each of the six NBA major awards: ^ NIBA Player of the Year ^ NIBA Rokvies of the Year ^ SA NBA Rookies of the Year ^ Calipari had more wins in a 10-year period than any other coach in college basketball history with 327 from 2006-15. Calipari was the eighth-fastest NCAA Division I men's basketball 	KARL-ANTHONY TOWNS (UK) Willie Cauley-Stein (UK) Trey Lyles (UK) Devin Booker (UK) Andrew Harrison (UK) Dakari Johnson (UK) Jamal Murray (UK) Skal Labissière (UK) Tyler Ulis (UK) De'Aaron Fox (UK) Malik Monk (UK) Bam Adebayo (UK) Kevin Knox (UK) Bam Adebayo (UK) Kevin Knox (UK) Shai Gilgeous-Alexander (UK) Jarred Vanderbilt (UK) Hamidou Diallo (UK) PJ Washington (UK) Tyler Herro (UK) Keldon Johnson (UK) Tyrese Maxey (UK) Immanuel Quickley (UK) Nick Richards (UK) Isaiah Jackson (UK) Brandon Boston Jr. (UK) Cason Wallace (UK) Chris Livingston (UK)	\$ \$ \$ \$ \$ \$ \$ \$ \$ \$ \$ \$ \$ \$ \$ \$ \$ \$ \$	2015 2015 2015 2015 2016 2016 2016 2016 2017 2017 2017 2017 2017 2017 2018 2018 2018 2018 2018 2018 2019 2019 2019 2020 2020 2020 2020 2021 2021	FIRST (1) First (6) First (12) First (13) Second (44) Second (48) First (7) First (28) Second (34) First (5) First (11) First (12) First (11) First (11) Second (41) Second (45) First (12) First (13) First (29) First (21) First (22) Second (42) First (22) Second (51) First (10) Second (58)
 35 - '10 tied (UK) • '96 (UMass) 33 - '06 tied (Memphis) Calipari is the winningest coach in NCAA Division I history for a five-year span with 173 victories from 2008-12. Calipari is the first coach in NCAA Division I history to record five straight 30-win seasons. Calipari is one of only two coaches (Rick Pitino) to lead three different schools to a Final Four. Calipari is one of only three coaches (John Wooden, Mike Kzryzewski) to go to four Final Fours in a five-season span. Calipari is one of only three coaches (John Wooden, Mike Kzryzewski) to go to four Final Fours in a five-season span. Calipari has advanced to the Sweet 16 in 12 of the last 18 NCAA Tournaments played and the Elite Eight 10 times. Calipari has helped 61 players earn selection in the NBA Draft, including 43 first-round picks, and has had at least two players selected in 18 straight years (since 2007) with 11 times having three players drafted including five times with at least four. Calipari had seven players make the 2024 NBA All-Star game rosters. The next closest was Duke with two. Also, Calipari had anation's best 22 players on 2024 NBA Playoff rosters (on 13 of the 22 teams). Calipari had seven players on the Olympic rosters in 2024, the most of any coach. ^ USA: Bam Adebayo, Anthony Davis and Devin Booker ^ CANADA: Shai Gilgeous-Alexander, Jamal Murray and Trey Lyles ^ SOUTH SUDAN: Wenyen Gabrie! In his career, his players have won each of the six NBA major awards: ^ 1 NBA Player of the Year ^ 1 NBA Defensive Players of the Year ^ 2 NBA Most Improved Players ^ 3 NBA Rookies of the Year ^ Calipari had more wins in a 10-year period than any other coach in college basketball history with 327 from 2006-15. Calipari was the fourth-fastest coach to 800 on-court wins, behind Adolph Rupp, Roy Williams and Dean Smith. Calipari's 31 combined regula	KARL-ANTHONY TOWNS (UK)Willie Cauley-Stein (UK)Trey Lyles (UK)Devin Booker (UK)Andrew Harrison (UK)Dakari Johnson (UK)Jamal Murray (UK)Skal Labissière (UK)Tyler Ulis (UK)De'Aaron Fox (UK)Malik Monk (UK)Bam Adebayo (UK)Kevin Knox (UK)Shai Gilgeous-Alexander (UK)Jarred Vanderbilt (UK)PJ Washington (UK)Tyler Herro (UK)Keldon Johnson (UK)Tyrese Maxey (UK)Immanuel Quickley (UK)Nick Richards (UK)Brandon Boston Jr. (UK)TyTy Washington Jr. (UK)Cason Wallace (UK)	\$ \$ \$ \$ \$ \$ \$ \$ \$ \$ \$ \$ \$ \$ \$ \$ \$ \$ \$	2015 2015 2015 2015 2016 2016 2016 2016 2017 2017 2017 2017 2017 2017 2018 2018 2018 2018 2018 2019 2019 2019 2020 2020 2020 2020 2021 2022 2022	FIRST (1) First (6) First (12) First (13) Second (44) Second (48) First (7) First (28) Second (34) First (7) First (28) Second (34) First (7) First (1) First (11) First (11) Second (41) Second (41) Second (42) First (12) First (12) First (29) First (21) First (22) Second (42) First (22) Second (51) First (7) First (29) First (10)
 35 - '10 tied (UK) · '96 (UMass) 33 - '06 tied (Memphis) Calipari is the winningest coach in NCAA Division I history for a five-year span with 173 victories from 2008-12. Calipari is one of only two coaches (Rick Pitino) to lead three different schools to a Final Four. Calipari is one of only three coaches (Rick Pitino) to lead three different schools to a Final Four. Calipari is one of only three coaches (John Wooden, Mike Kzryzewski) to go to four Final Fours in a five-season span. Calipari has advanced to the Sweet 16 in 12 of the last 18 NCAA Tournaments played and the Elite Eight 10 times. Calipari has helped 61 players earn selection in the NBA Draft, including 43 first-round picks, and has had at least two players selected in 18 straight years (since 2007) with 11 times having three players drafted including five times with at least four. Calipari had seven players make the 2024 NBA All-Star game rosters. The next closest was Duke with two. Also, Calipari had a nation's best 22 players on 2024 NBA Playoff rosters (on 13 of the 22 teams). Calipari had seven players on the Olympic rosters in 2024, the most of any coach. ^ USA: Bam Adebayo, Anthony Davis and Devin Booker ^ CANADA: Shai Gilgeous Alexander, Jamal Murray and Trey Lyles ^ SOUTH SUDAN: Wenyen Gabrie! In his career, his players of the Year ^ 1 NBA Player of the Year ^ 1 NBA Player of the Year ^ 1 NBA Player of the Year ^ 2 NBA Most Improved Players ^ 3 DA Rookies of the Year ^ Calipari was the fourth-fastest coach to 800 on-court wins, behind Adolph Rupp, Roy Williams and Dean Smith. Calipari vas the fourth-fastest NCAA Division I men's basketball coach to reach 400 victories at a single school (516 games at UK). 	KARL-ANTHONY TOWNS (UK) Willie Cauley-Stein (UK) Trey Lyles (UK) Devin Booker (UK) Andrew Harrison (UK) Dakari Johnson (UK) Jamal Murray (UK) Skal Labissière (UK) Tyler Ulis (UK) De'Aaron Fox (UK) Malik Monk (UK) Bam Adebayo (UK) Kevin Knox (UK) Bam Adebayo (UK) Kevin Knox (UK) Shai Gilgeous-Alexander (UK) Jarred Vanderbilt (UK) Hamidou Diallo (UK) PJ Washington (UK) Tyler Herro (UK) Keldon Johnson (UK) Tyrese Maxey (UK) Immanuel Quickley (UK) Nick Richards (UK) Isaiah Jackson (UK) Brandon Boston Jr. (UK) Cason Wallace (UK) Chris Livingston (UK)	\$ \$ \$ \$ \$ \$ \$ \$ \$ \$ \$ \$ \$ \$ \$ \$ \$ \$ \$	2015 2015 2015 2015 2016 2016 2016 2016 2017 2017 2017 2017 2017 2017 2018 2018 2018 2018 2018 2018 2019 2019 2019 2020 2020 2020 2020 2021 2021	FIRST (1) First (6) First (12) First (13) Second (44) Second (48) First (7) First (28) Second (34) First (5) First (11) First (12) First (11) First (11) Second (41) Second (45) First (12) First (13) First (29) First (21) First (22) Second (42) First (22) Second (51) First (10) Second (58)

Antonio Reeves (UK)

• KENTUCKY

Player (School)

Lou Roe (UMass)

All-Time Calipari Draft Picks 61 PLAYERS (43 1st Rd • 18 2) \$ - 29 NBA Lottery Picks

Year

1995

Rd (Overall)

Second (30)

Second (47)

2024

50 Players 37 1st Rd • 13 2nd Rd

DID VOII KNO

UIU TUU KNUW)
Calipari Record in Conference Games:	
Calipari's April Record:	
Calipari's NCAA Tournament Record:	
Record in Conference Tournaments:	
Calipari's players have earned:	
^ 4 National Players of the Year (3 UK, 1 UMass))
^ 2 National Freshmen of the Year (1 UK, 1 MEM	
^ 12 Conference Players of the Year (6 UK, 3 ME	M, 3 UMass)
^ 20 Conference Frosh/Newcomers of the Year (12 UK, 6 MEM, 2 UMass)
^ 25 All-American Honors (14 UK, 8 MEM, 3 UMa	
^ 80 All-Conference Selections (36 UK, 22 MEM	
Calipari has won an NCAA, single-season record	
in his career Memphis in '08, UK in '12 and L	
wins at UMass in '96 led the NCAA and are a UM	
 Calipari's teams have led the NCAA in wins six t 38 - '08 (MEM) • '12 (UK) • '15 (UK) 	linies.
^ 35 – '10 tied (UK) • '96 (UMass)	
^ 33 – '06 tied (Memphis)	
Calipari is the winningest coach in NCAA Divisi	on I history for a five-
year span with 173 victories from 2008-12.	
Calipari is the first coach in NCAA Division I	history to record five
straight 30-win seasons.	,
· Calipari is one of only two coaches (Rick Pitino)	to lead three different
schools to a Final Four.	
Calipari is one of only three coaches (John Woo	
to go to four Final Fours in a five-season span.	
Calipari has advanced to the Sweet 16 in 12 of the second se	the last 18 NCAA Tour-
naments played and the Elite Eight 10 times.	
 Calipari has helped 61 players earn selection in ing 43 first-round picks, and has had at least 	
in 18 straight years (since 2007) with 11 times	
drafted including five times with at least four.	naving three players
Calipari had seven players make the 2024 NBA	All-Star name rosters
The next closest was Duke with two. Also, Calip	
22 players on 2024 NBA Playoff rosters (on 13 c	
· Calipari had seven players on the Olympic ros	
of any coach.	
^ USA: Bam Adebayo, Anthony Davis and Devin	Booker
^ CANADA: Shai Gilgeous-Alexander, Jamal Mur	ray and Trey Lyles
^ SOUTH SUDAN: Wenyen Gabriel	
In his career, his players have won each of the	six NBA major awards:
^ 1 NBA Player of the Year	
^ 1 NBA Defensive Player of the Year	
^ 1 NBA Sixth Man of the Year ^ 2 NBA Most Improved Players	
^ 3 NBA Rookies of the Year	
Calipari had more wins in a 10-year period that	an any other coach in
college basketball history with 327 from 2006-	
Calipari was the fourth-fastest coach to 800	
Adolph Rupp, Roy Williams and Dean Smith.	
Calipari was the eighth-fastest NCAA Divisio	on I men's basketball
	1/51/ 1/10

CALIPARI REACHES 800 CAREER VICTORIES

With Kentucky's overtime win over Mississippi State on Jan. 25, 2022, John Calipari reached 800 on-court wins. At the time he was one of just 22 coaches, regardless of NCAA level of classification, to reach that barrier. Only 14 coaches have done it with at least 10 seasons at the Division I level. Calipari was the fourth-fastest coach to 800 on-court wins at 1,037 games. Only Adolph Alabam

Rupp (972 games), Roy Williams (1,012 games) and Dean Smith (1,029 games) did it faster. Althound Calinari is still climbing the charts, be is doing it nearly as fast as anyone else

in NCAA history. When he defeated Missispipi State on Jan. 17, 2024, Calipari became the third-fastest active head coach to 400 wins at a single program, trailing only Bill Self (Kansas - 484) and Mark Few (Gonzaga - 499). Overall, Calipari needed just 516 games to reach 400 wins while at UK to rank the eighth fastest in Division I history.

All-Time Coaching On-Court Win Totals at the Division I Level (thru 2023-24):			Calipari's Milestone On-Court Wins			
 Mike Krzyzewski 	1,202	1	Southern Connecticut	11/26/88		
2. Jim Boeheim	1,116	100	Temple	03/11/93		
Roy Williams	903	200	at Houston	01/06/01		
4. Bob Knight	899	300	at #9 Louisville	02/09/05		
5. Dean Smith	879	400	at Tulane	02/20/08		
6. Jim Calhoun	877	500	#13 Florida	02/26/11		
7. Adolph Rupp	876	600	vs #5 Kansas	11/148/14		
8. Bob Huggins	863	700	Illinois-Chicago	11/26/17		
9. JOHN CALIPARI (active)	860	800	Mississippi State	01/25/22		
Rick Pitino (active)	860					
11. Cliff Ellis	833					
12. Rick Barnes (active)	813					
Bill Self (active)	813					
14. Eddie Sutton	806					

PRESIDENT CALIPARI

University of Arkansas head coach John Calipari will serve as the **President of the NABC Board of Directors for the 2024-25 season**. Calipari's term as President will run through the 2025 Men's Final Four.

In his role as NABC President, Calipari will provide strategic leadership for the NABC Board of Directors on its advocacy work and initiatives that support the coaching community and the game of basketball.

"John Calipari is one of basketball's most impactful leaders, and he has a passion for addressing issues that impact the sport and the coaching profession," said NABC Executive Director Craig Robinson. "Coach Calipari has long been a vocal advocate for coaches from all levels, and I'm confident our entire NABC membership will benefit from his service in this role."

Calipari first joined the NABC Board of Directors in 2013, and served as its First Vice President last season (2-23-24).

FIRST BALLOT HALL OF FAMER

John Calipari joined basketball's fraternity of legends in September of 2015 after being elected to the Naismith Memorial Basketball Hall of Fame on the first ballot. Calipari joined an elite group of basketball players and coaches in the Naismith Hall of Fame, considered to be one of the ultimate honors in the sport.

The Class of 2015 included Calipari, Dick Bevetta, Louie Dampier, Lindsay Gaze, Tom Heinsohn, John Isaacs, Spencer Haywood, Lisa Leslie, Dikembe Mutombo, George Raveling and JoJo White. Calipari was inducted in Springfield, Mass., and nearly 70 of his former players joined him on stage during his acceptance speech.

COACH CAL IMMORTALIZED AT UMASS, CLARION, CONFERENCE USA

John Calipari's Hall of Fame rise began at **UMass**, and the school honored his program's breakthrough in the 1990s by unveiling a statue of Calipari on the Amherst campus in September 2021. Calipari was one of four icons synonymous with UMass basketball to earn the honor. Calipari's statue was unveiled next to Marcus Camby, Julius Erving and the late Jack Leaman outside the Mullins Center.

At UMass, Calipari led the Minutemen to a 193-71 on-court record in his eight seasons as head coach from 1989-96. His .731 career winning percentage remains the best in school history. Calipari led UMass to five straight NCAA Tournament appearances from 1992 to 1996 after UMass had gone to the NCAAs only once in the first 81 years of the program. His Minutemen made the Atlantic 10's first and only Final Four appearance during the 1996 season, during which they went 35-2 overall and spent 10 weeks ranked No. 1 in the nation. Following the 1996 season, Calipari was named National Coach of the Year by the National Association of Basketball Coaches, The Sporting News and Naismith.

Clarion honored Calipari by having a statue erected and naming the basketball court in his honor. Tippin Gymnasium's floor was officially renamed the John V. Calipari Court in September 2021 and is better known as "Coach Cal Court." Calipari started his college playing career at UNC Wilmington before transferring to Clarion in 1981, helping the Golden Eagles reach their first NCAA Division II Tournament in program history that year.

In the summer of 2022, Calipari was enshrined into the **Conference USA** Hall of Fame. Calipari was honored by the league for his impressive tenure as head men's basketball coach at the University of Memphis, where he coached from the 2000-09. Calipari led the Tigers to the 2008 NCAA title game, including an NCAA, single-seasonn record 38 wins. As a result, he earned his second Naismith National Coach of the Year honor, becoming only the second coach to earn the honor multiple times since its inception in 1987. Calipari, the 2009 Sports Illustrated National Coach of the Year, led the Tigers to nine straight 20-win campaigns and nine consecutive postseason appearances, the only Memphis coach to do that. He posted 252 on-court wins – 28.0 wins per season – as the Tigers' head coach, making him the winningest coach in School history. From 2006-08, the Tigers won 104 games, making Calipari the winningest head coach in NCAA Division I history in a three-year span.

A WOODEN AWARD LEGEND OF COACHING

On Oct. 3, 2023, it was announced that John Calipari would receive the John R. Wooden Award "Legends of Coaching" honor. On April 12, 2024, the newly named Razorback head basketball coach was on hand for the trophy presentation at the Los Angeles Athletic Club.

The "Legends of Coaching" honor recognizes coaches who exemplify Coach Wooden's high standard of coaching success and personal integrity. The award was adopted by the Wooden Award Steering Committee in 1999. The honorees are selected based on character, success on the court, graduation rate of student-athletes in their basketball program, coaching philosophy, and identification with the goals of the John R. Wooden Award. He will be presented the honor along with the 2024 Wooden Award winners on April 12, 2024. Chairman of the Wooden Award Steering Committee Sam Lagana said, "Coach John Calipari has been a significant part of the Wooden Award experience, dating back to his first

20-7 Alabama Alabama-Birmingham (UAB) 15-3 2-0 Albany Arizona 1-1 Arizona State 2-1 16-9 Arkansas Arkansas-Little Rock 4-0 1-0 Arkansas-Pine Bluff 1-0 Arkansas State 4-0 Auburn 15-6 --/93 Austin Peav 6-1 1-3 0-1 Baylor Bellarmine 1-0 2-0 Belmont Boise Stat 1-0 7-1 Boston Boston College 2-0 1-0 Bradlev Bucknell 1-0 3-0 Buffalo BYU 1-0 Cal State-Northridge 1-0 1-0 Canisius **Central Arkansas** 1-0 1-0 Central Connecticut State 2-0 Central Florida (UCF) 5-0 Central Michigan 1-0 Charlotte 2-3 Chattanooga 2-0 Christian Brothers 2-0 Cincinnati 6-7 Cleveland State 4-0 Coastal Carolina 1-0 Colorado 1-1 Colorado State 0-1 1-0 Columbia Connecticu 2-5 Coppin State 1-0 1-0 Cornell Dartmouth 1-0 1-0 Davidson 1-0 Davton DePaul 4-2 Detroit 1-0 Drexel 2-0 Duke 1-4 13-4 Duquesne East Carolina 7-0 East Tennessee State 4-0 Eastern Kentucky 4-0 Eastern Michigan 2-0 Evansville 0-1 1-0 Fairfield Fairleigh Dickinson 1-0 0-1 Florida 25-11 Florida A&M 1-0 Florida State Florida Tech 0-1 5-0 Fordham Fort Wayne 1-0 Furman George Mason 1-0 George Washington 8-9 2-1 Georaetown 23-4 1-0 Georgia Georgia Tech 2-2 Gonzaga 4-2 Grand Canvon 1-0 Hampton 1-0 Hartford 2-0 Harvard 2-0 High Poin Hofstra 1-0 4-1 Holy Cross Houston 17-3 2-0 Howard Illinois 0-1 1-2 Illinois-Chicago (UIC) 1-0 Illinois State Indiana 3-2 0-1 lowa lowa State 2-0 Jackson State Kansas 5-9

Overall

1-0

Abilene Christian

CALIPARI VS. ALL OPPON <u>Opponen</u>t at ARK Overall at ARK Kansas State 2-2 Keene State 1-0 Kentucky 2-4 ---La Salle 3-0 Lafayette (Pa.) 1-0 5-0 Lamar LIU-Brooklyn 1-0 Lipscomb 2-0 1-0 Long Beach State 1-0 Louisiana State (LSU) 15-6 1-0 Louisiana Tech 1-1 Louisville 19-8 Loyola (Md.) 1-0 Manhattan 2-0 Marist 2-0 Marquette 3-1 Marshall 7-0 Marvland Maryland-Eastern Shore 1-0 1-0 Massachusetts 1-0 Massachusetts-Lowell 2-1 Memphis 1-0 Miami (Fla.) 2-1 1-0 Miami (Ohio) Michigan 3-0 1-0 Michigan State 3-2 Middle Tennesse 3-0 Milwaukee 1-0 Mississippi (Ole Miss) 19-6 1-0 Mississippi State 20-1 Mississippi Valley State 1-0 Missouri 12-6 1-0 Monmouth 2-0 Montana State 1-0 Morehead State 3-0 Mount St. Mary's 2-0 Murray State 1-0 Nevada 1-0 New Hampshire 5-0 New Mexico 1-0 New Mexico State New Orleans 1-0 N.IIT 1-0 North Carolina 9-4 UNC-Asheville 2-0 UNC-Greensboro 2-0 UNC-Wilminaton 1-1 North Carolina A&T 1-0 1-0 North Carolina Stat 1-0 North Dakota 1-0 North Florida 2-0 North Texas 1-0 Northeastern 3-1 Northern Kentucky 2-0 Northwestern State 1-0 Notre Dame 2-3 Oakland 2-1 1-0 Ohio 1-0 Ohio State 1-3 Oklahoma 5-2 0-1 Oklahoma State 0-2 Old Dominion Oral Roberts 1-0 Oregon State 1-0 Pacific 1-0 1-0 4-0 Penn 4-4 Penn State Pepperdine 1-0 2-1 Pittsburah Portland 3-0 Princeton 2-0 Providence 4-1 2-1 Purdue 1-0 Radford Rhode Island 16-2 Rice 4-0 Richmond 1-1 1-0 Rider Robert Morris 2-1 11-4 Rutgers Saint Louis 4-3 Saint Peter's 0-1 Sam Houston State 1-0 3-0 Samford Santa Clara 1-0

EN	ITS		
Oppor	nent	Overall	at ARK
Sava	ınnah State	1-0	-
	n Hall	1-1	-
Sien		4-0	•
	th Carolina	16-6	
	h Carolina State	1-0	-
	h Florida (USF)	10-1	•
	hern	1-0 2-0	
SMU	hern Cal	7-0	· ·
	h Connecticut	1-0	
	heastern Louisiana	3-0	
	hern Illinois	1-0	
	hern Miss	15-4	
	hwest Texas St.	1-0	•
	onaventure	17-1	-
St. J	ohn's	1-0	•
Sain	t Joseph's	16-5	-
	t Mary's College	1-0	
Sain	t Peter's	1-0	
	ford	3-2	-
	hen F. Austin	1-0	-
	ehill	1-0	-
Ston	y Brook	1-0	· ·
Syra TCU	cuse	3-2 7-1	
Tem	nlo	13-11	
	nessee	22-17	0-1
	iessee-Martin	5-0	
	lessee State	1-0	
	lessee Tech	1-0	
Texa		2-2	
Теха	s-Arlington	3-0	•
	s-El Paso (UTEP)	5-0	
	as-San Antonio	1-0	1-0
	IS A&M	12-5	
	s A&M-Commerce	1-0	
Tows	s Tech	1-0 1-0	· ·
Troy		2-0	1-0
Tula		16-0	
Tuls		11-1	
UCL		4-5	-
Utah		2-2	
	Valley	2-0	-
Valp	araiso	1-0	
Van	derbilt	27-6	
Vern		3-0	-
	nova	2-0	-
Virgi	inia	0-1	-
VMI	inia Taab	1-0	•
	inia Tech	3-0	
	e Forest	2-1 1-0	
	hington Virginia	13-7	
	tern Kentucky	3-0	
	iita State	2-0	
	hrop	3-0	
	onsin	1-1	-
Woff		2-0	-
	ht State	1-0	
Xavi	er	2-2	-
Yale		2-0	-
Tota	als	867-270	12-8
	AL AT SEC	ARE	NAS
1.00			

CAL AT S	SE(C A	R	ENA	S
	TOTAL	MASS	UM	UK	ARK
Coleman Coliseum	5-5	0-0	1-0	4-5	0-0
Bud Walton Arena	8-5	0-0	1-1	7-4	(9-3)
Neville Arena ^	4-6	0-0	0-0	4-6	0-0
O'Connell Center	10-5	0-0	0-0	10-5	0-0
Stegman Colilseum	7-4	0-0	0-0	7-4	0-0
Rupp Arena	0-1	0-1	0-0	(234-25)	0-0
Maravich Center	6-5	0-0	0-0	6-4	0-1
Black Pavilion #	3-1	0-0	0-0	3-1	0-0
Humphrey Coliseum	9-0	0-0	0-0	9-0	0-0
Mizzou Arena *	4-3	0-0	0-0	4-2	0-1
Lloyd Noble Center	1-1	1-1	0-0	0-0	0-0
Colonial Life Arena	5-6	0-0	0-0	5-6	0-0
Thompson-Boling Arena	9-10	0-0	1-2	8-7	0-1
Moody Center	0-0	0-0	0-0	0-0	0-0
Reed Arena	6-3	0-0	0-0	6-3	0-0
Memorial Gym	13-2	0-0	0-0	13-2	0-0
As Opposing Coach	90-57	1-2	3-3	86-49	0-3
	TOT	MASS	UM	UK	ARK
^ AUB Beard-Eaves-Memorial	1-0	0-0	0-0	1-0	0-0
# OM Tad Smith Coliseum	3-2	0-0	1-1	2-1	0-0
* MIZ Hearnes Center	0-1	0-0	0-0	0-1	

head coaching assignment at UMass. He has supported the Award and stood with his candidates and winners every step of the way. Coach Wooden had an appreciation for Coach Cal that carried through the years and Coach Calipari has demonstrated great reverence for Coach Wooden as both shared a 'players first' mentality, with emphasis on care for the student-athlete and in the value of competitive greatness. John Calipari is a wonderful addition to the fraternity of Wooden Award 'Legends of Coaching' recipients.'

Calipari's on-court success is well publicized and culminted with the highest honor in the sport by being inducted into the Naismith Hall of Fame. Off the court, Coach Calipari's impact has been felt in his community and abroad. In 2012, he founded the John Calipari Foundation which has partnered with many organizations, including: Samaritan's Feet, 4 Paws for Ability, One Parent Scholar House and Team Focus. He has partnered with the American Red Cross to raise millions of dollars to help people affected by disasters such as the 2010 Haitian earthquake, 2012 Superstorm Sandy, and the 2022 flooding in Eastern Kentucky. He helped spearhead the creation of the John McLendon Minority Leadership Initiative, a national coach-driven initiative to provide minorities with a jump-start to their careers.

CALIPARI RECEIVES JEFFERSON AWARD

John Calipari received the Jefferson Award for Outstanding Public Service in Sports by Multiplying Good on Nov. 2, 2022. For more than 50 years, Multiplying Good has honored those who put others first. Those receiving the Jefferson Award are empowered to do more, while their stories of extraordinary public service inspire others to action. It is an award that underscores impact.

Founded over 50 years ago by Jackie Kennedy Onassis, Sen. Bob Taft Jr., and Sam Beard, Multiplying Good is the world's most foremost and highly celebrated organization focused on and honoring public service.

Other recipients of the Jefferson Award include Arthur Ashe, Tom Brokaw, Larry Fitzgerald, Betty Ford, John Glenn, Bob Hope, Steve Jobs, Shaquille O'Neal, General Colin Powell, John D. Rockefeller and Oprah Winfrey. Calipari is the first men's college basketball coach to receive the honor

CALIPARI NAMED SPORTING NEWS' COACH OF THE DECADE

Underscored by more victories than any other coach or program, more Final Four appearances, a record number of NBA Draft picks and the 2012 national championship, John Calipari was named the College Basketball Coach of the Decade by Sporting News in January 2020. In a piece penned by national writer Mike DeCourcy, Sporting News credited Calipari for changing the college basketball landscape. Detailing Calipari's success - what DeCourcy described as a "college basketball revolution" - DeCourcy wrote that "no one defined the 2010s in the same way as Calipari ... nor achieved the same degree of consistent success.'

CALIPARI UNRIVALED IN CONFERENCE

John Calipari has won a combined 16 league regular-season championships in his career (including six Southeastern Conference titles). That is seven more than the next-closest coach in the SEC (Bruce Pearl has nine). Calipari has won a combined 15 conference tournament titles in his career (six in the SEC), 10 more than his closest competitor (Nate Oats with five). Calipari has tallied a 406-131 (75.6%) all-time record within conference play as a head coach and owns a 198-65 (75.3%) record

since joining the SEC. Although he's been publicly outspoken against conference tournaments - only because he doesn't favor playing three or more games on consecutive days to win the tournament - his teams have gotten up for them. Calipari's teams at UMass, Memphis and Kentucky have been to 19 conference championship games in his career, winning a remarkable 15 of them. Calipari is 58-16 (78.4%) all-time in

THERE'S NO PLACE LIKE HOME

John Calipari-coached teams have posted an all-time record of 473-58 (88.7%) record at home.

conference tournaments, including 24-8 (75.0%) in the SEC. Calipari ranks third in SEC Tournament wins all-time.

Calipari's best home winning streak came when he began his career at UK with a 54-game home win streak at Rupp Arena. He additionally had a 42-game home win streak at UK (2014-17).

He has gone undefeated at home 10 times overall - adding seven times with just one loss - while going undefeated at home in league play 14 times.

LIFE AWAY FROM HOME ISN'T SO BAD EITHER

As good as John Calipari's team's have been at home, they're pretty good in hostile environments on the road. His teams are 215-131 (62.1%) overall on the road. However, dating back to the 2005-06 season, Calipari has recorded a 131-65 (66.8%) record on the road. At neutral-site venues, his teams are 167-73 (69.6%) including six seasons with at least 10 neutral-site wins.

CALIPARI IN ELITE COMPANY WITH CONFERENCE CHAMPIONSHIPS

When Kentucky clinched a share of the 2017 Southeastern Conference championship, John Calipari became the first NCAA Division I coach to lead three different programs (UMass, Memphis, Kentucky) to five on-court regular-season league titles three different times. ^ UMass won five Atlantic 10 titles (1992, '93, '94, '95 and '96).

- ^ Memphis claimed five Conference USA crowns (2004, '06, '07, '08 and '09).
- ^ Kentucky captured the SEC Championship six times (2010, '12, '15, '16, '17 and '20).

Perhaps more impressive is that Calipari has 31 combined regular-season and tournament championships. That trails only Mark Few of Gonzaga (41 titles) and Kentucky's Adolph Rupp (41) for the most combined championships. Bill Self (Kansas) also has 31 combined titles.

CALIPARI AT No. 1

John Calipari is one of just two coaches (Frank McGuire) to lead three programs to a No. 1 ranking in the Associated Press Top 25. Calipari has led 10 of his teams to a No. 1 AP ranking.

- ^ His teams are 110-13 (89.4%) as when ranked #1 by AP #1, including 69-8 at UK, 32-4 at UMass and 9-1 at Memphis
- ^ His 110 victories are the most among active coaches with victories at No. 1
- ^ Has coached 123 career games as #1, 4th-most in NCAA history, trailing Mike Krzyzewski (255), John Wooden (228) and Adolph Rupp (127) ^ Among coaches who have owned a #1 ranking in at least 119 games, Calipari's winning percentage of 89.4% trails only Wooden (95.2%)
- ^ Calipari is 6-5 all-time when playing an AP #1 team

DREAM MAKER

As someone who prides himself on helping young men reach their dreams, John Calipari has helped 61 players earn selection in the NBA Draft during his college coaching career, more than any other coach.

- ^ Four No. 1 overall picks (Derrick Rose, John Wall, Anthony Davis and Karl-Anthony Towns) from 2008-16. No other coach had more than 3 ^ In 2010, five of his players were selected in the first round for the first time in NBA history
- ^ His six players in both the 2012 and 2015 NBA drafts are the most in the two-round era
- ^ Churned out 43 first-rounders and 29 lottery picks
- ^ While at Kentucky, 58 of his 73 full-time scholarship players (79.5 success rate) who finished their college careers under Calipari (did not transfer or leave the program early) were either drafted or made an NBA roster This does not include the late Terrence Clarke. ^ Only coach to produce the top two picks in the same draft (2012, Anthony Davis and Michael Kidd-Gilchrist)
- ^ Produced 20 top-10 picks including at least one in 12 straight drafts from 2008-19, the only school to do so during that time period ^ He is the only coach in history to have a former player win each of the following NBA awards: Player of the Year, Rookie of the Year,
- Sixth Man of the Year, Most Improved Player of the Year and Clutch Player of the Year ^ Eleven of his former players have combined ot earn 39 NBA All-Star honors, 10 have been tabbed All-NBA (19 times), three were named

NBA Rookie of the Year, and 19 players have made the NBA All-Rookie teams. Rose was named NBA MVP in 2011 and Davis won NBA All-Star MVP honors in 2017.

CHANGING FAMILIES LIVES

John Calipari hasn't just signed the best talent in the country; he's been the best at developing that talent, making those players better prepared than anyone else and getting them ready for all things at the next level. The proof is in the numbers.

Entering the 2024-25 NBA season, Calipari's NBA pros have amassed almost \$4 billion in career NBA contracts, which doesn't include endorsement deals and players on overseas contracts. His former players that were on NBA rosters made nearly \$2.3 billion in their career while players on currrent NBA rosters are signed to make \$1.9 billion under current contracts. For the 2024-25 NBA season alone, Cal's players are set to earn over \$475 million.

#LaFamilia NBA Awards

2017

2018

2019

NBA PLAYER OF THE YEAR Derrick Ros

NBA ROOKIE OF THE YEAR

- 2009 Derrick Rose 2010 Tyreke Evans
- 2016 Karl-Anthony Towns

NBA DEFENSIVE PLAYER OF THE YEAR 2007 Marcus Camby

NBA MOST IMPROVED PLAYER 2021 Julius Rand 2024 Tyrese Maxey

NBA SIXTH MAN OF THE YEAR 2022 Tyler Herro

NBA CLUTCH PLAYER OF THE YEAR 2023 De'Aaron Fo

NBA CARES COMMUNITY ASSIST AWARD

2021 Devin Booker 2017 DeMarcus Cousins (offseason)

2016 John Wall NBA SOCIAL JUSTICE CHAMPION

2024 Karl-Anthony Towns

NBA SPORTSMANSHIP AWARD 2024 Tyrese Maxey

NBA CHAMPION

2020 Anthony Davis 2023 Jamal Murray

ALL-NBA TEAM

- Derrick Rose (1st) 2011 Derrick Rose (1st) 2012 2015 Anthony Davis (1st)
- DeMarcus Cousins (2nd) DeMarcus Cousins (2nd) 2016 2017 Anthony Davis (1st)
- John Wall (3rd) 2018 Anthony Davis (1st)
- Karl-Anthony Towns (3rd) 2020 Anthony Davis (1st)
- 2021 Julius Randle (2nd) 2022 Devin Booker (1st)
- Karl-Anthony Towns (3rd) 2023 Shai Gilgeous-Alexander (1st) De'Aaron Fox (3rd)
- Julius Randle (3rd) 2024 Shai Gilgeous-Alexander (1st) Anthony Daivs (2nd) Devin Booker (3rd)

AI I-NRA ROOKIF TFAM

- Marcus Camby (1st) 1997 1997 Tyreke Evans (1st) 2010
- Derrick Rose (1st) 2011 DeMarcus Cousins (1st) John Wall (1st) Eric Bledsoe (2nd)
- Brandon Knight (1st) 2012 2012 Anthony Davis (1st) 2013
- Michael Kidd-Gilchrist (2nd) 2015 Nerlens Noel (1st)
- 2016 Karl-Anthony Towns (1st) Devin Booker (1st) Willie Cauley-Stein (2nd)
- 2017 Jamal Murray (2nd) Shai Gilgeous-Alexander (2nd) 2019
- 2020 Tyler Herro (2nd) PJ Washington (2nd)
- 2021 Immanuel Quickley (2nd) 2024 Cason Wallace (2nd)

ALL-NBA DEFENSIVE TEAM

- 2005 Marcus Camby (2nd) 2006 Marcus Camby (2nd)
- 2007 Marcus Camby (1st)
- 2008 Marcus Camby (1st)
- 2015 Anthony Davis (2nd)

- JOHN CALIPARI

2021 Bam Adebavo (2nd) 2022 Bam Adebayo (2nd) 2023 Bam Adebayo (2nd) 2024 Anthony Davis (1st) Bam Adebayo (1st)

John Wall (2nd)

Anthony Davis (2nd)

Anthony Davis (1st)

Bam Adebayo (2nd)

Eric Bledsoe (1st)

2020 Anthony Davis (1st) Eric Bledsoe (2nd)

NBA ALL-STAR TEAM

- 2010 Derrick Rose 2011 Derrick Rose
- 2012 Derrick Rose
- Anthony Davis 2014 John Wall
- 2015 DeMarcus Cousins Anthony Davis John Wall
- 2016 DeMarcus Cousins Anthony Davis John Wall
- 2017 **DeMarcus** Cousins Anthony Davis
- John Wall 2018 DeMarcus Cousins Anthony Davis Karl-Anthony Towns John Wall
- Anthony Davis 2019 Karl-Anthony Towns
- 2020 Bam Adebayo Devin Booker
- Anthony Davis Devin Booker 2021 Anthony Davis
- Julius Randle 2022 Devin Booker
- Karl-Anthony Towns 2023 Bam Adebavo De'Aaron Fox
- Shai Gilgeous-Alexander Julius Randle 2024 Bam Adebayo Devin Booker Anthony Davis
- Shai Gilgeous-Alexander Tyrese Maxey Julius Randle
- Karl-Anthony Towns 2025 Anthony Davis Shai Gilgeous-Alexander Tyler Herro Karl-Anthony Towns

ALL-STAR GAME MVP

2011 John Wall

2014 John Wall

2017 Jamal Murray

2019 Hamidou Diallo

3-POINT CONTEST WINNER

2022 Karl-Anthony Towns

SKILLS CHALLENGE WINNER

2016 Karl-Antony Towns

2018 Devin Booker

2009 Derrick Rose

2020 Bam Adebavo

2017 Anthony Davis

RISING STARS CHALLENGE MVP

Tyreke Evans

SLAM DUNK CONTEST WINNER

CALIPARI VS RANKED OPPONENTS (AP RANKING)

- UMass	Overall: 114-100 Overall: 19-12	Home: 39-17 Home: 4-1	Away: Away:		itral: 54-45 utral: 11-7	TOTALS - UMass
- UM - UK	Overall: 20-33 Overall: 74-51	Home: 10-6 Home: 25-8	Away: Away:		utral: 7-15 utral: 35-22	- UM - UK
- ARK	Overall: 1-4	Home: 0-2	Away:		itral: 1-1	- ARK
Vs. #1	Overall: 6-6	UMass: 3-0	UM: 0-2	UK: 3-3	ARK: 0-1	As #1
	Home: 1-0 Away: 0-2	0-0 0-0	0-0 0-0	1-0 0-1	0-0 0-1	
Vs. #2	Neutral: 5-4 Overall: 1-6	3-0 UMass: 0-1	0-2 UM: 0-1	2-2 UK: 1-4	0-0 ARK: 0-0	As #2
13. A L	Home: 0-2	0-0	0-1	0-1	0-0	no mL
	Away: 0-2 Neutral: 1-2	0-0 0-1	0-0 0-0	0-2 1-1	0-0 0-0	
Vs. #3	Overall: 3-3 Home: 1-1	UMass: 1-1 0-0	UM: 1-0 0-0	UK: 1-2	ARK: 0-0	As #3
	Away: 0-0 Neutral: 2-2	0-0 1-1	0-0 1-0	0-0 0-1	0-0 0-0	
Vs. #4	Overall: 5-6	UMass: 1-0	UM: 1-2	UK: 3-4	ARK: 0-0	As #4
	Home: 1-0 Awav: 3-3	0-0 0-0	0-0 1-1	1-0 2-2	0-0 0-0	
Vs. #5	Neutral: 1-3 Overall: 7-5	1-0 UMass: 0-0	0-1 UM: 2-3	0-2 UK: 5-2	0-0 ARK: 0-0	As #5
¥3. #J	Home: 2-1	0-0	2-0	0-1	0-0	N2 #J
	Away: 2-0 Neutral: 3-4	0-0 0-0	0-0 0-3	2-0 3-1	0-0 0-0	
Vs. #6	Overall: 5-6 Home: 3-1	UMass: 0-2 0-0	UM: 2-2	UK: 3-2 2-0	ARK: 0-0	As #6
	Away: 0-1 Neutral: 2-4	0-0 0-2	0-1 1-0	0-0 1-2	0-0 0-0	
Vs. #7	Overall: 5-6	UMass: 0-1	UM: 1-1	UK: 4-4	ARK: 0-0	As #7
	Home: 1-0 Away: 1-3	0-0 0-0	1-0 0-0	0-0 1-3	0-0 0-0	
Vs. #8	Neutral: 3-3 Overall: 7-3	0-1 UMass: 2-0	0-1 UM: 1-0	3-1 UK: 4-1	0-0 ARK: 0-2	As #8
13. #0	Home: 4-1	1-0	1-0	2-0	0-1	H0 #0
	Away: 1-0 Neutral: 2-2	1-0 0-0	0-0 0-0	0-0 2-1	0-0 0-1	
Vs. #9	Overall: 6-9 Home: 1-1	UMass: 0-0 0-0	UM: 2-3	UK: 4-6	ARK: 0-0	As #9
	Away: 1-2 Neutral: 4-6	0-0 0-0	1-1 1-2	0-1 3-4	0-0 0-0	
Vs. #10	Overall: 4-2	UMass: 2-0	UM: 1-0	UK: 1-2	ARK: 0-0	As #10
	Home: 3-0 Away: 1-2	1-0 1-0	1-0 0-0	1-0 0-2	0-0 0-0	
Vs. #11	Neutral: 0-0 Overall: 4-8	0-0 UMass: 1-2	0-0 UM: 1-4	0-0 UK: 2-2	0-0 ARK: 0-0	As #11
13. #11	Home: 2-4	0-0	1-2	1-2	0-0	N9 #11
	Away: 0-3 Neutral: 2-1	0-2 1-0	0-1 0-1	0-0 1-0	0-0 0-0	
Vs. #12	Overall: 5-0 Home: 2-0	UMass: 1-0 1-0	UM: 0-0	UK: 4-0 1-0	ARK: 0-0	As #12
	Away: 0-0 Neutral: 3-0	0-0 0-0	0-0 0-0	0-0 3-0	0-0 0-0	
Vs. #13	Overall: 8-4	UMass: 1-1	UM: 0-3	UK: 7-0	ARK: 0-0	As #13
	Home: 3-1 Away: 1-1	0-1 0-0	0-0 0-1	3-0 1-0	0-0 0-0	
Vs. #14	Neutral: 4-2 Overall: 4-6	1-0 UMass: 1-3	0-2 UM: 0-1	3-0 UK: 2-2	0-0 ARK: 1-0	1. 114
13. #14	Home: 0-0	0-0	0-0	0-0	0-0	As #14
	Away: 1-3 Neutral: 3-3	0-2 1-1	0-1 0-0	1-0 1-2	0-0 1-0	
Vs. #15	Overall: 4-4 Home: 1-2	UMass: 0-0 0-0	UM: 2-2 0-1	UK: 2-2	ARK: 0-0	As #15
	Away: 1-1 Neutral: 2-1	0-0 0-0	1-1 1-0	0-0 1-1	0-0 0-0	
Vs. #16	Overall: 5-3	UMass: 0-1	UM: 1-0	UK: 4-2	ARK: 0-0	As #16
	Home: 1-0 Away: 2-1	0-0 0-0	0-0 0-0	1-0 2-1	0-0 0-0	
Vs. #17	Neutral: 2-2 Overall: 4-1	0-1 UMass: 0-0	1-0 UM: 1-0	1-1 UK: 3-1	0-0 ARK: 0-0	4 . 447
13. #11	Home: 1-0	0-0	1-0	0-0	0-0	As #17
	Away: 1-1 Neutral: 2-0	0-0 0-0	0-0 0-0	1-1 2-0	0-0 0-0	
Vs. #18	Overall: 3-4 Home: 1-0	UMass: 0-0 0-0	UM: 0-0 0-0	UK: 3-4 1-0	ARK: 0-0 0-0	As #18
	Away: 2-3 Neutral: 0-1	0-0 0-0	0-0 0-0	2-3 0-1	0-0 0-0	
Vs. #19	Overall: 5-4	UMass: 1-0	UM: 1-2	UK: 3-2	ARK: 0-0	As #19
	Home: 0-1 Away: 1-2	0-0 0-0	0-0 0-1	0-1 1-1	0-0 0-0	
Vs. #20	Neutral: 4-1 Overall: 2-3	1-0 UMass: 0-0	1-i UM: 1-2	2-0 UK: 1-1	0-0 ARK: 0-0	A. 1100
13. #LU	Home: 0-0	0-0	0-0	0-0	0-0	As #20
	Away: 0-1 Neutral: 2-2	0-0 0-0	0-1 1-1	0-0 1-1	0-0 0-0	
Vs. #21	Overall: 7-3 Home: 3-0	UMass: 3-0 0-0	UM: 0-2 0-0	UK: 4-1 3-0	ARK: 0-0 0-0	As #21
	Away: 1-3 Neutral: 3-0	1-0 2-0	0-2 0-0	0-1 1-0	0-0 0-0	
Vs. #22	Overall: 6-3	UMass: 0-0	UM: 1-2	UK: 5-1	ARK: 0-0	As #22
	Home: 3-1 Away: 1-0	0-0 0-0	1-1 0-0	2-0 1-0	0-0 0-0	
Vs. #23	Neutral: 2-2 Overall: 2-3	0-0 UMass: 1-0	0-1 UM: 0-0	2-1 UK: 1-2	0-0 ARK: 0-1	A. #00
13. #LJ	Home: 1-0	0-0	0-0	0-0	0-0	As #23
_	Away: 1-2 Neutral: 1-1	1-0 0-0	0-0 0-0	0-2 1-0	0-0 0-1	
Vs. #24	Overall: 2-1 Home: 1-0	UMass: 0-0 0-0	UM: 0-0 0-0	UK: 2-1 1-0	ARK: 0-0 0-0	As #24
	Away: 0-1 Neutral: 1-0	0-0 0-0	0-0 0-0	0-1 1-0	0-0 0-0	
Vs. #25	Overall: 4-1	UMass: 1-0	UM: 1-1	UK: 2-0	ARK: 0-0	As #25
	Home: 4-0 Away: 0-1	1-0 0-0	1-0 0-1	2-0 0-0	0-0 0-0	
	Neutral: 0-0	0-0	0-0	0-0	0-0	

	CALI	PARI	WHEN I	RAN	KED (AP RANK	(ING)	
5	Overall: (621-144 110-22	Home: 33	19-23 41-3	Away: Away:	142-66 28-11	Neutral: Neutral:	140-55 41-8
s	Overall: Overall:	148-25	Home: 8	41-5 35-4 07-16	Away. Away: Away:	20-11 39-7 75-47	Neutral: Neutral: Neutral:	41-8 24-14 75-31
	Overall:	6-3	Home:	6-0	Away:		Neutral:	0-2
	Overall: Home:	110-13 50-4	UMass: 3	2-4	UM: 9-1 5-1	UK: 69 34		K: 0-0
	Away: Neutral:	32-4 28-5	1	2-1 7-2	4-0 0-0	16 19	-3	0-0 0-0
	Overall: Home:		UMass: (UM: 23-1 11-0	UK: 34	-3 ARI	K: 0-0
	Away: Neutral:	12-1 23-3	i	1-0 1-0	6-0 6-1	5- 13-	1	0-0 0-0
	Overall: Home:		UMass: 4		UM: 16-2 8-0	UK: 21	-2 ARI	K: 0-0
	Away: Neutral:	6-1 8-3	()-0 2-0	4-1 4-1	2- 2-	0	0-0 0-0
	Overall: Home:		UMass: 4		UM: 15-2	UK: 17- 12	-8 ARI	K: 0-0
	Away: Neutral:	23-2 6-4 7-4	ź	2-0	1-0 3-1	3-	4	0-0 0-0 0-0
	Overall: Home:		UMass: 1		UM: 18-1 10-0	UK: 21- 10	-3 ARI	K: 0-0
	Away: Neutral:	10-1 15-3		4 1 1-1 5-0	5-0 3-1	4- 7-	0	0-0 0-0
	Overall: Home:		UMass:		UM: 2-0 0-0	UK: 14 ⁻ 7-	-7 ARI	K: 0-0
	Away: Neutral:	7-5 2-2		D-1 D-0	2-0 0-0	5- 2-	4	0-0 0-0 0-0
	Overall: Home:		UMass:		UM: 3-0 2-0	UK: 9- 3-	4 ARI	K: 0-0
	Away: Neutral:	5-0 5-0 6-5	i	1-0 3-1	2-0 1-0 0-0	3- 3-	0	0-0 0-0 0-0
	Overall: Home:		UMass: 1		UM: 6-0 2-0	UK: 23	-4 ARI	K: 0-0
	Away: Neutral:	10-3 9-2		4-1 3-1	2-0 4-0 0-0	2-	2	0-0 0-0 0-0
	Overall: Home:		UMass:		UM: 3-0 2-0	UK: 9-	3 ARI	K: 0-0
	Away: Neutral:	5-1 3-2	i	1-0 1-0 1-0	2-0 1-0 0-0	3. 0.	1	0-0 0-0 0-0
	Overall: Home:		UMass:		UM: 0-0	UK: 18-	11 AR	K: 0-0
	Away: Neutral:	2-7 1-2		D-1 D-0	0-0 0-0	2- 1-	6	0-0 0-0 0-0
	Overall: Home:		UMass:		UM: 5-1 3-0	UK: 11- 4-	3 ARI	K: 0-0
	Away:	5-3		1-1	1-0	3-	2	0-0
	Neutral: Overall:		UMass:		1-1 UM: 8-3	4 UK: 11	4 AR	0-0 K: 0-0
	Home: Away:	9-1 7-2	()-0)-0	5-0 1-0	4-6-	2	0-0 0-0
	Neutral: Overall:		UMass: f		2-3 UM: 5-1	J- UK: 9-	4 ARI	0-0 K: 0-0
	Home: Away:	12-0 2-3	i	1-0 1-0 1-0	3-0 0-0	8- 1-	3	0-0 0-0
	Neutral: Overall:		UMass:	1-1	2-1 UM: 4-0	0' UK: 11	3 ARI	0-0 K: 0-0
	Home: Away:	9-1 5-2 2-1	()-0)-0 1-1	2-0 2-0 0-0	7- 3- 1-	2	0-0 0-0 0-0
	Neutral: Overall:	: 12-0	UMass:	D-0	UM: 0-0	UK: 12 [.]	O AR	K: 0-0
	Home: Away:	5-0 4-0 3-0	()-0)-0	0-0 0-0	5- 4-	0	0-0 0-0
1	Neutral: Overall:	20-5	UMass:		0-0 UM: 3-2	3. UK: 16 [.]	-2 AR	0-0 K: 1-1
	Home: Away: Neutral:	13-0 2-4 5-1	()-0)-0)-0	2-0 0-2 1-0	10- 2- 4-	2	1-0 0-0 0-1
	Overall:	12-8	UMass:	2-1	UM: 2-1	UK: 8-	6 ARI	K: 0-0
	Home: Away: Neutral:	6-2 3-4 3-2	()-0)-0 2-1	1-0 1-1 0-0	5- 2- 1-	3	0-0 0-0 0-0
	Overall:	23-6	UMass:	2-1	UM: 6-1	UK: 14	-4 AR	K: 1-0
	Home: Away: Neutral:	13-1 6-3 4-2	i)-0 -0 -1	3-0 3-1 0-0	9- 2- 3-	2	1-0 0-0 0-0
	Overall:	: 13-6	UMass: i	2-2	UM: 2-2	UK: 8-	1 AR	K: 1-1
	Home: Away Neutral:	10-0 1-4 2-2		1-0 1-2)-0	2-0 0-1 0-1	6- 0- 2-	-1	1-0 0-0 0-1
)	Overall: Home:		UMass: f		UM: 5-1 3-0	UK: 5- 4-	4 AR	K: 2-0 2-0
	Away: Neutral:	10-0 3-3 1-2	(1-0 1-0	3-0 2-1 0-0	4- 1- 0-	2	2-0 0-0 0-0
	Overall:		UMass:	0-1	UM: 0-0	UK: 4	1 AR	K: 0-0
	Home: Away: Neutral	2-0 1-2 1-0)-0)-1)-0	0-0 0-0 0-0	2- 1- 1-	1	0-0 0-0 0-0
2	Overall: Home:		UMass:		UM: 4-1 3-1	UK: 8- 5-	1 ARI	K: 0-0 0-0
	Away: Neutral:	6-2 1-0		1-0 2-1 1-0	3-1 1-0 0-0	5- 3. 0-	1	0-0 0-0 0-0
}	Overall: Home:		UMass:		UM: 2-2 2-1	UK: 4- 2'	3 AR	K: 1-1 1-0
	Home: Away: Neutral:	1-2 2-3 2-2		2-0 0-1 2-0	2-1 0-0 0-1	2: 2: 0:	1	1-0 0-1 0-0
ļ	Overall: Home:		UMass:		UM: 6-2 4-0	UK: 0-	2 ARI	K: 0-0
	Home: Away: Neutral:	4-1 0-1 2-2	()-0)-0)-0	4-0 0-0 2-2	0- 0- 0-	1	0-0 0-0 0-0
j	Overall: Home:		UMass:		UM: 1-1 1-0	UK: 1-	3 ARI	K: 0-0
	Away: Neutral:	3-1 0-3 1-1	(1-1)-0 1-0	0-0 0-1	0- 0-	3	0-0 0-0 0-0
	ncutidi.			v	01	0	~	

Cali	par verall:	i's Te 92-70	eams in UMass: 17-9	1 Top 2	5 Mat	ch-Ups
Ho	ome: vav:	32-9 14-24	4-0 4-2	3-3 1-5	25-6 9-16	0-0 0-1
	eutral:	46-37	9-7	8-11	29-18	
			eams in	1 Top 1	D Mate	ch-Ups
	rall:	26-23 10-5	UMass: 5-2	UM: 5-5	UK: 16-16	
	s Top 10: 's Top 10:	10-5 5-3	2-2 0-0		8-2 2-2	0-0 0-0
	s Top 10:	3-2	2-0	0-1	1-1 0-4	0-0
	's Top 10: 's Top 10:	1-5 5-3	0-0 1-0	1-1 1-1	0-4 3-2	0-0 0-0
#6 v	's Top 10:	1-2	0-0		1-2	0-0
	's Top 10: 's Top 10:	0-1 1-0	0-0 0-0		0-1 1-0	0-0 0-0
#9 v	's Top 10:	0-0	0-0		0-0	0-0
#10	vs Top 10	: 0-2	0-0	0-0	0-2	0-0
0	III.		We De	mlrad T		
6	illp	A I II	s/Vs Rã	IIIKeu I	edill d	IL AKN
AS RA	NKED	TEAM:	6-3	H: 6-0	A: 0-1	N: 0-2
VS RA	NKED	TEAM:	1-4	H: 0-2	A: 0-1	N: 1-1
RANK:	AP/CO	ACH				
ARK	OPP	OPPON	ENT	DAT		RESULT
16/16		LIPSCO			6/24	W 76 60
16/16	8/8		or (Dallas)		9/24	L 67 72
18/21		TROY		11/13		W 65 49
20/24		PACIFIC		11/18		W 91 72 W 79 67
20/24 19/21			KUCK AND EASTERN S		2/24 5/24	W 79 67 W 109 35
19/21			ois (Kansas Cit		5/24 8/24	L 77 90
rv/rv	14/14		iigan (NYC/Jim		0/24	W 89 87
23/rv		OAKLAN			0/24	W 92 62
23/rv	1/1	at Tenn	essee		4/25	L 52 76
rv/rv	23/22)8/25	L 66 73
rv/rv	8/8	FLORID			1/25	L 63 71
	12/12	at Kent	ucky	02/0	01/25	

8/8 FLORIDA 12/12 at Kentucky

Active Coaches Record as **AP Top-Ranked Coach** Thru 12/01/24

Thru 12/01/24					
		Schools)			Records
1.			ss, UM, UK, A	RK)	110-13
2.	Mark F	w (Gonzaga)			68-8
3.	Bill Sel		60-13		
4.	Thad M		22-3		
5.	Kelvin	ampson (Hou	ston)		17-4
6.		ley (UConn)			16-1
		ew (Baylor)			16-4
8.		o (Michigan S			15-5
	Matt Pa	inter (Purdue))		15-6
10.	Sean M	ller (Arizona)			12-1
CA	IPARI	AII ESTONE	ON-COURT CO	NI I FGIA	TE WINS
	ERALL	MILLUIUNL		JELEVIA	
	11/26/8		N CONNECTICUT		84-61
100	03/11/9		A10 Championshi	in)	69-61
200	01/06/			ih)	86-78
300	02/09/		at #9 Louisville		
400	02/20/				85-68 97-71
500	02/26/		#13 FLORIDA		76-68
600	11/18/1	vs #5 Ka	vs #5 Kansas (Indianapolis)		72-40
700	11/26/1	ILLINOIS-	ILLINOIS-CHICAGO		107-73
800	01/25/	2 MISSISSII	PPI STATE		(OT) 82-74
#1 at	UMass:	SOUTHERN CONN		11/26/88	84-61
#1 at UM:				11/23/00	60-59
#1 at 11/4		GM2 at UM • Puerto Rico Shootout		11/19/09	102-92
		SAM HOUSTON GM1 at UK • Rupp Arena		11/17/07	102-92
#1 at ARK: LIPSO		LIPSCOMB GM1 at ARK • Bud		11/06/24	76-60
AT	ARKAI	SAS			
1	11/06/2	1 LIPSCOM	В		76-60

	GALIPARI
	IAL PLAYER OF THE YEAR4
UMASS	1
1996	Marcus Camby AP, UPI, USBWA, Wooden, Naismith, NABC,
KENTUC	Rupp, Basketball Times, Sporting News, CBS
2010	John Wall
2012	Adolph Rupp, Yahoo!, Rivals
2012	Anthony Davis Adolph Rupp, AP, CBS, Basketball Times,
2022	Naismith, Sporting News, USBWA, Wooden Oscar Tshiebwe
LULL	AP, CBS, College Hoops Today, NABC,
	Naismith, Sporting News, The Athletic, Field of 68, USBWA, USA Today, Wooden
MEMPH	VAL FRESHMAN OF THE YEAR2
2009	Tyreke Evans
KENTUC	USBWA , CBS, ESPN, Fox, Sporting News
2024	Reed Sheppard
	USBWA, NABC, CBS, SI
	IERICANS 25
UMASS 1994	Lou Roe
1774	Sporting News (2), Basketball Weekly (2)
1995	NABC (3) Lou Roe
	Wooden (1), Sporting News (1) AP (2), USBWA (2), NABC (2), UPI (2)
	Basketball Times (2)
1996	Marcus Camby AP (1), USBWA (1), Wooden, NABC (1), UPI (1)
	Basketball Times (1), Basketball Weekly (1)
2002	IS 8 Dajuan Wagner
	AP (HM)
2003	Chris Masse Fox (3), CNNSI (HM)
2004	Antonio Burks
2006	AP (HM) Rodney Carney
2007	USBWA (2), ESPN (2) Chris Douglas-Roberts
	AP (HM)
2008	Chris Douglas-Roberts Wooden, USBWA (1), AP (1), NABC (1), ESPN (1)
	Sporting News (1), Basketball Times (2)
	Derrick Rose Wooden, AP (3), NABC (3), Basketball Times (3)
2009	Tyreke Evans CBS (3), SI (3), AP (HM)
KENTUC	
2010	DeMarcus Cousins AP (1), NABC (2), USBWA (2), SN (2)
	John Wall
2012	AP (1), NABC (1), USBWA (1), SN (1) Anthony Davis
LUIL	AP (1), NABC (1), USBWA (1), SN (1)
	Michael Kidd-Gilchrist USBWA (2), SN (2), AP (3), NABC (3)
2014	Julius Randle
2015	AP (3), NABC (3) Willie Cauley-Stein
	AP (1), NABC (1), USBWA (1), SN (1)
	Karl-Anthony Towns AP (2), NABC (2), SN (3)
2016	Jamal Murray AP (3)
	Tyler Ulis
2017	AP (1), SN (1), USBWA (2), NABC (2) Malik Monk
	SN (2), USBWA (2), NABC (2), AP (2)
2019	PJ Washington SN (3), USBWA (3), NABC (3), AP (3)
2022	Oscar Tshiebwe
2023	SN (1) , USBWA (1), NABC (1), AP (1) Oscar Tshiebwe
	SN (3), USBWA (2), NABC (2), AP (2)
2024	Antonio Reeves SN (3)
COCIE	
	A ACADEMIC ALL-AMERICA
-	

CONFERENCE PLAYER OF THE YEAR		
UMASS 1992 Harper Williams	<u>3</u> <u>UMAS</u> 1989)
1995 Lou Roe 1996 Marcus Camby	1990)
MEMPHIS	3 1991	
2004 Antonio Burks 2006 Rodney Carney	1992	,
2006 Rodney Carney 2008 Chris Douglas-Roberts		
KENTUCKY 2010 John Wall Coaches	<u>6</u> 1993 AP	
2012 Anthony Davis Coaches	AP 1004	
2016 Tyler Ulis Coaches 2017 Malik Monk	AP 1994 AP	ł
2020 Immanuel Quickley Coaches 2022 Oscar Tshiebwe Coaches	AP 1995	
)
CONF. FROSH/NEWCOMER OF THE YEAR UMASS	20	
1989 Jim McCoy Fresh 1994 Marcus Camby Freshman & Newco	man 1996	•
MEMPHIS	0	
2002 Dajuan Wagner Fresh 2004 Sean Bankes Fresh		
2005 Darius Washington Fresh		HI
2006 Shawne Williams Fresh		_
2008 Derrick Rose Fresh	man 2002	2
2009 Tyreke Evans Fresh		
KENTUCKÝ (Coaches - Frosh • AP - Newcomer)	12 2003	3
2010 DeMarcus Cousins Coa 2010 John Wall	ches AP 2004	4
2011 Terrence Jones Coaches		
2012 Anthony Davis Coaches		5
2013Nerlens NoelCoaches2014Julius RandleCoaches	/ AP / AP 2006	ć
2014 Julius Randle Coaches 2015 Karl-Anthony Towns Coaches 2017 Malik Monk Coaches	/ AP 2000	0
2017 Malik Monk Coaches	/ AP	
2018 Kevin Knox Coa	ches 2007	7
2019 Tyler Herro 2019 Keldon Johnson Coa	AP ches	
	ches 2008	В
CONFERENCE SIXTH MAN OF THE YEAR	7	
UMASS (A10 Did Not Select a Sixth Man of the Ye MEMPHIS	<u>ar)</u> 2009	9
2007 Jeremy Hunt		
2009 Wesley Witherspoon	5 KENTU	n
KENTUCKY 2012 Darius Miller Coal	5 KENII ches 2010	
	ches	
2015 Devin Booker Coa	ches	
	ches 2011 ches	
	2012	
CONFERENCE DEFENSIVE PLAYER OF THE YEAR UMASS (A10 Did Not Select a Defensive POY)	9	
MEMPHIS	3	
2007 Joey Dorsey	2013	
2008 Joey Dorsey 2009 Antonio Anderson	2014	ŗ
KENTUCKY	6 2015	,
2010 John Wall Coache		
2012 Anthony Davis Coache 2016 Tyler Ulis Coache		
2016 Tyler Ulis Coache 2017 Malik Monk	AP 2016	,
2020 Immanuel Quickley Coa	ches	
2022 Oscar Tshiebwe Coache	s/AP 2017	
	2018	,
	2010)
	2019)
	2020)
	2022	2
	2023	3

							HONORS
DNAL PLAYER OF THE YEAR 4	CONFERENCE PLAYER OF THE UMASS	E YEAR 12 3	ALL-COI Umass	NFERENCE	••••••		CONFERENCE ALL-DEFENSIVE TEAM UMASS (A10 Did Not Select an All-Defensive Te
6 Marcus Camby AP, UPI, USBWA, Wooden, Naismith, NABC,	1992 Harper Williams	`	1989	Jim McCoy		3rd	MEMPHIS (C-USA Started Team in 2007)
Rupp, Basketball Times, Sporting News, CBS	1995 Lou Roe 1996 Marcus Camby			Jim McCoy William Herndon		1st 3rd	2007 Antonio Anderson Joey Dorsey
UCKY 3	MEMPHIS	3	1991	Jim McCoy		1st	2008 Antonio Anderson
O John Wall Adolph Rupp, Yahoo!, Rivals	2004 Antonio Burks			Harper Williams		3rd	Joey Dorsey
2 Anthony Davis	2006 Rodney Carney 2008 Chris Douglas-Roberts	c.		Jim McCoy Harper Williams		1st 1st	2009 Antonio Anderson Robert Dozier
Adolph Rupp, AP, CBS, Basketball Times, Naismith, Sporting News, USBWA, Wooden	KENTUCKY	6		Lou Roe			KENTUCKY
2 Oscar Tshiebwe	2010 John Wall	Coaches AP		Harper Williams		1st	2010 Patrick Patterson
AP, CBS, College Hoops Today, NABC, Naismith, Sporting News, The Athletic,	2012 Anthony Davis 2016 Tyler Ulis	Coaches AP Coaches AP		Tony Barbee Lou Roe		2nd 1st	2011 DeAndre Liggins 2012 Anthony Davis
Field of 68, USBWA, USA Today, Wooden	2017 Malik Monk	AP		Marcus Camby		3rd	Michael Kidd-Gilchrist
NAL FRESHMAN OF THE YEAR2	2020 Immanuel Quickley	Coaches		Mike Williams		3rd	2013 Nerlens Noel
HIS 1	2022 Oscar Tshiebwe	Coaches AP		Marcus Camby Lou Roe		1st 1st	2014 Willie Cauley-Stein 2015 Willie Cauley-Stein
9 Tyreke Evans	CONF. FROSH/NEWCOMER OF	THE YEAR 20		Donta Bright		2nd	2016 Tyler Ulis
USBWA , CBS, ESPN, Fox, Sporting News	UMASS	2		Derek Kellog		2nd	2019 Ashton Hagans
4 Reed Sheppard	1989 Jim McCoy 1994 Marcus Camby F	Freshman Freshman & Newcomer		Marcus Camby Donta Bright		1st 1st	2020 Ashton Hagans Nick Richards
USBWA, NABC, CBS, SI	MEMPHIS	6		Edgar Pailla		2nd	2021 Isaiah Jackson
MERICANS 25	2002 Dajuan Wagner	Freshman		Carmelo Travieso		2nd	2022 Oscar Tshiebwe
S 3	2004 Sean Bankes 2005 Darius Washington	Freshman Freshman	MEMPHI	Dana Dingle S		3rd 22	CONFERENCE ALL-ROOKIE/FRESHMAN TEAM .
Lou Roe Sporting News (2), Basketball Weekly (2)	2006 Shawne Williams	Freshman	2001	Kelly Wise		1st	CONFERENCE ALL-KOURIE/FRESHMAN TEAM . UMASS
Sporting news (2), Basketdall Weekly (2) NABC (3)	2008 Derrick Rose	Freshman	2002	Dajuan Wagner		1st	1990 Tony Barbee
Lou Roe	2009 Tyreke Evans KENTUCKY (Coaches - Frosh	Freshman • AP - Newcomer) 12		Kelly Wise Chris Massie		1st 1st	Harper Williams
Wooden (1), Sporting News (1) AP (2), USBWA (2), NABC (2), UPI (2)	2010 DeMarcus Cousins	Coaches		Antonio Burks		3rd	1992 Lou Roe 1993 Dana Dingle
Basketball Times (2)	2010 John Wall	AP		Sean Banks		1st	1994 Marcus Camby
Marcus Camby AP (1), USBWA (1), Wooden, NABC (1), UPI (1)	2011 Terrence Jones 2012 Anthony Davis	Coaches / AP Coaches / AP		Antonio Burks Rodney Carney		1st 2nd	1995 Derek Kellogg 1996 Gary Lumpkin
Basketball Times (1), Basketball Weekly (1)	2013 Nerlens Noel	Coaches / AP		Darius Washington Jr.			MEMPHIS
HIS 8 2 Dajuan Wagner	2014 Julius Randle	Coaches / AP		Rodney Carney		1st	2001 Scooter McFadgon
AP (HM)	2015 Karl-Anthony Towns 2017 Malik Monk	Coaches / AP Coaches / AP		Darius Washington Jr. Shawne Williams		1st 3rd	2002 Dajuan Wagner
3 Chris Masse Fox (3), CNNSI (HM)	2018 Kevin Knox	Coaches		Joey Dorsey		1st	2003 Rodney Carney 2004 Sean Banks
Antonio Burks	2019 Tyler Herro	AP		Chris Douglas-Roberts		1st	2005 Joey Dorsey
AP (HM)	2019 Keldon Johnson 2024 Reed Sheppard	Coaches Coaches		Jeremy Hunt Chris Douglas-Roberts		2nd 1st	Darius Washington
5 Rodney Carney USBWA (2), ESPN (2)	Lot need slieppard	CUACINES		Derrick Rose		1st	2006 Chris Douglas-Roberts Shawne Williams
Chris Douglas-Roberts	CONFERENCE SIXTH MAN OF			Joey Dorsey		2nd	2008 Derrick Rose
AP (HM) 3 Chris Douglas-Roberts	UMASS (A10 Did Not Select MEMPHIS	a Sixth Man of the Year)		Robert Dozier Tyreke Evans		3rd 1st	2009 Tyreke Evans KENTIICKY
Wooden, USBWA (1), AP (1), NABC (1), ESPN (1)	2007 Jeremy Hunt	2		Antonio Anderson		2nd	2010 Eric Bledsoe
Sporting News (1), Basketball Times (2) Derrick Rose	2009 Wesley Witherspoon			Robert Dozier		2nd	DeMarcus Cousins
Wooden, AP (3), NABC (3), Basketball Times (3)	2012 Darius Millor	<u> </u>	2010	KY DeMarcus Cousins	1st Coaches 1st	36 t AP	John Wall 2011 – Brandon Knight
7 Tyreke Evans	2012 Darius Miller 2013 Kyle Wiltjer	Coaches Coaches		Patrick Patterson	1st Coaches 2nd		2011 Brandon Knight Terrence Jones
ĊBS (3), SI (3), AP (HM) ICKY 14	2015 Devin Booker	Coaches		John Wall	1st Coaches 1st	t AP	Doron Lamb
DeMarcus Cousins	2023 Antonio Reeves	Coaches		Terrence Jones Brandon Knight	1st Coaches 1st 1st Coaches 2nd	t AP 1 AP	2012 Anthony Davis
AP (1), NABC (2), USBWA (2), SN (2) John Wall	2024 Rob Dillingham	Coaches	2012	Anthony Davis	1st Coaches 1st	t AP	Michael Kidd-Gilchrist 2013 Willie Cauley-Stein
AP (1), NABC (1), USBWA (1), SN (1)	CONFERENCE DEFENSIVE PLAY			Michael Kidd-Gilchrist	1st Coaches 1st	t AP	Archie Goodwin
Anthony Davis		ct a Defensive POY)		Terrence Jones Doron Lamb	2nd Coaches 2nd 2nd Coaches	1 AP	Nerlens Noel
AP (1), NABC (1), USBWA (1), SN (1) Michael Kidd-Gilchrist	2007 Joey Dorsey	3		Nerlens Noel		t AP	Alex Poythress 2014 Julius Randle
USBWA (2), SN (2), AP (3), NABC (3)	2008 Joey Dorsey		2014	Julius Randle	1st Coaches 1st	t AP	James Young
Julius Randle AP (3), NABC (3)	2009 Antonio Anderson	,		James Young Willie Cauley-Stein	2nd Coaches 1st Coaches 1st	t AP	2015 Devin Booker
Willie Cauley-Stein	2010 John Wall	Coaches/AP		Karl-Anthony Towns	1st Coaches 1st	t AP	Trey Lyles Karl-Anthony Towns
AP (1), NABC (1), USBWA (1), SN (1) Karl-Anthony Towns	2012 Anthony Davis	Coaches/AP		Aaron Harrison	2nd Coaches 2nd		Tyler Ulis
AP (2), NABC (2), SN (3)	2016 Tyler Ulis	Coaches/AP		Devin Booker Jamal Murray	2nd Coaches 1st Coaches 1st	t AP	2016 Jamal Murray 2017 Ram Adebayo
Jamal Murray	2017 Malik Monk 2020 Immanuel Quickley	AP Coaches		Tyler Ulis		t AP	2017 Bam Adebayo De'Aaron Fox
AP (3) Tyler Ulis	2022 Oscar Tshiebwe	Coaches/AP	2017	De'Aaron Fox	1st Coaches 1st	t AP	Malik Monk
ÁP (1), SN (1), USBWA (2), NABC (2)				Malik Monk Bam Adebayo	1st Coaches 1s 2nd Coaches 2nd	tAP 1 AP	2018 Shai Gilgeous-Alexander
Malik Monk SN (2), USBWA (2), NABC (2), AP (2)				Kevin Knox	1st Coaches		Kevin Knox 2019 Tyler Herro
PJ Washington				Shai Gilgeous-Alexander	2nd Coaches		Keldon Johnson
SN (3), USBWA (3), NABC (3), AP (3) Oscar Tshiebwe				PJ Washington Tyler Herro	1st Coaches 1st 2nd Coaches	t AP	2020 Tyrese Maxey
SN (1) , USBWA (1), NABC (1), AP (1)				Keldon Johnson	2nd Coaches 2nd Coaches		2021 Isaiah Jackson 2022 TyTy Washington Jr.
Oscar Tshiebwe			2020	Nick Richards	1st Coaches 1st	t AP	2023 Chris Livingston
SN (3), USBWA (2), NABC (2), AP (2) Antonio Reeves				Immanuel Quickley Tyrese Maxey	1st Coaches 1st 2nd Coaches	t AP	Cason Wallace
				Oscar Tshiebwe		tAP	2024 Rob Dillingham Reed Sheppard
SN (3)					2nd Coaches		
				TyTy Washington Jr.			D.J. Wagner
A ACADEMIC ALL-AMERICA1				Sahvir Wheeler	2nd Coaches		D.J. wagner
A ACADEMIC ALL-AMERICA1			2023		2nd Coaches 1st Coaches 1st	t AP t AP	u.J. wagner
A ACADEMIC ALL-AMERICA1			2023 2024	Sahvir Wheeler Oscar Tshiebwe	2nd Coaches 1st Coaches 1st	t AP	D.J. wagner

MOST POINTS BY..

		MUJIFUNIJI	91	
CAL	'S COLLE	GE TEAMS	(46 gms)	46-0
PTS		OPPONENT	DATE	RESULT
118	Kentucky	Marshall	11/24/23	W, 118-82
117	Kentucky	Alabama	02/24/24	W, 1147-95
115	Kentucky	vs Arizona State (Atlantis)	11/28/16	W, 115-69
112	Memphis	Howard	01/03/01	W, 112/42
111	Kentucky	Arkansas	03/02/24	W, 111-102
111	Kentucky	Tennessee-Martin	11/25/16	W, 111-76
111	Memphis	Jackson State	11/16/06	W, 111-69
111 110	Memphis Kentucky	Eastern Kentucky Auburn	12/01/01 02/21/15	W, 111-74 W, 110-75
109	Arkansas	Maryland Eastern Shore	11/25/24	W, 109-35
109	Kentucky	at Vanderbilt	02/06/24	W, 109-77
109	Memphis	Austin Peay	02/22/01	W, 109-68
108	Kentucky	Marist	11/11/11	W, 108-58
108	Memphis	Lamar	01/03/09	W, 108-75
108	Memphis	Lamar	11/28/05	W, 108-83
107	Kentucky	Tennessee	01/15/22	W, 107-79
107	Kentucky	UIC	11/26/17	W, 107-73
106	Kentucky	South Carolina State	11/17/22	W, 106-63
106	UMass	vs Rutgers (A-10)	03/08/92	W, 106-94
105	Kentucky	Georgia	01/20/24	W, 105-96
105	Kentucky	Texas-Arlington	11/19/13	W, 105-76
105	Memphis	at Tulane	02/18/06	W, 105-65
105	UMass	Rutgers	01/28/89	W, 105-89
104	Kentucky	Long Island	11/23/12	W, 104-75
104	Kentucky	Hartford	12/29/09	W, 104-61
104	Memphis	Austin Peay	11/27/07	W, 104-82
104	UMass	vs Arkansas (Tipofff Classic)	11/25/94	W, 104-80
104 103	UMass	St, Bonaventure	02/22/92	W, 104-67
103	Kentucky Memphis	vs. North Carolina (Brooklyn) Tulane	12/17/16 02/12/05	W, 103-100 W, 103-71
103	UMass	at Dugesne	11/25/64	W, 103-71 W, 103-53
103	Kentucky	vs Indiana (NCAA)	03/23/12	W, 103-55 W, 102-90
102	Kentucky	Sam Houston	11/19/09	W, 102-92
102	Memphis	Siena	01/03/08	W, 102-58
102	Memphis	Tennessee-Martin	11/05/07	W, 102-71
102	Memphis	Savannah State	11/11/04	W, 102-40
102	Memphis	UAB	01/23/02	W, 102-81
101	Kentucky	Stonehill	11/17/23	W, 101-67
101	Kentucky	Clevelnad State	11/23/16	W, 101-70
101	Kentucky	Lafayette	11/16/12	W, 101-49
101	Kentucky	Arkansas	01/23/10	W, 101-70
100	Kentucky	Robert Morris	11/12/21	W, 100-60
100	Kentucky	Texas A&M	01/03/17	W, 100-58
100	Kentucky	vs ETSU (NCAA)	03/18/10	W, 100-71
100	Memphis	Marist	12/02/08	W, 100-61
100	Memphis	at South Florida	02/07/01	W, 100-89
CAL	'S COLLE	GE OPPONENTS	(12 gms)	2-10
PTS		OPPONENT	DATE	RESULT
118	Kentucky	vs Duke	11/06/18	L, 84-118
109	UMass	at Penn State	01/05/89	L, 79-109
105	UMass	at Duquesne	02/18/89	L, 74-105
104	UMass	at UConn	01/30/89	L, 75-104
103	Kentucky	Tennessee	02/03/24	L, 92-103
103	UMass	at Rutgers	02/24/91	L, 96-103
103	UMass	at George Washington	01/21/89	L, 77-103
102	Kentukcy	Arkansas	03/02/24	
102	Memphis	vs Missouri	03/26/09	W, 111-102 L, 91-102
101	UMass	at George Washington	02/15/90	L, 95-101
100	Kentcuky	vs North Carolina	12/17/16	W, 103-100
100	UMass	at Rhode Island	02/09/89	L, 76-100

FEWEST POINTS BY....

CAL'S COLLEGE TEAMS

ļ	PTS	TEAM	OPPONENT	DATE	RESULT
1	44	Memphis	Louisville	02/26/05	L, 44-53
4	44	UMass	at Temple	01/09/93	L, 44-52
4	45	Memphis	vs UCLA	03/25/06	L, 45-50
	46	Memphis	at UAB	02/08/02	L, 46-64
	48	Kentucky	vs Vanderbilt	03/15/13	L, 48-64
!	50	Kentucky	at Notre Dame	11/29/12	L, 50-64
;	50	UMass	at Maryland	12/02/95	W, 50-47

CAL'S COLLEGE OPPONENTS

PTS	TEAM	OPPONENT	DATE	RESULT
28	Kentucky	Montana State	11/23/14	W, 86-28
35	Arkansas	Maryland Eastern Shore	11/25/24	W, 109-35
35	UMass	at Temple	01/01/96	W, 59-35
37	Kentucky	Missouri	01/13/15	W, 86-37
37	Memphis	Tulsa	02/11/09	W, 63-37
38	Kentucky	Providence	11/30/14	W, 58-38
39	Kentucky	vs West Virginia	03/26/15	W, 78-39
39	Memphis	Tulsa	03/14/09	W, 64-39
39	memphis	IUISa	03/14/09	W, 64-39

V DK V NG	AS PLAYER GAME HIGHS • CAL E
AKKAND	
2(MOST POINTS:
26 26	Adou Thiero vs UTSA 12/07/24 Adou Thiero vs Illinois 11/28/24
24	Boogie Fland vs Oakland 12/30/24
24	Adou Thiero vs Baylor 11/09/24
Season Opene	r: 17, Boogie Fland vs Lipscomb 11/06/24
SEC Opener:	17, D.J. Wagner at Tennessee 01/04/25
SEC Game:	19, Boogie Fland at LSU 01/15/25
SEC Tourney: NCAA Tourney	
Bud Walton:	26. Adou Thiero vs UTSA 12/07/24
Road Game:	19, Boogie Fland at LSU 01/15/25
Neutral Site:	26, Adou Thiero vs Illinois 11/28/24
Ranked Opp:	24, Adou Thiero vs #8 Baylor 11/09/24
Freshman:	24, Boogie Fland vs Oakland 12/30/24
Sophomore: Junior:	19, Zvonimir Ivisic vs Troy 11/13/24 26 (2x), Adou Thiero vs Illinois and UTSA
Senior:	17. Jonas Aidoo vs NC A&T 12/21/24
5th-Yr SR/Grad	
	MOST POINTS IN AN SEC GAME:
19 18	Boogie Fland at LSU 01/15/25
10	Johnell Davis vs Oklahoma 01/25/25 Adou Thiero vs Florida 01/11/25
17	Adou Thiero vs Ole Miss 01/08/25
17	D.J. Wagner at Tennessee 01/04/25
	MOST POINTS IN A HALF:
23	Boogie Fland (2nd) vs Oakland 12/30/24
18 17	Adou Thiero (2nd) vs Illinois 11/28/24 Adou Thiero (2nd) vs UTSA 12/07/24
	MOST POINTS OFF THE BENCH:
21	Karter Knox vs UMES 11/25/24
19 15	Zvonimir Ivisic (2nd) vs Troy 11/13/24
15	Trevon Brazile vs Michigan 12/10/24
	MOST FIELD GOALS MADE:
	-15) Adou Thiero vs Baylor 11/09/24
	16) Boogie Fland vs Oakland 12/30/24
	10) Adou Thiero vs UTSA 12/07/24 14) Karter Knox vs UMES 11/25/24
	14) Adou Thiero vs Troy 11/13/214
0 (0	
B	BEST FIELD GOAL PERCENTAGE:
6-9 FGA	1.000(6-6) Jonas Aidoo vs UCA 12/14/24
	.778 (7-9) Adou Thiero vs Little Rock 11/22/24
10-15 FGA	.800 (8-10) Adou Thiero vs UTSA 12/07/24
	.667 (10-15) Adou Thiero vs Baylor 11/09/24 .636 (7-11) Adou Thiero vs Oakland 12/30/24
16-20 FGA	.563 (9-16) Boogie Fland vs Oakland 12/30/24
	.389 (7-18) Boogie Fland vs Lipscomb 11/06/24)
20 PLUS FGA	
_	
	MOST 3-POINTERS MADE:

ST 3-PUINTERS I Zvonimir Ivisic vs Troy 11/13/24 (6-7)

5	(5-8)	Boogle Fland vs Oakland 12/30/24	

6

	BEST 3-P	OINT PERCENTAGE:
MIN 5 3PTA	.857 (6-7)	Zvonimir Ivisic vs Troy 11/13/24
	.625 (5-8)	Boogie Fland vs Oakland 12/30/24
	.600 (3-5)	Johnell Davis vs UTSA 12/07/24
	.600 (3-5)	Boogie Fland vs Little Rock 11/22/24
	.600 (3-5)	Boogie Fland vs Baylor 11/09/24
10 PLUS 3PTA		

MOST FREE THROWS MADE: 21) Adou Thiero vs Illinois 11/28/24 (12-21) 12 11 (11-13) Karter Knox vs Georgia 01/23/25 10 (10-13) Adou Thiero vs UTSA 12/07/24 MOST FREE THROWS ATTEMPTED: Adou Thiero vs Illinois 11/28/24 Karter Knox vs Georgia 01/23/25 (12-21) 21 13 13 12 (11-13) Adou Thiero vs UTSA 12/07/24 Adou Thiero vs Florida 01/11/25 (10-13) (9-12) REST EREE THROW PERCENTAGE

	DESI FREE	THROW PERCENTAGE.
6-9 FTA	1.000 (6-6)	Boogie Fland vs Michigan 12/10/24
	1.000 (6-6)	Boogie Fland vs Pacific 11/18/24
10-15 FTA	.900 (9-10)	Boogie Fland vs Little Rock 11/22/24
	.846 (11-13)	Karter Knox vs Georgia 01/23/25
	.769 (10-13)	Adou Thiero vs UTSA 12/07/24
16 PLUS FT/	.571 (12-21)	Adou Thiero vs Illinois 11/28/24

11	MOST REBOUNDS: Adou Thiero vs Georgia 01/23/25
11	Jonas Aidoo vs NC A&T 12/21/24
10	Zvonimir Ivisic at Missouri 01/18/25
10	Jonas Aidoo at LSU 01/15/25
10	Adou Thiero at LSU 01/15/25
10 Saacan Oneneri	Adou Thiero vs UTSA 12/07/24
SEC Opener:	8, Trevon Brazile vs Lipscomb 11/06/24 5, Adou Thiero and Jonas Aidoo at Tennessee 01/04/25
SEC Game:	11, Adou Thiero vs Georgia 01/23/25
SEC Tourney:	· · · · · · · · · · · · · · · · · · ·
NCAA Tourney:	
Bud Walton: Road Game:	11 (2x), LAST Adou Thiero vs Georgia 01/23/25
Neutral Site:	10, (3x) LAST Zvonimir Ivisic at Missouri 01/18/25 7 (2x), LAST Trevon Brazile vs UCA 12/14/24
Ranked Opp:	9, Jonas Aidoo vs Ole Miss 01/08/25
Freshman:	9, Billy Richmond III vs UMES 11/25/24
Sophomore:	10, LAST Zvonimir Ivisic at Missouri 01/18/25
Junior:	11, Adou Thiero vs Georgia 01/23/25
Senior: 5th-Yr SR/Grad:	11, Jonas Aidoo vs NC A&T 12/21/24 6 (2x), LAST: Johnell Davis vs Pacific 11/18/24
still il silvordu.	
	IOST OFFENSIVE REBOUNDS:
5	Adou Thiero vs Georgia 01/23/25
5	Jonas Aidoo at LSU 01/15/25
5	Jonas Aidoo vs NC A&T 12/21/24
	IOST DEFENSIVE REBOUNDS:
7 7	Zvonimir Ivisic at Missouri 01/18/25 Jonas Aidoo vs Florida 01/11/25
7	Adou Thiero vs UTSA 12/07/24
7	Trevon Brazile vs UCA 12/14/24
7	Trevon Brazile vs Lipscomb 11/06/24
11	MOST ASSISTS: Boogie Fland vs NC A&T 12/21/24
11 9	Boogie Fland vs NC A&T 12/21/24 Boogie Fland vs UCA 12/14/24
7 (5x)	All by Boogie Fland LAST vs Michigan 12/10/24
	3, Boogie Fland vs Lipscomb 11/06/24
SEC Opener:	3, Fland, Wagner, Thiero at Tennessee 01/04/25
SEC Game: SEC Tourney:	6, Boogie Fland at Missouri 01/18/25
NCAA Tourney:	
Bud Walton:	11, Boogie Fland vs NC A&T 12/21/24
Road Game:	6 (2x), LAST Boogie Fland at Missouri 01/18/25
Neutral Site:	9, Boogie Fland vs UCA 12/14/24
Ranked Opp: Freshman:	7 (2x), Boogie Fland LAST vs #14 Michigan 12/10/24 9, Boogie Fland vs UCA 12/14/24
Sophomore:	6, D.J. Wagner vs UCA 12/14/24
Junior:	6, Adou Thiero vs Oakland 12/30/24
Senior:	2 (2x), Jonas Aidoo vs NC A&T 12/21/24
5th-Yr SR/Grad:	6, Johnell Davis vs Illinois 11/28/24
	T DOINTS-DEPOUNDS-ASSISTS
	Adou Thiero vs UTSA 12/07/24
33 (26-6-1)	Adou Thiero vs 013A 12/01/24 Adou Thiero vs Illinois 11/28/24
32 (24-6-2)	
32 (24-6-2)	Adou Thiero vs Baylor 11/09/24
,	MOST STEALS:
6	Adou Thiero vs Little Rock 11/22/24
5 4	Boogie Fland vs UCA 12/14/24 Johnell Davis vs Oklahoma 01/25/25
4	Adou Thiero vs UMES 11/25/24
4	Adou Thiero vs Pacific 11/18/24
4	Boogie Fland vs Pacific 11/18/24
4 Season Onener:	D.J. Wagner vs Troy 11/13/24 3, Adou Thiero vs Lipscomb 11/06/24
SEC Opener:	3, Boogie Fland at Tennessee 01/04/25
SEC Game:	4, Johnell Davis vs Oklahoma 01/25/25
SEC Tourney:	
NCAA Tourney:	(Adam Thiasa wa Little Death 11/02/04
Bud Walton: Road Game:	6, Adou Thiero vs Little Rock 11/22/24 2 (2x), LAST Davis and Wagner at Miami 12/03/24
Neutral Site:	5, Boogie Fland vs UCA 12/14/24
Ranked Opp:	3, (3x) LAST Trevon Brazile vs Florida 01/11/25
Freshman ⁻	5 Boogie Fland vs LICA 12/14/24

Freshman:	5, Boogie Fland vs UCA 12/14/24
Sophomore:	4, D.J. Wagner vs Troy 11/13/24
Junior:	6, Adou Thiero vs Little Rock 11/22/24
Senior:	1, Jonas Aidoo vs UTSA 12/07/24

Senior:1, Jonas Aidoo vs UTSA 12/07/245th-Yr SR/Grad:4, Johnell Davis vs Oklahoma 01/25/25

	MOST BLOCKED SHOTS:
6	Trevon Brazile vs Oakland 12/30/24
5	Trevon Brazile vs UCA 12/14/24
5	Zvonimir Ivisic vs Troy 11/13/24
Season Opener:	
SEC Opener:	3, Ivisic and Aidoo at Tennessee 01/04/25
SEC Game:	4, Jonas Aidoo at LSU 01/15/25
SEC Tourney:	
NCAA Tourney:	
Bud Walton:	6, Trevon Brazile vs Oakland 12/30/24
Road Game:	4, Jonas Aidoo at LSU 01/15/25
Neutral Site:	5, Trevon Brazile vs UCA 12/14/24
Ranked Opp:	3 (3x), LAST Jonas Aidoo vs Florida 01/11/25
Freshman:	2, Billy Richmond III vs Troy 11/13/24
Sophomore:	5, Zvonimir Ivisic vs Troy 11/13/24
Junior:	6, Trevon Brazile vs Oakland 12/30/24
Senior:	4, Jonas Aidoo at LSU 01/15/25
5th-Yr SR/Grad:	1, Johnell Davis vs Lipscomb 11/06/24
	MOST MINUTES:
39:01	Boogie Fland vs Baylor 11/09/24
38:49	D.J. Wagner vs Ole Miss 01/08/25
38:48	D.J. Wagner vs Florida 01/11/25
38:22	D.J. Wagner vs Little Rock 11/22/24
38:14	Boogie Fland at LSU 01/15/25
Season Opener:	
SEC Opener:	36:27, D.J. Wagner at Tennessee 01/04/25
SEC Game:	38:49, D.J. Wagner vs Ole Miss 01/08/25
SEC Tourney:	00.17, 0.0. Hugher 15 ole miss 01,00,20
NCAA Tourney:	
Bud Walton:	38:49, D.J. Wagner vs Ole Miss 01/08/25
Road Game:	36:27, D.J. Wagner at Tennessee 01/04/25
Neutral Site:	39:01, Boogie Fland vs Baylor 11/09/24
Ranked Opp:	39:01, Boogie Fland vs #8 Baylor 11/09/24
Freshman:	39:01, Boogie Fland vs Baylor 11/09/24
Sophomore:	38:49, D.J. Wagner vs Ole Miss 01/08/25
	30.47, D.J. Wayner vs die Miss 01/00/23
Junior:	37:41, Adou Thiero at Miami 12/03/24

5th-Yr SR/Grad: 36:15, Johnell Davis vs Lipscomb 11/06/24

ARKANSAS	TEAM	HIGHS/LOWS	•	CAL ERA:
	М	OST POINTS:		

109	vs UMES 11/25/24	W, 109-35
95	vs NC A&T 12/21/24	W, 95-67
92	vs Oakland 12/30/24	W, 92-62
91	vs Pacific 11/18/24	W, 91-72

FEWEST POINTS:			
52	at Tennessee 01/04/25	L, 52-76	
62	vs Oklahoma 01/25/25	L, 62-65	
63	vs Florida 01/11/25	L, 63, 71	
65	at Missouri 01/18/25	L, 65-83	
65	vs Troy 11/13/24	W, 65-49	

	LARGEST MARGIN OF VIC	TORY:
74	vs UMES 11/25/24	W, 109-35
30	vs Oakland 12/30/24	W, 92-62
28	vs NC A&T 12/21/24	W, 95-67
25	vs UCA 12/14/24	W, 82-57

	SEC - LARGEST MARGIN OF	VICTORY:
3	vs Georgia 01/23/25	W, 68-65
	LARGEST MARGIN OF VICTO	RY @ BWA:
74	vs UMES 11/25/24	W, 109-35
30	vs Oakland 12/30/24	W, 92-62
28	vs NC A&T 12/21/24	W, 95-67
S	EC - LARGEST MARGIN OF VIC	TORY @ BWA:

W, 68-65 vs Georgia 01/23/25

LARGEST MARGIN IN ROAD VICTORY: at Miami 12/03/24 W, 7 W, 76-73

3

SEC - LARGEST MARGIN IN ROAD VICTORY:

LARGESTMARGIN IN NEUTRAL SITE VICTORY:25vs UCA 12/14/24W, 82-57 25

LARGEST MARGIN OF VICTORY SEC TOURNEY:

LARGEST MARGIN OF VICTORY NCAA TOURNEY:

	LARGEST MARGIN OF DE	FEAT:
24	at Tennessee 01/04/25	L, 52-76
18	at Missouri 01/18/25	L, 65-83
13	vs Illinois 11/28/24	L, 77-90
8	vs Florida 01/11/25	L, 63-71
7	vs Ole Miss 01/08/25	L. 66-73

	SEC - LARGEST MARGIN OF	DEFEAT:
24	at Tennessee 01/04/25	L, 52-76
18	at Missouri 01/18/25	L, 65-83
8	vs Florida 01/11/25	L, 63-71
7	vs Ole Miss 01/08/25	L, 66-73

	LARGEST MARGIN OF DEFEAT	@ BWA:
8	vs Florida 01/11/25	L, 63-71
7	vs Ole Miss 01/08/25	L, 66-73

SEC -	LARGEST MARGIN O	F DEFEAT @ BWA:
8	vs Florida 01/11/25	L, 63-71
7	vs Ole Miss 01/08/25	L. 66-73

LAR	GEST MARGIN OF DEFEAT II	N ROAD GAME:
24	at Tennessee 01/04/25	L, 52-76
18	at Missouri 01/18/25	L, 65-83
4	at LSU 01/15/25	L, 74-78

SEC - LARGEST MARGIN OF DEFEAT IN ROAD GM:

4	at LSU 01/15/25	L, 74-78
18	at Missouri 01/18/25	L, 65-83
24	at lennessee 01/04/25	L, 52-76

LARGEST MARGIN OF DEFEAT NEUTRAL SITE:

LARGEST MARGIN OF DEFEAT SEC TOURNEY:

LARGEST MARGIN OF DEFEAT NCAA TOURNEY:

	MOST FIELD GOALS MADE:			
40	(40-72)	vs UMES 11/25/24		
37	(37-74)	vs NC A&T 12/21/2	4	
35	(35-58)	vs Oakland 12/30,	/24	
	MO	ST FIELD GO	ALS ATTEMPTED:	
74	(37-74)	vs NC A&T 12/21/2	4	
72	(40-72)	vs UMES 11/25/24		
69	(27-69)	at LSU 01/15/25		
66	(33-66)	vs Michigan 12/10	/24	
	BE	ST FIELD GO/	AL PERCENTAGE:	
30-49	FGA			
50-59	FGA	.603 (35-58)	vs Oakland 12/30/24	
		.600 (33-55)	vs UCA 12/14/24	
		.596 (31-52)	vs Pacific 11/18/24	
60-69	FGA	.540 (34-63)	vs Lipscomb 11/06/24	
		.500 (33-66)	vs Michigan 12/10/24	
70 PLI	JS FGA	.556 (40-72)	vs UMES 11/25/24	
		.500 (37-74)	vs NC A&T 12/21/24	
	F		GOALS MADE:	
18	(18-58)	vs Georgia 01/23/		
18	(18-60)	vs Florida 01/11/2	5	

	(
18	(18-60)	vs Florida 01/11/25
20	(20-54)	vs Oklahoma 01/25/25
20	(20-53)	at Tennessee 01/04/25
	FEW	EST FIELD GOALS ATTEMPTED:
52	(31-52)	vs Pacific 11/18/24
53	(20-53)	at Tennessee 01/04/25
53	(28-53)	vs UTSA 12/07/24
53	(25-53)	vs Little Rock 11/22/24
	WO	RST FIELD GOAL PERCENTAGE:
.300	(18-60)	vs Florida 01/11/25
.310	(18-58)	vs Georgia 01/23/25
.370	(20-54)	vs Oklahoma 01/25/25
.373	(22-59)	vs Ole Miss 01/08/25
		MOST 3-POINTERS MADE:
14	(14-34)	vs UMES 11/25/24
11	(11-23)	at Miami 12/03/24
10	(10-22)	vs Oakland 12/30/24
10	(10-23)	vs Troy 11/13/24

.....

	MOST 3-POINTERS ATTEMPTED:				
34	(14-34)	vs UMES 11/25/	24		
27	(9-27)	vs Oklahoma C	1/25/25		
24	(6-24)	vs NC A&T 12/2	1/24		
24	(7-24)	vs Little Rock 1	1/22/24		
		BEST 3-POIN	NT PERCENTAGE:		
10-19	3PTA	.429 (9-21)	vs Pacific 11/18/24		
20-29 3PTA		.478 (11-23)	at Miami 12/03/24		

	FEWEST 3-P	OINTERS MADE:	
30-PLUS 3PTA	.441 (15-34)	vs UMES 11/25/24	
	.450 (9-20)	vs UCA 12/14/24	
	.450 (9-20)	at LSU 01/15/25	
	.455 (10-22)	vs Oakland 12/30/24	
LULJJIA	.410 (11 23)		

	3	(3-23)	vs Georgia 01/23/25	
	3	(3-16)	vs Florida 01/11/25	
	4	(4-19)	vs Lipscomb 11/06/24	
7				

	FE	WEST 3-POINTERS ATTEMPTED:
15	(5-15)	vs UTSA 12/07/24
16	(3-16)	vs Florida 01/11/25
17	(5-17)	vs Illinois 11/28/24
19	(4-19)	vs Baylor 11/09/24

		NORST 3-POINT PERCENTAGE:
.130	(3-23)	vs Georgia 01/23/25
.188	(3-16)	vs Florida 01/11/25
.207	(6-29)	at Tennessee 01/04/25
.211	(4-19)	vs Lipscomb 11/06/24

MOST FREE THROWS MADE:						
29	(29-34)	vs Georgia 01/23/25				
24	(24-35)	vs Florida 01/11/25				
22	(22-27)	vs Little Rock 11/22/24				
20	(20-25)	vs Pacific 11/18/24				
MOST FREE THROWS ATTEMPTED:						

	MU	SI FREE IMRUWS <i>i</i>	AI I EMI
35	(24-35)	vs Florida 01/11/25	
34	(29-34)	vs Georgia 01/23/25	
27	(16-27)	vs Illinois 11/28/24	
27	(22-27)	vs Little Rock 11/22/24	
25	(20-25)	vs Pacific 11/18/24	

.857 (12/14) vs Oakland 12/30/24	11 vs Troy 11/13/24	
.846 (11-13) at LSU 01/15/25 824 (14/17) vs LIMES 11/258/24	10 at Tennessee 01/04/25	P
.824 (14-17) vs Baylor 11/09/24		
	FEWEST BLOCKED SHOTS:	
.853 (29-34) vs Georgia 01/23/25		F
.688 (24-35) vs Florida 01/11/25	2 vs Illinois 11/28/24	
EWEST FREE THROWS MADE:		F
at Missouri 01/18/25		
		2
at Tennessee 01/04/25	- 15 at Tennessee 01/04/25	31
FST FREF THROWS ATTEMPTED.	15 vs UTSA 12/07/24	
vs Lipscomb 11/06/24	15 V31 denie 11/10/24	
	FEWEST TURNOVERS:	3
at Miami 12/03/24		
DET EDEE TUDOW DEDEENTAGE.	6 vs NC A&T 12/21/24	
at Tennessee 01/04/25	8 VS FIORIda UI/11/25	
at Missouri 01/18/25		F
	_	F
vs NC A&T 12/21/24		
vs Georgia 01/23/25	_	R
MOST OFFENSIVE REBOUNDS:		
vs Georgia 01/23/25	_	
		ō
vs umes 11/25/24 vs Little Rock 11/22/24		
LAST vs UCA 12/14/24	_	
FEWEST REBOUNDS		
vs Oklahoma 01/25/25	-	_
		C
vs Troy 11/13/24	_	
		A
vs Pacific 11/18/24		
	-	
EWEST DEFENSIVE REBOUNDS:		T
vs Illinois 11/28/24		-
VS 1F0Y 11/13/24	_	E
MOST ASSISTS:		
vs NC A&T 12/21/24 vs LICA 12/14/24		
vs UMES 11/25/24		Q
vs Oakland 12/30/24	_	
FEWEST ASSISTS:		
vs Georgia 01/23/25	_	
at Tennessee 01/04/25 vs Oklahoma 01/25/25		
vs Florida 01/11/25		
v3 LIPSCUTTD 11/00/24	_	
MOST STEALS:		-
vs Troy 11/13/24 vs Little Rock 11/22/24		
vs Lipscomb 11/06/24		
vs Pacific 11/18/24	_	
FEWEST STEALS:		
vs Ole Miss 01/08/25		
	_	
vs Ole Miss 01/08/25 vs NC A&T 12/21/24		
	.857 (12/14) vs Oakland 12/30/24 .846 (11-13) at LSU 01/15/25 .824 (14-17) vs Baylor 11/09/24 .815 (22-27) vs Little Rock 11/25/24 .800 (20-25) vs Pacific 11/18/24 .853 (27-34) vs Georgia 01/23/25 .688 (24-35) vs Florida 01/11/25 EWEST FREE THROWS MADE: at Missouri 01/18/25 at Missouri 01/18/25 vs Lipscomb 11/06/24 at Missouri 01/18/25 vs Lipscomb 11/06/24 at Missouri 01/18/25 vs UCA 12/14/24 at Missouri 01/18/25 vs Troy 11/13/24 at Missouri 01/18/25 vs Troy 11/13/24 at Missouri 01/18/25 vs Georgia 01/23/25 ADST REBOUNDS: vs Georgia 01/23/25 vs UMES 11/25/24 vs Georgia 01/23/25 ADST DEFENSIVE REBOUNDS: vs Georgia 01/23/25 vs UMES 11/25/24 vs UMES 11/25/24 vs UMES 11/25/24 vs Oklahoma 01/25/25 vs Florida 01/11/25 SCOST D	484 (HT) at LSU 007/25 824 (HT) vs DWS 11/25/24 824 (HT) vs Baylor 1109/24 824 (HT) vs Beronja 01/22/52 826 (HT) vs Beronja 01/22/52 827 (HT) vs Beronja 01/22/52 828 (HT) vs Beronja 01/22/52 838 (HT) vs Beronja 01/22/52 848 (HT) <td< td=""></td<>

PPONENT PLAYER GAME HIGHS • CAL ERA:

••••			
POINTS	29	Chaz Lanier at Tennessee 01/04/25	
	27	Cam Carter at LSU 01/15/25	
	23	Kasparas Jakucionis vs Illinois 11/28/24	
	23	Elijah Fisher vs Pacific 11/18/24	
	22	Nijel Pack at Miami 12/03/24	(10.00)
FG Made	10	Chaz Lanier at Tennessee 01/04/25	(10-20)
	9	Tuburu Naivalurua vs Oakland 12/30/214	(9-15)
	9	Nijel Pack at Miami 12/03/24	(9-16)
FG ATT	28	Ryan Forrest vs NC A&T 12/21/24	
	21	Landon Glasper vs NC A&T 12/21/24	
	20	Chaz Lanier at Tennessee 01/04/25	
3PT Made	6	Tomislav Ivisic vs Illinois 11/28/24	(6-9)
	5	Chaz Lanier at Tennessee 01/04/25	(5-9)
	4 4	Jalen Blackmon at Miami 12/03/24 Jefferson Kouilbaly vs Pacific 11/18/24	(4-7)
	4	Jayden Nunn vs Baylor 11/09/24	(4-6) (4-7)
3PT ATT	11		(+1)
3PT ATT	9	Landon Glasper vs NC A&T 12/21/24 Walter Clayton Jr. vs Florida 01/11/25	
	9	Chaz Lanier at Tennessee 01/04/25	
	ģ	Marcus Millender vs UTSA 12/07/24	
	9	Tomislav Ivisic vs Illinois 11/28/24	
	9	Elias Ralph vs Pacific 11/18/24	
FT Made	10	Cam Carter at LSU 01/15/25	(10-10)
11 Made	8	Asa Newell vs Georgia 01/23/25	(8-9)
	7	Kasparas Jakucionis vs Illinois 11/28/24	(7-8)
FT ATT	10	Cam Carter at LSU 01/15/25	,
	10	Ante Beljan vs Little Rock 11/22/24	
	.0	Asa Newelll vs Georgia 01/23/25	
	9	Malik Dia vs Ole Miss 01/08/25	
REBOUNDS	18	Igor Milicic Jr. at Tennessee 01/04/25	
1120001100	12	Johnathan Lawson vs Little Rock 11/22/24	
	12	Norchad Omier vs Baylor 11/09/24	
	10	Daimion Collins at LSU 01/15/25	
	10	Alex Condon vs Florida 01/11/25	
	10	Matthew Cleveland at Miami 12/03/24	
	10	Tomislav Ivisic vs Illinois 11/28/24	
	10	Elias Ralph vs Pacific 11/18/24	
OFF REB	6	Igor Milicic Jr. at Tennessee 01/04/25	
	4	Asa Newell vs Georgia 01/23/25	
	4	Thomas Haugh vs Florida 01/11/25	
	4	Sam Alexis vs Florida 01/11/25	
	4	Camian Shell vs NC A&T 12/21/24	
	4	Elias Ralph vs Pacific 11/18/24 Jackson Fields vs Troy 11/13/24	
		,	
DEF REB	12 10	Igor Milicic Jr. at Tennessee 01/04/25 Daimion Collins at LSU 01/15/25	
	10	Tomislav Ivisic vs Illinois 11/28/24	
ACCICTC			
ASSISTS	9 7	Danny Wolf vs Michigan 12/10/24	
	6	Zakai Zeigler at Tennessee 01/04/25 Jaylen Murray vs Ole Miss 01/08/25	
	6	Nijel Pack at Miami 12/03/24	
	6	Kylan Boswell vs Illinois 11/28/24	
	6	Tayton Conerway vs Troy 11/13/24	
TURNOVERS	7	Lamar Washington vs Pacific 11/18/24	
. SHILVELING	7	Marcus Rigsby Jr. vs Troy 11/13/24	
	6	Isaiah Lewis vs Little Rock 11/22/24	
	6	Victor Baldes vs Troy 11/13/24	
BLK SHOTS	4	Daimion Collins at LSU 01/15/25	
	4	Mo Njie vs UTSA 12/07/24	
	3	Corey Chest at LSU 01/15/25	
	3	Alex Condon vs Florida 01/11/25	
	3	Tomislav Ivisic vs Illinois 11/28/24	
STEALS	4	Caleb Grill at Missouri 01/18/25	
	3	Derek Fountain at LSU 01/15/25	
	3	Zakai Zeigler at Tennessee 01/04/25	
	3	Jahmai Mashack at Tennessee 01/04/25	
	3 3	Jordan Gainey at Tennessee 01/04/25	
	3	Brayden Fagbernim, vs UCA 12/14/24	
	3	Tre Donaldson vs Michigan 12/10/24	
	3	Tai'Reon Joseph vs UTSA 12/07/24	
	3 3	Tayton Conerway vs Troy 11/13/24	
	3	Jayden Nunn vs Baylor 11/09/24 Joe Anderson vs Lipscomb 11/06/24	
	J		

	TEAM HIGH Most p		
	vs Illinois 11/28/24		L, 77-90
	vs Michigan 12/10/ at Missouri 01/18/2		W, 89-87 L, 65-83
	at LSU 01/15/25		L, 74-78
	at Tennessee 01/0	14/25	L, 52-76
(100.25)	FEWEST	POINTS:	
(109-35) (65-49)	vs UMES 11/25/24 vs Troy 11/13/24		
(82-57)	vs UCA 12/14/24		
	MOST FIELD (
(34-59) (30-57)	vs Michigan 12/10/ vs Illinois 11/28/24		
(29-63) (29-60)	at Missouri 01/18/2 at Miami 12/03/24		
MC (27-75)	VS NC A&T 12/21/24		ED:
(27-69)	at Tennessee 01/0		
(25-64) (29-63)	vs Florida 01/11/25 at Missouri 01/18/2		
(14-61)	vs UMES 11/25/24		
	ST FIELD GOA		
GA S FGA	.435 (20-46) .576 (34-59)	vs Georgia 01/23/2 vs Michigan 12/10/2	
	.520 (30-57)	vs Illinois 11/28/24	
S FGA	.483 (29-60) .460 (29-63)	at Miami 12/03/24 at Missouri 01/18/2	5
	.400 (24-60)	vs Pacific 11/18/24	~
=	EWEST FIELD	GOALS MADE	•
(14-61) (18-54)	vs UMES 11/25/24 vs UCA 12/14/24		
(20-46)	vs Georgia 01/23/2	25	
(21-51)	vs Oklahoma 01/2	5/25	
21-55)	vs Troy 11/13/24		
FEW 20-46)	VEST FIELD GO vs Georgia 01/23/2		TED:
(23-50)	vs Ole Miss 01/08/	/25	
(21-51) (18-54)	vs Oklahoma 01/2 vs UCA 12/14/24	5/25	
WO	RST FIELD GO	AI DEDCENTA	CE.
(14-61)	vs UMES 11/25/24 vs UCA 12/14/24		
(18/54) (27-75)	VS UCA 12/14/24 VS NC A&T 12/21/24	1	
22-58)	vs Lipscomb 11/05	/24	
	MOST 3-POIN		
(15-31) (12-35)	vs Illinois 11/28/24 vs Pacific 11/18/24		
(11-23)	at Missouri 01/18/2		
(10-26)	at Tennessee 01/0		
	VS Pacific 11/18/24	RS ATTEMPTE	D:
(12-35)	VS F dUITIU 11/10/24		
(12-35) (15-31)	vs Illinois 11/28/24		
(12-35) (15-31) (9-29)	vs Illinois 11/28/24 at Miami 12/03/24	ļ	
(12-35) (15-31) (9-29)	vs Illinois 11/28/24	ļ	
(12-35) (15-31) (9-29) BPTA	vs Illinois 11/28/24 at Miami 12/03/24 BEST 3-POINT .444 (8-18) .333 (9-27)	PERCENTAGE vs Michigan 12/10/2 vs Lipscomb 11/06/	24 24
(12-35) (15-31) (9-29)	vs Illinois 11/28/24 at Miami 12/03/24 BEST 3-POINT 444 (8-18) .333 (9-27) .478 (11-23)	PERCENTAGE vs Michigan 12/10/2	24 24 5
(12-35) (15-31) (9-29) PTA	vs Illinois 11/28/24 at Miami 12/03/24 BEST 3-POINT 444 (8-18) .333 (9-27) .478 (11-23) .391 (9-23) .385 (10-26)	PERCENTAGE vs Michigan 12/10/2 vs Lipscomb 11/06/ at Missouri 01/18/2 vs Ole Miss 01/08/2 at Tennessee 01/04	24 5 5
(12-35) (15-31) (9-29) TA TA PTA	vs Illinois 11/28/24 at Miami 12/03/24 BEST 3-POINT .444 (8-18) .333 (9-27) .478 (11-23) .391 (9-23) .385 (10-26) .310 (9-29)	PERCENTAGE vs Michigan 12/10/2 vs Lipscomb 11/06/ at Missouri 01/18/2 vs Ole Miss 01/08/2 at Tennesse 01/04 at Miami 12/03/24	24 5 5
(12-35) (15-31) (9-29) E TA PTA	vs Illinois 11/28/24 at Miami 12/03/24 BEST 3-POINT 444 (8-18) .333 (9-27) .478 (11-23) .391 (9-23) .385 (10-26)	PERCENTAGE vs Michigan 12/10/2 vs Lipscomb 11/06/ at Missouri 01/18/2 vs Ole Miss 01/08/2 at Tennessee 01/04	24 5 5
(12-35) (15-31) (9-29) PTA BPTA IS 2PTA	vs Illinois 11/28/24 at Miami 12/03/24 BEST 3-POINT 444 (8-18) 333 (9-27) 478 (11-23) 391 (9-23) 385 (10-26) 310 (9-29) 484 (15-31)	PERCENTAGE vs Michigan 12/10/2 vs Lipscomb 11/06/ at Missouri 01/18/2 vs Ole Miss 01/08/2 at Tennessee 01/0/ at Miami 12/03/24 vs Illinois 11/28/24 vs Pacific 11/18/24	4 24 5 5 1/25
(12-35) (15-31) (9-29) PTA 3PTA JS 2PTA JS 2PTA	vs Illinois 11/28/24 at Miami 12/03/24 BEST 3-POINT .444 (8-18) .333 (9-27) .478 (11-23) .391 (9-23) .395 (10-26) .310 (9-29) .484 (15-31) .343 (12-35) FEWEST 3-POI vs Oakland 12/30/	PERCENTAGE vs Michigan 12/10/2 vs Lipscomb 11/06/ at Missouri 01/18/2 vs Ole Miss 01/08/2 at Tennessee 01/04 at Tennessee 01/04 at Miami 12/03/24 vs Illinois 11/28/24 vs Pacific 11/18/24	4 24 5 5 1/25
(12-35) (15-31) (9-29) PTA PTA S 2PTA S 2PTA (2-17) (3-19)	vs Illinois 11/28/24 at Miami 12/03/24 BEST 3-POINT .444 (8-18) .333 (9-27) .478 (11-23) .391 (9-23) .385 (10-26) .310 (9-29) .484 (15-31) .343 (12-35) FEWEST 3-POI vs Oakland 12/30// vs Troy 11/13/24	PERCENTAGE vs Michigan 12/10/2 vs Lipscomb 11/06/ at Missouri 01/18/2 vs Ole Miss 01/08/2 at Tennessee 01/04 at Miami 12/03/24 vs Illinois 11/28/24 vs Pacific 11/18/24 INTERS MADE 214	4 24 5 5 1/25
(12-35) (15-31) (9-29) PTA PTA S 2PTA (2-17)	vs Illinois 11/28/24 at Miami 12/03/24 BEST 3-POINT .444 (8-18) .333 (9-27) .478 (11-23) .391 (9-23) .395 (10-26) .310 (9-29) .484 (15-31) .343 (12-35) FEWEST 3-POI vs Oakland 12/30/	PERCENTAGE vs Michigan 12/10/2 vs Lipscomb 11/06/ at Missouri 01/18/2 vs Ole Miss 01/08/2 at Tennessee 01/04 at Miami 12/03/24 vs Illinois 11/28/24 vs Pacific 11/18/24 INTERS MADE 214	4 24 5 5 1/25
(12-35) (15-31) (9-29) TA TA PTA \$ 2PTA (2-17) (2-17) (2-17) (3-19) (4-22) (4-22) (4-26)	vs Illinois 11/28/24 at Miami 12/03/24 3EST 3-POINT .444 (8-18) .333 (9-27) .478 (11-23) .391 (9-23) .385 (10-26) .310 (9-29) .484 (15-31) .343 (12-35) FEWEST 3-POI vs Toy 11/13/24 vs NC A&T 12/21/24	PERCENTAGE vs Michigan 12/10/2 vs Lipscomb 11/06/ at Missouri 01/18/2 vs Ole Miss 01/08/2 at Tennessee 01/04 at Tennessee 01/04 at Miami 12/03/24 vs Illinois 11/28/24 vs Pacific 11/18/24 INTERS MADE 214	14 24 5 5 5 5 1/25
(12-35) (15-31) (9-29) TA TA PTA S 2PTA (2-17) (3-19) (4-22) (4-22) (4-26) FEV (5-14)	vs Illinois 11/28/24 at Miami 12/03/24 EST 3-POINT .444 (8-18) .333 (9-27) .478 (11-23) .391 (9-23) .385 (10-26) .310 (9-29) .484 (15-31) .343 (12-35) FEWEST 3-POI vs Oakland 12/30// vs Troy 11/13/24 vs NC A&T 12/21/24 vs UMES 11/25/24 /EST 3-POINT vs Georgia 01/23/2	PERCENTAGE vs Michigan 12/10/2 vs Lipscomb 11/06/ at Missouri 01/18/2 vs Ole Miss 01/08/2 at Tennessee 01/04 at Miami 12/03/24 vs Pacific 11/18/24 vs Pacific 11/18/24 INTERS MADE 214 4 ERS ATTEMPT 25	14 24 5 5 5 5 1/25
(12-35) (15-31) (9-29) TA TA PTA \$ 2PTA (2-17) (2-17) (2-17) (3-19) (4-22) (4-22) (4-26)	vs Illinois 11/28/24 at Miami 12/03/24 BEST 3-POINT .444 (8-18) .333 (9-27) .478 (11-23) .391 (9-23) .395 (10-26) .310 (9-29) .484 (15-31) .343 (12-35) FEWEST 3-POI vs Oakland 12/30// vs Troy 11/13/24 vs NC A&T 12/21/24 vs NC A&T 12/21/24 vs UMES 11/25/24	PERCENTAGE vs Michigan 12/10/2 vs Lipscomb 11/06/ at Missouri 01/18/2 vs Ole Miss 01/08/2 at Tennessee 01/04 at Tennessee 01/04	14 24 5 5 5 5 1/25

111		ORST 3-POINT PERCENTAGE:		FEWEST ASSISTS:
.111 .154	(2-17) (4-26)	vs Oakland 12/30/214 vs UMES 11/25/24	3 7	vs UMES 11/25/24 vs Georgia 01/23/25
.158	(3-19)	vs Troy 11/13/24	7	vs NC A&T 12/21/24
.182	(4-22)	vs NC A&T 12/21/24	7	vs UTSA 12/07/24
		MOST FREE THROWS MADE:		MOST STEALS:
26	(26-28)	at LSU 01/15/25	10	at Missouri 01/18/25
20 18	(20-29) (18-28)	vs Georgia 01/23/25 vs Ole Miss 01/08/25	10 10	at Tennessee 01/04/25 vs Pacific 11/18/24
17	(17-23)	vs Little Rock 11/22/24	8	at LSU 01/15/25
			8	vs UTSA 12/07/24 vs Troy 11/13/24
29	(20-29)	ST FREE THROWS ATTEMPTED: vs Georgia 01/23/25	8	vs Lipscomb 11/06/24
28	(26-28)	at LSU 01/15/25		
28 23	(18-23) (17-23)	vs Ole Miss 01/08/25 vs Little Rock 11/22/24	3	FEWEST STEALS: at Miami 12/03/24
25	(11 23)	VS LITTLE NOCK II/LL/LT	3	vs Florida 01/11/25
	BE	ST FREE THROW PERCENTAGE:	4	vs UMES 11/25/24
)-19 F	TA	.923 (12-13) vs Pacific 11/18/24	5	vs Ole Miss 01/08/25 vs NC A&T 12/21/24
		.800 (12-15) at Tennessee 01/04/25 .778 (14-18) vs UCA 12/21/24		
0-29	FTA	.929 (26-28) at LSU 01/15/25		MOST BLOCKED SHOTS
		.800 (16-20) vs Oklahoma 01/25/25 .739 (17-23) vs Little Rock 11/22/24	11 7	at LSU 01/15/25 vs Florida 01/11/25
0 PLI	JS FTA		5	vs Troy 11/13/24
	-		_	
3	(3-8)	EWEST FREE THROWS MADE: vs UMES 11/25/24	0	FEWEST BLOCKED SHOT at Missouri 01/18/25
4	(4-7)	vs Troy 11/13/24	Ő	vs Pacific 11/18/24
5 6	(5-5) (6-8)	vs UTSA 12/07/24 at Miami 12/03/24	1 (7x)	LAST at Tennessee 01/04/25
0	(0 0)		_	MOST TURNOVERS:
	FEW	EST FREE THROWS ATTEMPTED:	24	vs Troy 11/13/24
5	(5-5)	vs UTSA 12/07/24	19	vs UMES 11/25/24
7 8	(4-7) (6-8)	vs Troy 11/13/24 at Miami 12/03/24	19 19	vs Little Rock 11/22/24 vs Lipscomb 11/06/24
8	(3-8)	vs UMES 11/25/24	_	
	WOI	RST FREE THROW PERCENTAGE:	-	FEWEST TURNOVERS:
375	(3-8)	vs UMES 11/25/24	5	vs Ole Miss 01/08/25 vs NC A&T 12/21/24
529	(9-17)	vs NC A&T 12/21/24	8	vs Baylor 11/09/24
.571	(4-7)	vs Troy 11/13/24	- 9 9	at Missouri 01/18/25 vs UCA 12/14/24
		MOST REBOUNDS:	9	vs UTSA 12/07/24
51		at Tennessee 01/04/25	_	
49 41		vs Florida 01/11/25 vs NC A&T 12/21/24		
39		at Missouri 01/18/25		
39		at LSU 01/15/25	_	
	N	AOST OFFENSIVE REBOUNDS:		
24		at Tennessee 01/04/25	-	
17 16		vs NC A&T 12/21/24 vs Florida 01/11/25		
10				
	N	IOST DEFENSIVE REBOUNDS:		
33 30		vs Florida 01/11/25 vs Ole Miss 01/08/25		
28		at Missouri 01/18/25		
28		vs Illinois 11/28/24		
		FEWEST REBOUNDS:		
22		vs UCA 12/14/24		
22 28		vs UTSA 12/07/24 vs Oakland 12/30/214		
28		vs Pacific 11/18/24	_	
4	FE	vs UTSA 12/07/24		
5		vs Lipscomb 11/06/24		
6		vs Ole Miss 01/08/25		
6 6		vs UCA 12/14/24 vs Illinois 11/28/24		
			_	
16	FE	WEST DEFENSIVE REBOUNDS: vs UCA 12/14/24		
16 17		vs Oakland 12/30/214		
18		vs UTSA 12/07/24		
		MOST ASSISTS:		
20		at Missouri 01/18/25		
18		at Tennessee 01/04/25		
18 16		vs Michigan 12/10/24 vs Illinois 11/28/24		
.0			_	

10		at Missouri 01/18/25
10		at Tennessee 01/04/25
10		vs Pacific 11/18/24
8		at LSU 01/15/25
8		vs UTSA 12/07/24
8		vs Troy 11/13/24
8		vs Lipscomb 11/06/24
		FEWEST STEALS:
3		at Miami 12/03/24
4		vs Florida 01/11/25
4		vs UMES 11/25/24
5		vs Ole Miss 01/08/25
5		vs NC A&T 12/21/24
		MOST BLOCKED SHOTS:
11		at LSU 01/15/25
7		vs Florida 01/11/25
5		vs Troy 11/13/24
		FEWEST BLOCKED SHOTS:
0		at Missouri 01/18/25
0 0		at Missouri 01/18/25
-	(7x)	
0	(7x)	at Missouri 01/18/25 vs Pacific 11/18/24
0	(7x)	at Missouri 01/18/25 vs Pacific 11/18/24 LAST at Tennessee 01/04/25 MOST TURNOVERS:
0 1 24	(7x)	at Missouri 01/18/25 vs Pacific 11/18/24 LAST at Tennessee 01/04/25 MOST TURNOVERS: vs Troy 11/13/24
0	(7x)	at Missouri 01/18/25 vs Pacific 11/18/24 LAST at Tennessee 01/04/25 MOST TURNOVERS:
0 1 24 19 19	(7x)	at Missouri 01/18/25 vs Pacific 11/18/24 LAST at Tennessee 01/04/25 MOST TURNOVERS: vs Troy 11/13/24 vs UMES 11/25/24 vs Little Rock 11/22/24
0 1 24 19	(7x)	at Missouri 01/18/25 vs Pacific 11/18/24 LAST at Tennessee 01/04/25 MOST TURNOVERS: vs Troy 11/13/24 vs UMES 11/25/24
0 1 24 19 19	(7x)	at Missouri 01/18/25 vs Pacific 11/18/24 LAST at Tennessee 01/04/25 MOST TURNOVERS: vs Troy 11/13/24 vs UMES 11/25/24 vs Little Rock 11/22/24 vs Little Rock 11/22/24 vs Lipscomb 11/06/24
0 1 24 19 19 19	(7x)	at Missouri 01/18/25 vs Pacific 11/18/24 LAST at Tennessee 01/04/25 MOST TURNOVERS: vs Troy 11/13/24 vs UMES 11/25/24 vs Little Rock 11/22/24 vs Lipscomb 11/06/24 FEWEST TURNOVERS:
0 1 24 19 19 19 5	<u>(7x)</u>	at Missouri 01/18/25 vs Pacific 11/18/24 LAST at Tennessee 01/04/25 MOST TURNOVERS: vs Troy 11/13/24 vs UMES 11/25/24 vs Little Rock 11/22/24 vs Lipscomb 11/06/24 FEWEST TURNOVERS: vs Ole Miss 01/08/25
0 1 24 19 19 19 19 5 8	(7x)	at Missouri 01/18/25 vs Pacific 11/18/24 LAST at Tennessee 01/04/25 MOST TURNOVERS: vs Troy 11/13/24 vs UMES 11/25/24 vs Little Rock 11/22/24 vs Lipscomb 11/06/24 FEWEST TURNOVERS: vs Ole Miss 01/08/25 vs NC A&T 12/21/24
0 1 24 19 19 19 19 5 8 8 8	(7x)	at Missouri 01/18/25 vs Pacific 11/18/24 LAST at Tennessee 01/04/25 MOST TURNOVERS: vs Troy 11/13/24 vs UMES 11/25/24 vs Little Rock 11/22/24 vs Lipscomb 11/06/24 FEWEST TURNOVERS: vs OLe Miss 01/08/25 vs NC A&T 12/21/24 vs Baylor 11/09/24
0 1 24 19 19 19 19 5 8 8 8 9	(7x)	at Missouri 01/18/25 vs Pacific 11/18/24 LAST at Tennessee 01/04/25 MOST TURNOVERS: vs Troy 11/13/24 vs UMES 11/25/24 vs Little Rock 11/22/24 vs Lipscomb 11/06/24 FEWEST TURNOVERS: vs Ole Miss 01/08/25 vs Nc A&T 12/21/24 vs Baylor 11/09/24 at Missouri 01/18/25
0 1 24 19 19 19 19 19 5 8 8 9 9 9	(7x)	at Missouri 01/18/25 vs Pacific 11/18/24 LAST at Tennessee 01/04/25 MOST TURNOVERS: vs Troy 11/13/24 vs UMES 11/25/24 vs Little Rock 11/22/24 vs Lipscomb 11/06/24 FEWEST TURNOVERS: vs 0le Miss 01/08/25 vs NC A&T 12/21/24 vs Baylor 11/09/24 at Missouri 01/18/25 vs UCA 12/14/24
0 1 24 19 19 19 19 5 8 8 8 9	(7x)	at Missouri 01/18/25 vs Pacific 11/18/24 LAST at Tennessee 01/04/25 MOST TURNOVERS: vs Troy 11/13/24 vs UMES 11/25/24 vs Little Rock 11/22/24 vs Lipscomb 11/06/24 FEWEST TURNOVERS: vs Ole Miss 01/08/25 vs Nc A&T 12/21/24 vs Baylor 11/09/24 at Missouri 01/18/25

1	JOHNELL DAVIS
-	6-4, 205, G, Grad. Sr. Gary, Ind. 21st Century Charter HS Florida Atlantic

• First Name is Pronounced: john-ELL ... Known as "Nelly"

- Graduated from FAU in the summer of 2024 with a degree in Business ... Is pursuing a second undergraduate degree in Arts & Sciences at Arkansas
- Son of John and Lucresia Davis ... Older siblings: Sister Jaunesia ... Brothers Jonathan and Jeffrey.
- 2024 NABC All-District 24 first team || 2024 AAC co-Player of the Year || 2024 All-AAC first team || • 2023 NABC All-District 17 first team || • 2023 Conference USA Sixth Player of the Year || • 2023 All-C-USA first team || • 2023 C-USA All-Tournament Team
- · Was slowed in the preseason and later missed two games (NC A&T and Oakland) with a wrist iniury
- LAST TWO GAMES ... Had then season-high 3 steals vs Georgia and bettered it with 4 vs Oklahoma.

2024-25 HIGHLIGHTS

Opponent LIPSCOMB

vs Baylor

PACIFIC

vs Illinois

LITTLE ROCK

at Miami (FL)

TROY

UMES

- LIPCOMB: 2nd on the team with 15 points and 2nd in six rebounds
- PACIFIC: Tied for the team lead with six rebounds and made 2-of-3 from deep.
- LITTLE ROCK: Was a team-best +20 in his 31:21 played with two assists and two steals
- UMES: Got on track, hitting his first 3-point attempt and finishing 4-of-7 from deep for 16 points ... Added five rebounds, four assists and two steals.
- •vs ILLINOIS: Dished out a season-high six assists (6 of the team's 12 for the game)
- at MIAMI: Tied for the team lead with five rebounds and twp steals ... Sank 3-of-6 from deep and scored 11 of his 12 points in the second half in the come-from-behind win.
- •vs UTSA: Once again had a strong second half to help the Hogs in the come-from-behind win ... Scored 13 points, 10 in the second half ... Was 4-of-5 from the field (2-of-3 3PT) in the period.
- vs MICHIGAN: Only scored six points (2-of-8 FG; 1-of-4 3PT) with four rebounds but made a big defensive play inside the final three seconds to help preserve the win as he tipped away
- a pass to a player at the basket to force a last-second shot, turn-around jumper at the free throw line.

- OLE MISS: Had 15 points, making three 3-pointers and going 4-of-4 from the line.
- at LSU: Finished with 10 points, making 2-of-3 from deep, with five rebounds.

Min

36

22

3

33

31

26 32

27

GS

Date

11/06/24

11/09/24 11/13/24

11/18/24

11/22/24

11/28/24

12/03/24

- GEORGIA: Had a then season-high three steals, including one with the game tied and 53 seconds left Added nine points and two assists • OKLAHOMA: For the first time this season, led the team in scoring (18 points) as had season-highs in free throws made and attempted (5-of-6) ... Had a season-high four steals.
- DOINTS JOHNELL DAVIS 2024-25 GAME STAT FG FGA Pct 3FG 3A Pct FTA Pct Tot Avg 15.0 583 12 250 Λ 15 11.5 10.0 .222 .000 1.000 4.5 .333 .250 .600 .667 9.5 .200 8.0 9.3 8.4 .000 .000 .000 4.6 0 Λ .571 .500 4.8 4.4 0 .000 .571 .500 500 8.9

																1.0								0.7
UTSA	12/07/24	*	34	5	7	.714	3	5	.600	0	0	.000	0	1	1	4.1	1	0	3	4	1	0	13	9.3
vs Michigan	12/10/24	*	31	2	8	.250	1	4	.250	1	1	1.000	0	4	4	4.1	3	0	1	2	0	0	6	9.0
vs Central Arkansas	12/14/24	*	30	4	7	.571	3	6	.500	0	0	.000	0	1	1	3.8	1	0	1	1	0	0	11	9.2
N.C. A&T	12/21/24	DN	P-Inj																					
OAKLAND	12/30/24	DN	P-Inj																					
at Tennessee	01/04/25		25	0	4	.000	0	4	.000	0	0	.000	1	1	2	3.7	1	0	0	1	0	0	0	8.4
OLE MISS	01/08/25		30	4	9	.444	3	7	.429	4	4	1.000	0	3	3	3.6	4	0	1	0	0	0	15	8.9
FLORIDA	01/11/25		20	0	8	.000	0	5	.000	0	0	.000	0	3	3	3.6	2	0	0	3	0	0	0	8.3
at LSU	01/14/25		28	4	8	.500	2	3	.667	0	0	.000	3	2	5	3.7	2	0	1	3	0	1	10	8.4
at Missouri	01/18/25		19	2	6	.333	1	3	.333	2	2	1.000	1	1	2	3.6	1	0	1	1	0	0	7	8.3
GEORGIA	01/22/25	*	37	3	14	.214	1	10	.100	2	2	1.000	1	3	4	3.6	3	0	2	3	0	3	9	8.4
OKLAHOMA	01/25/25	*	36	5	16	.313	3	11	.273	5	6	.833	1	2	3	3.6	3	0	0	1	0	4	18	8.9
Totals		13	529	55	145	.379	29	92	.315	21	23	.913	14	50	64	3.6	38	0	25	31	2	17	160	8.9



- John R. Wooden Award Preseason Top 50 List • 1 of 20 on NABC Division I Player of the Year List • 1 of 50 on Naismith Trophy Player of the Year List I of 50 on Lute Olson Player of the Year Watch List • 1 of 20 on Jerry West Shooting Guard of the Year List All-America (3rd Team) - CBS Sports · All-America (3rd Team) - Sports Illustrated • All-America (3rd Team) - Fox Sports All-America (HM) - AP
- All-American (votes) by The Athletic
- · All-SEC (2nd Team) SEC Media
- All-SEC (2nd Team) SEC Coaches
- #1 overall transfer On3
- #2 overall transfer NCAA.com



DOUBLE-DOUBLES (6)

JUNIOR (at FAU)	-	(3)
11/14/22 • at Florida	19 pts	10 reb
12/17/22 • FIU	13 pts	10 reb
03/19/23 • vs Fairleigh-Dickinson	29 pts	12 reb
SENIOR (at FAU)		(3)
<u>SENIOR (at FAU)</u> 11/18/23 • BYRANT	17 pts	(3) 12 reb
	17 pts 24 pts	

DAVIS' PERSONAL BESTS

POINTS		
Season:	18	vs Oklahoma (01/25/25)
Career:	35	vs Arizona (12/03/23)
SEC:	18	vs Oklahoma (01/25/25)
FG MA	DE	
Season:	7	vs Lipscomb (11/06/24)
Career:	15	vs Arizona (12/03/23)
SEC:	5	vs Oklahoma (01/25/25)
FG ATT	EMPT	ED
Season:	16	vs Oklahoma (01/25/25)
Career:	27	vs Arizona (12/03/23)
SEC:	16	vs Oklahoma (01/25/25)
3-POIN	IT FG	MADE
Season:	4	vs UMES (11/25/24)
Career:	6 (2x)	LAST vs North Texas (01/28/24)
SEC:	3 (2x)	LAST vs Oklahoma (01/25/25)
		EMPTS
Season:	11	vs Oklahoma (01/25/25)
Career:	11	vs Oklahoma (01/25/25)
SEC:	11	vs Oklahoma (01/25/25)
FT MA		10 0110110 (01/20/20)
Season:	5	vs Oklahoma (01/25/25)
Career:	10	vs UAB (01/05/23)
SEC:	5	vs Oklahoma (01/25/25)
FT ATT	-	
Season:	6	vs Oklahoma (01/25/25)
Career:	11	vs UAB (01/05/23)
SEC:	6	vs Oklahoma (01/25/25)
REBOU	NDS	
Season:	6 (2x)	LAST vs Pacific (11/18/24)
Career:	12 (2x)	LAST vs Bryant (11/19/23)
SEC:	5	at LSU (01/14/25)
ASSIST		
Season:	6	vs Illinois (11/28/24)
Career:	8	vs Tulane (01/11/24)
SEC:	2	vs Georgia (01/22/25)
STEAL	S	
Season:	4	vs Oklahoma (01/25/25)
Career:	5	vs Fairleigh Dickinson (03/19/23)
SEC:	4	vs Oklahoma (01/25/25)
BLOCK	ED SH	OTS
Season:	1(2x)	LAST vs UTSA (12/07/24)
Career:	2 (2x)	LAST vs La. Tech (02/03/22)
SEC:	` `	······································
MINUT	ES	
Season:		LAST vs Georgia (01/22/25)
Career:	48:32	vs Arizona (12/23/23)
SEC:	36:15	vs Georgia (01/22/25)
		2 · · · · · · ·

JOHNELL DAVIS CAREER STATISTICS																									
Year	GP	GS	Min	Avg	FG	FGA	Pct	3FG	3FGA	Pct	FT	FTA	Pct	Off	Def	Tot	Avg	PF	F0	Ast	T0	Blk	Stl	Pts	Avg
2020-21 (FAU)	23	0	224	9.7	29	61	.475	6	26	.231	10	13	.769	25	39	64	2.8	27	0	24	17	4	13	74	3.2
2021-22 (FAU)	34	3	646	19.0	81	175	.463	23	69	.333	45	56	.804	37	106	143	4.2	70	0	34	44	7	37	230	6.8
2022-23 (FAU)	37	16	962	26.0	176	362	.486	45	126	.357	112	131	.855	43	158	201	5.4	66	1	61	68	5	56	509	13.8
2023-24 (FAU)	34	34	1098	32.3	214	443	.483	58	140	.414	132	154	.857	47	166	213	6.3	96	1	100	97	7	49	618	18.2
2024-25 (ARK)	18	13	529	29.4	55	145	.379	29	92	.315	21	23	.913	14	50	64	3.6	38	0	25	31	2	17	160	8.9
TOTAL	146	66	3459	237	555	1186	468	161	453	.355	320	377	849	166	519	685	47	297	2	244	257	25	172	1591	10.9

• All-SEC (2nd Team) - USA TODAY Network #1 "Impact Transfer" by Field of 68

- #2 overall transfer CBS Sports
- 1 of 30 "Impact Transfers" College Hoops Today
- #22 on Top 100 Players for '24-25 ESPN
- #49 on Top 100 Players for '24-25 CBS Sports

@KOBNelly 👩 @kobnelly

BOOGIE FLAND

6-2, 185, G, Fr. || Bronx, N.Y. | Archbishop Stepinac HS

<u>@boogiefland</u> @<u>@boogieee</u>

First name is Johnuel (pronounced JOHN-well) but has been called "Boogie" since he was six as he was always dancing ... Major: Arts & Sciences
 Son of Johnuel Fland and Shakima Smith ... • Has three younger siblings, Brother, RJ Archer, and Sisters Aly Fland and Riley Archer.

• HIGH SCHOOL: 2024 McDonald's All-American || • 2024 Jordan Brand Classic || • 2024 USA Basketball Nike Hoop Summit selection || • Voted Mr. New York Basketball ... • TEAM USA: 2024 USA Basketball Men's Junior National Select Team || Played for 2022 USA Basketball U17 National Team and helped team to a gold medal at the 2022 FIBA U17 World Cup

HAD SURGERY ON HIS RIGHT THUMB ON JAN. 22 ... PRIOR TO THE SURGERY, Fland led all NCAA freshmen in assists per game, total assists and assist-turnover ratio ... Also led all players in the SEC in assist-turnover ratio ... ALSO IN THE SEC / NCAA: • Assists (5.72): 2nd SEC / 29th NCAA • AST/TO (3.68): 2nd SEC / 8th NCAA • Minutes (34:07): 1st SEC • Steals (1.50): 22nd SEC • FT% (83.9%): 11th SEC • FG% (39.1%): 18th SEC • Scoring (15.1): 18th SEC

2024-25 HIGHLIGHTS

- LIPSCOMB: In his collegiate debut, led the Hogs in scoring with 17 while adding a team-best three assists.
- vs BAYLOR: Pumped in 17 points, making 3-of-5 from deep and 4-of-4 at the line) with a team-best seven assists ... His five rebounds were second best on the team ... Five of his assist and four of his rebounds were in the second half.
- **TROY:** Scored 12 points, going 2-of-3 from deep) with seven assists and three steals .. Had five second-half assists ... In a decisive 7-0 run, Fland had two assists, a steal and capped the run with a 3-pointer.
- PACIFIC: Scored a then season-high 20-points, going 2-of-4 from deep and 6-of-6 at the line ... Added a season-high four steals.
- LITTLE ROCK: For the second game in a row, eclipsed 20 points with 21, scoring 13 in the first half (5-of-5 FG, 2-of-2 3PT) ... For the third time, dished out a season-high seven assists while adding three steals.
- UMES: Led the team with six assists and scored 16 points (second-best on the team) with five rebounds Was 5-of-7 from the field (2-od-2 from 3PT) and 4-of-4 at the line.
- at MIAMI: Led Arkansas with 18 points and six assists in the come-from behind win ... Had 10 points and four assists in the second half ... More specifically, he scored five points in a decisive 8-0 run at the end of the game to help secure the win including two free throws with 2:25 left to tie the game at 71 and, after getting a key defensive rebound, sank a 3-pointer with 1:47 left to give the Hogs a lead it wouldn't surrender ... After Miami scored to get within one, Fland drilled a jumper off the left elbow to provide the 76-73 final score.
- SEC FROSH OF THE WEEK: Led Arkansas in both scoring and assists in victories over #14 Michigan and UCA ... Averaged 18.0 points, 8.0 assists and 3.5 steals ... vs MICHIGAN: Returned to his hometown ... Scored 20 points with seven assists, against just one turnover, and two steals ... Scored 16 of his 20 points and dished out five of his seven assists as Arkansas turned a 15-point deficit into an 18-point lead ... vs UCA: Had 16 points, a career-high nine assists, a career-high five steals and five rebounds .. Set the tone early with back-to-back steals and layups to put the Razorbacks up 22-7 ... Finished the first half with 13 points ... In the second half, Fland only took three shots but had six assists.
- NC A&T: Recorded his first career double-double with 12 points and 11 assists.
- OAKLAND: Scored a career-best 24 points while making a career-high five 3-pointers ... Scored 23 of his 24 points in the second half (Note, Oakland only scored 23 in the half) ... Was 9-of-10 from the field in the period including 5-of-5 from 3-point range.
- OLE MISS: Tied his career high with six rebounds, adding 14 points and five assists with zero turnovers.
- at LSU: Had a team-high 19 points, including 15 in the second half ... Scored nine straight to get the Hogs back in the game with 3:29 to play.

				:	000	HE	FLAN	D	2024	-25	GA	ME S'	Λ	S										
Opponent	Date	GS	Min	FG	FGA	Pct	3FG	3A	Pct	FT	FTA	Pct	0	D	Tot	Avg	PF	FO	A	TO	Blk	Stl	Pts	Avg
LIPSCOMB	11/06/24	*	36	7	18	.389	1	8	.125	2	2	1.000	0	3	3	3.0	0	0	3	1	0	1	17	17.0
vs Baylor	11/09/24	*	39	5	13	.385	3	5	.600	4	4	1.000	1	4	5	4.0	2	0	7	0	0	1	17	17.0
TROY	11/13/24	*	33	3	7	.429	2	3	.667	4	8	.500	0	0	0	2.7	0	0	7	4	0	3	12	15.3
PACIFIC	11/18/24	*	31	6	10	.600	2	4	.500	6	6	1.000	1	2	3	2.8	3	0	3	2	0	4	20	16.5
LITTLE ROCK	11/22/24	*	38	6	11	.545	3	5	.600	6	7	.857	1	3	4	3.0	3	0	7	4	0	3	21	17.4
UMES	11/25/24	*	27	5	7	.714	2	2	1.000	4	4	1.000	0	5	5	3.3	1	0	6	0	0	1	16	17.2
vs Illinois	11/28/24	*	25	2	12	.167	0	3	.000	4	5	.800	0	4	4	3.4	4	0	1	2	0	0	8	15.9
at Miami (FL)	12/03/24	*	33	6	13	.462	4	9	.444	2	2	1.000	0	4	4	3.5	3	0	6	2	0	0	18	16.1
UTSA	12/07/24	*	31	3	11	.273	0	3	.000	0	1	.000	1	5	6	3.8	1	0	7	4	0	1	6	15.0
vs Michigan	12/10/24	*	37	6	18	.333	2	7	.286	6	6	1.000	0	1	1	3.5	0	0	7	2	0	2	20	15.5
vs Central Arkansas	12/14/24	*	34	7	11	.636	2	4	.500	0	0	.000	0	5	5	3.6	2	0	9	1	0	5	16	15.5
N.C. A&T	12/21/24	*	36	5	10	.500	1	6	.167	1	1	1.000	0	3	3	3.6	1	0	11	2	0	1	12	15.3
OAKLAND	12/30/24	*	36	9	16	.563	5	8	.625	1	2	.500	0	2	2	3.5	0	0	6	0	0	0	24	15.9
at Tennessee	01/04/25	*	35	5	15	.333	2	9	.222	0	0	.000	3	0	3	3.4	2	0	3	1	0	3	12	15.6
OLE MISS	01/08/25	*	36	5	20	.250	1	8	.125	3	5	.600	1	5	6	3.6	1	0	5	0	0	0	14	15.5
FLORIDA	01/11/25	*	34	4	13	.308	2	3	.667	5	5	1.000	1	2	3	3.6	3	0	4	1	0	1	15	15.5
at LSU	01/14/25	*	38	6	17	.353	3	5	.600	4	4	1.000	0	1	1	3.4	3	0	5	2	0	1	19	15.7
at Missouri	01/18/25	*	33	2	13	.154	0	4	.000	0	0	.000	0	4	4	3.4	3	0	6	0	1	0	4	15.1
GEORGIA	01/22/25		VP-Inj																					
OKLAHOMA	01/25/25		VP-Inj																					
Totals		18	612	92	235	.391	35	96	.365	52	62	.839	9	53	62	3.4	32	0	103	28	1	27	271	15.1





PRESEASON HONORS

 1 of 20 on Jerry West Shooting Guard of the Year Watch List

• #8 "Impact Freshman" by Field of 68

DOUBLE-DOU	BLES (1)	
RESHMAN		(1
/21/24 • vs NC A&T	12 pts	11 a

ELAND'S DEDSONAL RESTS

sts

FF 12

	AND.	S PERSUNAL BESIS
POINT	S	
Career:	24	vs Oakland (12/30/24)
SEC:	19	at LSU (01/14/25)
FG MA	DE	
Career:	9	vs Oakland (12/30/24)
SEC:	6	at LSU (01/14/25)
FG AT	TEMPT	
Career:	20	vs Ole Miss (01/08/25)
SEC:	20	vs Ole Miss (01/08/25)
3-P01		
Career:	5	vs Oakland (12/30/24)
SEC:	3	at LSU (01/14/25)
		EMPTS
Career:		at Miami (12/03/24)
SEC:	9	at Tennessee (01/04/25)
FT MA		
Career:	6 (3x)	LAST vs Michigan (12/10/24)
SEC:	5	vs Florida (01/11/25)
FT AT		
Career:	8	vs Troy (11/13/24)
SEC:	5 (2x)	LAST vs Florida (01/11/25)
REBOU		
Career:	6 (2x)	LAST vs Ole Miss (01/08/25)
SEC:	6	vs Ole Miss (01/08/25)
ASSIS		NO ACT (10/01/04)
Career:	11 6	vs NC A&T (12/21/24)
SEC:	-	at Missouri (01/18/25)
STEAL		No 110A (12/14/24)
Career:	5 3	vs UCA (12/14/24)
SEC: BLOCK	-	at Tennessee (01/04/25)
	LED SP	at Missouri (01/18/25)
Career: SEC:	1	at Missouri (1/18/25) at Missouri (1/18/25)
MINUT		
	39:01	vs Baylor (11/09/24)
Career:	37.01	VS Daylul (11/07/24)

SEC: 38:14 at LSU (01/14/25)

								BO	OGIE	FLAN	D CAI	REER	STATI	STICS	;									, <u> </u>	
Year	GP	GS	Min	Avg	FG	FGA	Pct	3FG	3FGA	Pct	FT	FTA	Pct	0ff	Def	Tot	Avg	PF	F0	Ast	T0	Blk	Stl	Pts	Avg
2024-25	18	18	612	34.0	92	235	.391	35	96	.365	52	62	.839	9	53	62	3.4	32	0	103	28	1	27	271	15.1

ADOU THIERO



6-8, 220, F, Jr. || Pittsburgh, Pa. || Quaker Valley HS || Kentucky

• Name is Pronounced: uh-DEW thEErow (like Hero) ... Major: Communications ... Son of Almamy Thiero and Mariam Sy, both natives of Mali ... Has three sisters, Oumou, Yassa, Nudiya ... Chose No. 3 because it was the same number his father wore ... His father played for Coach Calipari at Memphis (2002-06) ... His mother was a star at NAIA Oklahoma City University before being drafted No. 33 overall in the 2006 WNBA Draft by the Washington Mystics.

• IN THE SEC/NCAA RANKINGS:

- 2nd SEC / 32nd NCAA • FT Att (121): 3rd SEC • FG% (.572):
- Steals (1.84): 11th SEC • Scoring (16.1): 10th SEC
- SEC ONLY: 7.1 rpg

• FT Made (85): 5th SEC • FG Made (107): 13th SEC

- Has a steal in 8 straight games ... 14 total over the span
- NON-CON GAMES: 5.8 rpg

2024-25 HIGHLIGHTS

- LIPSCOMB: Tied his then career high with three steals
- vs BAYLOR: Had a then career-high 24 points, making career-highs with 10 FG and 3 3PT ... Also led the team with six rebounds while adding two assists and two blocked shots ... Scored six of Arkansas' 11 points in an 11-2 run to start the second half to tie the game at 42.
- TROY: Tied for the team lead with 19 points and led the team with seven rebounds ... 12 of the points and six of the rebounds came in the second half ... During a decisive 7-0 run, Thiero had an alley-oop dunk, a fastbreak layup and assist on a Boogie Fland 3-pointer.
- PACIFIC: Led the team with 23 points and tied for the team lead with six rebounds and four steals ... The four steals were then a career high ... Was 8-of-10 from the field with six dunks and going 1-of-2 from 3-point range ... Was 6-of-7 from the line.
- LITTLE ROCK: Led the team with 23 points thanks to career-highs in free throws made (9) and attempts (10) ... Also led the team with eight rebounds and a career-high six steals ... Was 7-of-9 from the field with four dunks ... Scored 16 of his points in the second half, • UMES: Dished out a then career-high five assists with four steals and 11 points ... Was a team-best +66 in 26:01 played.
- vs ILLINOIS: Scored a career-high 26 points, including 18 in the second half ... Also made a career-high 12 free throws while attempting a career-high 21 free throws ... Also tied for the team lead with six rebounds ... Tied his career-high with five assists ... Played all 20 minutes of the second half
- UTSA: Led an impressive second-half charge in the come-from-behind win ... Recorded his first double-double of the season as he tied his career high with 26 points while grabbing 10 rebounds ... Did not miss a shot in the second half (5-of-5 FG and 7-of-7 FT) while scoring 17 of his 26 points ... Added six rebounds and two assists in the second half.
- vs MICHIGAN: Despite battling severe illness, started, played 22 minutes and scored 13 points with four rebounds ... Also had a key steal and deflection in the run to start the second half.
- OAKLAND: Scored 20 points (16 in the first half) ... Had a career-high six assists ... Added six rebounds, three steals and tied a season-high with two blocked shots.
- at TENNESSEE: Tied for the team lead in rebounds (5) and assists (3) ... His three assists tied an SEC high as did his two steals ... Added two blocked shots
- OLE MISS: Scored an SEC career-best 17 points (7-of-12 FG) with a team-best nine rebounds.
- FLORIDA: Matched his SEC career-high with 17 points (9-of-12 FT).
- at LSU: Posted his third career (and second as a Hog) double-double with 13 points and 10 rebounds ... 10 boards tied a then season-high and was a then career-high in SEC games ... Had 11 and 5 in the second half ... Also led team with two steals.
- GEORGIA: Led Arkansas to the win with his third double-double of the season (17 points and 11 rebounds) ... The 17 points tied an SEC career best and the 11 boards were a both a season high and SEC career high ... Had a five offensive rebounds, including two in the last three seconds to win the game ... Overall, made four game-winning plays inside the final 1:35 .. First, at 1:34 and the game tied, blocked a shot ... Second, with 30 seconds left and game still tied, made a jumper in the lane for a 2-point lead ... Third, with 2 seconds left and the game tied, grabbed an offensive rebound, was fouled and made the first of two free throws ... Fourth, he missed the second free throw but grabbed his own rebound and made the putback as the buzzer sounded for the 3-point win.

					ADO	U TI	HER	0 2	024-	25	GAN	AE SI	$I\Lambda$	S										
Opponent	Date	GS	Min	FG	FGA	Pct	3FG	3A	Pct	FT	FTA	Pct	0	D	Tot	Avg	PF	FO	A	TO	Blk	Stl	Pts	Avg
LIPSCOMB	11/06/24	*	19	4	6	.667	0	1	.000	0	2	.000	1	3	4	4.0	3	0	1	0	0	3	8	8.0
vs Baylor	11/09/24	*	31	10	15	.667	2	4	.500	2	4	.500	2	4	6	5.0	4	0	2	2	2	1	24	16.0
TROY	11/13/24	*	33	8	15	.533	1	4	.250	2	4	.500	2	5	7	5.7	2	0	1	3	1	1	19	17.0
PACIFIC	11/18/24	*	29	8	10	.800	1	2	.500	6	7	.857	1	5	6	5.8	3	0	2	1	0	4	23	18.5
LITTLE ROCK	11/22/24	*	29	7	9	.778	0	1	.000	9	10	.900	2	6	8	6.2	4	0	0	5	2	6	23	19.4
UMES	11/25/24	*	26	4	8	.500	0	2	.000	3	3	1.000	1	3	4	5.8	1	0	5	1	0	4	11	18.0
vs Illinois	11/28/24	*	35	7	13	.538	0	2	.000	12	21	.571	1	5	6	5.9	3	0	1	2	0	1	26	19.1
at Miami (FL)	12/03/24	*	37	3	10	.300	0	2	.000	1	3	.333	1	3	4	5.6	0	0	5	1	0	0	7	17.6
UTSA	12/07/24	*	30	8	10	.800	0	1	.000	10	13	.769	3	7	10	6.1	1	0	3	2	1	0	26	18.6
vs Michigan	12/10/24	*	22	6	9	.667	1	2	.500	0	0	.000	2	2	4	5.9	1	0	0	2	0	1	13	18.0
vs Central Arkansas	12/14/24	DI	NP-illne	ess																				
N.C. A&T	12/21/24	*	19	5	8	.625	1	1	1.000	3	4	.750	2	2	4	5.7	2	0	0	0	1	0	14	17.6
OAKLAND	12/30/24	*	30	7	11	.636	0	1	.000	6	6	1.000	1	5	6	5.8	3	0	6	3	2	3	20	17.8
at Tennessee	01/04/25	*	25	3	7	.429	0	2	.000	0	4	.000	0	5	5	5.7	4	0	3	2	2	2	6	16.9
OLE MISS	01/08/25	*	28	7	12	.583	0	0	.000	3	5	.600	4	5	9	5.9	3	0	2	1	1	2	17	16.9
FLORIDA	01/11/25	*	20	4	10	.400	0	1	.000	9	12	.750	2	1	3	5.7	5	1	0	0	1	1	17	16.9
at LSU	01/14/25	*	33	4	11	.364	0	1	.000	5	6	.833	4	6	10	6.0	1	0	2	1	1	2	13	16.7
at Missouri	01/18/25	*	29	5	11	.455	0	1	.000	2	2	1.000	2	4	6	6.0	2	0	2	4	3	1	12	16.4
GEORGIA	01/22/25	*	34	5	8	.625	0	1	.000	7	9	.778	5	6	11	6.3	4	0	1	3	1	1	17	16.4
OKLAHOMA	01/25/25	*	30	2	4	.500	1	2	.500	5	6	.833	1	4	5	6.2	2	0	0	2	0	2	10	16.1
Totals		19	539	107	187	.572	7	31	.226	85	121	.702	37	81	118	6.2	48	1	36	35	18	35	306	16.1



DOUBLE-DOUBLES (4)

SOPHOMORE (at Kentucky)	- •	(1)
11/14/23 • vs Kansas	16 pts	13 rebs
JUNIOR (at Arkansas)		(3)
12/07/24 • vs UTSA	26 pts	10 rebs
01/14/25 • at LSU	13 pts	10 rebs
01/22/25 • GEORGIA	17 pts	11 rebs

THIERO'S PERSONAL BESTS

POINT	S	
Season:	26 (2x)	LAST vs UTSA (12/07/24)
Career:		LAST vs UTSA (12/07/24)
SEC:	17 (3x)	LAST vs Georgia (01/22/25)
FG MA		
Season:	10	vs Baylor (11/09/24)
Career:	10	vs Baylor (11/09/24)
SEC:	5 (2x)	LAST at Miss State (02/27/24)
Season:	15 (2x)	LAST vs Troy (11/13/24)
Career:	15 (2x)	LAST vs Troy (11/13/24)
SEC:	12	vs Ole Miss (01/08/25)
3-POI		MADE
	2	
Season:	2	vs Baylor (11/09/24) vs Baylor (11/09/24)
Career:	-	
SEC:	1 (7x)	LAST vs Oklahoma (01/25/25)
Season:	4 (2x)	LAST vs Troy (11/13/24)
Career:	4 (2x)	LAST at Troy (11/13/24)
SEC:	4	LAST at Miss State (02/27/24)
FT MA		
Season:	12	vs Illinois (11/28/24)
Career:	12	vs Illinois (11/28/24)
SEC:	9	vs Florida (01/11/25)
	FEMPT	
Season:	21	vs Illinois (11/28/24)
Career:	21	vs Illinois (11/28/24)
SEC:	12	vs Florida (01/11/25)
REBOL		
Season:	11	vs Georgia (01/22/25)
Career:	13	vs Kansas (11/14/23)
SEC:	11	vs Georgia (01/22/25)
ASSIS	TS	
Season:	6	vs Oakland (12/20/24)
Career:	6	vs Oakland (12/20/24)
SEC:	3 (4x)	LAST at Tennessee (01/04/25)
STEAL		
Season:	4	vs Pacific (11/18/24)
Career:	4	vs Pacific (11/18/24)
SEC:	2 (7x)	LAST vs Oklahoma (01/25/25)
	ED SH	
Season:	3	at Missouri (01/18/25)
Career:	4 (2x)	LAST at LSU (02/21/24)
SEC:	4 (2x)	at LSU (02/21/24)
MINUT		
Season:	37:41	at Miami (12/03/24)
Career:	37:41	at Miami (12/03/24)
SEC:	33:59	vs Georgia (01/22/25)
	55.57	vo ocorgiu (or/LL/LO/

ADOU THIERO CAREER STATISTICS

																									<i>.</i>
Year	GP	GS	Min	Avg	FG	FGA	Pct	3FG	3FGA	Pct	FT	FTA	Pct	Off	Def	Tot	Avg	PF	F0	Ast	T0	Blk	Stl	Pts	Avg
2022-23 (UK)	20	0	190	9.5	10	29	.345	3	9	.333	23	33	.697	16	21	37	1.9	26	0	8	13	6	9	46	2.3
2023-24 (UK)	25	19	536	21.4	65	132	.492	7	22	.318	44	55	.800	38	86	124	5.0	52	0	28	17	27	17	181	7.2
2024-25 (ARK)	19	19	539	28.4	107	187	.572	7	31	.226	85	121	.702	37	81	118	6.2	48	1	36	35	18	35	306	16.1
TOTAL	64	38	1265	19.8	182	348	.523	17	62	.274	152	209	.727	91	188	279	4.4	126	1	72	65	51	61	533	8.3

TREVON BRAZILE

6-10, 230, F, Jr. || Springfield, Mo. || Kickapoo HS || Missouri

Name is Pronounced: Trev-In "Brazil" ... Major: Communications

- The son of Phillip Brazile and Melissa Baldwin
- Siblings: Phillip Brazile II, Brittany Brazile, Reece Winn, Tamia Brazile, Mariah Fuller, Prince Fuller.
- Only played nine games in 2022-23 before suffering a season-ending knee injury to redshirt PARTICIPATED IN THE 2024 NBA DRAFT COMBINE

 Missed two-plus games after rolling his ankle early in the Troy win ... Returned vs UMES. • Ranks 10th (SEC) in blocked shots at 1.39

2024-25 HIGHLIGHTS

- LIPSCOMB: Led the team with eight rebounds ... Added two steals
- vs BAYLOR: Only Razorback with a positive plus/minus at 1 in 21:46 played.
- TROY: Got his first start of the season but only played 9:25 before exiting with an ankle injury in the first half .. Still managed to grab five rebounds, get two steals and block two shots
- at MIAMI: In his second start of the season, tied for the team with five rebounds, adding six points (3-of-4 shooting) and a steal.
- vs MICHIGAN: Had his best overall game of the season ... Had a career-high three steals with a season-high 13 points (6-of-8 FG; 1-3 3PT) ... His highlight-reel dunk was #4 Play of the Day on ESPN ... Came up with a huge blocked shot with 15 seconds left and hit a free throw with 14 ticks left to provide the eventual 89-87 final score.
- vs UCA: Continued his strong play with 11 points, team-best seven rebound and a season-best five blocked shots.
- NC A&T: Just missed a double-double with 11 points (5-of-6 FG) and a season-high nine rebounds ... Tied a career-high with three assists and added three blocked shots.
- OAKLAND: Continued his strong play with a career-high six blocked shots and leading the team with eight rebounds ... Added nine points.
- FLORIDA: Had a solid stat line with seven points, six rebounds and two blocked shots ... Tied his career high with three steals.
- at LSU: Was 2-of-3 from 3-point range, a season-high and marking the first time in his career he made more than one triple in an SEC game. • GEORGIA: Facing the team's largest deficit (15 points with 15:24 left), Brazile sank a 3-poiner and made two free throws to start the second-half comeback.

				_	EVO	ΝB	KAZ		2024	174	6	AME	SI A	15										
Opponent	Date	GS	Min	FG	FGA	Pct	3FG	3A	Pct	FT	FTA	Pct	0	D	Tot	Avg	PF	FO	A	TO	Blk	Stl	Pts	Avg
LIPSCOMB	11/06/24		23	3	5	.600	0	0	.000	0	0	.000	1	7	8	8.0	2	0	1	1	0	2	6	6.0
vs Baylor	11/09/24		22	2	3	.667	0	1	.000	0	1	.000	1	2	3	5.5	3	0	1	1	1	1	4	5.0
TROY	11/13/24	*	9	2	4	.500	0	1	.000	0	0	.000	2	3	5	5.3	0	0	0	0	2	2	4	4.7
PACIFIC	11/18/24	DN	(P-Inj																					
LITTLE ROCK	11/22/24	DN	(P-Inj																					
UMES	11/25/24		12	1	2	.500	0	0	.000	0	0	.000	0	1	1	4.3	2	0	1	0	1	0	2	4.0
vs Illinois	11/28/24		6	2	2 1	.000	1	1	1.000	0	0	.000	1	1	2	3.8	2	0	1	0	0	0	5	4.2
at Miami (FL)	12/03/24	*	19	3	4	.750	0	0	.000	0	0	.000	1	4	5	4.0	2	0	0	1	0	1	6	4.5
UTSA	12/07/24		15	3	4	.750	0	0	.000	0	0	.000	0	4	4	4.0	1	0	0	0	1	1	6	4.7
vs Michigan	12/10/24		26	6	8	.750	1	3	.333	2	6	.333	1	5	6	4.3	4	0	1	1	1	3	15	6.0
vs Central Arkansas	12/14/24	*	21	4	6	.667	0	1	.000	3	4	.750	3	4	7	4.6	3	0	1	3	5	0	11	6.6
N.C. A&T	12/21/24		27	5	6	.833	1	2	.500	0	0	.000	3	6	9	5.0	2	0	3	1	3	0	11	7.0
OAKLAND	12/30/24		25	4	7	.571	0	2	.000	1	2	.500	2	6	8	5.3	3	0	1	3	6	0	9	7.2
at Tennessee	01/04/25		13	0	2	.000	0	2	.000	2	2	1.000	0	2	2	5.0	4	0	0	1	1	0	2	6.8
OLE MISS	01/08/25		21	1	11	.000	0	0	.000	1	2	.500	2	5	7	5.2	1	0	2	0	1	0	3	6.5
FLORIDA	01/11/25		27	2	3	.667	0	0	.000	3	6	.500	3	3	6	5.2	3	0	0	1	2	3	7	6.5
at LSU	01/14/25		10	2	3	.667	2	2	1.000	0	0	.000	1	1	2	5.0	2	0	2	1	1	0	6	6.5
at Missouri	01/18/25	*	19	3	4	.750	1	1	1.000	0	2	.000	1	3	4	4.9	1	0	1	3	0	1	7	6.5
GEORGIA	01/22/25		11	2	3	.667	1	2	.500	2	2	1.000	3	0	3	4.8	4	0	0	0	0	0	7	6.5
OKLAHOMA	01/25/25		17	1	2	.500	0	1	.000	1	1	1.000	1	1	2	4.7	2	0	0	1	0	0	3	6.3
Totals		4	323	46	69	.667	7	19	.368	15	28	.536	26	58	84	4.7	41	0	15	18	25	14	114	6.3



CAREER DOUBLE-DOUBLES (6)

SOPHOMORE (at ARK)		(2)
11/07/22 • NORTH DAKOTA STATE	21 pts	12 reb
11/16/22 • SOUTH DAKOTA STATE	13 pts	10 reb
		14

K-SUPHUMUKE (at AKK)		(4)
11/22/23 • vs Stanford	# 14 pts	17 reb
11/23/23 • vs Memphis	# 13 pts	10 reb
11/29/23 • DUKE	19 pts	11 reb
03/13/24 • vs Vanderbilt (SEC)	13 pts	12 reb
# - back-to-back games		



RAZORBACKS

								TRE	VON	BRAZ	ILE CA	1144	STAT	ISTIC	S										
Year	GP	GS	Min	Avg	FG	FGA	Pct	3FG	3FGA	Pct	FT	FTA	Pct	Off	Def	Tot	Avg	PF	F0	Ast	T0	Blk	Stl	Pts	Avg
2021-22 (MIZZOL) 24	22	507	21.1	57	105	.543	10	31	.323	27	46	.587	28	92	120	5.0	30	0	18	27	46	10	151	6.3
2022-23 (ARK)	* 9	0	243	27.0	37	77	.481	11	29	.379	21	31	.677	9	45	54	6.0	23	1	9	20	11	9	106	11.8
2023-24 (ARK)	26	23	665	25.6	79	162	.488	24	68	.353	41	59	.695	44	109	153	5.9	61	3	12	39	32	17	223	8.6
2024-25 (ARK)	18	4	323	17.9	46	69	.667	7	19	.368	15	28	.536	26	58	84	4.7	41	0	15	18	25	14	114	6.3
TOTAL	77	49	1738	22.6	219	413	.530	52	147	.354	104	164	.634	107	304	411	5.3	155	4	54	104	114	41	594	7.7

* - Received a medical redshirt

JONAS AIDOO

6-11, 240, F, Grad Sr. || Durham, N.C. || Liberty Heights Athletic Institute || Tennessee

• Last is pronounced AY-doo

- Graduated from Tennessee in August 2024 (B.S. in Journalism & Electronic Media) ... Is pursuing a second undergraduate degree in Arts & Sciences from Arkansas.
 The son of Regina Parker-Aidoo and Tony Aidoo ... Brother: Billy
- 2024 NABC 2nd Team All-District || 2024 1st Team All-SEC (AP) || 2024 2nd Team All-SEC (Coaches) || 2024 SEC All-Defensive Team
- 2022-23 Winter SEC Academic Honor Roll || 2021-22 First-Year SEC Academic Honor Roll
- Since entering the starting lineup (12 games); has 21 blocked shots and has at least 2 in 7 of the 12 ... In his 12 starts, he has led the team in blocked shots 7 times
 <u>Anks 15th in the SEC in blocked shots (1.24)</u>

^ Has recorded all 21 of his blocked shots over the last 12 games so his season aver-

age is more like 1.75 blocks per game instead of his "actual" season average of 1.24.

2024-25 HIGHLIGHTS

- vs ILLINOIS: Played his first extended minutes of the season, playing 10:54 ... Scored two points off an offensive rebound ... Finished with three rebounds.
- at MIAMI: Extended those minutes to 12:19 and was the first sub off the bench ... Scored four points, both dunks.
- UTSA: Got his first start of the year ... Just missed a double-double with seven points and eight rebounds .. Had two blocked shots, two assists and a steal in 26:34
- vs MICHIGAN: Got his second start and once again just missed a double-double with 11 points and seven rebounds ... Added two steals and two blocked shots.
- vs UCA: Was 6-of-6 from the field and blocked two shots and his +24 was second-best on the team.
- NC A&T: Lead the team in scoring and rebounds while recording his first double-double as a Razorback ... Scored a season-high 17 points and grabbed a season-high 11 rebounds ... Also tied for the team lead with a season-high three blocked shots.
- at TENNESSEE: Tied for the team lead with five rebounds and three blocked shots ... Added two steals.
- FLORIDA: Just missed a double-double with 11 points and nine rebounds while playing a season-high 32:08 ... Added two assists and two blocked shots.
- at LSU: Posted his second double-double of the year (11th career) with 12 points and 10 rebounds ... Had five offensive boards, his 11th career time to get at least five offensive rebounds in a game ... Added a season-high four blocked shots.

					JON	AS I	IDO	02	024-	25	GAN	E S	A	S										
Opponent	Date	GS	Min	FG	FGA	Pct	3FG	3A	Pct	FT	FTA	Pct	0	D	Tot	Avg	PF	FO	A	TO	Blk	Stl	Pts	Avg
LIPSCOMB	11/06/24		7	1	2	.500	0	0	.000	0	0	.000	1	2	3	3.0	0	0	0	2	0	0	2	2.0
vs Baylor	11/09/24		9	0	1	.000	0	0	.000	0	0	.000	0	1	1	2.0	0	0	0	1	0	0	0	1.0
TROY	11/13/24		4	0	0	.000	0	0	.000	0	0	.000	0	0	0	1.3	0	0	0	0	0	0	0	0.7
PACIFIC	11/18/24		NP-Inj																					
LITTLE ROCK	11/22/24		NP-Inj																					
UMES	11/25/24	DI	NP-Inj																					
vs Illinois	11/28/24		11	1	1`	1.000	0	0	.000	0	0	.000	1	2	3	1.8	0	0	0	0	0	0	2	1.0
at Miami (FL)	12/03/24		12	2	5	.400	0	0	.000	0	0	.000	0	2	2	1.8	0	0	0	0	0	1	4	1.6
UTSA	12/07/24	*	27	3	9	.333	0	0	.000	2	2	1.000	2	5	7	2.7	0	0	2	0	2	1	8	2.7
vs Michigan	12/10/24	*	26	3	6	.500	0	0	.000	5	8	.625	3	4	7	3.3	3	0	0	2	2	2	11	3.9
vs Central Arkansas	12/14/24	*	25	6		1.000	0	0	.000	1	2	.500	0	4	4	3.4	1	0	0	0	2	0	13	5.0
N.C. A&T	12/21/24	*	22	7	13	.538	0	1	.000	3	3	1.000	5	6	11	4.2	0	0	2	1	3	1	17	6.3
OAKLAND	12/30/24	*	16	3	4	.750	0	0	.000	0	0	.000	0	2	2	4.0	1	0	0	1	1	1	6	6.3
at Tennessee	01/04/25	*	29	2	3	.667	0	1	.000	0	2	.000	0	5	5	4.1	2	0	0	1	3	2	4	6.1
OLE MISS	01/08/25	*	17	0	0	.000	0	0	.000	2	3	.667	1	4	5	4.2	2	0	0	2	1	0	2	5.8
FLORIDA	01/11/25	*	32	4	5	.800	0	0	.000	3	6	.500	2	7	9	4.5	2	0	2	2	3	0	11	6.2
at LSU	01/14/25	*	30	6	13	.462	0	3	.000	0	1	.000	5	5	10	4.9	2	-	1	3	4	0	12	6.6
at Missouri	01/18/25	*	10	2	2	1.000	0	0	.000	0	0	.000	2	1	3	4.8	2	0	0	1	0	0	4	6.4
GEORGIA	01/22/25	*	17	2	6	.333	0	0	.000	1	2	.500	2	2	4	4.8	2	0	0	0	0	1	5	6.3
OKLAHOMA	01/25/25	*	9	0	0	.000	0	0	.000	0	0	.000	0	1	1	4.5	1	0	0	1	0	0	0	5.9
Totals		12	303	42	76	.553	0	5	.000	17	29	.586	24	53	77	4.5	18	0	7	17	21	9	101	5.9

PRESEASON HONORS

<u>@Jonasaidooo</u> @@ionasaidooo

1 of 20 on Kareem Abdul-Jabbar Center of the Year List
All-SEC (2nd Team) - SEC Media
All-SEC (2nd Team) - SEC Coaches
All-SEC (2nd Team) - USATODAY Sports Net
#10 overall transfer - On3
#11 player - CBS Sports transfer rankings
#23 "Impact Transfer" - Field of 68
1 of 30 "Impact Transfers" - College Hoops Today
#59 - CBS Sports Top 100 Players for '24-25
#64 - ESPN Top 100 Players for '24-25



DOUBLE-DOUBLES (11)

SOPHOMORE (at Tennessee)			(1)
02/15/23 • at Alabama		12 pts	11 reb
JUNIOR (at Tennessee)			(8)
11/20/23 • vs Syracuse		14 pts	11 reb
12/12/23 • GA SOUTHERN		29 pts	11 reb
01/06/24 • OLE MISS		24 pts	10 reb
01/13/24 • at Georgia	#	10 pts	15 reb
01/16/24 • FLORIDA	#	19 pts	10 reb
02/03/24 • at Kentucky		11 pts	11 reb
02/114/24 • at Arkansas		23 pts	12 reb
02/24/24 • TEXAS A&M		18 pts	14 reb
SENIOR (at Arkansas)			(2)
12/21/24 • vs NC A&T		17 pts	11 rebs
01/14/25 • at LSU		12 pts	10 rebs
# - back-to-back games			

AIDOO'S PERSONAL BESTS

Career: 29 vs Georgia Southern (12/12/23) SEC: 24 vs 01e Miss (01/06/24) F6 MADE Season: 7 vs NC A&T (12/21/24) Career: 11 at Arkansas (02/15/24) SEC: 19 vs 01e Miss (01/06/24) SEC: 19 vs 01e Miss (01/06/24) SEC: 2 at South Carolina (01/07/23) 3-PDINT FG MADE Season: 3 Career: 3 at LSU (01/14/25) Career: 3 at LSU (01/14/25) SEC: 6 at Alabara (03/02/24) FT ATTEMPTED Season: 8 Season: 8 vs Michigan (12/10/	POIN	rs	
Career: 29 vs Georgia Southern (12/12/23) SEC: 24 vs Ole Miss (01/06/24) FG MADE Season: 7 vs NC A&T (12/21/24) Career: 11 at Arkansas (02/15/24) SEC: 19 vs Ole Miss (01/06/24) SEC: 19 vs Ole Miss (01/06/24) SEC: 2 at South Carolina (01/07/23) SPDINT FG MADE Season: 3 Season: 3 at LSU (01/14/25) SEC: 3 at LSU (01/14/25) SEC: 6 at Alabama (03/02/24) FT ATTEMPTED Season: 5 Season: 8 vs Michigan (12/10/24) Career: 11 vs Georgia Couthern (12/12/23) SEC: 6 at Alabama (03/02/24) FT ATTEMPTED Season:<			vs NC A&T (12/21/24)
FG MADE Section (12/10/40) Season: 7 vs NC A&T (12/21/24) Career: 11 at Arkansas (02/15/24) FG ATTEMPTED Season: 13 vs NC A&T (12/21/24) FG ATTEMPTED Season: 13 vs NC A&T (12/21/24) Career: 19 vs Ole Miss (01/06/24) SEC: 19 vs Ole Miss (01/06/24) S-POINT FG MADE Season: Career: 2 (2x) Career: 2 (2x) LAST vs George Mason (12/05/23) SC: 2 at LSU (01/14/25) Season: 3 at LSU (01/14/25) Season: 3 at LSU (01/14/25) SEC: 3 at LSU (01/14/25) SEC: 3 at LSU (01/14/25) SEC: 6 at Alabama (03/02/24) FT ATTEMPTED Season: 8 vs Michigan (12/10/24) Career: 11 vs Georgia Southern (12/12/23) SEC: 15 at Georgia (01/13/24) SEC: 15 at Georgia (01/13/24) SEC: 15 at Georgia (01/13/24) SEC: 15 at Georgia (01/13/24) <td></td> <td></td> <td>vs Georgia Southern (12/12/23)</td>			vs Georgia Southern (12/12/23)
Season: 7 vs NC A&T (12/21/24) Career: 11 at Arkansas (02/15/24) SEC: 11 at Arkansas (02/15/24) FG ATTEMPTED vs NC A&T (12/21/24) Career: 19 vs Ole Miss (01/06/24) SEC: 19 vs Ole Miss (01/06/24) SEC: 19 vs Ole Miss (01/06/24) S-POINT FG MADE Season:	SEC:	24	vs Ole Miss (01/06/24)
Career: 11 at Arkansas (02/15/24) SEC: 11 at Arkansas (02/15/24) FG ATTEMPTED Season: 13 vs NC A&T (12/21/24) Career: 19 vs Ole Miss (01/06/24) SEC: 19 vs Ole Miss (01/06/24) Season: - Career: Season: - at South Carolina (01/07/23) SEC: 2 at South Carolina (01/07/23) S-PDI FG ATTEMPTS Season: 3 at LSU (01/14/25) Career: 3 (3x) LAST at LSU (01/14/25) SEC: 3 at LSU (01/14/25) SEC: 6 at Alabama (03/02/24) FT MADE vs Michigan (12/10/24) Career: 10 vs Nc A&T (12/21/24) Career: 11 vs Nc A&T (12/21/24) Career: 15 at Georgia (01/13/24)	FG M	ADE	
SEC: 11 at Arkansas (02/15/24) FG ATTEMPTED Season: 13 VS NC A&I (12/21/24) Career: 19 Career: 19 vs 0 le Miss (01/06/24) 3 Secason: - Career: 2 Career: 2 (2x) LAST vs George Mason (12/05/23) 3 Secason: - - Career: 3 (3x) LAST vs George Mason (12/05/23) SEC: 2 at LSU (01/14/25) Career: 3 (3x) LAST at LSU (01/14/25) SEC: 3 at LSU (01/14/25) Career: Season: 5 vs Michigan (12/10/24) Career: 3 (3x) LAST at LSU (01/14/25) SEC: 6 at Alabama (03/02/24) FT ATTEMPTED Season: 5 vs Georgia Southern (12/12/23) SEC: 9 at Alabama (03/02/24) FE ATTEMPTED Season: 1 vs Michigan (12/10/24) Career: 14 Alabama (03/02/24) FC: 9 at Alabama (03/02/24) EEC: 15 at Georgia (01/13/24) Season: 1 vs Michigan (12/10/24) Career: 14 (4x) LA	Season:	7	vs NC A&T (12/21/24)
FG ATTEMPTED Season: 13 vs NC A&T (12/21/24) Career: 19 vs Ole Miss (01/06/24) SEC: 19 vs Ole Miss (01/06/24) SEC: 19 vs Ole Miss (01/06/24) Season:	Career:	11	at Arkansas (02/15/24)
Season: 13 vs NC A&T (12/21/24) Career: 19 vs Ole Miss (01/06/24) SEC: 19 vs Ole Miss (01/06/24) Season:			
Career: 19 vs 0 le Miss (01/06/24) SEC: 19 vs 0 le Miss (01/06/24) 3-POINT FG MADE Season:			
SEC: 19 vs Ole Miss (0i/06/24) 3-POINT FG MADE Season:			
3-POINT FG MADE Season:			
Season:			
Career: 2 (2x) LAST vs George Mason (12/05/23) SEC: 2 at South Carolina (01/07/23) S-PT FG ATTEMPTS Season: 3 at LSU (01/14/25) Career: 3 (3x) LAST at LSU (01/14/25) SEC: 3 at LSU (01/14/25) Sec: 3 at LSU (01/14/25) SEC: 3 at LSU (01/14/25) SEC: 3 at LSU (01/14/25) SEC: Season: Sex Secorgia Southern (12/12/23) SEC: 6 at Alabama (03/02/24) FT ATTEMPTED Season: Secorgia Southern (12/12/23) SEC: 6 at Alabama (03/02/24) FEBOUNDS Season: Season: Season: 11 vs Reorgia Southern (12/12/24) Career: 4 (4x) LAST vs Korgia Mason (12/05/23) SEC: 15 at Georgia (01/13/24) Season: 2 (2x) LAST at Tennessee (01/04/25) Career: 3 (2x) LAST at Southa Carolina (03/06/24) SEC: 2 (2x) LAST vs Kentass (11/22/23) SEC: 2 (2x) LAST vs Kentucky (03/09/24) SEC: SEC:		NT FG	MADE
SEC: 2 at South Carolina (01/07/23) 3-PT FG ATTEMPTS season: 3 Season: 3 at LSU (01/14/25) SEC: 3 at LSU (01/14/25) SEC: 3 at LSU (01/14/25) FT MADE season: 5 Season: 5 vs Michigan (12/10/24) Career: 8 vs Georgia Southern (12/12/23) SEC: 6 at Alabama (03/02/24) FT ATTEMPTED season: 8 Season: 8 vs Michigan (12/10/24) Career: 1 vs Georgia Southern (12/12/23) SEC: 9 at Alabama (03/02/24) REBOUNDS vs N CAT (12/21/24) Career: 15 at Georgia (01/13/24) SEC: 15 at Georgia (01/13/24) SEC: 15 at Georgia Mason (12/05/23) SEC: 4 vs Mississippi State (01/02/23) SEC: 2 (2x) LAST vs Kenses (11/22/23) SEC: 2 (2x) LAST vs Kentucky (03/09/24) SELOCKED SHOTS season: 4 Season: 32:0			
S-PT FG ATTEMPTS Season: 3 at LSU (01/14/25) Career: 3 (3x) LAST at LSU (01/14/25) SEC: 3 at LSU (01/14/25) FT MADE season: 5 Season: 5 vs Michigan (12/10/24) Career: 8 vs Georgia Southern (12/12/23) SEC: 6 at Alabama (03/02/24) FT ATTEMPTED season: 8 Season: 8 vs Michigan (12/10/24) Career: 11 vs Georgia Southern (12/12/23) SEC: 9 at Alabama (03/02/24) REBOUNDS season: 1 Season: 1 vs N C A&T (12/21/24) Career: 15 at Georgia (01/13/24) SEC: 15 at Georgia Mason (12/05/23) SEC: 2 (2x) LAST vs NC A&T (12/21/24) Career: 3 (2x) LAST vs Kentucky (03/06/24) SEC: 4 vs Mississippi State (01/02/23) SEC: 2 (2x) LAST at Tennessee (01/04/25) Career: 3 (2x) LAST vs Kentucky (03/09/24) SEC: 2 (2x) LAST vs Kentucky (03/09/24) SEC: 3 (2x) LAST vs Kentucky (03/09/24) SEC: 5 (2x) LAST vs Kentucky (03/09/24)			
Season: 3 at LSU (01/14/25) Career: 3 (3x) LAST at LSU (01/14/25) FT MADE season: 5 vs Michigan (12/10/24) Career: 8 vs Georgia Southern (12/12/23) SEC: 3 at LSU (01/14/25) FT MADE vs Georgia Southern (12/12/23) SEC: 6 at Alabama (03/02/24) FT ATTEMPTED vs Georgia Southern (12/12/23) SEC: 9 at Alabama (03/02/24) FEBOUNDS Season: 1 vs NC A&I (12/21/24) Career: 15 at Georgia (01/13/24) Season: 1 vs NC A&I (12/21/24) Career: 15 at Georgia (01/13/24) Season: 1 vs Mississippi State (01/02/23) SETEALS Season: 2 (2x) LAST at South Carolina (03/06/24) Sec: 2 (2x) LAST at South Carolina (03/06/24) Sec: 2 (2x) LAST at South Carolina (03/06/24) SEC: 2 (2x) LAST at South Carolina (03/06/24) BLOCKED SHOTS Season: 2			
Career: 3 (3x) LAST at LSU (01/14/25) SEC: 3 at LSU (01/14/25) FT MADE Season: 5 vs Michigan (12/10/24) Career: 8 vs Georgia Southern (12/12/23) SEC: 6 at labama (03/02/24) FT ATTEMPTED Season: 8 vs Michigan (12/10/24) Career: 1 vs Georgia Southern (12/12/23) SEC: 9 at Alabama (03/02/24) REBOUNDS Season: 11 vs Georgia GU/13/24) Season: 15 at Georgia (01/13/24) SEC: 15 at Georgia (01/13/24) Season: 2 (2x) LAST vs NC A&T (12/21/24) Carreer: 3 (2x) LAST vs Georgia Mason (12/05/23) SEC: 4 vs Mississippi State (01/02/23) SETEALS Season: 2 (2x) LAST vs Kenses (11/22/23) Sec: 2 (2x) LAST vs Kenses (01/04/25) Carreer: Gareer: 3 (3x) LAST vs Kentucky (03/09/24) Season: Secason: 2 (2x) LAST vs Kent			
SEC: 3 at LSU (01/14/25) FT MADE vs Michigan (12/10/24) Carreer: 8 vs Georgia Southern (12/12/23) SEC: 6 at Alabama (03/02/24) FT ATTEMPTED season: s Season: 8 vs Michigan (12/10/24) Career: 11 vs Georgia Southern (12/12/23) SEC: 9 at Alabama (03/02/24) REBOUNDS season: 1 Season: 1 vs NC A&T (12/21/24) Career: 15 at Georgia (01/13/24) SEC: 15 at Georgia Mason (12/05/23) SEC: 15 at Georgia Mason (12/05/23) SEC: 4 vs Mississippi State (01/02/23) SEC: 2 (2x) LAST vs Kentucky (03/06/24) SEC: 3 LAST vs Kentucky (03/09/24) SEC: 5 (2x) LAST vs Kentucky (03/09/24) SEC: 34:04 at Georgia (01/13/24) SEC: 5 (2x) LAST vs Kentucky (03/09/24) SEC: 5 (2x) LAST vs Kentucky (03/09/24)			
FT MADE vs Michigan (12/10/24) Season: 5 vs Michigan (12/10/24) Career: 8 vs Georgia Southern (12/12/23) SEC: 6 at Alabama (03/02/24) FT ATTEMPTED season: 8 Season: 1 vs Georgia Southern (12/12/23) SEC: 9 at Alabama (03/02/24) REBOUNDS season: 1 Season: 1 vs CAET (12/21/24) Career: 15 at Georgia (01/13/24) SEC: 15 at Georgia (01/13/24) Season: 1 vs Mississippi State (01/02/23) SETE Season: 2 (2x) ASSISTS Season: 2 (2x) Season: 2 (2x) LAST vs CAET (12/21/24) Career: 4 (4x) LAST vs Georgia Mason (12/05/23) SEC: 4 vs Mississippi State (01/02/23) SEC: 2 (2x) LAST vs Kanasa (11/22/23) SEC: 2 (2x) LAST vs Kentucky (03/09/24) SEC: 2 (2x) LAST vs Kentucky (03/09/24)			
Season: 5 vs Michigan (12/10/24) Career: 8 vs Georgia Southern (12/12/23) SEC: 6 at Alabama (03/02/24) FT ATTEMPTED vs Michigan (12/10/24) Career: 1 vs Georgia Southern (12/12/23) SEC: 9 at Alabama (03/02/24) REBOUNDS season: 11 vs Nc A&T (12/21/24) Career: 15 at Georgia (01/13/24) Season: Secson: 2 (2x) LAST vs Nc A&T (12/21/24) Career: 4 (4x) LAST vs Georgia Mason (12/05/23) SEC: 4 vs Mississippi State (01/02/23) STEALS Season: 2 (2x) LAST at Tennessee (01/04/25) Career: 3 (2x) LAST at South Carolina (03/06/24) BLOCKED SHOTS Season: 2 (2x) LAST vs Kentucky (03/09/24) SEC: 2 (2x) LAST vs Kentucky (03/09/24) SEC: SEC: 34:04 at Georgia (01/13/24) SEC: Season: 32:08 vs Florida (01/11/25) Career: Gareer: 34:			dt LSU (UI/14/25)
Career: 8 vs Georgia Southern (12/12/23) SEC: 6 at Alabama (03/02/24) FT ATTEMPTED Season: 8 vs Michigan (12/10/24) Season: SEC: 9 at Alabama (03/02/24) Season: 8 SEC: 9 at Alabama (03/02/24) Season: 8 REBOUNDS Season: 11 vs Nc A&T (12/21/24) Season: 3 Season: 11 vs Nc A&T (12/21/24) Season: 2 Season: 10 vs Nc A&T (12/21/24) Season: 2 Season: 2 X LAST vs Ceorgia Mason (12/05/23) SEC: 4 vs Mississippi State (01/02/23) SEC: 2 Career: 3 SA LAST vs Kenses (11/22/23) SEC: 2 Career: 3 SA LAST vs Kansas (11/22/23) SEC: Season: 2 Cx) LAST vs Kansas (11/22/23) SEC: Season: 4 at LSU (01/14/25) Season: 4 At LSU (01/14/25) Season: 32:08 vs Florida (01/13/24) SEC: 5 SEC: 5 2x) <td< td=""><td></td><td></td><td>va Nichigan (12/10/24)</td></td<>			va Nichigan (12/10/24)
SEC: 6 at Alabama (03/02/24) FT ATTEMPTED Season: 8 vs Michigan (12/10/24) Career: 11 vs Georgia Southern (12/12/23) SEC: 9 at Alabama (03/02/24) REBOUNDS Season: 11 vs NC A&T (12/21/24) Career: 15 at Georgia (01/13/24) SEC: 9 at Alabama (03/02/24) REBOUNDS Season: 12 A Season: 11 vs NC A&T (12/21/24) Career: 3 at Georgia (01/13/24) SEC: 15 at Georgia (01/13/24) Season: 2 (2x) LAST vs NC A&T (12/21/24) Career: 4 ussissispip State (01/02/23) SETEALS Season: 2 (2x) LAST vs Kensas (11/205/23) SEC: 2 (2x) LAST vs Kanas (11/2/23) SEC: 2 (2x) LAST vs Kanas (11/2/23) SEC: Season: 4 at LSU (01/14/25) Career: 3 (2x) LAST vs Kentucky (03/09/24) SEC: 5 (2x) LAST vs Kentucky (03/09/24) SEC: Season: 3 (208 vs Florida (01/11/25) Career: 3 (204 at Georgia (01/13/24) SEC: SEC:			
FT ATTEMPTED Season: 8 vs Michigan (12/10/24) Career: 1 vs Georgia Southern (12/12/23) SEC: 9 at Alabama (03/02/24) PEBOUNDS season: 11 Season: 11 vs NC A&T (12/12/4) Career: 15 at Georgia (01/13/24) SEC: 15 at Georgia (01/13/24) SESISTS season: 2 (2x) Season: 2 (2x) LAST vs NC A&T (12/21/24) Career: 4 (4x) LAST vs Georgia Mason (12/05/23) SEC: 4 vs Mississippi State (01/02/23) STEALS season: 2 (2x) Season: 2 (2x) LAST at Tennessee (01/04/25) Career: 3 (2x) LAST vs Kensas (11/22/23) SEC: 2 (2x) LAST vs Kentucky (03/09/24) SEC: 2 (2x) LAST vs Kentucky (03/09/24) SEC: 32:08 vs Florida (01/11/25) Career: 34:04 at Georgia (01/13/24) SEC: 34:04 at Georgia (01/13/24) <t< td=""><td></td><td>-</td><td></td></t<>		-	
Season: 8 vs Michigan (12/10/24) Career: 11 vs Georgia Southern (12/12/23) SEC: 9 at Alabama (03/02/24) REBOUNDS vs NC A&T (12/21/24) vs NC A&T (12/21/24) Career: 15 at Georgia (01/13/24) SEC: 15 at Georgia (01/13/24) ASSISTS Season: 2 (2x) LAST vs NC A&T (12/21/24) Career: 3 (2x) LAST vs NC A&T (12/21/24) Career: Career: 4 (4x) LAST vs Georgia Mason (12/05/23) SEC: SEC: 2 (2x) LAST vs Georgia Mason (12/05/23) Season: 2 (2x) LAST vs Kentucky (03/06/24) Season: 2 (2x) LAST vs Kensas (11/22/23) SEC: 2 (2x) LAST vs Kentucky (03/09/24) Season: 3 (2x) LAST vs Kentucky (03/09/24) SEC: 5 (2x) LAST vs Kentucky (03/09/24) SEC: 5 (2x) LAST vs Kentucky (03/09/24) SEC: 3 (204) at Georgia (01/13/24) SEC: 3 (204) at Georgia (01/13/24) SEC: 3 (204) SEC:		-	
Career: 11 vs Georgia Southern (12/12/23) SEC: 9 at Alabama (03/02/24) REBOUNDS Season: 1 vs NC A&T (12/21/24) Career: Season: 11 vs NC A&T (12/21/24) Career: A Georgia (01/13/24) SEC: 15 at Georgia (01/13/24) Season: Career: Season: 2 (2x) LAST vs NC A&T (12/21/24) Career: Season: 2 (2x) LAST vs Georgia Mason (12/05/23) SEC: SEC: 4 vs Mississippi State (01/02/23) SEC: Season: 2 (2x) SEC: 2 (2x) LAST at Tennessee (01/04/25) Career: 3 (2x) LAST vs Kentucky (03/06/24) SEC: SEC: 2 (2x) LAST at South Carolina (03/06/24) SEC: Season: 4 at LSU (01/14/25) Career: 3 (2x) LAST vs Kentucky (03/09/24) SEC: SEC: 5 (2x) LAST at South Carolina (03/06/24) SEC: Season: 3 (20) At LSU (01/14/25) Career: 3 (20) At LSU (01/12/25) Career: 3 (20) At SE origia (01/13/24) SEC:			
SEC: 9 at Alabama (03/02/24) REBOUNDS S Career: 1 vs NC A&T (12/21/24) Career: 15 at Georgia (01/13/24) S S S S S S S S Career: S Career: S at Georgia (01/13/24) S S S S S S S S S S S S S S S S C C T S		-	
REBOUNDS vs NC A&T (12/21/24) Season: 11 vs NC A&T (12/21/24) Career: 15 at Georgia (01/13/24) SEC: 15 at Georgia (01/13/24) SESISTS Season: 2 (2x) LAST vs NC A&T (12/21/24) Career: 4 (4x) Career: 4 (4x) LAST vs NC A&T (12/21/24) Career: 4 (4x) LAST vs Georgia Mason (12/05/23) SEC: 4 vs Mississippi State (01/02/23) STEALS Season: 2 (2x) LAST vs Kensas (11/22/23) SC: 2 (2x) SEC: 2 (2x) LAST vs Kensas (11/22/23) SEC: 2 (2x) LAST vs Kensas (11/22/23) Season: 4 at LSU (01/14/25) Career: 5 (3x) LAST vs Kentucky (03/09/24) SEC: 5 (2x) LAST vs Kentucky (03/09/24) SEC: 5 (2x) LAST vs Kentucky (03/09/24) SEC: 34:04 at Georgia (01/13/24) SEC: 34:04 35 10			
Season: 11 vs NC A&T (12/21/24) Career: 15 at Georgia (01/13/24) SEC: 15 at Georgia (01/13/24) Season: 2 (2x) LAST vs NC A&T (12/21/24) Career: 4 (4x) LAST vs Georgia Mason (12/05/23) SEC: 4 vs Mississippi State (01/02/25) Career: 3 (2x) LAST vs Kanasa (11/22/23) SEC: 2 (2x) LAST at South Carolina (03/06/24) BLOCKED SHOTS 2 (2x) LAST vs Kentucky (03/09/24) SEC: 5 (2x) LAST vs Kentucky (03/09/24) SEC: 5 (2x) LAST vs Kentucky (03/09/24) SEC: 34:04 at Georgia (01/13/24) SEC: 34:04 at Georgia (01/13/24) SEC: 34:04 at Georgia (01/13/24) SEC: 35 10 4 40 2.1			
Career: 15 at Georgia (01/13/24) SEC: 15 at Georgia (01/13/24) ASSISTS Season: 2 (2x) Sesson: 2 (2x) LAST vs NC A&T (12/21/24) Career: 4 (4x) LAST vs Georgia Mason (12/05/23) SEC: 4 vs Mississippi State (01/02/23) STEALS Season: 2 (2x) SEC: 2 (2x) LAST vs Kanasa (11/22/23) SEC: 2 (2x) LAST vs Kanasa (11/22/3) SEC: 2 (2x) LAST vs Kanasa (11/22/3) SEC: 2 (2x) LAST vs Kentucky (03/09/24) SEC: 5 (2x) LAST vs Kentucky (03/09/24) SEC: 5 (2x) LAST vs Kentucky (03/09/24) SEC: 5 (2x) LAST vs Kentucky (03/09/24) SEC: 3 (208 vs Florida (01/11/25) Career: 3 (4:04) at Georgia (01/13/24) SEC: 3 (4:04) at Georgia (01/13/24) SEC: 5 (20) 3 (5 10) 4 Gareer: 3 (5) 10 4			VS NC AST (12/21/24)
SEC: 15 at Georgia (01/13/24) ASSISTS Season: 2 (2x) LAST vs NC A&T (12/21/24) Carreer: 4 (4x) LAST vs NC A&T (12/21/24) Carrer: SEC: 4 (4x) LAST vs NC A&T (12/21/24) Carrer: SEC: 4 (4x) LAST vs NC A&T (12/21/24) Carrer: SEC: 4 (4x) LAST vs Georgia Mason (12/05/23) STEALS Secason: 2 (2x) LAST at Tennessee (01/04/25) Career: 3 (2x) LAST vs Kansas (11/22/23) SEC: 2 (2x) LAST vs Kansas (11/22/23) SEC Season: 4 at LSU (01/14/25) Career: 5 (3x) LAST vs Kentucky (03/09/24) SEC: 5 (2x) LAST vs Kentucky (03/09/24) SEC: 5 (2x) LAST vs Kentucky (03/09/24) SEC: 3 (204) at Georgia (01/13/24) SEC: 3 (204) at Georgia (01/13/24) SEC: 3 (204) at Georgia (01/13/24) SEC: 3 (204) 3 (5 10) 4 40 2.1			
ASSISTS Season: 2 (2x) LAST vs NC A&T (12/21/24) Career: 4 (4x) LAST vs Georgia Mason (12/05/23) SEC: 4 vs Mississippi State (01/02/23) STEALS season: 2 (2x) Career: 3 (2x) LAST vs Kanssa (11/22/23) SEC: 4 vs Mississippi State (01/04/25) Career: 3 (2x) LAST vs Kanssa (11/22/23) SEC: 2 (2x) LAST vs Kentucky (03/09/24) BLOCKED SHOTS at LSU (01/14/25) Career: 5 (3x) LAST vs Kentucky (03/09/24) SEC: 5 (2x) LAST vs Kentucky (03/09/24) SEC: 5 (2x) LAST vs Kentucky (03/09/24) SEC: 34:04 at Georgia (01/13/24) SEC: 34:04 at Georgia (01/13/24) SEC: 34:04 at Georgia (01/3/24) FFO Ast TO BIk St1 Pts Avg 9 0 3 5 10 4 40 2.1			
Season: 2 (2x) LAST vs NC A&T (12/21/24) Career: 4 (4x) LAST vs Georgia Mason (12/05/23) SEC: 4 vs Mississippi State (01/02/23) SEC: 4 vs Mississippi State (01/02/23) STEALS Season: 2 (2x) LAST at Tennessee (01/04/25) Career: 3 (2x) LAST vs Kanasa (11/22/23) StEC: 2 (2x) LAST vs Kanasa (11/22/23) SEC: 2 (2x) LAST vs Kentucky (03/09/24) SteC: 2 (2x) LAST vs Kentucky (03/09/24) SEC: 5 (2x) LAST vs Kentucky (03/09/24) SteC: Career: 34:04 at Georgia (01/13/24) SEC: 34:04 at Georgia (01/13/24) SteC: FO Ast TO Blk Stl Pts Avg 9 0 3 5 10 4 40 21			
Career: 4 (4x) LAST vs Georgia Mason (12/05/23) SEC: 4 vs Mississippi State (01/02/23) STEALS Season: 2 (2x) Season: 2 (2x) LAST at Tennessee (01/04/25) Career: 3 (2x) LAST vs Kansas (11/22/23) SEC: 2 (2x) LAST vs Kansas (11/22/23) SEC: 2 (2x) LAST vs Kansas (11/22/23) SEC: 2 (2x) LAST vs Kantucky (03/06/24) BLOCKED SHOTS Season: 4 Season: 4 at LSU (01/14/25) Career: 3 (2x) LAST vs Kentucky (03/09/24) SEC: 5 (2x) LAST vs Kentucky (03/09/24) SEC: 3 (20) as Florida (01/11/25) Career: 3 (20) 4 deorgia (01/13/24) SEC: 3 (20) at Georgia (01/13/24) SEC: 5 (10) 4 40 P 0 3 5 10 4 40 2.1			1 AST vs NC AST (12/21/24)
SEC: 4 vs Mississippi Štate (01/02/23) STEALS State (01/02/23) Season: 2 (2x) LAST at Tennessee (01/04/25) Career: 3 (2x) LAST at South Carolina (03/06/24) BLOCKED SHOTS Season: 4 Season: 4 at LSU (01/14/25) Career: 5 (3x) LAST vs Kentucky (03/09/24) SEC: 5 (2x) LAST vs Kentucky (03/09/24) SEC: 5 (2x) LAST vs Kentucky (03/09/24) SEC: 5 (2x) LAST vs Kentucky (03/09/24) SEC: 34:04 at Georgia (01/13/24) SEC: 34:04 40 2.1			
STEALS Season: 2 (2x) LAST at Tennessee (01/04/25) Career: 3 (2x) LAST vs Kansas (11/22/23) SEC: 2 (2x) LAST at South Carolina (03/06/24) BLOCKED SHOTS at LSU (01/14/25) Career: 5 (3x) LAST vs Kentucky (03/09/24) SEC: 5 (2x) LAST vs Kentucky (03/09/24) MINUTES Season: 32:08 vs Florida (01/11/25) Career: 3:4:04 at Georgia (01/13/24) SEC: 34:04 at Georgia (01/13/24) FFO Ast TO BIK Stl Pts Avg 9:0 3 5 10 4 40 2.1			
Season: 2 (2x) LAST at Tennessee (01/04/25) Career: 3 (2x) LAST vs Kansas (11/22/23) SEC: 2 (2x) LAST vs Kansas (11/22/23) SEC: 2 (2x) LAST vs Kansas (11/22/23) BLOCKED SHOTS at LSU (01/14/25) Career: 5 (3x) LAST vs Kentucky (03/09/24) SEC: 5 (2x) LAST vs Kentucky (03/09/24) MINUTES season: 32:08 Secori: 34:04 at Georgia (01/13/24) SEC: 34:04 at Georgia (01/13/24) SEC: 34:04 at Georgia (01/13/24) SEC: 54:04 at Georgia (01/13/24) SEC: 51:04 40			
Career: 3 (2x) LAST vs Kansas (11/22/23) SEC: 2 (2x) LAST at South Carolina (03/06/24) BLOCKED SHOTS at LSU (01/14/25) Career: 5 (3x) LAST vs Kentucky (03/09/24) SEC: 5 (2x) LAST vs Kentucky (03/09/24) SEC: 5 (2x) LAST vs Kentucky (03/09/24) MINUTES Season: 32:08 Season: 32:04 at Georgia (01/13/24) SEC: 34:04 at Georgia (01/13/24) SEC: 34:04 st Georgia (01/13/24) SEC: 34:04 at Georgia (01/13/24) SEC: 34:04 at Georgia (01/13/24) SEC: 34:04 at Georgia (01/13/24)			LAST at Tennessee (01/04/25)
SEC: 2 (2x) LAST at South Carolina (03/06/24) BLOCKED SHOTS Season: 4 at LSU (01/14/25) Career: 5 (3x) LAST vs Kentucky (03/09/24) Season: 32:08 vs Kentucky (03/09/24) MINUTES Season: 32:08 vs Florida (01/11/25) Career: 34:04 at Georgia (01/13/24) SEC: 34:04 at Georgia (01/13/24) Season: Season: Season: 50:08 vs Florida (01/13/24) SEC: 34:04 at Georgia (01/13/24) Season: Season: Season: Season: 32:08 vs Florida (01/13/24) SEC: 34:04 at Georgia (01/13/24) Season: Sea			
BLOCKED SHOTS Season: 4 at LSU (01/14/25) Career: 5 (3x) LAST vs Kentucky (03/09/24) SEC: 5 (2x) LAST vs Kentucky (03/09/24) MINUTES Season: 32:08 vs Florida (01/11/25) Career: 34:04 at Georgia (01/13/24) SEC: 34:04 at Georgia (01/13/24) F F0 Ast T0 BIK St1 Pt Avg P 0			
Season: 4 at LSU (01/14/25) Career: 5 (3x) LAST vs Kentucky (03/09/24) SEC: 5 (2x) LAST vs Kentucky (03/09/24) MINUTES season: 32:08 vs Florida (01/11/25) Career: 34:04 at Georgia (01/13/24) season: SEC: 34:04 at Georgia (01/13/24) season: FFO Ast TO Blk Stl Pts Avg 9 0 3 5 10 4 40 2.1	-		
Career: 5 (3x) LAST vs Kentucky (03/09/24) SEC: 5 (2x) LAST vs Kentucky (03/09/24) MINUTES Season: 32:08 vs Florida (01/11/25) Career: 34:04 at Georgia (01/13/24) SEC: 34:04 at Georgia (01/13/24) F FO Ast TO Blk Stl Pts Avg 9 0 3 5 10 4 40 2.1			
SEC: 5 (2x) LAST vs Kentucky (03/09/24) MINUTES season: 32:08 vs Florida (01/11/25) Career: 34:04 at Georgia (01/13/24) SEC: 34:04 at Georgia (01/13/24) F FO Ast TO Blk Stl Pts Avg 9 0 3 5 10 4 40 2.1			
MINUTES Season: 32:08 vs Florida (01/11/25) Career: 34:04 at Georgia (01/13/24) SEC: 34:04 at Georgia (01/13/24) F FO Ast TO Blk Stl Pts Avg 9 0 3 5 10 4 40 2.1			
Season: 32:08 vs Florida (01/11/25) Career: 34:04 at Georgia (01/13/24) SEC: 34:04 at Georgia (01/13/24) FFO Ast TO Blk Stl Pts Avg 9 0 3 5 10 4 40 2.1			
Career: 34:04 at Georgia (01/13/24) SEC: 34:04 at Georgia (01/13/24) F F Ast TO Blk Stl Pts Avg 9 0 3 5 10 4 40 2.1			vs Florida (01/11/25)
SEC: 34:04 at Georgia (01/13/24) F F Ast TO Blk Stl Pts Avg 9 0 3 5 10 4 40 2.1			
F FO Ast TO Blk Stl Pts Avg 9 0 3 5 10 4 40 2.1			
9 0 3 5 10 4 40 2.1			
9 0 3 5 10 4 40 2.1			
9 0 3 5 10 4 40 2.1	F FO	Ast	TO Blk Stl Pts <u>Avg</u>
	9 0		
		-	

								J	DNAS	AIDO	O CAR	EER S	STATE	TICS											
Year	GP	GS	Min	Avg	FG	FGA	Pct	3FG	3FGA	Pct	FT	FTA	Pct	Off	Def	Tot	Avg	PF	F0	Ast	T0	Blk	Stl	Pts	Avg
2021-22 (TENN)	19	0	148	7.8	13	40	.325	0	0	.000	14	17	.824	19	23	42	2.2	19	0	3	5	10	4	40	2.1
2022-23 (TENN)	25	9	637	18.2	76	150	.507	5	18	.278	21	28	.750	63	108	171	4.9	69	1	33	28	44	17	178	5.1
2023-24 (TENN)	36	36	895	24.9	173	336	.515	3	15	.20	62	99	.626	100	163	263	7.3	78	4	35	36	66	26	411	11.4
2024-25 (ARK)	17	12	303	17.8	42	76	.553	0	5	.000	17	29	.586	24	53	77	4.5	18	0	7	17	21	9	101	5.9
TOTAL	97	57	1983	20.4	304	602	.505	8	38	.211	114	173	.659	206	347	553	5.7	184	5	78	86	141	56	730	7.5

KARTER KNOX

<u> @thekarterknkox</u> 🜀 @karterknox

PRESEASON HONORS

• #9 "Impact Freshman" by Field of 68

6-6, 220, F, Fr. || Tampa, Fla. || Overtime Elite - RWE

 Major: Communications ... Son of Kevin and Michell Knox ... Siblings are Kevin and Kobe ... His father, Kevin Sr., played wide receiver at Florid State and later with the Arizona
Cardinals ... His older brother, Kevin II, was the ninth pick of the 2018 draft and played for Calipari at Kentucky where he was the 2018 SEC Freshman of the Year ... His older brother, Kobe, plays basketball at South Florida.

• HIGH SCHOOL: 2024 McDonald's All-American

- ^ 5 Star by 247 Composite (#22 national)
- ^ Consensus top 30 player in the 2024 recruiting class.
- TEAM USA: Played for 2022 USA Basketball U17 National Team and helped team to a gold medal at the 2022 FIBA U17 World Cup.

• Entered the Georgia game 20-of-25 from the free throw line in the first 18 games of the season In the Georgia game (GM19), was 11-of-13 at the free throw line

Played a then season-high 33:L56 vs Georgia only to better it the next time out with 35:21 minutes played vs Oklahoma.

2024-25 HIGHLIGHTS

- LIPSCOMB: Only scored five points, but it came in the final 1:08 of the first half with a 3-pointer and a dunk to turn a six-point lead into an 11-point lead at the break.
- vs BAYLOR: Grabbed four boards.
- LITTLE ROCK: Tied a season-high four rebounds.
- UMES: Had a breakout game, leading the team in scoring with a career-best 21 points ... Was 8-of014 from the field including 3-of-8 from 3-point ... Added a career-best six rebounds ... Also got his first career blocked shot ... Was +44 in 24:10 played.
- MICHIGAN: Scored six points including s 3-pointer in the first half and a key driving basket in the second ... Added three boards.
- UCA: Scored 14 points (second best on the team) with four rebounds and a career-high three assists.
- NC AST: Got his first career start and responded with 11 points.
- OAKLAND: Had his most efficient game shooting, going 6-of-8 from the field, 3-of-5 from 3PT and 2-of-2 at the line ... Finished with 17 points.
- at TENNESSEE: Was -4 (best among those that played over 10 minutes) in the 24 point loss, going 2-of-4 from 3-point with a blocked shot in 17:13 played
- GEORGIA: Had a breakout performance in the win, playing a career-high 33:56 ... Was a team-best +11, in fact, he was the only Hog better than +5 ... Was just 1-of-5 from the field, but the one basket was critical ... Was a career-best 11-of-13 from the line en route to 13 points .. Tied his career-high with six rebounds ... Scored 12 of the 13 points in the second half and 10 in the final 35-17 run ... Down four with 7:51 left. Knox grabbed an offensive rebound and converted an old-fashion, 3-point play to get the Hogs to within one ... With 6:36, left, he made two free throws to once again get the Hogs to withing one ... With 4:40 left, made two free throws, the first tying the game for the first time and the second giving Arkansas' its first lead ... With 2:51 left, he made two free throws to tie the game at 61.

				ĺ,	AR	I E R	KNO)X 2	024	25	GAI	ME S'	LA I	S										
Opponent	Date	GS	Min	FG	FGA	Pct	3FG	3A	Pct	FT	FTA	Pct	0	D	Tot	Avg	PF	FO	A	TO	Blk	Stl	Pts	Avg
LIPSCOMB	11/06/24		11	2	4	.500	1	3	.333	0	0	.000	1	1	2	2.0	1	0	0	0	0	1	5	5.0
vs Baylor	11/09/24		10	0	3	.000	0	2	.000	0	0	.000	1	3	4	3.0	2	0	1	1	0	0	0	2.5
TROY	11/13/24		15	0	5	.000	0	2	.000	0	0	.000	2	0	2	2.7	2	0	0	1	0	1	0	1.7
PACIFIC	11/18/24		22	0	2	.000	0	2	.000	2	2	1.000	0	3	3	2.8	3	0	2	0	0	0	2	1.8
LITTLE ROCK	11/22/24		18	2	11	.182	0	6	.000	2	4	.500	0	4	4	3.0	2	0	1	2	0	0	6	2.6
UMES	11/25/24		24	8	14	.571	3	8	.375	2	2	1.000	1	5	6	3.5	2	0	1	0	1	0	21	5.7
vs Illinois	11/28/24		7	0	0	.000	0	0	.000	0	0	.000	0	1	1	3.1	1	0	0	1	0	0	0	4.9
at Miami (FL)	12/03/24		8	1	3	.333	0	0	.000	0	0	.000	1	0	1	2.9	1	0	0	1	0	0	2	4.5
UTSA	12/07/24		19	2	4	.500	1	3	.333	2	3	.667	0	2	2	2.8	0	0	0	1	0	1	7	4.8
vs Michigan	12/10/24		13	2	2	1.000	1	1	1.000	0	1	.000	0	3	3	2.8	1	0	0	0	0	0	5	4.8
vs Central Arkansas	12/14/24		22	5	8	.625	1	2	.500	3	3	1.000	1	3	4	2.9	1	0	3	2	0	0	14	5.6
N.C. A&T	12/21/24	*	23	3	9	.333	1	5	.200	4	4	1.000	0	4	4	3.0	2	0	2	0	1	0	11	6.1
OAKLAND	12/30/24	*	28	6	8	.750	3	5	.600	2	2	1.000	0	3	3	3.0	1	0	2	1	0	1	17	6.9
at Tennessee	01/04/25	*	17	2	4	.500	2	4	.500	0	0	.000	0	0	0	2.8	2	0	0	2	1	0	6	6.9
OLE MISS	01/08/25	*	18	1	2	.500	1	2	.500	1	2	.500	0	1	1	2.7	2	0	1	1	1	0	4	6.7
FLORIDA	01/11/25	*	18	1	7	.143	0	2	.000	2	2	1.000	2	2	4	2.8	3	0	1	0	1	0	4	6.5
at LSU	01/14/25	*	11	1	6	.167	0	2	.000	0	0	.000	1	3	4	2.8	0	0	0	1	0	1	2	6.2
at Missouri	01/18/25		20	3	7	.429	1	5	.200	0	0	.000	1	1	2	2.8	2	0	1	0	0	1	7	6.3
GEORGIA	01/22/25	*	34	1	5	.200	0	3	.000	11	13	.846	2	4	6	2.9	3	0	0	1	0	1	13	6.6
OKLAHOMA	01/25/25	*	35	3	7	.429	2	4	.500	0	0	.000	0	4	4	3.0	1	0	1	0	1	0	8	6.7
Totals		8	373	43	111	.387	17	61	.279	31	38	.816	13	47	60	3.0	32	0	16	15	6	7	134	6.7

KNOX'S PERSONAL BESTS

POINT	S	
Career:	21	vs UMES (11/25/24)
SEC:	13	vs Georgia (01/22/25)
FG MA	DE	
Career:	9	vs UMES (11/25/24)
SEC:	3 (2x)	LAST vs Oklahoma (01/25/25)
FG AT	ГЕМРТ	ED
Career:	14	vs UMES (11/25/24)
SEC:	7 (3x)	LAST vs Oklahoma (01/25/25)
3-POII		
Career:		LAST vs Oakland (12/30/24)
SEC:	2 (2x)	LAST vs Oklahoma (01/25/25)
	G ATT	EMPTS
Career:	8	vs UMES (11/25/24)
SEC:	5	at Missouri (01/18/25)
FT MA		
Career:	11	vs Georgia (01/22/25)
SEC:	11	vs Georgia (01/22/25)
	FEMPT	
Career:	13	vs Georgia (01/22/25)
SEC:	13	vs Georgia (01/22/25)
REBOU		
Career:	6 (2x)	LAST vs Georgia (01/22/25)
SEC:	6	vs Georgia (01/22/25)
ASSIS		
Career:	3	vs UCA (12/14/24)
SEC:	1 (3x)	LAST vs Oklahoma (01/25/25)
STEAL	-	
Career:	1 (7x)	LAST vs Georgia (01/22/25)
SEC:	1 (3x)	LAST vs Georgia (01/22/25)
BLOCK		
Career:	1 (7x)	LAST vs Oklahoma (01/25/25)
SEC:	1(4x)	LAST vs Oklahoma (01/25/25)
MINUT		Ohlahama (01/05/05)
Career:	35:21	vs Oklahoma (01/25/25)
SEC:	35:21	vs Oklahoma (01/25/25))

									ARTE	r KNO	K CAR	IEER		TICS											
Year	GP	GS	Min	Avg	FG	FGA	Pct	3FG	3FGA	Pct	FT	FTA	Pct	Off	Def	Tot	Avg	PF	F0	Ast	T0	Blk	Stl	Pts	Avg
2024-25	20	8	373	18.7	43	111	.387	17	61	.279	31	38	.816	13	47	60	3.0	32	0	16	15	6	7	134	6.7



D.J. WAGNER



6-4, 195, G, So. || Camden, N.J. || Camden HS || Kentucky

• Major: Communications ... Son of Syreeta Brittingham and Dajuan Wagner ... His father played college basketball at Memphis for John Calipari and was drafted sixth overall by the Cleveland Cavaliers in 2002 ... Grandfather is Milt Wagner who won a national championship at Louisville in 1986 (with Kenny Payne) and was a second round pick by the Dallas Mavericks in 1986 ... Siblings are Dayonni Wagner and current Razorback Kareem Watkins.

- TEAM USA: Played for 2022 USA Basketball U17 National Team and helped team to a gold medal at the 2022 FIBA U17 World Cup .
- 2024 SEC All-Freshman Team || Three-Time SEC Freshman of the Week in 2023-24

• Ranks 2nd in the SEC in minutes (34:13)

2024-25 HIGHLIGHTS

- •vs BAYLOR: Played a career-high 37:50 vs Baylor and grabbed four rebounds.
- TROY: Had a career-high four steals while adding five assists and a blocked shot.
- PACIFIC: Posted a season-high in points (14) while tying season-highs in rebounds (4) and assists (5).
- LITTLE ROCK: Had season high in 3-pointers made (3) and rebounds (5) ... Made two 3's inside the final seven minutes to put the Hogs up 13 and later 17.
- UMES: Had 13 points, making 5-of-11 from the field and a season-best 3-of-7 from 3-point ... Had a career-high six rebounds ... Added two steals.
- at MIAMI: Tied his season high with 14 points while making and attempting season highs in field goals (6) and attempts (12) ... Scored nine of his 14 points in the second half, including a 3-pointer to start the frame, in the come-from-behind win ... Finished with five assists and two steals with four assists and both steals coming in the second half.
- UTSA: Tied his career high with six rebounds.
- vs MICHIGAN: Played a key role in Arkansas' second-half surge, going from down eight at halftime to up 18 midway through the second ... Led the team with a +12 and was the only Hog in double-digits for +/- ... Scored a then season-high 16, including 14 in the second half ... Was 7-of-12 from the field and 2-of-3 from 3PT ... Tied his second-high with five assists.
- vs UCA: Scored 13 points (3-of-4 from 3PT) with six assists ... Had a team-best +31.
- at TENNESSEE: Led the team with a season-high 17 points and tied for the team lead with three assists ... Scored the team's first seven points as Arkansas took a 12-9 lead.
- OKLAHOMA: Had 13 points and led the team with five assists, both his bests in an SEC game this season ... Added four rebounds, which tied his career SEC high.

).J.	WA	GNE	R 2	024-	25 (F AN	IE ST	A	5										
Opponent	Date	GS	Min	FG	FGA	Pct	3FG	3A	Pct	FT	FTA	Pct	0	D	Tot	Avg	PF I	FO	A	TO	Blk	Stl	Pts	Avg
IPSCOMB	11/06/24	*	32	3	7	.429	0	1	.000	1	1	1.000	0	2	2	2.0	2	0	2	3	0	1	7	7.0
vs Baylor	11/09/24	*	38	4	10	.400	0	3	.000	0	0	.000	0	4	4	3.0	3	0	1	3	1	1	8	7.5
TROY	11/13/24	*	37	0	4	.000	0	2	.000	0	0	.000	0	2	2	2.7	0	0	5	1	1	4	0	5.0
PACIFIC	11/18/24	*	35	5	9	.556	2	4	.500	2	3	.667	1	3	4	3.0	0	0	5	1	0	2	14	7.3
LITTLE ROCK	11/22/24	*	39	4	10	.400	3	6	.500	0	0	.000	0	5	5	3.4	1	0	1	3	0	3	11	8.0
UMES	11/25/24	*	25	5	11	.455	3	7	.429	0	0	.000	1	5	6	3.8	0	0	3	0	0	2	13	8.8
vs Illinois	11/28/24	*	30	4	9	.444	0	1	.000	0	0	.000	0	0	0	3.3	2	0	3	2	0	0	8	8.7
at Miami (FL)	12/03/24	*	36	6	12	.500	1	2	.500	1	2	.500	0	2	2	3.1	0	0	5	1	0	2	14	9.4
UTSA	12/07/24	*	33	3	7	.429	1	3	.333	0	0	.000	1	5	6	3.4	2	0	0	3	0	1	7	9.1
vs Michigan	12/10/24	*	35	7	12	.583	2	3	.667	0	0	.000	2	1	3	3.4	3	0	5	2	0	0	16	9.8
vs Central Arkansas	12/14/24	*	30	5	9	.556	3	4	.750	0	0	.000	0	1	1	3.2	2	0	6	3	0	0	13	10.1
N.C. A&T	12/21/24	*	36	3	8	.375	2	5	.400	2	2	1.000	0	4	4	3.3		0	3	1	0	0	10	10.1
OAKLAND	12/30/24	*	35	3	7	.429	2	5	.400	0	0	.000	1	4	5	3.4	2	0	2	2	0	2	8	9.9
at Tennessee	01/04/25	*	36	6	12	.500	1	5	.200	4	5	.800	0	2	2	3.3	2	0	3	4	0	0	17	10.4
OLE MISS	01/08/25	*	39	4	13	.308	0	5	.000	3	3	1.000	0	2	2	3.2	2	0	0	1	0	0	11	10.5
FLORIDA	01/11/25	*	39	3	11	.273	1	4	.250	2	4	.500	1	3	4	3.3	2	0	3	0	0	1	9	10.4
at LSU	01/14/25	*	33	3	6	.500	2	3	.667	2	2	1.000	0	2	2	3.2	3	0	0	1	0	0	10	10.4
at Missouri	01/18/25	*	28	3	8	.375	0	4	.000	0	0	.000	0	3	3	3.2	0	0	1	4	0	0	6	10.1
GEORGIA	01/22/25	*	33	3	14	.214	0	3	.000	2	2	1.000	0	3	3	3.2	3	0	3	1	0	1	8	10.0
OKLAHOMA	01/25/25	*	37	5	12	.417	1	3	.333	2	3	.667	2	2	4	3.2		0	5	2	0	1	13	10.2
Totals		20	686	79	191	.414	24	73	.329	21	27	.778	9	55	64	3.2	32	0	56	38	2	21	203	10.2

PRESEASON HONORS

1 of 30 "Impact Transfers" - College Hoops Today
#38 player - CBS Sports transfer rankings
#92 - ESPN Top 100 Players for 2024-25



BLOCK	(ED SI	HOTS	
Season:	1 (2x)	vs Troy (11/13/24)	
Career:	2	vs Stonehill (11/17/23)	
SEC:	-		
MINUT	ES		
Season:	38:49	vs Ole Miss (01/08/25)	
Career:	38:49	vs Ole Miss (01/08/25)	
SEC	38.49	vs Ole Miss (01/08/25)	

								D	.J. W	AGNE	R CAR	EER S	TATIS	TICS										
Year	GP	GS	Min	Avg	FG	FGA	Pct	3FG	3FGA	Pct	FT	FTA	Pct	0ff	Def	Tot	Avg	PF FO	Ast	T0	Blk	Stl	Pts	Avg
2023-24 (UK)	29	28	748	25.8	105	259	.405	28	96	.292	49	64	.766	5	49	54	1.7	45 1	96	43	5	24	287	9.9
2024-25 (ARK)	20	20	686	34.3	79	191	.414	24	73	.329	21	27	.778	9	55	64	3.2	32 0	56	38	2	21	203	10.2
TOTAL	49	48	1434	29.3	184	450	.409	52	142	.366	70	91	.769	14	104	118	2.4	77 1	152	81	7	45	490	10.0

247 BILLY RICHMOND III

<u>
@BillyRichmondl</u> @ @billyyyz

6-5, 205, F, Fr. || Memphis, Tenn. || Camden (N.J.) HS

• Major: Communications ... • Son of Billy Richmond Jr. and Kimberly Thomas ... Siblings: Brother, Trevor Richmond ... Sisters: Kristian Richmond and McKenzie Thomas • His father, Billy Jr., began his career at Vanderbilt before transferring to Memphis and playing for John Calipari with the Tigers (2002-04).

- HIGH SCHOOL: 2024 Jordan Brand Classic National Team || 2024 Iverson Classic
- ^ 5 Star by 247 Composite (#25 national)
- ^ Consensus top 40 player in the 2024 recruiting class.
- Stat sheet doesn't show his impact through his high energy Has converted to back-up point guard in Boogie Fland's absence
- Only played one minute vs Michigan due to illness.

2024-25 HIGHLIGHTS

- TROY: Had three rebounds, two steals, two blocked shots and an assist in 14:47 played.
- PACIFIC: Had a breakout game with 9 points, including an alley-oop dunk.
- LITTLE ROCK: Was 2-of-2 from the field and 2-of-2 at the line ... Grabbed a season-high six rebounds.
- UMES: Led the team with a career-high nine rebounds (had three of the team's nine offensive boards) ... Also scored in double figures for the first time with 14 points (6-of-8 FG and 2-of-4 FT).
- vs ILLINOIS: For the second straight game, scored double figures with 12 on 6-of-9 shooting ... Added four rebounds.
- NC A&T: Scored 10 points with five rebounds while dishing out a then career-high three assists and tying a career-high with two steals.
 OAKLAND: Handed out a career-best four assists.

BILLY RICHMOND III 2024-25 GAME STATS Date 11/06/24 11/09/24 11/13/24 Pct .667 Pct Pct Opponent LIPSCOMB GS Min FGA 3FG 3A Tot 2 Avg Blk Stl Pts Avg 4.0 FG FT FTA 0 D PF FO TO Λ 15 Λ 1 1.000 4 .500 7 .571 1,000 2.0 2.3 2.5 .000 vs Baylor 12 0 2 0 0 4.0 .000 4.0 5.3 .000 TROY 15 PACIFIC 11/18/24 23 .000 .333 Ō LITTLE ROCK UMES 11/22/24 11/25/24 20 2 1.000 .000 1.000 3.2 40 0 5.4 0 .750 .667 .000 6.8 7.6 21 32 .500 4.2 2 vs Illinois 11/28/24 .000 .000 4.1 12 12/03/24 12/07/24 12/10/24 at Miami (FL) 14 .333 .000 .000 3.9 2 6.9 UTSA vs Michigan 1 1.000 .000 .000 .000 6.3 5.7 11 0 .000 3.1 0 0 0 12/10/24 12/14/24 12/21/24 12/30/24 5.5 5.9 vs Central Arkansas .500 .000 19 .000 3 4 0 .667 .750 .250 .000 N.C. A&T OAKLAND 19 .400 1.000 23 Δ 3.5 6.1 0 01/04/25 01/08/25 01/11/25 at Tennessee OLE MISS FLORIDA 10 .000 .000 4 3.4 1 0 0 5.8 .000 5.4 5.1 .000 .000 .000 0 0 .000 3.0 0 01/14/25 01/18/25 01/22/25 .333 .667 .000 .000 .000 at LSU 10 12 .000 2.8 4 0 0 4.9 Λ Λ Λ at Missouri .000 .000 2.8 4.8 4.7 5 2 0 GEORGIA 1.000 OKLAHOMA 01/25/25 .000 .000 .000 2.5 2.5 289 Totals Λ 67 21 15 35 50



RICHMOND'S PERSONAL BESTS

POINT	S	
Career:	14	vs UMES (11/25/24)
SEC:	2	at Tennessee (01/04/25)
FG MA	DE	
Career:	6 (2x)	LAST vs Illinois (11/28/24)
SEC:	1	at Tennessee (01/04/25)
FG AT	ГЕМРТ	ED
Career:	9	vs Illinois (11/28/24)
SEC:	4	at Tennessee (01/04/25)
3-POI	NT FG	MADE
Career:		
SEC:		
3-PT F	G ATT	EMPTS
Career:	2	vs Illinois (11/28/24)
SEC:		
FT MA	DE	
Career:	2 (5x)	
SEC:	2	vs Georgia (01/22/25)
FT AT	ГЕМРТ	ED
Career:	5	vs NC A&T (12/21/24)
SEC:	2	vs Georgia (01/22/25)
REBOL	JNDS	
Career:	9	vs UMES (11/25/24)
SEC:	2	at Tennessee (01/04/25)
ASSIS	TS	
Career:	4	vs OAKLAND (12/30/24)
SEC:	1 (2x)	LAST at LSU (01/14/25)
STEAL	S	
Career:	2 (3x)	LAST vs NC A&T (12/21/24)
SEC:	1 (3x)	LAST vs Georgia (01/22/25)
BLOCK	ED SH	
Career:	2	vs Troy (11/13/24)
SEC:	1	at Missouri (01/18/25)
MINUT		
Career:	25:44	vs Illinois (11/28/24)
SEC:	12:28	vs Georgia (01/22/25)

								BILL	/ RICI	HMON	D III (ARE	R STA	TISTI	CS										
Year	GP	GS	Min	Avg	FG	FGA	Pct	3FG	3FGA	Pct	FT	FTA	Pct	Off	Def	Tot	Avg	PF I	F0	Ast	T0	Blk	Stl	Pts	Avg
2024-25	20	0	289	14.5	38	67	.567	0	3	.000	13	21	.619	15	35	50	2.5	40	1	16	15	6	12	89	4.5

AAV ZVONIMIR IVIŠIĆ



7-2, 235, F, So. || Vodice, Croatia || Kentucky

Name is pronounced **ZVON-uh-meer EE-Vee-sitch** ... Major: Communications ... Son of Mladenko and Marina Ivisic
 Has three siblings, Nikola, Jelena and Tomislav ... His twin (younger by four minutes) brother, Tomislav, plays at Illinois and is his life's greatest influence.

- THE FIRST PLAYER (on record) IN NCAA HISTORY to make six 3-pointers, have five blocked shots and have three steals in a single game (vs Troy) according to Jonathan Wesserman (@NBADraftWass)
- 1 of 9 players in the NCAA with at least 25 3-pointers made and 30 blocked shots.
- Has at least one blocked shot in 14 of his 19 games played. (NOTE: 1 of those 3 games, only played 4:02 vs Ole Miss due to an injury)
 A His 1.79 blocks per game ranks 3rd in the SEC / 41st in the NCAA
- Did not play versus UTSA due to injury ... After that, only scored 14 points with 19 rebounds in the next eight games.
 A Broke out of the slump at Missouri with game highs in points (14), a career-high 10 rebounds and in steals (2).

FIRST FOUR SEC GAMES	6.8 minutes/gm	0.8 ppg (1-of-5 3PT)	1.8 rpg	1.0 blocks/gm
• LAST THREE SEC GAMES (@ MIZ, vs UGa, vs OK):	26.3 minutes/gm	10.3 ppg (5-of-15 3PT)	6.7 rpg	2.0 blocks.gm

2024-25 HIGHLIGHTS

- LIPSCOMB: Scored 12 points, including a personal 8-0 run that helped turn a four-point lead to an 11-Opoint cushion late int he game ... Specifically, hot a 3-pointer and later converted an old-fashioned 3-point play to start the run.
- TROY: Tied for the team lead with a career-high 19 points (going a career-high 6-of-7 from 3-point range) while adding career highs in both blocked shots (5) and steals (3) ... Played a key role in the Hogs second half dominance, out-scoring Troy 39-22 to erase a one-point halftime deficit) ... Scored 16 of his 19 points in the second half, going 5-of-6 from the field all 3-pointers ... Also, four of his blocked shots and two of his steals came in the second half.
- PACIFIC: Dished out a career-high three assists ... Had 15 points and three blocked shots 10 points (2 3-pointers) came in the first half to keep the Hogs close at the break.
- UMES: Had 14 points, making 3-of-6 from deep, with a season-high six rebounds, three blocked shots and two assists.
- vs ILLINOIS: Facing his twin brother Tomislav, played a strong game with 13 points, making 3-of-6 from 3-point, with two blocked shots (both against Tomislav) and two steals ... Also tied for the team lead with six rebounds.
- at MIAMI: Scored 11 points off the bench and was 3-of-3 from the field (2-of-2 3PT in the second half ... Made a key 3-pointer with 3:59 left to start an 8-0 run that gave Arkansas its first lead and a lead it would not relinquish.
- vs MICHIGAN: Only played 8:38 due to a lingering ankle injury, but hit a key 3-pointer in the first half and dished out two assists.
- vs UCA: Played just 15 minutes and was 0-for but had six rebounds (one shy of the team leader) with two blocked shots and two assists.
- at MISSOURI: Recorded his first career double-double with 14 points and a career-high 10 rebounds ... Led the team in scoring, rebounding and steals (2) ... Played a career-high 29:30.
- OKLAHOMA: Turned in one of his best overall performances in an SEC game ... Scored 10 points with six rebounds, a career-high four assists and three blocked shots.

				Z	ON	MIR		SIC	202	4-25	5 G/	ME	51/	TS										
Opponent	Date	GS	Min	FG	FGA	Pct	3FG	3A	Pct	FT	FTA	Pct	0	D	Tot	Avg	PF	FO	A	TO	Blk	Stl	Pts	Avg
LIPSCOMB	11/06/24	*	21	5	6	.833	1	2	.500	1	2	.500	1	2	3	3.0	2	0	0	2	3	1	12	12.0
vs Baylor	11/09/24	*	17	0	3	.000	0	0	.000	2	2	1.000	3	2	5	4.0	0	0	0	1	1	1	2	7.0
TROY	11/13/24		22	6	8	.750	6	7	.857	1	2	.500	0	2	2	3.3	4	0	0	3	5	3	19	11.0
PACIFIC	11/18/24	*	27	5	9	.556	2	5	.400	3	4	.750	0	5	5	3.8	2	0	3	7	3	0	15	12.0
LITTLE ROCK	11/22/24	*	25	3	5	.600	1	3	.333	3	4	.750	0	3	3	3.6	4	0	0	3	2	1	10	11.6
UMES	11/25/24	*	27	5	8	.625	3	6	.500	1	2	.500	1	5	6	4.0	2	0	2	0	3	0	14	12.0
vs Illinois	11/28/24	*	22	5	9	.556	3	6	.500	0	0	.000	2	4	6	4.3	3	0	0	2	2	2	13	12.1
at Miami (FL)	12/03/24		14	4	5	.800	3	4	.750	0	0	.000	1	1	2	4.0	2	0	1	2	2	0	11	12.0
UTSA	12/07/24	DNI	P-Inj																					
vs Michigan	12/10/24		9	1	3	.333	1	3	.333	0	0	.000	0	1	1	3.7	2	0	2	2	0	0	3	11.0
vs Central Arkansas	12/14/24		15	0	4	.000	0	3	.000	0	0	.000	0	6	6	3.9	0	0	2	1	2	0	0	9.9
N.C. A&T	12/21/24		13	4	12	.333	0	4	.000	0	0	.000	2	1	3	3.8	4	0	1	0	0	0	8	9.7
OAKLAND	12/30/24		7	0	1	.000	0	1	.000	0	0	.000	0	2	2	3.7	2	0	0	1	1	0	0	8.9
at Tennessee	01/04/25		10	1	2	.500	1	2	.500	0	0	.000	1	2	3	3.6	1	0	0	2	3	0	3	8.5
OLE MISS	01/08/25		4	0	2	.000	0	1	.000	0	0	.000	0	1	1	3.4	1	0	0	0	0	0	0	7.9
FLORIDA	01/11/25		6	0	2	.000	0	1	.000	0	0	.000	1	2	3	3.4	0	0	0	1	1	0	0	7.3
at LSU	01/14/25		7	0	2	.000	0	1	.000	0	0	.000	0	0	0	3.2	2	0	0	0	0	0	0	6.9
at Missouri	01/18/25		30	6	9	.667	2	5	.400	0	2	.000	3	7	10	3.6	2	0	1	0	3	2	14	7.3
GEORGIA	01/22/25		22	2	7	.286	1	4	.250	2	2	1.000	1	3	4	3.6	2	0	0	1	0	0	7	7.3
OKLAHOMA	01/25/25		27	4	10	.400	2	6	.333	0	0	.000	0	6	6	3.7	2	0	4	1	3	0	10	7.4
Totals		6	325	51	107	A77	26	64	406	12	20	650	16	55	71	37	37	0	16	29	34	10	1/1	74





IVISIC'S PERSONAL BESTS

	1916	S PERSUNAL BESTS
POINT	S	
Season:	19	vs Troy (11/13/24)
Career:	19	vs Troy (11/13/24)
SEC:	18	vs Alabama (02/24/24)
FG MA	DE	
Season:	6 (2x)	LAST at Missouri (01/18/25)
Career:	7	vs Alabama (02/24/24)
SEC:	7	vs Alabama (02/24/24)
FG AT	TEMP1	
Season:	10	vs Oklahoma (01/25/25)
Career:	11	vs Alabama (02/24/24)
SEC:	11	vs Alabama (02/24/24)
3-P01	NT FG	MADE
Season:	6	vs Troy (11/13/24)
Career:	6	vs Troy (11/13/24)
SEC:	3	vs Georgia (01/20/24)
3-PT	FG AT	EMPTS
Season:	7	vs Troy (11/13/24)
Career:	7	vs Troy (11/13/24)
SEC:	6	vs Oklahoma (01/25/25)
FT MA	DE	
Season:	2	vs Baylor (11/09/24)
Career:	6	vs Arkansas (03/02/24)
SEC:	6	vs Arkansas (03/02/24)
FT AT	TEMP1	TED
Season:	2 (3x)	LAST vs Troy (11/13/24)
Career:	7	vs Arkansas (03/02/24)
SEC:	7	vs Arkansas (03/02/24)
REBO	JNDS	
Season:	10	at Missouri (01/18/25)
Career:	10	at Missouri (01/18/25)
SEC:	10	at Missouri (01/18/25)
ASSIS	TS	
Season:	4	vs Oklahoma (01/25/25)
Career:	4	vs Oklahoma (01/25/25)
SEC:	4	vs Oklahoma (01/25/25)
STEAL		
Season:	3	vs Troy (11/13/24)
Career:	3	vs Troy (11/13/24)
SEC:	2 (2x)	LAST at Missouri (01/18/25)
BLOCH		
Season:	5	vs Troy (11/13/24)
Career:	5	vs Troy (11/13/24)
SEC:	4	vs Alabama (02/24/24)
MINUT		
Season:	29:30	at Missouri (01/18/25)
Career:	29:30	at Missouri (01/18/25)
SEC:	29:30	at Missouri (01/18/25)

								ZVO	DNIMI	R IVIS	SIC CA	REER	STAT	STIC	5										
Year	GP	GS	Min	Avg	FG	FGA	Pct	3FG	3FGA	Pct	FT	FTA	Pct	0ff	Def	Tot	Avg	PF F	0	Ast	T0	Blk	Stl	Pts	Avg
2023-24 (UK)	15	0	1476	11.7	30	52	.577	6	16	.375	17	22	.723	16	33	49	3.3	23	1	9	15	20	5	83	5.5
2024-25 (ARK)	19	6	325	17.1	51	107	.477	26	64	.406	13	20	.650	16	55	71	3.7	37	0	16	29	34	10	141	7.4
TOTAL	34	6	501	14.7	81	159	.509	32	80	.400	30	42	.714	32	88	120	3.5	60	1	25	44	54	15	224	6.6

JADEN KARULETWA 0

6-5, 185, G, Fr. || Sun Valley, Calif. || Village Christian HS

First Name is Pronounced: Car-RUE-leh-Twah
Son of Arthur and Amy Karuletwa ... His dad played basketball at Master's University in Ventura, Calif.
Has a younger sister, Zuri

• Missed the first 10 games of the season with a wrist injury.

2024-25 HIGHLIGHTS •



				JAD	DEN	JAR	ULE	τW	A 20	24-7	25 (AM	ST	A	S									
Opponent	Date	GS	Min	FG	FGA	Pct	3FG	3A	Pct	FT	FTA	Pct	0	D	Tot	Avg	PF	FO	A	TO	Blk	Stl	Pts	Avg
LIPSCOMB	11/06/24	DN	IP-Inj																					
vs Baylor	11/09/24	DN	IP-Inj																					
TROY	11/13/24	DN	IP-Inj																					
PACIFIC	11/18/24	DN	P-Inj																					
LITTLE ROCK	11/22/24	DN	IP-Inj																					
UMES	11/25/24		IP-Inj																					
vs Illinois	11/28/24	DN	IP-Inj																					
at Miami (FL)	12/03/24	DN	IP-Inj																					
UTSA	12/07/24	DN	IP-Inj																					
vs Michigan	12/10/24	DN	IP-Inj																					
vs Central Arkansas	12/14/24		1	0	0	.000	0	0	.000	0	0	.000	0	0	0	0.0	0	0	0	0	0	0	0	0.0
N.C. A&T	12/21/24		2	0	1	.000	0	0	.000	0	0	.000	0	0	0	0.0	1	0	0	0	0	0	0	0.0
OAKLAND	12/30/24		DNP																					
at Tennessee	01/04/25		DNP																					
OLE MISS	01/08/25		DNP																					
FLORIDA	01/11/25		DNP																					
at LSU	01/14/25		DNP																					
at Missouri	01/18/25		DNP																					
GEORGIA	01/22/25		DNP																					
OKLAHOMA	01/25/25		DNP																					
Totals		0	3	0	1	.000	0	0	.000	0	0	.000	0	0	0	0.0	1	0	0	0	0	0	0	0.0

KAR	ULET	WA'S PERSONAL BESTS
POINT	s	
Career:	-	
SEC:		
FG MA	DE	
Career:		
SEC:		
FG AT	TEMP	TED
Career:	1	vs NC A&T (12/21/24)
SEC:		
3-P01	NT FG	MADE
Career:		
SEC:		
3-PT	FG AT	TEMPTS
Career:		
SEC:		
FT MA	DE	
Career:		
SEC:		
FT AT	TEMP	TED
Career:		
SEC:		
REBO	UNDS	
Career:		
SEC:		
ASSIS	TS	
Career:		
SEC:	-	
STEAL	.S	
Career:		
SEC:		
BLOCI	KED S	нотѕ
Career:		
SEC:		
MINUT		NC ACT (12/21/24)
Career: SEC:	1:33	vs NC A&T (12/21/24)
JEU.		

								JAD	EN KA	RULE'	TWA (ARE	R STA	TISTI	CS									
Year	ear GP GS Min Avg FG FGA Pct 3FG 3FGA Pct FT FTA Pct Off Def Tot Avg PF FO Ast TO BIk Stl Pts Avg																							
2024-25	2	0	3	1.5	0	1	.000	0	0	.000	0	0	.000	0	0	0	0.0	10	0	0	0	0	0	0.0

CASMIR CHAVIS 5



6-0, 185, G, Fr. || Minneapolis, Minn. || Park Center Senior HS

Name is pronounced CASH-mere CHAY-vis ... Likes to be called "Cash" ... Originally signed with Washington (Fall 2023) but was released from his NLI.
 Major: Recreation and Sport Management ... Son of Tiarra Chavisi • Ssiblings, Chrisette Chambers and Chaing Ring

• Name is pronounced (CASH-more CH	AV-vic	Likos	to he	callor	1 "Cach	" Ori	ininall	ly sinnad	with	Wachi	naton (E	11 20	23) h	ut wa	s rolo:	hose	from h	ic NI	1						career			VS UMES	11/25/2	(4)
Major: Recreation and														23) 0	<i>u</i> . <i>m</i> a	5 1 6166	1300 1									FG A					
- major. Recreation and	a Sport manage		. 3011 01	mann		131 - 33	ibiiiiys,	CIIIIS	elle una	mbers	anu	chang K	iiiy													Career			vs UMES	(11/25/2	24)
				C	S	IIR C	HAV		2024	2.	G	ME S	1/1	TS												3-P0	INT I	FG	MADE		
Opponent	Date	GS	Min		FGA	Pct	3FG		Pct		FTA		0		Tot	Avg	PF	FO	۸	тο	Blk	112	Pts	Av	n	Career					
LIPSCOMB	11/06/24	05	DNP	10	IUN	1.01	510	54	100		1 14	1.00	•		101	nvy		10	~	10	DIK	50	113		y	3-PT	FG A	\TT	EMPTS		
vs Baylor	11/09/24		DNP																						_	Career					
TROY	11/13/24		DNP																							FT M	ADE				
PACIFIC	11/18/24		DNP																							Career					
LITTLE ROCK	11/22/24		DNP																						_	FT A	TTEM	PT	ED		
UMES	11/25/24		6	1	3	.333	0	0	.000	0	0	.000	0	1	1	1.0	0	0	0	1	0	0	2	2.	0	Career					
vs Illinois	11/28/24		DNP	-			•	•		•			•		•	1.0	•	•	•	•	•	•	-		•	REBO	UND	S			
at Miami (FL)	12/03/24		DNP																							Career	: 1		vs UMES	(11/25/2	24)
UTSA	12/07/24		DNP																						_	ASSI	STS				_
vs Michigan	12/10/24		DNP																							Career					
vs Central Arkansas	12/14/24		DNP																						_	STEA	LS				
N.C. A&T	12/21/24		DNP																							Career					
OAKLAND	12/30/24		DNP																							BLOC		SH	OTS		
at Tennessee	01/04/25		DNP																							Career					
OLE MISS	01/08/25		DNP																						_	MINU	TES				_
FLORIDA	01/11/25		DNP																							Career		4	vs UMES	(11/25/2	24)
at LSU	01/14/25		DNP																											,,, _	,
at Missouri	01/18/25		DNP																												
GEORGIA	01/22/25		DNP																												
OKLAHOMA	01/25/25		DNP																												
Totals		0	6	1	3	.333	0	0	.000	0	0	.000	0	1	1	1.0	0	0	0	1	0	0	2	2.	0						

						CA	SMIR	CHAVI	S CA	REER	STA	ISTI	es 👘								
Year GP 2024-25 1	GS O	Min Avo 6 6.0		G FGA 1 3	Pct .333	3FG O	3FGA O	Pct .000	FT O	FTA O	Pct .000	Off 0		Tot 1	Avg 1.0	PF 0	F0 Ast 0 0	TO Blk 1 O		Pts 2	
	ELO 185, G, Jr.					my H	lawai'i l	Pacific					MeloSa melo		23		DOU Freshman 07/03/23 • C0		ic)	ES (2 16 pts	(1)
						/ 11											01/03/23 • 00	NCORDIA-IRV	INC	io pis	IZ TEDS
 First Name is Emilio . Son of Javier and Manual 							m for 202	4-25 FIBA	competi	ition							Sophomore 02/08/24 • CC			16 pts	<u>(1)</u> 10 rebs
			ME	LO SAN	CHEZ	2024	-25 6	AME S	TAF	;											
Opponent	Date	GS Min		A Pct	3FG 3A		FT FI				Avg PF	FO	A TO BIK	Sti F	rts Avo			EZ'S PER	SUN	AL BE	515
LIPSCOMB	11/06/24	DNP	10 10		010 04	100									10 11	- P	POINTS				
vs Baylor	11/09/24	DNP														-	areer: 32	vs Slipper	y Rock (11/26/23	1
TROY	11/13/24	DNP															G MADE				
PACIFIC	11/18/24	DNP														- C	areer: 11	at Holy Na	ames (O	/26/23)	
LITTLE ROCK	11/22/24	DNP														Ē	G ATTEMI	TED			
UMES	11/25/24	2	0	1.000	0 1	.000	0	0 .000	0 (0 0	0.0 0	0	0 0 0	0	0 0.0) C	areer: 18 (2	x) LAST vs P	oint Lor	na (01/25	/24)
vs Illinois	11/28/24	DNP	•					•				•			• •		-POINT F	G MADE			
at Miami (FL)	12/03/24	DNP														C	areer: 6 (3x) LAST vs S	lippery	Rock (11/2	26/23)
UTSA	12/07/24	DNP														3	-PT FG A	TEMPTS			
vs Michigan	12/10/24	DNP														Ċ	areer: 11 (3)) LAST vs A	cad of A	rt (01/11/	(24)
vs Central Arkansas	12/14/24	1	0	0 .000	0 0	.000	0	0 .000	0 (0 0	0.0 0	0	0 0 0	0	0 0.0		T MADE				
N.C. A&T	12/21/24	DNP										-						x) LAST vs C	SUSB (1	2/17/23)	
OAKLAND	12/30/24	DNP															T ATTEM				
at Tennessee	01/04/25	DNP																LAST vs C	SUSB (1	2/17/23)	
OLE MISS	01/08/25	DNP														_	EBOUNDS			_,,_0,	
FLORIDA	01/11/25	DNP															areer: 12	vs Concor	dia-Irvir	e (01/03/	(23)
at LSU	01/14/25	DNP														_	SSISTS	13 3011001	uiu V		
at Missouri	01/18/25	DNP															areer: 5	vs Azusa I	Dacific (01/23/24	•
GEORGIA	01/22/25	DNP															TEALS	V3 A2U30 I	racille (01/23/24	/
OKLAHOMA	01/25/25	DNP															areer: 4 (2)	1 1 4 5 7 10 - 0	CIICD /	2/17/221	
Totals	01/20/20	0 3	0	1.000	0 1	.000	0	0.000	0 (0 0	0.0 0	0	0 0 0	0	0 0.0				303B (I	2/11/23)	
101010											u						LOCKED			101/04/	
																	areer: 2 (4)) at Academ	IV OT AL	(01/24/2	:5)

MINUTES Career: 41:37 vs Lincoln (CA) (12/18/23)

CHAVIS' PERSONAL BESTS

vs UMES (11/25/24)

vs UMES (11/25/24)

POINTS Career: 2 FG MADE

Career: 1

								ME	LO S	ANCH	EZ CA	REER	STATI	STICS	5									
Year	GP	GS	Min	Avg	FG	FGA	Pct	3FG	3FGA	Pct	FT	FTA	Pct	Off	Def	Tot	Avg	PF FO	Ast	T0	Blk	Stl	Pts	Avg
2022-23 (HPU)	28	28	1964	34.4	144	293	.491	74	158	.468	42	55	.764	21	90	111	4.0	60 0	40	49	17	29	404	14.4
2023-24 (HPU)	29	29	996	34.3	130	361	.360	73	211	.346	91	114	.798	14	126	140	4.8	60 0	49	46	9	26	424	14.6
2024-25 (ARK)	2	0	3	1.5	0	1	.000	0	1	.000	0	0	.000	0	0	0	0.0	0 0	0	0	0	0	0	0.0
Total	59	57	1963	34.3	274	655	.417	147	370	.396	133	169	.787	35	216	251	4.4	120 0	89	95	26	55	828	14.3

AYDEN KELLEY



KELLEY'S PERSONAL BESTS

Career: 2 vs NC A&T (12/21/24) 5-10, 170, G, Fr. || Mmephis, Tenn. || Northpoint (Miss.) Christian HS SEC: FG MADE Career: 1 • Major: Busineess ... Son of Antonio Burks and Ayena Harris ... Siblings, Adrielle Harris, Antonio Harris, Breanna Burks ... His father, Antonio, played three seasons at Memphis under John Calipari at Memphis from 2001-04 ... Stepfather Tony Harris, a former Tennessee Volunteers star point guard from 1997-01. vs NC A&T (12/21/24) SEC: FG ATTEMPTED Career: 2 vs U **AYDEN KELLEY 2024-25 GAME STATS** vs UMES (11/25/24) Min GS FG FGA Pct 3FG 3A Pct FT FTA Pct 0 D Tot Avg PF F0 A TO BIk Sti Pts Avg Opponent LIPSCOMB Date Date 11/06/24 11/09/24 11/13/24 11/18/24 11/22/24 SEC DNP **3-POINT FG MADE** vs Baylor TROY PACIFIC DNP Career: DNP SEC: DNP **3-PT FG ATTEMPTS** LITTLE ROCK DNP vs UMES (11/25/24) Career: 1 SEC: 11/25/24 11/28/24 12/03/24 0.0 UMES 2 .000 .000 0 0 .000 0 1 1.0 0 0 0 0 0 0 0 0 1 1 0 vs Illinois at Miami (FL) DNP FT MADE DNP Career: 12/07/24 12/10/24 12/14/24 12/21/24 12/30/24 01/04/25 01/08/25 01/11/25 01/14/25 01/18/25 01/22/25 01/25/25 UTSA DNP vs Michigan vs Central Arkansas N.C. A&T OAKLAND SEC DNP FT ATTEMPTED DNP Career: SEC: 1 1.000 0 0 .000 0 0 .000 0 0 0 0.5 0 0 0 0 0 0 1.0 2 DNP REBOUNDS at Tennessee OLE MISS FLORIDA DNP vs UMES (11/25/24) Career: 1 DNP SEC DNP ASSISTS at LSU DNP Career: at Missouri GEORGIA DNP DNP SEC: STEALS OKLAHOMA DNP Career: Totals 3 .333 4 SEC: **BLOCKED SHOTS** Career: SEC: MINUTES vs UMES (11/25/24)

career:	4	VS UMES	(11/23/24
SEC:			

									A	(DEN	K	-	Y C	AR	EER	ST	ATIST	ICS											
Year GP	GS	Min	Av		FG	FGA	Po		3FG	3FG		Pct	F	T	FTA			0ff	Def	Tot		/g	PF FO	Ast	T0	Blk	Stl	Pts	Avg
2024-25 2	0	4	2.0	0	1	3	.33	3	0	1		000		0	0	.0	00	1	0	1	0	.5	0 0	0	0	0	0	2	1.0
				•																							1		
				14		71			0								_						W	ATKIN	IS' P	ERS	DNAL	BEST	5
	ARE	EI	VI	V	VA		ΛII	N	3								Ø	@r(eemv	<i>i</i> at			POIN	TS					
																							Career						
5-8, 1	75, G, Grd.	Sr	Cam	den,	N.J.	Kin	gswa	y Re	giona	HS	Ke	ntucky	/										SEC:						
• Mother is Syreeta Bri	ttingham and hi	is stenfa	ather is	Daiua	an Wao	iner, wh	o nlave	d at N	lemnhis	for Jol	in Ca	linari an	d was	draft	ted six	th ove	rall by th	ne Clev	eland C	avaliers	in 200	2	FG M						
Siblings are Dayonni W									empino			nparran	u 1145	u.u.i			i un by u		crana o				Career: SEC:						
· · ·											_													TEMP	TED				
											_	AME	_		_									1 (4x)		at Vande	erbilt (02	/06/24)	
Opponent	Date	GS		FG	FGA	Pct	3FG	3A	Pct	FT	FTA	Pct	0	D	Tot	Avg	PF FO	A	TO B	k Stl	Pts	Avg	SEC:	1 (2x)			rbilt (02/0		
LIPSCOMB	11/06/24		DNP																				3-P0	INT FG					
vs Baylor	11/09/24		DNP																				Career						
TROY	11/13/24		DNP																				SEC:						
PACIFIC	11/18/24		DNP																				3-PT	FG AT	TEMP	TS			
LITTLE ROCK	11/22/24		DNP	•	•		•	•		•	•		•					•	•		•	• •	Career	1 (3x)			erbilt (02		
UMES vs Illinois	11/25/24		2	0	0	.000	0	0	.000	0	0	.000	0			1.0	0 0	0	0	00	0	0.0	SEC:	1 (2x)	Last a	it Vande	rbilt (02/0	06/24)	
vs mnois at Miami (FL)	11/28/24 12/03/24		DNP																				FT M	ADE					
UTSA	12/03/24		DNP																				Career						
vs Michigan	12/10/24		DNP																				SEC:						
vs Central Arkansas	12/14/24		2	0	0	.000	0	0	.000	0	0	.000	0	0	0	0.5	0 0	0	0	0 0	0	0.0		TEMP	TED				
N.C. A&T	12/21/24		1	0		.000	0	0	.000	0	0		0	0	Ő	0.3	0 0	1	-	0 0	0	0.0	Career						
OAKLAND	12/30/24		DNP			.000			.000			.000				0.0	00			0 0		0.0	SEC:						
at Tennessee	01/04/25		DNP																					UNDS					
OLE MISS	01/08/25		DNP																					1 (4x)				3/06/24)	
FLORIDA	01/11/25		DNP																				SEC:	1	vs Var	nderbilt	(03/06/24)	
at LSU	01/14/25		DNP																				ASSI					10.01	
at Missouri	01/18/25		DNP																					1 (5x)	Last	/S NC A	&T (12.21	/23)	
GEORGIA	01/22/25		DNP																				SEC:						
OKLAHOMA	01/25/25		DNP																				STEA		1 4 -		D.:	104/041	
Totals		0	5	0	0	.000	0	0	.000	0	0	.000	0	1	1	0.3	0 0	1	0	00	0	0.0	SEC:	1 (2X)	Last	/s High	Point (12	/31/21)	
																								 KED S	ПОТС				
																							Career		потэ				
																							SEC:						
																							MINU	TEC					
																							Career		vs No	rth Flor	rida (11/2)	3/22)	
																							SEC:	2:02		burn (01		,,	
																								2.02	.5710	00.11 (01	120,20)		

								KAR	EEM	WATK	INS C	AREE	R STAT	ISTIC	S										
Year	GP	GS	Min	Avg	FG	FGA	Pct	3FG	3FGA	Pct	FT	FTA	Pct	0ff	Def	Tot	Avg	PF	F0	Ast	T0	Blk	Stl	Pts	Avg
2020-21 (UK)	1	0	2	2.0	0	0	.000	0	0	.000	0	0	.000	0	0	0	0.0	0	0	0	0	0	0	0	0.0
2021-22 (UK)	9	0	13	1.4	0	1	.000	0	0	.000	0	0	.000	1	2	3	0.3	2	0	2	3	0	2	0	0.0
2022-23 (UK)	4	0	8	2.0	0	1	.000	0	1	.000	0	0	.000	0	0	0	0.0	0	0	1	1	0	0	0	0.0
2023-24 (UK)	5	1	5	0.8	0	2	.000	0	2	.000	0	0	.000	0	1	1	0.0	0	0	1	0	0	0	0	0.0
2024-25 (ARK)	3	0	5	1.7	0	0	.000	0	0	.000	0	0	.000	0	1	1	0.3	0	0	1	0	0	0	0	0.0
TOTAL	22	1	33	1.5	0	4	.000	0	3	.000	0	0	.000	1	4	5	0.2	2	0	5	4	0	2	0	0.0

ARKANSAS RAZORBACKS 2024-25 SEASON RESULTS & LEADERS

RECORD:	OVERALL	HOME	AWAY	NEUTRAL
ALL GAMES	12-8	9-3	1-3	2-2
CONFERENCE	1-6	1-3	0-3	0-0
NON-CONFERENCE	11-2	8-0	1-0	2-2

DATE	TIME (CT)		RA		OPPONENT	TV		RESULT	ATTEND	RECORD	(SEC)	HIGH POINTS	HIGH REBOUNDS
11/06/24	7:00 pm		16/16	-/-	LIPSCOMB	SEC Network Plus	W	76-60	19200	1-0		(17)Boogie Fland	(8)Trevon Brazile
11/09/24	6:30 pm	۸	16/16	8/8	vs Baylor	ESPNU		67-72 L	10207	1-1		(24)Adou Thiero	(6)Adou Thiero
11/13/24	7:00 pm		18/21	-/-	TROY	SEC Network Plus	W	65-49	19200	2-1		(19)Adou Thiero (19)Zvonimir Ivisic	(7)Adou Thiero
11/18/24	7:00 pm		20/24	-/-	PACIFIC	SEC Network Plus	W	91-72	19200	3-1		(23)Adou Thiero	(6)Adou Thiero (6)Johnell Davis
11/22/24	8:00 pm		20/24	-/-	LITTLE ROCK	SEC Network	W	79-67	19200	4-1		(23)Adou Thiero	(8)Adou Thiero
11/25/24	7:00 pm		19/21	-/-	MD-EASTERN SHORE	SEC Network Plus	W	109-35	19200	5-1		(21)Karter Knox	(9)Billy Richmond III
11/28/24	3:00 pm	@	19/21	RV/RV	vs Illinois	CBS		77-90 L	5707	5-2		(26)Adou Thiero	(6)Adou Thiero (6)Zvonimir Ivisic
12/03/24	6:00 pm	%	RV/RV	-/-	at Miami (Fla.)	ESPN2	W	76-73	6389	6-2		(18)Boogie Fland	(5)Johnell Davis (5)Trevon Brazile
12/07/24	1:00 pm		RV/RV	-/-	UTSA	SEC Network Plus	W	75-60	19200	7-2		(26)Adou Thiero	(10)Adou Thiero
12/10/24	8:00 pm	!	RV/RV	14/14	vs Michigan	ESPN	W	89-87	14846	8-2		(20)Boogie Fland	(7)Jonas Aidoo
12/14/24	3:00 pm	8	RV/RV	-/-	vs Central Arkansas	SEC Network Plus	W	82-57	15535	9-2		(16)Boogie Fland	(7)Trevon Brazile
12/21/24	1:30 pm		RV/RV	-/-	NORTH CAROLINA A&T	SEC Network	W	95-67	19200	10-2		(17)Jonas Aidoo	(11)Jonas Aidoo
12/30/24	7:00 pm		TBD	-/-	OAKLAND	ESPN2	W	92-62	19200	11-2		(24)Boogie Fland	(8)Trevon Brazile
01/04/25	Noon	*	23/RV	1/1	at Tennessee	ESPN		52-76 L	21678	11-3	0-1	(17)D.J. Wagner	(5)Adou Thiero (5)Jonas Aidoo
01/08/25	6:00 pm	*	RV/RV	22/23	OLE MISS	ESPN2		66-73 L	19200	11-4	0-2	(17)Adou Thiero	(9)Adou Thiero
01/11/25	3:00 pm	*	RV/RV	8/8	FLORIDA	ESPN		63-71 L	19200	11-5	0-3	(17)Adou Thiero	(9)Jonas Aidoo
01/14/25	8:00 pm	*	-/-	-/-	at LSU	SEC Network		74-78 L	8675	11-6	0-4	(19)Boogie Fland	(10)Jonas Aidoo (10)Adou Thiero
01/18/25	5:00 pm	*	-/-	RV/RV	at Missouri	SEC Network		65-83 L	15061	11-7	0-5	(14)Zvonimir Ivisic	(10)Zvonimir Ivisic
01/22/25	8:00 pm	*	-/-	RV/RV	GEORGIA	SEC Network	W	68-65	19200	12-7	1-5	(17)Adou Thiero	(11)Adou Thiero
01/25/25	7:30 pm	*	-/-	-/RV	OKLAHOMA	ESPN2		62-65 L	19200	12-8	1-6	(18)Johnell Davis	(6)Zvonimir Ivisic
02/01/25	8:30 pm	*	-/-	12/12	at Kentucky	ESPN							
02/05/25	8:00 pm	*			at Texas	ESPN2							
02/08/25	7:00 pm	*			ALABAMA	ESPN							
02/12/25	8:00 pm	*			LSU	ESPN2/U							
02/15/25	11:00 am	*			at Texas A&M	ESPN/2							
02/19/25	8:00 pm	*			at Auburn	ESPN/2							
02/22/25	7:00 pm	*			MISSOURI	ESPN/2							
02/26/25	8:00 pm	*			TEXAS	ESPN2/U							
03/01/25	Noon	*			at South Carolina	SEC Network							
03/04/25	9:00 pm	*			at Vanderbilt	SEC Network							
	11:00 am	*			MISSISSIPPI STATE	ESPN/SEC							
03/12-16/2	25	۸			SEC Tournament								

Home Games in CAPS | * - Southeastern Conference game | ^ played in Dallas (American Airlines Center) | @ - played in Kansas City (T-Mobile Center) | % - SEC/ACC Challenge | ! - Jimmy V Classic (New York - Madison Square Gardner) | & - played in North Little Rock (Simmons Bank Arena) | ^ - SEC Tournament (Nashville, Tenn. - Bridgestone Arena) |

ATTENDANCE SUMMARY	GAMES	TOTALS	AVG/GAME
Home	12	230400	19200
AWAY	4	51803	12951
NEUTRAL	4	46295	11574
TOTAL	20	328498	16425

ARKANSAS RAZORBACKS 2024-25 COMBINED REPORT

2 Boogie Fland 18 18 612 34.0 92 235 .91 35 96 .365 52 62 .839 9 53 62 3.4 32 0 103 28 1 271 21 D.J. Wagner 20 20 686 34.3 79 191 .414 24 73 .329 21 27 .778 9 55 64 .3.2 32 0 56 38 2 21 203 1 Johnell Davis 18 13 529 29.4 55 145 .379 29 92 .315 21 23 .913 14 50 64 .3.6 .38 0 25 .31 2 .17 160 44 Zvonimir lvisic 19 6 325 17.1 51 107 .477 26 64 .406 13 47 60 .3.0 32 0 16 15 6 .7 134 4 Trevon Brazile 18																	гС										
CONFERENCE NON-CONFERENCE 1-6 11-2 1-3 8-0 0-3 1-0 0-3 2-2 0-00 2-2 ## Player GP GS Min Avg FG FGA Pct 3FG FGA Pct FT FTA Pct Off Def Tot Avg PFFO A TO Bit St Pts 3 Adou Thiero 19 539 28.4 107 187 .572 7 31 .226 85 121 .702 37 81 118 6.2 48 1 36 35 18 35 306 2 Boogie Fland 18 18 612 34.0 92 235 .91 35 96 .365 52 62 .839 9 53 .62 .44 .20 103 28 1 27 .71 1 Johnell Davis 18 13 529 29.4 .10 .477 .26 .44 .61 .32 .650 .65 .64			RE	COR	RD:									НОМ	E		AWAY		NE	UTRA	L						
NON-CONFERENCE 11-2 8-0 1-0 2-2 ## Player GP GS Min Avg FG FG A Pct ST FT FT Pct Off Def Tot Avg PFFO A TO Bit St1 Pts 3 Adou Thiero 19 19 539 28.4 107 187 572 7 31 226 85 121 .702 37 81 118 6.2 48 1 36 35 18 35 306 2 Boogie Fland 18 18 612 34.0 92 235 .391 35 96 .365 52 62 .839 9 53 64 .32 0 10.3 28 1 27 771 21 D.J. Wagner 20 20 666 34.3 79 191 .411 24 73 .329 21 27 .778 9			AL	L G/	AMES					12	2-8			9-3			1-3			2-2							
## Player GP GS Min Avg FG			C0	NFE	REN	CE				1	-6			1-3			0-3		0	00-0							
## Player GP GS Min Avg FG FGA Pct 3FG FGA Pct 3FG FGA Pct STG FTA Pct Off Def Tot Avg PFFO A TO Blk Stl Pts 3 Adou Thiero 19 539 28.4 107 187 .572 7 31 .226 85 121 .02 37 81 118 6.2 48 1 36 35 18 35 306 2 Boogie Fland 18 612 34.0 92 235 .391 35 96 .365 52 62 .839 9 53 62 .34.3 32 0 10 103 28 1 27 271 21 D.J. Wagner 20 20 686 34.3 79 191 .414 24 73 .329 21 23 .913 14 50 64 .36 38 0 25 .11 21 17 160			NO	N-C	ONFI	ERENC	Έ			1	1-2			8-0			1-0			2-2							
## Player GP GS Min Avg FG FGA Pct 3FG FGA Pct 3FG FGA Pct STG FTA Pct Off Def Tot Avg PFFO A TO Blk Stl Pts 3 Adou Thiero 19 539 28.4 107 187 .572 7 31 .226 85 121 .02 37 81 118 6.2 48 1 36 35 18 35 306 2 Boogie Fland 18 612 34.0 92 235 .391 35 96 .365 52 62 .839 9 53 62 .34.3 32 0 10 103 28 1 27 271 21 D.J. Wagner 20 20 686 34.3 79 191 .414 24 73 .329 21 23 .913 14 50 64 .36 38 0 25 .11 21 17 160							• 1	ΟΤΑ	•	•	3-P	TS •				• R	FBO	UND)S •			1					
3 Adou Thiero 19 19 539 28.4 107 187 .572 7 31 .226 85 121 .702 37 81 118 6.2 48 1 36 35 18 35 306 2 Boogie Fland 18 18 612 34.0 92 235 .391 35 96 .365 52 62 .839 9 53 62 3.4 32 0 103 28 1 27 271 21 D.J. Wagner 20 20 686 34.3 79 191 .414 24 73 .329 21 27 .778 9 55 64 .32 32 0 56 38 0 25 31 2 110 .44 24 73 .329 21 23 .913 14 50 64 .36 38 0 25 31 2 17 160 44 Zvonimir Ivisic 19 6 325 17.7 18	##	Player	GP	GS	Min	Avq							FT	FTA	Pct					PF	FO	Α	то	Blk	Stl	Pts	Avq
21 D.J. Wagner 20 686 34.3 79 191 .414 24 73 .329 21 27 .778 9 55 64 3.2 32 0 56 38 2 21 203 1 Johnell Davis 18 13 529 29.4 55 145 .379 29 92 .315 21 23 .913 14 50 64 3.6 38 0 25 31 2 17 160 44 Zvonimir lvisic 19 6 325 17.1 51 107 .477 26 64 .406 13 20 .650 16 55 71 3.7 0 16 15 6 7 134 4 Trevon Brazile 18 4 323 17.9 46 69 .667 7 19 .368 15 28 .56 28 4 4.7 41 0 15 18 25 14 114 9 Jonas Aidoo		-					107	187		7			85	121				118	6.2	48	1	36					
1 Johnell Davis 18 13 529 29.4 55 145 .379 29 92 .315 21 23 .913 14 50 64 3.6 38 0 25 31 2 17 160 44 Zvonimir Ivisic 19 6 325 17.1 51 107 .477 26 64 .406 13 20 .650 16 55 71 3.7 0 16 29 34 10 141 11 Karter Knox 20 8 373 18.7 43 111 .387 17 61 .279 31 38 .816 13 47 60 3.0 32 0 16 15 6 7 134 4 Trevon Brazile 18 4 323 17.9 46 69 .667 7 19 .368 15 28 .536 26 58 84 4.7 41 0 15 18 27 17 21 9 101 24 <td>2</td> <td>Boogie Fland</td> <td>18</td> <td>18</td> <td>612</td> <td>34.0</td> <td>92</td> <td>235</td> <td>.391</td> <td>35</td> <td>96</td> <td>.365</td> <td>52</td> <td>62</td> <td>.839</td> <td>9</td> <td>53</td> <td>62</td> <td>3.4</td> <td>32</td> <td>0</td> <td>103</td> <td>28</td> <td>1</td> <td>27</td> <td>271</td> <td>15.1</td>	2	Boogie Fland	18	18	612	34.0	92	235	.391	35	96	.365	52	62	.839	9	53	62	3.4	32	0	103	28	1	27	271	15.1
44 Zvonimir Ivisic 19 6 325 17.1 51 107 .477 26 64 .406 13 20 .650 16 55 71 3.7 0 16 29 34 10 141 11 Karter Knox 20 8 373 18.7 43 111 .387 17 61 .279 31 38 .816 13 47 60 3.0 32 0 16 15 6 7 134 4 Trevon Brazile 18 4 323 17.9 46 69 .667 7 19 .368 15 28 .536 26 58 84 4.7 41 0 15 18 25 14 114 9 Jonas Aidoo 17 12 303 1.7.8 42 76 .553 0 5 .000 17 29 .586 24 53 .77 4.5 18 0 7 17 21 9 101 24	21	D.J. Wagner	20	20	686	34.3	79	191	.414	24	73	.329	21	27	.778	9	55	64	3.2	32	0	56	38	2	21	203	10.2
11 Karter Knox 20 8 373 18.7 43 111 .387 17 61 .279 31 38 .816 13 47 60 3.0 32 0 16 15 6 7 134 4 Trevon Brazile 18 4 323 17.9 46 69 .667 7 19 .368 15 28 .536 26 58 84 4.7 41 0 15 18 25 14 114 9 Jonas Aidoo 17 12 303 17.8 42 76 .553 0 5 .000 17 29 .586 24 53 77 4.5 18 0 7 17 21 9 101 24 Billy Richmond III 20 0 289 14.5 38 67 .567 0 3 .000 1 15 35 50 2.5 40 1 16 15 6 12 89 5 Casmir Chavis 1	1	Johnell Davis	18	13	529	29.4	55	145	.379	29	92	.315	21	23	.913	14	50	64	3.6	38	0	25	31	2	17	160	8.9
4 Trevon Brazile 18 4 323 17.9 46 69 .667 7 19 .368 15 28 .536 26 58 84 4.7 41 0 15 18 25 14 114 9 Jonas Aidoo 17 12 303 17.8 42 76 .553 0 5 .000 17 29 .586 24 53 77 4.5 18 0 7 17 21 9 101 24 Billy Richmond III 20 0 289 14.5 38 67 .567 0 3 .000 13 21 .619 15 35 50 2.5 40 1 16 15 6 12 89 5 Casmir Chavis 1 0 6 6.0 1 3 .333 0 1 .000 0 .000 1 1 0 0 0 0 0 2 2 Karee Karee Karee Karee Karee	44	Zvonimir Ivisic	19	6	325	17.1	51	107	.477	26	64	.406	13	20	.650	16	55	71	3.7	37	0	16	29	34	10	141	7.4
9 Jonas Aidoo 17 12 303 17.8 42 76 .553 0 5 .000 17 29 .586 24 53 77 4.5 18 0 7 17 21 9 101 24 Billy Richmond III 20 0 289 14.5 38 67 .567 0 3 .000 13 21 .619 15 35 50 2.5 40 1 16 15 6 12 89 5 Casmir Chavis 1 0 6 6.0 1 3 .333 0 0 .000 0 0.00 0 1 1 1.0 0 0 0 0 2 14 Ayden Kelley 2 0 4 2.0 1 3 .333 0 1 .000 0 0.000 1 0 1 0.0 0 2 2 25 Kareem Watkins 3 0 5 1.000 0 0 0 0	11	Karter Knox	20	8	373	18.7	43	111	.387	17	61	.279	31	38	.816	13	47	60	3.0	32	0	16	15	6	7	134	6.7
24 Billy Richmond III 20 0 289 14.5 38 67 .567 0 3 .000 13 21 .619 15 35 50 2.5 40 1 16 15 6 12 89 5 Casmir Chavis 1 0 6 6.0 1 3 .333 0 0 .000 0 0 0 1 1 1.0 0 0 1 0 0 1 0 0 1 0 0 1 0 0 1 0 0 0 0 0 0 1 1 1.0 0 0 0 0 2 14 Ayden Kelley 2 0 4 2.0 1 3 .333 0 1 .000 0 .000 0 .000 1 0 1 0 0 0 0 0 0 0 0 0 0 0 0 0 0 0 0 0 0 0	4		18	4			46	69	.667	7	19	.368	15		.536	26	58	84	4.7		0	15	18	25	14		
5 Casmir Chavis 1 0 6 6.0 1 3 .333 0 0 .000 0 0 1 1 1.0 0 0 1 0 0 1 0 0 1 0 0 1 0 0 1 0 0 1 0 0 0 0 0 0 1 1 1.0 0 0 1 0 0 0 0 0 0 0 0 0 0 0 0 1 0 1 1 1.0 0	9	Jonas Aidoo	17	12	303	17.8	42	76	.553	0	5	.000	17	29	.586	24	53	77	4.5	18	0	7	17	21	9	101	5.9
14 Ayden Kelley 2 0 4 2.0 1 3 .333 0 1 .000 0 0.000 1 0 1 0.5 0 0 0 0 0 2 25 Kareem Watkins 3 0 5 1.7 0 0 .000 0 0 0 0 1 1 0.3 0 1 0			20	0	289	14.5	38	67	.567	0	3	.000	13	21	.619	15	35	50	2.5	40	1	16	15	6	12	89	4.5
25 Kareem Watkins 3 0 5 1.7 0			1	0	6	6.0	1	3	.333	0	0	.000	0	0	.000	0	1	1	1.0	0	0	0	1	0	0	2	2.0
8 Melo Sanchez 2 0 3 1.5 0 1 .000 0	14	Ayden Kelley	2	0	4	2.0	1	3		0	1	.000	0	0		1	0	1	0.5	0	0	0	0	0	0	2	1.0
0 Jaden Karuletwa 2 0 3 1.5 0 1 .000 0 <td>25</td> <td>Kareem Watkins</td> <td>3</td> <td>0</td> <td>5</td> <td>1.7</td> <td>0</td> <td>0</td> <td>.000</td> <td>0</td> <td>0</td> <td>.000</td> <td>0</td> <td>0</td> <td>.000</td> <td>0</td> <td>1</td> <td>1</td> <td>0.3</td> <td>0</td> <td>0</td> <td>1</td> <td>0</td> <td>0</td> <td>0</td> <td>0</td> <td>0.0</td>	25	Kareem Watkins	3	0	5	1.7	0	0	.000	0	0	.000	0	0	.000	0	1	1	0.3	0	0	1	0	0	0	0	0.0
TEAM 20 555 1196 .464 145 446 .325 268 369 .726 198 520 718 35.9 319 2 291 230 115 152 1523	8	Melo Sanchez	2	0	3	1.5	0	1		0	1	.000	0	0	.000	0	0	0	0.0	0	0	0	0	0	0	0	0.0
The Hogs	0	Jaden Karuletwa	2	0	3	1.5	0	1	.000	0	0	.000	0	0	.000	0	0	0	0.0	1	0	0	0	0	0	0	0.0
																	• •	65		-			3			•	
Opponents 20 483 1173 412 151 479 315 245 342 716 200 483 683 34 2 326 10 233 262 54 135 1362		The Hogs	20				555	1196	.464	145	446		268	369		198	520		35.9		_			115	152	1523	76.2
		Opponents	20				483	1173	.412	151	479	.315	245	342	.716	200	483	683	34.2	326	10	233	262	54	135	1362	68.1

Team Statistics		ARK	(OPP
SCORING		1523	}	1362
Points per game		76.2		68.1
Scoring margin		+8.1		-
FIELD GOALS-ATT		555-11	96	483-1173
Field goal pct		.464		.412
3 POINT FG-ATT		145-44		151-479
3-point FG pct		.325		.315
3-pt FG made per game		7.3		7.6
FREE THROWS-ATT		268-36		245-342
Free throw pct		.726		.716
F-Throws made per game		13.4		12.3
REBOUNDS		718		683
Rebounds per game		35.9		34.2
Rebounding margin		+1.8		-
ASSISTS		291		233
Assists per game		14.6		11.7
TURNOVERS		230		262
Turnovers per game		11.5		13.1
Turnover margin		+1.6		-
Assist/turnover ratio		1.3		0.9
STEALS		152		135
Steals per game		7.6		6.8
BLOCKS		115		54
Blocks per game		5.8	•	2.7
ATTENDANCE		23040		98098
Home games-Avg/Game		12-192	00	4-12951
Neutral site-Avg/Game		-		4-11574
SCORE BY PERIODS:	1st	2nd	Total	
Arkansas	737	786	1523	
Opponents	703	659	1362	

		Ark.				
	Date	Rank	Opponent	Result	Score	Attend
	11/06/24	16/16	LISPCOMB	W	76-60	19200
۸	11/09/24	16/16	vs 8/8 Baylor	L	67-72	10207
	11/13/24	18/21	TROY	W	65-49	19200
	11/18/24	20/24	PACIFIC	W	91-72	19200
	11/22/24	20/24	LITTLE ROCK	W	79-67	19200
	11/25/24	19/21	UMES	W	109-35	19200
@	11/28/24	19/21	vs Illinois	L	77-90	5707
%	12/03/24	RV/RV	at Miami (FL)	W	76-73	6389
	12/07/24	RV/RV	UTSA	W	75-60	19200
!	12/10/24	RV/RV	vs 14/14 Michigan	W	89-87	14846
&	12/14/24	RV/RV	vs Central Arkansas	W	82-57	15535
	12/21/24	RV/RV	N.C. A&T	W	95-67	19200
	12/30/24	23/RV	OAKLAND	W	92-62	19200
*	01/04/25	23/RV	at 1/1 Tennessee	L	52-76	21678
*	01/08/25	RV/RV	23/22 OLE MISS	L	66-73	19200
*	01/11/25	RV/RV	8/8 FLORIDA	L	63-71	19200
*	01/14/25	-/-	at LSU	L	74-78	8675
*	01/18/25	-/-	RV/RV at Missouri	L	65-83	15061
*	01/22/25	-/-	RV/RV GEORGIA	W	68-65	19200
*	01/25/25	-/-	-/RV OKLAHOMA	L	62-65	19200

* = SEC game || ^ played in Dallas (American Airlines Center) | @ - played in Kansas City (T-Mobile Center) |
 % - SEC/ACC Challenge | ! - Jimmy V Classic (New York - Madison Square Gardner) |
 & - played in North Little Rock (Simmons Bank Arena) | ^ - SEC Tournament (Nashville, Tenn. - Bridgestone Arena) |

ARKANSAS RAZORBACKS 2024-25 SEASON STATISTICS • ALL GAMES

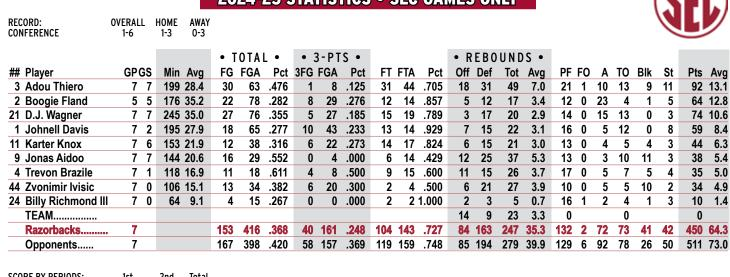


RECORD:	OVERALL	HOME	AWAY	NEUT																				
ALL GAMES	12-8	9-3	<u>AWA1</u> 1-3	2-																				
CONFERENCE	1-6	1-3	0-3	0-																				
NON-CONFERENCE	11-2	8-0	1-0	2-																				
				• 1	OTA	L •	• 3	3 - P T	S •				• R	EBO	UND	S •								
## Player	GPGS	Min	Avg	FG	FGA	Pct	3FG	FGA	Pct	FT	FTA	Pct	Off	Def	Tot	Avg	PF	FO	Α	то	Blk	St	Pts	Avg
3 Adou Thiero	19 19	539	28.4	107	187	.572	7	31	.226	85	121	.702	37	81	118	6.2	48	1	36	35	18	35	306	16.1
2 Boogie Fland	18 18	612	34.0	92	235	.391	35	96	.365	52	62	.839	9	53	62	3.4	32	0	103	28	1	27	271	15.1
21 D.J. Wagner	20 20	686	34.3	79	191	.414	24	73	.329	21	27	.778	9	55	64	3.2	32	0	56	38	2	21	203	10.2
1 Johnell Davis	18 13	529	29.4	55	145	.379	29	92	.315	21	23	.913	14	50	64	3.6	38	0	25	31	2	17	160	8.9
44 Zvonimir Ivisic	19 6	325	17.1	51	107	.477	26	64	.406	13	20	.650	16	55	71	3.7	37	0	16	29	34	10	141	7.4
11 Karter Knox	20 8	373	18.7	43	111	.387	17	61	.279	31	38	.816	13	47	60	3.0	32	0	16	15	6	7	134	6.7
4 Trevon Brazile	18 4	323	17.9	46	69	.667	7	19	.368	15	28	.536	26	58	84	4.7	41	0	15	18	25	14	114	6.3
9 Jonas Aidoo	17 12	303	17.8	42	76	.553	0	5	.000	17	29	.586	24	53	77	4.5	18	0	7	17	21	9	101	5.9
24 Billy Richmond III	20 0	289	14.5	38	67	.567	0	3	.000	13	21	.619	15	35	50	2.5	40	1	16	15	6	12	89	4.5
5 Casmir Chavis	1 0	6	6.0	1	3	.333	0	0	.000	0	0	.000	0	1	1	1.0	0	0	0	1	0	0	2	2.0
14 Ayden Kelley	20	4	2.0	1	3	.333	0	1	.000	0	0	.000	1	0	1	0.5	0	0	0	0	0	0	2	1.0
25 Kareem Watkins	30	5	1.7	0	0	.000	0	0	.000	0	0	.000	0	1	1	0.3	0	0	1	0	0	0	0	0.0
8 Melo Sanchez	20	3	1.5	0	1	.000	0	1	.000	0	0	.000	0	0	0	0.0	0	0	0	0	0	0	0	0.0
0 Jaden Karuletwa	20	3	1.5	0	1	.000	0	0	.000	0	0	.000	0	0	0	0.0	1	0	0	0	0	0	0	0.0
TEAM													34	31	65	3.3	0			3			0	
Arkansas	20			555	1196	.464	145	446	.325	268	369	.726	198	520	718	35.9	319	2	291	230	115	152	1523	76.2
Opponents	20			483	1173	.412	151	479	.315	245	342	.716	200	483	683	34.2	326	10	233	262	54	135	1362	68.1
SCORE BY PERIODS:	1st	2nd	Total																					
	707	204	4500																					

Arkansas	737	786	1523
Opponents	703	659	1362
DEADBALL REBOUNDS:	0FF	DEF	TOTAL
Arkansas	49	14	63
Opponents	53	11	64

ARKANSAS RAZORBACKS

2024-25 STATISTICS • SEC GAMES ONLY



SCORE BY PERIODS:	1st	2nd	Total	
Arkansas	213	237	450	
Opponents	262	249	511	
DEADBALL REBOUNDS:	0FF	DEF	TOTAL	
Arkansas	24	4	28	
Opponents	19	0	19	

2024-25 ARKANSAS RAZORBACKS GAME HIGHS AND LEADERS

Opponent	DATE	SCORE	RESULT	POINTS	REBOUNDS	ASSISTS	STEALS	BLOCKED SHOTS
IPSCOMB	11/06/24	76-60	W	17-Boogie Fland	8-Trevon Brazile	3-Boogie Fland	3-Adou Thiero	3-Zvonimir Ivisic
vs Baylor	11/09/24	67-72	L	24-Adou Thiero	6-Adou Thiero	7-Boogie Fland	1-Trevon Brazile Adou Thiero Boogie Fland Zvonimir Ivisic D.J. Wagner	2-Adou Thiero
TROY	11/13/24	65-49	W	19-Zvonimir Ivisic Adou Thiero	7-Adou Thiero	7-Boogie Fland	4-D.J. Wagner	5-Zvonimir Ivisic
PACIFIC	11/18/24	91-72	W	23-Adou Thiero	6-Adou Thiero Johnell Davis	5-D.J. Wagner	4-Boogie Fland Adou Thiero	3-Zvonimir Ivisic
LITTLE ROCK	11/22/24	79-67	W	23-Adou Thiero	8-Adou Thiero	7-Boogie Fland	6-Adou Thiero	2-Zvonimir Ivisic Adou Thiero
UMES	11/25/24	109-35	W	21-Karter Knox	9-Billy Richmond III	6-Boogie Fland	4-Adou Thiero	3-Zvonimir Ivisic
vs Illinois	11/28/24	77-90	L	26-Adou Thiero	6-Zvonimir Ivisic Adou Thiero	6-Johnell Davis	2-Billy Richmond III Zvonimir Ivisic Johnell Davis	2-Zvonimir Ivisic
at Miami (FL)	12/03/24	76-73	W	18-Boogie Fland	5-Trevon Brazile Johnell Davis	6-Boogie Fland	2-D.J. Wagner Johnell Davis	2-Zvonimir Ivisic
UTSA	12/07/24	75-60	W	26-Adou Thiero	10-Adou Thiero	7-Boogie Fland	1-Boogie Fland Karter Knox Trevon Brazile D.J. Wagner Jonas Aidoo	2-Jonas Aidoo
vs Michigan	12/10/24	89-87	W	20-Boogie Fland	7-Jonas Aidoo	7-Boogie Fland	3-Trevon Brazile	2-Jonas Aidoo
vs Central Arkansas	12/14/24	82-57	W	16-Boogie Fland	7-Trevon Brazile	9-Boogie Fland	5-Boogie Fland	5-Trevon Brazile
N.C. A&T	12/21/24	95-67	W	17-Jonas Aidoo	11-Jonas Aidoo	11-Boogie Fland	2-Billy Richmond III	3-Jonas Aidoo Trevon Brazile
OAKLAND	12/30/24	92-62	W	24-Boogie Fland	8-Trevon Brazile	6-Adou Thiero Boogie Fland	3-Adou Thiero	6-Trevon Brazile
at Tennessee	01/04/25	52-76	L	17-D.J. Wagner	5-Jonas Aidoo Adou Thiero	3-Adou Thiero Boogie Fland D.J. Wagner	3-Boogie Fland	3-Jonas Aidoo Zvonimir Ivisic
DLE MISS	01/08/25	66-73	L	17-Adou Thiero	9-Adou Thiero	5-Boogie Fland	2-Adou Thiero	1-Trevon Brazile Jonas Aidoo Adou Thiero Karter Knox
FLORIDA	01/11/25	63-71	L	17-Adou Thiero	9-Jonas Aidoo	4-Boogie Fland	3-Trevon Brazile	3-Jonas Aidoo
at LSU	01/14/25	74-78	L	19-Boogie Fland	10-Adou Thiero Jonas Aidoo	5-Boogie Fland	2-Adou Thiero	4-Jonas Aidoo
at Missouri	01/18/25	65-83	L	14-Zvonimir Ivisic	10-Zvonimir Ivisic	6-Boogie Fland	2-Zvonimir Ivisic	3-Adou Thiero Zvonimir Ivisic
GEORGIA	01/22/25	68-65	W	17-Adou Thiero	11-Adou Thiero	3-D.J. Wagner	3-Johnell Davis	1-Adou Thiero
OKLAHOMA	01/25/25	62-65	L	18-Johnell Davis	6-Zvonimir Ivisic	5-D.J. Wagner	4-Johnell Davis	3-Zvonimir Ivisic

LED TEAM II (includin		LED TEAM IN (including		LED TEAM IN (includin		LED TEAM IN (including		LED TEAM (includir	
Thiero Fland Ivisic Davis Aidoo Wagner Knox	9 6 2 1 1 1 1	Thiero Aidoo Brazile Ivisic Davis Richmond	10 5 4 3 2 1	Fland Wagner Thiero Davis	16 16 4 2 1	Thiero Fland Wagner Davis Brazile Ivisic Richmond	8 6 4 3 3 2	Ivisic Aidoo Thiero Brazile Knox	10 7 5 4 1
						Knox Brazile Aidoo	1 1 1		

2024-25 RAZORBACK GAME-BY-GAME STATISTICS

				• T()TAL •		• 3-P	TRS •					•	REBO	UNDS	•							
Opponent	Date	Score	W/L	FG	FGA	Pct	3FG	FGA	Pct	FT	FTA	Pct	Off	Def	Tot	Avg	PF	Α	T0	Blk	Stl	Pts	Avg
LIPSCOMB	11/06/24	76-60	W	34	63	.540	4	19	.211	4	7	.571	6	29	35	35.Ŏ	11	10	12	5	11	76	76.Ŏ
vs Baylor	11/09/24	67-72	L	24	58	.414	5	20	.250	14	17	.824	12	25	37	36.0	19	13	11	6	5	67	71.5
TROY	11/13/24	65-49	W	24	56	.429	10	23	.435	7	14	.500	9	21	30	34.0	11	14	14	11	16	65	69.3
PACIFIC	11/18/24	91-72	W	31	52	.596	9	21	.429	20	25	.800	3	27	30	33.0	14	17	15	3	10	91	74.8
LITTLE ROCK	11/22/24	79-67	W	25	53	.472	7	24	.292	22	27	.815	8	30	38	34.0	20	12	19	4	15	79	75.6
UMES	11/25/24	109-35	W	40	72	.556	15	34	.441	14	17	.824	9	40	49	36.5	10	23	4	5	9	109	81.2
vs Illinois	11/28/24	77-90	L	28	58	.483	5	17	.294	16	27	.593	10	21	31	35.7	20	12	11	2	7	77	80.6
at Miami (FL)	12/03/24	76-73	W	30	62	.484	11	23	.478	5	9	.556	9	24	33	35.4	14	17	11	2	7	76	80.0
UTSA	12/07/24	75-60	W	28	53	.528	5	15	.333	14	19	.737	9	29	38	35.7	7	15	15	5	5	75	79.4
vs Michigan	12/10/24	89-87	W	33	66	.500	9	23	.391	14	22	.636	12	22	34	35.5	17	16	14	3	8	89	80.4
vs Central Arkansas	12/14/24	82-57	W	33	55	.600	9	20	.450	7	9	.778	7	29	36	35.5	13	23	12	9	5	82	80.5
N.C. A&T	12/21/24	95-67	W	37	74	.500	6	24	.250	15	19	.789	14	33	47	36.5	16	26	6	9	4	95	81.8
OAKLAND	12/30/24	92-62	W	35	58	.603	10	22	.455	12	14	.857	6	27	33	36.2	15	21	13	10	8	92	82.5
at Tennessee	01/04/25	52-76	Ļ	20	53	.377	6	29	.207	6	13	.462	9	20	29	35.7	19	9	15	10	8	52	80.4
OLE MISS	01/08/25	66-73	L	22	59	.373	5	23	.217	17	24	.708	8	27	35	35.7	18	12	6	4	2	66	79.4
FLORIDA	01/11/25	63-71	L	18	60	.300	3	16	.188	24	35	.686	15	24	39	35.9	21	10	8	8	6	63	78.4
at LSU	01/14/25	74-78	L	27	69	.391	9	20	.450	11	13	.846	17	20	37	35.9	19	12	12	6	6	74	78.1
at Missouri	01/18/25	65-83	L	28	63	.444	5	23	.217	4	8	.500	10	28	38	36.1	18	13	13	8	5	65	77.4
GEORGIA	01/22/25	68-65	W	18	58	.310	3	23	.130	29	34	.853	18	22	40	36.3	23	6	10	1	8	68	76.9
OKLAHOMA	01/25/25	62-65	L	20	54	.370	9	27	.333	13	16	.813	7	22	29	35.9	14	10	9	4	7	62	76.2
Arkansas		1523		555	1196	.464	145	446	.325	268	369	.726	198	520	718	35.9	319	291	230	115	152	1523	76.2
Opponents		1362		483	1173	.412	151	479	.315	245	342	.716	200	483	683	34.2	326	233	262	54	135	1362	68.1

Games played: 20 Points/game: 76.2 FG Pct: 46.4 3FG Pct: 32.5 FT Pct: 72.6

Rebounds/game: 35.9 Assists/game: 14.6 Turnovers/game: 11.5 Assist/turnover ratio: 1.3 Steals/game: 7.6 Blocks/game: 5.8

2023-24 OPPONENT GAME-BY-GAME STATISTICS

				• TC	TAL •		• 3-P	TRS •					•	REBO	UNDS	•							
Opponent	Date	Score	W/L	FG	FGA	Pct	3FG	FGA	Pct	FT	FTA	Pct	Off	Def	Tot	Avg	PF	Α	TO	Blk	Stl	Pts	Avg
LIPSCOMB	11/06/24	76-60	W	22	58	.379	9	27	.333	7	9	.778	5	24	29	29.Ŏ	12	8	19	1	8	60	60.Ŏ
vs Baylor	11/09/24	67-72	L	27	58	.466	7	24	.292	11	17	.647	9	23	32	30.5	16	12	8	1	6	72	66.0
TROY	11/13/24	65-49	W	21	55	.382	3	19	.158	4	7	.571	13	24	37	32.7	16	12	24	5	8	49	60.3
PACIFIC	11/18/24	91-72	W	24	60	.400	12	35	.343	12	13	.923	8	20	28	31.5	20	14	17	0	10	72	63.2
LITTLE ROCK	11/22/24	79-67	W	22	59	.373	6	22	.273	17	23	.739	13	23	36	32.4	19	13	19	1	7	67	64.0
UMES	11/25/24	109-35	W	14	61	.230	4	26	.154	3	8	.375	7	23	30	32.0	9	3	19	1	4	35	59.2
vs Illinois	11/28/24	77-90	L	30	57	.526	15	31	.484	15	22	.682	6	28	34	32.3	22	16	11	4	7	90	63.6
at Miami (FL)	12/03/24	76-73	W	29	60	.483	9	29	.310	6	8	.750	8	25	33	32.4	12	14	11	4	3	73	64.8
UTSA	12/07/24	75-60	W	24	59	.407	7	24	.292	5	5′	1.000	4	18	22	31.2	17	7	9	4	8	60	64.2
vs Michigan	12/10/24	89-87	W	34	59	.576	8	18	.444	11	18	.611	8	24	32	31.3	19	18	17	2	7	87	66.5
vs Central Arkansas	12/14/24	82-57	W	18	54	.333	7	28	.250	14	18	.778	6	16	22	30.5	9	8	9	1	6	57	65.6
N.C. A&T	12/21/24	95-67	W	27	75	.360	4	22	.182	9	17	.529	17	24	41	31.3	13	7	8	1	5	67	65.8
OAKLAND	12/30/24	92-62	W	24	60	.400	2	17	.118	12	18	.667	11	17	28	31.1	13	9	13	3	6	62	65.5
at Tennessee	01/04/25	52-76	L	27	69	.391	10	26	.385	12	15	.800	24	27	51	32.5	16	18	13	1	10	76	66.2
OLE MISS	01/08/25	66-73	L	23	50	.460	9	23	.391	18	28	.643	6	30	36	32.7	21	13	5	2	5	73	66.7
FLORIDA	01/11/25	63-71	L	25	64	.391	8	28	.286	13	20	.650	16	33	49	33.8	23	13	10	7	4	71	66.9
at LSU	01/14/25	74-78	L	22	55	.400	8	22	.364	26	28	.929	12	27	39	34.1	11	10	15	11	8	78	67.6
at Missouri	01/18/25	65-83	L	29	63	.460	11	23	.478	14	19	.737	11	28	39	34.3	14	20	9	0	10	83	68.4
GEORGIA	01/22/25	68-65	W	20	46	.435	5	14	.357	20	29	.690	8	22	30	34.1	26	7	13	3	7	65	68.3
OKLAHOMA	01/25/25	62-65	L	21	51	.412	7	21	.333	16	20	.800	8	27	35	34.2	18	11	13	2	6	65	68.1
Opponents		1362		483	1173	.412	151	479	.315	245	342	.716	200	483	683	34.2	326	233	262	54	135	1362	68.1
Arkansas		1523		555	1196	.464	145	446	.325	268	369	.726	198	520	718	35.9	319	291	230	115	152	1523	76.2

Games played: 20 Points/game: 68.1 FG Pct: 41.2 3FG Pct: 31.5 FT Pct: 71.6

Rebounds/game: 34.2 Assists/game: 11.7 Turnovers/game: 13.1 Assist/turnover ratio: 0.9 Steals/game: 6.8 Blocks/game: 2.7

ARKANSAS RAZORBACKS 2024-25 GAME-BY-GAME POINTS-ASSISTS-REBOUNDS

				0	1	2	3	4	5	8	9	11	14	21	24	25	44	45
Opponent	Date	Score	WL	Karuletwa	Davis	Fland	Thiero	Brazile	Chavis	Sanchez	Aidoo	Knox	Kelley	Wagner	Richmond	Watkins	lvisic	Blake
LIPSCOMB	11/06/24	76-60	W	DNP-Inj	15-6-1	17-3-3	8-4-1	6-8-1	DNP	DNP	2-3-0	5-2-0	DNP	7-2-2	4-2-2	DNP	12-3-0	DNP-Inj
vs Baylor	11/09/24	67-72	L	DNP-Inj	8-3-1	17-5-7	24-6-2	4-3-1	DNP	DNP	0-1-0	0-4-1	DNP	8-4-1	4-2-0	DNP	2-5-0	DNP-Inj
TROY	11/13/24	65-49	W	DNP-Inj	7-5-0	12-0-7	19-7-1	4-5-0	DNP	DP	0-0-0	0-2-0	DNP	0-2-5	4-3-1	DNP	19-2-0	DNP-Inj
PACIFIC	11/18/24	91-72	W	DNP-Inj	8-6-1	20-3-3	23-6-2	DNP-Inj	DNP	DNP	DNP-Inj	2-3-2	DNP	14-4-5	9-3-1	DNP	15-5-3	DNP-Inj
LITTLE ROCH	(11/22/24	79-67	W	DNP-Inj	2-3-2	21-4-7	23-8-0	DNP-Inj	DNP	DNP	DNP-Inj	6-4-1	DNP	11-5-1	6-6-1	DNP	10-3-0	DNP-Inj
UMES	11/25/24	109-35	W	DNP-Inj	16-6-4	16-5-6	11-4-5	2-1-1	2-1-0	0-0-0	DNP-Inj	21-6-1	0-1-0	13-6-3	14-9-1	0-1-0	14-6-2	DNP-Inj
vs Illinois	11/28/24	77-90	L	DNP-Inj	3-2-6	8-4-1	26-6-1	5-2-1	DNP	DNP	2-3-0	0-1-0	DNP	8-0-3	12-4-0	DNP	13-6-0	DNP-Inj
at Miami	12/03/24	76-73	W	DNP-Inj	12-5-0	18-4-6	7-4-5	6-5-0	DNP	DNP	4-2-0	2-1-0	DNP	14-2-5	2-2-0	DNP	11-2-1	DNP-Inj
UTSA	12/07/24	75-60	W	DNP-Inj	13-1-3	6-6-7	26-10-3	6-4-0	DNP	DNP	8-7-2	7-2-0	DNP	7-6-0	2-0-0	DNP	DNP-Inj	DNP-Inj
vs Michigan	12/10/24	89-87	W	DNP-Inj	6-4-1	20-1-7	13-4-0	15-6-1	DNP	DNP	11-7-0	5-3-0	DNP	16-3-5	0-0-0	DNP	3-1-2	DNP-Inj
vs UCA	12/14/24	82-57	W	0-0-0	11-1-1	16-5-9	DNP-III	11-7-1	DNP	0-0-0	13-4-0	14-4-3	DNP	13-1-6	4-5-1	0-0-0	0-6-2	DNP-Inj
NCA&T	12/21/24	95-67	W	0-0-0	DNP-Inj	12-3-11	14-4-0	11-9-3	DNP	DNP	17-11-2	11-4-2	2-0-0	10-4-3	10-5-3	0-0-1	8-3-1	DNP-Inj
OAKLAND	12/30/24	92-62	W	DNP	DNP-Inj	24-2-6	20-6-6	9-8-1	DNP	DNP	6-2-0	17-3-2	DNP	8-5-2	8-4-4	DNP	0-2-0	DNP-Inj
at Tennessee	01/04/25	52-76	L	DNP	0-2-0	12-3-3	6-5-3	2-2-0	DNP	DNP	4-5-0	6-0-0	DNP	17-2-3	2-2-0	DNP	3-3-0	DNP-Inj
OLE MISS	01/08/25	66-73	L	DNP	15-3-1	14-6-5	17-9-2	3-7-2	DNP	DNP	2-5-0	4-1-1	DNP	11-2-0	0-0-1	DNP	0-1-0	DNP-Inj
FLORIDA	01/11/25	63-71	L	DNP	0-3-0	15-3-4	17-3-0	7-6-0	DNP	DNP	11-9-2	4-4-1	DNP	9-4-3	0-1-0	DNP	0-3-0	DNP-Inj
at LSU	01/14/25	74-78	L	DNP	10-5-1	19-1-5	13-10-2	6-2-2	DNP	DNP	12-10-1	2-4-0	DNP	10-2-0	2-0-1	DNP	0-0-0	DNP-Inj
at Missouri	01/18/25	65-83	L	DNP	7-2-1	4-4-6	12-6-2	7-4-1	DNP	DNP	4-3-0	7-2-1	DNP	6-3-1	4-2-0	DNP	14-10-1	DNP-Inj
GEORGIA	01/22/25	68-65	W	DNP	9-4-2	DNP-Inj	17-11-1	7-3-0	DNP	DNP	5-4-0	13-6-0	DNP	8-3-3	2-0-0	DNP	7-4-0	DNP-Inj
OKLAHOMA	01/25/25	62-65	L	DNP	18-3-0	DNP-Inj	10-5-0	3-2-0	DNP	DNP	0-1-0	8-4-1	DNP	13-4-5	0-0-0	DNP	10-6-4	DNP-Inj

ARKANSAS RAZORBACKS 2024-25 STARTING LINEUPS

Date Opponent						1st SUB(S)	Outcome	RECORD BY	LINEUP:					RECORD BY	STAR	TER
Nov. 6 Lipscomb	Fland	Wagner	Davis	Thiero	lvisic	Brazile/Aidoo	W, 76-60	Fland	Wagner	Davis	Thiero	lvisic	4-2	Wagner	20	12-8
Nov. 9 vs Baylor	Fland	Wagner	Davis	Thiero	lvisic	Knox	L, 67-72	Fland	Wagner	Davis	Thiero	Brazile	2-0	Thiero	19	12-7
Nov. 13 Troy	Fland	Wagner	Davis	Thiero	Brazile	Knox	W, 65-49	Fland	Wagner	Davis	Thiero	Aidoo	2-0	Fland	18	11-7
Nov. 18 Pacific	Fland	Wagner	Davis	Thiero	lvisic	Richmond/Knox	W, 91-72	Fland	Wagner	Davis	Brazile	Aidoo	1-0	Davis	14	11-3
Nov. 22 Little Rock	Fland	Wagner	Davis	Thiero	lvisic	Knox	W, 79-67	Fland	Wagner	Knox	Thiero	Aidoo	2-4	Aidoo	12	6-6
Nov. 25 UMES	Fland	Wagner	Davis	Thiero	lvisic	Brazile/Richmond	W, 109-35	Fland	Wagner	Thiero	Brazile	Aidoo	0-1	Knox	8	3-5
Nov. 28 vs Illinois	Fland	Wagner	Davis	Thiero	lvisic	Richmond	L, 77-90	Wagner	Davis	Knox	Thiero	Aidoo	1-1	lvisic	6	4-2
Dec. 3 at Miami	Fland	Wagner	Davis	Thiero	Brazile	Aidoo	W, 76-73							Brazile	4	3-1
Dec. 7 UTSA	Fland	Wagner	Davis	Thiero	Aidoo	Knox/Brazile	W, 75-60									
Dec. 10 vs Michigan	Fland	Wagner	Davis	Thiero	Aidoo	Brazile	W, 89-87							RECORD BY	1ST S	UB
Dec. 14 vs UCA	Fland	Wagner	Davis	Brazile	Aidoo	Knox/Ivisic	W, 82-57							(includi	ng ties)
Dec. 21 NC A&T	Fland	Wagner	Knox	Thiero	Aidoo	Brazile/Ivisic	W, 95-67							Brazile	10	7-3
Dec. 30 Oakland	Fland	Wagner	Knox	Thiero	Aidoo	Brazile	W, 92-62							Knox	6	5-1
Jan. 4 at Tennessee	Fland	Wagner	Knox	Thiero	Aidoo	Davis/Richmond	L, 52-76							Davis	5	0-5
Jan. 8 Ole Miss	Fland	Wagner	Knox	Thiero	Aidoo	Brazile/Davis	L, 66-73							Richmond	5	2-3
Jan. 11 Florida	Fland	Wagner	Knox	Thiero	Aidoo	Brazile/Davis	L, 63-71							lvisic	4	3-1
Jan. 14 at LSU	Fland	Wagner	Knox	Thiero	Aidoo	Brazile/Davis/Ivisic	L, 74-78							Aidoo	2	2-0
Jan. 18 at Missouri	Fland	Wagner	Thiero	Brazile	Aidoo	Davis	L, 65-83									
Jan. 22 Georgia	Wagner	Davis	Knox	Thiero	Aidoo	lvisic/Brazile	W, 68-65									
Jan. 25 Oklahoma	Wagner	Davis	Knox	Thiero	Aidoo	Richmond	L, 62-65									

ARKANSAS RAZORBACKS 2024-25 SPECIALTY STATS (ARKANSAS/OPPONENT)

	Pts Off	Pts in	2nd	Fast		Lead			Best Ark		Best Opp	Ark	Орр	
Opponent	TO	Paint	Chance	Break	Bench	Chng	Ties	Ark Largest Lead	Run	Opp Largest Lead	Run	Led	Led	Gm Tied
LIPSCOMB	25/13	54 / 22	6/18	23 / 5	17 / 11	2	5	17 2:04 2nd	11-0	5 10:01 1st	11-0	30:50	5:25	3:45
vs Baylor	10 / 10	28 / 38	10 / 11	15/13	8/13	0	3		9-0	11 11:18 2nd	6-0		38:07	1:41
TROY	24 / 15	22 / 34	4/12	15/8	23 / 11	3	7	17 4:05 2nd	8-0	6 13:58 1st	5-0	16:59	16:47	6:40
PACIFIC	22/9	40 / 20	2/6	20 / 10	11 / 0	0	0	22 0:34 2nd	10-0		11-0	39:02		0:58
LITTLE ROCK	28 / 17	32 / 24	12 / 11	22 / 9	12 / 11	0	0	22 3:46 2nd	9-0		10-0	37:10		1:07
UMES	31/0	46 / 20	15/8	18/5	39 / 18	0	0	74 6:32 2nd	29-0		4-0	39:44	-	0:16
vs Illinois	11/9	42 / 28	18/9	16/9	19 / 19	0	0		6-0	17 1:01 1st	11-0		39:18	0:42
at Miami	11 / 17	36 / 30	11 / 8	9 / 11	19 / 28	1	2	3 1:47 2nd	8-0	11 7:33 1st	8-0	1:47	36:15	1:58
UTSA	18 / 12	40 / 22	13/0	12 / 13	15 / 11	4	6	16 4:59 2nd	11-0	8 0:25 1st	8-0	24:54	6:15	8:57
vs Michigan	21 / 17	42 / 46	12/9	10 / 4	23 / 24	4	2	18 10:15 2nd	12-0	15 6:27 1st	12-0	21:22	15:18	3:20
vs UCA	11/9	44 / 18	11 / 8	21/0	18 / 8	0	0	31 10:34 2nd	9-0		5-0	39:38		0:22
NC A&T	12/6	52 / 40	14 / 12	11 / 18	31 / 19	0	0	37 9:14 2nd	9-0		8-0	39:48		0:12
OAKLAND	21 / 11	38 / 42	8/2	28 / 10	17/6	7	7	30 0:26 2nd	11-0	2 19:08 1st	6-0	32:31	1:35	5:44
at Tennessee	6/13	22 / 26	10 / 16	8/3	7/9	4	3	3 16:13 1st	5-0	27 0:57 2nd	12-0	3:09	34:00	2:51
OLE MISS	6/4	28 / 26	15/7	4/8	18 / 12	1	3	9 16:19 1st	7-0	11 4:54 2nd	7-0	18:05	19:09	2:45
Florida	12/8	22 / 32	6/ 19	10 / 12	7 / 19	1	2	9 16:46 1st	7-0	11 9:21 2nd	11-0	8:03	30:00	1:57
at LSU	16/15	34 / 26	11 / 8	16 / 13	18/ 31	5	3	12 7:02 1st	12-0	9 6:07 2nd	14-0	22:27	12:45	4:48
at Missouri	4/13	42 / 32	10/13	6/16	32 / 23	1	0	2 19:39 1st	8-0	20 19:00 2nd	18-0	0:59	38:40	0:21
GEORGIA	14/ 18	26 / 26	33 / 16	10/3	16 / 14	3	4	3 0:00 2nd	7-0	15 16:40 2nd	8-0	0:29	36:48	2:44
OKLAHOMA	10 / 10	20 / 28	7 / 13	4/6	13 / 16	5	11	6 10:06 2nd	9-0	13 4:05 1st	8-0	11:14	22:28	6:18

BOLD INDICATES SEASON HIGHS ELACKEOX LARGEST UA LEAD IN A LOSS REDBOX INDICATES LARGEST UA DEFICIT

LAST TIME AN ARKANSAS PLAYER...

SCORING •

Scored 30 Points: 34 Khalif Battle at Kentucky (03/02/24) Scored 40 Points: 42 Khalif Battle vs Missouri (02/24/24) Scored 50 Points: 51 Rotnei Clarke vs. Alcorn State (11/13/09) RECORD: 51 Rotnei Clarke vs. Alcorn State (11/13/09)

• FIELD GOALS MADE •

Made 15 Field Goals: 15 (15-21) Rotnei Clarke vs. Alcorn State (11/13/09) Made 20 Field Goals: 20 (2-30) Dean Tolson vs. Texas A&M (03/02/74) RECORD: 20 (20-30) Dean Tolson vs. Texas A&M (03/02/74)

• FIELD GOALS ATTEMPTED •

Attempted 20 Field Goals: 20 (10-20) Tramon Mark at Kentucky (03/02/24) Attempted 25 Field Goals: 26 (11-26) JD Notae vs Mercer (11/09/21) RECORD: 30 (20-30) Dean Tolson vs. Texas A&M (03/02/74)

FIELD GOAL PERCENTAGE •

Shot 100% FG (Min. 8 att): 100% Moses Kingsley (8-8) at Missouri (01/12/16) RECORD (min 10 att): 100% Daryll Saulsberry (10-10) (01/14/75)

3-POINTERS MADE

Made 7 3-pointers: 8 (8-11) Mason Jones at Texas A&M (03/07/20) Made 10 3-pointers: 10 (10-13) by Isaiah Joe vs. FIU (12/01/18) Made 11-Plus 3-pointers: 13 (13-17) by Rotnei Clarke vs. Alcorn State (11/13/09) RECORD: 13 (13-17) by Rotnei Clarke vs. Alcorn State (11/13/09) (SEC record)

3-POINTERS ATTEMPTED •

Attempted 15 3-Pointers: 15 (6-15) Isaiah Joe at Texas A&M (03/07/20) Attempted 20 3-Pointers: 24 (10-24) Pat Bradley vs. North Texas (12/30/98) RECORD: 24 (10-24) Pat Bradley vs. North Texas (12/30/98) (SEC record)

• FREE THROWS MADE •

Made 10 Free Throws: 111 (11-13) Karter Knox vs Georgia (01/22/25) Made 15 Free Throws: 17 (17-18) Khalif Battle (03/02/24) Made 20 Plus Free Throws: 22 (22-24) Martin Terry vs. Texas A&M (01/22/72) RECORD: 22 (22-24) by Martin Terry vs. Texas A&M (01/22/72)

FREE THROWS ATTEMPTED •

Attempted 15 Free Throws: 18 (17-18) Khalif Battle at Kentucky (03/02/24) Attempted 20 Free Throws: 21 (12-21) Adou Thiero vs Illinois (11/28/24) Attempted 24 Plus Free Throws: 24 (22-24) Martin Terry vs. Texas A&M (01/22/72) RECORD: 24 (22-24) Martin Terry vs. Texas A&M (01/22/72)

FREE THROW PERCENTAGE •

Shot 94% FT (min 15 att): 94.4% (17-18) Khalif Battle at Kentucky (03/02/24) Shot 100% FT (min 10 att): 100% (11-11) Khalif Battle at Alabama (03/09/24) RECORD (min. 11 att): 9x - Best: Tommy Boyer (18-18) in 1963

REBOUNDS •

Grabbed 15-19 Rebounds: 17 Trevon Brazile vs Stanford (11/22/23) Grabbed 20-Plus Rebounds: 23 Nick Davis vs. Jackson State (11/21/97) RECORD: 23 by Nick Davis vs. Jackson State (11/21/97) Grabbed 10 Offensive Rebounds: 111 Justin Smith vs Oral Roberts (03/27/21)
 Grabbed 10 Defensive Rebounds: 14 Khi Mltchell & Devo Davis vs UNCG (12/06/22)

ASSISTS •

Had 10 Assists: 11 by Boogie Fland vs NC A&T (12/21/24) Had 15 Assists: 15 by Dontell Jefferson vs. Portland State (11/18/05) RECORD: 15 by Dontell Jefferson vs. Portland State (11/18/05)

STEALS •

Had 5 Steals: 5 Boogie Fland vs UCA (12/14/24) Had 6-7 Steals: 6 Adou Thiero vs Little Rock (11/22/24) Had 8-9 Steals: 8 JD Notae vs New Mexico State (03/19/22) RECORD: 9 by Robert Shepard at Arizona (12/06/92)

BLOCKED SHOTS •

Had 5 Blocks: 5 Trevon Brazile vs UCA (12/14/24 Had 6-9 Blocks: 7 Makhel Mitchell vs Texas A&M (01/31/23) Had 10 Blocks: 10 Steven Hill vs. Texas State (12/06/05) RECORD: 10 Steven Hill vs. Texas St. (12/06/05) & Oliver Miller vs. Texas (02/04/90)

• TURNOVERS •

Committed 5-9 Turnovers: 7 Zvonimir Ivisic vs Pacific (11/18/24) Committed 10 Plus Turnovers: 10 Courtney Fortson at South Carolina (02/21/09)

• MINUTES PLAYED •

40 Minutes (Regulation): 40:00 Khalif Battle vs South Carolina (03/14/24) 40+ Min w/OT: 42:17 Trevon Brazile & 40:24 Khalif Battle vs Vandy (03/13/24) 45+ Minutes: 2 vs Stanford (11/22/23) - Brazile (45:52) - Davis (45:14)

 MISCELLANEOUS • 2 Players Scored 20+ Pts In Same Game: Boogie Fland (24) and Adou Thiero (20) vs Oakland (12/30/24) 3 Players Scored 20+ Pts in Same Game: at Alabama (02/25/23) Nick Smith Jr. (24), Davonte Davis (21) and Ricky Council IV (20) 2 Players Scored 20+ Pts In Back-To-Back Gms: Nick Smith Jr. (26/24) & Ricky Council IV (22/20) vs Georgia (02/21/23) and at Alabama (02/25/23) vs Georgia (02/21/23) and at Anabana (02/23/23) 2 Players Scored 20+ Pts In 3 Straight: Mason Jones (41/20/21) & Isaiah Joe (20/21/24) vs Tulsa (12/14/19), Valpo (12/21/19) and Indiana (12/29/19) 8 Players Scored in Double Digits: Mississippi Valley State (11/25/20) Connor Vanover (25), Desi Sills (19), Moses Moody (16), Vance Jackson (15) Khalen Robinson (15), Justin Smith (13), JD Notae (13), Jalen Tate 12) Scored 20-Plus in 5+ Consecutive Gens: (7) Khalif Battle 42, 36, 34, 29, 22, 24, 20 (02/24 to 03/14/24) Scored 20 or More Points in 10-Plus Consecutive Games: (11) Todd Day 20, 23, 26, 26, 22, 31, 23, 21, 27, 21, 20 (12/01/90 to 01/12/91) Most Pts 4-Straight: 141 Khalif Battle 2024 - 43 vs MIZ (2/24), 36 vs VU (2/27), 34 at UK (3/2), 29 vs LSU (3/6) Consecutive Free Throws Made: 48 Ricky Medlock (20 gms; 12/21/74 to 03/04/75) Double-Double: Pts/Rebs: Adou Thiero (17 & 11) vs Georgia (01/22/25) Double-Double: Pts/Assists: Boogie Fland (12 & 11) vs CA&T (12/21/24) Two Players with Double-Double in Same Game: at LSU (01/14/25) Jonas Aidoo (12 pts & 10 rebs) and Adou Thiero (13 pts & 10 rebs) 5 Straight Double-Doubles: (7) Jaylin Williams 13 & 11 vs AUB); 22 & 10 at BAMA; 13 & 11 at MIZ; 13 & 16 vs TENN; 15 & 10 at FLA; 16 & 12 vs UK; 19 & 10 vs LSU 3+ Straight Double-Doubles in SEC: (5) Jaylin Williams (AUB/@Bama/@MIZ/TEN/@FLA/UK/LSU) Most Consecutive Double-Doubles: 9 Dean Tolson (1973-74) and 6 by Derek Hood (1998-99) Three Players with Double-Double in Same Game: vs Alabama (01/16/10) - Marshawn Powell 18 pts, 10 rebs), Mike Washington (17 pts, 13 rebs) and Courtney Fortson (12 pts, 10 assists) 5-Plus Assists in 5-Plus Consecutive Games: (6) Boogie Fland 6, 7, 7, 9, 11, 6 (12/03/24 thru 12/30/24) Had 10 or More Assists in Back-to-Back Games: Jalen Harris 10 vs. FIU (12/01/18) and 12 at Colorado State (12/05/18) Three-Plus Players with 5-Plus Assists in a Game: at Miami (12/03/24) Boogie Fland (6), Adou Thiero (5) and D.J. Wagner (5) Had 5 or More Steals in Back-to-Back Games: Ronnie Brewer 5 vs. Western Illinois (01/01/06) and 5 vs. Mississippi State (01/07/06) LAST TIME AN OPPONENT PLAYER... SCORING • Scored 30 Points: 33 Shawn East II vs Missouri (02/24/24) Scored 40 Points: 41 Wade Taylor IV vs Texas A&M (01/16/24) Scored 50 Points: 56 Oscar Robertson vs. Cincinnati (03/15/58) (most on record) • FIELD GOALS MADE • Made 15 Field Goals: 17 (17-24) Jodie Meeks vs. Kentucky (02/14/09) Made 20 Field Goals: 21 Oscar Robertson vs. Cincinnati (03/15/58) (most on record) • FIELD GOALS ATTEMPTED • Att 30 Field Goals: 32 (13-32) Wade Taylor IV vs Texas A&M (01/16/24) (record) Attempted 35 Field Goals: 36 Oscar Robertson vs. Cincinnati (03/15/58) (most on record) • FIELD GOAL PERCENTAGE • Shot 100% FG (Min. 7 att): Adam Wing (8-8) vs. Evansville (12/08/15) 3-POINTERS MADE Made 7 3-pointers: 7 (7-15) Tyler Hall vs. Montana State (11/21/18) Made 10 3-pointers: 10 (10-19) Lance Weems at Auburn (01/06/96) 3-POINTERS ATTEMPTED • Attempted 15 3-pointers: 15 (7-15) Tyler Hall vs. Montana State (11/21/18) Attempted 20 3-pointers: 22 (5-22) Jeff Fryer vs. Loyola Marymount (03/16/89)

• FREE THROWS MADE •

Made 10 Free Throws: 10 (10-10) Cam Carter at LSU (01/14/25) Made 15 Free Throws: 15 (15-16) Shawn ast II (02/24/24)

• FREE THROWS ATTEMPTED •

Attempted 15 Free Throws: 15 (9-15) Trazarien White UNCW (12/30/23) Attempted 20 Free Throws: 24 (18-24) Frank Williams vs. Illinois (12/08/01)

FREE THROW PERCENTAGE • Shot 100% FT (min 10 att): 10-10 Cam Carter at LSU (01/14/25)

REBOUNDS •

Grabbed 15-19 Rebounds: 18 Igo Milicic Jr. at Tennessee (01/04/25) Grabbed 20 Rebounds: 20 Antonio McDyess vs. Alabama (03/11/95) Grabbed 10 Offensive Rebounds: 11 Tyler Davis at Texas A&M (01/30/18) Grabbed 10 Defensive Rebounds: 12 Igo Milicic Jr. at Tennessee (01/04/25)

ASSISTS •

Had 10 Assists: 11 Tremont Waters vs. LSU (01/12/19) Had 13 Assists: 13 Chuck Evans at Mississippi State (01/27/93) (most on record)

• STEALS •

Had 5 Steals: 6 Alpha Diallo at Providence (03/19/19) Had 8 Steals: 8 Terry Conerway vs. Texas State (12/21/02)

BLOCKED SHOTS •

Had 6-9 Blocks: 6 Johni Broome at Auburn (01/07/23) Had 10 Plus Blocks: 10 P.J. Roberson vs. Grambling State (11/26/11)

TURNOVERS •

Committed 7-9 Turnovers: 7 Lamar Washington vs Pacific (11/18/24) Committed 10 Plus Turnovers: 12 Devin Gibson vs. UTSA (12/12/07)

AST TIME ARKANSAS HIGHS...

SCORING •

Scored 100-119 Points: 109 vs UMES (11/26/24) Scored 120-Plus Points: 142 vs. Mississippi Valley State (11/25/20) Scored 50 Points in 1st Half: 54 vs NC A&T (12/21/24) Scored 50 Points in 2nd Half: 50 vs Oakland (12/30/24) Scored 60 or More Points in a Half: 60 (1st) vs UMES (11/26/24) Scored 70 or More Points in a Half: 71 (1st) vs. Alcorn (11/13/09) Scored 80 or More Points in a Half: 81 (2nd) vs. Miss Valley State (11/2520) Most Points in a Half: 88 (2nd) vs. U.S. International (12/09/89)

• FIELD GOALS MADE •

Made 40 Field Goals: 40 (40-72) vs UMES (11/26/24) Made 50 Field Goals: 57 (57-99) vs. Troy (12/10/96) RECORD: 68 (68-101) vs. U.S. International (12/09/89)

FIELD GOALS ATTEMPTED •

Attempted 80 Field Goals: 86 (48-86) vs Miss Valley State (11/25/20) Attempted 90 Field Goals: 99 (57-99) vs. Troy (12/10/96) Attempted 100 Field Goals: 101 (68-101) vs. US International (12/09/89) RECORD: 101 (68-101) vs. U.S. International (12/09/89)

FIELD GOAL PERCENTAGE •

Shot 60% FG: .603 (35-58) vs Oakland (12/30/24) Shot 70% or Better FG: .727 (32-44) vs. Alabama State (12/21/83) RECORD: .794 (27-34) vs. Texas Tech (1979)

3-POINTERS MADE

Made 15 3-pointers: 15 (15-34) vs UMES (11/26/24) Made 20 3-pointers: 20 (20-40) vs Miss Valley State (11/25/20) RECORD: 21 (21-37) vs. Troy (12/10/96)

3-POINTERS ATTEMPTED •

Attempted 30 3-pointers: 34 (15-34) vs UMES (11/26/2 Attempted 40 3-pointers: 40 (20-40) vs Miss Valley State (11/25/20) RECORD: 54 (19-54) vs. North Texas (12/30/98)

• 3-POINT PERCENTAGE •

Shot 50% 3PT FG (min. 15 att): .550 (11-22) vs Georgia (02/21/23) Shot 60% or Better 3PT FG (min. 15 att): .611 (11-18) at Vanderbilt (03/06/19) RECORD (min. 15 att): .667 (16-24) vs. Mississippi State (01/09/16)

• FREE THROWS MADE •

Made 30 Free Throws: 31 (31-40) vs Texas A&M (01/16/24) Made 40 Free Throws: 41 (41-49) at Kentucky (01/25/92) RECORD: 48 (48-53) vs. Ole Miss (01/17/04)

FREE THROW ATTEMPTS •

Attempted 40 Free Throws: 40 (31-40) vs Texas A&M (01/16/24) Attempted 50 Free Throws: 54 (36-54) vs LSU (03/04/20) Attempted 60 Free Throws: 65 vs. TCU (1955) RECORD: 65 vs. TCU (1955)

• FREE THROW PERCENTAGE •

Shot 85% FT (min. 20 att): .889 (24-27) at Alabama (03/09/24) Shot 90% or Better FT (min. 20 att): .964 (27-28) at Kentucky (03/02/24) RECORD (min 10 att): 100 3x - Best 16-16 at Kentucky (02/27/14)

• REBOUNDS •

Grabbed 45 Rebounds: 47 vs NC A&T (12/21/24) Grabbed 50 Rebounds: 52 vs Stanford (11/22/23) Grabbed 55-Plus Rebounds: 58 vs Oral Roberts (12/20/20) RECORD: 77 vs. Jackson State (01/22/02)

ASSISTS •

Had 25 Assists: 26 vs NC A&T (12/21/2 Had 30 Assists: 32 vs. Jackson State (11/22/96) Had 40 Assists: 40 vs. Troy (12/10/96) RECORD: 47 vs. U.S. International (12/09/89)

STEALS •

Had 15 Steals: 15 vs Little Rocl (11/22/24) Had 20 Steals: 24 vs. Maryland-Eastern Shore (01/02/01) Had 25 Steals: 26 vs. Louisiana-Monroe (11/25/00) RECORD: 26 vs. Louisiana-Monroe (11/25/00)

BLOCKED SHOTS •

Had 10 Blocks: 10 at Tennessee (01/04/25) Had 13 Blocks: 13 vs Texas A&M (01/31/23) Had 15 Blocks: 15 vs Gardner-Webb (11/10/23) RECORD: 18 vs. Missouri (12/05/95)

MOST TURNOVERS

Had 25 Turnovers: 25 at South Carolina (02/21/09) Had 30 Turnovers: 32 vs. Providence (11/16/07) RECORD: 32 vs. Providence (11/16/07)

• FOULS •

Committed 25 Fouls: 27 at Texas A&M (02/20/24) Committed 30 Fouls: 33 at Missouri (01/18/23) RECORD: 38 vs. Missouri (12/04/61)

AST TIME ARKANSAS LOWS...

SCORING •

Held to 40-45 Points: 43 at Florida (01/22/11) Held to 46-49 Points: 46 at Mississippi State (02/09/16) Held to 50-55 Points: 52 at Tennessee (01/04/25) Held to 56-59 Points: 57 vs Kentucky (01/27/24) Held to 19 Points or Less in a Half: 19 (1st half) at LSU (12/28/22)

• FIELD GOALS •

Held to Below 20 Field Goals Made: 18 (18-58) vs Georgia (01/22/25)

FIELD GOAL PERCENTAGE •

Held to 20-29% FG: .275 (14-51) vs New Mexico State (03/19/22) Held to 30-35% FG: .310 (18-58) vs Georgia (01/22/25)

3-POINTERS

Did not Make a 3-pointer: 0 (0-1) vs South Carolina (01/18/22) Held to 1-2 3-PT FG Made: 2 (2-16) at Auburn (01/07/23) Attempted Single-Digit 3-pointers: 6 (4-6) at Missouri (01/31/24)

3-POINT PERCENTAGE •

Shot 10% or Worse 3PT FG: 0.0 (0-11) vs South Carolina (01/18/22) Shot 11-19% 3PT FG: .130 (3-23) vs Georgia (01/22/25)

• FREE THROWS •

Made 5 or Less Free Throws: 5 (5-9) vs Miami (12/03/24) Attempted Single Digit Free Throws: 9 (5-9) vs Miami (12/03/24)

• FREE THROW PERCENTAGE • Shot 40-49% FT: .462 (6-13) at Tennessee (01/04/25)

Shot Below 40% FT: .267 (4-15) at Texas A&M (01/09/13)

• REBOUNDING •

Had 19 or Fewer Rebounds: 19 at Missouri (03/05/13) Had 20-25 Rebounds: 25 vs Oklahoma (12/10/22)

ASSISTS • Held to 6 Assists or less: 6 vs Georgia (01/22/25)

• STEALS •

Had 0 Steals: vs Texas Tech (03/21/21) (only time on record) Had 1 Steal: 1 vs Texas A&M (01/16/24) Had 2-3 Steals: 3 at Vanderbilt (01/14/23)

BLOCKED SHOTS •

Had No Blocked Shots: 0 vs Missouri (1/23/19)

FEWEST TURNOVERS •

Had 1-4 Turnovers: 4 vs UMES (11/26/24) Had 5 Turnovers: 5 vs South Carolina 013/20/24)

FOULS •

Had Single Digit Fouls: 7 vs UTSA (12/07/24)

ARKANSAS IN OVERTIME...

Overall Record • Single OT • Double OT • Triple OT	71-60 62-57 9-2 0-1	Cal Era: O-O Cal Era: Cal Era: Cal Era:
LAST TIME: Played in a Single OT game: • Cal Era	03/13/24 vs Vanderbilt 	W, 80-85 (OT)
Played in a 20T game: • Cal Era	11/22/23 vs Stanford	W, 77-74 (2 OT)
Played in a 30T game: • Cal Era	02/09/80 vs Houston 	L, 90-84 (3 0T)

LAST TIME AN OPPONENT HIGHS...

SCORING •

Scored 100 Points: 106 at Tennessee (01/15/19) Scored 111 Points: 111 at Kentucky (03/02/24) Scored 50 Points in 1st Half: 53 at Kentucky (03/02/24) Scored 50 Points in 2nd Half: 58 at Kentucky (03/02/24) Scored 60 or More Points in a Half: 63 (2nd half) at Vanderbilt (01/14/23)

• FIELD GOALS MADE •

Made 40 Field Goals: 40 (40-68) by Texas (01/05/10) Made 45 Field Goals: 45 (45-80) vs. Pittsburgh (12/29/86)

• FIELD GOALS ATTEMPTED •

Attempted 70 Field Goals: 75 (25-75) vs NC A&T (12/21/24) Attempted 80 Field Goals: 80 (30-80) by Auburn (02/08/22)

• FIELD GOAL PERCENTAGE •

Shot 60% FG: .611 (15-23) vs. Auburn (02/17/16) Shot 65% FG: .677 (4-65) vs. North Carolina (03/23/08) Shot 69% FG: .698 (37-53) at Auburn (01/14/95)

• 3-POINTERS MADE •

Made 15 3-pointers: 15 (15-31) vs Illinois (11/28/24) Made 17 3-pointers: 17 (17-37) vs UNI (11/17/21) - TIES RECORD BY OPP (3x)

• 3-POINTERS ATTEMPTED •

Attempted 30 3-pointers: 31 (15-31) vs Illinois (11/28/24) Attempted 35 3-pointers: 37 (17-7) vs UNI (11/17/21)

• 3-POINT PERCENTAGE •

Shot 50% 3PT FG (min 15 att): .522 (12-23) at LSU (02/03/24) Shot 60% or Better 3PT FG (min 15 att): .667 (12-18) at Tennessee (03/05/22)

FREE THROWS •

Made 30 Free Throws: 34 (34-42) at Kentucky (03/02/24) Made 40 Free Throws: 40 (40-50) vs. UMass (11/25/94)

• FREE THROW ATTEMPTS •

Attempted 35 Free Throws: 39 (25-39) at Texas A&M (02/20/24) Attempted 40 Free Throws: 42 (34-42) at Kentucky (03/02/24) Attempted 50 Free Throws: 50 (39-50) vs. South Carolina (03/11/04)

• FREE THROW PERCENTAGE •

Shot 85% FT (min. 10 att): .875 (21-24) vs Tennessee (02/14/24) Shot 90% or Better FT (min. 10 att): .929 (26-28) at LSU (01/14/25) Shot 100% (min. 10 att): 1.000 (14-14) vs Florida (02/16/21)

• REBOUNDING •

Grabbed 45 Rebounds: 49 vs Florida (01/11/25) Grabbed 50 Rebounds: 51 at Tennessee (01/04/25) Grabbed 55-Plus Rebounds: 60 vs Auburn (02/08/22) • Grabbed 20 Offensive Rebounds: 24 at Tennessee (01/04/25)

ASSISTS •

Had 25 Assists: 25 vs. Louisville (11/17/09) Had 30 Assists: 30 at UAB (01/27/90)

• STEALS •

Had 15 Steals: 15 at LSU (02/24/10) Had 18 Steals: 18 vs. Alcorn State (12/02/95)

• BLOCKED SHOTS •

Had 10-12 Blocks: 11 at LSU (01/14/25) Had 13 Blocks: 13 at Kentucky (01/17/12)

• MOST TURNOVERS •

Had 20 Turnovers: 24 vs Troy (11/13/24) Had 25 Turnovers: 27 vs Bradley (12/17/22) Had 30 Turnovers: 30 vs. Fordham (11/11/22) MOST ON RECORD: 42 vs. Grambling (12/31/00) and Bethune-Cookman (12/02/97)

• FOULS •

Committed 30-plus Fouls: 32 vs Alabama (02/24/21) RECORD: 36 vs. Centenary (12/04/82)

LAST TIME AN OPPONENT LOWS

• SCORING •

Held to 30-39 Points: 35 vs UMES (11/26/24) Held to 40-45 Points: 40 vs LSU (01/24/23) Held to 50-55 Points: 50 vs Lipscomb (12/05/20) Held to 56-59 Points: 57 vs UCA (12/14/24) Held Below 20 Points in 1st Half: 15 vs UMES (11/26/24) Held Below 20 Points in 2nd Half: 18 vs Savannah State (12/12/13) No Opponent Player Scored in Double-Digits: vs UMES (11/26/24)

• FIELD GOAL PERCENTAGE •

Held to 21% or Worse FG: .209 (13-62) vs. Jackson State (11/22/02) Held to 20-29% FG: .230 (14-61) vs UMES (11/26/24) Held to 30-35% FG: .333 (18-54) vs UCA (12/14/24)

• 3-POINTERS •

Did not Make a 3-pointer: 0 (0-10) by Mississippi State (02/07/15) Held to 1 3-PT FG Made: 1 (1-10) vs Texas A&M (03/10/23) Held to 2 3-PT FG Made: 2 (2-17) vs Oakland (12/30/24)

• 3-POINT PERCENTAGE •

Shot 10% or Worse 3PT FG: .100 (1-10) vs Texas A&M (03/10/22) Shot 11-16% 3PT FG: .118 (2-17) vs Oakland (12/30/24) Shot 17-19% 3PT FG: .182 (4-22) vs NCA &T (12/21/24)

FREE THROWS •

Made Fewer than 5 Free Throws: 3 (3-8) vs UMES (11/25/24) Made 5-9 Free Throws: 5 (5-5) vs UTSA (12/07/24)

• FREE THROW ATTEMPTS •

Attempted Single Digit Free Throws: 5 (5-5) vs UTSA (12/07/24)

• FREE THROW PERCENTAGE •

Shot Below 40% FT: 38.1 (8-21) vs. Texas State (12/22/18) Shot 40-49% FT: 46.2 (5-13) vs Ole Miss (01/21/23)

• REBOUNDING •

Had 19 or Fewer Rebounds: 19 vs Auburn (03/09/23) Had 20-25 Rebounds: 22 vs UTSA (12/07/23)

ASSISTS •

Held 5 Assists or Fewer: 3 vs UMES (11/26/24)

• STEALS •

Had No Steals: 0 vs Vanderbilt (01/15/20) Had 1 Steal: 1 vs South Carolina (01/20/24) Had 2 Steals: 2 vs UNCW (12/30/23)

BLOCKED SHOTS •

Had No Blocked Shots: 0 at Missouri (01/18/25)

FEWEST TURNOVERS •

Had 0-2 Turnovers: 2 vs Texas A&M (01/16/24) Had 3-5 Turnovers: 5 vs Ole Miss (01/08/25)

• FOULS •

Had Single Digit Fouls: 9 vs UMES (11/26/24) Committed 10-14 Fouls: 14 vs UNI (11/17/21)



ιр	scomb 60 • 1-1															
				Total	3-Ptr		Re	boun	ds							
##	Player			FG-FGA	FG-FGA	FT-FTA	Off	Def	Tot	PF	TP	Α	то	Blk	Stl	Min
06	Charlie Williams		f	1-5	1-2	0-0	0	0	0	0	3	2	2	0	0	17
41	Jacob Ognacevic		f	5-12	1-5	5-6	0	6	6	3	16	1	4	0	0	35
02	Will Pruitt		g	4-12	3-6	1-1	1	7	8	2	12	0	2	1	0	32
10	Gyasi Powell		g	5-12	2-6	0-1	0	2	2	1	12	1	1	0	2	32
22	Joe Anderson		g	2-5	2-5	0-0	0	5	5	2	6	3	3	0	3	33
01	Rylan Houck			1-2	0-0	0-0	1	1	2	0	2	0	0	0	0	8
05	Miles White			0-1	0-1	0-0	0	0	0	0	0	0	1	0	0	13
11	Logan Suber			2-3	0-0	1-1	1	0	1	2	5	0	2	0	2	11
35	Grant Asman			2-6	0-2	0-0	1	1	2	2	4	1	3	0	1	19
	Team						1	2	3				1			
	Totals			22-58	9-27	7-9	5	24	29	12	60	8	19	1	8	200
	FG % 1st Half: 10-27 3FG % 1st Half: 4-13	37.0% 30.8%					me: me:	22-58 9-27		7.9% 3.3%						Deadball Rebounds
Arl			21	nd half: 5 nd half: 3	-14 35. 3-4 75.	7% Ga	me: me:	9-27 7-9	3							
	3FG % 1st Half: 4-13 FT % 1st Half: 4-5 ansas 76 • 1-0	30.8%	21	nd half: 5 nd half: 3 Total	-14 35. 8-4 75. 3-Ptr	7% Ga 0% Ga	me: me: Re	9-27 7-9	3 7 ds	3.3% 7.8%	TD		10	Bilk	F	Rebounds 4
##	3FG % 1st Half: 4-13 FT % 1st Half: 4-5 ansas 76 • 1-0 Player	30.8%	21	nd half: 5 nd half: 3 Total FG-FGA	-14 35. 3-4 75. 3-Ptr FG-FGA	7% Ga 0% Ga FT-FTA	me: me: Re Off	9-27 7-9 bound	3 7 ds Tot	3.3% 7.8% PF	ТР	A			Stl	4 Min
## 03	3FG % 1st Half: 4-13 FT % 1st Half: 4-5 ransas 76 • 1-0 Player Adou Thiero	30.8%	21 21 f	Total FG-FGA 4-6	-14 35. 3-4 75. 3-Ptr FG-FGA 0-1	7% Ga 0% Ga FT-FTA 0-2	me: me: Re Off	9-27 7-9 bound Def 3	3 7 ds Tot 4	3.3% 7.8% PF 3	8	1	0	0	Stl 3	4 Min 19
## 03 44	3FG % 1st Half: 4-13 FT % 1st Half: 4-5 aansas 76 • 1-0 Player Adou Thiero Zvonimir Ivisic	30.8%	2i 2i f f	Total FG-FGA 4-6 5-6	-14 35. 3-4 75. 3-Ptr FG-FGA 0-1 1-2	7% Ga 0% Ga FT-FTA 0-2 1-2	me: me: Off 1	9-27 7-9 bound Def 3 2	3 7 ds Tot 4 3	3.3% 7.8% PF 3 2	8 12	1 0	0 2	0 3	Stl 3 1	Min 19 21
## 03 44 01	3FG % 1st Half: 4-13 FT % 1st Half: 4-5 cansas 76 • 1-0 Player Adou Thiero Zvonimir Ivisic Johnell Davis	30.8%	2i 2i f f g	Total FG-FGA 4-6 5-6 7-12	-14 35. 3-4 75. FG-FGA 0-1 1-2 1-4	7% Ga 0% Ga FT-FTA 0-2 1-2 0-0	me: me: Off 1 1 1	9-27 7-9 bound Def 3 2 5	3 7 ds Tot 4 3 6	3.3% 7.8% PF 3 2 0	8 12 15	1 0 1	0 2 2	0 3 1	Stl 3 1	Min 19 21 36
## 03 44 01 02	3FG % 1st Half: 4-13 FT % 1st Half: 4-5 ansas 76 • 1-0 Player Adou Thiero Zvonimir Ivisic Johnell Davis Boogie Fland	30.8%	21 21 f f g g	Total FG-FGA 4-6 5-6 7-12 7-18	-14 35. -4 75. 3-Ptr FG-FGA 0-1 1-2 1-4 1-8	FT-FTA 0-2 1-2 0-0 2-2	me: me: Off 1 1 1 0	9-27 7-9 bound Def 3 2 5 3	3 7 ds Tot 4 3 6 3	3.3% 7.8% PF 3 2 0 0	8 12 15 17	1 0 1 3	0 2 2 1	0 3 1 0	5tl 3 1 1 1	Min 19 21 36 36
## 03 44 01 02 21	3FG % 1st Half. 4-13 FT % 1st Half. 4-5 ansas 76 • 1-0 Player Adou Thiero Zvonimir Ivisic Johnell Davis Boogie Fland	30.8%	2i 2i f f g	Total FG-FGA 4-6 5-6 7-12 7-18 3-7	3-Ptr FG-FGA 0-1 1-2 1-4 1-8 0-1	7% Ga 0% Ga FT-FTA 0-2 1-2 0-0 2-2 1-1	me: me: Off 1 1 1 0 0	9-27 7-9 bound Def 3 2 5 3 2	3 7 ds Tot 4 3 6 3 2	PF 3 2 0 0 2	8 12 15 17 7	1 0 1 3 2	0 2 2 1 3	0 3 1 0 0	5tl 3 1 1 1 1	Min 19 21 36 36 32
## 03 44 01 02 21 04	3FG % 1st Half. 4-13 FT % 1st Half. 4-5 ansas 76 • 1-0 Player Adou Thiero Zvonimir Ivisic Johnell Davis Boogie Fland D.J. Wagner Trevon Brazile	30.8%	21 21 f f g g	Total FG-FGA 4-6 5-6 7-12 7-18 3-7 3-5	-14 35. 3-Ptr FG-FGA 0-1 1-2 1-4 1-8 0-1 0-0	FT-FTA 0-2 1-2 0-0 2-2 1-1 0-0	me: me: Off 1 1 1 0 0 1	9-27 7-9 bound Def 3 2 5 3 2 7	ds Tot 4 3 6 3 2 8	PF 3 2 0 0 2 2 2	8 12 15 17 7 6	1 0 1 3 2 1	0 2 2 1 3 1	0 3 1 0 0 0	Stl 3 1 1 1 1 2	Min 19 21 36 36 32 23
## 03 44 01 02 21 04 09	3FG % 1st Half. 4-13 FT % 1st Half. 4-5 ansas 76 • 1-0 Player Adou Thiero Zvonimir Ivisic Johnell Davis Boogie Fland D.J. Wagner Trevon Brazile Jonas Aldoo	30.8%	21 21 f f g g	Total FG-FGA 4-6 5-6 7-12 7-18 3-7 3-5 1-2	-14 35. 3-Ptr FG-FGA 0-1 1-2 1-4 1-8 0-1 0-0 0-0	7% Ga 0% Ga 0% Ga 0-2 1-2 0-0 2-2 1-1 0-0 0-0 0-0	me: me: Off 1 1 1 0 0 1 1	9-27 7-9 bound Def 3 2 5 3 2 7 2 7 2	3 7 1 4 3 6 3 2 8 3	PF 3 2 0 0 2 2 0 0 2 2 0	8 12 15 17 7 6 2	1 0 1 3 2 1 0	0 2 1 3 1 2	0 3 1 0 0 0 0	5tl 3 1 1 1 1 2 0	Min 19 21 36 36 32 23 7
## 03 44 01 02 21 04 09 11	3FG % List Half. 4-13 FT % 1st Half. 4-5 ansas 76 • 1-0 Player Adou Thiero Zvonimir Ivisic Johnell Davis Boogie Fland D.J. Wagner Trevon Brazile Jonas Aidoo Karter Knox	30.8%	21 21 f f g g	Total FG-FGA 4-6 5-6 7-12 7-18 3-7 3-5 1-2 2-4	-14 35. 3-Ptr FG-FGA 0-1 1-2 1-4 1-8 0-1 0-0 0-0 1-3	7% Ga 0% Ga 0% Ga 0-2 1-2 0-0 2-2 1-1 0-0 2-2 1-1 0-0 0-0 0-0	me: me: Off 1 1 1 0 0 1 1 1	9-27 7-9 bound Def 3 2 5 3 2 7 2 7 2 1	3 7 7 ds Tot 4 3 6 3 2 8 3 2 8 3 2	PF 3 2 0 2 2 0 2 2 0 1	8 12 15 17 7 6 2 5	1 0 1 3 2 1 0 0	0 2 1 3 1 2 0	0 3 1 0 0 0 0 0 0	5tl 3 1 1 1 1 2 0 1	Min 19 21 36 36 32 23 7 11
## 03 44 01 02 21 04 09	3FG % 1st Half. 4-13 FT % 1st Half. 4-5 ansas 76 • 1-0 Player Adou Thiero Zvonimir Ivisic Johnell Davis Boogie Fland D.J. Wagner Trevon Brazile Jonas Aldoo	30.8%	21 21 f f g g	Total FG-FGA 4-6 5-6 7-12 7-18 3-7 3-5 1-2	-14 35. 3-Ptr FG-FGA 0-1 1-2 1-4 1-8 0-1 0-0 0-0	7% Ga 0% Ga 0% Ga 0-2 1-2 0-0 2-2 1-1 0-0 0-0 0-0	me: me: Off 1 1 1 0 0 1 1	9-27 7-9 bound Def 3 2 5 3 2 7 2 7 2	3 7 1 4 3 6 3 2 8 3	PF 3 2 0 0 2 2 0 0 2 2 0	8 12 15 17 7 6 2	1 0 1 3 2 1 0	0 2 1 3 1 2	0 3 1 0 0 0 0	5tl 3 1 1 1 1 2 0	Min 19 21 36 36 32 23 7

Officials: Devyn Page, James Breeding, Joe Lindsay Technical fouls: Lipscomb-None. Arkansas-None.

 FG % 1st Half:
 17-33
 51.5%
 2nd half:
 17-30

 3FG % 1st Half:
 2-11
 18.2%
 2nd half:
 2-8

 FT % 1st Half:
 3-3
 100.0%
 2nd half:
 1-4

Attendance: 19200

Score by periods	1st	2nd	Total
Lipscomb	28	32	60
Arkansas	39	37	76

56.7% 25.0% 25.0%

Game: 34-63 Game: 4-19 Game: 4-7

54.0% 21.1% 57.1%

Score tied - 5 times. Lead changed - 2 times.

Last FG - LIPS 2nd-00:41, ARK 2nd-00:18. Largest lead - LIPS by 5 1st-10:01, ARK by 17 2nd-02:04. LIPS led for 05:25. ARK led for 30:50. Game was tied for 03:45.

	GAME 3	T	49	Troy #18/21 A	RKANSAS	5	27 26		2 9		19 15	65			
	ALL ANTHEN T	V	Nov. 1	3, 2024	 Fayett 	evill	e, Ar	'k. •	Bud	Walt	on /	ren	a	20	5
Tro	oy 49 • 2-1														
			Total	3-Ptr		Re	bound	ds							
**	Player		FG-FGA	FG-FGA	FT-FTA	Off	Def	Tot	PF	ΤР	Α	TO	Blk	Stl	Min
01	Thomas Dowd	f	1-4	1-4	0-0	2	5	7	0	3	1	1	0	2	27
04	Myles Rigsby	f	5-15	0-4	2-3	1	3	4	3	12	0	0	1	1	31
15	Jackson Fields	f	6-8	0-1	1-2	4	2	6	1	13	1	2	1	0	30
02	Marcus Rigsby Jr.	g	3-6	2-5	0-0	0	1	1	4	8	0	7	1	1	22
12	Tayton Conerway	g	1-11	0-3	0-0	1	1	2	5	2	6	4	1	3	28
00	Kerrington Kiel		0-0	0-0	0-0	0	2	2	0	0	0	1	0	0	8
03	Cooper Campbell		0-1	0-1	0-0	0	1	1	0	0	2	2	0	0	14
10	Jerrell Bellamy		4-7	0-0	1-2	1	1	2	2	9	0	0	1	0	10
11	Victor Valdes		0-1	0-1	0-0	0	3	3	1	0	2	6	0	1	17
33	Theo Seng		1-2	0-0	0-0	1	3	4	0	2	0	1	0	0	13
	Team					3	2	5							
	Totals		21-55	3-19	4-7	13	24	37	16	49	12	24	5	8	200
	FG % 1st Half: 11-27 3FG % 1st Half: 3-11 FT % 1st Half: 2-3	27.3% 21	nd half: 0	I-28 35. I-8 0. I-4 50.	0% Gai	me: me: me:	21-55 3-19 4-7	1	8.2% 5.8% 7.1%						Deadball Rebounds 3,3

Arkansas 65 • 2-1

	unsus 05 - 2-1															
				Total	3-Ptr		Re	boun	ds							
##	Player			FG-FGA	FG-FGA	FT-FTA	Off	Def	Tot	PF	ΤР	Α	TO	Blk	Stl	Min
03	Adou Thiero		f	8-15	1-4	2-4	2	5	7	2	19	1	3	1	1	33
04	Trevon Brazile		f	2-4	0-1	0-0	2	3	5	0	4	0	0	2	2	9
01	Johnell Davis		g	3-9	1-4	0-0	1	4	5	3	7	0	1	0	0	32
02	Boogie Fland		g	3-7	2-3	4-8	0	0	0	0	12	7	4	0	3	33
21	D.J. Wagner		g	0-4	0-2	0-0	0	2	2	0	0	5	1	1	4	37
09	Jonas Aidoo			0-0	0-0	0-0	0	0	0	0	0	0	0	0	0	4
11	Karter Knox			0-5	0-2	0-0	2	0	2	2	0	0	1	0	1	15
24	Billy Richmond III			2-4	0-0	0-0	1	2	3	0	4	1	1	2	2	15
44	Zvonimir Ivisic			6-8	6-7	1-2	0	2	2	4	19	0	3	5	3	22
	Team						1	3	4							
	Totals			24-56	10-23	7-14	9	21	30	11	65	14	14	11	16	200
	FG % 1st Half: 10-34	29.4%	21	nd half: 14	-22 63	.6% Ga	me:	24-56	4	2.9%						Deadbal
	3FG % 1st Half: 2-11	18.2%	21	nd half: 8	-12 66.	7% Ga	me:	10-23	4	3.5%					F	Rebound
	FT % 1st Half: 4-5	80.0%	21	nd half: 3	3-9 33.	3% Ga	me:	7-14	5	0.0%						3

Attendance: 19200

core by periods	1st	2nd	Total		In	Off	2nd	Fast	
rov	27	22	49	Points	Paint	T/O	Chance	Break	
rkansas	26	39	65	TROY	34	15	10	8	
			05	AR	22	26	4	15	

Last FG - TROY 2nd-02:16, AR 2nd-01:17. Largest lead - TROY by 6 1st-13:58, AR by 17 2nd-04:05. TROY led for 16:21. AR led for 16:59. Game was tied for 06:40.



Rebounds

Total 3-Ptr

Arkansas 67 • 1-1

Deadball Rebounds 2

165

			Total	3-Ptr		. Re	nuode	as							
##	Player		FG-FGA	FG-FGA	FT-FTA	Off	Def	Tot	PF	TP	Α	TO	Blk	Stl	Min
03	Adou Thiero	f	10-15	2-4	2-4	2	4	6	4	24	2	2	2	1	31
44	Zvonimir Ivisic	f	0-3	0-0	2-2	3	2	5	0	2	0	1	1	1	17
01	Johnell Davis	g	2-9	0-5	4-4	2	1	3	3	8	1	1	0	0	22
02	Boogie Fland	g		3-5	4-4	1	4	5	2	17	7	0	0	1	39
21	D.J. Wagner	g		0-3	0-0	0	4	4	3	8	1	3	1	1	38
04	Trevon Brazile	c	2-3	0-1	0-1	1	2	3	3	4	1	1	1	1	22
09	Jonas Aidoo		0-1	0-0	0-0	0	1	1	0	0	0	1	0	0	9
11	Karter Knox		0-3	0-2	0-0	1	3	4	2	0	1	1	0	0	10
24	Billy Richmond III		1-1	0-0	2-2	0	2	2	2	4	0	1	1	0	12
2.4	Team					2	2	4	-		Ŭ	-	-	Ŭ	
	Totals		24-58	5-20	14-17	12	25	37	19	67	13	11	6	5	200
						·				0,1	10		Ũ		
						ime:	24-58		11.4%						Deadball Rebound
			2nd half: 2nd half:			ime: ime:	5-20 14-17		25.0% 32.4%					•	2
Вау	lor 72 • 1-1		Total	3-Ptr		Re	boun	ds							
##	Player		FG-FGA	FG-FGA	FT-FTA	Off	Def	Tot	PF	TP	А	TO	Blk	Stl	Min
15	Norchad Omier	f	7-10	0-1	1-2	3	9	12	4	15	1	0	0	0	29
17	Josh Ojianwuna	f	2-2	0-0	0-0	0	3	3	2	4	0	2	0	1	20
02	Jayden Nunn	g	6-13	4-7	0-0	2	0	2	1	16	0	1	0	3	35
03	Jeremy Roach	g		1-4	2-4	0	1	1	2	13	2	2	0	0	30
07	V.J. Edgecombe	g		1-7	4-6	2	6	8	2	11	5	1	1	1	36
01	Robert Wright	c	3-4	0-0	4-5	0	1	1	3	10	2	2	0	0	17
05	Jason Asemota		0-1	0-0	0-0	0	0	0	0	0	0	0	0	0	2
32	Jalen Celestine		1-6	1-5	0-0	2	3	5	2	3	2	0	0	1	31
52	Team		10	10	00	0	0	0	-	5	-	0	0	-	51
	Totals		27-58	7-24	11-17	9	23	32	16	72	12	8	1	6	200
			'												
						ime: ime:	27-58 7-24		16.6% 29.2%						Deadbal Rebound
			2nd half:				11-17		54.7%						3
Fech Atter Scor Arka	ials: Doug Sirmons, Bryon Jarret nical fouls: Arkansas-Billy Richm ndance: 10207 e by periods Insas	1st 33	aylor-Jerem	Total 67			Point	s	In Paint 28	0 T/ 1	0	2nd Chance 10	e Bre	ast eak	Bench 8
Bayl	or	42	30	72			BAYL	OR	38	1	0	11	1	3	13
Large	G - ARK 2nd-00:24, BAYLOR 2nd-02 st lead - ARK None, BAYLOR by 11 1: ed for 00:00. BAYLOR led for 38:08.	st-07:46.	s tied for 01:4	\$1.							d - 3 tir nged -		s.		
	CAME /	-	70	Pacific			3	1 3	35		72 	0			
4		C	<u> 1 Z</u>		RKANSA	S	44		7		91	<u> </u>			
	AFTA PILINE CO		Nov.	18, 2024	 Fayett 	evill	e, A	rk. •	Bud	Wali	ton /	Aren	ia 🔰	30	3
Pac	ific 72 • 3-3		Total	3-Ptr		Re	boun	ds	1						
##	Player		FG-FGA	FG-FGA	FT-FTA	Off	Def	Tot	PF	TP	Α	TO	Blk	Stl	Min
02	Elias Ralph	f	3-12	1-9	5-6	4	6	10	3	12	3	5	0	2	37
00	Jefferson Koulibaly	g	4-7	4-6	0-0	0	3	3	4	12	2	2	0	2	36
	1	c	7.10	2.5	2.2	0			2	10			0		40

02	Elias Ralph	t	3-12	1-9	5-6	4	6	10	3	12	3	5	0	2	37
00	Jefferson Koulibaly	6	4-7	4-6	0-0	0	3	3	4	12	2	2	0	2	36
01	Lamar Washington	6	7-16	2-5	3-3	0	5	5	2	19	5	7	0	1	40
03	Petar Krivokapic	6	2-8	2-5	0-0	1	4	5	5	6	2	0	0	0	20
22	Elijah Fisher	(8-10	3-4	4-4	0	0	0	3	23	2	1	0	2	40
07	Seth Jones		0-5	0-5	0-0	2	0	2	1	0	0	1	0	2	15
08	Kris Keinys		0-2	0-1	0-0	1	0	1	2	0	0	0	0	1	9
10	Jazz Gardner		0-0	0-0	0-0	0	0	0	0	0	0	0	0	0	3
	Team					0	2	2				1			
	Totals		24-60	12-35	12-13	8	20	28	20	72	14	17	0	10	200
	FG % 1st Half: 14-29	48.3%	2nd half: 1	0-31 32	.3% Ga	me: 2	24-60	4	10.0%						Deadball
	3FG % 1st Half: 8-18						12-35		34.3%					F	Rebounds
	FT % 1st Half: 1-2	50.0%	2nd half: 1	1-11 100.	.0% Ga	me: 1	12-13	9	92.3%						1,1

Arkansas 91 • 3-1

			Total	3-Ptr		Re	boun	ds							
##	Player		FG-FGA	FG-FGA	FT-FTA	Off	Def	Tot	PF	TP	Α	TO	Blk	Stl	Min
03	Adou Thiero	f	8-10	1-2	6-7	1	5	6	3	23	2	1	0	4	29
44	Zvonimir Ivisic	f	5-9	2-5	3-4	0	5	5	2	15	3	7	3	0	27
01	Johnell Davis	g	3-5	2-3	0-0	0	6	6	3	8	1	3	0	0	33
02	Boogie Fland	g	6-10	2-4	6-6	1	2	3	3	20	3	2	0	4	31
21	D.J. Wagner	g	5-9	2-4	2-3	1	3	4	0	14	5	1	0	2	35
11	Karter Knox		0-2	0-2	2-2	0	3	3	3	2	2	0	0	0	22
24	Billy Richmond III		4-7	0-1	1-3	0	3	3	0	9	1	1	0	0	23
	Team					0	0	0							
	Totals		31-52	9-21	20-25	3	27	30	14	91	17	15	3	10	200
	FG % 1st Half: 18-29 3FG % 1st Half: 6-12 FT % 1st Half: 2-2	50.0%	nd half:	3-9 33	3% Ga	me:	31-52 9-21 20-25	4	9.6% 12.9% 80.0%						Deadball Rebounds 2,1

Officials: Marques Pettigrew,Courtney Green,Jeb Hartness Technical fouls: Pacific-None. Arkansas-None. Attendance: 19200

Score by periods	1st	2nd	Total		In	Off	2nd	Fast	
acific	37	35	72	Points UOP	Paint	T/O	Chance	Break	
irkansas	44	47	91	AR	20 40	22	2	10 20	

Last FG - UOP 2nd-00:17, AR 2nd-00:34. Largest lead - UOP None, AR by 22 2nd-00:34. UOP led for 00:00 AR led for 39:02 Game was 58.

Score tied - 0 times Lead changed - 0 times.

algest leau - oor wolle, An by 22 2hu-ou	J. 3 ⁴⁴ .
JOP led for 00:00. AR led for 39:02. Game	e was tied for 00:5



Litt	tle Rock 67 • 3-3															
				Total	3-Ptr		Re	boun	ds .							
##	Player			FG-FGA	FG-FGA	FT-FTA	Off	Def	Tot	PF	TP	Α	TO	Blk	Stl	Min
05	Mwani Wilkinson		f	5-14	2-8	6-6	3	2	5	5	18	1	2	0	2	37
21	Ante Beljan		f	2-6	0-0	6-10	1	3	4	4	10	2	2	0	1	31
32	Tuongthach Gatkek		f	0-1	0-0	0-0	0	0	0	0	0	0	0	0	0	5
03	Isaiah Lewis		g	5-14	2-5	1-2	1	5	6	4	13	1	6	0	2	29
11	Johnathan Lawson		g	5-14	2-8	3-3	3	9	12	3	15	5	3	1	2	40
00	Christian Hughes			3-5	0-1	0-0	3	2	5	1	6	2	1	0	0	30
10	Caleb Pennyfeather			1-3	0-0	1-2	0	1	1	1	3	2	1	0	0	12
12	Jordan Jefferson			1-2	0-0	0-0	0	1	1	1	2	0	2	0	0	15
13	Kristiyan Popov			0-0	0-0	0-0	0	0	0	0	0	0	0	0	0	1
	Team						2	0	2				2			
	Totals			22-59	6-22	17-23	13	23	36	19	67	13	19	1	7	200
	FG % 1st Half: 8-27 3FG % 1st Half: 1-11	29.6% 9.1%	_					22-59 6-22		7.3% 7.3%						Deadball Rebounds
	FT % 1st Half: 7-8	87.5%	21	nd half: 10	0-15 66.	7% Ga	me:	17-23	7	3.9%						0,1

Arkansas 79 • 4-1

			Total	3-Ptr		Re	boun	ds							
##	Player		FG-FGA	FG-FGA	FT-FTA	Off	Def	Tot	PF	ΤР	Α	TO	Blk	Stl	Min
03	Adou Thiero	f	7-9	0-1	9-10	2	6	8	4	23	0	5	2	6	29
44	Zvonimir Ivisic	f	3-5	1-3	3-4	0	3	3	4	10	0	3	2	1	25
01	Johnell Davis	g	1-5	0-3	0-0	1	2	3	2	2	2	2	0	2	31
02	Boogie Fland	g	6-11	3-5	6-7	1	3	4	3	21	7	4	0	3	38
21	D.J. Wagner	g	4-10	3-6	0-0	0	5	5	1	11	1	3	0	3	39
11	Karter Knox		2-11	0-6	2-4	0	4	4	2	6	1	2	0	0	18
24	Billy Richmond III		2-2	0-0	2-2	1	5	6	4	6	1	0	0	0	20
	Team					3	2	5							
	Totals		25-53	7-24	22-27	8	30	38	20	79	12	19	4	15	200
	FG % 1st Half: 18-31 3FG % 1st Half: 4-14 FT % 1st Half: 2-2	28.6% 2	nd half: 3	-10 30.	.0% Ga	me:	25-53 7-24 22-27	2	17.2% 29.2% 31.5%						Deadball Rebounds 1

Officials: Jason Deering, William Covington, Mike Nance Technical fouls: Little Rock-None. Arkansas-None. Attendance: 19200

Score tied - 0 times.

Lead changed - 0 times.

Last FG - LR 0T2-00:45, AR 0T2-00:19.

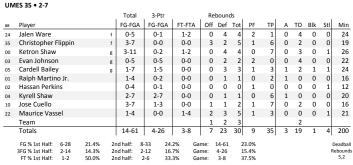
Largest lead - LR None, AR by 22 1st-03:46. LR led for 00:00. AR led for 48:53. Game was tied for 01:07.

	GAME 7			00	RV/RV [inois		49) /	41	9	0	77	7		
	CBS			7U	#19/21 A	RKANSAS		34	4	3	7	7				2
	ecb3			Nov.	28, 202	4 • Kans	as C	ity, I	Mo.	• T-N	lobile	e Ce	nter		20	3
Illir	nois 90 • 6-1															
				Total	3-Ptr		Re	boun	ds							
##	Player			FG-FGA	FG-FGA	FT-FTA	Off	Def	Tot	PF	TP	Α	то	Blk	Stl	Min
03	Ben Humrichous		f	3-4	3-4	0-0	1	1	2	4	9	1	0	0	1	29
13	Tomislav Ivisic		с	7-14	6-9	1-2	0	10	10	5	21	2	2	3	2	30
04	Kylan Boswell		g	6-10	1-4	5-7	1	4	5	2	18	6	3	1	1	31
22	Tre White		g	0-1	0-1	0-0	0	2	2	2	0	0	0	0	0	11
32	Kasparas Jakucionis		g	7-13	2-5	7-8	2	4	6	3	23	4	5	0	0	34
00	Carey Booth			0-0	0-0	0-0	0	0	0	0	0	0	0	0	0	1
02	Dra Gibbs-Lawhorn			2-3	1-2	0-0	0	1	1	0	5	0	0	0	0	13
07	Will Riley			2-9	1-5	0-1	0	0	0	0	5	2	0	0	1	30
15	Jake Davis			1-1	1-1	0-0	0	0	0	3	3	1	0	0	0	6
21	Morez Johnson Jr.			2-2	0-0	2-4	1	3	4	3	6	0	0	0	2	15
	Team						1	3	4				1			
	Totals			30-57	15-31	15-22	6	28	34	22	90	16	11	4	7	200
	FG % 1st Half: 16-29	55.2%	21	nd half: 14	1-28 50	.0% Gar	ne:	30-57	5	2.6%						Deadball
	3FG % 1st Half: 9-16	56.3%	21	nd half: 6	-15 40	.0% Gar	ne:	15-31	4	8.4%					F	Rebounds
	FT % 1st Half: 8-12	66.7%	21	nd half: 7	-10 70	.0% Gar	ne:	15-22	6	8.2%						5
Ark	ansas 77 • 5-2															
				Total	3-Ptr			boun	ds							

##	Player		FG-FGA	FG-FGA	FT-FTA	Off	Def	Tot	PF	TP	Α	TO	Blk	Stl	Min
03	Adou Thiero	f	7-13	0-2	12-21	1	5	6	3	26	1	2	0	1	35
44	Zvonimir Ivisic	f	5-9	3-6	0-0	2	4	6	3	13	0	2	2	2	22
01	Johnell Davis	g	1-3	1-2	0-0	1	1	2	2	3	6	1	0	2	32
02	Boogie Fland	g	2-12	0-3	4-5	0	4	4	4	8	1	2	0	0	25
21	D.J. Wagner	g	4-9	0-1	0-0	0	0	0	2	8	3	2	0	0	30
04	Trevon Brazile		2-2	1-1	0-0	1	1	2	2	5	1	0	0	0	6
09	Jonas Aidoo		1-1	0-0	0-0	1	2	3	0	2	0	0	0	0	11
11	Karter Knox		0-0	0-0	0-0	0	1	1	1	0	0	1	0	0	7
24	Billy Richmond III		6-9	0-2	0-1	2	2	4	3	12	0	1	0	2	32
	Team					2	1	3							
	Totals		28-58	5-17	16-27	10	21	31	20	77	12	11	2	7	200
	FG % 1st Half: 12-27 3FG % 1st Half: 0-7					me: me:	28-58 5-17		8.3% 9.4%						Deadball Rebounds
	FT % 1st Half: 10-15						16-27		9.3%						3,2
Tech	ials: Todd Austin,Verne Hai nical fouls: Illinois-None. Ai ndance: 5707		t Jr.												

Last FG - ILLINI 2nd-01:16, AR 2nd-01:41. Largest lead - ILLINI by 17 1st-01:01, AR None. ILLINI led for 39:18. AR led for 00:00. Game was tied for 00:42.





35

³⁵ 109

-

Bench 25 39

Arkansas 109 • 5-1

die

			Total	3-Ptr		Re	boun	ds							
##	Player		FG-FGA	FG-FGA	FT-FTA	Off	Def	Tot	PF	TP	Α	то	Blk	Stl	Min
03	Adou Thiero	f	4-8	0-2	3-3	1	3	4	1	11	5	1	0	4	26
44	Zvonimir Ivisic	f	5-8	3-6	1-2	1	5	6	2	14	2	0	3	0	27
01	Johnell Davis	g	5-8	4-7	2-2	0	6	6	0	16	4	1	0	2	26
02	Boogie Fland	g	5-7	2-2	4-4	0	5	5	1	16	6	0	0	1	27
21	D.J. Wagner	g	5-11	3-7	0-0	1	5	6	0	13	3	0	0	2	25
04	Trevon Brazile		1-2	0-0	0-0	0	1	1	2	2	1	0	1	0	12
05	Casmir Chavis		1-3	0-0	0-0	0	1	1	0	2	0	1	0	0	6
08	Melo Sanchez		0-1	0-1	0-0	0	0	0	0	0	0	0	0	0	2
11	Karter Knox		8-14	3-8	2-2	1	5	6	2	21	1	0	1	0	24
14	Ayden Kelley		0-2	0-1	0-0	1	0	1	0	0	0	0	0	0	2
24	Billy Richmond III		6-8	0-0	2-4	3	6	9	2	14	1	1	0	0	21
25	Kareem Watkins		0-0	0-0	0-0	0	1	1	0	0	0	0	0	0	2
	Team					1	2	3							
_	Totals		40-72	15-34	14-17	9	40	49	10	109	23	4	5	9	200
	FG % 1st Half: 22-33 3FG % 1st Half: 7-13	53.8%	2nd half: 8	-21 38	.1% Ga	me:	40-72	4	5.6% 4.1%						Deadball tebounds
	FT % 1st Half: 9-11	81.8%	2nd half:	5-6 83	.3% Ga	me:	14-17	5	32.4%						-

Officials: Matt Jarman.Ron Groover.Don Daily Technical fouls: UMES-None. Arkansas-None

Attendance: 19200

core by periods	1st	2nd	Total		In	Off	
UMES	15	20	35	Points	Paint	T/O	
Arkansas	60	49	109	UMES	28	0	
				AR	48	31	

Last FG - UMES OT-01:53, AR OT-02:25. Largest lead - UMES None, AR by 75 OT-03:58.

UMES led for 00:00. AR led for 4	4:44. Game was tied	for 00:16.					
GAME 8 Espin 2	1	10	RV/RV ARKANSAS Miami Dec. 3, 2024 • Mia	32 44 40 33	73	73	J
	* °°° *		Dec. 3, 2024 • Mia	mi, rid. •	watsco center		

Arkansas 76 • 6-2

			Total	3-Ptr		Re	boun	ds							
##	Player		FG-FGA	FG-FGA	FT-FTA	Off	Def	Tot	PF	ΤР	Α	TO	Blk	Stl	Min
03	Adou Thiero	f	3-10	0-2	1-3	1	3	4	0	7	4	1	0	0	37
04	Trevon Brazile	f	3-4	0-0	0-0	1	4	5	2	6	0	1	0	1	19
01	Johnell Davis	g	4-7	3-6	1-2	1	4	5	4	12	1	1	0	2	27
02	Boogie Fland	g	6-13	4-9	2-2	0	4	4	3	18	6	2	0	0	33
21	D.J. Wagner	g	6-12	1-2	1-2	0	2	2	0	14	5	1	0	2	36
09	Jonas Aidoo		2-5	0-0	0-0	0	2	2	0	4	0	0	0	1	12
11	Karter Knox		1-3	0-0	0-0	1	0	1	1	2	0	1	0	0	8
24	Billy Richmond III		1-3	0-0	0-0	1	1	2	2	2	0	1	0	1	14
44	Zvonimir Ivisic		4-5	3-4	0-0	1	1	2	2	11	1	2	2	0	14
	Team					3	3	6				1			
	Totals		30-62	11-23	5-9	9	24	33	14	76	17	11	2	7	200
	FG % 1st Half: 13-31 3FG % 1st Half: 3-9 FT % 1st Half: 3-4	33.3% 2	nd half: 8	-14 57	.1% Ga		30-62 11-23 5-9	4	18.4% 17.8% 15.6%						Deadball Rebounds 1

Miami (FL) 73 • 3-5

			Total	3-Ptr		Re	bound	ds .							
##	Player		FG-FGA	FG-FGA	FT-FTA	Off	Def	Tot	PF	TP	Α	TO	Blk	Stl	Min
02	Brandon Johnson	f	2-7	1-5	0-1	1	2	3	1	5	4	1	1	0	34
01	Lynn Kidd	с	4-7	0-0	0-0	1	1	2	2	8	2	2	1	0	26
11	A.J. Staton-McCray	g	1-5	0-3	0-0	0	1	1	1	2	1	1	0	2	14
23	Austin Swartz	g	2-7	1-6	2-2	0	3	3	2	7	0	0	0	0	21
24	Nijel Pack	g	9-16	3-7	1-2	3	3	6	1	22	6	2	0	0	33
00	Matthew Cleveland		7-9	0-0	1-1	2	8	10	2	15	0	2	1	1	25
03	Jalil Bethea		0-1	0-1	0-0	0	2	2	1	0	1	0	0	0	9
05	Jalen Blackmon		4-7	4-7	0-0	1	2	3	2	12	0	3	0	0	20
10	Paul Djobet		0-1	0-0	2-2	0	1	1	0	2	0	0	1	0	18
	Team					0	2	2							
	Totals		29-60	9-29	6-8	8	25	33	12	73	14	11	4	3	200
	FG % 1st Half: 15-30 3FG % 1st Half: 4-13 FT % 1st Half: 6-7	30.8%	nd half: 5	-16 31	3% Ga	me: me: me:	29-60 9-29 6-8	3	8.3% 1.0% 5.0%						Deadball tebounds 1,1

Officials: Eric Lewis, Clarence Armstrong, Ron Groover Technical fouls: Arkansas-None. Miami (FL)-None.

Attendance: 6389

	In	In Off	In Off 2nd	In Off 2nd Fast
Points				
AR UM				
	Scc	Score tied -	Score tied - 2 times.	Score tied - 2 times.
			Lead changed - 1 time.	

Largest lead - AR by 3 2nd-01:47, UM by 11 1st-07:33. AR led for 01:47. UM led for 36:15. Game was tied for 01:58.



			Total	3-Ptr		Re	boun	ds							
##	Player		FG-FGA	FG-FGA	FT-FTA	Off	Def	Tot	PF	ΤР	А	TO	Blk	Stl	Min
05	Raekwon Horton	f	2-4	0-1	2-2	2	3	5	1	6	2	1	0	1	33
06	Mo Njie	c	1-3	0-1	0-0	1	2	3	2	2	0	0	4	0	9
01	Primo Spears	g	8-19	3-6	0-0	0	0	0	3	19	2	3	0	1	37
03	Tai'Reon Joseph	g	2-6	0-2	0-0	0	2	2	1	4	0	1	0	3	21
04	Marcus Millender	g	6-14	3-9	3-3	1	1	2	0	18	2	1	0	1	36
02	Jaquan Scott		2-7	0-2	0-0	0	1	1	4	4	0	1	0	1	17
12	Damari Monsanto		1-2	1-2	0-0	0	4	4	2	3	1	0	0	0	19
15	Jonnivius Smith		2-3	0-0	0-0	0	4	4	4	4	0	1	0	1	22
88	Skylar Wicks		0-1	0-1	0-0	0	1	1	0	0	0	0	0	0	6
	Team					0	0	0				1			
	Totals		24-59	7-24	5-5	4	18	22	17	60	7	9	4	8	200
	FG % 1st Half: 13-31						24-59		0.7%						Deadball
	3FG % 1st Half: 4-12			-12 25			7-24		9.2%					F	ebounds 0.1
	FT % 1st Half: 2-2	100.0% 2	nd half: 3	8-3 100.	.U% Ga	me:	5-5	10	0.0%						0,1

Arkansas 75 • 7-2

UTSA 60 • 3-5

Ark	ansas 75 • 7-2														
			Total	3-Ptr		Re	boun	ds .							
##	Player		FG-FGA	FG-FGA	FT-FTA	Off	Def	Tot	PF	ΤР	Α	TO	Blk	Stl	Min
03	Adou Thiero	f	8-10	0-1	10-13	3	7	10	1	26	3	2	1	0	30
09	Jonas Aidoo	f	3-9	0-0	2-2	2	5	7	0	8	2	0	2	1	27
01	Johnell Davis	g	5-7	3-5	0-0	0	1	1	1	13	3	4	1	0	34
02	Boogie Fland	g	3-11	0-3	0-1	1	5	6	1	6	7	4	0	1	31
21	D.J. Wagner	g	3-7	1-3	0-0	1	5	6	2	7	0	3	0	1	33
04	Trevon Brazile		3-4	0-0	0-0	0	4	4	1	6	0	0	1	1	15
11	Karter Knox		2-4	1-3	2-3	0	2	2	0	7	0	1	0	1	19
24	Billy Richmond III		1-1	0-0	0-0	0	0	0	1	2	0	0	0	0	11
	Team					2	0	2				1			
	Totals		28-53	5-15	14-19	9	29	38	7	75	15	15	5	5	200
	FG % 1st Half: 10-26 3FG % 1st Half: 3-9 FT % 1st Half: 4-8	33.3%	2nd half:	2-6 33	.3% Ga	me:	28-53 5-15 14-19	3	2.8% 3.3% 3.7%						Deadball Rebounds 1,2

Officials: Bharat Ramnanan, Steven Anderson, Doug Shows Technical fouls: UTSA-None. Arkansas-None. Attendance: 19200

core by periods	1st	2nd	Total		In	Off	2nd	Fast	
UTSA	32	28	60	Points UTSA	Paint	T/O	Chance	Break	
Arkansas	27	48	75	AR	22 40	12	13	13	

Score tied - 6 times. Lead changed - 4 times.

Last FG - UTSA 2nd-02:25, AR 2nd-01:17. Largest lead - UTSA by 8 1st-00:25, AR by 16 2nd-04:59. UTSA led for 05:43. AR led for 25:20. Game was tied for 08:57.

	CAME 11	2		UCA			28	2	9	5	7 F			à.,	
	GAME II	Alternation.	57				20	_		J	1	87	/	-	
4	die earn in		JI	RV/RV AF	RANSAS		46	3	6	8	2	U/			
	ALL ALLAN T		Dec. 14,	2024 • N	orth Litt	e Ro	ck, A	rk. •	Simn	ions l	Bank	Are	na	20	3
Cen	itral Arkansas 57 • 2	-8													
			Total	3-Ptr		Re	bound	ls							
##	Player		FG-FGA	FG-FGA	FT-FTA	Off	Def	Tot	PF	ΤР	Α	то	Blk	Stl	Min
00	Ubong Abasi Etim	f	0-0	0-0	0-0	0	1	1	0	0	0	0	0	1	16
03	Brayden Fagbemi	g	3-11	2-5	1-2	2	0	2	0	9	2	2	0	3	34
13	Ben Fox	g	2-7	2-6	6-8	0	2	2	2	12	0	0	0	0	30
25	Elias Cato	g	4-11	0-5	7-8	0	2	2	3	15	0	1	1	0	33
32	Layne Taylor	g	5-13	3-8	0-0	0	3	3	1	13	3	2	0	0	36
04	Nehemiah Turner		0-1	0-0	0-0	0	1	1	1	0	1	1	0	0	8
10	Owen Derhmann		0-0	0-0	0-0	0	0	0	0	0	0	0	0	0	1
15	Michael Evbagharu	I	2-6	0-1	0-0	1	4	5	1	4	2	0	0	0	18
17	Ethan Thomas		0-0	0-0	0-0	0	0	0	0	0	0	0	0	0	1
23	Diogo Seixas		0-0	0-0	0-0	0	1	1	0	0	0	1	0	0	6
24	Cole McCormick		2-5	0-3	0-0	0	1	1	1	4	0	1	0	2	17
	Team					3	1	4				1			
	Totals		18-54	7-28	14-18	6	16	22	9	57	8	9	1	6	200
	FG % 1st Half: 9-27 3FG % 1st Half: 3-15 FT % 1st Half: 7-8	20.0% 2	nd half: 4	-27 33. -13 30. -10 70.	8% Gai	me:	18-54 7-28 14-18	2	3.3% 5.0% 7.8%						Deadball ebound: 1

Arkansas 82 • 9-2

					Total	3-Ptr		Re	boun	ds							
*#	Player				FG-FGA	FG-FGA	FT-FTA	Off	Def	Tot	PF	TP	Α	то	Blk	Stl	Min
04	Trevon Brazil	le		f	4-6	0-1	3-4	3	4	7	3	11	1	3	5	0	21
09	Jonas Aidoo			f	6-6	0-0	1-2	0	4	4	1	13	0	0	2	0	25
01	Johnell Davis			g	4-7	3-6	0-0	0	1	1	1	11	1	1	0	0	30
02	Boogie Fland			g	7-11	2-4	0-0	0	5	5	2	16	9	1	0	5	34
21	D.J. Wagner			g	5-9	3-4	0-0	0	1	1	2	13	6	3	0	0	30
00	Jaden Karule	twa			0-0	0-0	0-0	0	0	0	0	0	0	0	0	0	1
08	Melo Sanche	z			0-0	0-0	0-0	0	0	0	0	0	0	0	0	0	1
11	Karter Knox				5-8	1-2	3-3	1	3	4	1	14	3	2	0	0	22
24	Billy Richmor	nd III			2-4	0-0	0-0	3	2	5	3	4	1	1	0	0	19
25	Kareem Wat	kins			0-0	0-0	0-0	0	0	0	0	0	0	0	0	0	2
14	Zvonimir Ivis	ic			0-4	0-3	0-0	0	6	6	0	0	2	1	2	0	15
	Team							0	3	3							
	Totals				33-55	9-20	7-9	7	29	36	13	82	23	12	9	5	200
	FG % 1st Half:	19-28	67.9%	21	nd half: 14	4-27 51	.9% Ga	me:	33-55	e	0.0%						Deadball
	3FG % 1st Half:	5-11	45.5%	21	nd half:	4-9 44	.4% Ga	me:	9-20	4	5.0%					F	Rebound
	FT % 1st Half:	3-3	100.0%	21	nd half: 4	4-6 66	.7% Ga	me:	7-9	7	7.8%						1,4

by periods	1st	2nd	Total		In	Off	2nd	Fast	
tral Arkansas	28	29	57	Points	Paint	T/O	Chance	Break	
ansas	46	36	82	UCA AR	18 44	9 11	8 11	21	

Last FG - UCA 2nd-00:29, AR 2nd-04:44. Largest lead - UCA None, AR by 31 2nd-10:34. UCA led for 00:00. AR led for 39:38. Game was tied for 00:22.



			Total	3-Ptr		Re	boun	ds							
##	Player		FG-FGA	FG-FGA	FT-FTA	Off	Def	Tot	PF	TP	А	TO	Blk	Stl	Min
01	Danny Wolf	f	6-11	0-2	2-3	2	7	9	3	14	9	3	0	0	33
50	Vladislav Goldin	с	7-9	0-0	3-5	1	8	9	2	17	1	1	2	0	28
03	Tre Donaldson	g	3-7	1-3	2-4	0	2	2	3	9	3	4	0	3	32
04	Nimari Burnett	g	4-8	1-3	1-2	2	1	3	4	10	0	3	0	0	25
11	Roddy Gayle Jr.	g	6-13	0-2	1-2	0	3	3	2	13	2	3	0	2	29
10	Justin Pippen		1-1	1-1	0-0	0	0	0	1	3	0	0	0	0	3
15	Rubin Jones		1-3	0-1	0-0	0	1	1	0	2	3	1	0	2	19
24	Sam Walters		2-2	2-2	0-0	0	0	0	1	6	0	0	0	0	14
42	Will Tschetter		4-5	3-4	2-2	0	0	0	3	13	0	2	0	0	17
	Team					3	2	5							
	Totals		34-59	8-18	11-18	8	24	32	19	87	18	17	2	7	200
	FG % 1st Half: 19-31 3FG % 1st Half: 7-12 FT % 1st Half: 4-5	58.3% 2	nd half: 1	-28 53. 1-6 16. -13 53.	7% Ga	me:	34-59 8-18 11-18	4	57.6% 14.4% 51.1%						Deadball lebounds 2
	11/0 13c11dll. 4*3	00.070 2	nu null. /	-13 33.	070 00	inc.	11-10		/1.1/0						

Arkansas 89 • 8-2

			Total	3-Ptr		Re	boun	ds							
##	Player		FG-FGA	FG-FGA	FT-FTA	Off	Def	Tot	PF	TP	А	TO	Blk	Stl	Min
03	Adou Thiero		6-9	1-2	0-0	2	2	4	1	13	0	2	0	1	22
09	Jonas Aidoo		3-6	0-0	5-8	3	4	7	3	11	0	2	2	2	26
01	Johnell Davis		2-8	1-4	1-1	0	4	4	3	6	1	2	0	0	31
02	Boogie Fland		6-18	2-7	6-6	0	1	1	0	20	7	2	0	2	37
21	D.J. Wagner		7-12	2-3	0-0	2	1	3	3	16	5	2	0	0	35
04	Trevon Brazile		6-8	1-3	2-6	1	5	6	4	15	1	1	1	3	26
11	Karter Knox		2-2	1-1	0-1	0	3	3	1	5	0	0	0	0	13
24	Billy Richmond III		0-0	0-0	0-0	0	0	0	0	0	0	0	0	0	1
44	Zvonimir Ivisic		1-3	1-3	0-0	0	1	1	2	3	2	2	0	0	9
	Team					4	1	5				1			
	Totals		33-66	9-23	14-22	12	22	34	17	89	16	14	3	8	200
	FG % 1st Half: 17-33 3FG % 1st Half: 4-11 FT % 1st Half: 7-8	36.4%	2nd half: 5	-12 41	.7% Ga	me:	33-66 9-23 14-22	3	0.0% 9.1% 3.6%						Deadball tebounds 5

Officials: Owen Shortt, Paul Szelc, Keith Kimble Technical fouls: Michigan-Will Tschetter. Arkansas-D.J. Wagner. Attendance: 14846

Score by periods	1st	2nd	Total
Michigan	49	38	87
Arkansas	45	44	89

Last FG - MICH 2nd-01:28, AR 2nd-03:01. Largest lead - MICH by 15 1st-08:58, AR by 18 2nd-10:15. MICH led for 15:18. AR led for 21:22. Game was tied for 03:20.

GAME 12	睿	00	North Carolina A&T RV/RV ARKANSAS 1, 2024 • Fayetteville	31 <mark>54</mark> , Ark	36 41 • Bi	67 <mark>95</mark> Id Walton	95 Arena	
N.C. A&T 67 • 3-10								

			Total	3-Ptr		Re	boun	ds							
**	Player		FG-FGA	FG-FGA	FT-FTA	Off	Def	Tot	PF	TP	А	то	Blk	Stl	Min
16	Nikolaos Chitikoudis	f	2-2	0-0	1-2	3	3	6	1	5	0	1	0	1	12
01	Ryan Forrest	g	8-28	1-5	2-6	3	5	8	2	19	3	1	0	1	35
03	Camian Shell	g	2-4	0-0	0-1	4	1	5	2	4	1	0	0	1	36
05	Jahnathan Lamothe	g	2-11	0-4	0-0	1	5	6	3	4	0	2	0	0	34
07	Landon Glasper	g	7-21	2-11	0-0	0	1	1	0	16	3	2	0	1	34
11	Jordan Martin		0-1	0-0	0-0	0	0	0	0	0	0	0	0	0	2
13	Jason Murphy		3-3	0-0	0-0	3	1	4	1	6	0	1	0	0	11
15	Jalal McKie		2-3	1-2	4-6	0	1	1	0	9	0	0	0	0	16
20	Chanler Montgomery		0-0	0-0	0-0	0	0	0	0	0	0	0	0	0	1
31	Efstratios Kalliontz		1-2	0-0	0-0	2	1	3	4	2	0	1	1	1	18
33	Julius Reese		0-0	0-0	2-2	0	1	1	0	2	0	0	0	0	1
	Team					1	5	6							
	Totals		27-75	4-22	9-17	17	24	41	13	67	7	8	1	5	200
	FG % 1st Half: 11-31 35.5%						27-75		6.0%						Deadball
	3FG % 1st Half: 3-11 27.3%					me:	4-22		8.2%					F	Rebounds 6.1
	FT % 1st Half: 6-13 46.2%	21	nd half: 3	-4 75.	.0% Ga	me:	9-17	5	2.9%						0,1

Arkansas 95 • 10-2

			Total	3-Ptr		Re	boun	ds							
**	Player		FG-FGA	FG-FGA	FT-FTA	Off	Def	Tot	PF	TP	Α	то	Blk	Stl	Min
03	Adou Thiero	f	5-8	1-1	3-4	2	2	4	2	14	0	0	1	0	19
09	Jonas Aidoo	f	7-13	0-1	3-3	5	6	11	0	17	2	1	3	1	22
11	Karter Knox	f	3-9	1-5	4-4	0	4	4	2	11	2	0	1	0	23
02	Boogie Fland	g	5-10	1-6	1-1	0	3	3	1	12	11	2	0	1	36
21	D.J. Wagner	g	3-8	2-5	2-2	0	4	4	1	10	3	1	0	0	36
00	Jaden Karuletwa		0-1	0-0	0-0	0	0	0	1	0	0	0	0	0	2
04	Trevon Brazile		5-6	1-2	0-0	3	6	9	2	11	3	1	3	0	27
14	Ayden Kelley		1-1	0-0	0-0	0	0	0	0	2	0	0	0	0	2
24	Billy Richmond III		4-6	0-0	2-5	1	4	5	3	10	3	1	1	2	19
25	Kareem Watkins		0-0	0-0	0-0	0	0	0	0	0	1	0	0	0	1
44	Zvonimir Ivisic		4-12	0-4	0-0	2	1	3	4	8	1	0	0	0	13
	Team					1	3	4							
	Totals		37-74	6-24	15-19	14	33	47	16	95	26	6	9	4	200
	FG % 1st Half: 21-40	52.5% 2	nd half: 10	5-34 47.	1% Ga	me:	37-74	5	60.0%					1	Deadball
	3FG % 1st Half: 3-12	25.0% 2	nd half: 3	-12 25	.0% Ga	me:	6-24	2	5.0%					F	lebounds
	FT % 1st Half: 9-10	90.0% 2	nd half: (6-9 66	.7% Ga	me:	15-19	7	8.9%						2
Offic	ials: Chris Ford, Mike Nance	e,Joe Lindsay													

Technical fouls: N.C. A&T-None. Arkansas-None. Attendance: 19200

by periods	1st	2nd	Total		In	Off	2nd	Fast	
. A&T	31	36	67	Points	Paint	T/O	Chance	Break	
ansas	54	41	95	NCA&T AR	40 52	6 12	12 14	18 11	

Last FG - NCA&T 2nd-00:37, AR 2nd-00:53. Largest lead - NCA&T None, AR by 37 2nd-09:14. NCA&T led for 00:00. AR led for 39:48. Game was tied for 00:12.



Off2ndFastT/OChanceBreak1794211210

Score tied - 2 times. Lead changed - 4 times.

Bench 24 23

In Paint 46 42

Points MICH AR



Oakland 62 • 4-10 Total 3-Ptr Rebounds Player DQ Cole FG-FGA FG-FGA FT-FTA Off Def Tot PF TP A TO Blk Stl Min ## 34 10 4-7 1-4 0-0 2 1 3 1 9 2 2 1 2 0 12 Tuburu Naivalurua 9-15 0-0 0-0 2 7 9 2 18 0 1 0 37 2 2 32 23 Allen David Mukeba 7-13 0-0 3-6 1 5 6 0 4 17 5 1 2 0 06 Malcolm Christie 1-10 1-8 3-4 0 0 1 6 0 0 30 g 1-5 0-1 1 1 0 0 07 Isaiah Jones 0-3 4-6 2 3 5 0 3 6 0 0 0 20 0-0 0 0 0 00 Nassim Mashhour 0-0 0 0 5 Jaylen Jones Jeremiah Bembry 1-4 1-3 01 0-0 2-2 0 0 0 0 0 3 0 1 1 0 2 0 18 4 0-0 0-0 0 0 0 02 3 9 0 11 Jayson Woodrich 0-1 0-1 0-0 0 0 1 0 0 0 0 0 13 Warren Marshall IV 0-0 0-0 0-0 0-0 0-0 0-0 0 0 0 0 0 0 0 0 0 0 0 0 1 5 6 Deng Majak 1 0 0 22 1 1 25 Cooper Craggs 0-1 0-1 0-0 0 0 0 0 0 0 1 0 Team 24-60 2-17 12-18 11 17 28 13 62 9 13 3 6 200 Totals FG % 1st Half: 16-29 3FG % 1st Half: 1-5 FT % 1st Half: 6-8 55.2% 20.0% 75.0% 2nd half: 8-31 25.8% 2nd half: 1-12 8.3% 2nd half: 6-10 60.0% Game: 24-60 Game: 2-17 Game: 12-18 Deadball Rebound: 3,1 40.0% 40.0% 11.8% 66.7%

39 23

42 50

92

62

92

Score tied - 7 times. Lead changed - 7 times.

Arkansas 92 • 11-2

AII	xansas 52 • 11-2														
			Total	3-Ptr		Re	boun	ds .							
**	Player		FG-FGA	FG-FGA	FT-FTA	Off	Def	Tot	PF	TP	Α	то	Blk	Stl	Min
03	Adou Thiero	f	7-11	0-1	6-6	1	5	6	3	20	6	3	2	3	30
09	Jonas Aidoo	f	3-4	0-0	0-0	0	2	2	1	6	0	1	1	1	16
11	Karter Knox	f	6-8	3-5	2-2	0	3	3	1	17	2	1	0	1	28
02	Boogie Fland	g	9-16	5-8	1-2	0	2	2	0	24	6	0	0	0	36
21	D.J. Wagner	g	3-7	2-5	0-0	1	4	5	2	8	2	2	0	2	35
04	Trevon Brazile		4-7	0-2	1-2	2	6	8	3	9	1	3	6	0	25
24	Billy Richmond III		3-4	0-0	2-2	1	3	4	3	8	4	2	0	1	23
44	Zvonimir Ivisic		0-1	0-1	0-0	0	2	2	2	0	0	1	1	0	7
	Team					1	0	1							
	Totals		35-58	10-22	12-14	6	27	33	15	92	21	13	10	8	200
	FG % 1st Half: 16-28	57.1% 2	nd half: 19	9-30 63.	3% Ga	me:	35-58	e	0.3%						Deadball
	3FG % 1st Half: 3-9						10-22		15.5%						Rebound
	FT % 1st Half: 7-8	87.5% 2	nd half:	5-6 83.	3% Ga	me:	12-14	8	85.7%						1,1

Officials: Josue Nieves, Vladimir Toyard-Tadal, Chuck Jones Technical fouls: Oakland-None. Arkansas-None.

Attendance: 19200

ore by periods	1st	2nd	Total		In	Off	2nd	Fas
akland	39	23	62	Points	Paint	T/O	Chance	Break
	42	50	92	OAK	42 38	11 21	2	10 28

Last FG - OAK 2nd-02:55, AR 2nd-00:26. Largest lead - OAK by 2 1st-19:08, AR by 30 2nd-00:26. OAK led for 01:45. AR led for 32:31. Game was tied for 05:44.

	GAME 15	01	71	#23/22 (le Miss		33	4	10	7	3	11			
-		Ole	15		RKANSAS		33		3		6	DC)		5
-		Miss	Jan. 8	3, 2025 ·	 Fayette 	eville	e, Ar	k. •	Bud	Walt	on A	rena		20	3
Ole	e Miss 73 • 13-2,2-0 9	SEC													
			Total	3-Ptr		Re	bound	ls .							
##	Player		FG-FGA	FG-FGA	FT-FTA	Off	Def	Tot	PF	ΤР	А	то	Blk	Stl	Mir
00	Malik Dia	f	7-12	2-4	5-9	1	7	8	4	21	1	0	1	0	28
03	Sean Pedulla	g	4-8	3-4	5-7	1	0	1	4	16	3	0	0	1	35
07	Davon Barnes	g	2-3	1-1	0-0	0	0	0	1	5	0	1	0	0	19
11	Matthew Murrell	g	3-7	2-5	1-2	0	4	4	2	9	0	0	0	1	28
14	Dre Davis	g	2-4	0-2	6-8	2	5	7	3	10	1	1	0	1	19
04	Jaemyn Brakefield		1-4	0-1	1-2	2	4	6	5	3	2	0	0	0	22
05	Jaylen Murray		2-9	0-4	0-0	0	6	6	2	4	6	2	0	2	34
08	Eduardo Klafke		2-3	1-2	0-0	0	2	2	0	5	0	0	0	0	1
10	John Bol		0-0	0-0	0-0	0	0	0	0	0	0	0	1	0	
	-					~	~								

realli							J 2	4			1			
Totals			23-5	0 9-2	3 18	-28 6	5 30	36 21	73	13	5	2	5	200
FG % 1st Half: 3FG % 1st Half: FT % 1st Half:	4-12	40.7% 33.3% 63.6%	2nd half: 2nd half: 2nd half:	5-11	52.2% 45.5% 64.7%	Game: Game: Game:	9-23	39.1%						Deadball tebounds 4

Tetel 2.04-

Arkansas 66 • 11-4,0-2 SEC

				Total	3-Ptr		Re	boun	ds							
##	Player			FG-FGA	FG-FGA	FT-FTA	Off	Def	Tot	PF	TP	А	TO	Blk	Stl	Min
03	Adou Thiero		f	7-12	0-0	3-5	4	5	9	3	17	2	1	1	2	28
09	Jonas Aidoo		f	0-0	0-0	2-3	1	4	5	2	2	0	2	1	0	17
11	Karter Knox		f	1-2	1-2	1-2	0	1	1	2	4	1	1	1	0	18
02	Boogie Fland		g	5-20	1-8	3-5	1	5	6	1	14	5	0	0	0	36
21	D.J. Wagner		g	4-13	0-5	3-3	0	2	2	2	11	0	1	0	0	39
01	Johnell Davis			4-9	3-7	4-4	0	3	3	4	15	1	0	0	0	30
04	Trevon Brazile			1-1	0-0	1-2	2	5	7	1	3	2	0	1	0	21
24	Billy Richmond III			0-0	0-0	0-0	0	0	0	2	0	1	1	0	0	7
44	Zvonimir Ivisic			0-2	0-1	0-0	0	1	1	1	0	0	0	0	0	4
	Team						0	1	1							
	Totals			22-59	5-23	17-24	8	27	35	18	66	12	6	4	2	200
	FG % 1st Half: 13-30	43.3%	21	nd half: 9	-29 31	.0% Ga	me:	22-59	3	7.3%						Deadball
	3FG % 1st Half: 4-12	33.3%	21	nd half: 1	-11 9.	1% Ga	me:	5-23	2	1.7%					F	Rebound
	FT % 1st Half: 3-7	42.9%	21	nd half: 14	I-17 82.	4% Ga	me:	17-24	7	0.8%						6

					Off	2nd	Fast
33	40	73	Points	Paint	T/O	Chance	Break
33	33	66	AR	26	4 8	11	8 4
				33 40 73 OM	33 40 73 OM 26	33 40 73 OM 26 4	33 40 73 0M 26 4 7

Last FG - OM 2nd-01:10, AR 2nd-00:21. Largest lead - OM by 11 2nd-08:31, AR by 9 1st-16:19. OM led for 19:09. AR led for 18:06. Game was tied for 02:45.



Arkansas 52 • 11-3,0-1 SEC

	ansas 52 • 11-3,0-1															
				Total	3-Ptr		1	ound							اس	
811	Player			FG-FGA	FG-FGA	FT-FTA		Def	Tot	PF	TP	A	TO	Blk	Stl	Min
03	Adou Thiero		f	3-7	0-2	0-4	0	5	5	4	6	3	2	2	2	25
09	Jonas Aidoo		f	2-3	0-1	0-2	0	5	5	2	4	0	1	3	2	29
11	Karter Knox		f	2-4	2-4	0-0	0	0	0	2	6	0	2	1	0	1
02	Boogie Fland		g	5-15	2-9	0-0	3	0	3	2	12	3	1	0	3	35
21	D.J. Wagner Johnell Davis		g	6-12 0-4	1-5 0-4	4-5 0-0	0	2	2	2	17 0	3 0	4	0	0	30
01	Trevon Brazile			0-4	0-4	2-2	0	2	2	4	2	0	1	1	0	13
04 24	Billy Richmond III			1-4	0-2	0-0	1	1	2	4	2	0	1	0	1	1
24 44	Zvonimir Ivisic			1-4	1-2	0-0	1	2	3	1	3	0	2	3	0	1
44	Team			1-2	1-2	0-0	3	2	5	1	3	0	2	5	0	1
_	Totals			20-53	6-29	6-13	9	20	29	19	52	9	15	10	8	200
						'					52	2	10	10		
	FG % 1st Half: 10-24 3FG % 1st Half: 4-12	41.7)-29 34.			20-53		7.7%						Deadb lebour
	3FG % 1st Half: 4-12 FT % 1st Half: 3-8	33.3 37.5			-17 11. 3-5 60.			6-29 6-13		0.7%						4
Ter	nessee 76 • 14-0,1-0	0 SEC														
				Total	3-Ptr		Rel	oouno								
##	Player			FG-FGA	FG-FGA	FT-FTA	Off	Def	Tot	PF	TP	Α	TO	Blk	Stl	Mi
)7	Igor Milicic Jr.		f	4-11	2-5	3-5	6	12	18	3	13	5	4	1	1	3
34	Felix Okpara		с	4-8	0-0	2-2	3	1	4	3	10	0	0	0	0	2
02	Chaz Lanier		g	10-20	5-9	4-4	0	2	2	2	29	0	1	0	0	3
)5	Zakai Zeigler		g	4-11	2-5	2-2	2	3	5	1	12	7	2	0	3	3
15	Jahmai Mashack		g	1-4	0-0	1-2	0	3	3	3	3	3	0	0	3	2
)3	Bishop Boswell			0-0	0-0	0-0	0	0	0	0	0	0	1	0	0	
08	Darlinstone Dubar			0-3	0-1	0-0	1	1	2	0	0	1	1	0	0	
11	Jordan Gainey			3-10	1-6	0-0	3	2	5	1	7	2	3	0	3	2
12	Cade Phillips			1-2	0-0	0-0	4	2	6	3	2	0	0	0	0	1
	Team						5	1	6				1			
	Totals			27-69	10-26	12-15	24	27	51	16	76	18	13	1	10	20
	FG % 1st Half: 15-37	40.5	% 2ı	nd half: 12	-32 37	.5% Ga	me: 2	27-69	3	9.1%						Deadb
)ffir	ials: Wil Howard,Courtne															
Tech	inical fouls: Arkansas-Non															
Tech Atte	nical fouls: Arkansas-Non ndance: 21678		see-Nor	1e.												
Tech Atte Sco	nical fouls: Arkansas-Non ndance: 21678 re by periods		see-Nor	ne. 2nd T	otal			Points	5	In Paint	01 T/		2nd Chance		ist eak	Bench
Fech Atte Sco Arka	nical fouls: Arkansas-Non ndance: 21678		see-Nor	2nd T 25	otal 52 76			AR	5	Paint 22	T/ 6	0	Chance 10	Bri	eak B	Bench 7 9
Fech Atte Sco Arka	inical fouls: Arkansas-Non ndance: 21678 re by periods ansas		1st 27	2nd T 25	52				ŝ	Paint	T/	0	Chance	Bri	eak B	
Fech Atte Sco Arka Ten	inical fouls: Arkansas-Non ndance: 21678 re by periods ansas nessee FG - AR 2nd-00:33, UT 2nd-01	0:57.	1st 27 42	2nd T 25	52			AR	ā	Paint 22 26 So	T/ 6 13 core tiec	D 1 3 1-3 tir	Chance 10 16 nes.	Bri	eak B	7
Sco Arka Arka Ten ast I	inical fouls: Arkansas-Non ndance: 21678 re by periods ansas nessee	0:57. JT by 27 2	1st 27 42 nd-00:57.	2nd Tr 25 34	52			AR	5	Paint 22 26 So	T/ 6 13	D 1 3 1-3 tir	Chance 10 16 nes.	Bri	eak B	7
Fech Atte Sco Arka Ten Last I	inical fouls: Arkansas-Non ndance: 21678 ansas nessee FG - AR 2nd-00:33, UT 2nd-00 st lead - AR by 3 1st-16:13, L	0:57. JT by 27 2	1st 27 42 nd-00:57.	2nd Tr 25 34	52 76	rida		AR UT		Paint 22 26 So	T/ 6 1: core tiec ead char	D 1 - 3 tir nged	Chance 10 16 nes.	Bri	eak B	7
Sco Arka Arka Ten ast I	inical fouls: Arkansas-Non ndance: 21678 ansas nessee FG - AR 2nd-00:33, UT 2nd-00 st lead - AR by 3 1st-16:13, L	0:57. JT by 27 2	1st 27 42 nd-00:57.	2nd Tr 25 34	52 76 #8/8 Flo			ar ut 28	4	Paint 22 26 So Le	T/ 6 1: core tiec ead char	D 1 3 1 - 3 tir 1 ged 71	Chance 10 16 nes.	Bri	eak B	7
Sco Arka Arka Ten ast I	inical fouls: Arkansas-Non ndance: 21678 ansas nessee FG - AR 2nd-00:33, UT 2nd-00 st lead - AR by 3 1st-16:13, L	0:57. JT by 27 2	1st 27 42 nd-00:57.	2nd T 25 9 34 2 02:51.	52 76 #8/8 Flo RV/RV AF	RKANSAS		AR UT 28 35	4	Paint 22 26 So Le	T/ 6 13 core tiec ead char 7	D 1 3 1 - 3 tir nged 71 3	Chance 10 16 nes. 4 times	Bre 1 1 1 1 1	eak B	7
Sco Arka Arka Ten ast I	inical fouls: Arkansas-Non ndance: 21678 ansas nessee FG - AR 2nd-00:33, UT 2nd-00 st lead - AR by 3 1st-16:13, L	0:57. JT by 27 2	1st 27 42 nd-00:57.	2nd T 25 9 34 2 02:51.	52 76 #8/8 Flo	RKANSAS		AR UT 28 35	4	Paint 22 26 So Le	T/ 6 13 core tiec ead char 7	D 1 3 1 - 3 tir nged 71 3	Chance 10 16 nes. 4 times	Bre 1 1 1 1 1	eak B	7
ech Atte Scor Arka Ten ast I arge	nical fouls: Arkansas-Non ndance: 21678 re by periods ansas reasse re - AR 2nd-00:33, UT 2nd-00 st lead - AR by 3 1st-16:13, 1 d for 03:09, UT led for 34:00	0:57. UT by 27 21. . Game wa	1st 27 42 nd-00:57.	2nd T 25 9 34 2 02:51.	52 76 #8/8 Flo RV/RV AF	RKANSAS		AR UT 28 35	4	Paint 22 26 So Le	T/ 6 13 core tiec ead char 7	D 1 3 1 - 3 tir nged 71 3	Chance 10 16 nes. 4 times	Bre 1 1 1 1 1	eak B	7
ech atte Arka Ten ast I arge R le	inical fouls: Arkansas-Non ndance: 21678 ansas nessee FG - AR 2nd-00:33, UT 2nd-00 st lead - AR by 3 1st-16:13, L	0:57. UT by 27 21. . Game wa	1st 27 42 nd-00:57.	2nd T 25 9 34 2 02:51.	52 76 #8/8 Flo RV/RV AF	RKANSAS	eville	AR UT 28 35	4 3 k. •	Paint 22 26 So Le	T/ 6 13 core tiec ead char 7	D 1 3 1 - 3 tir nged 71 3	Chance 10 16 nes. 4 times	Bre 1 1 1 1 1	eak B	7
Flo	nical fouls: Arkansas-Non ndance: 21678 re by periods ansas nessee FG - AR 2nd-00:33, UT 2nd-01 st lead - AR by 3 15:16:13, 0 GAME 16 FG - MAE 17 FG - M	0:57. UT by 27 21. . Game wa	1st 27 42 nd-00:57.	2nd T 25 9 34 2 •02:51.	52 76 #8/8 Flo RV/RV Af 3.Ptr	KANSAS Fayette	Ret	28 35 , Ar	4 3 k. •	Paint 22 26 So Le 3 8 Bud	T/ 6 13 core tiec ead char 7 Walt	D 4-3 tir anged	thance 10 16 nes. 4 times	a Bro	eak 3	79
Flo	nical fouls: Arkansas-Non ndance: 21678 re by periods ansas nessee FG - AR 2nd-00-33, UT 2nd-00 st lead - AR by 3 154-1651, 4 GANE 16 or 343.00 GANE 16 or 343.00 GANE 16 COMPANY 10 - 155-1, 2-1 SE Player	0:57. UT by 27 21. . Game wa	1st 27 42 ad-00:57 as tied for	2nd T. 25 ! 34 . •02:51. •02:51. •02:51. •02:51. •02:51. •02:51. •02:51. •02:51.	52 76 #8/8 Flo RV/RV AF 7 2025 C 3-Ptr FG-FGA	KANSAS Fayett	Reb Off	28 35 9, Ar	4 3 k. •	Paint 22 26 So Le 3 8 Bud PF	T/ 6 13 core tiec ead char 7 Walt TP	D 1-3 tir 3 71 3 3 0 n A A	Chance 10 16 nes. 4 times TO	BIK	eak 3 3	7 9
Flo	nical fous: arkansas-Non ndance: 21678 re by periods ansas nessee FG - AR 2nd-00:33, UT 2nd-01 st lead - AR by 3 151-1613, 14 d for 03:09, UT led for 34:00 GAME 16 CALLET 16 FIG - AR 2nd-00:33, UT 2nd-01 st lead - AR by 3 151-1613, 14 for 03:09, UT led for 34:00 CALLET 16 FIG - AR 2nd-00:33, UT 2nd-01 st lead - AR by 3 151-1613, 14 FIG - AR 2nd-00:33, UT 2nd-01 st lead - AR by 3 151-1613, 14 FIG - AR 2nd-00:33, UT 2nd-01 st lead - AR by 3 151-1613, 14 FIG - AR 2nd-00:33, UT 2nd-01 st lead - AR by 3 151-1613, 14 FIG - AR 2nd-00:33, UT 2nd-01 St lead - AR by 3 151-1613, 14 St lead - AR by 3 151-1613, 15 St le	0:57. UT by 27 21. . Game wa	1st 27 42 and-00:57. s tied for	2nd Tr 25 9 34 2 •02:51. 71 Jan. 8 Total FG-FGA 4-7	52 76 #8/8 Flo RV/RV AF 3-Ptr FG-FGA 1-1	FT-FTA 3-5	Ret Off 2	28 35 , Ar Def 8	4 3 k. • ^{ds} Tot 10	Paint 22 26 Se Le Bud PF 3	T/ 6 13 core tiec ead char 7 Walt TP 12	D 1-3 tir anged	Chance 10 16 nes. 4 times 6 C	Brr Brr Blk Blk 3	stl 0	7 9 Mi 2
Flo	nical fous: arkansas-Non ndance: 21678 re by periods ansas nessee rg - AR 2nd-00:33, UT 2nd-00 st lead - AR by 3 131-1613, 31 d for 03:09, UT led for 34:00 GAME 16 GAME 16 GAME 16 GAME 16 GAME 17 1 • 15-1,2-1 SE Player Alex Condon Rueben Chinyelu	0:57. UT by 27 21. . Game wa	1st 27 42 42 f c	2nd Tr 25 9 34 2 02:51. 71 Jan. 8 Total FG-FGA 4-7 1-2	52 76 #8/8 Flo RV/RV Af , 2025 9 3-Ptr FG-FGA 1-1 0-0	FT-FTA 3-5 0-1	Rel Off 2	AR UT 28 35 35 5 4 7 4 7 8 8 8 6	4 3 k. • ds Tot 10 7	Paint 22 26 So Le Bud PF 3 5	T// 6 1: core tiece ead char 7 WWalt TP 12 2	D - 3 tir nged 71 3 0 n A 4 4 1	Chance 10 16 mes. 4 times TO 0 0	BIk 3 2	Stl 0 0	7 9 <u>Mi</u> 2 2
Flo	nical fouls: Arkansas-Non ndance: 21678 re by periods ansas nessee FG - AR 2nd-00:33, UT 2nd-01 st lead - AR by 3 1st-16:13, U GAME 16 GAME 16 FI FI Player Alex Condon Rueben Chinyelu Walter Clayton Jr.	0:57. UT by 27 21. . Game wa	1st 27 42 42 f c g	2nd T 25 2 34 2 02:51. 71 Jan. 8 FG-FGA 4-7 1-2 4-15	52 76 #8/8 Flo RV/RV Af 7, 2025 9 3-Ptr FG-FGA 1-1 0-0 2-9	FT-FTA 3-5 0-1 2-2	Rel Off 2 1	AR UT 28 35 2, Ar Def 8 6 2	4 3 k. • ^{ds} 10 7 3	Paint 22 26 3 8 But 9 F 3 5 1	T// 6 1: core tiece rad char 7 Walt TP 12 2 12	D - 3 tir anged 71 3 0 n A 4 1 5	Chance 10 16 nes. 4 times TO 0 0 3	Blk Blk 3 0	Stl 0 0 0	7 9 Mi 2 2 3
Flo	nical fouls: Arkansas-Non ndance: 21678 re by periods ansas nessee rG - AR 2nd-00:33, UT 2nd-0 st lead - AR by 3 151-1613, U GANE 16 GANE 16 GANE 16 Filayer Alex Condon Rueben Chinyelu Walter Clayton Jr. Will Richard	0:57. UT by 27 21. . Game wa	1st 27 42 ad-00:57.7 s tied for	2nd T. 25 9 34 7 02:51. 702:51. 701 Jan. 8 Total FG-FGA 4-77 1-2 4-15 4-11	52 76 #8/8 Flo RV/RV Af 5 2025 5 3-Ptr FG-FGA 1-1 0-0 2-9 1-6	FT-FTA 3-5 0-1 2-2 3-5	Rel Off 2 1 1	AR UT 28 35 , Ar Def 8 6 2 7	4 3 k. • ds Tot 10 7 3 8	Paint 22 26 3 8 Bud PF 3 5 1 3	T// 6 1: core tiece ead char 7 Walt TP 12 2 12 12	D 1-3 tir ngged 71 3 0 n A 4 1 5 1	Chance 10 16 mes. 4 times trent TO 0 0 3 1	Blk 3 0 0	Stl 0 0 0 2	7 9 Mi 2 2 3 3
Flo	nical fous: arkansas-Non ndance: 21678 re by periods ansas nessee rG - AR 2nd-00:33, UT 2nd-00 st lead - AR by 3 1st-16:13, 1 d for 03:09, UT led for 34:00 GAME 16 STORE 16 S	0:57. UT by 27 21. . Game wa	1st 27 42 42 f c g	2nd T 25 2 34 2 02:51. 71 Jan. 8 Total FG-FGA 4-7 1-2 4-15 4-11 5-11	52 76 #8/8 Flo RV/RV AF 7, 2025 4 3-Ptr FG-FGA 1-1 0-0 2-9 1-6 4-7	Fayett FT-FTA 3-5 0-1 2-2 3-5 0-0	Reb Off 2 1 1 1 3	AR UT 28 35 35 5 5 5 5 5 5 5 5 5 5 5 5 5 5 5 5	4 3 k. • ds Tot 10 7 3 8 4	Paint 22 26 3 8 8 8 8 8 8 8 8 8 8 8 8 8 8 8 8 8 8	T// 6 1: core tiece ead char 7 7 Walt 12 12 12 12 14	D 1-3 tir nged	Chance 10 16 mes. 4 times TO 0 0 3 1 1	Blk 3 0 0	Stl 0 0 0 2 1	7 9 Mi 2 2 3 3 2
Flo	nical fouls: Arkansas-Non ndance: 21678 re by periods ansas nessee FG - AR 2nd-00:33, UT 2nd-01 st lead - AR by 3 154-1613, U GAME 16 or 34:00 FG and 71 • 15-1,2-1 SE Player Alex Condon Rueben Chinyelu Walter Clayton Jr. Will Richard Alijah Martin Sam Alexis	0:57. UT by 27 21. . Game wa	1st 27 42 ad-00:57.7 s tied for	2nd T. 25 25 2 34 2 02:51. 701 Jan. 8 FG-FGA 4-7 1-2 4-15 4-11 5-11 2-5	52 76 #8/8 Flo RV/RV AF 7 2025 3-Ptr FG-FGA 1-1 0-0 2-9 1-6 4-7 0-0	FT-FTA 3-5 0-1 2-2 3-5 0-0 2-3	Reb Off 2 1 1 3 4	28 35 35 35 35 35 35 35 35 35 35 35 35 35	4 3 k. • ds Tot 10 7 3 8 4 7	Paint 22 26 3 8 8 8 8 8 8 8 8 8 8 8 8 8 8 8 8 8 8	T// 6 6 13 core tiece ead char 7 7 7 7 7 7 7 7 7 7 7 7 7 7 7 7 7 7 7	D 1-3 tir 1-3 tir 1	Chance 10 16 nes. 4 times TO 0 0 0 1 1 0	BIk 3 2 0 1 0	Stl 0 0 0 2 1 0	7 9 Mi 2 2 3 3 2 1
Flo	nical fouls: Arkansas-Non ndance: 21678 re by periods ansas nessee re - AR 2nd-00-33, UT 2nd-01 st lead - AR by 3 154-1631, Q for 03-99, UT led for 34:00 GANE 16 GANE 16 Filder 07 4:00 rida 71 • 15-1,2-1 SE Player Alex Condon Rueben Chinyelu Walter Clayton Jr. Will Richard Alijah Martin Sam Alexis Thomas Haugh	0:57. UT by 27 21. . Game wa	1st 27 42 ad-00:57.7 s tied for	2nd T 25 2 34 2 •02:51. 71 Jan. 8 Total FG-FGA 4-7 4-15 4-11 5-15 2-5 3-6	52 76 #8/8 Flo RV/RV AF 7, 2025 3-Ptr FG-FGA 1-1 0-0 2-9 1-6 4-7 0-0 0-2	FT-FTA 3-5 0-1 2-2 3-5 0-0 2-3 2-2	Reb Off 2 1 1 1 3 4	AR UT 28 35 35 35 35 35 35 35 35 35 35 35 35 35	4 3 k. • ds Tot 10 7 3 8 4 7 7 7	Paint 22 26 3 8 8 Bud 8 8 Bud 5 1 3 5 1 3 5 1 3 5 1 5 1 5	T// 6 6 13 13 13 13 14 7 7 7 Walt 12 12 12 12 12 14 6 8	D 33 H - 3 tirr N 1 - 3 tirr N 2 - 3 N 2 - 3	Chance 10 16 nes. 4 times 6 6 6 7 0 0 0 0 0 1 1 1 1 1 1 1 1	BIk BIk 3 2 0 0 1 0 1	Stl 0 0 0 2 1 0 1	7 9 Mi 2 2 3 3 2 1 2
Flo	rinical fouls: Arkansas-Non ndance: 21678 re by periods ansas nessee rG - AR 2nd-00:33, UT 2nd-01 st lead - AR by 3 151-16:13, U GANE 16 GANE 16 GANE 16 Filda 71 • 15-1,2-1 SE Player Alex Condon Rueben Chinyelu Walter Clayton Jr. Will Richard Alijah Martin Sam Alexis Thomas Haugh Denzel Aberdeen	0:57. UT by 27 21. . Game wa	1st 27 42 ad-00:57.7 s tied for	2nd T. 25 25 2 34 2 02:51. 71 Jan. 8 FG-FGA 4-7 1-2 4-15 4-11 5-11 2-5	52 76 #8/8 Flo RV/RV AF 7 2025 3-Ptr FG-FGA 1-1 0-0 2-9 1-6 4-7 0-0	FT-FTA 3-5 0-1 2-2 3-5 0-0 2-3	Ref Off 2 1 1 3 4 4 0	AR UT 28 35 35 00000 00000 00000 00000 00000 00000 0000	4 3 k. • ds Tot 10 7 3 8 4 7 7 7 2	Paint 22 26 3 8 8 8 8 8 8 8 8 8 8 8 8 8 8 8 8 8 8	T// 6 6 13 core tiece ead char 7 7 7 7 7 7 7 7 7 7 7 7 7 7 7 7 7 7 7	D 1-3 tir 1-3 tir 1	Chance 10 16 nes. 4 times 6 6 7 0 0 0 0 0 1 1 1 1 1 1 1 1	BIk 3 2 0 1 0	Stl 0 0 0 2 1 0	7 9 Mi 2 2 3 3 2 1 2
Flo	nical fouls: Arkansas-Non ndance: 21678 re by periods ansas nessee rG - AR 2nd-00:33, UT 2nd-01 st lead - AR by 3 15:16:13, U GAME 16 GAME 16 FOR AR by 3 15:16:13, U Regent Constant rida 71 • 15-1,2-1 SE Player Alex Condon Rueben Chinyelu Walter Clayton Jr. Will Richard Alijah Martin Sam Alexis Thomas Haugh Denzel Aberdeen Team	0:57. UT by 27 21. . Game wa	1st 27 42 ad-00:57.7 s tied for	2nd Tr 25 2 34 3 02:51. 71 Jan. 8 Total FG-FGA 4-7 1-2 4-15 4-11 5-11 2-5 3-6 2-7	52 76 #8/8 Flo RV/RV Al 3-Ptr FG-FGA 1-1 0-0 2-9 1-6 4-7 0-0 0-2 0-3	FT-FTA 3-5 0-1 2-2 3-5 0-0 2-3 2-2 1-2	Reb Off 2 1 1 3 4 4 0 0	AR UT 28 35 5, Ar 000000 20 7 1 3 3 3 2 1	4 3 k. • ds Tot 10 7 3 8 4 7 7 7 2 1	Paint 22 26 3 8 Bud 9 F 3 5 1 3 5 1 3 5 1 3 5 1 3 5 0	T// 6 12 20 20 20 20 20 20 20 20 20 20 20 20 20	0 1-3 tir nged 71 3 3 0 A 4 1 5 1 1 1 0 0 1	Chance 10 16 nes. 4 times TO 0 0 0 0 1 1 0 1 3 1	Bik Bik 3 2 0 0 1 0 1 0	stl 0 0 0 1 0 1 0	7 9 Mi 2 2 3 3 2 1 2 2 1 2 2
Flo	rinical fouls: Arkansas-Non ndance: 21678 re by periods ansas nessee rG - AR 2nd-00:33, UT 2nd-01 st lead - AR by 3 151-16:13, U GANE 16 GANE 16 GANE 16 Filda 71 • 15-1,2-1 SE Player Alex Condon Rueben Chinyelu Walter Clayton Jr. Will Richard Alijah Martin Sam Alexis Thomas Haugh Denzel Aberdeen	0:57. UT by 27 21. . Game wa	1st 27 42 ad-00:57.7 s tied for	2nd T 25 2 34 2 •02:51. 701 Jan. 8 Total FG-FGA 4-7 4-15 4-11 5-11 2-5 3-6	52 76 #8/8 Flo RV/RV Al 3-Ptr FG-FGA 1-1 0-0 2-9 1-6 4-7 0-0 0-2 0-3	FT-FTA 3-5 0-1 2-2 3-5 0-0 2-3 2-2 1-2	Ref Off 2 1 1 3 4 4 0	AR UT 28 35 5, Ar 000000 20 7 1 3 3 3 2 1	4 3 k. • ds Tot 10 7 3 8 4 7 7 7 2	Paint 22 26 3 8 Bud 9 F 3 5 1 3 5 1 3 5 1 3 5 1 3 5 0	T// 6 12 20 20 20 20 20 20 20 20 20 20 20 20 20	D 33 H - 3 tirr N 1 - 3 tirr N 2 - 3 N 2 - 3	Chance 10 16 nes. 4 times TO 0 0 0 0 1 1 0 1 3 1	BIk BIk 3 2 0 0 1 0 1	Stl 0 0 0 2 1 0 1	7 9 Mi 2 2 3 3 2 1 2 2 1 2 2
Flo	nical fouls: Arkansas-Non ndance: 21678 re by periods ansas nessee rG - AR 2nd-00:33, UT 2nd-01 st lead - AR by 3 1st - 16:18, U dr 0:390, UT led for 34:00 rida 71 • 15-1,2-1 SE Player Alex Condon Rueben Chinyelu Walter Clayton Jr. Will Richard Alijah Martin Sam Alexis Thomas Haugh Denzel Aberdeen Team Totals F6 % 1st Half: 11-35	0:57. UT by 27 2: I. Game with CCC	1st 27 42 ad-00:57.5 s stied for	e. 201 T 25 1 34 0 02:51. Total FG-FGA 4-7 1-2 2-5 3-6 2-7 25-64 md half: 12	52 76 #8/8 Flo RV/RV AF 3. 2025 3.Ptr FG-FGA 1-1 0-0 0-2 -9 1-6 4-7 0-0 0-2 0-3 8-28 8-28	FT-FTA 3-5 0-1 2-2 3-5 0-0 2-3 2-2 1-2 13-20 3% Ga	Ret Off 2 1 1 3 4 0 0 16	AR UT 28 35 7 000000 000000 000000 000000 000000 0000	4 3 k. • ds Tot 10 7 3 8 4 7 7 7 2 1 1 49	Paint 22 26 3 8 BUC 3 8 BUC 3 5 1 3 5 1 3 5 1 3 5 1 3 5 1 2 3 9.1%	T// 6 12 20 20 20 20 20 20 20 20 20 20 20 20 20	0 1-3 tir nged 71 3 3 0 A 4 1 5 1 1 1 0 0 1	Chance 10 16 nes. 4 times TO 0 0 0 0 1 1 0 1 3 1	Bik Bik 3 2 0 0 1 0 1 0	Eak 3 3 5 5 1 0 0 0 2 1 0 0 1 0 0 1 0 0 4	7 9 Mi 2 3 3 2 1 2 20 20 Deedb
Fech Atte Scor Arka Ten aast I aarge AR le	nical fouls: Arkansas-Non ndance: 21678 re by periods ansas nessee rG - AR 2nd-00:33, UT 2nd-0 st lead - AR by 3 151-16:13, 4 d for 03:09, UT led for 34:00 GANE 16 GANE 16 FOR 15-1,2-1 SE Player Alex Condon Rueben Chinyelu Walter Clayton Jr. Will Richard Alijah Martin Sam Alexis Thomas Haugh Denzel Aberdeen Team Totals FG % 15t Half: 11-35 SG % 15t Half: 11-35	ie. Tennes	1st 27 42 42 ad-00:57. 5 f f c g g g g g g g g g g g g g g g g g g g g g g g g g g g g g g g	не. 2nd Т. Т. 25 9 34 2 0251. Тота FG-FGA 4-7 1-2 4-15 5-11 5-511 5-51 4-11 5-51 25-64 4-11 5-51 4-11 5-51 1-2 4-11 5-51 1-2 1-2 1-2 1-2 1-2 1-2 1-2 1-	52 76 #8/8 Flo RV/RV AF 7 2025 3-Ptr FG-FGA 1-1 0-0 2-9 1-6 4-7 0-0 0-2 9 1-6 4-7 0-3 8-28 8-28 8-29 48.	FT-FTA 3-5 0-1 2-2 3-5 0-0 2-3 2-2 3-5 0-0 2-3 2-2 3-5 0-0 2-3 2-2 1-2 1-2 1-3-20 3% Ga 7% Ga	eville Reb Off 2 1 1 3 4 0 0 16 me:	AR UT 28 35 5, Ar Def 8 6 2 7 1 3 3 2 2 1 33 225-64 8-28	4 3 k. • 10 7 3 8 4 7 7 2 1 49	Paint 22 26 8 8 8 8 8 8 8 8 8 8 8 8 8 8 8 8 8	T// 6 12 20 20 20 20 20 20 20 20 20 20 20 20 20	0 1-3 tir nged 71 3 3 0 A 4 1 5 1 1 1 0 0 1	Chance 10 16 nes. 4 times TO 0 0 0 0 1 1 0 1 3 1	Bik Bik 3 2 0 0 1 0 1 0	Eak 3 3 5 5 1 0 0 0 2 1 0 0 1 0 0 1 0 0 4	7 9 Mi 2 2 3 3 2 2 1 2 2 20 Deedb
Flo	nical fouls: Arkansas-Non ndance: 21678 re by periods ansas nessee rG - AR 2nd-00:33, UT 2nd-01 st lead - AR by 3 1st - 16:18, U dro 03:09, UT led for 34:00 rida 71 • 15-1,2-1 SE Player Alex Condon Rueben Chinyelu Walter Clayton Jr. Will Richard Alijah Martin Sam Alexis Thomas Haugh Denzel Aberdeen Team Totals F6 % 1st Half: 11-35	0:57. UT by 27 2: I. Game with CCC	1st 27 42 42 ad-00:57. 5 f f c g g g g g g g g g g g g g g g g g g g g g g g g g g g g g g g	e. 201 T 25 1 34 0 02:51. Total FG-FGA 4-7 1-2 2-5 3-6 2-7 25-64 md half: 12	52 76 #8/8 Flo RV/RV AF 7 2025 3-Ptr FG-FGA 1-1 0-0 2-9 1-6 4-7 0-0 0-2 9 1-6 4-7 0-3 8-28 8-28 8-29 48.	FT-FTA 3-5 0-1 2-2 3-5 0-0 2-3 2-2 3-5 0-0 2-3 2-2 3-5 0-0 2-3 2-2 1-2 1-2 1-3-20 3% Ga 7% Ga	Ret Off 2 1 1 3 4 0 0 16	AR UT 28 35 5, Ar Def 8 6 2 7 1 3 3 2 2 1 33 225-64 8-28	4 3 k. • 10 7 3 8 4 7 7 2 1 49	Paint 22 26 3 8 BUC 3 8 BUC 3 5 1 3 5 1 3 5 1 3 5 1 3 5 1 2 3 9.1%	T// 6 12 20 20 20 20 20 20 20 20 20 20 20 20 20	0 1-3 tir nged 71 3 3 0 A 4 1 5 1 1 1 0 0 1	Chance 10 16 nes. 4 times TO 0 0 0 0 1 1 0 1 3 1	Bik Bik 3 2 0 0 1 0 1 0	Eak 3 3 5 5 1 0 0 0 2 1 0 0 1 0 0 1 0 0 4	7 9 Mi 2 3 3 2 1 2 20 20 Deedb
Flo	nical fouls: Arkansas-Non ndance: 21678 re by periods ansas nessee re - AR 2nd-00:33, UT 2nd-0 st lead - AR by 3 151-1613, U for 03:39, UT led for 34:00 GANE 16 GANE 16 FO 34:00 rida 71 • 15-1,2-1 SE Player Alex Condon Rueben Chinyelu Walter Clayton Jr. Will Richard Alijah Martin Sam Alexis Thomas Haugh Denzel Aberdeen Team Totals FG % 1st Half: 11:35 3FG % 1st Half: 3-66	е. Tennes 0:57. JT by 27 2: Game wi CC 31.4 18.8 50.0	1st 27 42 42 ad-00:57. 5 f f c g g g g g g g g g g g g g g g g g g g g g g g g g g g g g g g	не. 2nd Т. Т. 25 9 34 2 0251. Тота FG-FGA 4-7 1-2 4-15 5-11 5-511 5-51 4-11 5-51 25-64 4-11 5-51 4-11 5-51 1-2 4-11 5-51 1-2 1-2 1-2 1-2 1-2 1-2 1-2 1-	52 76 #8/8 Flo RV/RV AF 7 2025 3-Ptr FG-FGA 1-1 0-0 2-9 1-6 4-7 0-0 0-2 9 1-6 4-7 0-3 8-28 8-28 8-29 48.	FT-FTA 3-5 0-1 2-2 3-5 0-0 2-3 2-2 3-5 0-0 2-3 2-2 3-5 0-0 2-3 2-2 1-2 1-2 1-3-20 3% Ga 7% Ga	eville Reb Off 2 1 1 3 4 0 0 16 me:	AR UT 28 35 5, Ar Def 8 6 2 7 1 3 3 2 2 1 33 225-64 8-28	4 3 k. • 10 7 3 8 4 7 7 2 1 49	Paint 22 26 8 8 8 8 8 8 8 8 8 8 8 8 8 8 8 8 8	T// 6 12 20 20 20 20 20 20 20 20 20 20 20 20 20	0 1-3 tir nged 71 3 3 0 A 4 1 5 1 1 1 0 0 1	Chance 10 16 nes. 4 times TO 0 0 0 0 1 1 0 1 3 1	Bik Bik 3 2 0 0 1 0 1 0	Eak 3 3 5 5 1 0 0 0 2 1 0 0 1 0 0 1 0 0 4	7 9 Mi 2 2 3 3 2 2 1 2 2 20 Deedb
Flo	nical fouls: Arkansas-Non ndance: 21678 re by periods ansas nessee rG - AR 2nd-00:33, UT 2nd-0 st lead - AR by 3 151-16:13, 4 d for 03:09, UT led for 34:00 GANE 16 GANE 16 FOR 15-1,2-1 SE Player Alex Condon Rueben Chinyelu Walter Clayton Jr. Will Richard Alijah Martin Sam Alexis Thomas Haugh Denzel Aberdeen Team Totals FG % 15t Half: 11-35 SG % 15t Half: 11-35	е. Tennes 0:57. JT by 27 2: Game wi CC 31.4 18.8 50.0	1st 27 42 42 ad-00:57. 5 f f c g g g g g g g g g g g g g g g g g g g g g g g g g g g g g g g	e. 200 T. 25 9 34 0 0251. Total FG-FGA 4-7 1-2 4-11 5-11 5-11 5-11 5-11 5-11 5-11 5-11 5-11 5-1 1-2 4-1 1-2 1-2 1-2 1-2 1-2 1-2 1-2 1	52 76 8 8 9 7 7 6 7 6 7 6 7 7 8 7 8 7 8 7 8 7 8 7 8	FT-FTA 3-5 0-1 2-2 3-5 0-0 2-3 2-2 3-5 0-0 2-3 2-2 3-5 0-0 2-3 2-2 1-2 1-2 1-3-20 3% Ga 7% Ga	Reti Off 2 1 1 3 4 0 16 me: me:	AR UT 28 35 35 00000 00000 00000 8 6 2 7 7 1 3 3 2 2 1 33 2 2 5-64 8 8-28 13-20	4 3 k. • ds Tot 10 7 3 8 8 4 7 7 2 1 49	Paint 22 26 8 8 8 8 8 8 8 8 8 8 8 8 8 8 8 8 8	T// 6 12 20 20 20 20 20 20 20 20 20 20 20 20 20	0 1-3 tir nged 71 3 3 0 A 4 1 5 1 1 1 0 0 1	Chance 10 16 nes. 4 times TO 0 0 0 0 1 1 0 1 3 1	Bik Bik 3 2 0 0 1 0 1 0	Eak 3 3 5 5 1 0 0 0 2 1 0 0 1 0 0 1 0 0 4	7 9 Mi 2 2 3 3 2 2 1 2 2 20 Deedb
FFIO	nical fouls: Arkansas-Non ndance: 21678 re by periods ansas nessee FG - AR 2nd-00:33, UT 2nd-01 sti lead - AR by 3 154:1613, U GAME 16 GAME 16 GAME 16 GAME 16 FI Player Alex Condon Rueben Chinyelu Walter Clayton Jr. Will Richard Alijah Martin Sam Alexis Thomas Haugh Denzel Aberdeen Team Totals FG % 1st Half: 11:35 3FG % 1st Half: 11:35 FG % 1st Ha	е. Tennes 0:57. JT by 27 2: Game wi CC 31.4 18.8 50.0	1st 27 42 42 ad-00:57. 5 f f c g g g g g g g g g g g g g g g g g g g g g g g g g g g g g g g	and T 25 1 34 - 02:51. - Total FG-FGA FG-FGA - 4-17 - 4-15 - 4-15 - 4-11 - 2-5 3-6 2-7 - 25-64 - ndhalf: 1 10 dhalf: 1 Total -	52 76 #8/8 Flo RV/RV AI 76-F6A 71 76-F6A 71 70-0 2-9 1-6 4-7 0-0 2-29 8-28 8-28 8-29 8-24 1-14 71 3-Ptr -14	FT-FTA 3-5 0-1 2-2 1-2-2 3-3-5 0-0 3-2-2 1-2-2 1-2-2 1-2-2 1-2-2 1-2-2 1-2-2 1-2-2 1-2-2 1-2-2 3-2-2	Ret Off 2 1 1 3 4 0 16 me: me: me: me: me: Ret	AR UT 28 35 35 35 36 37 36 37 3 3 2 2 5 4 4 8 2 33 2 2 5 -64 8 32 2 33 2 2 5 -64 8 -62 3 3 2 2 5 5 5 5 5 5 5 5 5 5 5 5 5 5 5	4 3 k. • ds Tot 10 7 3 8 4 7 7 2 1 49 3 2 6 6 3 5	Paint 22 26 Bud P F 3 5 1 3 5 1 5 0 23 9.1% 8.6% 5.0%	T// 6 6 12 12 12 7 7 Walt 12 12 12 12 12 12 12 14 6 8 5 71	A A A A A A A A A A A A A A	Chance 10 10 nes. 4 times TO 0 0 0 1 1 0 1 1 1 1 1 1 1 1 1 1 1 1 1	Bik 3 2 0 0 1 0 1 0 7	stl 0 0 0 1 0 0 1 0 1 0 5 1 0 0 1 0 0 1 0 0 1 0 0 1 0 0 0 1 0	7 9 <u>Mi</u> 2 2 3 3 2 1 2 2 20 20 Deedbuu 4
FIO	nical fouls: Arkansas-Non ndance: 21678 re by periods ansas nessee rG - AR 2nd-00:33, UT 2nd-01 st lead - AR by 3 1st-16:13, U GAME 16 GAME 16 GAME 16 FORME	е. Tennes 0:57. JT by 27 2: Game wi CC 31.4 18.8 50.0	1st 27 42 42 42 42 600:57. 5 f 6 g g g g % 21	and T 2d 1 2d 1 34 - 02:51. - Total - FG-FGA - 4-7 - 1-2 - 4-11 - 5-11 - 2-5 3-6 2-7 - 25-64 - md half: 1 10 dhalf: 1 Total - FG-FGA -	52 76 ***********************************	FT-FTA 3-5 0-1 2-2 13-20 3% Ga 4% FT-FTA	Ret Off 2 1 1 3 4 0 16 me: me: 2 16 Met Off	AR UT 28 35 35 36 20 30 3 3 2 2 33 32 2 33 32 2 5-64 8-28 33 22 5-64 8-29 33 32 25-64 8-29 33 32 25-64 8-29 35 35 35 35 35 35 35 35 35 35 35 35 35	4 3 k. ● 3 5 7 7 3 8 4 7 7 2 1 4 9 3 2 6 6 5 5 7 0 5	Paint 22 26 8 8 Bud 7 5 1 3 5 1 3 5 1 3 5 1 3 5 1 3 5 1 3 5 1 3 5 1 3 5 1 3 5 1 2 3 8 8 Bud 7 9 1% 8 9 9 9 9 9 9 9 9 9 9 9 9 9 9 9 9 9 9	T// 6 6 13 core tiece ead char 7 7 WWalt 12 2 2 12 12 12 12 12 12 12 12 12 12 12	A A A A A A A A	Chance 10 16 mes. 4 times 6 6 7 0 0 0 0 1 1 0 1 1 0 1 1 0 1 1 1 1 1 1 1 1 1 1 1 1 1	Bik Bik	Eak 3 3 5 5 1 0 0 0 2 1 0 0 2 1 0 0 1 0 0 4 4 5 5 5 1	7 9 Mii 2 1 2 2 0 200 200 200 200 200 20
Flo	nical fouls: Arkansas-Non ndance: 21678 re by periods ansas nessee re - AR 2nd-00-33, UT 2nd-0 st lead - AR by 3 151-1613, U for 03-99, UT led for 34:00 GANE 16 GANE 16 FOR 2014 rida 71 • 15-1,2-1 SE Player Alex Condon Rueben Chinyelu Walter Clayton Jr. Will Richard Alijah Martin Sam Alexis Thomas Haugh Denzel Aberdeen Team Totals FG % 15t Half: 11-35 3FG % 15t Half: 3-16 FT % 15t Half: 3-6 stansas 63 • 11-5,0-33 Player Adou Thiero	е. Tennes 0:57. JT by 27 2: Game wi CC 31.4 18.8 50.0	1st 1 127 42 42 42 42 42	ne. 2nd T 2d 1 34 - 925 1 34 - 0251. - Total FG-FGA 4-7 - 4-15 - 4-15 - 4-15 - 4-16 - 2-5-64 - rotal FG-FGA FG-FGA - Total FG-FGA FG-FGA -	52 76 #8/8 Flo RV/RV AI , 2025 5 3-Ptr FG-FGA 1-1 0-0 0-2 0-3 8-28 -29 48 8-28 -29 48 12 41 71 5-FGA 0-1	Fayett FT-FTA 3-5 0-1 2-2 3-5 0-0 2-3 2-2 1-2 1-2 1-2 3% 6a 7% 6a 4% 6a FT-FTA 9-12	Ret Off 2 1 1 1 3 4 4 0 0 16 me: 2 Ret Off 2	AR UT 28 35 35 35 35 35 47 3 3 3 2 1 33 25-64 8-28 13-20 00000 Def 1	4 3 k. ● 3 5 7 10 7 3 8 4 7 7 2 1 49 3 2 2 6 6 5 5 7 0 1 3	Paint 22 26 3 8 Bud 9 7 3 5 1 1 5 0 23 9.1% 8.6% 5.0%	T// 6 1: core tiece ad char 7 7 WWalt 12 2 2 12 12 12 12 12 12 12 12 12 12 12	A A A A A A A A A A A 0	Chance 10 16 mes. 4 times 6 6 1 1 1 1 1 1 1 1	BIK BIK BIK BIK 1	Eak 3 3 5 5 1 0 0 0 2 1 0 0 2 1 0 0 1 0 0 4 5 1 1	7 9 9 10 20 20 20 20 20 200 200 200 200 200 2
Felo Control C	nical fouls: Arkansas-Non ndance: 21678 re by periods ansas nessee FG - AR 2nd-00-33, UT 2nd-01 GAME 16 GAME 16 FG - AR by 3 15:16:13, 1 GAME 16 FG - AR by 3 15:16:13, 1 GAME 16 FG - AR by 3 15:16:13, 1 GAME 16 FG - AI by 3 15:16:13, 1 FG - AI by 3 15:16:13, 1 FG - AI by 3 15:16:13, 1 FG - AI by 3 15:16:13, 1 Sam Alexis Thomas Haugh Denzel Aberdeen Team Totals FG - Si 15: Half: 11-35 FG - Si 15: Half: 11-35 FG - Si 15: Half: 3-6 FT % 15	е. Tennes 0:57. JT by 27 2: Game wi CC 31.4 18.8 50.0	Ist Z7 42 27 42 34-00:57.7 f 6 g g g g g g g g g g f 6 % 21 f f f f	and T 23 1 34 2 34 2 02:51. 7 Jann. E FG-FGA. 4-17 1-2 4-13 3-6 2-5 3-6 2-7 25-64 Mohalf: 10 FG-FGA. 4-10	52 76 76 87/87 Al 76-FGA 1-1 0-0 2-9 1-6 4-7 0-0 0-2 9 1-6 4-7 0-0 0-2 9 1-6 4-7 0-0 0-2 9 1-6 4-7 0-0 0-3 8-28 8-28 8-28 8-28 8-29 8-29 8-29 8-29	KANSAS FT-FTA 3-5 0-1 2-2 3-5 0-0 2-3 12-2 13-20 3% 6a 7% 6a 64 74 75 75 76	eville Ret Off 2 1 1 3 4 0 0 0 me: me: Ret Off 2 2 2 2 2	AR UT 28 35 35 7 7 1 3 3 2 2 5 6 4 8 6 6 2 7 1 3 3 2 2 1 3 3 2 2 5 6 4 8 8 6 2 7 7 1 3 3 2 2 1 3 3 2 2 1 7 7 7 7 7 7 7 9 7 7 9 7 9 7 7 9 7 7 9 7 9 7 9 7 9 7 7 9 7 7 9 7 9 7 7 9 7 9 7 7 9 7 9 7 7 9 7 7 7 7 9 7 7 7 7 9 7	4 3 k. • ds Tot 10 7 3 8 4 4 7 7 2 1 1 49 3 2 6 6 5 Tot 3 9	Paint 22 26 3 8 Bud PF 3 5 1 3 5 1 3 5 1 3 5 1 3 5 1 2 3 8 8 8 8 8 8 8 8 8 9 1 8 5 1 2 3 5 1 2 5 9 1 8 8 8 8 8 8 8 8 8 8 8 8 8 8 8 8 8 8	TP 12 12 12 12 12 12 12 12 12 12	A A A A A A A A A A A A A A	Chance 10 16 mes. 4 times 6 C TO 0 0 0 0 3 1 1 0 0 0 3 1 1 0 1 3 1 10	Blk Blk 3 2 0 0 1 0 1 0 7 7	Eak 3 3 5 5 5 1 0 0 0 0 0 1 0 1 0 1 0 1 0 1 0 1 0 0 1 0 0 0 0 0 0 1 0 0 0 0 0 0 0 0 0 0 0 0 0	7 9 9 Mii 20 20 20 200 200 200 200 200 200 200
echtte	nical fouls: Arkansas-Non ndance: 21678 re by periods ansas nessee re - AR 2nd-00-33, UT 2nd-0 st lead - AR by 3 151-1613, U for 03-99, UT led for 34:00 GANE 16 GANE 16 FOR 2014 rida 71 • 15-1,2-1 SE Player Alex Condon Rueben Chinyelu Walter Clayton Jr. Will Richard Alijah Martin Sam Alexis Thomas Haugh Denzel Aberdeen Team Totals FG % 15t Half: 11-35 3FG % 15t Half: 3-16 FT % 15t Half: 3-6 stansas 63 • 11-5,0-33 Player Adou Thiero	е. Tennes 0:57. JT by 27 2: Game wi CC 31.4 18.8 50.0	1st 1 127 42 42 42 42 42	ne. 2nd T 2d 1 34 - 925 1 34 - 0251. - Total FG-FGA 4-7 - 4-15 - 4-15 - 4-15 - 4-16 - 2-5-64 - rotal FG-FGA FG-FGA - Total FG-FGA FG-FGA -	52 76 #8/8 Flo RV/RV AI , 2025 5 3-Ptr FG-FGA 1-1 0-0 0-2 0-3 8-28 -29 48 8-28 -29 48 12 41 71 5-FGA 0-1	Fayett FT-FTA 3-5 0-1 2-2 3-5 0-0 2-3 2-2 1-2 1-2 1-2 3% Ga 7% Ga 4% Ga FT-FTA 9-12	Ret Off 2 1 1 1 3 4 4 0 0 16 me: 2 Ret Off 2	AR UT 28 35 35 35 35 35 47 3 3 3 2 1 33 25-64 8-28 13-20 00000 Def 1	4 3 k. ● 3 5 7 10 7 3 8 4 7 7 2 1 49 3 2 2 6 6 5 5 7 0 1 3	Paint 22 26 3 8 Bud 9 7 3 5 1 1 5 0 23 9.1% 8.6% 5.0%	T// 6 1: core tiece ad char 7 7 WWalt 12 2 2 12 12 12 12 12 12 12 12 12 12 12	A A A A A A A A A A A 0	Chance 10 16 mes. 4 times 6 6 1 1 1 1 1 1 1 1	BIK BIK BIK BIK 1	Eak 3 3 5 5 1 0 0 0 2 1 0 0 1 0 0 1 0 0 1 0 0 1 0 0 1 0 0 1 1 0 0 1 1 0 0 1	7 9 Mi 2 2 3 3 2 2 20 20 Deadb tebour 4 Mi 2

##	Player		FG-FGA	FG-FGA	FT-FTA	Off	Def	Tot	PF	ΤР	Α	TO	Blk	Stl	Min
03	Adou Thiero	f	4-10	0-1	9-12	2	1	3	5	17	0	0	1	1	20
09	Jonas Aidoo	f	4-5	0-0	3-6	2	7	9	2	11	2	2	3	0	32
11	Karter Knox	f	1-7	0-2	2-2	2	2	4	3	4	1	0	1	0	18
02	Boogie Fland	g	4-13	2-3	5-5	1	2	3	3	15	4	1	0	1	34
21	D.J. Wagner	g	3-11	1-4	2-4	1	3	4	2	9	3	0	0	1	39
01	Johnell Davis		0-8	0-5	0-0	0	3	3	2	0	0	3	0	0	20
04	Trevon Brazile		2-3	0-0	3-6	3	3	6	3	7	0	1	2	3	27
24	Billy Richmond III		0-1	0-0	0-0	1	0	1	1	0	0	0	0	0	4
44	Zvonimir Ivisic		0-2	0-1	0-0	1	2	3	0	0	0	1	1	0	6
	Team					2	1	3							
	Totals		18-60	3-16	24-35	15	24	39	21	63	10	8	8	6	200
	FG % 1st Half: 9-31 3FG % 1st Half: 1-6 FT % 1st Half: 6-8	16.7% 2	nd half: 2	-10 20	.0% Ga	me:	18-60 3-16 24-35	1	0.0% 8.8% 8.6%						Deadball Rebounds 5,2

Officials: Rob Rorke, Chuck Jones, Joe Lindsay

Technical fouls: Florida-None. Arkansas-None. Attendance: 19200

Score by periods	1st	2nd	Total
Florida	28	43	71
Arkansas	25	38	63

Last FG - UF 2nd-01:23, AR 2nd-00:04. Largest lead - UF by 12 2nd-01:23, AR by 9 1st-16:46. UF led for 30:00. AR led for 08:03. Game was tied for 01:57.

Score tied - 2 times. Lead changed - 1 time.

Bench 19 7



Arkansas 74 • 11-6.0-4 SEC

			Total	3-Ptr		Re	boun	ds .							
##	Player		FG-FGA	FG-FGA	FT-FTA	Off	Def	Tot	PF	TP	Α	TO	Blk	Stl	Min
03	Adou Thiero	f	4-11	0-1	5-6	4	6	10	1	13	2	1	1	2	33
09	Jonas Aidoo	f	6-13	0-3	0-1	5	5	10	2	12	1	3	4	0	30
11	Karter Knox	f	1-6	0-2	0-0	1	3	4	0	2	0	1	0	1	11
02	Boogie Fland	g	6-17	3-5	4-4	0	1	1	3	19	5	2	0	1	38
21	D.J. Wagner	g	3-6	2-3	2-2	0	2	2	3	10	0	1	0	0	33
01	Johnell Davis		4-8	2-3	0-0	3	2	5	2	10	1	3	0	1	28
04	Trevon Brazile		2-3	2-2	0-0	1	1	2	2	6	2	1	1	0	10
24	Billy Richmond III		1-3	0-0	0-0	0	0	0	4	2	1	0	0	1	10
44	Zvonimir Ivisic		0-2	0-1	0-0	0	0	0	2	0	0	0	0	0	7
	Team					3	0	3							
	Totals		27-69	9-20	11-13	17	20	37	19	74	12	12	6	6	200
	FG % 1st Half: 14-32 3FG % 1st Half: 4-8 FT % 1st Half: 4-5	50.0% 2	nd half: 5	-12 41	7% Ga	me:	27-69 9-20 11-13	4	9.1% 5.0% 4.6%						Deadball lebounds 0

LSU 78 • 12-5,1-3 SEC

				Total	3-Ptr		Re	boun	ds							
**	Player			FG-FGA	FG-FGA	FT-FTA	Off	Def	Tot	PF	ТР	Α	TO	Blk	Stl	Min
10	Daimion Collins		f	2-2	0-0	3-4	3	7	10	0	7	1	1	4	1	30
11	Corey Chest		f	1-5	0-0	0-0	2	4	6	1	2	0	1	3	0	14
03	Curtis Givens III		g	1-4	1-3	0-0	0	1	1	2	3	0	1	0	0	15
04	Dji Bailey		g	4-7	0-1	0-0	3	6	9	1	8	0	0	1	0	24
05	Cam Carter		g	7-15	3-6	10-10	0	4	4	3	27	2	3	1	1	36
01	Jordan Sears			5-13	3-8	4-4	0	0	0	1	17	3	1	0	2	28
02	Mike Williams III			2-2	1-1	3-4	1	1	2	0	8	2	2	1	1	17
06	Robert Miller III			0-0	0-0	0-0	1	0	1	2	0	0	1	1	0	10
20	Derek Fountain			0-7	0-3	6-6	1	4	5	1	6	2	2	0	3	26
	Team						1	0	1				3			
	Totals			22-55	8-22	26-28	12	27	39	11	78	10	15	11	8	200
	FG % 1st Half: 10-29	34.5%	21	nd half: 12	-26 46	.2% Ga	me:	22-55	4	0.0%						Deadbal
	3FG % 1st Half: 4-12	33.3%						8-22		6.4%					F	Rebound
	FT % 1st Half: 10-10	100.0%	21	nd half: 16	-18 88.	.9% Ga	me:	26-28	9	2.9%						3

Officials: A.J. Desai, Olandis Poole, Jeb Hartness Technical fouls: Arkansas-None. LSU-None.

Attendance: 8675

Score by periods	1st	2nd	Total		In	Off	2nd	Fast	
Arkansas	36	38	74	Points	Paint 34	T/O	Chance	Break	Ben
LSU	34	44	78	AR	34 26	18 16	8	10	18 31

Last FG - AR 2nd-00:37, LS 2nd-02:34. Largest lead - AR by 12 1st-07:02, LS by 9 2nd-06:07. AR led for 22:27. LS led for 12:45. Game was tied for 04:48.

	GAME 19	C	65 Jan. 2	RV/RV Ge ARKANS 2, 2025	SAS	evill	38 <mark>26</mark> e, A	4	27 2 Bud	6	5 8 ton /	68	}	00 - C	4
Geo	orgia 65 • 14-5,2-4 SEC														
			Total	3-Ptr		Re	boun	ds .							
##	Player		FG-FGA	FG-FGA	FT-FTA	Off	Def	Tot	PF	TP	Α	TO	Blk	Stl	Min
10	RJ Godfrey	f	4-6	0-0	3-5	0	3	3	4	11	0	3	0	0	21
14	Asa Newell	f	5-8	0-2	8-9	4	4	8	5	18	0	1	0	1	28
00	Blue Cain	g	3-6	2-3	0-0	1	2	3	5	8	1	1	0	0	21
05	Silas Demary Jr.	g	3-8	2-4	1-1	0	2	2	1	9	0	4	0	2	35
07	Tyrin Lawrence	g	2-5	1-2	0-0	0	2	2	0	5	4	2	0	0	22
01	Dakota Leffew		1-6	0-3	0-0	0	2	2	3	2	1	0	0	1	22
02	De'Shayne Montgome	ery	1-5	0-0	3-7	1	2	3	2	5	1	1	0	2	20
06	Somto Cyril		0-0	0-0	5-6	1	3	4	1	5	0	1	2	1	18
13	Dylan James		1-2	0-0	0-1	0	0	0	4	2	0	0	0	0	9
25	Justin Abson		0-0	0-0	0-0	0	0	0	1	0	0	0	1	0	4
	Team					1	2	3							
	Totals		20-46	5-14	20-29	8	22	30	26	65	7	13	3	7	200

Game: 20-46

Game: 20-29

Game: 5-14 43.5% 35.7%

69.0%

Score tied - 4 times. Lead changed - 3 times.

2nd half: 8-17 47.1% 2nd half: 0-5 0.0%

2nd half: 11-16

Arkansas 68 • 12-7,1-5 SEC

3FG % 1st Half:

FG % 1st Half: 12-29 41.4%

FT % 1st Half: 9-13 69.2%

5-9

55.6%

	ansas 00 • 12-7,1-5 5LC														
			Total	3-Ptr		Re	boun	ds							
##	Player		FG-FGA	FG-FGA	FT-FTA	Off	Def	Tot	PF	TP	Α	то	Blk	Stl	Min
03	Adou Thiero	f	5-8	0-1	7-9	5	6	11	4	17	1	3	1	1	34
09	Jonas Aidoo	f	2-6	0-0	1-2	2	2	4	2	5	0	0	0	1	17
11	Karter Knox	f	1-5	0-3	11-13	2	4	6	3	13	0	1	0	1	34
01	Johnell Davis	g	3-14	1-10	2-2	1	3	4	3	9	2	3	0	3	37
21	D.J. Wagner	g	3-14	0-3	2-2	0	3	3	3	8	3	1	0	1	33
04	Trevon Brazile		2-3	1-2	2-2	3	0	3	4	7	0	0	0	0	11
24	Billy Richmond III		0-1	0-0	2-2	0	0	0	2	2	0	1	0	1	12
44	Zvonimir Ivisic		2-7	1-4	2-2	1	3	4	2	7	0	1	0	0	22
	Team					4	1	5							
	Totals		18-58	3-23	29-34	18	22	40	23	68	6	10	1	8	200
	FG % 1st Half: 9-27 33.	3% 2	nd half:	9-31 29.	.0% Ga	me:	18-58	з	31.0%						Deadball
					7% Ga	me:	3-23		L3.0%					1	Rebounds
	FT % 1st Half: 7-9 77.	8% 2	nd half: 2	2-25 88	.0% Ga	me:	29-34	٤	35.3%						5,1
Tech	ials: Jeb Hartness,Courtney Gree inical fouls: Georgia-None. Arkan: ndance: 19200														
Scor	re by periods	1st	2nd	Total					In	Of		2nd	Fa		
Geo	rgia	38	27	65			Point UG	S	Paint 26	T/ 18		Chance 14	Bre 3		Bench 14
Arka	ansas	26	42	68			00		26	10	0	27		.0	14

68.8%

Last FG - UG 2nd-02:09, AR 2nd-00:00. Largest lead - UG by 15 1st-01:10, AR by 3 2nd-00:00. UG led for 36:48. AR led for 00:28. Game was tied for 02:44.



Arkansas 74 • 11-6.0-4 SEC

Ark	ansas /4 • 11-6,0-4 S	EC														
				Total	3-Ptr		i	boun								
##	Player			FG-FGA	FG-FGA	FT-FTA		Def	Tot	PF	TP	Α	TO	Blk	Stl	Min
03	Adou Thiero		f	4-11	0-1	5-6	4	6	10	1	13	2	1	1	2	33
09	Jonas Aidoo		f	6-13	0-3	0-1	5	5	10	2	12	1	3	4	0	30
11	Karter Knox		f	1-6	0-2	0-0	1	3	4	0	2	0	1	0	1	11
02	Boogie Fland		g	6-17	3-5	4-4	0	1	1	3	19	5	2	0	1	38
21	D.J. Wagner		g	3-6	2-3	2-2	0	2	2	3	10	0	1	0	0	33
01	Johnell Davis			4-8	2-3	0-0	3	2	5	2	10	1	3	0	1	28
04	Trevon Brazile			2-3	2-2	0-0	1	1	2	2	6	2	1	1	0	10
24	Billy Richmond III			1-3	0-0	0-0	0	0	0	4	2	1	0	0	1	10
44	Zvonimir Ivisic			0-2	0-1	0-0	0	0	0	2	0	0	0	0	0	7
	Team						3	0	3							
	Totals			27-69	9-20	11-13	17	20	37	19	74	12	12	6	6	200
	FG % 1st Half: 14-32	43.8%	2r	d half: 13	3-37 35.	1% Ga	me:	27-69	3	9.1%						Deadball
	3FG % 1st Half: 4-8	50.0%					me:	9-20		5.0%					F	Rebounds
	FT % 1st Half: 4-5	80.0%	2r	d half:	7-8 87.	.5% Ga	me:	11-13	8	84.6%						0
==	Player			FG-FGA	FG-FGA	FT-FTA	i	boun Def		PF	ΤР	А	то	Blk	Stl	Min
10	Daimion Collins		f	2-2	0-0	3-4	3	7	10	0	7	1	1	4	1	30
10	Corey Chest		f	1-5	0-0	0-0	2	4	6	1	2	0	1	3	0	14
03	Curtis Givens III		g	1-4	1-3	0-0	0	1	1	2	3	0	1	0	0	15
04	Dji Bailey		в	4-7	0-1	0-0	3	6	9	1	8	0	0	1	0	24
05	Cam Carter		в	7-15	3-6	10-10	0	4	4	3	27	2	3	1	1	36
01	Jordan Sears		ь	5-13	3-8	4-4	0	0	0	1	17	3	1	0	2	28
02	Mike Williams III			2-2	1-1	3-4	1	1	2	0	8	2	2	1	1	17
06	Robert Miller III			0-0	0-0	0-0	1	0	1	2	0	0	1	1	0	10
20	Derek Fountain			0-7	0-3	6-6	1	4	5	1	6	2	2	0	3	26
	Team						1	0	1	-	-	_	3			
	Totals			22-55	8-22	26-28	12	27	39	11	78	10	15	11	8	200
	FG % 1st Half: 10-29	34.5%	2r	nd half: 12	2-26 46	2% Ga	me:	22-55	4	10.0%						Deadball
	3FG % 1st Half: 4-12	33.3%	2r	nd half: 4	-10 40.	.0% Ga	me:	8-22	3	6.4%					F	Rebounds
	FT % 1st Half: 10-10	100.0%	2r	nd half: 16	5-18 88	.9% Ga	me:	26-28	9	2.9%						3
Offic	ials: A.J. Desai.Olandis Poo	le.Jeb Hartne	ss													
	nical fouls: Arkansas-None															
Atte	ndance: 8675															

Score by periods 1st 2nd Total Arkansas
 36
 38
 74

 34
 44
 78
 LSU

Score tied - 3 times. Lead changed - 5 times.

Last FG - AR 2nd-00:37, LS 2nd-02:34. Largest lead - AR by 12 1st-07:02, LS by 9 2nd-06:07. AR led for 22:27. LS led for 12:45. Game was tied for 04:48.



Oklahoma 65 • 15-4.2-4 SEC

			Total	3-Ptr		Re	boun	ds							
##	Player		FG-FG	A FG-FGA	FT-FTA	Off	Def	Tot	PF	TP	Α	TO	Blk	Stl	Min
10	Sam Godwin		f 2-5	0-0	1-4	2	0	2	1	5	0	0	1	0	17
14	Jalon Moore		f 6-14	0-3	1-2	1	5	6	2	13	1	3	1	1	37
00	Jeremiah Fears		g 4-8	1-1	7-7	1	4	5	2	16	3	2	0	0	31
02	Brycen Goodine		g 3-6	3-6	0-0	0	3	3	4	9	0	2	0	1	20
15	Duke Miles		g 2-5	0-1	2-2	2	5	7	0	6	3	2	0	1	31
01	Kobe Elvis		0-1	0-1	0-0	0	2	2	1	0	1	1	0	0	14
05	Mohamed Wague		0-1	0-0	2-2	0	0	0	4	2	0	2	0	2	11
07	Dayton Forsythe		0-0	0-0	0-0	0	0	0	0	0	1	1	0	1	3
35	Glenn Taylor Jr.		3-7	2-5	0-0	0	6	6	2	8	2	0	0	0	23
45	Luke Northweather		1-4	1-4	3-3	0	1	1	2	6	0	0	0	0	13
	Team					2	1	3							
	Totals		21-51	l 7-21	16-20	8	27	35	18	65	11	13	2	6	200
	FG % 1st Half: 13-31 3FG % 1st Half: 7-16 FT % 1st Half: 2-4	41.9% 43.8% 50.0%	2nd half: 2nd half: 2nd half:	0-5 0	.0% Ga	me:	21-51 7-21 16-20	3	1.2% 3.3% 0.0%						Deadball tebounds 3

Arkansas 62 • 12-8,1-6 SEC

Deadball Rebounds

			Total	3-Ptr		Re	boun	ds							
##	Player		FG-FGA	FG-FGA	FT-FTA	Off	Def	Tot	PF	TP	А	TO	Blk	Stl	Min
03	Adou Thiero	f	2-4	1-2	5-6	1	4	5	2	10	0	2	0	2	30
09	Jonas Aidoo	f	0-0	0-0	0-0	0	1	1	1	0	0	1	0	0	9
11	Karter Knox	f	3-7	2-4	0-0	0	4	4	1	8	1	0	1	0	35
01	Johnell Davis	g	5-16	3-11	5-6	1	2	3	3	18	0	1	0	4	36
21	D.J. Wagner	g	5-12	1-3	2-3	2	2	4	2	13	5	2	0	1	37
04	Trevon Brazile		1-2	0-1	1-1	1	1	2	2	3	0	1	0	0	17
24	Billy Richmond III		0-3	0-0	0-0	0	0	0	1	0	0	1	0	0	9
44	Zvonimir Ivisic		4-10	2-6	0-0	0	6	6	2	10	4	1	3	0	27
	Team					2	2	4							
	Totals		20-54	9-27	13-16	7	22	29	14	62	10	9	4	7	200
	FG % 1st Half: 11-27 3FG % 1st Half: 5-13					me: me:	20-54 9-27		7.0% 3.3%						Deadball tebounds
	FT % 1st Half: 4-5						13-16		31.3%						3,1

Officials: Jason Baker, Todd Austin, Joe Lindsay Technical fouls: Oklahoma-None. Arkansas-None.

Attendance: 19200

by periods	1st	2nd	Total		In	Off	2nd	Fast
homa	35	30	65	Points	Paint	T/O	Chance	Break
insas	31	31	62	OK AR	28 20	10 10	11	4

Last FG - OK 2nd-00:00, AR 2nd-02:13. Largest lead - OK by 13 1st-04:05, AR by 6 2nd-10:06. OK led for 22:28. AR led for 11:14. Game was tied for 06:18.

Score tied - 11 times. Lead changed - 5 times.

2nd Chance 11 8

Score tied - 3 times. Lead changed - 5 times.

In Paint 34 26 Off T/O 18 16

Points AR LS

Fast Break 16 13

Bench 18 31