		orbackMBB chcalark	🏙 🌐 www.ArkansasRazor
A	24-25 SCHEDULE Irk Rank opp Rank Ap/coach opponent	/ RESULTS	ARKANSAS RAZO
Nov. 6 Wed	16/16 -/- LIPSCOMB	SEC + W 76	60 GAME 28: ARKANSAS RAZORBACKS vs TE
Nov. 9 Fri	ud Walton Arena - Nolan Richardson Court 16/16 8/8 VS Baylor	Links to: Video • Live Stats • Fina ESPNU L 67	72
<sup>Dallas, Texas    Ameri</sup> Iov. 13 Wed	ican Airlines Center 18/21 -/- TROY	Links to: Video • Live Stats • Fina SEC + W 65	
	ud Walton Arena - Nolan Richardson Court 20/24 -/- PACIFIC	Links to: Video • Live Stats • Fina SEC + W 91	72 OVERALL 16-11 John Calipari (Clarion '82) vs. Texas: 3
Fayetteville, Ark.    Bi OV. 22 Fri	ud Walton Arena - Nolan Richardson Court 20/24 -/- LITTLE ROCK	Links to: Video • Live Stats • Fina SEC Network W 79	<u>Ustats</u> SEC 5-9 at UA: 16-11 (1st yr) Collegiate: 871-274 (33rd y
	ud Walton Arena - Nolan Richardson Court 19/21 - I- MD-EASTERN SHORE	Links to: Video • Live Stats • Fina SEC + W 109	2E ILARG
	ud Walton Arena - Nolan Richardson Court CBS THANKSGIVING GI	Links to: Video • Live Stats • Fina	Ustats OVERALL 16-11 Rodney Terry (St. Edward's '90)
IOV. 28 Thur Kansas City, Mo.    T-	19/21 RV/RV VS Illinois	CBS L 77 Links to: Video • Live Stats • Fina	90 SEC 5-9 at UT: 59-32 (3rd yr) Career: 222-188 (13th y
	ESPN SEC/ACC CHALLE	NGE	Versus Texas
Miami, Fla.    Wats		ESPN2 W 76 Links to: Video • Live Stats • Fina	I Stats Arkansas and first-year SEC member Texas.
	RV/RV -/- UTSA Jud Walton Arena - Nolan Richardson Court	SEC + W 75 Links to: Video • Live Stats • Fina	
)ec. 10 Tues	JIMMY V CLASSIC RV/RV 14/14 vs Michigan	ESPN W 89	members of the Southwest Conference.
New York City, N.Y.	Madison Square Garden RV/RV -/- VS Central Arkansas	Links to: Video • Live Stats • Fina SEC + W 82	other program the Hogs have played more is Texas A&M at 170 meetin
North Little Rock, Arl	K.    Simmons Bank Arena RV /RV -/- NORTH CAROLINA A&T	Links to: Video • Live Stats • Fina SEC Network W 95	• Arkansas leads the all-time series versus Texas, 88-68, including a 46
Fayetteville, Ark.    Bi	ud Walton Arena - Nolan Richardson Court	Links to: Video • Live Stats • Fina	Stats • With a win earlier this year Arkansas has won 33 of the last 48 gan
Fayetteville, Ark.    Bi	23 / RV / OAKLAND ud Walton Arena - Nolan Richardson Court	Links to: Video • Live Stats • Fina	
Knoxville, Tenn.    Th	23/RV 1/1 at Tennessee * iompson-Boling Arena at Food City Center - The Sumi	mitt Links to: Video • Live Stats • Fina	
Fayetteville, Ark.    Bi	RV/RV 23/22 OLE MISS * Jud Walton Arena - Nolan Richardson Court	ESPN2 L 66 Links to: Video • Live Stats • Fina	(3) (State 2) to the start of the second half (15:25) to turn a six-point lead int
	RV/RV 8/8 FLORIDA * Jud Walton Arena - Nolan Richardson Court	ESPN L 63 Links to: Video • Live Stats • Find	Istats in the game but the Razorbacks held on to win 78-70.
	-//- at LSU * e Maravich Assembly Center - Dale Brown/Sue Gunter Cour	SEC Network L 74	78 After Arkansas built that 21-point lead, Texas went on a 12-0 run to ma the score 58-49 in the Hogs' favor. Adou Thiero ended the spurt with a state of the score 58-49 in the Hogs' favor. Adou Thiero ended the spurt with
<b>an. 18 Sat</b> Columbia, Mo. // Mi	-/- NV/NV at Missouri * lizzou Arena - Norm Stewart Court	SEC Network L 65 Links to: Video • Live Stats • Find	with 2.20 left the first of several big place down the stratch
an. 22 Wed	-/- RV/RV GEORGIA * Jud Walton Arena - Nolan Richardson Court	SEC Network W 68 Links to: Video • Live Stats • Find	
n. 25 Sat	-//RV OKLAHOMA * Iud Walton Arena - Nolan Richardson Court		65 Arkansas. Julian Pope responded with a 3-pointer to make it a five-po
eb. 1 Sat	-/- 12/12 at Kentucky * pp Arena at Central Bank Center - Cawood's Cour	ESPN W 89	79 • Davis was immediately fouled and he sank both free throws. Arkansas
eb. 5 Wed	-/· №/· at Texas *	ESPN2 W 78 Links to: Video • Live Stats • Fina	through with a steal with 30 seconds left on the clock. D.J. Wagner v
eb. 8 Sat	-/- 3/3 ALABAMA *	ESPN L 81	<b>85</b> Billy Richmond III sealed the win with a blocked shot with 23 ti
eb. 12 Wed	ud Walton Arena - Nolan Richardson Court -//- LSU *		58 provide the 78-70 final
eb. 15 Sat	ud Walton Arena - Nolan Richardson Court -/- 8/9 at Texas A&M *		69 Davis scored a season-high 24 points with four steals. Zvonimir Ivisic I a career-high 12 rehounds while adding four blocked shots. Tre John
eb. 19 Wed	tion, Texas    Reed Arena - Gary Blair Court -/- 1/1 at Auburn *		67 led the Longhorns with 25 points.
Auburn, Ala.    Nev eb. 22 Sat	rille Arena -/- 15/16 MISSOURI *	Links to: Video • Live Stats • Fina ESPN W 92	
Fayetteville, Ark.    Bl Feb. 26 Wed	ud Walton Arena - Nolan Richardson Court TEXAS *	Links to: Video • Live Stats • Fina ESPN2 8:00	offensive rebounds) and Mizzou was 8-of-19 from 3-point while Arkan
Fayetteville, Ark.    Bi Mar. 1 Sat	ud Walton Arena - Nolan Richardson Court at South Carolina *	Links to: Video • Live Stats • Final SEC Network Noon	halftime. HOWEVER, Arkansas was down just seven, 48-41.
Columbia, S.C.    Columbia, S.C.    Columbia, S.C.    Columbia		Links to: Video • Live Stats • Final SEC Network 9:00	(The most is Mizzou scoring 52 in the first half in CoMo last month.)
	Memorial Gymnasium MISSISSIPPI STATE *	Links to: Video • Live Stats • Fina SEC Network 11:00	<u>Arkansas stayed close by shooting 53.6% despite its 1-of-10 shoot</u>
	ud Walton Arena - Nolan Richardson Court SEC TOURNAMENT	Links to: Video • Live Stats • Fina	
Mar. 12-16 WE	D-SUN SEC TOURNAMENT	SEC Network/ESPN	Tigers, 30-14 on points off turnovers and 22-4 on fast breaks.
Nashville, Tenn.    Bri	NCAA TOURNAMENT 1st & 2n	Links to: Video • Live Stats • Finand Rounds	The second half comeback was possible due to:
Mar. 20 & 22 Mar. 21 & 23	Lexington • Providence • Cleveland • Denver • Mil	• Seattle • Wichita Iwaukee • Raleigh	^ Caleb Grill, Jacob Crews and Marques Warrick combined for 33 poi (8-of-16 3PT) in the first half. In the second half, Warrick scored six poi
Mar. 27 & 29	NCAA REGIONALS EAST: Newark • WEST: Sa		(making two 3-pointers) while Grill and Crews did not score. Grill was 0- 7, all 3-pointers and Crews did not attempt a shot.
Mar. 27 & 29 Mar. 28 & 30	SOUTH: Atlanta • MIDWE	ST: Indianapolis	Arkansas out-rebounded Mizzou 20-15 in the second half. Arkansas was 5-of-8 from 3PT in the 2nd half while Mizzou was 4-of-
Apr. <u>5</u>	NCAA FINAL FOUR (San Antonio, Tex SEMIFINALS	as    Alamodome)	^ Arkansas shot 54.7%, its 2nd-best effort in an SEC game, a
Apr. 7	NCAA CHAMPIONSHIP		scored 92 points, its most in an SEC game.
Contraction of the local distance of the loc	NCAA A NAISMITH HALL	6 FINAL 11 ELITE FOURS 11 EIGHTS	14 SWEET 31 CONF 33 ALL 36 NCAA 48 NE
	MIPLON OF FAMERS	FOURS EIGHTS	SIXTEENS JI TITLES JJ AMERICANS JU BERTHS 40 DF

<b>15 RAZO</b>	R	В	AC	K	5
SAS RAZORBACKS VS TEXA D pm (CT) • Bud Walton Arena/No				200	
ACKS	TV: ESI Tom Ha		yst)		12
vs. Texas: 3-2 Collegiate: 871-274 (33rd yr)	Chuck I Matt Zi	Barrett ( mmerma	eld Razorback S (PxP) an (Analyst)	ports	Network
RNS	SATELL Sirius:	<b>LITE RA</b> 380    X	<b>DIO:</b> M: 380	Sirius	xm)
s '90) Career: 222-188 (13th yr)			e Channel <u>970</u> I <u>ts</u> • <u>2024-25 Arkar</u>	ısas Me	<u>dia Guide</u>
this year between long-time rivals	OVERA		ARK-OPP) 88-		
kas.	Away	y: (	ARK-OPP) 46 ARK-OPP) 28	43	1-0
a year, every year, from the 1923- etball) until the 1990-91 season as			ARK-OPP) 14 ENT MEETI		
	02/04/19			·	A
n 156 previous occasions. The only nore is Texas A&M at 170 meetings	03/24/19			N	(Dallas) H
the 2012-13 season (12 years).	03/03/19	991 3/2	23 L 99-86		A
us Texas, 88-68, including a 46-21	03/10/19		23 W 120-89 L 80-76	N	(Dallas) A
lle. has won 33 of the last 48 games	01/06/20	009 -/1	7 W 67-61		H
	01/05/20				H
(: 70 (Feb. 5, 2025)	12/17/20	16	W 77-74	•	łouston)
run from the end of the first half	11/09/20 02/05/2		L 73-71 (OT) W 78-70	N (	(El Paso) A
:25) to turn a six-point lead into a onghorns made a serious run late		'24	4-25 NCAA ST	AT	
to win 78-70.	COMPARISON				
Texas went on a 12-0 run to make	76.1	119 <del>1</del> h	(BOLD = Leads Conf) Scoring Off.	78 3	75th
ou Thiero ended the spurt with a effore Johnell Davis hit a 3-pointer	69.4		Scoring Def.		113th
iys down the stretch.	+6.6		Scoring Margin		57th
(67-61) after two free throws with	.468		FG%	.467	
ered with two from the stripe for a 3-pointer to make it a five-point	.417		FG% Def.		95th
		226th	3PT%		74th
nk both free throws. Arkansas got d its free throws but Davis came		247th	3PT Made/Gm		197th
eft on the clock. D.J. Wagner was	.309		3PT% Def.		186th
out of reach.		153rd	FTA/Gm		76th
h a blocked shot with 23 ticks throws with eight seconds left to	.727	151st	FT%	.750	78th
	14.2	117th	FT Made/Gm	15.9	56th
ith four steals. Zvonimir lvisic had g four blocked shots. Tre Johnson		203rd	Reb./Gm	35.6	166th
y iour dioured shots. He juillisui	+0.3		Reb. Margin		170th
	1.27		A/TO Ratio		67th
the first half (Mizzou had nine	14.6		Assists/Gm		203rd
of-19 from 3-point while Arkansas		102nd	TO Margin		57th
nters came at the buzzer before <b>wn just seven, 48-41.</b>	12.9		TO Forced		193rd
h-most by an opponent this year.		<u>134th</u>	TO/Gm		21st
st half in CoMo last month.)		73rd	Steals/Gm		214th
63.6% despite its 1-of-10 shooting ee throw line (MIZ was 4-of-5 FT).	16.2		Fouls/Gm		241st
rs.	5.7		Blocks/Gm		50th
turnovers and out-scored the and 22-4 on fast breaks.	16.0		Bench Pts/Gm		245th
in double figures.	.529		Effective FG%		100th
due to:	13.3	45th	Fastbreak Pts	11.8	86th
s Warrick combined for 33 points and half, Warrick scored six points		0	JONNELL SAVE	2	vs MIZ
Crews did not score. Grill was 0-of-	1	1		1	
npt a shot. I-15 in the second half.	0		Val		18 Pts
IT IS OF THE SECOND DAIL.	and the second second				

nsasRazorbacks.com

-15 in the second half. 4 Ast nd half while Mizzou was 4-of-17. t effort in an SEC game, and 4 Stl ame. **STAR OF THE GAM** 1995 NCAA NBA NCAA ANS **36** BERTHS **48** NBA 1995 NICAA

MBB SID: Mike Cawood • EMAIL: tmcawood@uark.edu • CELL: 479-236-2090 • SID OFFICE: 350 North Razorback Road • BUD WALTON ARENA: 1720 Nolan Richardson Drive | Fayetteville, AR 72701

## THE DATODDACKS

	THE RAZO	RBACKS						Wing	Standing	МАХ
<u>No.</u>	Name		Pos.	Yr.	Ht.	Wt.	Hometown High School / Previous School	Span	Reach	Vertical
0	Jaden Karuletwa	Car-Rue-leh-Twah	G	Fr.	6-5	180	Sun Valley, Calif. / Village Christian HS	6-3	8-0	34"
1	Johnell "Nelly" Davis	john-ELL	G	Grad. Sr.	6-4	205	Gary, Ind. / 21st Century Charter HS / Florida Atlantic	6-8	8-4	32.5"
2	Boogie Fland		G	Fr.	6-2	180.	Bronx, N.Y. / Archbishop Stepinac HS	6-5.5	8-4	36"
3	Adou Thiero	uh-DEW thEErow (like Hero)	F	Jr.	6-8	220	Pittsburgh, Pa. / Quaker Valley HS / Kentucky	7-0	8-9	38.5"
4	Trevon Brazile	Trev-In "Brazil"	F	Jr.	6-10	230	Springfield, Mo. / Kickapoo HS / Missouri	7-3	9-1	41″
5	Casmir "Cash" Chavis	CASH-mere CHAY-vis	G	Fr.	6-0	180	Minneapolis, Minn.Park Center Senior HS	•	•	-
8	Melo Sanchez		G	Jr.	6-4	185	San Diego, Calif. / Veritas Academy / Hawai'i Pacific	-	-	-
9	Jonas Aidoo	AY-doo	F	Grad. Sr.	6-11	240	Durham, N.C. / Liberty Heights Athletic Institute / Tennessee	7-5	9-6	28"
11	Karter Knox		F	Fr.	6-6	220.	Tampa, Fla. / Overtime Elite – RWE	6-10	8-10	38.5"
14	Ayden Kelley		G	Fr.	5-10	170	Memphis, Tenn. / Northpoint (Miss.) Christian School	6-1.5	7-7	40″
21	D.J. Wagner		G	So.	6-4	195	Camden, N.J. / Camden HS / Kentucky	6-5.5	8-3	38"
24	Billy Richmond III		F	Fr.	6-5	205	Memphis, Tenn. / Camden (N.J.) HS	6-8.5	8-8	40″
25	Kareem Watkins		G	Grad. Sr.	5-8	175	Camden, N.J. / Kingsway Regional HS / Kentucky	5-7	6-9	39″
44	Zvonimir Ivišić	ZVON-uh-meer EE-Vee-sitch	F	So.	7-2	245	Vodice, Croatia / Kentucky	7-3.5	9-8	26"
45	Lawson Blake		F	Sr.	6-10	245	Fayetteville, Ark. / Fayetteville HS / Link Year (Mo.) Prep	6' 6.5"	8' 8.5"	31.0"

Head Coach: John Calipari (Clarion, 1982)

Associate Head Coach: Kenny Payne (Louisville, 2003)

Associate Head Coach: Chin Coleman (Lamar, 1997)

Assistant Coach/Recruiting Coordinator: Chuck Martin (Monmouth, 1993) Assistant Coach/Dir. of On-Court Player Development: Brad Calipari (Kentucky, 2019)

Special Assistant to the Head Coach: Bruiser Flint (Saint Joseph's, 1987)

Basketballl Assistant: Tyler Ulis (Kentucky, Dec. 2024)

Director of Operations: Riley Hall (Arkansas, 2016) Dir. of Student-Athlete Devel./Mid-South Recruitingr:Ronnie Brewer (Arkansas, 2015) Video Coordinator: Kevin Butty (San Diego State, 2020)

Head Coach

Associate Head Coach

Chief of Staff: Lunetha Pryor

Head Athletic Trainer: Matt Townsend (Idaho, 2017) Head Strength Coach: Dave Richardson (Louisiana-Monroe, 1989)

Graduate Assistants: Tony Hall (Arkansas Tech '21) • Darin Minniefield (Our Lady of the Lake '22) • Timajh Parker-Rivera (Towson '16) • Ray Surratt (Kentucky '24)

0

Jaden KARULETWA

Business



Johnell "Nelly" DAVIS FAU '24 (Business) • pursuing 2nd undergrad degree in Arts & Sciences



7

**Boogie FLAND** Arts & Sciences



Communications



Trevon BRAZILE Communications



General Manager: Chris Woolard (UCLA, 1997)

Kenny PAYNE Associate Head Coach



Casmir "Cash" CHAVIS **Recreation & Sport Management** 



Melo SANCHEZ Communications



undergrad degree in Arts & Sciences



Karter KNOX Communications



Ayden KELLEY Rusiness



Chuck MARTIN Assistant Coach/ **Recruiting Coordinator** 



D.J. WAGNER Communications



Communications



Kareem WATKINS Kentucky '24 (Finance) • pursuing Master's in Adult & Lifelong Learning

**Riley HALL** 

**Director of Operations** 



Zvonimir IVIŠIĆ Communications



Lawson BLAKE Exercise Science (Pre-Med)





Bruiser FLINT Special Assistant to the Head Coach



Tyler ULIS Basketball Assistant



Chris WOOLARD General Manager



**Ronnie BREWER** Director of Student-Athlete Development & Mid-South Recruiting



Video Coordinator

**Court Player Development Dave RICHARDSON** 

Head Strength & Conditioning Coach



Matt TOWNSEND Head Athletic Trainer



### Mizzou Was Another Come-From-Behind Win

• Arkansas has won seven games this season when trailing at the half.

- ^ Arkansas is 7-9 overall in such games this year, including 5-3 at home.
- vs TROY: In game three of the season, Arkansas trailed Troy by one (27-26), but out-scored the Trojans, 39-22, in the second half, shooting 63.6%. Troy only shot 35.8% in the second half, going 0-of-8 from 3-point.
- At Miami: Arkansas was down 11 with 7:33 to go in the first half and was down 8 at the break. The Hurricanes scored first in the second half, led by eight with eight minutes left and held a lead until a Boogie Fland 3-pointer with 1:47 left put the Hogs up three. After a Miami bucket, Fland hit a jumper at the elbow with 54 seconds left to provide the 78-73 final score.
- vs UTSA: Arkansas was down five at halftime (32-27). The Razorbacks shot a blistering 66.7% in the second half and outscored the Roadrunners 48-28 for the 75-60 win.
- vs MICHIGAN: Arkansas trailed Michigan by 15 midway through the first half before out-scoring the Wolverines 57-24 over the next 15:51 to take an 18-point lead (78-60) with 10:15 left. The Razorbacks held on for an 89-87 victory in the Jimmy V Classic at Madison Square Garden.
- vs GEORGIA: Arkansas was down 12 at halftime (38-16) and 15 (48-33) with 15:24 left in the game. Trevon Brazile hit a 3-pointer and two free throws to cut the Razorback deficit to 10 (48-38) and started a 35-17 Arkansas run to end the game in the 68-65 victory. In the run, Karter Knox led the Hogs with 10 points and Adou Thiero had 9.
- vs LSU: Arkansas was up two after a Karter Knox 3-pointer but Vyktorius Miller answered with a 3-pointer with 4 ticks left
  to give LSU a 3-534 lead at the break. The half featured eight lead changes, five tied and neither team led by more than five.
  Arkansas took a 2-point lead on a Zvonimir Ivisic 3-pointer with 16:29 left. LSU answered to tie the game, then Knox got an
  offensive rebound and put back to put the Hogs back up two a lead they would not surrender. Arkansas used its largest run
  (6-0) to lead by 10 with 5:12 left and led comfortably the rest of the way.
- vs Mizzou. Arkansas was down seven at halftime and out-scored the Tigers by 14 in the second half. However, Arkansas never had a scoring run of more than six points. But, Arkansas did have two 6-0 runs for a 12-2 run to go from up one (64-63 with 9:07 left) to up 11 (76-65 with 6:07 left).

### Most Top 10 CONFERENCE Opponents, Most OVERALL Top 25 Opponents in a Regular Season

• The last three games saw Arkansas play at #8 Texas A&M, play at #1 Auburn and host #15 Missouri.

- Arkansas has faced five conference opponents ranked in the top 10 this season.
- ^ THIS THE MOST AP top-10 conference opponents Arkansas has faced in regular-season in both SEC and SWC action.
- ^ Arkansas played #1 twice this season (at Tennessee and at Auburn)
- ^ Arkansas faced #3 Alabama
- ^ Arkansas faced #8 twice (Florida and at Texas A&M).
- Overall, Arkansas has faced 10 top 25 teams this season and is 3-7 in such games.
- ^ THIS THE MOST AP top-25 overall opponents Arkansas has faced in regular-season.
- Note: Arkansas faced 11 ranked opponents in 1994-95 (5 in the regular season) and 11 in 1990-91 (8 in the regular season) ^ lost to #8 Baylor on Nov. 9 in Dallas
- ^ won versus then #14 Michigan on Dec. 10 in Madison Square Garden
- ^ lost at then #1 Tennessee on Jan. 4
- ^ lost to then #22 Ole Miss on Jan. 8 in Bud Walton Arena
- ^ lost to then #8 Florida on Jan. 11
- ^ won at then #12 Kentucky on Feb. 1 in Rupp Arena.
- ^ lost to then #3 Alabama on Feb. 8
- ^ lost to then #8 Texas A&M on Feb. 15
- ^ lost to Played at current #1 Auburn on Feb. 19
- ^ won versus current #15 Missouri on Feb. 22 in Bud Walton Arena

### The Last 9 (5-4) versus the First 5 (0-5)

#### YELLOW HIGHLIGHTS INDICATE RAZORBACK IMPROVEMENTS OFFENSIVELY AND DEFENSIVELY

1st 5 SEC GMS	FG	FG%	3PT	3PT%	FT	FT%	REB/AVG	A/AVG	TO/AVG	BLK.AVG	STL/AVG	PTS/AVG
ARKANSAS 0-5	115-304	37.8%	28-111	25.2%	62-93	<b>66.7</b> %	178/35.6	56/11.2	54/10.8	36/7.2	27/5.4	320 / 64.0
OPPONENTS	126-301	41.9%	46-122	37.7%	83-110	75.5%	214/42.8	74/14.8	52/10.4	21/4.2	37/7.4	381 / 76.2
LAST 9 SEC GMS	FG	FG%	3PT	3PT%	FT	FT%	REB/AVG	A/AVG	TO/AVG	BLK.AVG	STL/AVG	PTS/AVG
ARKANSAS 5-4	222-249	44.8%	59-182	32.4%	158-209	75.6%	295/32.8	118/ <mark>13.1</mark>	98/10.8	45/5.0	75 <mark>/8.3</mark>	661 / <mark>73.4</mark>
OPPONENTS	231-536	43.1%	60-199	30.2%	121-173	69.9%	295/35.4	110/12.2	95/12.6	21/ <mark>2.3</mark>	56/6.2	643 / <mark>71.4</mark>

#### Block Party; Hogs #5 in NCAA

- Arkansas has blocked at least five shots 17 times this season, including 12 of the last 17 games and ranks 5th nationally / 2nd SEC in blocked shots, averaging 5.8 per game.
- ^ Arkansas had 11 rejections vs Troy, 10 each versus Oakland and Tennessee, and nine each versus both UCA and NC A&T.
  ^ In SEC games Arkansas has had highs of:
- 10 at TN 8 vs Fla 8 at Mizzou 7 at TX 7 vs Bama 7 vs LSU 8 at A&M
- ^ At Tennessee, Jonas Aidoo and Zvonimir Ivisic each had three blocked shots while Adou Thiero had two.
- ^ At Missouri, Adou Thiero and Zvonimir Ivisic each had three rejections. Ivisic added three rejections vs Oklahoma.
- ^ at Texas, lvisic had four blocked shots
- ^ vs Alabama, Ivisic had three blocked shots and Trevon Brazile added two
- ^ vs LSU, Ivisic had four blocked shots
- ^ at Texas A&M, Ivisic once again had four blocked shots
- ^ at Auburn, Ivisic had three blocked shots
- Zvonimir Ivisic has blocked at least one shot in 20 of his 26 games
- ^ He ranks 2nd in the SEC / 21st NCAA in blocked shots (2.08 avg).
- ^ Had five blocked shots ONCE: vs Troy
- ^ Had four 3x: at Texas, vs LSU and at Texas A&M
- ^ Had three 8x: vs Lipscomb, Pacific, UMES, at Tennessee, at Missouri, vs Oklahoma, vs Alabama and at Auburn

#### **Playing Short Handed**

- Arkansas has had at least one of its top 9 players miss a game or not be fully healthy 22 times this year. Most recently Boogie
  Fland had thumb surgery prior to the Georgia game and has not played since.
- ^ Arkansas is 16-6 this year when the rotation has been shortened to 8 or more.
- ^ Arkansas is 0-5 when each of its top 9 players were fully available and healthy.

### A COMPARISON Coach Cal & Arkansas Histories (prior to 2024-25)

		IPARI 15 yrs SEC)	ARKANSAS 101 yrs - (33 yrs SEC)		
National Championships	1	(1)	1	(1)	
National Runners-Up	2	(1)	1	(1)	
Final Fours	6	(4)	6	(2)	
Elite 8	12	(7)	11	(4)	
Sweet 16	15	(8)	14	(7)	
All-Americans	24	(14)	33	(11)	
NCAA Berths	23	(12)	36	(18)	
Conf Reg-Season Titles	18	(6)	26	(4)	
Conf Tourney Titles	15	(6)	7	(1)	
NBA Draft Picks	61	(50)	44	(17)	
NBA 1st Rd Picks	43	(37)	15	(10)	
As AP #1 Team	<b>110-</b> 13	(69-8)	16-4	(15-3)	
As a AP Top 5 Team	<b>299</b> -37	(162-24)	109-23	(43-7)	
Vs AP #1 Team	6-6	(3-3)	3-11	(2-6)	
In AP Top 25 Matchups	89-66	(60-41)	48-52	(28-30)	

### Fland Has Thumb Surgery

- Arkansas freshman guard Boogie Fland had successful surgery on Jan. 22 to repair an injury to his Ulnar Collateral Ligament (UCL) on his right thumb, performed by Dr. Bob Hotchkiss at Hospital for Special Surgery in New York City.
- The injury originally occurred in Arkansas' game against Florida (Jan. 11) and he attempted to play through it over the Razorbacks' past two games (at LSU and at Missouri).
   After consulting with team physicians and multiple hand
- After consulting with team physicians and multiple hand specialists, surgery was selected as the best option for full recovery.
- There is no timetable for his return. Fland will begin his rehab immediately and will continue to work with the training staff at the University of Arkansas.
- Fland started the first 18 games of the season for the Razorbacks and was leading the SEC in minutes played per game (34:07). As of Jan. 20, Fland:
- ^ was second on the team in scoring (15.1).
- ^ led all NCAA freshmen in assist-turnover ratio (3.68).
  ^ ranked eighth overall in the NCAA and first in the SEC in assist-turnover ratio.
- ^ led all NCAA freshmen in assists per game (5.72)
- ^ ranked 29th overall in the NCAA in assists per game.
- ^ tallied 103 total assists with just 28 turnovers.
- ^ was shooting 36.5% from 3-point range and 83.9% from the free throw line.

^ led the team in scoring six times (second-best on the team) and led the team in assists in 16 of his 18 games.



### PLAYER MISCELLANEOUS STATS

LED HIS TE	AM IN	SCORI	NG (INC	LUDES 1	TES)	
Player	20-21	21-22	22-23	23-24	24-25	Career
Aidoo	-	1	0	4	1	6
Brazile	-	0	2 *	0	0	2
Davis	0	1	11	15	2	29
Fland	-	-	-	-	6	6
lvisic	-	-	-	0	5	5
Knox	-	-	-	-	2	2
Richmond III	-	-	-	-	0	0
Sanchez	-	-	7	10	0	17
Thiero	-	-	0	0	11	11
Wagner	-	-	-	2	1	3

LED HIS TE	AM IN	REBOU	INDING	(INCLU	DES TIE.	S)
Player	20-21	21-22	22-23	23-24	24-25	Career
Aidoo	-	0	9	17	6	32
Brazile	-	7	5 *	12	4	28
Davis	0	5	6	10	2	23
lvisic	-	-	-	3	7	10
Knox	-	-	-	-	1	1
Richmond III	-	-	-	-	3	3
Sanchez	-	-	3	9	0	12
Thiero	-	-	0	8	12	20
Wagner	-	-	-	2	0	2

LED HIS T	'EAM IN	ASSIS'	S (INCL	UDES TI	ES)	
Player	20-21	21-22	22-23	23-24	24-25	Career
Brazile	-	0	0	0	0	0
Davis	0	1	5	12	2	20
Fland	-	-	-	-	16	16
Sanchez	-	-	4	4	0	8
Thiero	-	-	0	1	3	4
Wagner	-	-	-	7	8	15

DOUBLE-FIGURE SCORING GAMES									
Player	20-21	21-22	22-23	23-24	24-25	Career			
Aidoo	-	0	4	22	5	31			
Brazile	-	4	6 *	9	3	12			
Davis	0	6	24	31	13	74			
Fland	-	-	-	-	15	15			
lvisic	-	-	-	4	14	18			
Knox	-	-	-	-	9	9			
Richmond III	-	-	-	-	3	3			
Sanchez	-	-	21	20	0	41			
Thiero	-	-	0	5	21	26			
Wagner	-	-	-	13	16	29			

DOUBLE	FIGURE R	EBOU	DING	GAMES	;	
Player	20-21	21-22	22-23	23-24	24-25	Career
Aidoo	-	0	2	10	2	14
Brazile	-	1	2 *	4	0	7
Davis	0	0	3	3	0	6
lvisic	-	-	-	0	2	2
Sanchez	-	-	1	2	0	3
Thiero	-	-	0	1	3	4

DOUBLE FIGURE ASSISTS GAMES									
Player	20-21	21-22	22-23	23-24	24-25	Career			
Fland	-	-	-	-	1	1			
Wagner	-	-	-	1	0	1			

DOUBLE-	DOUBLES	5				
Player	20-21	21-22	22-23	23-24	24-25	Career
Aidoo	-	0	1	8	2	11
Brazile	-	0	2 *	4	0	6
Davis	0	0	3	3	0	6
Fland	-	-	-	-	1	1
lvisic	-	-	-	0	1	1
Sanchez	-	-	1	1	0	2
Thiero	-	-	0	1	3	4
Wagner	-	-	-	1	0	1

#### **TRIPLE-DOUBLES**

21-22 22-23 23-24 24-25 Career Player 20-21

### **IN MEMORY OF BOB HOLT** Sept. 21, 1959 - Dec. 4, 2024

## Bob was a long-time sports writer at the Arkansas emocrat-Gazette, AP MBB voter and member of e USBWA Board of Directors. He was part owner of the Green Bay Packers (owned one share) and fan of the Detroit Tigers. He was universally liked ind respected by media, coaches, players and idministrators across the country. More importantly, ie was a friend of everyone that crossed his path.

### Strong 2nd Halves Defending the 3

• In each of the last 10 games, Arkansas has been excellent defending the 3-point arc in the second half. Those efforts have led to five Razorback wins and five strong second halves that gave Arkansas a chance to win.

- Kentucky, which entered the game 38th in the NCAA in 3PT% (.374), was just 3-of-13 (.231) from deep in the second half.
- Alabama, which entered the game 20th in the NCAA in 3's made (10.2), made just five triples for the game.

ROM DEEP BY HALF THE LAST 10 GAME	S
1ST HALF: 9-of-17 (52.9%)	2ND HALF: 2-of-6 (33.3%)
1ST HALF: 7-of-16 (43.8%)	2ND HALF: 0-of-5 (0%)
1ST HALF: 5-of-9 (55.5%)	2ND HALF: 0-of-5 (0%)
1ST HALF: 7-of-10 (70%)	2ND HALF: 3-of-13 (23.1%)
1ST HALF: 2-of-10 (20%)	2ND HALF: 4-of-12 (33.3%)
1ST HALF: 3-of-9 (33.3%)	2ND HALF: 2-of-10 (20%)
1ST HALF: 4-of-14 (28.6%)	2ND HALF: 1-of-6 (16.7%)
1ST HALF: 4-of-12 (33.3%)	2ND HALF: 2-of-8 (25.0%)
1ST HALF: 4-of-14 (28.6%)	2ND HALF: 0-of-10 (0%)
1ST HALF: 8-of-19 (42.1%)	2ND HALF: 4-of-17 (23.5%)
games, ARKANSAS OPPONENTS ARE:	
	IST HALF: 7-of-16 (43.8%) IST HALF: 5-of-9 (55.5%) IST HALF: 7-of-10 (70%) IST HALF: 2-of-10 (20%) IST HALF: 3-of-9 (33.3%) IST HALF: 4-of-14 (28.6%) IST HALF: 4-of-12 (33.3%) IST HALF: 4-of-14 (28.6%)

^ 18-of-92 (19.6%) from 3PT in the 2nd Half

#### Pretty Good Inside the Arc

^ 53-of-130 (40.8%) from 3PT in the 1st Half

- Prior to SEC play, Arkansas ranked 4th in the NCAA in overall field goal percentage at 50.8%.
- ^ In SEC games, Arkansas is shooting just 42.2% from the field (11th in SEC games) and has fallen to 74th in the NCAA at 46.8% overall. ^ HOWEVER, at Kentucky, Arkansas shot 55.2% from the field, the team's best performance in an SEC game this season and shot 54.7% in the win over Missouri.
- ^ Arkansas has had four other good shooting games since that Kentucky game:
- 43.1% vs Alabama - 51.9% vs LSU - 44% at Texas - 45.5% at Auburn
- Arkansas is 226th in the NCAA in 3-pt shooting for the season to bring down its overall FG% BUT Arkansas is shooting 54.6% (547-of-1001) from 2-point range for the season.
- Arkansas IS ON PACE TO SET THE SCHOOL RECORD for best 2-point shooting percentage in a season.
- \* The Hogs are currently making 54.6% of its shots inside the 3-point arc the record is 53.8% in 1993-94.

#### Zvonimir = Sounds Prestigious

- FYI, did you know Zvonimir translates to Zvoni (Sound) and Mir (Prestigious). Well, he is in prestigious company.
- Ivisic was 0-of-10 from the field at Auburn (0-of-9 3PT) but bounced back with 20 points vs Mizzou,
- Since 1981, three Hogs have shot 0-10 or worse from the field then scored in double figures the next game. (HOGSTATS) ^ Tarik Wallace 0-10 FG (0-9 3PT) • 0 pts vs Centenary (12/18/97) 6-15 FG (1-6 3PT) • 13 pts vs American Puerto Rico (12/24/97) ^ Connor Vanover 0-11 FG (0-5 3PT) • 4 pts vs #12 Mizzou (1/2/21)
- ^ Zvonimir Ivisic 0-10 FG (0-9 3PT) • 0 pts at #1 Auburn
- 5-9 FG (1-3 3PT) 12 pts at #9 Tennessee (1/6/21) 6-8 FG (1-3 3PT) • 20 pts vs #15 Mizzou (2/22/25)

#### Near Perfect 10 for Big Z

Zvonimir lvisic did not play versus UTSA (Dec. 7) due to injury ... After that, he only scored 14 points with 19 rebounds in the next eight games.

^ Broke out of the slump at Missouri with game highs in points (14), a then career-high 10 rebounds and in steals (2).

	G/GS	MIN / AVG	FG	FG%	3PT	3PT%	FT	0-D = REB	AVG	A	BLK	PTS/AVG	
1st 4 SEC GMS	4/0	27 / 6.8	1-8	.125	1-5	.200	0-0	2 • 5 = 7	1,8	0	4	3/0.8	
Last 10 GMS	10/7	276 / 27.6	50-98	.510	21-54	.389	18-24	11.53 = 64	6.4	11	26	139 / 13.9	

#### • OVER THE LAST 10 GAMES:

^ Led the team in scoring three four (3x scoring at least 20 points), led the team in rebounding six times, led the team in steals twice and led the team in blocked shots eight times.

- At Missouri, recorded his first career double-double with a then career-high 10 rebounds
- Yersus Oklahoma, had a career-high four assists with three blocked shots.
- ^ At Kentucky, made a then SEC career-best 4 3-pointers.
- ^ At Texas, had a career-high 12 rebounds and had an SEC career-high four blocked shots. Also played a career-high 35:24 (his first career game to play over 30 minutes).
- Versus Alabama, he scored a career-high 27 points (10-of-18 FG are both career bests) while tying his career-high with three steals. He made an SEC career-best five 3-pointers while taking an overall career-high 9 3-point attempts ....
- BECAME THE FIRST RAZORBACK to have at least 27 points, 7 rebounds, 3 steals and 3 blocked shots in a game (vs Alabama). Versus LSU, scored a team-best 25 points (his second-best career effort), tied his career-high (from the previous game) with 10 field goals made and tied his SEC career-high with four blocked shots.
- \* at Texas A&M: Scored 13 points, hitting a pair of 3-pointers late and, for the second-straight game and third time in a fourgame span, tied his SEC career-high with four blocked shots.
- ^ at Auburn: Led the team with eight rebounds and three blocked shots.
- ^ vs Missouri: Led the team with 20 points, with career highs of 7 FT and 7 FTA ... Added two steals and two blocked shots

#### Ivisic Has Career Day vs Alabama; Followed by 2nd-Best Career Day vs LSU

- Zvonimir Ivisic had a career game versus Alabama.
- ^ He led the team in points, rebounds, steals and blocked shots.
- ^ He became THE FIRST RAZORBACK to have at least 27 points, 7 rebounds, 3 steals and 3 blocked shots in a game.
- He scored a career-high 27 points.
- ^ The best point total by a Razorback this season and his first time to ever score over 20 points.
- He also had career highs:
- ^ with 10 FG made and 18 FG ATT, 9 3-PT attempts, and 3 steals.
- He had an SEC-best 5 3-pointers made.
- The next time out, Ivisic had his 2nd-best career game versus LSU.
- ^ He led the team in points and blocked shots.
- ^ Scored 25 points and tied his career-high (from the previous game) with 10 FG made
- ^ Blocked four shots, tying his SEC career-high

	isic IS the 40 / 50 Club wonimir Ivisic is THE ONLY PLAYER in the NCAA to have at least 40 made 3-pointers and 50 blocked shots.						TEAM MISCE	LANEOUS S	STATS		
Zvonimir Ivisic is I		42 3's	54 Biks	iedst 40 illd	ie s-pointe		OCKEU SHOLS.		RECORD BREAKDOWN	0004.05.44.4	
									At Bud Walton Arena On The Road	2024-25: 11-4 2024-25: 3-5	Cal Era: 11-4 Cal Era: 3-5
· Zvonimir Ivisic ma		in the win o	vor Trov who	a ha hacama	the first r	lavor in roc	andad history to	make civ	Neutral Site	2024-25: 2-2	Cal Era: 2-2
							Wesserman (@NBAD		White "Razorbacks" Uni White '94 "Razorbacks" Uni	<b>2024-25:</b> 11-4 *	
Ivisic tied for the t									White "Hog" Uni	2024-25: 0-1 2024-25: 2-1	Cal Era: 0-1 Cal Era: 2-1
highs in both blocl	ked shots (5) and	d steals (3).							Cardinal "Árkansas" Uni	<b>2024-25:</b> 3-4	Cal Era: 3-4
Ivisic Had Doub	le-Double at	Mizzou: S	cored 20	Next Time	vs Mizz	ou			Cardinal '94 "Razorbacks" Uni * L a	<b>2024-25:</b> 0-1 t Mizzou '25	Cal Era: 0-1
Zvonimir Ivisic had	l his first career	double-doub	le at Missour	i (14 and 10) v	vhile leadir	ig the team i		s, blocked	STARTING THE GAME		
shots and steals. T			_						When ARK wins tip	<b>2024-25:</b> 13-7	Cal Era: 13-7
2 GMS vs MIZZOU	FG 12-17	3PT 3-8	<u>FT</u> 7-9	REB/AVG 14 / 7.0	<u>BLK</u> 5	PTS/AVG 34 / 17.0			When OPP wins tip	2024-25: 3-4	Cal Era: 3-4
	12-11	3-0	1-7	14/ 1.0	5	<b>34</b> / 11.0			When ARK scores first When OPP scores first	<b>2024-25:</b> 9-8 <b>2024-25:</b> 7-3	Cal Era: 9-8 Cal Era: 7-3
Fort Knox	KK								LEADS AND DEFICITS		
<ul> <li>Razorback freshma Boogie Fland.</li> </ul>	an Karter Knox v	vas good as	gold in the w	in over Geor	gia and has	s continued	to produce in the a	bsence of	Leading at the half		Cal Era: 9-1
• VS GEORGIA									• 2024-25: home: 6 Trailing at the half	-0   road: 2-1   neut 2024-25: 7-9	
^ Played a career									• 2024-25: home: 5		Cal Era: 7-9 ral 1-2
^ Was a team-best									Tied at the half		Cal Era: 0-1
^ Was a career-be ^ Scored 12 of his 1						17 run to clo	ose the game		• 2024-25: home: 0- 24-25 W/ 10:00 left Lead		
^ Tied his then car							<b>,</b>		Cal Era     Lead	ing: 14-2   Trailing: 2	2-9   Tied: 0-0
• Down four with 7	<b>:51 left</b> , Knox gr	abbed an off	ensive rebou	nd and conv	erted an ol	d-fashion, 3-	point play to get th	ie Hogs to	'24-25 W/ 5:00 left Lead • Cal Era Lead	ling: 14-0   Trailing: <i>ing: 14-0   Trailing: 1</i>	
<ul> <li>within one.</li> <li>With 6:36 left, he</li> </ul>	mada two froo	throws to on	co again got	the Hear to y	within ono				'24-25 W/ 2:00 left Lead	ling: 14-0   Trailing:	1-10   Tied: 1-1
• With 4:40 left, ma						the second	giving Arkansas' its	s first lead	Cal Era Lead     Possession GMS (3 pts or less	ing: 14-0   Trailing:	1-10   Tied: 1-1 Cal Era: 3-1
of the game.			•,,•,•				······································		GMS decided by 4-to-10 pts	<b>2024-25:</b> 3-7	Cal Era: 3-7
• With 2:51 left, he						(10)			GMS decided by 11-to-20 pts	<b>2024-25:</b> 6-2	Cal Era: 6-2
NOTE: Knox entered     ' In the Georgia ga					ine for the	season (18 g	james).		GMS decided by 21-plus pts Overtime games	2024-25: 4-1 2024-25: 0-0	<b>Cal Era:</b> 4-1 <b>Cal Era:</b> 0-0
• AT TEXAS A&M				now nne.					PLAYER SCORING		
^ Scored 17 points,					is career.				1 Hog in Double Figures	<b>2024-25:</b> 0-0	Cal Era: 0-0
^ Was 7-of-9 from 1		ng 2-of-3 froi	m 3-point rar	ge.					2 Hogs in Double Figures 3 Hogs in Double Figures	2024-25: 3-2 2024-25: 5-4	Cal Era: 3-2 Cal Era: 5-4
<ul> <li>Added five rebou</li> <li>OTHER GOOI</li> </ul>		F LATE:							4 Hogs in Double Figures	<b>2024-25:</b> 5-4 <b>2024-25:</b> 3-3	Cal Era: 3-4
			ned Johnell D	avis as the o	nly Razorb	acks with a p	positive plus/minus	(+1).	5 Hogs in Double Figures	2024-25: 3-1	Cal Era: 3-1
							ogs up one at halftir	me.	6 Hogs in Double Figures 7 Hogs in Double Figures	2024-25: 1-0 2024-25: 2-0	<b>Cal Era:</b> 1-0 <b>Cal Era:</b> 2-0
AT Texas, Knox s							hile playing 35:51. Il 20 minutes of the	2nd half	8+ Hogs in Double Figures	2024-25: 0-0	Cal Era: 0-0
^ AT Auburn, Kno									At Least 1 Hog Scores 20+ 2 Hogs Score 20+	2024-25: 8-3 2024-25: 3-1	Cal Era: 8-3 Cal Era: 3-1
^ Versus Missour	i: Scored 14 poin	ts on 5-pf-7	shooting (4-c	f-4 insider th	ne 3-point a	arc)			3+ Hogs Score 20+	<b>2024-25:</b> 0-0	Cal Era: 0-0
• 1st 18 games:	16.9 min	6.3 ppg	2.8 rpg	39-99 FG			PT (27.8%)		SCORING AR		OPP
•Last 9 games:	33.6 min	10.1 pts	4.4 reb	30-52 FG	(57.7%)	11-21 3P	PT (52.4%)		30-39 pts <b>'24-25:</b> 0-0 40-49 pts <b>'24-25:</b> 0-0		
Much Adou Abo	ut Somethin	g							50-59 pts <b>'24-25:</b> 0-1		<b>2-0 Cal Era:</b> 2-0
• Adou Thiero may b									60-69 pts <b>'24-25:</b> 2-7		6-3 Cal Era: 6-3
<ul> <li>He tied or set care</li> <li>Set or Tied Care</li> </ul>		y stat (but r	ebounding ar	d blocked sh	ots) 10 tim	es this year.			70-79 pts <b>'24-25:</b> 6-2 80-89 pts <b>'24-25:</b> 3-1	cal Era: 3-1 <b>24-25</b> : 2	4-5 Cal Era: 4-5 2-2 Cal Era: 2-2
- POINTS: Set care		points vs Illi	nois and tiec	that vs UTS	A				90-99 pts <b>'24-25:</b> 4-0	Cal Era: 4-0 '24-25: (	D-1 Cal Era: 0-1
- FIELD GOALS: Se	et career highs w	<i>i</i> ith 10 FG ma	de and 15 FG/	A vs Baylor							0-0 Cal Era: 0-0
- 3-POINTERS: Tie					or				ARK SHOOTING PCT FG9 50% or Better '24-25: 10-0		<b>3PT%</b> -0 Cal Era: 1-0
- FREE THROWS: S - ASSISTS: Set car					ive at Mian	ni only to set	t a new high of six v	s Oakland		Cal Era: 5-6 <b>'24-25</b> .	
- STEALS: Set care					ive at mian	ii only to set		5 Outriana		Cal Era: 1-5 '24-25: 4	
- MINUTES: Set ca	reer high with 3	7:41 minutes	played at Mia						20% - 29.9% <b>'24-25:</b> 0-0 19.9% or Worse <b>'24-25:</b> 0-0		4-5 Cal Era: 4-5 -2 Cal Era: 1-2
<ul> <li>In 26 games at Arl</li> </ul>	kansas, he is des	stroying wha			two years a	at Kentucky.			OPP SHOOTING PCT FG9		3PT%
Constant in the		<u>ms @ UK</u>	<mark>26 gr</mark>	ns at ARK					50% or Better '24-25: 2-1	Cal Era: 2-1 '24-25: (	0-0 Cal Era: 0-0
Scored 16 points of Scored Double-Dig		0 5		13 22						Cal Era: 6-9 24-25: 3 Cal Era: 6-2 24-25: 4	
Had 6 or more Reb		11		14						Cal Era: 1-0 <b>'24-25</b>	
Had 5+ Assists		0		3					19.9% or Worse '24-25: 0-0	Cal Era: 0-0 '24-25: 4	4-1 Cal Era: 4-1
Had 3+ Steals		1		6					<b>REBOUNDING/TURNOVERS</b>		
Dunks	50	25 2DT		45 DED (AVC	ACT ~	IV 671	DOINTS		Out-rebounding opponent Out-rebounded by opp.	2024-25: 11-1 2024-25: 4-10	Cal Era: 11-1 Cal Era: 4-10
45 gms at UK 75	FG 5-161 (.466) 10	<u>3PT</u> -31 (.323)	FT 57-88 (.761)	REB/AVG 161 / 3.6		<u>LK STL</u> 13 26	POINTS 227 5.0 ppg		Rebounds are even	2024-25: 1-0	Cal Era: 1-0
			<b>19-173</b> (.688)	156 / <mark>6.0</mark>		20 20 44	<b>406</b> 15.6 ppg		<u>Grabbing 10+ off reb</u> Forcing 15+ turnovers	2024-25: 3-6 2024-25: 7-1	Cal Era: 3-6 Cal Era: 7-1
• Thiero Is just the	8th Razorback	(9th time)	to compile 4	00+ points,	150+ rebo	unds, 50+ a	assists, 40+ steals	s and 20+	Committing less than 15 TO	<b>2024-25:</b> 12-9	Cal Era: 12-9
blocks in a seasor	<ol> <li>Joins Todd Day</li> </ol>	(2x); Oliver I	Miller; Corliss	Williamson; [	erek Hood	J.D. Notae; J	Jaylin Williams; Anth	nony Black	BY MONTH		
Adou is #3									In November	<b>2024-25:</b> 5-2	Cal Era: 5-2
• Adou Thiero ranks					.8% AND f	ree throw a	attempts at 179.		In December In January	<b>2024-25:</b> 6-0 <b>2024-25:</b> 1-6	<b>Cal Era:</b> 6-0 <b>Cal Era:</b> 1-6
^ He has shot over					. h:		hala dund		In February	<b>2024-25:</b> 4-3	Cal Era: 4-3
^ He was 4-of-5 from ^ He is shooting and ^ He is shooting and ^ He is shooting and ^ He is shooting and ^ He was 4-of-5 from ^ He was 4-of-5 fro							snots dunks.		In March	2024-25: 0-0 2024-25: 0-0	Cal Era: 0-0
• Thiero has led the							n-best 12 times an	nd led the	In April	<b>2024-25:</b> 0-0	Cal Era: 0-0
team in steals a f						•					

### PLAYER MISCELLANEOUS STATS

20+ POINT	SCODI		MES			
Player	20-21	21-22	22-23	23-24	24-25	Career
Aidoo	-	0	0	3	0	3
Brazile	-	0	3 *	0	0	3
Davis	0	0	4	12	1	17
Fland	-	-	-	-	4	4
lvisic	-	-	-	0	3	3
Knox	-	-	-	-	1	1
Richmond III	-	-	-	-	0	0
Sanchez	-	-	6	5	0	11
Thiero	-	-	0	0	8	8
Wagner	2			2	0	2

30+/40+	POINT S	CORIN	G GAMI	ES		
Player	20-21	21-22	22-23	23-24	24-25	Career
Davis	0/0	0/0	1/0	3/0	0/0	4/0
Sanchez	-	-	1/0	3/0	0/0	4/0

1+/3+ THR	EE-POI	NTERS	MADE	IN A G	AME	
Player	20-21	21-22	22-23	23-24	24-25	Career
Aidoo	-	0/0	4/0	2/0	0/0	6/0
Brazile	-	10/0	5/3 *	15/2	7/0	37/5
Davis	5/0	20/0	24/4	27/7	18/9	94/20
Fland	-	-	-	-	15/5	15/5
lvisic	-	-	-	4/1	18/7	22/8
Knox	-	-	-	-	17/3	17/3
Richmond III	-	-	-	-	0/0	0/0
Sanchez	-	-	27/13	28/14	0/0	55/27
Thiero	-	-	3/0	7/0	10/0	20/0
Wagner	-	-	-	16/3	17/3	33/6

#### 5+ REBOUNDS IN A GAME

JT REDUUI		A UAN	-			
Player	20-21	21-22	22-23	23-24	24-25	Career
Aidoo	-	5	16	27	10	58
Brazile	-	16	6 *	15	10	47
Davis	7	16	24	25	7	79
Fland	-	-	-	-	5	5
lvisic	-	-	-	5	11	16
Knox	-	-	-	-	4	4
Richmond III	-	-	-	-	5	5
Sanchez	-	-	9	13	0	22
Thiero	-	-	3	16	18	37
Wagner	-	-	-	2	4	6

3+/5+ ASS	ISTS II	A GA	ME			
Player	20-21	21-22	22-23	23-24	24-25	Career
Davis	3/3	4/3	9/5	18/11	6/2	40/24
Aidoo	-	0/0	1/0	4/0	1/0	6/0
Brazile	-	0	0 *	0	1/0	1/0
Fland	-	-	-	-	17/13	17/13
lvisic	-	-	-	0/0	2/0	2/0
Knox	-	-	-	-	1/0	1/0
Richmond III	-	-	-	-	4/0	4/0
Sanchez	-	-	4	10	0	14
Thiero	-	-	0/0	3/0	8/3	11/3
Wagner	-	-	-	20/7	18/10	38/17

3+ BLOCKS IN A GAME								
Player	20-21	21-22	22-23	23-24	24-25	Career		
Aidoo	-	3	6	11	4	24		
Brazile	-	5 *	1	4	3	13		
lvisic	-	-	-	4	11	15		
Thiero	-	-	0	4	1	5		
Wagner	-	-	-	0	0	0		

3+ STEA	LS IN A G	<b>JAME</b>				
Player	20-21	21-22	22-23	23-24	24-25	Career
Aidoo	-	0	1	1	0	3
Brazile	-	0	0 *	0	2	2
Davis	0	4	9	6	6	25
Fland	-	-	-	-	4	4
lvisic	-	-	-	0	1	1
Sanchez	-	-	1	1	0	2
Thiero	-	-	0	1	6	7
Wagner	-	-	-	3	1	4

DUNKS						
Player	20-21	21-22	22-23	23-24	24-25	Career
Aidoo	-	3	21	47	17	88
Brazile	-	NA	12 *	28	23	63
Davis	NA	NA	NA	NA	4	
Fland	-	-	-	-	0	0
lvisic	-	-	-	15	17	32
Knox	-	-	-	-	9	9
Richmond III	-	-	-	-	11	11
Sanchez	-	-	NA	NA	0	NA
Thiero	-	-	2	23	44	69
Wagner	-	-	-	1	3	4

#### Davis on the Offensive; 15.4 PPG Over the Last Eight Games

- In the last eight games, Johnell Davis has scored a then season-best 18 points versus Oklahoma, 18 at Kentucky, a season-high 24 points at Texas and pumped in 18 in the win over Missouri.
- ^ For the first time this season, Davis led the team with 18 points vs Oklahoma. He then led the team with 24 points at Texas.
- ^ Had 18 points at Kentucky, going 7-of-14 from the field and 3-of-6 from 3-point while tying a season-high with six assists
- ^ While scoring a season-best 24 points at Texas, Davis added five rebounds.
- ^ Scored 18 versus Missouri, nine each half. He added four assists.
- Over the eight games, he is averaging 15.4 points (scoring in double figures seven times) while shooting 82.4% (28-34) from the line.

#### Davis on the Defensive; 26 Steals Last 9 Games

- Johnell Davis, who had 10 steals in his first 16 games of the season, has 26 in the last nine games.
- GEORGIA: Davis was just 1-of-10 from 3-point range in the win over Georgia but he was still praised for his overall contributions.
   Specifically, he had a then season-high three steals, including one critical theft, while being credited with several deflections that resulted in turnovers as well.

### ^ His biggest steal came with 53 seconds left and the game tiled. It led to a Thiero basket with 30 ticks left.

- ^ He scored seven points with four rebounds and two assists.
- ^ He was +15 in the second half, playing 17:38 ... the same plus/minus as two Hogs that played all 20 minutes of the half).
   OKLAHOMA: Davis had a season-best four steals.
- ^ Also had season-highs in free throws made and attempted (5-of-6)
- AT KENTUCKY: Davis had two steals
- AT TEXAS: Tied his season-high with four steals, including one after Texas cut its deficit to five with 35 seconds left.
- ALABAMA: Had one steal and it came during Arkansas' 19-4 run. He made two free throws after getting the steal.
- LSU: Had a team-best three steals and was a team-best +16, playing 36:03, in the 12-point win.
- At TEXAS A&M: Had two steals and was a team-best +5 in the 8-point loss while playing 28:03.
- At AUBURN: Had three steals with four assists and zero turnovers in 36:15 minutes.
- MIZZOU: Had tied his season and SEC career highs with four steals.

#### Wagner Picking Up Slack

- With Boogie Fland's injury, D.J. Wagner has moved to the point guard spot.
- ^ In his nine games at the point, Wagner has led the team in assists seven times .... Including 46 over the span (5.1 avg)
  ^ Big games over the span include getting 9 assists vs Alabama, 8 at Kentucky and 7 vs LSU
- \* Has only committed 21 turnovers in the eight games while averaging 33.8 minutes per game.
- In addition to his assists numbers going from 2.7 avg. the first 22 game to 5.1 average the last nine: his scoring average has improved going from 10.1 ppg to 11.2
- ^ his free throws went from 17-22 in the first 22 games to 25-of-31 in the last nine
- Versus Oklahoma, Wagner had 13 points and led the team with five assists, both were his bests in an SEC game this season.
   Added four rebounds, which tied his career SEC high.
- At Kentucky, he bettered his season SEC bests with 17 points and 8 assists.
- ^ Scored all 17 of his points in the second half, going 7-of-8 from the field including 2-of-2 from 3-point.
- At Texas, he had a team-best four assists with 13 points. He scored Arkansas' first six points and sank to free throws to put the Hogs up seven with 30 seconds left.
- Versus Alabama, he dished out nine assists (with just two turnovers). The nine helpers were an SEC career high and one shy
  of his overall career best.
- Versus Missouri, he scored 17 points as he had career highs in free throws made (8) and free throws attempted (10).
- In addition to being a leader on the offensive end, Wagner's ball pressure on defense has somewhat been overlooked. He isn't getting steals, but his pressure on the ball has disrupted team's offense, especially at Kentucky and Texas.
- His play should not come as a surprise. Remember, last year, Wagner:
- ^ was an All-Southeastern Conference Freshman Team selection ... A three-time SEC Freshman of the Week honoree ^ ranked seventh in the SEC in assists/turnover ratio (2.23) and 12th in assists per game (3.3)
- \* ranked seventh in the SEC in assists/turnover ratio (2.23) and 12th in ass \* recorded 20 games with three or more assists
- recorded 20 games with three of mor

#### **Billy The Kid**


- Razorback freshman Billy Richmond III isn't putting up big numbers. However, his worth cannot be measured in stats.
- Prior to the Texas game, Adou Thiero told ESPN's Alyssa Lang that Richmond is the unsung hero. He brings a ton of
  energy off the bench and is perhaps Arkansas' best defender.
- After the LSU game, Coach Cal praised Richmond saying his energy and effort "changed the game."
- at KENTUCKY: Only played 10:21, but made an impact as he was +10 .. Had a steal and a dunk in the first half.
- at TEXAS: Only played nine minutes, but made a big impact in the win as he was +5 ... With Arkansas up seven and 23 seconds left, blocked a layup that led to a Razorback rebound and two free throws made ... Then, provided the 78-70 final score by making two free throws with eight seconds left.
- vs ALABAMA: Scored nine points (4-of-6 FG), including a big dunk int he 19-4 run late in the game .... Added four rebounds and two steals ... Played 25:41, his most playing time since logging 32 minuted versus Illinois.
- vs LSU: Scored four points (in the Hogs' best 6-0 run to go up 10) and tied his career-high with four assists (with zero turnovers.)
- at TEXAS A&M: Tied for the team lead with six rebounds, which is an SEC best and tied his overall season high.
- at Auburn: Scored eight points on 4-of-5 shooting (with two dunks) while adding four rebounds.

#### Just a Minute ... Or 30-Plus

- D.J. Wagner ranks second the SEC at 34:06 minutes per game
- Wagner has ranked first or second in the SEC in minutes played all season.
- Wagner has played over 30 minutes in 22 of 26 games with the exceptions being UMES, at Missouri, vs LSU and at Texas A&M.
   Played a career-high 38:49 vs Ole Miss and 38:48 vs Florida

#### PLAYING 20 MINUTES OF A HALF

- D.J. Wagner (6x) Baylor (2nd) Ole Miss (2nd) Florida (2nd) Georgia (2nd) at Kentucky (2nd) at Auburn (2nd)
- **Boogie Fland** (4x) Baylor (2nd) Little Rock (2nd) Michigan (2nd) at LSU (2nd)
- Johnell Davis (3x) Lipscomb (2nd) at Texas (2nd) Missouri (2nd)
- Adou Thiero (2x) Troy (2nd) Illinois (2nd)
- Karter Knox (2x) Georgia (2nd) LSU (2nd)



#### • 2025 McDonald's All-American and selected to play in the Iverson Classic

Publication Rating	National	Position	State
--------------------	----------	----------	-------

abilication	Ruting R	actorial	1 05101011	otate
247Sports	****	5	1 PG	2 FLA
ESPN	****	8	1 PG	1 MICH
On3 Composite	****	9	1 PG	2 FLA
247 Composite	****	12	2 PG	3 FLA
Rivals	****	13	4 PG	-
0n3	****	22	4 PG	4 FLA

### Meleek Thomas

6-4, 180, G

Pittsburgh, Pa. || Overtime Elite - City Reapers (Ga.)

 Named to the 2024-25 Jersey Mike's Naismith Trophy Boy's High School Player of the Year Midseason Team

• 2025 McDonald's All-American and selected to play in the Iverson Classic

Publication	Rating N	ational	Position	State
0n3	****	7	2 SG	2 GA
Rivals	****	7	2 SG	-
247 Composite	*****	8	1 SG	2 GA
On3 Composite	*****	8	2 SG	2 GA
ESPN	*****	9	2 PG	1 PA
247Sports	****	11	1 SG	2 GA

#### Isaiah Sealy 6-7, 200, F

#### Springdale, Ark. || Springdale HS

Publication	Rating	National	Position	State
ESPN	****	55	15 SF	1 ARK
On3 Composite	****	69	17 SF	1 ARK
247 Composite	****	70	15 SF	1 ARK
0n3	****	82	17 SF	1 ARK
Rivals	****	88	26 SG	-
247Sports	****	98	25 SF	1 ARK

## ARKANSAS IN 2024-25 RANKINGS 👧

Thru Feb. 23			
TEAM IN THE NCAA/SEC	NCAA	SEC	NO.
Assist/Turnover Ratio (355 ranked)	116	10	1.27
Assists Per Game (355 ranked)	113	8	14.6
Bench Points per game (355 ranked)	301	16	15.96
Blocks Per Game (355 ranked)	5	2	5.7
Effective FG pct (355 ranked)	107	8	0.529
Fastbreak Points (355 ranked)	45	4	13.26
Field Goal Percentage (355 ranked)	74	6	46.8
Field Goal Percentage Defense (355 ranked)	73	7	41.7
Fouls Per Game (355 ranked)	120	3	16.2
Free Throw Attempts Per Game (355 ranked)	153	14	19.6
Free Throw Percentage (355 ranked)	151	9	72.7
Free Throws Made Per Game (355 ranked)	147	12	14.2
Rebound Margin (355 ranked)	212	13	0.3
Rebounds (Defensive) Per Game (355 ranked)	86	6	25.89
Rebounds (Offensive) Per Game (355 ranked)	283	15	9.07
Rebounds Per Game (355 ranked)	203	12	34.96
Scoring Defense (355 ranked)	100	7	69.4
Scoring Margin (355 ranked)	90	12	6.6
Scoring Offense (355 ranked)	119	12	76.1
Steals Per Game (355 ranked)	73	6	7.9
Three Point Attempts Per Game (355 ranked)	231	13	21.4
Three Point Percentage (355 ranked)	226	10	33.2
Three Point Percentage Defense (355 ranked)	50	8	30.9
Three Pointers Per Game (355 ranked)	247	13	7.1
Turnover Margin (355 ranked)	102	10	1.5
Turnovers Forced Per Game (355 ranked)	104	7	12.93
Turnovers Per Game (355 ranked)	134	10	11.4
Winning Percentage (355 ranked)	126	12	59.3

RAZORBACKS IN THE NCAA/SEC	PLAYER	NCAA	SEC	NO.
Assist/Turnover Ratio (350 ranked)	D.J. Wagner	233	13	1.68
Assists (340 ranked)	Boogie Fland	177	7	103
	D.J. Wagner	241	12	94
Assists Per Game (347 ranked)	D.J. Wagner	238	11	3.5
Blocks (343 ranked)	Zvonimir Ivisic	25	2	54
	Trevon Brazile	182	15	30
	Jonas Aidoo	253	24	26
Blocks Per Game (350 ranked)	Zvonimir Ivisic	21	2	2.08
	Trevon Brazile	163	13	1.2
	Jonas Aidoo	199	20	1.08
Double Doubles (245 ranked)	Adou Thiero	245	13	3
Field Goal Attempts (350 ranked)				
Field Goal Percentage (348 ranked)	Adou Thiero	51	3	54.8
Field Goals (342 ranked)	Adou Thiero	304	13	138
Free Throw Attempts (343 ranked)	Adou Thiero	38	3	173
Free Throw Percentage (349 ranked)				
Free Throws (340 ranked)	Adou Thiero	72	4	119
Minutes Per Game (350 ranked)	D.J. Wagner	115	2	34:06
Points (350 ranked)	Adou Thiero	261	14	406
Points Per Game (986 ranked)	Adou Thiero	207	13	15.6
	Johnell Davis	908	45	10.6
	D.J. Wagner	937	47	10.5
Rebounds (346 ranked)				
Rebounds (Defensive) Per Game (348 ranked)	Adou Thiero	348	17	4.15
Rebounds (Offensive) Per Game (348 ranked)				
Rebounds Per Game (347 ranked)	Adou Thiero	319	19	6
Steals (338 ranked)	Adou Thiero	136	10	44
	Johnell Davis	338	21	36
Steals Per Game (346 ranked)	Adou Thiero	119	9	1.69
	Johnell Davis	273	20	1.44
Three Point Attempts (348 ranked)				
Three Point Percentage (116 ranked)				
Three Pointers Per Game (349 ranked)				

Total 3-point FGM (336 ranked) Triple Doubles (3 ranked)

## 2024-25 SEC STANDINGS

Thru Eab 22 2025



137

89

43

7			T	'hru F	eb. I	22,	2025				J	17	A A
		SEC	PCT.	HOME	AWA	Y	OVERALL	PCT.	HOME	ROAD	NEUTRAL	. STRK	A
1	Auburn	13-1	.929	6-1	7-0	)	25-2	.926	12-1	7-1	6-0	W4	A
2	Florida	11-3	.786	6-1	5-2		24-3	.889	13-1	6-2	5-0	W6	A
	Alabama	11-3	.786	5-2	6-1		22-5	.815	11-2	8-2	3-1	W1	A
4	Tennessee	9-5	.643	6-1	3-4	ļ.	22-5	.815	14-1	5-4	3-0	W2	A A
	Texas A&M	9-5	.643	5-2	4-3	3	20-7	.741	12-2	4-4	4-1	L2	A
	Missouri	9-5	.643	6-1	3-4	1	20-7	.741	17-1	3-5	0-1	L1	A
7	Ole Miss	8-6	.571	4-3	4-3	3	19-8	.704	11-3	5-4	3-1	L2	A
8	Kentucky	7-7	.500	5-2	2-5	5	18-9	.667	14-2	2-6	2-1	L1	A
	Mississippi State	7-7	.500	3-4	4-3	3	19-8	.704	9-4	6-3	4-1	L1	A
10		6-8	.429	5-2	1-6		18-9	.667	13-2	2-6	3-1	W1	A
11	Arkansas	5-9	.357	3-4	2-!	5	16-11	.593	11-4	3-5	2-2	W1	A
	Texas	5-9	.357	3-4	2-5	5	16-11	.593	11-5	3-5	2-1	L1	A
13	Georgia	4-10	.286	4-3	0-7	1	16-11	.593	13-3	1-7	2-1	L4	A
	Oklahoma	4-10	.286	3-4	1-6		17-10	.630	11-4	1-6	5-0	W1	A A
15	LSU	3-11	.214	2-5	1-6		14-13	.519	11-5	2-6	1-2	L1	A
16	South Carolina	1-13	.071	1-6	0-7	1	11-16	.407	9-7	1-8	1-1	W1	A
	AP (F	eh. 2	23)				CO	ACH	ES <mark>(</mark> F	eh.	23)		A
1	AUBURN (60)		25-2	150	~	1	AUBUR					748	A T
2	Duke		24-3			2	Duke (2		"			708	
3	FLORIDA		24-3			3	FLORI					<b>593</b>	
4	Houston		23-4			4	Housto					660	V
5	TENNESSEE		22-5			5	TENNE					610	V
6	ALABAMA		22-5			6	ALABA					507	v
7	St. John's		24-4			7	St. Joh	n's		2	4-4	571	V
8	Michigan State		22-5	105	5	8	Michig	an Sta	te	2	2-5	512	V
9	Iowa Štate		21-6	100	4	9	lowa Ši	tate		2	21-6	492	V
10			21-6		5	10	Texas 1	ech		2	21-6	467	V
11	Wisconsin		21-6			11	TEXAS					138	V
12			20-7			12	Wiscon					384	V
13			22-5			13	MICHIC					377	v
14			20-7			14	Clemso					352	V
15			20-6		-	15	Maryla					326	V
16			21-6			16	MISSO					263	V
17			18-9			17	Louisvi				21-6	241	v
18	Memphis		22-5		· ·	18	Memph					205	۷
19			21-6			19	Purdue				9-9	175	V
20			19-9			20	Saint N				5-4	173	V
21	Marquette		20-7			21	Arizon				8-9	159	v
22	Arizona		18-9			22	Marque				0-7	150	۷

RECEIVING VOTES: Creighton 53, OLE MISS 28, Kansas 25, New Mexico 23, VCU 20, Oregon 20, UCLA 14, Drake 12, UC San Diego 8, Gonzaga 3, High Point 3, ILLI-NOIS 3, VANDERBILT 2, Utah St. 1, Yale 1

23 Saint Mary's

25 BYU

24 MISSISSPPI STATE

SEC SCHED	ULE		HOG	<b>is ra</b>
TUFSDAY FERRILARY 25	ту	ст	WEEK	AP
				16
				18
				20
			Nov. 25	19
South curonnu ut missouri	LUINO	0.00p	Dec. 2	RV (#2
WEDNESDAY, FEBRUARY 26	ту	СТ	Dec. 9	RV (#3
Ole Miss at Auburn	ESPN2		Dec. 16	RV (#27
Vanderbilt at Texas A&M	SEC	6:00p	Dec. 23	23
Texas at Arkansas	ESPN2	8:00p	Dec. 30	23
Kentucky at Oklahoma	SEC	8:00p	Jan. 6	RV (#28
			Jan. 13	
SATURDAY, MARCH 1	TV	CT	Jan. 20	
			Jan. 27	
			Feb. 3	
			Feb 10	
			100.20	
Texas A&M at Florida	SEC	7:30p		
	TUESDAY, FEBRUARY 25 Florida at Georgia Mississippi State at Alabama Tennessee at LSU South Carolina at Missouri WEDNESDAY, FEBRUARY 26 Ole Miss at Auburn Vanderbilt at Texas A&M Texas at Arkansas Kentucky at Oklahoma	Florida at Georgia     SEC       Mississippi State at Alabama     ESPN2       Tennessee at LSU     SEC       South Carolina at Missouri     ESPNU       WEDNESDAY, FEBRUARY 26     TV       Ole Miss at Auburn     ESPN2       Vanderbilt at Texas A&M     SEC       Texas at Arkansas     ESPN2       Kentucky at Oklahoma     SEC       SATURDAY, MARCH 1     TV       Auburn at Kentucky     ABC       Arkansas at South Carolina     SEC       Oklahoma at Ole Miss     ESPN/2       LSU at Mississispipi State     SEC       Alabam at Tennessee     ESPN       Missouri at Vanderbilt     SEC       SEC     SPN/2	TUESDAY, FEBRUARY 25         TV         CT           Florida at Georgia         SEC         6:00p           Mississippi State at Alabama         ESPN2         8:00p           Tennessee at LSU         SEC         8:00p           South Carolina at Missouri         ESPNU         8:00p           WEDNESDAY, FEBRUARY 26         TV         CT           Ole Miss at Auburn         ESPN2         6:00p           Vanderbilt at Texas A&M         SEC         6:00p           Texas at Arkansas         ESPN2         8:00p           Kentucky at Oklahoma         SEC         8:00p           SATURDAY, MARCH 1         TV         CT           Auburn at Kentucky         ABC         12:00p           Oklahoma at Ole Miss         ESPN/2         1:00p           LSU at Mississipi State         SEC         2:30p           Alabama at Tennessee         ESPN         3:00p           Missouriat Vanderbilt         SEC         5:00p	TUESDAY, FEBRUARY 25         TV         CT           Florida at Georgia         SEC         6:00p           Mississippi State at Alabama         ESPN2         8:00p           South Carolina at Missouri         ESPN2         8:00p           South Carolina at Missouri         ESPN2         8:00p           Vertexexexexexexexexexexexexexexexexexexe

25-4

19-8

19-8

284

264

1357

**RECEIVING VOTES: BYU 39; New Mexico** 29; VCU 22; OLE MISS 15; UC San Diego 14; UCLA 13; Utah State 11; Kansas 11; Gonzaga 7; UConn 5; Drake 2; UC Davis 1; Oregon 1

18-9

19-8

19-8

**23 KENTUCKY** 

25 Creighton

24 MISSISSIPPI STATE

HO	GS RANKI	NG BY WE	EK
WEEK	AP	COACH	NET
Preseason	16	16	No Poll
Preseason Nov. 11	18	21	No Poll
Nov. 18	20	24	No Poll
Nov. 25	19	21	No Poll
Dec. 2	RV (#27)	RV (#33)	51
Dec. 9	RV (#31)	RV (#42)	49
Dec. 9 Dec. 16	RV (#27)	RV (#32)	47
Dec. 23	23	RV (#29)	47
Dec. 30	23	RV (#27)	43
Jan. 6	RV (#28)	RV (#39)	40
Jan. 13			49
<u>Jan. 20</u> Jan. 27 Feb. 3			57
Jan. 27			57
Feb. 3			47
Feb. 10			43
Feb. 10 Feb. 17			42
Feb. 23			40

						_
			<b>.</b>		ARKANSAS IN THE POLL	
					Poll unless " * " indicating <u>only ranked</u> in	
As	Overall		<u>A</u>	N	Last Meeting	Last Win
As #1		8-0	6-2	2-2	W, 97-79 vs #14 Georgetown @MEM (11/27/94)	Same
As #		17-1	7-0	14-3	W, 76-72 vs #2 Duke @NCAA (4/4/94)	Same
As #3		13-0	10-5	6-0	W, 97-79 vs Tennessee (1/7/95)	Same
As #4		8-0	3-2	2-0	W, 94-71 at Missouri (12/3/94)	Same
As #	5 13-8	1-1	2-4	10-3	L (OT), 95-93 vs #3 Kentucky @SEC (3/12/95)	69-58 vs #20 Alabama @SEC (3/11/95)
As #	6 18-3	6-0	5-0	7-3	L, 89-78 vs #1 UCLA @NCAA (4/3/95)	75-68 vs #4 N. Carolina @NCAA (4/1/95)
As #	7 18-1	4-0	7-0	7-1	W, 68-66 vs Auburn (3/4/95)	Same
As #	8 9-10	6-1	1-5	2-4	L, 78-71 vs LSU @SEC (3/13/21)	70-64 vs Missouri @SEC (3/12/21)
As #	9 27-7	7-1	6-2	15-4	L, 60-57 at LSU (12/28/22)	88-78 vs Oklahoma (12/10/22) @ Tulsa
As #1	0 20-4	11-1	2-1	7-2	W, 85-51 vs UNC Asheville (12/21/22)	Same
As #1	1 22-6	12-2	6-4	4-0	W, 99-58 vs San Jose St (12/03/22)	Same
As #1	2 22-9	11-0	8-5	2-4	L, 88-66 vs Oklahoma (12/11/21)	86-66 vs Charlotte (12/8/21)
As #1	3 18-6	12-1	3-5	3-0	L, 72-59 at #22 Auburn (1/7/23)	74-68 vs #20 Missouri (1/4/23)
As #1	4 32-6	16-1	8-2	8-3	L, 78-72 vs UNCG (11/17*23)	86-77 vs Old Dominion (11/13/23)
As #1	5 16-6	4-2	9-2	3-2	L, 97-84 at Vanderbilt (1/14/23)	90-68 vs Tennessee State (11/17/00)
As #1	6 18-6	13-0	3-4	2-2	L, 72-67 vs Baylor @ Dallas (11/09/24)	Same
As #1	7 18-9	5-0	5-2	****8-7	W, 69-78 vs #9 Duke @NCAA (3/26/22)	74-68 vs #1 Gonzaga @NCAA (3/24/22)
As #1	8 21-9	*11-4	8-4	2-1	W, 65-49 vs Troy (11/13/24)	Same
As #1	9 17-8	9-2	3-3	5-3	L, 90-77 vs Illinois @KC (11/28/24)	109-35 vs UMES (11/25/24)
As #	20 27-6	**13-0	1-0 *	****13-6	W, 79-67 vs Little Rock (11/22/24)	Same
As #	21 6-4	3-0	0-1	3-3	L, 87-78 vs #15 N. Carolina @NCAA (3/21/15)	56-53 vs Wofford @NCAA (3/19/15)
As #	22 8-5	4-1	2-3	2-1	L, 78-77 at Auburn (1/6/18)	84-79 (OT) vs Miss State @SEC (3/6/99)
As #	23 7-2	5-0	2-2	0-0	L, 76-52 vs #1 Tennessee (1/4/25)	58-48 vs #16 Tennessee (2/19/22)
As #	24 7-1	4-0	3-0	0-1	L, 89-81 vs Hofstra @ NLR (12/18/21)	Same
As #	25 6-4	6-0	0-3	0-1	W, 69-57 vs Ole Miss (01/21/23)	Same
TOT.	446-135	209-18	110-61	127-56	L, 76-52 at #1 Tennessee (1/4/25)	92-62 vs Oakland (12/30/24)

#### **ARKANSAS VERSUS THE POLLS**

				Rankin		Poll unless "*" indicating only ranked in	
Γ	Vs (	)verall	H	A	Ń	Last Meeting	Last Win
	Vs #1	3-13	1-2	0-4	2-7	L, 67-60 at Auburn (2/19/25)	74-68 vs Gonzaga @NCAA (03/24/22)
	Vs #2	6-9	5-2	0-6	1-1	L, 86-83 at Alabama (2/25/23)	Same
	Vs #3	0-16	0-2	0-3	0-11	L, 84-81 vs Alabama (2/08/25)	
	Vs #4	6-13	2-3	1-7	3-3	W, 72-71 vs Kansas @ NCAA (3/18/23)	Same
	Vs #5	4-4	4-1	0-1	0-2	W, 74-71 vs Texas A&M (1/27/16)	Same
	Vs #6	7-12	4-4	0-5	3-3	L, 63-57 vs Kentucky (1/27/24)	75-73 vs Kentucky (2/26/22)
	Vs #7	2-5	2-0	0-1	0-4	W, 80-75 vs Duke *11/29/23)	Same
	Vs #8	3-8	2-2	1-4	0-2	L, 69=61 at Texas A&M (2/15/25)	88-61 vs Alabama (1/6/07)
	Vs #9	2-6	0-0	1-4	1-2	L, 78-69 vs Duke @NCAA (3/26/22)	91-82 vs Arizona @NCAA (4/2/94)
	Vs #10	5-6	2-2	2-1	1-3	L, 88-65 vs UConn @NCAA (03/23/23)	(OT), 86-81 at Missouri (2/13/21)
	Vs #11	5-8	2-2	1-4	2-2	L (OT), 79-76 vs Auburn (2/4/20)	104-93 vs Missouri (12/5/95)
	Vs #12	8-10	2-2	3-5	*3-3	W, 89-79 at Kentucky (2/01/25)	Same
	Vs #13	6-4	3-0	0-2	3-2	L, 78-74 at Tennessee (3/5/22)	87-85 vs Kentucky (1/14/14)
	Vs #14	6-8	3-2	0-3	3-3	W, 89-87 vs Michigan (12/10/24)	Same
	Vs #15	4-5	4-0	0-2	0-3	W, 92-85 vs Missouri (2/23/25)	Same
	Vs #16	4-9	2-2	0-6	2-1	L, 92-88 OT at Alabama (3/9/24)	Same
	Vs #17	4-4	1-2	1-1	2-1	L, 67-64 at Baylor (1/28/23)	(OT), 78-74 vs San Diego St (11/23/22)
	Vs #18	5-8	1-2	2-3	2-3	L, 67-61 vs Texas A&M @SEC (3/10/23)	80-73 at Ole Miss (1-31-10)
	Vs #19	8-4	3-1	3-1	2-2	L, 79-70 vs Oklahoma @ Tulsa (12/9/23)	90-89 at LSU (2/2/19)
	Vs #20		5-2	1-2	5-1	W, 74-68 vs Missouri (1/5/23)	Same
	Vs #21	5-3	2-1	1-0	2-2	W, 68-66 vs TX Tech @NCAA (3/21/21)	Same
	Vs #22	4-3	4-1	0-2	0-0	L, 72-59 at Auburn (1/7/23)	(OT), 77-76 vs Kentucky (2/23/11)
	Vs #23	3-9	1-3	0-3	2-2	L, 73-66 vs Ole Miss (1/8/25)	106-92 (OT) vs LSU (3/3/92)
	Vs #24	2-4	1-2	*0-1	*1-1	*L, 90-59 at Alabama (1/16/21)	*86-72 vs Indiana @NCAA (3/21/08)
	<u>Vs #25</u>		*3-3	*0-1	1-2	<u>L, 83-51 vs Auburn (1/6/24)</u>	<u>82-74 vs Vanderbilt (1/31/12)</u>
	TOT.	117-182	59-43	17-72	41-67	W, 92-85 vs #15 Missouri (2/22/25)	Same

#### RANKED ARKANSAS VERSUS RANKED OPPONENT

Overall H A N A 48-53 18-5 4-17 26-31 LAST TIME: #23 ARK at #1 TENN - L, 76-52 (1/4/25) LAST W. LAST W at Home: #13 ARK v #20 MIZ - W, 74-68 (01/04/23) LAST W on Road: #10 ARK at #18 BAMA - W, 86-80 (2/15/95) LAST W vs Neutral: #9 ARK vs #17 AZTECS - W, 78-74 (ot) (11/ LAST W: 74-68 v #20 MIZ (01/04/23)

LASI	W VS	Neutral:	<b>#</b> 9	AKK	VS	<b></b> ₩1/	ALIEU	2 -	W, ()	8-14	(0t)	(11/	23/	LL)

	AST TII	ME H(	DGS W	ON /	S TOP	25		AST T	ME	OGS W	ON 🔰	<b>Stof</b>	25
	• HOM		• R0/		NEUTR				ME •	• R0	AD •	<ul> <li>NEUTR</li> </ul>	
#1:	Miss State	3/5/94	LSU	3/2/94	Georgetown	11/27/94	#1:	Auburn	2/9/22	-	(0-2)	Gonzaga	3/124/22
#2:	NW (La) St	12/4/93	Baylor	1/26/91	Duke	4/4/94	#2:	Florida	2/5/13	-	(0-6)	UCLA	3/16/78
#3:	Tennessee	1/7/95	Ole Miss	1/4/95		12/30/94	#3:		(0-1)		(0-3)		(0-11)
#4:	Jackson St.	11/30/94	Missouri	12/03/94		3/2/78	#4:	Oklahoma		Kentucky	2/9/94	Kansas	3/18/23
#5:	Miss State	1/11/95	Tennessee	1/29/94	Alabama	3/11/95	#5:	Texas A&M	1/27/16	••	(0-1)	••	(0-2)
#6:	Montevallo	2/5/94	UAB	1/27/90	N. Carolina	4/1/95	#6:	Kentucky	2/26/22		(0-5)	Duke	4/4/94
#7:	Auburn		Florida	2/28/95	Texas	3/24/90	#7:	Duke	11/29-23		(0-1)		(0-4)
#8	Montevallo	2/25/95	LSU	2/22/95	Missouri	3/12/21	#8	Alabama	1/6/07	Kentucky	1/25/92		(0-1)
#9:	Oklahoma	12/10/22	S. Carolina		San Diego St		#9:			Arizona		Arizona	4/2/94
		12/21/22			<b>Oral Roberts</b>	s 3/27/21	#10:	Florida	2/18/06	Missouri	2/13/21		3/11/00
#11:	San Jose St			11/29/89	Alabama St.	12/2/91	#11:	Missouri	12/5/95	Texas		Missouri	11/28/80
	Charlotte		S. Carolina			12/26/97		Texas	2/6/82	Kentucky		Fresno St.	11/29/97
			S. Carolina		San Diego S			Kentucky	1/14/14			Virginia	3/26/95
	Old Dominion		Alabama		St. John's	3/20/93		Auburn	2/27/18			Michigan	12/10/24
			Miss State	1/31/98		03/11/22		Missouri	2/22/125		(0-2)		(0-3)
	Lipscomb				Tennessee	3/6/98		Tennessee				Florida	3/10/06
#17:	SE Mo. State					3/24/22		Ole Miss	2/5/10	Kentucky		San Diego S	
	Troy	11/13/24		2/22/22		11/18/07	#18:	Vanderbilt		Ole Miss		Vanderbilt	3/14/08
#19:	UMES	11/25/07	Wake Forest	12/23/98	N. Mexico St	. 11/21/98	#19:	Auburn	3/5/00	LSU	2/2/19		3/21/91
	Little Rock		LSU		Stanford	11/22/23	#20:	Missouri	1/05/23	Alabama		Marquette	3/16/96
	North Texas				Wofford	3/19/15		Texas A&M		S. Carolina	2/15/17	Texas Tech	3/21/21
#22:	Providence	1/23/99	Memphis	1/10/98	Miss State	3/6/99	#22:	Kentucky	2/23/11		(0-1)	••	
#23:	Tennessee		Missouri	2/15/22		(0-1)							
#24:	Florida		Ole Miss	2/14/15			#24:		1/2/00		(0-1*)	Indiana *	3/21/08
#25:	lona	11/30/14		(0-1)		(0-1)	#25:	Vanderbilt	1/31/12		(0-0)	Syracuse	3/19/95

## VERSUS 2024-25 OPPONENTS

#### NON-CONFERENCE

School	Gms	Series Record	Strk	Н	Α	Ν	Last Meeting
Baylor	146	Arkansas Leads, 96-50	L4	53-11	37-33	6-6	N - L, 72-67 (11/09/24) @ Dallas
Central Arkansas	9	Arkansas Leads, 9-0	W9	5-0	3-0	1-0	N - W, 8-57 (12/14/24) @ NLR
Illinois	7	Arkansas Trails, 1-6	L1		0-1	1-5	N - L, 90-77 (11/28/24) @ KC
Little Rock	2	Arkansas Leads, 2-0	W2	2-0			H - W, 79-67 (11/22/24)
Lipscomb	5	Arkansas Leads, 4-0	W4	3-0		1-0	H - W, 76-60 (11/06/24)
UMES	2	Arkansas Leads, 2-0	W2	2-0			H - W, 109-35 (01/02/24)
Miami	2	Series Tied, 1-1	W1		1-0	0-1	A - W, 76-73 (12/03/24)
Michigan	8	Series Tied, 4-4	W1	2-0	0-2	2-2	N - W, 89-87 (12/10/24) @ NYC
North Carolina A&T	4	Arkansas Leads, 4-0	W4	3-0		1-0	H - W, 95-67 (12/21/24)
Oakland	3	Arkansas Leads, 3-0	W3	3-0			H - W, 92-62 (12/30/24)
Pacific	1	Arkansas Leads, 2-0	W1	1-0			H - W, 91-72 (11/18/24)
UTSA	7	Arkansas Leads, 7-0	W7	4-0	1-0	2-0	H - W, 75-60 (12/07/24)
Troy	7	Arkansas Leads, 6-1	W5	4-1		2-0	H - W, 65-49 (11/13/24)

#### SOUTHEASTERN CONFERENCE

SCOTTERST							
School	Gms	Series Record	Strk	H	Α	Ν	Last Meeting
Alabama	69	Arkansas Leads, 36-34	L5	20-8	8-24	8-2	H - L, 84-81 (02/08/25)
SEC Only	60	Arkansas Trails, 29-31		20-8	8-22	1-1	
Auburn	61	Arkansas Leads, 38-23	L2	23-6	13-16	2-1	A - L, 60-67 (02/19/25)
<ul> <li>SEC Only</li> </ul>	60	Arkansas Leads, 38-22		23-6	13-16	2-0	
Florida	43	Arkansas Trails, 15-28	L2	10-8	3-15	2-5	H - L, 71-63 (01/11/25)
<ul> <li>SEC Only</li> </ul>	SAME						
Georgia	45	Arkansas Leads, 28-17	W2	15-3	6-11	6-3	H - W, 68-65 (01/23/25)
SEC Only	SAME						
Kentucky	51	Arkansas Trails, 15-36	W1	8-10	6-16		A - W, 89-79 (01/01/25)
SEC Only	46	Arkansas Trails, 18-32		8-10	6-14	1-8	
LSU	81	Arkansas Leads, 44-37	W1	25-8			H - W, 70-58 (01/12/25)
<ul> <li>SEC Only</li> </ul>	72	Arkansas Leads, 40-32		24-8	1221	3-3	
Ole Miss	87	Arkansas Leads, 52-35	L2				H - L, 66-73 (01/09/25)
<ul> <li>SEC Only</li> </ul>	58	Arkansas Leads. 30-29		18-11	10-19	1-0	
Mississippi State	69	Arkansas Leads, 35-34	L2	23-9	7-24	5-1	A - L, 77-67 (02/18/24)
<ul> <li>SEC Only</li> </ul>	60	Series Tied, 30-30		22-8	6-22	2-0	
Missouri	64	Arkansas Leads, 36-28	W1	20-10	13-18	2-0	H - W, 92-85 (02/22/25)
<ul> <li>SEC Only</li> </ul>	27	Arkansas Leads, 17-10		10-2	5-8	1-0	
Oklahoma	32	Arkansas Leads, 17-15	L2	8-5	3-8		H - L, 65-62 (01/25/25)
<ul> <li>SEC Only</li> </ul>	1	Arkansas Trails, 0-1		0-1	0-0	0-0	
South Carolina	39	Arkansas Leads, 23-16	L1	12-6	8-8	3-2	H - L, 77-64 (01/20/24)
<ul> <li>SEC Only</li> </ul>	SAME						
Tennessee	49	Arkansas Trails, 22-27	L4	12-5	4-17		A - L, 75-52 (01/014/25)
<ul> <li>SEC Only</li> </ul>	45	Arkansas Trails, 19-26		12-5	4-17	3-4	
Texas	156	Arkansas Leads, 88-68	W1				A - W, 78-70 (02/05/25)
• SEC Only	1	Arkansas Leads 1-0		0-0		0-0	
Texas A&M	170	Arkansas Leads, 108-62	L1	62-15			A - I, 69-61 (02/15/25)
<ul> <li>SEC Only</li> </ul>	24	Arkansas Leads 13-11		10-1	3-8	0-2	
Vanderbilt	44	Arkansas Leads, 29-15	L3	16-5	8-9	5-1	H - L, 85-82 (02/27/24)
• SEC Only	42	Arkansas Leads 28-14		15-5	8-8	5-1	

## 

1st Rd:		4-10
2nd Rd:		2-2
Quarterfir	nal:	
111101		
RECORD	BY	OPPONENT
Opponent	Record	Last Meeting
Alabama	1-1	1995, W, 69-58 (Semis)
Auburn	2-0	2023, W, 76-73 (2nd)
Florida	2-5	2019, L, 66-50 (2nd)
Georgia	6-3	2015, W, 60-49 (Semis)
Kentucky	1-9	2017, L, 82-65 (Final)
LSU	3-3	2022, W, 79-67 (Semis)
Ole Miss	1-0	2017, W, 73-72 (Quart)
Mississippi State	2-0	2007, W, 81-72 (Semis)
Missouri	1-0	2021, W, 70-64 (Quart)
Oklahoma		
South Carolina	3-2	2018, W, 69-64 (2nd)
Tennessee	3-4	2018, L, 84-66 (Semis)
Texas		
Texas A&M	0-2	2023, L, 67-61 (Quart)
Vanderbilt	5-1	2020, W, 86-73 (1st)

Marquette

UMass

Memphis

Michigan

Miami (Fla.)

Mercer

Lovola-Marvmount 1-0

1-0

0-1

1-1

1-0

0-1 1-0

1989 W 120-101 (1st)

1996, W, 65-56 (2nd) 1996, L, 79-63 (Sweet 16)

1995, W, 96-91 OT (Sweet 1

2000, L, 75-71 (1st) 1994, W, 76-68 (Elite 8)

1981. W. 73-67 (1st)

Villanova

Virginia

Wake Forest

Weber State

Wofford

Wvomina

Washington State

0-1

1-1

0-1

0-1

2-0

1-0

2-0





s Leads 28-14		1:	5-5	8-8	5-1		
		AT T	ΉE	NCA	A TOURN	EY	
0	vera						50-35
	1st	Rd:					19-8
	2n	d Rd:					12-10
	Sw	eet 16:					8-6
	Eli	te 8:					6-5
	Fir	nal Four	r:				2-4
	Ch	ampior	nship	):			1-1
	- R	legiona	ıl/Fii	nal Con	solations:		2-1
		DE	~~!	עם חר		т	
				KD BI	OPPONE	11	
		Last Meet					Last Meeting
Alabama	1-0	1991, W, 93			Murray State	1-0	1992, W, 80-60 (1st)
Arizona	1-0	1994, W, 9			Nebraska		1998. W, 74-65 (1st)
Arizona State	1-0	1991, W, 9			New Mexico State		2022, W, 53-48 (2nd)
Baylor	0-1	2021, L, 81			Notre Dame		1979, W, 71-69 (Final 4)
	0-1	2006, L, 5			North Carolina	2-4	2017, L, 72-65 (2nd)
Butler Cal St-Fullerton	0-1 1-0	2018, L, 7			N.C. A&T Oklahoma State	1-0 0-2	1994, W, 94-79 (1st) 1958, L. 65-4 (Sweet 16)
Cincinnati	0-1	1979, W, 6		inal 4 con)		0-2 1-0	2021. W. 72-70 (Sweet 16)
Colgate	1-0	2021, W. 8			Oregon	1-0	1945. W. 79-76 (Elite 8)
Connecticut	0-1			Sweet 16)	Oregon State	0-1	1949, L, 56-38 (Elite 8)
Davton	1-0	1990, W. 8			Penn State	1-0	1996. W. 86-80 (1st)
Duke	1-2	2022, L, 7			Princeton	1-0	1990, W, 68-64 (1st)
Georgetown	1-1	2001, L, 6			Purdue	1-0	1983, W, 78-68 (2nd)
Georgia State	1-0	1991, W. 11			St. John's	1-1	1993, W. 80-74 (2nd)
Gonzaga	1-0	2022, W, 7	4-68 (	Sweet 16)	Seton Hall	1-0	2017, W, 77-71 (1st)
Holy Cross	1-0	1993, W, 9	4-64 (	lst)	Siena	1-0	1999, W, 94-80 (1st)
	1-0	2023, W, 7			Southern Cal	0-1	2007, L, 77-60 (1st)
Indiana	1-0	2008, W, 8			Syracuse	1-0	1995, W, 96-94 OT (2nd)
Indiana State	0-1	1979, L, 73			Texas	1-0	1990, W, 88-85 (Elite 8)
lowa	1-1	1999, L, 82			Texas Southern	1-0	1995, W, 79-78 (1st)
Kansas	1-1	2023, W, 7			Texas Tech	1-0	2021, W, 68-66 (2nd)
Kansas State	0-2	1982, L, 6			Tulsa	1-0	1994, W, 103-84 (Sweet 16)
	0-1	1979, L, 64			UCLA	1-1	1995, L, 89-78 (Final)
	0-1	1981, L, 75			Utah	0-1	1998, L, 69-65 (2nd)
Louisville	2-2	1989, L, 93			Vermont	1-0	2022, W, 75-71 (1st)



#### **First Round** All-NBA **Draft Picks** Selections

#### **PROHOGS AROUND THE WORLD** NH Ostrava (Czech Republic)

Adrio Bailey Jaylen Barford Patrick Beverley Coty Clarke Jeantal Cylla Jeremiah Davenport Tamis PN'(Serbia) El Ellis Jalen Graham Dusty Hannahs Kamani Johnson Joe Johnson Chandler Lawson Chris Lykes Daryl Macon

Rashad Madden

Keyon Menifield

Janerro Pargo

Michael Qualls

Charles Thomas

Dustin Thomas

Sonny Weems

Justin Smith

Jalen Tate

JD Notae

1988 | 82-74 (1st)

1977. L. 86-80 (1st)

1980, W. 74-63 (2nd)

2015, W, 56-53 (2nd\*)

1949. W. 61-48 (Rea con)

1995, W, 68-61 (Elite 8)

1941. L, 64-53 (Final 4)

Reggio Emilia (Italy) Hapoel Shlomo (Israel) Shimane Susanoo Magic (Japan) Selenge Bodons Sukhbaatar (Mongolia) Iowa Wolves (G League) Hapoel Eilat (Israel) Hapoel Eilat (Israel) Memphis Hustle (G League) Triplets (USA BIG3) Orbi (Georgia) Spirou Basket Charleroi (Belgium) Maccabi Playtika Tel-Aviv (Israel) Doxa Lefkadas (Greece) Texas Legends (G League) Sportinvest Trapani (Italy) Triplets (USA BIG3) Borneo (Indonesia) Hapoel Bank Yahav (Israel) Castello (Spain) Regatas (Argentina) Haremspor (Turkey) Shenzhen Leopards (China)



NBA

Champions



#### **ON-COURT SUCCESS**

A "players-first" coach whose biggest goal is helping people reach their dreams, John Calipari, a Naismith Memorial Basketball Hall of Famer, has guided six teams to the Final Four, led one to a national championship and helped 58 players earn selection in the NBA Draft during his 32-year college coaching career

Calipari took UMass to the Final Four in 1996, guided Memphis to the National Championship game in 2008 and led Kentucky to four Final Fours - including the 2012 National Championship, to become only the second coach in NCAA history to lead three different schools to the Final Four. He has racked up more than 850 on-court victories, 23 NCAA Tournament appearances, six Final Fours and numerous National Coach of the Year honors

At every collegiate stop, Calipari's career has been successful throughout, but his 10-year stretch at Kentucky (2009-19) was among the best decades in NCAA history, reaching four Final Fours (with a 2012 championship and 2014 national runner-up), seven Elite 8 berths and nine trips to the Sweet 16.

The 2015 campaign was highlighted by Coach Cal directing the first ever college basketball team to own a 38-0 record (before falling in the Final Four) and became one of just three coaches to make four Final Fours in a five-year span. At the end of that 2015 season, Calipari became the 96th coach to join the Naismith Memorial Basketball Hall of Fame.

Coach Cal bas led three teams to an NCAA-record 38 wins on the court in a season (once at Memphis and twice at Kentucky) led the NCAA in wins six times (at least once at UMass, Memphis and Kentucky) and tallied 29, 20-win seasons (including 11 30-win campaigns). With his sustained success, Coach Cal received the John R. Wooden Award Legends of Coaching honor in 2024.

While building a program out of obscurity at UMass and returning Memphis and Kentucky to national contenders, he has totaled the second-most wins in NCAA history in the first 20 years of a college coaching career.

#### PLAYER SUCCESS

Quite honestly, though, Calipari's on-court success overshadows a much more significant picture.

In his goal to lead a players-first program, he has helped 61 young men realize their dreams by earning NBA Draft selections. He has had four No. 1 overall picks, which are more than any other coach, and a total of 43 first-round picks. In 2010, he had a record five first-round draft picks. Two years later, six of his players heard their names called at the 2012 draft, the most in the two-round draft era. Them in 2015, Cal would have six picks again, including a record-tying four lottery selections.

Calipari's players have entered the league NBA-ready. His players have garnered 39 All-Star selections, including a record-breaking seven in 2024, with Anthony Davis winning the game's MVP honor in 2017. Derrick Rose was named NBA MVP in 2011. Nine of his players have been tabbed All-NBA (16 times), three have been named NBA Rookie of the Year and 18 players have made the NBA All-Rookie teams. He is the only coach in history to have a player win each of the NBA's major honors: MVP, Rookie of the Year, Most Improved Player, Sixth Man of the Year and Clutch Player of the Year

While producing top-noth talent, Calipari has stressed academics at each of his stops. At UMass, nearly 80% of his players graduated. Seventeen of his last 20 seniors at Memphis earned their bachelor's degrees. All 33 players at UK who were eligible to graduate by the end of their senior years walked away with a diploma in hand, including five players who earned their degree in just three years. Calipari's teams routinely have posted a combined team grade-point average of 3.0 or better.

#### COMMUNITY SUCCESS

Calipari has raised millions of dollars to help the lives of those in need. He has had a particular passion to assist those impacted by natural disasters. For instance, in 2010, he used a telethon to raise more than \$1 million for victims of the devastating earthquake in Haiti. He followed that up with telethons in 2012, raising \$1 million for victims of Superstorm Sandy, in 2017 for victims of Hurricane Harvey, played a leading role in the "Kentucky United" efforts that generated more than \$5 million for victims of devastating tornadoes in Western Kentucky in 2021, and raised nearly \$4 million with the Kentucky Flood Relief Telethon and open practice at Rupp Arena in 2022.

Calipari launched his THE CALIPARI FOUNDATION in 2012 and has worked with several key partners to donate more than \$1.5 million, a figure that does not include matching funds that have been contributed from individuals and corporations. In 2013, Calipari initiated hosting an annual alumni weekend around his basketball fantasy experience with the intent to raise money for charity. After generating \$350,000 for selected organizations and charities during the inaugural game, the weekend has generated millions of dollars for charity since its inception.

In 2019, when federal workers were without pay due to a government shutdown, he, his wife and his foundation assisted workers with financial help and grocery gift cards. He and his wife, Ellen, teamed up with Fayette County Public Schools to help families in need during the COVID-19 pandemic.

Additional efforts include spearheading the creation of the JOHN MCLENDON MINORITY LEADERSHIP INITIATIVE, a nationwide coach-driven initiative to provide minorities a jump-start to their careers through practical experiences, opportunities to build their network and instilling the values of John McLendon: integrity, education, leadership and mentorship. Participants in the initiative will be known as MITE Future Leaders

He was awarded the Jefferson Award for Outstanding Public Service in Sports by Multiplying Good in 2022. For more than 50 years, Multiplying Good has honored those who put others first. Those receiving the Jefferson Award are empowered to do more, while their stories of ex traordinary public service inspire others to action. It is an award that underscores impact. He earned the Race Amity Medal of Honor in 2023. **OTHER SUCCESS** 

In 2017, Coach Cal was named the head coach of the 2017 USA Basketball Men's U19 World Cup Team, which finished third at the 2017 FIBA U19 World Cup in Cairo. Also, he won gold as head coach of the 2012Dominican Republic team at the Centrobasket Championship.

Author of five books, including the New York Times Best Seller "Players First: Coaching from the Inside Out," Calipari is a master of communication and maximizing talent. He lives by the motto that "it's never a matter of how far you have fallen, but instead it's about how high you bounce back."

#### <u>CALIPARI COMPOSITE COACHING RECORD</u>

			UVCIAII	<b>60</b> 111.
COLLEGIATE		32 Years	871-274	411-140
UMass	1988-96	8 years	193-71	91-41
Memphis	2000-09	9 years	252-69	117-25
Kentucky	2009-24	15 years	410-123	198-65
ARKANSAS	2024-pres.	1st year	16-11	5-9
PROFESSIONAL		3 Years	72-112	
New Jersey	1996-99	3 years	72-112	
INTERNATIONAL		3 Years	20-8	
Dominican Republic	2011-12	2 years	15-7	
USA U-19	2017	1 year	5-1	

Hometown: Moon Township, Pa. (Moon Area HS, 1978) Collegiate Career: UNC Wilmington (1978-80); Clarion (1980-82) Alma Mater: Clarion State, 1982 (Business Marketing) Family: Wife: Ellen. Children: Erin, Megan, Brad

#### **COACHING CAREER**

- Kansas (Associate Assistant Coach) 1982-85
- 1985-88 Pittsburgh (Assistant Coach)
- 1988-96 UMass (Head Coach)
- New Jersey Nets (Head Coach & Exec. VP of BB Ops) 1996-99 1999-00
- Philadelphia 76ers (Assistant Coach) 2000-09
- Memphis (Head Coach) 2000-24 Kentucky (Head Coach)
- 2024-pres. Arkansas (Head Coach)

#### **COACHING AWARDS**

- 2024 John R. Wooden Award "Legends of Coaching" honor President of the NABC Board of Directors (2024-25)
- 2023 Race Amity Medal of Honor
- 2022 Jefferson Award for Outstanding Public Service in Sports
- 2022 Conference USA Hall of Fame
- 2021 NABC Guardians of the Game Pillar Award Inclusion NABC District 20 Coach of the Year USBWA District IV Coach of the Year
- 2020 SEC Coach of the Year (Coaches)
- 2019 The Sporting News Coach of the Decade
- 2018 Naismith Hall of Fame 'Service Above Self' Honoree NABC Metropolitan Award
- 2015 Naismith Memorial Basketball Hall of Fame Inductee AP National Coach of the Year Naismith National Coach of the Year NABC National Coach of the Year The Sporting News National Coach of the Year Adolph Rupp National Coach of the Year SEC Coach of the Year (AP/Coaches) USBWA District IV Coach of the Year
- 2012 Nell & John Wooden Coach of the Year Leadership Award Naismith National Coach of the Year Finalist SEC Coach of the Year (AP/Coaches)
- 2010 Adolph Rupp National Coach of the Year Naismith National Coach of the Year Finalist SEC Coach of the Year (AP) Sporting News SEC Coach of the Year Yahoo! Sports SEC Coach of the Year USBWA District IV Coach of the Year
- 2009 NABC National Co-Coach of the Year Sports Illustrated National Coach of the Year Phelan National Coach of the Year Iba National Coach of the Year Finalist C-USA Coach of the Year
- 2008 Naismith National Coach of the Year C-USA Coach of the Year Iba National Coach of the Year Finalist Phelan National Coach of the Year Finalist
- 2007 Phelan National Coach of the Year Finalist USBWA District IV Coach of the Year Basketball Times South Region Coach of the Year
- 2006 C-USA Coach of the Year 2004 NABC District 7 Coach of the Year
- 1996 Naismith National Coach of the Year NABC National Coach of the Year The Sporting News National Coach of the Year Atlantic 10 Coach of the Year
- 1995 Naismith National Coach of the Year Finalist 1994 Naismith National Coach of the Year Finalist Atlantic 10 Coach of the Year
- 1993 USBWA District I Coach of the Year Atlantic 10 Coach of the Year
- 1992 Eastern Basketball Coach of the Year



# **CALIPARI BY YEAR**

		- CONFERE			Final Rank
Year	School	Reg Season		Postseason	AP/Coach
1988-89	UMass	8th			
1989-90	UMass	6th	Won	NIT 1st Rd	
1990-91	UMass	T-3rd		NIT Final Four (4th)	
1991-92	UMass	1st	Won	NCAA SWEET 16	17 / 21
1992-93	UMass	1st	Won	NCAA Rd of 32	14 / 22
1993-94	UMass	1st	Won	NCAA Rd of 32	8 / 15
1994-95	UMass	1st	Won	NCAA ELITE 8	7/7
1995-96	UMass	1st	Won	NCAA FINAL FOUR	1/1
2000-01	Memphis	2nd (Nationa	I)	NIT Final Four (3rd)	
2001-02	Memphis	1st (Nationa	l)	NIT Champion	
2002-03	Memphis	1st (Nationa	l)	NCAA Rd of 64	19 /
2003-04	Memphis	T-1st		NCAA Rd of 32	24 /
2004-05	Memphis	T-6th		NIT Final Four	
2005-06	Memphis	1st	Won	NCAA ELITE 8	4/6
2006-07	Memphis	1st	Won	NCAA ELITE 8	5/7
2007-08	Memphis	1st	Won	NCAA RUNNER-UP	
2008-09	Memphis	1st	Won	NCAA SWEET 16	3/9
2009-10	Kentucky	1st (East)	Won	NCAA ELITE 8	2/5
2010-11	Kentucky	2nd (East)	Won	NCAA FINAL FOUR	
2011-12	Kentucky	1st		NCAA CHAMPION	1/1
2012-13	Kentucky	T-2nd		NIT First Rd	
2013-14	Kentucky	T-2nd		NCAA RUNNER-UP	
2014-15	Kentucky	1st	Won	NCAA FINAL FOUR	
2015-16	Kentucky	T-1st	Won	NCAA Rd of 32	10 / 16
2016-17	Kentucky	1st	Won	NCAA ELITE 8	6/5
2017-18	Kentucky	T-4th	Won	NCAA SWEET 16	18 / 17
2018-19	Kentucky	T-2nd		NCAA ELITE 8	7/7
2019-20	Kentucky		: & NCAA	Postseason Canceled	8/7
2020-21	Kentucky	8th			
2021-22	Kentucky	T-2nd		NCAA Rd of 64	7 / 16
2022-23	Kentucky	3rd		NCAA Rd of 32	RV / RV
2023-24	Kentucky	T-2nd		NCAA Rd of 64	20 / 19
2024-25	Arkansas	-		-	-

Arkansas 2024-25

- 1 NCAA National Championship
- 1 NIT Championship (4 total NIT Final Fours)
- 3 NCAA National Title Games • 6 Final Fours
- 12 NCAA Elite 8's
- 15 NCAA Sweet 16's
- 15 Conference Tournaments Titles Won
- 18 Regular Season Conference Titles Won or Shared
- 23 NCAA Tournament Berths
- 29 Combined NCAA and NIT Berths
- 72.2 winning percentage (57-22) in NCAA Tourney
- 78.4 winning percentage (58-16) in Conference Tourneys
- 130 Total Postseason Wins (130-42 75.6%) ^ Including Conference Tourneys, NIT and NCAA

			,					
CAREER	33 YRS	OVERALL 871-274		A 218-136		CONF. 411-140		A 176-101
• UMASS	8 YRS	193-71	86-14	54-42	53-15	91-41	54-11	37-30
• UM	9 YRS	252-69 410-123 <b>16-11</b>	153-19	69-28	30-22	117-25	63-8	54-17
۰UK	15 YRS	410-123	234-25	92-61	84-37	198-65	115-16	83-49
• ARK	1 YR	16-11	11-4	3-5	2-2	5-9	3-4	2-5

			L HONN P	_	JUNE
	1. N	like Krzyzewsł	(i		1,202
		lim Boeheim			1,116
		Roy Williams			903
		Bob Knight			902
		)ean Smith			879
		lim Calhoun			877
		dolph Rupp			876
		Rick Pitino (ac			878
		JOHN CALIPA	RI (activ	e)	871
		lob Huggins			863
		Cliff Ellis			833
		Rick Barnes (a			828
1		Bill Self (active	2)		824
-	14. E	ddie Sutton			806
CONTRACT OF					
in the second	ACTI	VE BEST ON	-CORT W	INNIN	IG PCT.
		A Division I (min.			
<b>The</b>			776 151	CHING DI	
1		irk Few	736-151		
	2. Bil		824-257		
1.214	3. JO	HN CALIPARI	871-273	.761	33rd yr
100	4. Ric	:k Pitlno	878-310	.739	37th yr
- B.c			687-266		30th yr
Ren	6. Ra	ndy Bennett	558-220	.717	24th ýr
m P	7. To	m lzzo	729-300	.708	30th yr

484-201 .707

.706

255-106

276-118 701 20th ýr

11th yr

13th yr

#### All-Time Calipari Draft Picks 61 PLAYERS (43 1st Rd • 18 2nd Rd) \$ - 29 NBA Lottery Picks Plaver (School) Year Rd (Overall) Lou Roe (UMass) 1995 Second (30) \$ 1996 Marcus Camby (UMASS) First (2) UMASS st Rd • 1 2nd Rd 2 Plavers Dajuan Wagner (MEM) \$ 2002 First (6) Antonio Burks (MEM) 2004 Second (36) Rodney Carney (MEM) 2006 First (16) Shawne Williams (MEM) 2006 First (17 **DERRICK ROSE (MEM)** \$ 2008 FIRST (1) Joey Dorsey (MEM) 2008 Second (33) 2008 Chris Douglas-Roberts (MEM) Second (40) \$ Tyreke Evans (MEM) 2009 First (4) Robert Dozier (MEM) 2009 Second (60) • MEMPHIS 9 PI vers 5 1st Rd • 4 2nd Rd **JOHN WALL (UK)** Ś 2010 FIRST (1) **DeMarcus Cousins (UK)** \$ 2010 First (5) Patrick Patterson (UK) \$ 2010 First (14) Eric Bledsoe (UK) 2010 First (18) Daniel Orton (UK) 2010 First (29) \$ Enes Kanter (UK) 2011 First (3) randon Knight (UK) 2011 \$ First (8) osh Harrellson (UK) 2011 Second (45) eAndre Liggins (UK) 2011 Second (53) NTHONY DAVIS (UK) 2012 FIRST (1) \$ lichael Kidd-Gilchrist (UK) \$ 2012 First (2) errence Jones (UK) 2012 First (18) larquis Teague (UK) 2012 First (29) 2012 oron Lamb (UK) Second (42) arius Miller (UK) 2012 Second (46 \$ 2013 lerlens Noel (UK) First (6) 2013 rchie Goodwin (UK) First (29) ulius Randle (UK) \$ 2014 First (7) ames Young (UK) 2014 First (17) ARL-ANTHONY TOWNS (UK) 2015 FIRST (1) \$ /illie Cauley-Stein (UK) \$ 2015 First (6) rey Lyles (UK) \$ 2015 First (12) 2015 evin Booker (UK) \$ First (13) 2015 ndrew Harrison (UK) Second (44) 2015 akari Johnson (UK) Second (48) \$ 2016 First (7) amal Murray (UK) 2016 First (28) kal Labissière (UK) yler Ulis (UK) 2016 Second (34) \$ e'Aaron Fox (UK) 2017 First (5) 2017 lalik Monk (UK) Ś First (11) am Adebayo (UK) \$ 2017 First (14) evin Knox (UK) Ś 2018 First (9) hai Gilgeous-Alexander (UK) Ś 2018 First (11) 2018 arred Vanderbilt (UK) Second (41) 2018 amidou Diallo (UK) Second (45) \$ 2019 First (12) J Washington (UK) 2019 First (13) yler Herro (UK) \$ eldon Johnson (UK) 2019 First (29 2020 First (21) yrese Maxey (UK) mmanuel Quickley (UK) 2020 First (25) ick Richards (UK) 2020 Second (42) saiah Jackson (UK) 2021 First (22) randon Boston Jr. (UK) 2021 Second (51) haedon Sharpe (UK) \$ 2022 First (7) yTy Washington Jr. (UK) 2022 First (29) ason Wallace (UK) \$ 2023 First (10) hris Livingston (UK) 2023 Second (58) Reed Sheppard (UK) \$ 2024 First (3) Calipari's 57 NCAA Tournament wins ties for the most by any active Rob Dillingham (UK) \$ 2024 First (8) Antonio Reeves (UK) 2024 Second (47) • KENTUCKY 50 Players 37 1st Rd • 13 2nd Rd

## **DID VOII KNOW**

Thad Matta

Grant McCasland

	Br
Calipari Record in Conference Games:	Jo
Calipari's April Record:172-59 (.745)	
Calipari's NCAA Tournament Record:	De
Record in Conference Tournaments:	A
Calipari's players have earned:	Mi
^ 4 National Players of the Year (3 UK, 1 UMass)	Te
<ul> <li>2 National Freshmen of the Year (1 UK, 1 MEM)</li> <li>12 Conference Players of the Year (6 UK, 3 MEM, 3 UMass)</li> </ul>	Má
^ 20 Conference Frosh/Newcomers of the Year (12 UK, 6 MEM, 2 UMass)	Do
^ 25 All-American Honors (14 UK, 8 MEM, 3 UMass)	Da
^ 80 All-Conference Selections (36 UK, 22 MEM, 22 UMass)	Ne
Calipari has won an NCAA, single-season record 38 games three times	
in his career Memphis in '08, UK in '12 and UK in 2015. Also, his 35	Ar
wins at UMass in '96 led the NCAA and are a UMass record. • Calipari's teams have led the NCAA in wins six times.	Ju
^ 38 – '08 (MEM) • '12 (UK) •'15 (UK)	Ja
^ 35 - '10 tied (UK) • '96 (UMass)	K/
^ 33 – '06 tied (Memphis)	Wi
Calipari is the winningest coach in NCAA Division I history for a five-	Tre
year span with 173 victories from 2008-12.	De
<ul> <li>Calipari is the first coach in NCAA Division I history to record five straight 30-win seasons.</li> </ul>	An
Calipari is one of only two coaches (Rick Pitino) to lead three different	
schools to a Final Four.	Da
• Calipari is one of only three coaches (John Wooden, Mike Kzryzewski)	Ja
to go to four Final Fours in a five-season span.	Sk
<ul> <li>Calipari has advanced to the Sweet 16 in 12 of the last 18 NCAA Tour- naments played and the Elite Eight 10 times.</li> </ul>	Ту
Calipari has helped 61 players earn selection in the NBA Draft, includ-	De
ing 43 first-round picks, and has had at least two players selected	Ma
in 18 straight years (since 2007) with 11 times having three players	Ba
drafted including five times with at least four.	Ke
Calipari had seven players make the 2024 NBA All-Star game rosters. The part elegation of the part elegation is been as the part elegation in the part elegation is been as the part elegation in the part elegation is been as the part elegatio	Sh
The next closest was Duke with two. Also, Calipari had a nation's best 22 players on 2024 NBA Playoff rosters (on 13 of the 22 teams).	
<ul> <li>Calipari had seven players on the Olympic rosters in 2024, the most</li> </ul>	Ja
of any coach.	Ha
^ USA: Bam Adebayo, Anthony Davis and Devin Booker	PJ
^ CANADA: Shai Gilgeous-Alexander, Jamal Murray and Trey Lyles	Ту
<ul> <li>SOUTH SUDAN: Wenyen Gabriel</li> <li>In his career, his players have won each of the six NBA major awards:</li> </ul>	Ke
^ 1 NBA Player of the Year	Ty
^ 1 NBA Defensive Player of the Year	Im
^ 1 NBA Sixth Man of the Year	Nie
^ 2 NBA Most Improved Players	
^ 3 NBA Rookies of the Year	lsa
<ul> <li>Calipari had more wins in a 10-year period than any other coach in college basketball history with 327 from 2006-15.</li> </ul>	Br
Calipari was the fourth-fastest coach to 800 on-court wins, behind	Sh
Adolph Rupp, Roy Williams and Dean Smith.	Ty
Calipari was the eighth-fastest NCAA Division I men's basketball	Ca
coach to reach 400 victories at a single school (516 games at UK).	Ch
Calipari's 31 combined regular season and tournament league titles	

trail only Mark Few (41) of Gonzaga for most among active coaches.

coach.

#### **CALIPARI REACHES 800 CAREER VICTORIES**

With Kentucky's overtime win over Mississippi State on Jan. 25, 2022, John Calipar reached 800 on-court wins. At the time he was one of just 22 coaches, regardless of NCAA level of classification, to reach that barrier. Only 14 coaches have done it with at least 19 seasons at the Division I level. Calipari was the fourth-fastest coach to 800 on-court wins at 1,037 games. Only Adolph

Rupp (972 games), Roy Williams (1.012 games) and Dean Smith (1.029 games) did it faster. Although Calipari is still climbing the charts, he is doing it nearly as fast as anyone else

in NCAA history. When he defeated Mississippi State on Jan. 17, 2024, Calipari became the third-fastest active head coach to 400 wins at a single program, trailing only Bill Self (Kan sas - 484) and Mark Few (Gonzaga - 499). Overall, Calipari needed just 516 games to react 400 wins while at UK to rank the eighth fastest in Division I history.

All-Time Coaching On-Court Wi at the Division I Level (thru 20)		Calipari's Milestone On-Court Wins				
<ol> <li>Mike Krzyzewski</li> </ol>	1,202	1	Southern Connecticut	11/26/88		
2. Jim Boeheim	1,116	100	Temple	03/11/93		
<ol><li>Roy Williams</li></ol>	903	200	at Houston	01/06/01		
4. Bob Knight	899	300	at #9 Louisville	02/09/05		
5. Dean Smith	879	400	at Tulane	02/20/08		
6. Jim Calhoun	877	500	#13 Florida	02/26/11		
7. Adolph Rupp	876	600	vs #5 Kansas	11/148/14		
8. Bob Huggins	863	700	Illinois-Chicago	11/26/17		
9. JOHN CALIPARI (active)	860	800	Mississippi State	01/25/22		
Rick Pitino (active)	860					
11. Cliff Ellis	833					
12. Rick Barnes (active)	813					
Bill Self (active)	813					
14. Eddie Sutton	806					

#### PRESIDENT CALIPARI

University of Arkansas head coach John Calipari will serve as the President of the NABC Board of Directors for the 2024-25 season. Calipari's term as President will run through the 2025 Men's Final Four.

In his role as NABC President, Calipari will provide strategic leadership for the NABC Board of Directors on its advocacy work and initiatives that support the coaching community and the game of basketball.

"John Calipari is one of basketball's most impactful leaders, and he has a passion for addressing issues that impact the sport and the coaching profession," said NABC Executive Director Craig Robinson, "Coach Calipari has long been a vocal advocate for coaches from all levels, and I'm confident our entire NABC membership will benefit from his service ir this role.

Calipari first joined the NABC Board of Directors in 2013, and served as its First Vice President last season (2-23-24).

#### FIRST BALLOT HALL OF FAMER

John Calipari joined basketball's fraternity of legends in September of 2015 after being elected to the Naismith Memorial Basketball Hall of Fame on the first ballot. Calipar joined an elite group of basketball players and coaches in the Naismith Hall of Fame, considered to be one of the ultimate honors in the sport.

The Class of 2015 included Calipari, Dick Bevetta, Louie Dampier, Lindsay Gaze, Tom Hein sohn, John Isaacs, Spencer Haywood, Lisa Leslie, Dikembe Mutombo, George Raveling and JoJo White. Calipari was inducted in Springfield, Mass., and nearly 70 of his former players joined him on stage during his acceptance speech.

#### COACH CAL IMMORTALIZED AT UMASS, CLARION, CONFERENCE USA

John Calipari's Hall of Fame rise began at **UMass**, and the school honored his program's breakthrough in the 1990s by unveiling a statue of Calipari on the Amherst campus in Sep tember 2021. Calipari was one of four icons synonymous with UMass basketball to earn the honor. Calipari's statue was unveiled next to Marcus Camby, Julius Erving and the late Jack Leaman outside the Mullins Center.

At UMass, Calipari led the Minutemen to a 193-71 on-court record in his eight seasons as head coach from 1989-96. His .731 career winning percentage remains the best in schoo history. Calipari led UMass to five straight NCAA Tournament appearances from 1992 to 1996 after UMass had gone to the NCAAs only once in the first 81 years of the program His Minutemen made the Atlantic 10's first and only Final Four appearance during the 1996 season, during which they went 35-2 overall and spent 10 weeks ranked No. 1 in the nation Following the 1996 season, Calipari was named National Coach of the Year by the National Association of Basketball Coaches. The Sporting News and Naismith.

Clarion honored Calipari by having a statue erected and naming the basketball court in his honor. Tippin Gymnasium's floor was officially renamed the John V. Calipari Court in September 2021 and is better known as "Coach Cal Court." Calipari started his college playing career at UNC Wilmington before transferring to Clarion in 1981, helping the Golder Eagles reach their first NCAA Division II Tournament in program history that year

In the summer of 2022, Calipari was enshrined into the Conference USA Hall of Fame Calipari was honored by the league for his impressive tenure as head men's basketbal coach at the University of Memphis, where he coached from the 2000-09. Calipari led the Tigers to the 2008 NCAA title game, including an NCAA, single-seasonn record 38 wins. As a result, he earned his second Naismith National Coach of the Year honor, becoming only the second coach to earn the honor multiple times since its inception in 1987. Calipari, the 2009 Sports Illustrated National Coach of the Year, led the Tigers to nine straight 20-wir campaigns and nine consecutive postseason appearances, the only Memphis coach to do that. He posted 252 on-court wins - 28.0 wins per season - as the Tigers' head coach, mak ing him the winningest coach in school history. From 2006-08, the Tigers won 104 games making Calipari the winningest head coach in NCAA Division I history in a three-year span

#### A WOODEN AWARD LEGEND OF COACHING

On Oct. 3, 2023, it was announced that John Calipari would receive the John R. Wooden Award "Legends of Coaching" honor. On April 12, 2024, the newly named Razorback head basketball coach was on hand for the trophy presentation at the Los Angeles Athletic Club

The "Legends of Coaching" honor recognizes coaches who exemplify Coach Wooden's high standard of coaching success and personal integrity. The award was adopted by the Wooden Award Steering Committee in 1999. The honorees are selected based on charac ter, success on the court, graduation rate of student-athletes in their basketball program coaching philosophy, and identification with the goals of the John R. Wooden Award. He will be presented the honor along with the 2024 Wooden Award winners on April 12, 2024. Chairman of the Wooden Award Steering Committee Sam Lagana said, "Coach John Cali pari has been a significant part of the Wooden Award experience, dating back to his first

Abilene Christian 20-8 Alabama 0-1 Alabama-Birmingham (UAB) 15-3 Albany 2-0 Arizona 1-1 Arizona State 2-1 16-9 Arkansas Arkansas-Little Rock 4-0 1-0 Arkansas-Pine Bluff 1-0 Arkansas State 4-0 Auburn 15-7 0-1 Austin Peav 6-1 1-3 0-1 Baylor Bellarmine 1-0 2-0 Belmont Boise Stat 1-0 7-1 Boston Boston College 2-0 1-0 Bradlev Bucknell 1-0 3-0 Buffalo BYU 1-0 Cal State-Northridge 1-0 1-0 Canisius **Central Arkansas** 1-0 1-0 Central Connecticut State 2-0 Central Florida (UCF) 5-0 Central Michigan 1-0 Charlotte 2-3 Chattanooga 2-0 Christian Brothers 2-0 Cincinnati 6-7 Cleveland State 4-0 Coastal Carolina 1-0 Colorado 1-1 Colorado State 0-1 1-0 Columbia Connecticu 2-5 Coppin State 1-0 1-0 Cornell Dartmouth 1-0 1-0 Davidson 1-0 Davton DePaul 4-2 Detroit 1-0 Drexel 2-0 Duke 1-4 13-4 Duquesne East Carolina 7-0 East Tennessee State 4-0 Eastern Kentucky 4-0 Eastern Michigan 2-0 Evansville 0-1 1-0 Fairfield Fairleigh Dickinson 1-0 0-1 Florida 25-11 Florida A&M 1-0 Florida State Florida Tech 0-1 5-0 Fordham Fort Wayne 1-0 Furman George Mason 1-0 George Washington 8-9 2-1 Georaetown 23-4 1-0 Georgia Georgia Tech 2-2 Gonzaga 4-2 Grand Canvon 1-0 Hampton 1-0 Hartford 2-0 Harvard 2-0 High Poin Hofstra 1-0 4-1 Holy Cross Houston 17-3 2-0 Howard Illinois 0-1 1-2 Illinois-Chicago (UIC) 1-0 Illinois State Indiana 3-2 0-1 lowa lowa State 2-0 Jackson State Kansas 5-9

<u>Opponent</u>

Overall

1-0

#### CALIPARI VS. ALL OPPON <u>Opponen</u>t at ARK Overall at ARK Kansas State 2-2 Keene State 1-0 1-0 Kentucky 3-4 La Salle 3-0 Lafayette (Pa.) 1-0 5-0 Lamar LIU-Brooklyn 1-0 Lipscomb 2-0 1-0 Long Beach State 1-0 Louisiana State (LSU) 16-6 1-1 Louisiana Tech 1-1 Louisville 19-8 Loyola (Md.) 1-0 Manhattan 2-0 Marist 2-0 Marquette 3-1 Marshall 7-0 Marvland Maryland-Eastern Shore 1-0 1-0 Massachusetts 1-0 Massachusetts-Lowell 2-1 Memphis 1-0 Miami (Fla.) 2-1 1-0 Miami (Ohio) Michigan 3-0 1-0 Michigan State 3-2 Middle Tennesse 3-0 Milwaukee 1-0 Mississippi (Ole Miss) 19-6 1-0 Mississippi State 20-1 Mississippi Valley State 1-0 Missouri 13-6 2-0 Monmouth 2-0 Montana State 1-0 Morehead State 3-0 Mount St. Mary's 2-0 Murray State 1-0 Nevada 1-0 New Hampshire 5-0 New Mexico 1-0 New Mexico State New Orleans 1-0 N.IIT 1-0 North Carolina 9-4 UNC-Asheville 2-0 UNC-Greensboro 2-0 UNC-Wilminaton 1-1 North Carolina A&T 1-0 1-0 North Carolina Stat 1-0 North Dakota 1-0 North Florida 2-0 North Texas 1-0 Northeastern 3-1 Northern Kentucky 2-0 Northwestern State 1-0 Notre Dame 2-3 Oakland 2-1 1-0 Ohio 1-0 Ohio State 1-3 Oklahoma 5-2 0-1 Oklahoma State 0-2 Old Dominion Oral Roberts 1-0 Oregon State 1-0 Pacific 1-0 1-0 4-0 Penn 4-4 Penn State Pepperdine 1-0 2-1 Pittsburah Portland 3-0 Princeton 2-0 Providence 4-1 2-1 Purdue 1-0 Radford Rhode Island 16-2 Rice 4-0 Richmond 1-1 1-0 Rider Robert Morris 2-1 11-4 Rutgers Saint Louis 4-3 Saint Peter's 0-1 Sam Houston State 1-0 3-0 Samford Santa Clara 1-0

IENTS		
Opponent	Overall	at ARK
Savannah State	1-0	•
Seton Hall	1-1	•
Siena	4-0	
South Carolina	16-6	
South Carolina State	1-0	•
South Florida (USF) Southern	<u>10-1</u> 1-0	
Southern Cal	2-0	
SMU	7-0	
South Connecticut	1-0	-
Savannah State Seton Hall Siena South Carolina South Carolina State South Florida (USF) Southern Southern Cal SMU South Connecticut Southeastern Louisiana	3-0	•
Southern Illinois	1-0	•
Southern Miss	15-4	•
Southwest Texas St.	1-0	
St. Bonaventure	17-1	•
St. John's	1-0	•
Saint Joseph's	16-5	•
Saint Mary's College	1-0 1-0	
Saint Peter's Stanford	3-2	
Stephen F. Austin	<u> </u>	-
Stonehill	1-0	
Stony Brook	1-0	
Syracuse	3-2	
TCU	7-1	-
Temple	13-11	
Southern Illinois Southwest Texas St. Southwest Texas St. St. Bonaventure St. John's Saint Joseph's Saint Peter's Stanford Stephen F. Austin Stonehill Stony Brook Syracuse TCU Temple Tennessee TCU Tennessee Tennessee Martin Tennessee State Tennessee State Tennessee State Tennessee State Tennessee State Tennessee Tech Texas-Arington Texas-Arington Texas-San Antonio	22-17	0-1
Tennessee-Martin	5-0	•
Tennessee State	1-0	•
Tennessee Tech	1-0	-
Texas Texas Arlington	3-2 3-0	1-0
Texas-Arlington Texas-El Paso (UTEP)	5-0	
Texas-San Antonio	1-0	1-0
		0-1
Texas A&M	12-0	
Texas A&M Texas A&M-Commerce	<b>12-6</b> 1-0	· ·
Texas A&M Texas A&M-Commerce Texas Tech		- -
Texas A&M Texas A&M-Commerce Texas Tech Towson	1-0 1-0 1-0	-
Texas A&M-Commerce Texas Tech Towson <b>Troy</b>	1-0 1-0 1-0 <b>2-0</b>	-
Texas A&M-Commerce Texas Tech Towson <b>Troy</b>	1-0 1-0 1-0 <b>2-0</b> 16-0	•
Texas A&M-Commerce Texas Tech Towson <b>Troy</b>	1-0 1-0 1-0 <b>2-0</b> 16-0 11-1	•
Texas A&M-Commerce Texas Tech Towson <b>Troy</b>	1-0 1-0 <b>2-0</b> 16-0 11-1 4-5	- - - - -
Texas A&M-Commerce Texas Tech Towson <b>Troy</b>	1-0 1-0 <b>2-0</b> 16-0 11-1 4-5 2-2	<b>1-0</b>
Texas A&M-Commerce Texas Tech Towson <b>Troy</b>	1-0 1-0 1-0 <b>2-0</b> 16-0 11-1 4-5 2-2 2-0	- - - - - - -
Texas A&M-Commerce Texas Tech Towson <b>Troy</b>	1-0 1-0 1-0 16-0 11-1 4-5 2-2 2-0 1-0	<b>1-0</b>
Texas A&M-Commerce Texas Tech Towson <b>Troy</b>	1-0 1-0 1-0 <b>2-0</b> 16-0 11-1 4-5 2-2 2-0	- - - - - - - - - - - - -
Texas A&M-Commerce Texas Tech Towson <b>Troy</b>	1-0 1-0 <b>2-0</b> 16-0 11-1 4-5 2-2 2-0 1-0 <b>27-6</b>	- - - - - - - - - - - - -
Texas A&M-Commerce Texas Tech Towson <b>Troy</b>	1-0           1-0           1-0           2-0           16-0           11-1           4-5           2-2           2-0           1-0           2-76           3-0           2-0           0-1	- - - - - - - - - - - - -
Texas A&M-Commerce Texas Tech Towson <b>Troy</b>	1-0           1-0           2-0           16-0           16-1           16-2           2-2           2-0           1-0           2-7-6           3-0           2-0           0-1           1-0	- - - - - - - - - - - - -
Texas A&M-Commerce Texas Tech Towson <b>Troy</b>	1-0           1-0           1-0           2-0           16-0           11-1           4-5           2-2           2-0           1-0           2-7-6           3-0           2-1           1-0           3-0	- - - - - - - - - - - - - - - - - - -
Texas A&M-Commerce Texas Tech Towson <b>Troy</b> Tulane Tulsa UCLA Utah Utah Valley Valparaiso <b>Vanderbilt</b> Vermont Villanova Virginia VMI Virginia Tech Wake Forest	1-0           1-0           1-0           2-0           16-0           11-1           4-5           2-2           2-0           1-0           27-6           3-0           2-0           0-1           1-0           27-6           3-0           2-1	- - - - - - - - - - - - -
Texas A&M-Commerce Texas Tech Towson <b>Troy</b> Tulane Tulsa UCLA Utah Valley Valparaiso <b>Vanderbilt</b> Vermont Villanova Virginia VMI Virginia Tech Washington	1-0           1-0           1-0           2-0           16-0           11-1           4-5           2-2           2-0           1-0           2-0           2-0           0-1           1-0           3-0           2-0           0-1           1-0	- - - - - - - - - - - - - - - - - - -
Texas A&M-Commerce Texas Tech Towson <b>Troy</b> Tulane Tulsa UCLA Utah Valley Valparaiso <b>Vanderbilt</b> Vermont Villanova Virginia VMI Virginia Tech Washington	1-0           1-0           1-0           2-0           16-0           11-1           4-5           2-20           1-0           3-0           2-7-6           3-0           2-1           1-0           3-0           2-1           1-0           3-0           2-1           1-0           3-0           2-1           1-0           3-1           1-0           13-7	- - - - - - - - - - - - - - - - - - -
Texas A&M-Commerce Texas Tech Towson <b>Troy</b> Tulane Tulsa UCLA Utah Valley Valparaiso <b>Vanderbilt</b> Vermont Villanova Virginia VMI Virginia Tech Washington	1-0           1-0           1-0           2-0           16-0           11-1           4-5           2-2           2-0           10           27-6           3-0           2-1           1-0           3-7           3-0	- - - - - - - - - - - - - - - - - - -
Texas A&M-Commerce Texas Tech Towson <b>Troy</b> Tulane Tulsa UCLA Utah Valley Valparaiso <b>Vanderbilt</b> Vermont Villanova Virginia VMI Virginia Tech Washington	1-0           1-0           1-0           2-0           16-0           11-1           4-5           2-2           2-0           1-0           27-6           3-0           2-1           1-0           3-0           2-1           1-0           3-7           3-0           2-0	- - - - - - - - - - - - - - - - - - -
Texas A&M-Commerce Texas Tech Towson <b>Troy</b> Tulane Tulsa UCLA Utah Valley Valparaiso <b>Vanderbilt</b> Vermont Villanova Virginia VMI Virginia Tech Washington	1-0           1-0           1-0           2-0           16-0           11-1           4-5           2-2           2-0           10           27-6           3-0           2-1           1-0           3-7           3-0	- - - - - - - - - - - - - - - - - - -
Texas A&M-Commerce Texas Tech Towson <b>Troy</b> Tulane Tulsa UCLA Utah Valley Valparaiso <b>Vanderbilt</b> Vermont Villanova Virginia VMI Virginia Tech Washington	1-0           1-0           1-0           2-0           16-0           11-1           4-5           2-2           2-0           1-0           2-1           1-0           3-0           2-1           1-0           13-7           3-0           2-1           3-0           2-1           1-0           13-7           3-0           2-0           3-0	- - - - - - - - - - - - - - - - - - -
Texas A&M-Commerce Texas Tech Towson <b>Troy</b> Tulane Tulsa UCLA Utah Valley Valparaiso <b>Vanderbilt</b> Vermont Villanova Virginia VMI Virginia Tech Washington	1-0           1-0           1-0           2-0           16-0           11-1           4-5           2-2           1-0           2-0           1-0           2-0           1-0           2-0           1-0           2-0           1-10           3-0           2-1           1-0           3-0           2-1           1-0           13-7           3-0           2-0           3-0           2-1	- - - - - - - - - - - - - - - - - - -
Texas A&M-Commerce Texas Tech Towson <b>Troy</b> Tulane Tulsa UCLA Utah Valley Valparaiso <b>Vanderbilt</b> Vermont Villanova Virginia VMI Virginia Tech Washington	1-0           1-0           1-0           2-0           16-0           11-1           4-5           2-2           2-0           1-0           3-0           2-7-6           3-0           2-1           1-0           3-0           2-1           1-0           3-0           2-1           1-0           3-0           2-1           1-3-7           3-0           2-0           3-0           2-0           3-0           2-0           3-0           2-0           3-0           2-0           3-0           2-0           3-0           2-0	- - - - - - - - - - - - - - - - - - -
Texas A&M-Commerce Texas Tech Towson <b>Troy</b> Tulane Tulsa UCLA Utah Valley Valparaiso <b>Vanderbilt</b> Vermont Villanova Virginia VMI Virginia Tech Washington	1-0           1-0           1-0           2-0           16-0           11-1           4-5           2-2           2-0           1-0           2-1           1-0           3-0           2-1           1-0           13-7           3-0           2-1           1-0           13-7           3-0           2-0           3-0           2-1           1-0           13-7           3-0           2-0           3-0           2-1           1-2           2-0           3-0           2-1           1-2           2-0           3-0           2-1           1-1           2-2           2-2           2-2           2-2	· · · · · · · · · · · · · · · · · · ·
Texas A&M-Commerce Texas Tech Towson Troy Tulane Tulsa UCLA Utah Valley Valparaiso Vanderbilt Vermont Villanova Virginia Virginia Virginia Tech Wake Forest Washington Wester Kentucky Wichita State Winthrop Wistord Wirght State Xavier	1-0           1-0           1-0           1-0           2-0           16-0           11-1           4-5           2-2           2-0           1-0           27-6           3-0           2-1           1-0           3-0           2-1           1-0           3-0           2-1           1-0           3-0           2-1           1-0           3-0           2-1           1-0           3-0           2-1           1-0           2-1           1-0           2-1           1-0           2-1           1-1           2-0           3-0           1-1           2-0           3-0           1-1           2-0           1-1           2-0           1-1           2-2	- - - - - - - - - - - - - - - - - - -
Texas A&M-Commerce Texas Tech Towson <b>Troy</b> Tulane Tulsa UCLA Utah Valley Valparaiso <b>Vanderbilt</b> Vermont Villanova Virginia VMI Virginia Tech Washington	1-0           1-0           1-0           2-0           16-1           4-5           2-2           2-0           0-1-0           2-6           3-0           2-1           1-0           3-0           2-1           1-0           3-0           2-1           1-0           3-0           2-1           1-0           3-0           2-1           1-0           3-0           2-1           1-0           3-0           2-1           1-0           3-0           2-0           3-0           2-0           3-0           1-1           2-0           2-0           1-0           2-2           2-0           1-0           2-2           2-0           871-274	· · · · · · · · · · · · · · · · · · ·

CAL AT S	SE	C A	R	ENA	IS
	TOTAL	MASS	UM	UK	ARK
Coleman Coliseum	5-5	0-0	1-0	4-5	0-0
Bud Walton Arena	8-5	0-0	1-1	7-4	(11-4)
Neville Arena 👌	4-7	0-0	0-0	4-6	0-1
O'Connell Center	10-5	0-0	0-0	10-5	0-0
Stegman Colilseum	7-4	0-0	0-0	7-4	0-0
Rupp Arena	0-1	0-1	0-0	(234-25)	1-0
Maravich Center	6-5	0-0	0-0	6-4	0-1
Black Pavilion #	3-1	0-0	0-0	3-1	0-0
Humphrey Coliseum	9-0	0-0	0-0	9-0	0-0
Mizzou Arena *	4-3	0-0	0-0	4-2	0-1
Lloyd Noble Center	1-1	1-1	0-0	0-0	0-0
Colonial Life Arena	5-6	0-0	0-0	5-6	0-0
Thompson-Boling Arena	9-10	0-0	1-2	8-7	0-1
Moody Center	1-0	0-0	0-0	0-0	1-0
Reed Arena	6-4	0-0	0-0	6-3	0-1
Memorial Gym	13-2	0-0	0-0	13-2	0-0
As Opposing Coach	91-59	1-2	3-3	86-49	2-5
	TOT	MASS	UM	UK	ARK
^ AUB Beard-Eaves-Memorial	1-0	0-0	0-0	1-0	
# OM Tad Smith Coliseum	3-2	0-0	1-1	2-1	
* MIZ Hearnes Center	0-1	0-0	0-0	0-1	

head coaching assignment at UMass. He has supported the Award and stood with his candidates and winners every step of the way. Coach Wooden had an appreciation for Coach Cal that carried through the years and Coach Calipari has demonstrated great reverence for Coach Wooden as both shared a 'players first' mentality, with emphasis on care for the student-athlete and in the value of competitive greatness. John Calipari is a wonderful addition to the fraternity of Wooden Award 'Legends of Coaching' recipients.'

Calipari's on-court success is well publicized and culminted with the highest honor in the sport by being inducted into the Naismith Hall of Fame. Off the court, Coach Calipari's impact has been felt in his community and abroad. In 2012, he founded the John Calipari Foundation which has partnered with many organizations, including: Samaritan's Feet, 4 Paws for Ability, One Parent Scholar House and Team Focus. He has partnered with the American Red Cross to raise millions of dollars to help people affected by disasters such as the 2010 Haitian earthquake, 2012 Superstorm Sandy, and the 2022 flooding in Eastern Kentucky. He helped spearhead the creation of the John McLendon Minority Leadership Initiative, a national coach-driven initiative to provide minorities with a jump-start to their careers.

#### **CALIPARI RECEIVES JEFFERSON AWARD**

John Calipari received the Jefferson Award for Outstanding Public Service in Sports by Multiplying Good on Nov. 2, 2022. For more than 50 years, Multiplying Good has honored those who put others first. Those receiving the Jefferson Award are empowered to do more, while their stories of extraordinary public service inspire others to action. It is an award that underscores impact.

Founded over 50 years ago by Jackie Kennedy Onassis, Sen. Bob Taft Jr., and Sam Beard, Multiplying Good is the world's most foremost and highly celebrated organization focused on and honoring public service.

Other recipients of the Jefferson Award include Arthur Ashe, Tom Brokaw, Larry Fitzgerald, Betty Ford, John Glenn, Bob Hope, Steve Jobs, Shaquille O'Neal, General Colin Powell, John D. Rockefeller and Oprah Winfrey. Calipari is the first men's college basketball coach to receive the honor

#### **CALIPARI NAMED SPORTING NEWS' COACH OF THE DECADE**

Underscored by more victories than any other coach or program, more Final Four appearances, a record number of NBA Draft picks and the 2012 national championship, John Calipari was named the College Basketball Coach of the Decade by Sporting News in January 2020. In a piece penned by national writer Mike DeCourcy, Sporting News credited Calipari for changing the college basketball landscape. Detailing Calipari's success - what DeCourcy described as a "college basketball revolution" - DeCourcy wrote that "no one defined the 2010s in the same way as Calipari ... nor achieved the same degree of consistent success.'

#### **CALIPARI UNRIVALED IN CONFERENCE**

John Calipari has won a combined 16 league regular-season championships in his career (including six Southeastern Conference titles). That is seven more than the next-closest coach in the SEC (Bruce Pearl has nine). Calipari has won a combined 15 conference tournament titles in his career (six in the SEC), 10 more than his closest competitor (Nate Oats with five). Calipari has tallied a 406-131 (75.6%) all-time record within conference play as a head coach and owns a 198-65 (75.3%) record

since joining the SEC. Although he's been publicly outspoken against conference tournaments - only because he doesn't favor playing three or more games on consecutive days to win the tournament - his teams have gotten up for them. Calipari's teams at UMass, Memphis and Kentucky have been to 19 conference championship games in his career, winning a remarkable 15 of them. Calipari is 58-16 (78.4%) all-time in

#### THERE'S NO PLACE LIKE HOME

John Calipari-coached teams have posted an all-time record of 473-58 (88.7%) record at home.

conference tournaments, including 24-8 (75.0%) in the SEC. Calipari ranks third in SEC Tournament wins all-time.

Calipari's best home winning streak came when he began his career at UK with a 54-game home win streak at Rupp Arena. He additionally had a 42-game home win streak at UK (2014-17).

He has gone undefeated at home 10 times overall - adding seven times with just one loss - while going undefeated at home in league play 14 times.

#### LIFE AWAY FROM HOME ISN'T SO BAD EITHER

As good as John Calipari's team's have been at home, they're pretty good in hostile environments on the road. His teams are 215-131 (62.1%) overall on the road. However, dating back to the 2005-06 season, Calipari has recorded a 131-65 (66.8%) record on the road. At neutral-site venues, his teams are 167-73 (69.6%) including six seasons with at least 10 neutral-site wins.

#### CALIPARI IN ELITE COMPANY WITH CONFERENCE CHAMPIONSHIPS

When Kentucky clinched a share of the 2017 Southeastern Conference championship, John Calipari became the first NCAA Division I coach to lead three different programs (UMass, Memphis, Kentucky) to five on-court regular-season league titles three different times.

- <sup>^</sup> UMass won five Atlantic 10 titles (1992, '93, '94, '95 and '96).
  <sup>^</sup> Memphis claimed five Conference USA crowns (2004, '06, '07, '08 and '09).
- ^ Kentucky captured the SEC Championship six times (2010, '12, '15, '16, '17 and '20).

Perhaps more impressive is that Calipari has 31 combined regular-season and tournament championships. That trails only Mark Few of Gonzaga (41 titles) and Kentucky's Adolph Rupp (41) for the most combined championships. Bill Self (Kansas) also has 31 combined titles.

#### CALIPARI AT No. 1

John Calipari is one of just two coaches (Frank McGuire) to lead three programs to a No. 1 ranking in the Associated Press Top 25. Calipari has led 10 of his teams to a No. 1 AP ranking.

- ^ His teams are 110-13 (89.4%) as when ranked #1 by AP #1, including 69-8 at UK, 32-4 at UMass and 9-1 at Memphis
- ^ His 110 victories are the most among active coaches with victories at No. 1
- ^ Has coached 123 career games as #1, 4th-most in NCAA history, trailing Mike Krzyzewski (255), John Wooden (228) and Adolph Rupp (127) ^ Among coaches who have owned a #1 ranking in at least 119 games, Calipari's winning percentage of 89.4% trails only Wooden (95.2%)
- ^ Calipari is 6-5 all-time when playing an AP #1 team

#### DREAM MAKER

As someone who prides himself on helping young men reach their dreams, John Calipari has helped 61 players earn selection in the NBA Draft during his college coaching career, more than any other coach.

- ^ Four No. 1 overall picks (Derrick Rose, John Wall, Anthony Davis and Karl-Anthony Towns) from 2008-16. No other coach had more than 3 ^ In 2010, five of his players were selected in the first round for the first time in NBA history
- ^ His six players in both the 2012 and 2015 NBA drafts are the most in the two-round era
- ^ Churned out 43 first-rounders and 29 lottery picks
- ^ While at Kentucky, 58 of his 73 full-time scholarship players (79.5 success rate) who finished their college careers under Calipari (did not transfer or leave the program early) were either drafted or made an NBA roster This does not include the late Terrence Clarke. ^ Only coach to produce the top two picks in the same draft (2012, Anthony Davis and Michael Kidd-Gilchrist)
- ^ Produced 20 top-10 picks including at least one in 12 straight drafts from 2008-19, the only school to do so during that time period ^ He is the only coach in history to have a former player win each of the following NBA awards: Player of the Year, Rookie of the Year,
- Sixth Man of the Year, Most Improved Player of the Year and Clutch Player of the Year ^ Eleven of his former players have combined ot earn 39 NBA All-Star honors, 10 have been tabbed All-NBA (19 times), three were named

NBA Rookie of the Year, and 19 players have made the NBA All-Rookie teams. Rose was named NBA MVP in 2011 and Davis won NBA All-Star MVP honors in 2017.

#### CHANGING FAMILIES LIVES

John Calipari hasn't just signed the best talent in the country; he's been the best at developing that talent, making those players better prepared than anyone else and getting them ready for all things at the next level. The proof is in the numbers.

Entering the 2024-25 NBA season, Calipari's NBA pros have amassed almost \$4 billion in career NBA contracts, which doesn't include endorsement deals and players on overseas contracts. His former players that were on NBA rosters made nearly \$2.3 billion in their career while players on current NBA rosters are signed to make \$1.9 billion under current contracts. For the 2024-25 NBA season alone Cal's players are set to earn over \$475 million.

### #LaFamilia NBA Awards

2017

2018

2019

2021

2022

2024

2014

2017

2019

2021

John Wall (2nd)

Anthony Davis (2nd)

Anthony Davis (1st)

Bam Adebayo (2nd)

Bam Adebavo (2nd)

Bam Adebayo (2nd)

Anthony Davis (1st) Bam Adebayo (1st)

Eric Bledsoe (1st)

2020 Anthony Davis (1st) Eric Bledsoe (2nd)

2023 Bam Adebayo (2nd)

NBA ALL-STAR TEAM

2010 Derrick Rose

2011 Derrick Rose

2012 Derrick Rose

Anthony Davis

Anthony Davis

Anthony Davis

Anthony Davis

Anthony Davis

Anthony Davis

Devin Booker

Anthony Davis Devin Booker

Anthony Davis

Julius Randle

Karl-Anthony Towns

Karl-Anthony Towns

John Wall 2018 DeMarcus Cousins

John Wall

2020 Bam Adebayo

2022 Devin Booker

**DeMarcus** Cousins

John Wall 2015 DeMarcus Cousins

John Wall

John Wall

2016 DeMarcus Cousins

NBA PLAYER OF THE YEAR Derrick Ros

#### NBA ROOKIE OF THE YEAR

2009 Derrick Rose 2010 Tyreke Evans

2016 Karl-Anthony Towns

NBA DEFENSIVE PLAYER OF THE YEAR 2007 Marcus Camby

NBA MOST IMPROVED PLAYER 2021 Julius Rand 2024 Tyrese Maxey

NBA SIXTH MAN OF THE YEAR 2022 Tyler Herro

#### NBA CLUTCH PLAYER OF THE YEAR 2023 De'Aaron Fo

## NBA CARES COMMUNITY ASSIST AWARD

2021 Devin Booker 2017 DeMarcus Cousins (offseason)

2016 John Wall NBA SOCIAL JUSTICE CHAMPION

2024 Karl-Anthony Towns

NBA SPORTSMANSHIP AWARD 2024 Tyrese Maxey

#### NBA CHAMPION

2020 Anthony Davis 2023 Jamal Murray

#### ALL-NBA TEAM

- Derrick Rose (1st) 2011 Derrick Rose (1st) 2012 2015 Anthony Davis (1st)
- DeMarcus Cousins (2nd) DeMarcus Cousins (2nd) 2016 2017 Anthony Davis (1st)
- John Wall (3rd) 2018 Anthony Davis (1st)
- Karl-Anthony Towns (3rd) 2020 Anthony Davis (1st)
- 2021 Julius Randle (2nd) 2022 Devin Booker (1st)
- Karl-Anthony Towns (3rd) 2023 Shai Gilgeous-Alexander (1st) De'Aaron Fox (3rd)
- Julius Randle (3rd) 2024 Shai Gilgeous-Alexander (1st) Anthony Daivs (2nd) Devin Booker (3rd)

#### AI I-NRA ROOKIF TFAM

- Marcus Camby (1st) 1997 1997 Tyreke Evans (1st) 2010
- Derrick Rose (1st) 2011 DeMarcus Cousins (1st) John Wall (1st) Eric Bledsoe (2nd)
- Brandon Knight (1st) 2012 2012 Anthony Davis (1st) 2013
- Michael Kidd-Gilchrist (2nd) 2015 Nerlens Noel (1st)
- 2016 Karl-Anthony Towns (1st) Devin Booker (1st) Willie Cauley-Stein (2nd)
- 2017 Jamal Murray (2nd) Shai Gilgeous-Alexander (2nd) 2019
- 2020 Tyler Herro (2nd) PJ Washington (2nd)
- 2021 Immanuel Quickley (2nd) 2024 Cason Wallace (2nd)

### ALL-NBA DEFENSIVE TEAM

- 2005 Marcus Camby (2nd) 2006 Marcus Camby (2nd)
- 2007 Marcus Camby (1st)
- 2008 Marcus Camby (1st)
- 2015 Anthony Davis (2nd)



- 2019 Hamidou Diallo **3-POINT CONTEST WINNER**
- 2018 Devin Booker
- 2022 Karl-Anthony Towns

#### SKILLS CHALLENGE WINNER 2009 Derrick Rose

2016 Karl-Antony Towns 2020 Bam Adebavo

- Karl-Anthony Towns 2023 Bam Adebavo De'Aaron Fox Shai Gilgeous-Alexander Julius Randle 2024 Bam Adebayo Devin Booker
  - Anthony Davis Shai Gilgeous-Alexander Tyrese Maxey Julius Randle
- Karl-Anthony Towns 2025 Anthony Davis
- Shai Gilgeous-Alexander Tyler Herro Karl-Anthony Towns

#### ALL-STAR GAME MVP

2017 Anthony Davis

RISING STARS CHALLENGE MVP Tyreke Evans

- 2011 John Wall
- 2017 Jamal Murray

SLAM DUNK CONTEST WINNER 2014 John Wall

## CALIPARI VS RANKED OPPONENTS (AP RANKING)

UMBS         Outrait         IP Joint         IP Joint <thip joint<="" th=""> <thip joint<="" th=""> <thip< th=""><th>TOTALC</th><th>F4 4F</th><th>Nortrali</th><th>22.40</th><th></th><th></th><th></th><th></th><th></th><th>TOTALC</th></thip<></thip></thip>	TOTALC	F4 4F	Nortrali	22.40						TOTALC
UK         Overall: 3-7         Home: 1-3         Away:         1-421         Neutral: 5-72           ARK         Overall: 5-7         Home: 1-3         Away:         1-3         Neutral: 5-74           Nome:         00         00         00         00         00         00           Neutral:         5-4         30         02         22         00           Neutral:         5-4         30         02         02         00           Neutral:         5-2         00         00         00         00         00           Nome:         00         00         00         00         00         00         00           Nume:         00	TOTALS - UMass	11-7	Neutral:	4-4	Away:		Home:	19-12	Overall:	
Vs. #1         Overall: 6-7 Hone:         UMass: 3-0 00         UN: 3-3 00         ARK: 0-2 00         UN: 3-3 00         ARK: 0-2 00         C-2 00         C-2 00 <thc-2 00         C-2 00         C-2 00</thc-2 	- UM - UK									
Home:         Inore:         Inore: <thinore:< th="">         Inore:         Inore:<th>- ARK</th><th>1-1</th><th>Neutral:</th><th>1-3</th><th>Away:</th><th>1-3</th><th>Home:</th><th>3-7</th><th>Overall:</th><th>- ARK</th></thinore:<>	- ARK	1-1	Neutral:	1-3	Away:	1-3	Home:	3-7	Overall:	- ARK
Awar:         0.3         0.0         0.02         2.22         0.02           Vs. H2         Overall: 5-4         UMass: 0-1         UM: 0-1         UK: 1-4         ARK: 0-1           Many:         0-2         0-0         0-0         0-2         0-0           Ys. H3         Overall: 3-4         UMass: 1-1         UM: 1-0         UK: 1-2         ARK: 0-1           Many:         0-2         0-0         0-0         0-0         0-0           Many:         0-0         0-0 </th <th>As #1</th> <th></th> <th></th> <th></th> <th></th> <th></th> <th>UMass:</th> <th></th> <th></th> <th>Vs. #1</th>	As #1						UMass:			Vs. #1
Vs. #2         Overall: 5-6         UMass: 0-1         UM: 0-1         UK: 1-4         ARK: 0-0           Many:         0-2         0-0         0-0         0-0         0-0         0-0           Vs. #3         Overall: 3-4         UMass: 1-1         UM: 1-0         UK: 1-2         ARK: 0-1           Amme:         0-2         0-0         0-0         0-0         0-0           Metural:         22         0-0         0-0         0-0         0-0           Metural:         22         0-0         0-0         1-0         0-0           Metural:         1-3         0-0         0-2         0-0         0-0           Metural:         1-3         0-0         0-0         2-0         0-0           Metural:         1-4         0-0         0-0         2-0         0-0           Metural:         2-4         0-0         0-0         0-0         0-0           Metural:         1-4         0-0         0-1         1-2         0-0           Metural:         2-4         0-0         0-0         0-0         0-0           Metural:         2-4         0-0         0-0         0-0         0-0           Metur		0-2	-1	0-	0-0	0-0		0-3	Away:	
Amagr.         0-2         0-0         0-0         FI         0-0           Vs. #3         Overall. 3-4         UMass: 1-1         UM: 1-0         UK: 1-2         ARK: 0-1           Hame:         0-2         0-0         0-0         0-0         0-0           Neutral:         2-2         0-1         0-0         0-0         0-0           Neutral:         1-3         0-0         1-1         2-2         0-0           Meetral:         7-3         UM: SS2         0-0         0-0         0-0           Meetral:         7-3         UM: SS2         0-0         0-0         0-0           Meetral:         7-4         UMass: 0-2         0-0         0-0         0-0           Meetral:         2-4         0-0         0-1         0-0         0-0         0-0           Meetral:         2-4         0-0         0-1         0-0         0-0         0-0         0-0         0-0           Ks: #6         Overall: S-6         UMass: 0-1         0-0         0-0         0-0         0-0         0-0         0-0         0-0         0-0         0-0         0-0         0-0         0-0         0-0         0-0         0-0         0-0 <th>As #2</th> <th></th> <td></td> <td></td> <td></td> <td></td> <td>UMass:</td> <td></td> <td></td> <td>Vs. #2</td>	As #2						UMass:			Vs. #2
Neutral:         1-2         0-1         0-0         1-1         0-0           VS. #3         Overall: 5-4         UMass: 1-1         0.0         0-0         1-0         0-0           Neutral:         2-2         1-1         0-0         0-0         0-0         0-0           VS. #4         Overall: 5-6         UMass: 1-0         0-1         1-2         UK: 5-2         ARK: 0-0           Mame:         1-0         0-0         1-0         0-0         0-0         0-0           Mame:         2-0         0-0         1-1         UK: 5-2         ARK: 0-0           Mame:         2-0         0-0         0-0         2-0         0-0           Mame:         2-0         0-0         0-0         2-0         0-0           Mame:         2-0         0-0         0-0         0-0         0-0           Mame:         1-0         0-0         0-0         0-0         0-0					0-1 0-0					
Home         Home         Home         Port         Port         Port         Port           Neutral:         22         H         HO         Port         Port         Port           Ys. #4         Overall:         5-6         UMass:         Port         Port         Port         Port           Ys. #5         Overall:         7-5         UMass:         Port         <	1. #2	0-0	-1	1-1	0-0	0-1	Ill/acc	1-2	Neutral:	V. #2
Neufatil:         222         H         1-0         0.41         0.20         0.40 <th< td=""><th>As #3</th><th>0-1</th><td>-1</td><td>1-1</td><td>0-0</td><td>0-0</td><td>UMdSS</td><td>1-2</td><td>Home:</td><td>VS. #J</td></th<>	As #3	0-1	-1	1-1	0-0	0-0	UMdSS	1-2	Home:	VS. #J
Home:         1-0         0-0         0-0         1-0         0-1         0-0         0-0           Neutral:         1-3         1-0         0-1         0-2         0-0           Neutral:         1-3         1-0         0-1         0-2         0-0         0-0           Away:         2-0         0-0         0-0         0-0         0-0         0-0         0-0           Neutral:         2-4         0-0         0-0         0-0         0-0         0-0         0-0           Mome:         3-1         0-0         0-1         0-0										
Away:         33         00         H         22         00           Vs. #5         Overall: 7-5         UMass:         0-0         2-3         UK: 5-2         ARK:         0-0           Away:         2-0         0-0         0-0         2-0         0-0         0-0           Neutral:         3-4         0-0         0-3         3-1         0-0           Neutral:         3-4         0-0         0-1         2-0         0-0         0-0           Neutral:         2-4         0-0         0-1         12         0-0 <th>As #4</th> <th></th> <td></td> <td></td> <td></td> <td></td> <td>UMass:</td> <td></td> <td></td> <td>Vs. #4</td>	As #4						UMass:			Vs. #4
Vs. #5       Overall: 7-5       UMass: 0-0       UM: 2-3       UK: 5-2       ARK: 0-0         Home:       21       0-0       20       0-1       0-0         Neutral:       34       0-0       0-3       34       0-0         Neutral:       34       0-0       0-1       20       0-0         Mome:       37       0-0       H1       20       0-0         Mome:       37       0-0       H1       20       0-0         Mome:       37       0-0       H1       UK: 44       ARK: 0-0         Mome:       1-3       0-0       0-0       1-0       0-0       0-0         Neutral:       33       0-1       0-1       1-2       0-0       0-0         Neutral:       33       0-0       0-0       1-3       0-0       0-0       1-3       0-0         Vs. #8       Overall: 5-6       UMass: C-0       UM: 1-0       UK: 41       ARK: 0-0       1-4       0-0       1-1       0-0       1-1       0-0       1-1       0-0       1-1       0-0       1-1       0-0       1-1       0-0       1-1       0-0       1-1       0-0       1-1       0-0       1-1		0-0	-2	2-2	1-1	0-0		3-3	Away:	
Home         21         00         20         01         00           Weitrat:         34         00         03         34         00           Ns:         #6         Overall:         56         UMass:         02         UK:         32         ARK:         00           Nome:         34         00         14         00         <	As #5						UMass:			Vs. #5
Neutral:         3-4         0-0         0-3         3-1         0-0           Normal:         5-6         UMass:         0-2         UK:         3-2         ARK:         0-0           Neural:         2-4         0-0         0-1         0-0         0-1         0-0         0-0           Neural:         2-4         0-2         0-0					2-0 0-0			2-1 2-0		
Home:         31         0-0         H         20         0-0           Weatral:         24         0-2         10         1-2         0-0           Neutral:         2-4         0-2         10         1-2         0-0           Neutral:         2-4         0-2         10         1-2         0-0           Nome:         1-3         0-0         0-0         1-3         0-0           Mome:         1-3         0-0         0-0         1-3         0-0           Nome:         1-4         0-0         0-0         2-1         0-1           Mome:         1-4         10         1-0         0-2         0-1           K#9         Overall:         4-2         0-0         0-0         1-1         0-1         2-0           Nutrat:         2-2         0-0         1-1         0-0         1-2         0-1           Nutrat:         2-2         0-0         1-1         0-0         1-1         0-0         0-0           K#0         0-0         1-0         0-0         1-0         0-0         0-0         0-0           K#10         0-0         1-0         0-0         1-0         0	1. #/	0-0	-1	3-i	0-3	0-0	Illiano	3-4	Neutral:	Vo #/
Neufrat         24         0.2         10         12         00           Ys. #7         Overall: 5-6         UMass: 0-1         UK: 1+1         UK: 4-4         ARK: 0-0           Many:         13         0-0         0-0         1-3         0-0           Neutral:         33         0+1         0+1         3-1         0-0           Nome:         4+1         1-0         1-0         2-0         0+1           Amar:         12         0-0         0-0         2-1         0+1           Neutral:         22         0-0         0-0         1-1         0-0           Neutral:         12         0-0         0-0         0-2         0-0           Many:         12         0-0         0-0         0-0         0-0           Vs. #10         Overall:         4-2         0-0         0-0         0-0           Many:         12         10         0+1 </td <th>As #6</th> <th>0-0</th> <td>0</td> <td>2-0</td> <td>1-1</td> <td>0-0</td> <td>UMass:</td> <td>3-1</td> <td>Home:</td> <td>VS. #0</td>	As #6	0-0	0	2-0	1-1	0-0	UMass:	3-1	Home:	VS. #0
Home:         1-0         0-0         1-0         0-0         0-0           Neutral:         33         0-1         0-1         3-1         0-0           Ys. #8         Overall: 7-4         UMass: 2-0         UM: 1-0         UK: 4-1         ARK: 0-3           Mame:         1-1         1-0         0-0         0-1         Amay:         1-1           Mame:         1-1         1-0         0-0         0-1         1-1         0-1           Mame:         1-1         0-0         0-0         1-1         0-1         1-1         0-1           Mome:         1-1         0-0         0-0         1-1         0-0         0-1         1-1         0-0           Mame:         1-2         0-0         1-1         0-0										
Aver.         13         0-0         1-0         1-3         0-0           Neutral:         3-0         0+1         3-1         0-0           Vs. #8         Overall: 7-4         UMass: 2-0         UM: 1-0         UK: 4-1         ARK: 0-3           Mome:         4-1         0-0         0-0         2-1         0-1           Neutral:         2-2         0-0         0-0         2-1         0-1           Neutral:         2-2         0-0         0-0         2-1         0-1           Neutral:         2-2         0-0         1-0         1-0         0-0           Neutral:         2-2         0-0         1-0         1-0         0-0           Mary:         1-2         1-0         1-0         1-0         0-0           Mary:         0-3         0-0         0-0         0-0         0-0           Neutral:         2-1         1-0         0-1         0-0         0-0           Mary:         0-3         0-0         1-0         0-0         0-0         0-0           Nutral:         2-1         1-0         0-0         0-0         0-0         0-0           Nary:         1-0 <t< td=""><th>As #7</th><th>: 0-0</th><td></td><td></td><td></td><td>: 0-1</td><td>UMass:</td><td></td><td>Overall</td><td>Vs. #7</td></t<>	As #7	: 0-0				: 0-1	UMass:		Overall	Vs. #7
Vs. #8       Overall: 7-4 Home: 4-1 Mary: 1-1       UMass: 2-0 FO       UM: 1-0 Home: 1-0       UK: 4-1 FO       ARK: 0-3 FO         Vs. #9       Overall: 6-9 Mame: 1-1 Mary: 1-2       UMass: 0-0 FO       UMass: 0-0 FO		0-0	3	1-3	0-0	0-0		1-3	Away:	
Home:         41         10         10         20         01           Meutral:         22         00         00         21         01           Neutral:         22         00         00         21         01           Neutral:         22         00         01         23         UK: 46         ARK: 00           Home:         12         00         11         01         00         00         00           Vs. #10         Overall: 42         UMass: 2-0         UM: 1-0         UK: 1-2         ARK: 0-0           Home:         12         10         00         00         00         00         00           Vs. #11         Overall: 4-8         UMass: 1-2         UM: 1-4         UK: 2-2         ARK: 0-0           Maray:         03         02         01         00         00         00           Vs. #12         Overall: 8-4         UMass: 1-0         UK: 4-0         ARK: 1-0         ArK: 1-0           Home:         24         10         00         00         30         00           Vs. #13         Overall: 8-4         UMass: 1-1         UM: 2-2         ArK: 1-0         ArK: 1-0           Home:	As #8						UMass:	: 7-4		Vs. #8
Neutral:         22         0.0         0.0         21         0.1           Vs. #9         Overall:         6.9         UMass:         0.0         0.0         1.1         0.1         0.0           Mome:         1.2         0.0         1.1         0.1         0.1         0.0         0.0         1.1         0.1         0.0         0.0         1.1         0.1         0.0		0-1	0	2-0	1-0	1-0		4-1	Home:	
Home:         FI         0.0         H         0.0         H         0.0           Meutral:         4.6         0.0         H2         3.4         0.0           Neutral:         4.6         0.0         H2         3.4         0.0           Vs. #10         Overall:         4.2         UMass:         2.0         UM:         1.0         UK:         1.2         ARK:         0.0           Mame:         1.0         0.0	1. 40	0-1	-1	2-i	0-0	0-0	m	2-2	Neutral:	и. До
Neutral:         4-6         0-0         1-2         3-4         0-0           Vs. #10         Overall:         4-2         UMass:         2-0         UM:         1-0         UK:         1-2         ARK:         0-0           Mame:         1-2         1-0         0-0	As #9						UMass:			VS. #9
Vs. #10       Overall: 4-2       UMass: 2-0       UM: 1-0       UK: 1-2       ARK: 0-0         Home:       3-0       1-0       1-0       1-0       1-0       0-0       0-0         Neutral:       0-0       0-0       0-0       0-0       0-0       0-0       0-0         Ws. #11       Overall: 4-8       UMass: 1-2       UM: 1-4       UK: 2-2       ARK: 0-0         Home:       2-4       1-0       0-1       1-0       0-0       0-0       0-0         May:       0-3       0-2       0-1       0-0       0-0       0-0       0-0         Vs. #12       Overall: 6-0       UMass: 1-0       UM: 0-0       UK: 4-0       ARK: 1-0       0-0         Mome:       3-0       0-0       0-0       0-0       0-0       0-0       0-0         Ys. #13       Overall: 8-4       UMass: 1-1       UM: 0-3       UK: 2-2       ARK: 1-0       0-0         Mome:       3-0       0-0 <th></th> <th></th> <td></td> <td></td> <td></td> <td></td> <td></td> <td></td> <td></td> <td></td>										
Away:         F2         F0         00	As #10					: 2-0	UMass:	l: 4-2	Overall	Vs. #10
Vs. #11         Overall: 4-8 Home:         UMass: 1-2 0         UM: 1-4 0         UK: 2-2 12         ARK: 0-0 00 00           Marg:         0-3 Neutral:         2         0-1         12         12         0-0 0           Vs. #12         Overall: 6-0 Marg:         UMass: 1-0 0         UM: 0-0 0         UK: 4-0 00         ARK: 0-0 0           Mome:         20         0-0 0         0-0         UK: 4-0 00         ARK: 0-0 0           Marg:         1-0 0         0-0         0-0         UK: 4-0 0-0         ARK: 0-0 0-0           Marg:         1-1 0         0-0         3-0 0-0         0-0         3-0 0-0           Vs. #13         Overall: 8-4 Marg:         UMass: 1-1 0-0         UM: 0-1 0-0         UK: 7-0 0-0         ARK: 0-0 0-0           Marg:         1-1 0-0         0-0 0-0         0-0         0-0 0-0         0-0 0-0         0-0 0-0           Vs. #14         Overall: 5-4 Marg:         UMass: 0-0 0-0         UM: 2-2 0-0         UK: 2-2 0-0         ARK: 1-0 0-0           Marg:         1-1 0-0         0-0 0-0         1-1 0-0         1-0 0-0         0-0 0-0           Vs. #15         Overall: 5-3 0         UMass: 0-0 0-0         UK: 2-2 0-0         ARK: 0-0 0-0           Marg:         1-1 0-0         0-		0-0	-2	0-2	0-0	1-0		1-2	Away:	
Home: $24$ $0.0$ $12$ $12$ $0.0$ Away: $0.3$ $0.2$ $0.1$ $0.0$ $0.0$ Neutral: $21$ $1.0$ $0.1$ $0.0$ $0.0$ Neutral: $21$ $1.0$ $0.1$ $0.0$ $0.0$ $0.0$ Ys.         #12         Overall: $6.4$ UMass: $1.0$ $0.0$ $0.0$ $0.0$ $0.0$ Ys.         #13         Overall: $8.4$ UMass: $1.1$ $0.0$ $0.1$ $0.0$ $2.0$ $0.0$ Ys.         #14 $0.0$ $0.1$ $1.0$ $0.0$ $2.0$ $0.0$ Neutral: $4.2$ $1.0$ $0.2$ $2.0$ $0.0$ $0.0$ $0.0$ Mawy: $1.3$ $0.2$ $0.1$ $0.0$ $0.0$ $0.0$ Westal: $2.2$ $0.0$ $0.0$ $0.0$ $0.0$ $0.0$ Westal: $1.0$ $0.0$ $0.0$	As #11						UMass	0-0 1:4-8	Neutral: Overall	Vs. #11
Neutral: $21$ $1-0$ $0-1$ $1-0$ $0-0$ Vs. #12         Overall: $6-0$ UMass: $1-0$ $00$ $0.0$		0-0	2	1-2	1-2	0-0		2-4	Home:	
Home:         2-0         1-0         0-0         1-0         0-0         0-0           Meutral:         3-0         0-0         0-0         0-0         3-0         0-0           Neutral:         3-0         0-0         0-0         3-0         0-0           Meutral:         3-0         0-0         3-0         0-0           Maray:         1-1         0-0         3-0         0-0           Maray:         1-1         0-0         0-1         1-0         0-0           Maray:         1-1         0-0         0-1         1-0         0-0           Maray:         1-3         0-2         0-1         1-0         0-0           Maray:         1-3         0-2         0-1         1-0         0-0           Maray:         1-3         0-2         0-1         1-1         0-0           Statfal         Overall: 5-4         UMass: 0-0         UM: 2-2         UK: 2-2         ARK: 1-0           Maray:         1-1         0-0         1-1         1-1         0-0           Vs. #16         Overall: 5-3         UMass: 0-1         UM: 1-0         UK: 4-2         ARK: 0-0           Maray:         1-0		0-0	0	1-0	0-1	1-0	1114	2-1	Neutral:	Vo #40
Neutral:         3-0         0-0         0-0         3-0         0-0           Ys. #13         Overall:         8-4         UMass:         1-1         UW:         0-3         0K:         0-0           Mome:         3-1         0-1         0-0         3-0         0-0           Neutral:         4-2         1-0         0-2         3-0         0-0           Vs. #14         Overall:         4-6         UMass:         1-3         0-1         UK:         2-2         ARK:         1-0           Home:         0-0 <td< th=""><th>As #12</th><th>0-0</th><th>0</th><th>1-0</th><th>0-0</th><th>1-0</th><th>UMass</th><th>2-0</th><th>Home:</th><th>vs. #12</th></td<>	As #12	0-0	0	1-0	0-0	1-0	UMass	2-0	Home:	vs. #12
Ys. #13       Overall: 8-4 Home: 3-1 Away: F1       UMass: 1-1 0-1       UM: 0-3 0-0       UK: 7-0 3-0       ARK: 0-0 0-0         Neutral: 4-2       1-0       0-1 0-2       3-0       0-0         Neutral: 4-2       1-0       0-2       3-0       0-0         May: F1       0-0       0-1       00       1-0       0-0         Mamay: F1       0-0       0-0       0-0       0-0       0-0         Mamay: F3       0-2       0-1       1-0       0-0       0-0         Vs. #15       Overall: 5-4       UMass: 0-0       UM: 2-2       UK: 2-2       ARK: 1-0         Home: 2-2       0-0       0-1       1-1       1-0       0-0         Neutral: 2-1       0-0       1-0       1-1       1-0       0-0         Neutral: 2-2       0-1       1-0       0-0       1-0       0-0         Neutral: 2-2       0-1       1-0       1-1       0-0       0-0         Nawy: F1       0-0       0-0       0-0       1-0       0-0       0-0         Neutral: 2-2       0-1       1-0       1-0       0-0       0-0       0-0       0-0       0-0       0-0       0-0       0-0       0-0       0-0 </th <th></th>										
Away:         FI         0-0         0-1         FO         0-0           Neutral:         4-2         FO         0-2         3-0         0-0           Ys.         #14         Overall:         4-6         UMass:         1-3         0-1         UK:         2-2         ARK:         1-0           Home:         0-0 <t< th=""><th>As #13</th><th>: 0-0</th><th>O ARK</th><th>UK: 7-(</th><th>UM: 0-3</th><th>: 1-1</th><th>UMass</th><th>: 8-4</th><th>Overall</th><th>Vs. #13</th></t<>	As #13	: 0-0	O ARK	UK: 7-(	UM: 0-3	: 1-1	UMass	: 8-4	Overall	Vs. #13
Vs. #14       Overall: 4-6 Home:       UMass: 1-3 0-0       UM: 0-1 0-0       UK: 2-2 0-0       ARK: 1-0 0-0         Mamay:       1-3 Neutral:       3-3 1-1       0-2 0-1       0-1 0-0       1-0       0-0 0-0         Vs. #15       Overall:       5-4 Mamay:       UMass:       0-0 0-1       1-1 0-0       0-0 1-2       0-1 1-0         Vs. #15       Overall:       5-3 Mamay:       UMass:       0-0 0-0       1-1 0-0       0-0 0-0       0-1 1-0       0-0 0-0         Vs. #16       Overall:       5-3 Mamay:       UMass:       0-0 0-0       1-0 0-0       0-0 0-0       0-0 1-0       0-0 0-0         Vs. #16       Overall:       5-3 Mamay:       UMass:       0-0 0-0       0-0 0-0       2-1 0-0       0-0 0-0		0-0	0	1-0	0-1	0-0		1-1	Away:	
Home:         0-0         0-0         0-0         0-0         0-0 $Away:$ 1-3         0-2         0-1         H0         0-0           Neutral:         3-3         1-1         0-0         1-0         0-0           Neutral:         3-3         1-1         0-0         1K: 2-2 $ARK:$ 1-0           Home:         2-2         0-0         1-1         0-0         1-0         1-0           Home:         2-2         0-0         1-1         0-0         1-0         0-0           Maway:         1-1         0-0         1-1         0-0         0-0         0-0           Maway:         1-2         0-0         0-0         1-0         1-1         0-0           Maway:         1-1         0-0         0-0         0-0         1-0         0-0           Maway:         2-2         0-1         1-0         1-1         0-0         0-0           Startal:         1-1         0-0         0-0         1-1         0-0         0-0           Maway:         1-1         0-0         0-0         1-1         0-0         0-0           Vs. #17         Overall: 5-4	As #14						UMass		Overall	Vs. #14
Neutral:         3-3         H         0-0         1-2         1-0           Ys. #15         Overall:         5-4         UMass:         0-0         0-1         1-1         1-0           Home:         2-2         UK:         2-2         UK:         2-2         ARK:         1-0           Amay:         1-1         0-0         1-1         0-0         1-0         0-0           Vs. #16         Overall:         5-3         UMass:         0-1         UM:         1-0         0-0           Home:         1-0         0-0         0-0         1-0         1-0         0-0           Mawy:         2-1         0-0         0-0         0-1         1-0         0-0           Mawy:         2-1         0-0         0-0         1-1         0-0         0-0           Mawy:         2-1         0-0         0-0         1-1         0-0         0-0           Mawy:         2-1         0-0         0-0         1-1         0-0         0-0           Kutral:         2-2         0-0         0-0         0-0         1-1         0-0           Mawy:         1-1         0-0         0-0         0-0         0-	na #14	0-0	-0	0-0	0-0	0-0		0-0	Home:	
Home:         22         0-0         0-1         H-1         1-0           Away:         H         0-0         H         0-0		1-0	2	1-2	0-0	1-1	Illiance	3-3	Neutral:	Vo #1F
Neutral: $2-1$ $0-0$ $1-0$ $1-1$ $0-0$ Ys. #16         Overall: $5-3$ UMass: $0-1$ $0.11$ $10$ $0.14$ $2-0$ $0-0$ $0-0$ $1-0$ $0.14$ $2-2$ $0-0$ $0-0$ $1-0$ $0.14$ $2-2$ $0-0$ $0-0$ $1-0$ $0-0$	As #15	1-0	-1	1-1	0-1	0-0	UMdSS:	2-2	Home:	vs. #13
Vs. #16         Overall: 5-3         UMass: 0-1         UM: 1-0         UK: 4-2         ARK: 0-0           Home:         1-0         0-0         0-0         1-0         0-0           Marg:         2-1         0-0         0-0         1-0         1-0         0-0           Neutral:         2-2         0-1         1-0         1-1         0-0         0-0           Ys. #17         Overall: 4-1         UMass: 0-0         UM: 1-0         UK: 3-1         ARK: 0-0           Mome:         1-0         0-0         1-0         0-1         0-0         0-0           Neutral:         2-0         0-0         0-0         0-0         1-0         0-0           Vs. #18         Overall: 3-4         UMass: 0-0         UM: 3-4         ARK: 0-0         0-0           Mary:         1-1         0-0         0-0         0-0         0-0         2-0         0-0           Meutral:         0-1         0-0         0-0         0-0         2-3         0-0           Meme:         0-1         0-0         0-0         0-0         2-3         0-0           Meme:         0-1         0-0         0-0         0-0         0-0         0-0										
Away:         21         0-0         0-0         21         0-0           Neutral:         22         0-1         1-0         1+1         0-0           Neutral:         22         0-1         1-0         UK: 31         ARK: 0-0           Home:         1-0         0-0         1-0         0-0         0-0         0-0           Amay:         1-1         0-0         0-0         1-0         0-0         0-0           May:         1-1         0-0         0-0         1-0         0-0         0-0           Vs. #18         Overall: 3-4         UMass: 0-0         UM: 0-0         UK: 3-4         ARK: 0-0           Home:         1-0         0-0         0-0         0-0         1-0         0-0           May:         23         0-0         0-0         23         0-0           May:         0-1         0-0         0-0         0-0         0-0           Mome:         0-1         0-0         0-0         0-0         0-0           Kutral:         0-1         0-0         0-0         0-0         0-0           May:         1-2         0-0         0-1         1-1         ARK: 0-0 <tr< td=""><th>As #16</th><th>: 0-0</th><td>2 ARK</td><td>UK: 4-7</td><td>UM: 1-0</td><td>: 0-1</td><td>UMass:</td><td>l: 5-3</td><td>Overall</td><td>Vs. #16</td></tr<>	As #16	: 0-0	2 ARK	UK: 4-7	UM: 1-0	: 0-1	UMass:	l: 5-3	Overall	Vs. #16
Ys. #17         Overall: 4-1 Home: 1-0 Neutral: 2-0         UMass: 0-0 0-0         UM: 1-0 Home: 1-0 0-0         UM: 3-1 0-0         ARK: 0-0 0-0           Ys. #18         Overall: 3-4 Home: 1-0 Away: 2-3 Neutral: 0-1         UMass: 0-0 0-0         UM: 0-0 0-0         UK: 3-4 0-0         ARK: 0-0 0-0           Ys. #18         Overall: 3-4 Home: 1-0 Neutral: 0-1         UMass: 0-0 0-0         UM: 0-0 0-0         UK: 3-4 0-0         ARK: 0-0 0-0           Ys. #19         Overall: 5-4 Home: 0-1 Neutral: 4-1         UMass: 1-0 0-0         UM: 1-2 0-0         UK: 3-2 0-0         ARK: 0-0 0-0           Ys. #20         Overall: 2-3 Neutral: 4-1         UMass: 0-0 0-0         UM: 1-2 0-0         UK: 3-2 0-0         ARK: 0-0 0-0           Ys. #20         Overall: 2-3 Neutral: 2-2         UMass: 0-0 0-0         UMass: 0-0 0-0         UK: 4-1 0-0         ARK: 0-0 0-0           Ys. #21         Overall: 7-3 Neutral: 3-0         UMass: 3-0 0-0         UK: 4-1 0-0         ARK: 0-0 0-0           Ys. #22         Overall: 6-3 Neutral: 3-0         UMass: 0-0 0-0         UK: 4-1 0-0         ARK: 0-0 0-0           Ys. #22         Overall: 6-3 Neutral: 2-2         UMass: 0-0 0-0         UK: 5-1 0-0         ARK: 0-0 0-0           Ys. #23         Overall: 6-3 Neutral: 2-2         UMass: 1-0 0-0         UK: 5-1 0-0         ARK: 0-0 0-0           Ys. #2		0-0	-1	2-i	0-0	0-0		2-1	Away:	
Home:         1-0         0-0         1-0         0-0         0-0           Away:         F1         0-0         0-0         H1         0-0           Neutral:         2-0         0-0         0-0         H1         0-0           Neutral:         2-0         0-0         0-0         H1         0-0           Kutral:         2-0         0-0         0-0         UM: 3-4         ARK: 0-0           Home:         1-0         0-0         0-0         0-0         0-0           Neutral:         0-1         0-0         0-0         0-0         0-0           Home:         0-1         0-0         0-0         0-1         0-0           Maway:         1-2         0-0         0-1         1-1         0-0           Mame:         0-1         0-0         0-0         0-0         0-0           Maway:         1-2         0-0         0-1         1-1         0-0           Maway:         0-1         0-1         1-1         0-0         0-0           Maway:         0-1         0-0         0-0         0-0         0-0         0-0           Maway:         0-1         0-0         0-0 </td <th>As #17</th> <th></th> <td>-1 ARK</td> <td>UK: 3-</td> <td></td> <td></td> <td>UMass:</td> <td></td> <td></td> <td>Vs. #17</td>	As #17		-1 ARK	UK: 3-			UMass:			Vs. #17
Neutral:         2-0         0-0         0-0         2-0         0-0           Ys. #18         Overall:         3-4         UMass:         0-0         UM:         0-0         UK:         0-0         0-0         1-0         UK:         0-0         0-0         1-0         0-0         0-0         1-0         0-0         0-0         1-0         0-0	ne πil	0-0	-0	0-0	1-0	0-0		1-0	Home:	
Home:         1-0         0-0         0-0         1-0         0-0           Away:         23         0-0         0-0         23         0-0           Neutral:         0-1         0-0         0-0         0-0         0-1         0-0           Neutral:         0-1         0-0         0-0         0-1         0-0         0-0           You         12         0-0         0-1         0-1         0-0         0-0           Away:         12         0-0         0-1         1-1         0-0         0-0           Neutral:         4-1         1-0         1-1         20         0-0         0-0           Vs. #20         Overall: 2-3         UMass: 0-0         UK: 1-2         UK: 1-1         ARK: 0-0           Home:         0-0         0-0         0-0         0-0         0-0         0-0           Away:         0-1         0-0         0-0         0-0         0-0         0-0           Moterial:         2-2         0-0         1-1         1-1         0-0           K210         Overall: 6-3         UMass: 3-0         UM: 0-2         UK: 4-1         ARK: 0-0           More:         3-1         0-0		0-0	0	2-0	0-0	0-0	Meer	2-0	Neutral:	Vo #10
Neutral:         0-1         0-0         0-0         0-1         0-0           Ys. #19         Overall: 5-4         UMass: 1-0         UM: 1-2         UK: 3-2         ARK: 0-0           Mome:         0-1         0-0         0-0         0-1         0-0           Mawy:         1-2         0-0         0-1         1-1         0-0           Neutral:         1-2         0-0         0-1         1-1         0-0           Neutral:         4-1         1-0         1-1         20         0-0           Vs. #20         Overall:         2-3         UMass:         0-0         0-1         1-1         ARK: 0-0           Home:         0-0         0-0         0-0         0-0         0-0         0-0         0-0           Neutral:         22         0-0         1-1         1-1         ARK: 0-0         0-0 <th>As #18</th> <th>0-0</th> <td>0</td> <td>1-0</td> <td>0-0</td> <td>0-0</td> <td>UMdSS:</td> <td>1-0</td> <td>Home:</td> <td>42. #10</td>	As #18	0-0	0	1-0	0-0	0-0	UMdSS:	1-0	Home:	42. #10
Home:         0-1         0-0         0-0         0-1         0-0           Away:         1-2         0-0         0-1         1+1         0-0           Neutral:         4-1         1-0         1+1         2-0         0-0           Neutral:         4-1         1-0         1+1         2-0         0-0           Ys.         #20         Overall:         2-3         UMass:         0-0         UM:         1-2         UK:         1-1         ARK:         0-0           Home:         0-0		0-0	-1			0-0				
Away:         1-2         0-0         0-1         1-1         0-0           Neutral:         4-1         1-0         1-1         20         0-0           Vs.         #20         Overall:         2-3         UMass:         0-0         UM-1         2         UK:         1-1         ARK:         0-0           Home:         0-0         <	As #19	: 0-0			UM: 1-2		UMass:	l: 5-4	Overall	Vs. #19
Vs. #20         Overall: 2-3         UMass: 0-0         UM: 1-2         UK: 1-1         ARK: 0-0           Home:         0-0         0-0         0-0         0-0         0-0         0-0           May:         0-1         0-0         0-1         0-0         0-0         0-0           Neutral:         2-2         0-0         1-1         1-1         0-0         0-0           Ys. #21         Overall: 7-3         UMass: 3-0         UM: 0-2         UK: 4-1         ARK: 0-0           Mome:         3-0         0-0         0-0         0-0         0-0         0-0           Newital:         3-0         2-0         0-0         1-0         0-0         0-0           Vs. #22         Overall: 6-3         UMass: 0-0         1-1         2-0         0-0         0-0           Neutral:         3-1         0-0         1-1         2-0         0		0-0	-1	1-1	0-1	0-0		1-2	Away:	
Home:         0-0         0-0         0-0         0-0         0-0           Away:         0-1         0-0         0-1         0-0         0-0           Neutral:         2-2         0-0         1-1         1-1         0-0           Ys.         #21         Overail:         7-3         UMass:         3-0         UM:         0-2         UK:         4-1         ARK:         0-0           Home:         3-0         0-0         0-0         0-0         0-0         Away:         1-3         1-0         0-2         0-1         0-0           Neutral:         3-0         2-0         0-0         1-1         0-0         1-1         0-0         1-1	As #20						UMass:			Vs. #20
Neutral:         22         00         1-1         1-1         0-0           Vs. #21         Overall:         7-3         UMass:         3-0         UM:         0-2         UK:         4-1         ARK:         0-0           Home:         3-0         0-0         0-0         3-0         0-0         3-0         0-0           Away:         1-3         1-0         0-2         0-1         0-0         0-0           Neutral:         3-0         2-0         0-0         1-0         0-0         0-0           Vs. #22         Overall:         6-3         UMass:         0-0         1-1         2-0         0-0           Home:         3-1         0-0         1-1         2-0         0-0         0-0         0-0           Vs. #22         Overall:         6-3         UMass:         0-0         1-1         2-0         0-0           Mome:         3-1         0-0         1-1         2-0         0-0         0-0         0-0         0-0           Kutral:         2-2         0-0         0-1         2-0         0-0         0-0         0-0         0-0           Vs. #23         Overall:         2-3         UMa	Λ5 <b>π</b> έυ	0-0	-0	0-0	0-0	0-0		0-0	Home:	
Home:         3-0         0-0         0-0         3-0         0-0           Away:         1-3         1-0         0-2         0-1         0-0           Neutral:         3-0         2-0         0-0         1-0         0-0           Vs. #22         Overall:         6-3         UMass:         0-0         UM:         1-2         UK:         5-1         ARK:         0-0           Home:         3-1         0-0         1-1         2-0         0-0         1-0         0-0           Vs. #22         Overall:         2-3         0-0         1-1         2-0         0-0         1-0         0-0           Neutral:         2-2         0-0         0-1         2-1         0-0         0-0         1-0         0-0           Vs. #23         Overall:         2-3         UMass:         1-0         UM:         1-2         ARK:         0-1           Home:         1-0         0-0         0-0         UM:         1-2         ARK:         0-1           Home:         1-2         1-0         0-0         0-0         0-0         0-0		0-0	-1	1-1	1-1	0-0	IlMasor	2-2	Neutral:	Ve #21
Neutral:         3-0         2-0         0-0         1-0         0-0           Vs. #22         Overall:         6-3         UMass:         0-0         UM:         1-2         UK:         5-1         ARK:         0-0           Home:         3-1         0-0         1-1         2-0         0-0           Away:         1-0         0-0         0-1         1-0         0-0           Neutral:         2-2         0-0         0-1         2-1         0-0           Vs. #23         Overall:         2-3         UMass:         1-0         UM:         1-2         ARK:         0-1           Home:         1-0         0-0         0-0         0-0         0-0         0-0         0-0           Away:         1-2         1-0         0-0         0-2         0-0	As #21	0-0	0	3-0	0-0	0-0	UMdSS:	3-0	Home:	¥5. #ZI
Vs. #22         Overall: 6-3 Home:         UMass: 0-0 0.0         UM: 1-2 1.1         UK: 5-1 2.0         ARK: 0-0 0.0           Home:         3-1 Away:         0-0 1.0         0-0 0.0         1-1 0.0         2.0         0-0 0.0           Neutral:         2.2         0.0         0-1         2.1         0-0           Vs. #23         Overall:         2-3         UMass: 1-0         UM: 0-0         UK: 1-2         ARK: 0-1           Home:         1-0         0-0         0-0         0-0         0-0         0-0           Away:         1-2         1-0         0-0         0.2         0-0										
Away:         1-0         0-0         0-0         1-0         0-0           Neutral:         2-2         0-0         0-1         2-1         0-0           Vs. #23         Overall:         2-3         UMass:         1-0         UK:         1-2         ARK:         0-1           Home:         1-0         0-0         0-0         0-0         0-0         0-0           Away:         1-2         1-0         0-0         0-0         2-0         0-0	As #22						UMass:	l: 6-3	Overall	Vs. #22
Vs. #23 Overall: 2-3 UMass: 1-0 UM: 0-0 UK: 1-2 ARK: 0-1 Home: 1-0 0-0 0-0 0-0 0-0 Away: 1-2 1-0 0-0 0-2 0-0		0-0	0	1-0	0-0	0-0		1-0	Away:	
Home: 1-0 0-0 0-0 0-0 <b>0-0</b> Away: 1-2 1-0 0-0 0-2 <b>0-0</b>	As #23						UMass		Overall	Vs. #23
		0-0	-0	0-0	0-0	0-0		1-0	Home:	
		0-1	0	1-0	0-0	0-0	Meer	1-1	Neutral:	Ve #24
Vs. #24 Overall: 2-1 UMass: 0-0 UM: 0-0 UK: 2-1 ARK: 0-0 Home: 1-0 0-0 0-0 1-0 0-0	As #24	0-0	0	1-0	0-0	0-0	UMdSS:	1-0	Home:	vs. #24
Away: 0-1 0-0 0-0 0-1 <b>0-0</b> Neutral: 1-0 0-0 0-0 1-0 <b>0-0</b>		0-0	0			0-0				
Vs. #25 Overall: 4-1 UMass: 1-0 UM: 1-1 UK: 2-0 ARK: 0-0 Home: 4-0 1-0 1-0 2-0 0-0	As #25						UMass:			Vs. #25
Away: 0-1 0-0 0-1 0-0 0-0		0-0	-0	0-0	0-1	0-0		0-1	Away:	
Neutral: 0-0 0-0 0-0 0-0 <b>0-0</b>		0-0	v	0-0	0-0	U-U		U*U	weutral:	

				AP RANI	into)	
<b>TALS</b> JMass	<b>Overall: 621-144</b> Overall: 110-22	Home: 339-23 Home: 41-3	<b>Away:</b> Away:	28-11	Neutral: Neutral:	41-8
JM JK	Overall: 148-25 Overall: 357-94	Home: 85-4 Home: 207-16	Away: Away:	39-7 75-47	Neutral: Neutral:	24-14 75-31
RK	Overall: 6-3	Home: 6-0	Away: UM: 9-1	0-1	Neutral:	0-2
#1	Overall: 110-13 Home: 50-4 Away: 32-4	UMass: 32-4 11-1 12-1	UM: 9-1 5-1 4-0	UK: 69 34 16	1-2	<b>K: 0-0</b> 0-0 0-0
<b>H</b> J	Neutral: 28-5	9-2	0-0	19	-3	0-0
#2	Overall: 63-4 Home: 28-0 Away: 12-1	1-0	JM: 23-1 11-0	UK: 34	-0	<b>K: 0-0</b>
<b>#</b> 2	Neutral: 23-3	1-0 4-0	6-0 6-1	13	-1 -2	0-0 0-0
#3	Overall: 41-4 Home: 27-0	2-0	JM: 16-2 8-0		-0	<b>K: 0-0</b>
	Away: 6-1 Neutral: 8-3	0-0 2-0	4-1 4-1	2		0-0 0-0
#4	Overall: 36-10 Home: 23-2	0-0	JM: 15-2		2-1	<b>K: 0-0</b>
	Away: 6-4 Neutral: 7-4	2-0 2-0	1-0 3-1		-3	0-0 0-0
#5	Overall: 49-6 Home: 24-2	4-1	UM: 18-1 10-0		)-1	<b>K: 0-0</b>
	Away: 10-1 Neutral: 15-3	1-1 5-0	5-0 3-1		-2	0-0 0-0
#6	Overall: 18-8 Home: 9-1	2-0	UM: 2-0 0-0		-1	<b>K: 0-0</b>
	Away: 7-5 Neutral: 2-2	0-1 0-0	2-0 0-0	2		0-0 0-0
#7	Overall: 17-5 Home: 6-0	UMass: 5-1 1-0	UM: 3-0 2-0	<b>UK: 9</b> · 3·	• <b>4 ARI</b> •0	<b>K: 0-0</b>
	Away: 5-0 Neutral: 6-5	1-0 3-1	1-0 0-0	3. 3	4	0-0 0-0
#8	Overall: 40-6 Home: 21-1	4-0	UM: 6-0 2-0		-1	<b>K: 0-0</b>
	Away: 10-3 Neutral: 9-2	4-1 3-1	4-0 0-0	2 6	-2 -1	0-0 0-0
<b>#</b> 9	Overall: 17-3 Home: 9-0	UMass: 5-0 1-0	UM: 3-0 2-0	UK: 9-	• <b>3 AR</b> I •0	<b>K: 0-0</b>
	Away: 5-1 Neutral: 3-2	1-0 3-0	1-0 0-0	3 0	-1 -2	0-0 0-0
#10	Overall: 20-12 Home: 17-3	UMass: 2-1 2-0	UM: 0-0	UK: 18	<b>-11 AR</b> I	<b>K: 0-0</b>
	Away: 2-7 Neutral: 1-2	0-1 0-0	0-0 0-0	2.	-6	0-0 0-0
#11	Overall: 21-6 Home: 10-0	UMass: 5-2 3-0	UM: 5-1 3-0	<b>UK: 11</b>		<b>K: 0-0</b>
	Away: 5-3 Neutral: 6-3	1-1 1-1	1-0 1-1	3	-2 -1	0-0 0-0
#12	Overall: 19-7	UMass: 0-0	UM: 8-3	UK: 11	-4 AR	K: 0-0
	Home: 9-1 Away: 7-2 Neutral: 3-4	0-0 0-0 0-0	5-0 1-0 2-3		-1 -2	0-0 0-0 0-0
#13	Overall: 16-5	UMass: 2-0	UM: 5-1	UK: 9	4 AR	K: 0-0
	Home: 12-0 Away: 2-3 Neutral: 2-2	1-0 1-0 0-0	3-0 0-0 2-1		-0 -3 -1	0-0 0-0 0-0
#14	Overall: 16-4	UMass: 1-1	UM: 4-0	UK: 11	-3 ARI	K: 0-0
	Home: 9-1 Away: 5-2 Neutral: 2-1	0-0 0-0 1-1	2-0 2-0 0-0	3	-1 -2 0	0-0 0-0 0-0
#15	Overall: 12-0	UMass: 0-0	UM: 0-0	UK: 12	-0 AR	K: 0-0
	Home: 5-0 Away: 4-0	0-0 0-0	0-0 0-0	5 4	0	0-0 0-0
#16	Neutral: 3-0 Overall: 20-5		0-0 UM: 3-2	UK: 16		0-0 K: 1-1
	Home: 13-0 Away: 2-4	0-0 0-0	2-0 0-2	2		1-0 0-0
#17	Neutral: 5-1 Overall: 12-8		1-0 UM: 2-1	4 UK: 8	6 ARI	0-1 <b>K: 0-0</b>
	Home: 6-2 Away: 3-4	0-0 0-0	1-0 1-1	2	-2 -3	0-0 0-0
#18	Neutral: 3-2 Overall: 23-6		0-0 UM: 6-1	UK: 14		0-0 <b>K: 1-0</b>
	Home: 13-1 Away: 6-3	0-0 1-0	3-0 3-1	2	-1 -2	1-0 0-0
#19	Neutral: 4-2 Overall: 13-6		0-0 UM: 2-2	UK: 8		0-0 <b>K: 1-1</b>
	Home: 10-0 Away 1-4	1-0 1-2	2-0 0-1		-0 -1	1-0 0-0
#20	Neutral: 2-2 Overall: 14-5	0-0 UMass: 2-0	0-1 UM: 5-1	2 <sup>.</sup> UK: 5 <sup>.</sup>	4 AR	0-1 <b>K: 2-0</b>
	Home: 10-0 Away: 3-3	1-0 0-0	3-0 2-1	4- 1-	-0 -2	2-0 0-0
#21	Neutral: 1-2 Overall: 4-2	1-0 UMass: 0-1	0-0 UM: 0-0	0 <b>UK: 4</b>		0-0 <b>K: 0-0</b>
	Home: 2-0 Away: 1-2	0-0 0-1	0-0 0-0	2.	0 -1	0-0 0-0
#22	Neutral 1-0 Overall: 19-3	0-0 UMass: 7-1	0-0 UM: 4-1	j. UK: 8	0	0-0 <b>K: 0-0</b>
	Home: 12-1 Away: 6-2	4-0 2-1	3-1 1-0	5		0-0 0-0
#23	Neutral: 1-0 Overall: 11-7	1-0	0-0 UM: 2-2		-0	0-0 <b>K: 1-1</b>
	Home: 7-2 Away: 2-3	2-0 0-1	2-1 0-0	2	-1 -1	1-0 0-1
#24	Neutral: 2-2 Overall: 6-4	2-0	0-1 UM: 6-2		-1	0-0 <b>(: 0-0</b>
ar.4	Home: 4-1 Away: 0-1	0-0 0-0	<b>UM. 0-2</b> 4-0 0-0	0	-1 -1	0-0 0-0
#25	Neutral: 2-2 Overall: 4-5	0-0 UMass: 2-1	2-2 UM: 1-1	0 UK: 1-	-0	0-0 K: 0-0
πLJ	Home: 3-1 Away: 0-3	UMd55. 2-1 1-1 0-0	UM. 1-1 1-0 0-0		0	0-0 0-0

	Calin	ari	's Tea	ams in	Top 2	5 Mate	ch-Ups
	Ove	rall: 9	2-70	UMass: 17-9	UM: 12-19	UK: 63-40	ARK: 0-2
	Hom		32-9	4-0	3-3	25-6	0-0
	Awaj Neut		14-24 46-37	4-2 9-7	1-5 8-11	9-16 29-18	0-1 0-1
				ams in			
d	Overa		26-23	UMass: 5-2	UM: 5-5	UK: 16-16	
l	#1 vs T #2 vs T		10-5 5-3	2-2 0-0	0-1 3-1	8-2 2-2	0-0 0-0
	#3 vs 1	Top 10:	3-2	2-0	0-1	1-1	0-0
J	#4 vs 1 #5 vs 1		1-5 5-3	0-0 1-0	1-1 1-1	0-4 3-2	0-0 0-0
l	#5 vs i #6 vs i		1-2	0-0	0-0	1-2	0-0
	#7 vs 1		0-1	0-0	0-0	0-1	0-0
J	#8 vs 1 #9 vs 1		1-0 0-0	0-0 0-0	0-0 0-0	1-0 0-0	0-0 0-0
l		Top 10:	0-2	0-0	0-0	0-2	0-0
J	Ca	lina	ri Ae	/Vs Rai	nkad T	oam a	t VBK
ļ	va	iipa	пи	l və mai	lincu i	caill a	L YWW
	AS RAN	KED T	EAM:	6-3	H: 6-0	A: 0-1	N: 0-2
	VS RANI	KED T	EAM:	3-7	H: 1-3	A: 1-3	N: 1-1
ļ	RANK: A	D/rn/	L L L				
	ARK	OPP	OPPONEI	ит	DAT		RESULT
J	16/16		LIPSCOM		11/0		W 76 60
ų	16/16	8/8	vs Baylor		11/0		L 67 72
	18/21		TROY	(buildo)	11/13		W 65 49
	20/24		PACIFIC		11/18		W 91 72
ļ	20/24		LITTLE RO	DCK	11/22		W 79 67
	19/21		MARYLAN	D EASTERN SH	IORE 11/25	5/24	W 109 35
	19/21			s (Kansas City			L 77 90
		14/14		jan (NYC/Jimm			W 89 87
	23/rv		OAKLAND		12/3		W 92 62
	23/rv	1/1	at Tenne			4/25	L 52 76
l		23/22	OLE MISS			8/25	L 66 73
	rv/rv	8/8	FLORIDA		01/1		L 63 71
		12/12	at Kentu			1/25	W 89 79
		3/3	ALABAMA			18/25	L 81 84
d		0.10	1.7				
ļ		8/9	at Texas		02/1		L 61 69
		1/1	at Aubur	n	02/1	9/25	L 60 67
				n	02/1		

## **Active Coaches Record as AP Top-Ranked Coach** Thru 12/01/24

			Thru 12/01/24		
		Schools)			Records
1.	John (	alipari (U	Mass, UM, UK, A	RK)	110-13
2.	Mark F	w (Gonzag	a)		68-8
3.	Bill Sel	(Kansas)			60-13
4.	Thad M	atta (Ohio	State, Butler)		22-3
5.		Sampson (H			17-4
6.		rley (UCon			16-1
		rew (Baylo			16-4
8.		o (Michiga			15-5
		inter (Puro			15-6
10.	Sean M	iller (Arizo	na)		12-1
CA	LIPARI	MILESTO	NE ON-COURT CO	)LLEGIA	TE WINS
	ERALL				
		8 SOUT	HERN CONNECTICUT		84-61
100			LE (A10 Championshi	p)	69-61
200	01/06/	)1 at Ho	ouston		86-78
300			Louisville		85-68
400					97-71
500			LORIDA		76-68
600			5 Kansas (Indianapoli	S)	72-40
700			OIS-CHICAGO		107-73
800	01/25/	Z MI22	ISSIPPI STATE		(OT) 82-74
#1 a	t UMass:		ONNECTICUT • Amherst, Mass.	11/26/88	84-61
#1 a	t UM:	vs Miami (OH	l)	11/23/00	60-59
#1 a	t UK:	SAM HOUST	Puerto Rico Shootout	11/19/09	102-92
#10	t on.	GM1 at UK • R		11/17/07	102 72
#1 al	ARK:	LIPSCOMB GM1 at ARK •	Bud Walton Arena	11/06/24	76-60
AT	ARKAI				
1	11/06/2	4 LIPSO	СОМВ		76-60

	GALIPARI
	IAL PLAYER OF THE YEAR4
UMASS	1
1996	Marcus Camby AP, UPI, USBWA, Wooden, Naismith, NABC,
KENTUC	Rupp, Basketball Times, Sporting News, CBS
2010	John Wall
2012	Adolph Rupp, Yahoo!, Rivals
2012	Anthony Davis Adolph Rupp, AP, CBS, Basketball Times,
2022	Naismith, Sporting News, USBWA, Wooden Oscar Tshiebwe
LULL	AP, CBS, College Hoops Today, NABC,
	Naismith, Sporting News, The Athletic, Field of 68, USBWA, USA Today, Wooden
MEMPH	VAL FRESHMAN OF THE YEAR2
2009	Tyreke Evans
KENTUC	USBWA , CBS, ESPN, Fox, Sporting News
2024	Reed Sheppard
	USBWA, NABC, CBS, SI
	IERICANS 25
UMASS 1994	Lou Roe
1774	Sporting News (2), Basketball Weekly (2)
1995	NABC (3) Lou Roe
	Wooden (1), Sporting News (1) AP (2), USBWA (2), NABC (2), UPI (2)
	Basketball Times (2)
1996	Marcus Camby AP (1), USBWA (1), Wooden, NABC (1), UPI (1)
	Basketball Times (1), Basketball Weekly (1)
2002	IS 8 Dajuan Wagner
	AP (HM)
2003	Chris Masse Fox (3), CNNSI (HM)
2004	Antonio Burks
2006	AP (HM) Rodney Carney
2007	USBWA (2), ESPN (2) Chris Douglas-Roberts
	AP (HM)
2008	Chris Douglas-Roberts Wooden, USBWA (1), AP (1), NABC (1), ESPN (1)
	Sporting News (1), Basketball Times (2)
	Derrick Rose Wooden, AP (3), NABC (3), Basketball Times (3)
2009	Tyreke Evans CBS (3), SI (3), AP (HM)
KENTUC	
2010	DeMarcus Cousins AP (1), NABC (2), USBWA (2), SN (2)
	John Wall
2012	AP (1), NABC (1), USBWA (1), SN (1) Anthony Davis
LUIL	AP (1), NABC (1), USBWA (1), SN (1)
	Michael Kidd-Gilchrist USBWA (2), SN (2), AP (3), NABC (3)
2014	Julius Randle
2015	AP (3), NABC (3) Willie Cauley-Stein
	AP (1), NABC (1), USBWA (1), SN (1)
	Karl-Anthony Towns AP (2), NABC (2), SN (3)
2016	Jamal Murray AP (3)
	Tyler Ulis
2017	AP (1), SN (1), USBWA (2), NABC (2) Malik Monk
	SN (2), USBWA (2), NABC (2), AP (2)
2019	PJ Washington SN (3), USBWA (3), NABC (3), AP (3)
2022	Oscar Tshiebwe
2023	SN (1) , USBWA (1), NABC (1), AP (1) Oscar Tshiebwe
	SN (3), USBWA (2), NABC (2), AP (2)
2024	Antonio Reeves SN (3)
COCIE	
	A ACADEMIC ALL-AMERICA
-	

CONFERENCE PLAYER OF THE YEAR		
UMASS 1992 Harper Williams	<u>3</u> <u>UMAS</u> 1989	)
1995 Lou Roe 1996 Marcus Camby	1990	)
MEMPHIS	<b>3</b> 1991	
2004 Antonio Burks 2006 Rodney Carney	1992	,
2006 Rodney Carney 2008 Chris Douglas-Roberts		
KENTUCKY 2010 John Wall Coaches	<u>6</u> 1993 AP	
2012 Anthony Davis Coaches	AP 1004	
2016 Tyler Ulis Coaches 2017 Malik Monk	AP 1994 AP	ł
2020 Immanuel Quickley Coaches 2022 Oscar Tshiebwe Coaches	AP 1995	
		)
CONF. FROSH/NEWCOMER OF THE YEAR UMASS	20	
1989 Jim McCoy Fresh 1994 Marcus Camby Freshman & Newco	man 1996	•
MEMPHIS	0	
2002 Dajuan Wagner Fresh 2004 Sean Bankes Fresh		
2005 Darius Washington Fresh		HI
2006 Shawne Williams Fresh		_
2008 Derrick Rose Fresh	man 2002	2
2009 Tyreke Evans Fresh		
KENTUCKÝ (Coaches - Frosh • AP - Newcomer)	<b>12</b> 2003	3
2010 DeMarcus Cousins Coa 2010 John Wall	ches AP 2004	4
2011 Terrence Jones Coaches		
2012 Anthony Davis Coaches		5
2013Nerlens NoelCoaches2014Julius RandleCoaches	/ AP / AP 2006	ć
2014         Julius Randle         Coaches           2015         Karl-Anthony Towns         Coaches           2017         Malik Monk         Coaches	/ AP 2000	0
2017 Malik Monk Coaches	/ AP	
2018 Kevin Knox Coa	ches 2007	7
2019 Tyler Herro 2019 Keldon Johnson Coa	AP ches	
	ches 2008	В
CONFERENCE SIXTH MAN OF THE YEAR	7	
UMASS (A10 Did Not Select a Sixth Man of the Ye MEMPHIS	<u>ar)</u> 2009	9
2007 Jeremy Hunt		
2009 Wesley Witherspoon	5 KENTU	n
KENTUCKY           2012         Darius Miller         Coal	5 KENII ches 2010	
	ches	
2015 Devin Booker Coa	ches	
	ches 2011 ches	
	2012	
CONFERENCE DEFENSIVE PLAYER OF THE YEAR UMASS (A10 Did Not Select a Defensive POY)	9	
MEMPHIS	3	
2007 Joey Dorsey	2013	
2008 Joey Dorsey 2009 Antonio Anderson	2014	ŗ
KENTUCKY	<b>6</b> 2015	,
2010 John Wall Coache		
2012 Anthony Davis Coache 2016 Tyler Ulis Coache		
2016 Tyler Ulis Coache 2017 Malik Monk	AP 2016	,
2020 Immanuel Quickley Coa	ches	
2022 Oscar Tshiebwe Coache	s/AP 2017	
	2018	,
	2010	)
	2019	)
	2020	)
	2022	2
	2023	3

							HONORS
DNAL PLAYER OF THE YEAR 4	CONFERENCE PLAYER OF THE UMASS	E YEAR 12 3	ALL-COI Umass	NFERENCE	••••••		CONFERENCE ALL-DEFENSIVE TEAM UMASS (A10 Did Not Select an All-Defensive Te
6 Marcus Camby AP, UPI, USBWA, Wooden, Naismith, NABC,	1992 Harper Williams	<b>`</b>	1989	Jim McCoy		3rd	MEMPHIS (C-USA Started Team in 2007)
Rupp, Basketball Times, Sporting News, CBS	1995 Lou Roe 1996 Marcus Camby			Jim McCoy William Herndon		1st 3rd	2007 Antonio Anderson Joey Dorsey
UCKY 3	MEMPHIS	3	1991	Jim McCoy		1st	2008 Antonio Anderson
O John Wall Adolph Rupp, Yahoo!, Rivals	2004 Antonio Burks			Harper Williams		3rd	Joey Dorsey
2 Anthony Davis	2006 Rodney Carney 2008 Chris Douglas-Roberts	c.		Jim McCoy Harper Williams		1st 1st	2009 Antonio Anderson Robert Dozier
Adolph Rupp, AP, CBS, Basketball Times, Naismith, Sporting News, USBWA, Wooden	KENTUCKY	6		Lou Roe			KENTUCKY
2 Oscar Tshiebwe	2010 John Wall	Coaches AP		Harper Williams		1st	2010 Patrick Patterson
AP, CBS, College Hoops Today, NABC, Naismith, Sporting News, The Athletic,	2012 Anthony Davis 2016 Tyler Ulis	Coaches AP Coaches AP		Tony Barbee Lou Roe		2nd 1st	2011 DeAndre Liggins 2012 Anthony Davis
Field of 68, USBWA, USA Today, Wooden	2017 Malik Monk	AP		Marcus Camby		3rd	Michael Kidd-Gilchrist
NAL FRESHMAN OF THE YEAR2	2020 Immanuel Quickley	Coaches		Mike Williams		3rd	2013 Nerlens Noel
HIS 1	2022 Oscar Tshiebwe	Coaches AP		Marcus Camby Lou Roe		1st 1st	2014 Willie Cauley-Stein 2015 Willie Cauley-Stein
9 Tyreke Evans	CONF. FROSH/NEWCOMER OF	THE YEAR 20		Donta Bright		2nd	2016 Tyler Ulis
USBWA , CBS, ESPN, Fox, Sporting News	UMASS	2		Derek Kellog		2nd	2019 Ashton Hagans
4 Reed Sheppard	1989 Jim McCoy 1994 Marcus Camby F	Freshman Freshman & Newcomer		Marcus Camby Donta Bright		1st 1st	2020 Ashton Hagans Nick Richards
USBWA, NABC, CBS, SI	MEMPHIS	6		Edgar Pailla		2nd	2021 Isaiah Jackson
MERICANS 25	2002 Dajuan Wagner	Freshman		Carmelo Travieso		2nd	2022 Oscar Tshiebwe
S 3	2004 Sean Bankes 2005 Darius Washington	Freshman Freshman	MEMPHI	Dana Dingle <b>S</b>		3rd <b>22</b>	CONFERENCE ALL-ROOKIE/FRESHMAN TEAM .
Lou Roe Sporting News (2), Basketball Weekly (2)	2006 Shawne Williams	Freshman	2001	Kelly Wise		1st	CONFERENCE ALL-KOURIE/FRESHMAN TEAM . UMASS
Sporting news (2), Basketdall Weekly (2) NABC (3)	2008 Derrick Rose	Freshman	2002	Dajuan Wagner		1st	1990 Tony Barbee
Lou Roe	2009 Tyreke Evans KENTUCKY (Coaches - Frosh	Freshman • AP - Newcomer) 12		Kelly Wise Chris Massie		1st 1st	Harper Williams
Wooden (1), Sporting News (1) AP (2), USBWA (2), NABC (2), UPI (2)	2010 DeMarcus Cousins	Coaches		Antonio Burks		3rd	1992 Lou Roe 1993 Dana Dingle
Basketball Times (2)	2010 John Wall	AP		Sean Banks		1st	1994 Marcus Camby
Marcus Camby AP (1), USBWA (1), Wooden, NABC (1), UPI (1)	2011 Terrence Jones 2012 Anthony Davis	Coaches / AP Coaches / AP		Antonio Burks Rodney Carney		1st 2nd	1995 Derek Kellogg 1996 Gary Lumpkin
Basketball Times (1), Basketball Weekly (1)	2013 Nerlens Noel	Coaches / AP		Darius Washington Jr.			MEMPHIS
HIS 8 2 Dajuan Wagner	2014 Julius Randle	Coaches / AP		Rodney Carney		1st	2001 Scooter McFadgon
AP (HM)	2015 Karl-Anthony Towns 2017 Malik Monk	Coaches / AP Coaches / AP		Darius Washington Jr. Shawne Williams		1st 3rd	2002 Dajuan Wagner
3 Chris Masse Fox (3), CNNSI (HM)	2018 Kevin Knox	Coaches		Joey Dorsey		1st	2003 Rodney Carney 2004 Sean Banks
Antonio Burks	2019 Tyler Herro	AP		Chris Douglas-Roberts		1st	2005 Joey Dorsey
AP (HM)	2019 Keldon Johnson 2024 Reed Sheppard	Coaches Coaches		Jeremy Hunt Chris Douglas-Roberts		2nd 1st	Darius Washington
5 Rodney Carney USBWA (2), ESPN (2)	Lot need slieppard	CUACINES		Derrick Rose		1st	2006 Chris Douglas-Roberts Shawne Williams
Chris Douglas-Roberts	CONFERENCE SIXTH MAN OF			Joey Dorsey		2nd	2008 Derrick Rose
AP (HM) 3 Chris Douglas-Roberts	UMASS (A10 Did Not Select MEMPHIS	a Sixth Man of the Year)		Robert Dozier Tyreke Evans		3rd 1st	2009 Tyreke Evans KENTIICKY
Wooden, USBWA (1), AP (1), NABC (1), ESPN (1)	2007 Jeremy Hunt	2		Antonio Anderson		2nd	2010 Eric Bledsoe
Sporting News (1), Basketball Times (2) Derrick Rose	2009 Wesley Witherspoon			Robert Dozier		2nd	DeMarcus Cousins
Wooden, AP (3), NABC (3), Basketball Times (3)	2012 Darius Millor	<u> </u>	2010	<b>KY</b> DeMarcus Cousins	1st Coaches 1st	<b>36</b> t AP	John Wall 2011 – Brandon Knight
7 Tyreke Evans	2012 Darius Miller 2013 Kyle Wiltjer	Coaches Coaches		Patrick Patterson	1st Coaches 2nd		2011 Brandon Knight Terrence Jones
ĊBS (3), SI (3), AP (HM) ICKY 14	2015 Devin Booker	Coaches		John Wall	1st Coaches 1st	t AP	Doron Lamb
DeMarcus Cousins	2023 Antonio Reeves	Coaches		Terrence Jones Brandon Knight	1st Coaches 1st 1st Coaches 2nd	t AP 1 AP	2012 Anthony Davis
AP (1), NABC (2), USBWA (2), SN (2) John Wall	2024 Rob Dillingham	Coaches	2012	Anthony Davis	1st Coaches 1st	t AP	Michael Kidd-Gilchrist 2013 Willie Cauley-Stein
AP (1), NABC (1), USBWA (1), SN (1)	<b>CONFERENCE DEFENSIVE PLAY</b>			Michael Kidd-Gilchrist	1st Coaches 1st	t AP	Archie Goodwin
Anthony Davis		ct a Defensive POY)		Terrence Jones Doron Lamb	2nd Coaches 2nd 2nd Coaches	1 AP	Nerlens Noel
AP (1), NABC (1), USBWA (1), SN (1) Michael Kidd-Gilchrist	2007 Joey Dorsey	3		Nerlens Noel		t AP	Alex Poythress 2014 Julius Randle
USBWA (2), SN (2), AP (3), NABC (3)	2008 Joey Dorsey		2014	Julius Randle	1st Coaches 1st	t AP	James Young
Julius Randle AP (3), NABC (3)	2009 Antonio Anderson	,		James Young Willie Cauley-Stein	2nd Coaches 1st Coaches 1st	t AP	2015 Devin Booker
Willie Cauley-Stein	2010 John Wall	Coaches/AP		Karl-Anthony Towns	1st Coaches 1st	t AP	Trey Lyles Karl-Anthony Towns
AP (1), NABC (1), USBWA (1), SN (1) Karl-Anthony Towns	2012 Anthony Davis	Coaches/AP		Aaron Harrison	2nd Coaches 2nd		Tyler Ulis
AP (2), NABC (2), SN (3)	2016 Tyler Ulis	Coaches/AP		Devin Booker Jamal Murray	2nd Coaches 1st Coaches 1st	t AP	2016 Jamal Murray 2017 Ram Adebayo
Jamal Murray	2017 Malik Monk 2020 Immanuel Quickley	AP Coaches		Tyler Ulis		t AP	2017 Bam Adebayo De'Aaron Fox
AP (3) Tyler Ulis	2022 Oscar Tshiebwe	Coaches/AP	2017	De'Aaron Fox	1st Coaches 1st	t AP	Malik Monk
ÁP (1), SN (1), USBWA (2), NABC (2)				Malik Monk Bam Adebayo	1st Coaches 1s 2nd Coaches 2nd	tAP 1 AP	2018 Shai Gilgeous-Alexander
Malik Monk SN (2), USBWA (2), NABC (2), AP (2)				Kevin Knox	1st Coaches		Kevin Knox 2019 Tyler Herro
PJ Washington				Shai Gilgeous-Alexander	2nd Coaches		Keldon Johnson
SN (3), USBWA (3), NABC (3), AP (3) Oscar Tshiebwe				PJ Washington Tyler Herro	1st Coaches 1st 2nd Coaches	t AP	2020 Tyrese Maxey
SN (1) , USBWA (1), NABC (1), AP (1)				Keldon Johnson	2nd Coaches 2nd Coaches		2021 Isaiah Jackson 2022 TyTy Washington Jr.
Oscar Tshiebwe			2020	Nick Richards	1st Coaches 1st	t AP	2023 Chris Livingston
SN (3), USBWA (2), NABC (2), AP (2) Antonio Reeves				Immanuel Quickley Tyrese Maxey	1st Coaches 1st 2nd Coaches	t AP	Cason Wallace
				Oscar Tshiebwe		tAP	2024 Rob Dillingham Reed Sheppard
SN (3)					2nd Coaches		
				TyTy Washington Jr.			D.J. Wagner
A ACADEMIC ALL-AMERICA1				Sahvir Wheeler	2nd Coaches		D.J. wagner
A ACADEMIC ALL-AMERICA1			2023		2nd Coaches 1st Coaches 1st	t AP t AP	u.J. wagner
A ACADEMIC ALL-AMERICA1			2023 2024	Sahvir Wheeler Oscar Tshiebwe	2nd Coaches 1st Coaches 1st	t AP	D.J. wagner

### **MOST POINTS BY..**

			91	
CAL	'S COLLE	GE TEAMS	(46 gms)	46-0
PTS	TEAM	OPPONENT	DATE	RESULT
118	Kentucky	Marshall	11/24/23	W, 118-82
117	Kentucky	Alabama	02/24/24	W, 1147-95
115	Kentucky	vs Arizona State (Atlantis)	11/28/16	W, 115-69
112	Memphis	Howard	01/03/01	W, 112/42
111	Kentucky	Arkansas	03/02/24	W, 111-102
111	Kentucky	Tennessee-Martin	11/25/16	W, 111-76
111	Memphis	Jackson State	11/16/06	W, 111-69
111	Memphis	Eastern Kentucky	12/01/01	W, 111-74
110	Kentucky	Auburn Magyland Fasters Chara	02/21/15	W, 110-75
<b>109</b> 109	Arkansas	Maryland Eastern Shore	11/25/24	W, 109-35
109	Kentucky	at Vanderbilt	02/06/24	W, 109-77 W, 109-68
109	Memphis	Austin Peay Marist	02/22/01	W, 109-66 W, 108-58
108	Kentucky	Marist	11/11/11 01/03/09	W, 108-38 W, 108-75
108	Memphis Memphis	Lamar Lamar	11/28/05	W, 108-75 W, 108-83
107	Kentucky	Tennessee	01/15/22	W, 107-79
107	Kentucky	UIC	11/26/17	W, 107-73
106	Kentucky	South Carolina State	11/17/22	W. 106-63
106	UMass	vs Rutgers (A-10)	03/08/92	W, 106-94
105	Kentucky	Georgia	01/20/24	W, 105-96
105	Kentucky	Texas-Arlington	11/19/13	W. 105-76
105	Memphis	at Tulane	02/18/06	W, 105-65
105	UMass	Rutgers	01/28/89	W, 105-89
104	Kentucky	Long Island	11/23/12	W, 104-75
104	Kentucky	Hartford	12/29/09	W, 104-61
104	Memphis	Austin Peav	11/27/07	W, 104-82
104	UMass	vs Arkansas (Tipofff Classic)	11/25/94	W, 104-80
104	UMass	St, Bonaventure	02/22/92	W, 104-67
103	Kentucky	vs. North Carolina (Brooklyn)	12/17/16	W, 103-100
103	Memphis	Tulane	02/12/05	W, 103-71
103	UMass	at Dugesne	11/25/64	W, 103-53
102	Kentucky	vs Indiana (NCAA)	03/23/12	W, 102-90
102	Kentucky	Sam Houston	11/19/09	W, 102-92
102	Memphis	Siena	01/03/08	W, 102-58
102	Memphis	Tennessee-Martin	11/05/07	W, 102-71
102	Memphis	Savannah State	11/11/04	W, 102-40
102	Memphis	UAB	01/23/02	W, 102-81
101	Kentucky	Stonehill	11/17/23	W, 101-67
101	Kentucky	Clevelnad State	11/23/16	W, 101-70
101	Kentucky	Lafayette	11/16/12	W, 101-49
101	Kentucky	Arkansas	01/23/10	W, 101-70
100	Kentucky	Robert Morris	11/12/21	W, 100-60
100	Kentucky	Texas A&M	01/03/17	W, 100-58
100	Kentucky	vs ETSU (NCAA) Mariat	03/18/10	W, 100-71
100	Memphis	Marist	12/02/08	W, 100-61
100	Memphis	at South Florida	02/07/01	W, 100-89
CAL		GE OPPONENTS	(12 amc)	2-10
			(12 gms)	
PTS 118	TEAM Kontucky	OPPONENT vs Duke	DATE 11/06/18	RESULT
109	Kentucky UMass	at Penn State	11/06/18 01/05/89	L, 84-118 L, 79-109
109	UMass	at Duquesne	02/18/89	L, 79-109 L, 74-105
105	UMass	at UConn	02/18/89	L, 75-104
104	Kentucky	Tennessee	02/03/24	L, 75-104 L, 92-103
103	UMass	at Rutgers	02/24/91	L, 96-103
103	UMass	at George Washington	02/24/91	L, 77-103
103	Kentukcy	Arkansas	03/02/24	W, 111-102
102	Memphis	vs Missouri	03/26/09	L, 91-102
101	UMass	at George Washington	02/15/90	L, 95-101
100	Kentcuky	vs North Carolina	12/17/16	W, 103-100
100	UMass	at Rhode Island	02/09/89	L, 76-100
100	0111033	at Milout Island	01/07/07	2, 10 100

### **FEWEST POINTS BY....**

#### **CAL'S COLLEGE TEAMS**

PTS	TEAM	OPPONENT	DATE	RESULT
44	Memphis	Louisville	02/26/05	L, 44-53
44	UMass	at Temple	01/09/93	L, 44-52
45	Memphis	vs UCLA	03/25/06	L, 45-50
46	Memphis	at UAB	02/08/02	L, 46-64
48	Kentucky	vs Vanderbilt	03/15/13	L, 48-64
50	Kentucky	at Notre Dame	11/29/12	L, 50-64
50	UMass	at Maryland	12/02/95	W, 50-47

#### **CAL'S COLLEGE OPPONENTS**

PTS	TEAM	OPPONENT	DATE
28	Kentucky	Montana State	11/23/14
35	Arkansas	Maryland Eastern Shore	11/25/24
35	UMass	at Temple	01/01/96
37	Kentucky	Missouri	01/13/15
37	Memphis	Tulsa	02/11/09
38	Kentucky	Providence	11/30/14
39	Kentucky	vs West Virginia	03/26/15
39	Memphis	Tulsa	03/14/09

RESULT W, 86-28 W, 109-35 W, 59-35 W, 86-37 W, 63-37 W, 58-38 W, 78-39 W, 64-39

ARKANSA	S PLAYER GAME HIGHS • CAL ERA:
	MOST POINTS:
27	Zvonimir Ivisic vs Alabama 02/08/25
26	Adou Thiero vs UTSA 12/07/24
26	Adou Thiero vs Illinois 11/28/24
25	Zvonimir Ivisic vs LSU 02/12/25
24	Johnell Davis at Texas 02/05/25
24	Boogie Fland vs Oakland 12/30/24
24	Adou Thiero vs Baylor 11/09/24
Season Opener:	17, Boogie Fland vs Lipscomb 11/06/24
SEC Opener:	17, D.J. Wagner at Tennessee 01/04/25
SEC Game:	27, Zvonimir Ivisic vs Alabama 02/08/25
SEC Tourney:	
NCAA Tourney:	
Bud Walton:	27, Zvonimir Ivisic vs Alabama 02/08/25
Road Game:	25, Johnell Davis at Texas 02/05/25
Neutral Site:	26, Adou Thiero vs Illinois 11/28/24
Ranked Opp:	27, Zvonimir Ivisic vs #3 Alabama 02/08/25
Freshman:	24, Boogie Fland vs Oakland 12/30/24
Sophomore:	27, Zvonimir Ivisic vs Alabama 02/08/25
Junior:	26 (2x), Adou Thiero vs Illinois and UTSA
Senior:	17, Jonas Aidoo vs NC A&T 12/21/24
	24, Johnell Daviss at Texas 02/05/25
M	OST POINTS IN AN SEC GAME:
27	Zvonimir lyisic vs Alabama 02/08/25
25	Zvonimir Ivisic vs Alabania 02/06/25 Zvonimir Ivisic vs LSU 02/12/25
25 24	Johnell Davis at Texas 02/05/25
24 22	Adou Thiero vs Alabama 02/08/25
22	
21	Adou Thiero at Kentucky 02/01/25
	MOST POINTS IN A HALF:
23	Boogie Fland (2nd) vs Oakland 12/30/24
18	Adou Thiero (2nd) vs Illinois 11/28/24
17	D.J. Wagner (2nd) at Kentucky 02/01/25
17	Adou Thiero (2nd) vs UTSA 12/07/24
	OST POINTS OFF THE BENCH:
21	Karter Knox vs UMES 11/25/24
19	Zvonimir Ivisic (2nd) vs Troy 11/13/24
15	Trevon Brazile vs Michigan 12/10/24
	MOST FIELD GOALS MADE:
10 (10-1	<ol> <li>Zvonimir Ivisic vs LSU 02/12/25</li> </ol>
10 (10-1	<ol> <li>Zvonimir Ivisic vs Alabama 02/08/25</li> </ol>
10 (10-1	5) Adou Thiero vs Baylor 11/09/24
B	EST FIELD GOAL PERCENTAGE:
6-9 FGA	1.000 (6-6) Jonas Aidoo vs UCA 12/14/24
	.788 (7-9) Karter Knox at Texas A&M 02/15/25
	.778 (7-9) Adou Thiero vs Little Rock 11/22/24
10-15 FGA	.800 (8-10) Adou Thiero vs UTSA 12/07/24
10 10 101	.769 (10-13) Zvonimir Ivisic vs LSU 02/12/25
	.667 (10-15) Adou Thiero vs Baylor 11/09/24
16-20 FGA	.563 (9-16) Boogie Fland vs Oakland 12/30/24
10 20 1 04	.556 (10-18) Zvonimir Ivisic vs Alabama 02/08/25
20 PLUS FGA	
LOTEOSTOR	
	MOST 3-POINTERS MADE:
6 (6-7	
5 (5-9	
5 (5-8	) Boogie Fland vs Oakland 12/30/24
	BEST 3-POINT PERCENTAGE:
MIN 5 3PTA	.857 (6-7) Zvonimir Ivisic vs Troy 11/13/24
	.625 (5-8) Boogie Fland vs Oakland 12/30/24
	.600 (3-5) Zvonimir Ivisic vs LSU 02/12/25
	.600 (3-5) Johnell Davis vs UTSA 12/07/24
	.600 (3-5) Boogie Fland vs Little Rock 11/22/24
	.600 (3-5) Boogle Fland vs Baylor 11/09/24
10 PLUS 3PTA	
10	MOST FREE THROWS MADE:
12 (12-2	
11 (11-13	
10 (10-1	3) Adou Thiero vs UTSA 12/07/24
	ST FREE THROWS ATTEMPTED:
21 (12-2	(1) Adou Thiero vs Illinois 11/28/24

	ST FREE THROW PERCENTAGE:
6-9 FTA	1.000 (7-7) Zvonimir Ivisic vs Missouri 02/22/25
	1.000 (6-6) D.J. Wagner vs Alabama 02/08/25
	1.000 (6-6) Johnell Davis at Texas 02/05/25
	1.000 (6-6) Karter Knox at Texas 02/05/25
	1.000 (6-6) Boogie Fland vs Michigan 12/10/24
10-15 FTA	.900 (9-10) Boogie Fland vs Little Rock 11/22/24
	.846 (11-13) Karter Knox vs Georgia 01/23/25
	.833 (10-12) Adou Thiero at Kentucky 02/01/25
16 PLUS FTA	.571 (12-21) Adou Thiero vs Illinois 11/28/24
	MOST REBOUNDS:
12	Zvonimir Ivisic at Texas 02/05/25
11	Adou Thiero vs Georgia 01/23/25
11	Jonas Aidoo vs NC A&T 12/21/24
10	Zvonimir Ivisic at Missouri 01/18/25
10	Jonas Aidoo at LSU 01/15/25
10	Adou Thiero at LSU 01/15/25
10	Adou Thiero vs UTSA 12/07/24
	8, Trevon Brazile vs Lipscomb 11/06/24
SEC Opener:	5, Adou Thiero and Jonas Aidoo at Tennessee 01/04/2
SEC Game:	12, Zvonimir Ivisic at Texas 02/05/25
SEC Tourney:	
NCAA Tourney:	11 (0 ) LAOT A L TI' O ' O '00 /05
Bud Walton:	11 (2x), LAST Adou Thiero vs Georgia 01/23/25
Road Game:	12, Zvonimir Ivisic at Texas 02/05/25
Neutral Site:	7 (2x), LAST Trevon Brazile vs UCA 12/14/24
Ranked Opp:	9, Jonas Aidoo vs Ole Miss 01/08/25
Freshman:	9, Billy Richmond III vs UMES 11/25/24
Sophomore:	12, Zvonimir Ivisic at Texas 02/05/25
Junior:	11, Adou Thiero vs Georgia 01/23/25
Senior:	11, Jonas Aidoo vs NC A&T 12/21/24
5th-Yr SR/Grad:	
Jui II Jiyofdu.	
Μ	IOST OFFENSIVE REBOUNDS:
5	Adou Thiero vs Georgia 01/23/25
5	Jonas Aidoo at LSU 01/15/25
5	Jonas Aidoo vs NC A&T 12/21/24
M	IOST DEFENSIVE REBOUNDS:
12 M	IOST DEFENSIVE REBOUNDS: Zvonimir Ivisic at Texas 02/05/25
12	Zvonimir Ivisic at Texas 02/05/25
12 7	Zvonimir Ivisic at Texas 02/05/25 Karter Knox vs LSU 02/12/25
12 7 7	Zvonimir Ivisic at Texas 02/05/25 Karter Knox vs LSU 02/12/25 Zvonimir Ivisic at Missouri 01/18/25
12 7 7 7	Zvonimir Ivisic at Texas 02/05/25 Karter Knox vs LSU 02/12/25 Zvonimir Ivisic at Missouri 01/18/25 Jonas Aidoo vs Florida 01/11/25
12 7 7 7 7	Zvonimir Ivisic at Texas 02/05/25 Karter Knox vs LSU 02/12/25 Zvonimir Ivisic at Missouri 01/18/25 Jonas Aidoo vs Florida 01/11/25 Adou Thiero vs UTSA 12/07/24
12 7 7 7 7 7 7	Zvonimir Ivisic at Texas 02/05/25 Karter Knox vs LSU 02/12/25 Zvonimir Ivisic at Missouri 01/18/25 Jonas Aidoo vs Florida 01/11/25 Adou Thiero vs UTSA 12/07/24 Trevon Brazile vs UCA 12/14/24
12 7 7 7 7	Zvonimir Ivisic at Texas 02/05/25 Karter Knox vs LSU 02/12/25 Zvonimir Ivisic at Missouri 01/18/25 Jonas Aidoo vs Florida 01/11/25 Adou Thiero vs UTSA 12/07/24
12 7 7 7 7 7 7	Zvonimir Ivisic at Texas 02/05/25 Karter Knox vs LSU 02/12/25 Zvonimir Ivisic at Missouri 01/18/25 Jonas Aidoo vs Florida 01/11/25 Adou Thiero vs UTSA 12/07/24 Trevon Brazile vs UCA 12/14/24 Trevon Brazile vs Lipscomb 11/06/24 MOST ASSISTS:
12 7 7 7 7 7 7	Zvonimir Ivisic at Texas 02/05/25 Karter Knox vs LSU 02/12/25 Zvonimir Ivisic at Missouri 01/18/25 Jonas Aidoo vs Florida 01/11/25 Adou Thiero vs UTSA 12/07/24 Trevon Brazile vs UCA 12/14/24 Trevon Brazile vs Lipscomb 11/06/24
12 7 7 7 7 7 7	Zvonimir Ivisic at Texas 02/05/25 Karter Knox vs LSU 02/12/25 Zvonimir Ivisic at Missouri 01/18/25 Jonas Aido vs Florida 01/11/25 Adou Thiero vs UTSA 12/07/24 Trevon Brazile vs UCA 12/14/24 Trevon Brazile vs Lipscomb 11/06/24 <b>MOST ASSISTS:</b> Boogie Fland vs NC A&T 12/21/24
12 7 7 7 7 7 7	Zvonimir Ivisic at Texas 02/05/25 Karter Knox vs LSU 02/12/25 Zvonimir Ivisic at Missouri 01/18/25 Jonas Aido vs Florida 01/11/25 Adou Thiero vs UTSA 12/07/24 Trevon Brazile vs UCA 12/14/24 Trevon Brazile vs Lipscomb 11/06/24 <b>MOST ASSISTS:</b> Boogie Fland vs NC A&T 12/21/24 D.J. Wagner vs Alabama 02/08/25
12 7 7 7 7 7 7 7 7	Zvonimir Ivisic at Texas 02/05/25 Karter Knox vs LSU 02/12/25 Zvonimir Ivisic at Missouri 01/18/25 Jonas Aidoo vs Florida 01/11/25 Adou Thiero vs UTSA 12/07/24 Trevon Brazile vs UCA 12/14/24 Trevon Brazile vs Lipscomb 11/06/24 <b>MOST ASSISTS:</b> Boogie Fland vs NC A&T 12/21/24 D.J. Wagner vs Alabama 02/08/25 Boogie Fland vs UCA 12/14/24
12 7 7 7 7 7 7 11 9 8	Zvonimir Ivisic at Texas 02/05/25 Karter Knox vs LSU 02/12/25 Zvonimir Ivisic at Missouri 01/18/25 Jonas Aidoo vs Florida 01/11/25 Adou Thiero vs UTSA 12/07/24 Trevon Brazile vs UCA 12/14/24 Trevon Brazile vs Lipscomb 11/06/24 <b>MOST ASSISTS:</b> Boogie Fland vs NC A&T 12/21/24 D.J. Wagner vs Alabama 02/08/25 Boogie Fland vs UCA 12/14/24 D.J. Wagner at Kentucky 02/01/25
12 7 7 7 7 7 7 7 7 7 9 9 8 8 Season Opener:	Zvonimir Ivisic at Texas 02/05/25 Karter Knox vs LSU 02/12/25 Zvonimir Ivisic at Missouri 01/18/25 Jonas Aido vs Florida 01/11/25 Adou Thiero vs UTSA 12/07/24 Trevon Brazile vs UCA 12/14/24 Trevon Brazile vs Lipscomb 11/06/24 <b>MOST ASSISTS:</b> Boogie Fland vs NC A&T 12/21/24 D.J. Wagner vs Alabama 02/08/25 Boogie Fland vs UCA 12/14/24 D.J. Wagner at Kentucky 02/01/25 3, Boogie Fland vs Lipscomb 11/06/24
12 7 7 7 7 7 7 9 9 8 Season Opener: SEC Opener:	Zvonimir Ivisic at Texas 02/05/25 Karter Knox vs LSU 02/12/25 Zvonimir Ivisic at Missouri 01/18/25 Jonas Aido vs Florida 01/11/25 Adou Thiero vs UTSA 12/07/24 Trevon Brazile vs UCA 12/14/24 Trevon Brazile vs Lipscomb 11/06/24 <b>MOST ASSISTS:</b> Boogie Fland vs NC A&T 12/21/24 D.J. Wagner vs Alabama 02/08/25 Boogie Fland vs UCA 12/14/24 D.J. Wagner at Kentucky 02/01/25 3, Boogie Fland vs Lipscomb 11/06/24 3, Fland, Wagner, Thiero at Tennessee 01/04/25
12 7 7 7 7 7 7 7 9 9 8 8 8 8 8 8 8 8 8 8 5 8 0 poner: 5 8 5 8 5 6 0 mer:	Zvonimir Ivisic at Texas 02/05/25 Karter Knox vs LSU 02/12/25 Zvonimir Ivisic at Missouri 01/18/25 Jonas Aido vs Florida 01/11/25 Adou Thiero vs UTSA 12/07/24 Trevon Brazile vs UCA 12/14/24 Trevon Brazile vs Lipscomb 11/06/24 <b>MOST ASSISTS:</b> Boogie Fland vs NC A&T 12/21/24 D.J. Wagner vs Alabama 02/08/25 Boogie Fland vs UCA 12/14/24 D.J. Wagner at Kentucky 02/01/25 3, Boogie Fland vs Lipscomb 11/06/24
12 7 7 7 7 7 7 7 7 7 7 7 8 8 8 8 8 8 8 8	Zvonimir Ivisic at Texas 02/05/25 Karter Knox vs LSU 02/12/25 Zvonimir Ivisic at Missouri 01/18/25 Jonas Aido vs Florida 01/11/25 Adou Thiero vs UTSA 12/07/24 Trevon Brazile vs UCA 12/14/24 Trevon Brazile vs Lipscomb 11/06/24 <b>MOST ASSISTS:</b> Boogie Fland vs NC A&T 12/21/24 D.J. Wagner vs Alabama 02/08/25 Boogie Fland vs UCA 12/14/24 D.J. Wagner at Kentucky 02/01/25 3, Boogie Fland vs Lipscomb 11/06/24 3, Fland, Wagner, Thiero at Tennessee 01/04/25
12 7 7 7 7 7 7 7 7 7 7 7 8 9 8 8 8 8 8 8 8	Zvonimir Ivisic at Texas 02/05/25 Karter Knox vs LSU 02/12/25 Zvonimir Ivisic at Missouri 01/18/25 Jonas Aido vs Florida 01/11/25 Adou Thiero vs UTSA 12/07/24 Trevon Brazile vs UCA 12/14/24 Trevon Brazile vs Lipscomb 11/06/24 <b>MOST ASSISTS:</b> Boogie Fland vs NC A&T 12/21/24 D.J. Wagner vs Alabama 02/08/25 Boogie Fland vs UCA 12/14/24 D.J. Wagner at Kentucky 02/01/25 3, Boogie Fland vs Lipscomb 11/06/24 3, Fland, Wagner, Thiero at Tennessee 01/04/25 9, D.J. Wagner vs Alabama 02/08/25
12 7 7 7 7 7 7 7 7 7 7 7 8 8 8 8 8 8 8 8	Zvonimir Ivisic at Texas 02/05/25 Karter Knox vs LSU 02/12/25 Zvonimir Ivisic at Missouri 01/18/25 Jonas Aido vs Florida 01/11/25 Adou Thiero vs UTSA 12/07/24 Trevon Brazile vs UCA 12/14/24 Trevon Brazile vs Lipscomb 11/06/24 <b>MOST ASSISTS:</b> Boogie Fland vs NC A&T 12/21/24 D.J. Wagner vs Alabama 02/08/25 Boogie Fland vs UCA 12/14/24 D.J. Wagner vs Alabama 02/08/25 9, D.J. Wagner vs Alabama 02/08/25 9, D.J. Wagner vs Alabama 02/08/25 11, Boogie Fland vs NC A&T 12/21/24
12 7 7 7 7 7 7 7 7 7 7 7 8 9 8 8 8 8 8 8 8	Zvonimir Ivisic at Texas 02/05/25 Karter Knox vs LSU 02/12/25 Zvonimir Ivisic at Missouri 01/18/25 Jonas Aido vs Florida 01/11/25 Adou Thiero vs UTSA 12/07/24 Trevon Brazile vs UCA 12/14/24 Trevon Brazile vs Lipscomb 11/06/24 <b>MOST ASSISTS:</b> Boogie Fland vs NC A&T 12/21/24 D.J. Wagner vs Alabama 02/08/25 Boogie Fland vs UCA 12/14/24 D.J. Wagner at Kentucky 02/01/25 3, Boogie Fland vs Lipscomb 11/06/24 3, Fland, Wagner, Thiero at Tennessee 01/04/25 9, D.J. Wagner vs Alabama 02/08/25
12 7 7 7 7 7 7 9 9 8 Season Opener: SEC Opener: SEC Opener: SEC Gome: SEC Gomener: SEC Tourney: NCAA Tourney: Bud Walton:	Zvonimir Ivisic at Texas 02/05/25 Karter Knox vs LSU 02/12/25 Zvonimir Ivisic at Missouri 01/18/25 Jonas Aido vs Florida 01/11/25 Adou Thiero vs UTSA 12/07/24 Trevon Brazile vs UCA 12/14/24 Trevon Brazile vs Lipscomb 11/06/24 <b>MOST ASSISTS:</b> Boogie Fland vs NC A&T 12/21/24 D.J. Wagner vs Alabama 02/08/25 Boogie Fland vs UCA 12/14/24 D.J. Wagner vs Alabama 02/08/25 9, D.J. Wagner vs Alabama 02/08/25 9, D.J. Wagner vs Alabama 02/08/25 11, Boogie Fland vs NC A&T 12/21/24
12 7 7 7 7 7 7 9 9 8 Season Opener: SEC Opener: SEC Game: SEC Tourney: NCAA Tourney: N	Zvonimir Ivisic at Texas 02/05/25 Karter Knox vs LSU 02/12/25 Zvonimir Ivisic at Missouri 01/18/25 Jonas Aidoo vs Florida 01/11/25 Adou Thiero vs UTSA 12/07/24 Trevon Brazile vs UCA 12/14/24 Trevon Brazile vs Lipscomb 11/06/24 MOST ASSISTS: Boogie Fland vs NC A&T 12/21/24 D.J. Wagner vs Alabama 02/08/25 Boogie Fland vs UCA 12/14/24 D.J. Wagner at Kentucky 02/01/25 3, Boogie Fland vs Lipscomb 11/06/24 3, Fland, Wagner, Thiero at Tennessee 01/04/25 9, D.J. Wagner vs Alabama 02/08/25 11, Boogie Fland vs NC A&T 12/21/24 8, D.J. Wagner at Kentucky 02/01/25
12 7 7 7 7 7 7 9 9 8 Season Opener: SEC Opener: SEC Gourney: NCAA Tourney: Bud Walton: Road Game: Neutral Site:	Zvonimir Ivisic at Texas 02/05/25 Karter Knox vs LSU 02/12/25 Zvonimir Ivisic at Missouri 01/18/25 Jonas Aido vs Florida 01/11/25 Adou Thiero vs UTSA 12/07/24 Trevon Brazile vs UCA 12/14/24 Trevon Brazile vs Lipscomb 11/06/24 <b>MOST ASSISTS:</b> Boogie Fland vs NC A&T 12/21/24 D.J. Wagner vs Alabama 02/08/25 Boogie Fland vs UCA 12/14/24 D.J. Wagner at Kentucky 02/01/25 3, Boogie Fland vs LCA 12/14/24 J.J. Wagner, Thiero at Tennessee 01/04/25 9, D.J. Wagner vs Alabama 02/08/25
12 7 7 7 7 7 7 9 9 8 Season Opener: SEC Opener: SEC Game: SEC Game: NCAA Tourney: NCAA Tourney: NCAA Tourney: NCAA Game: Neutral Site: Ranked Opp: Freshman:	Zvonimir Ivisic at Texas 02/05/25 Karter Knox vs LSU 02/12/25 Zvonimir Ivisic at Missouri 01/18/25 Jonas Aidoo vs Florida 01/11/25 Adou Thiero vs UTSA 12/07/24 Trevon Brazile vs LUCA 12/14/24 Trevon Brazile vs LUCA 12/14/24 <b>MOST ASSISTS:</b> Boogie Fland vs NC A&T 12/21/24 D.J. Wagner vs Alabama 02/08/25 Boogie Fland vs UCA 12/14/24 D.J. Wagner at Kentucky 02/01/25 3, Boogie Fland vs Lipscomb 11/06/24 3, Fland, Wagner, Thiero at Tennessee 01/04/25 9, D.J. Wagner vs Alabama 02/08/25 11, Boogie Fland vs NC A&T 12/21/24 8, D.J. Wagner at Kentucky 02/01/25 9, Boogie Fland vs UCA 12/14/24 9, D.J. Wagner vs #3A labama 02/08/25
12 7 7 7 7 7 7 9 9 8 8 8 8 8 8 8 8 8 8 8 8	Zvonimir Ivisic at Texas 02/05/25 Karter Knox vs LSU 02/12/25 Zvonimir Ivisic at Missouri 01/18/25 Jonas Aidoo vs Florida 01/11/25 Adou Thiero vs UTSA 12/07/24 Trevon Brazile vs UCA 12/14/24 Trevon Brazile vs Lipscomb 11/06/24 <b>MOST ASSISTS:</b> Boogie Fland vs NC A&T 12/21/24 D.J. Wagner vs Alabama 02/08/25 Boogie Fland vs UCA 12/14/24 D.J. Wagner at Kentucky 02/01/25 3, Boogie Fland vs Lipscomb 11/06/24 3, Fland, Wagner, Thiero at Tennessee 01/04/25 9, D.J. Wagner vs Alabama 02/08/25 11, Boogie Fland vs NC A&T 12/21/24 8, D.J. Wagner at Kentucky 02/01/25 9, Boogie Fland vs UCA 82T 12/21/24 8, D.J. Wagner at Kentucky 02/01/25 9, Boogie Fland vs UCA 82T 12/21/24 8, D.J. Wagner vs Alabama 02/08/25
12 7 7 7 7 7 7 7 8 9 9 8 8 Season Opener: SEC Opener: SEC Game: SEC Game: SEC Game: SEC Tourney: NCAA Tourney: Bud Walton: NCAA Tourney: Bud Walton: NCAA Tourney: Bud Walton: Road Game: Neutral Site: Ranked Opp: Freshman: Sophomore: Junior:	Zvonimir Ivisic at Texas 02/05/25 Karter Knox vs LSU 02/12/25 Zvonimir Ivisic at Missouri 01/18/25 Jonas Aidoo vs Florida 01/11/25 Adou Thiero vs UTSA 12/07/24 Trevon Brazile vs UCA 12/14/24 Trevon Brazile vs UCA 12/14/24 <b>MOST ASSISTS:</b> Boogie Fland vs NC A&T 12/21/24 D.J. Wagner vs Alabama 02/08/25 Boogie Fland vs UCA 12/14/24 D.J. Wagner at Kentucky 02/01/25 3, Boogie Fland vs Lipscomb 11/06/24 3, Fland, Wagner, Thiero at Tennessee 01/04/25 9, D.J. Wagner vs Alabama 02/08/25 11, Boogie Fland vs NC A&T 12/21/24 8, D.J. Wagner vs Alabama 02/08/25 11, Boogie Fland vs NC A&T 12/21/24 9, D.J. Wagner vs #3 Alabama 02/08/25 11, Boogie Fland vs NC A&T 12/21/24 9, D.J. Wagner vs Alabama 02/08/25 11, Boogie Fland vs NC A&T 12/21/24 9, D.J. Wagner vs Alabama 02/08/25 11, Boogie Fland vs NC A&T 12/21/24 9, D.J. Wagner vs Alabama 02/08/25 11, Boogie Fland vs NC A&T 12/21/24 9, D.J. Wagner vs Alabama 02/08/25 11, Boogie Fland vs NC A&T 12/21/24 9, D.J. Wagner vs Alabama 02/08/25
12 7 7 7 7 7 7 7 7 7 7 7 7 7 7 7 7 7 8 9 9 8 8 Season Opener: SEC Opener: SEC Gome: SEC Gome: SEC Gomer: SEC Gomer: SEC Game: NAA Tourney: Bud Walton: Road Game: Neutral Site: Ranked Opp: Freshman: Sophomore: Junior: Senior:	Zvonimir Ivisic at Texas 02/05/25 Karter Knox vs LSU 02/12/25 Zvonimir Ivisic at Missouri 01/18/25 Jonas Aidoo vs Florida 01/11/25 Adou Thiero vs UTSA 12/07/24 Trevon Brazile vs UCA 12/14/24 Trevon Brazile vs Lipscomb 11/06/24 <b>MOST ASSISTS:</b> Boogie Fland vs NC A&T 12/21/24 D.J. Wagner vs Alabama 02/08/25 Boogie Fland vs UCA 12/14/24 D.J. Wagner at Kentucky 02/01/25 3, Boogie Fland vs Lipscomb 11/06/24 3, Fland, Wagner, Thiero at Tennessee 01/04/25 9, D.J. Wagner vs Alabama 02/08/25 11, Boogie Fland vs NC A&T 12/21/24 8, D.J. Wagner vs Alabama 02/08/25 11, Boogie Fland vs NC A&T 12/21/24 9, Boogie Fland vs UCA 12/14/24 9, D.J. Wagner vs Alabama 02/08/25 11, Boogie Fland vs NC A&T 12/21/24 9, D.J. Wagner vs Alabama 02/08/25 11, Boogie Fland vs NC A&T 12/21/24 9, D.J. Wagner vs Alabama 02/08/25 11, Boogie Fland vs NC A&T 12/21/24 9, D.J. Wagner vs Alabama 02/08/25 11, Boogie Fland vs NC A&T 12/21/24 2 (2x), Jonas Aidoo vs NC A&T 12/21/24
12 7 7 7 7 7 7 9 9 8 Season Opener: SEC Opener: SEC Opener: SEC Game: SEC Tourney: NCAA Tourney: NCAA Tourney: NCAA Tourney: NCAA Tourney: NCAA Tourney: NCAA Tourney: NCAA Tourney: SEC Tourney: NCAA Tourney: SEC Opener: Senor: Senior: Senior: Seth-Yr SR/Grad:	Zvonimir Ivisic at Texas 02/05/25 Karter Knox vs LSU 02/12/25 Zvonimir Ivisic at Missouri 01/18/25 Jonas Aidoo vs Florida 01/11/25 Adou Thiero vs UTSA 12/07/24 Trevon Brazile vs UCA 12/14/24 Trevon Brazile vs Lipscomb 11/06/24 <b>MOST ASSISTS:</b> Boogie Fland vs NC A&T 12/21/24 D.J. Wagner vs Alabama 02/08/25 Boogie Fland vs UCA 12/14/24 D.J. Wagner at Kentucky 02/01/25 3. Boogie Fland vs UCA 12/14/24 D.J. Wagner at Kentucky 02/01/25 9. D.J. Wagner vs Alabama 02/08/25 11. Boogie Fland vs NC A&T 12/21/24 8. D.J. Wagner vs Alabama 02/08/25 9. D.J. Wagner vs Alabama 02/08/25 11. Boogie Fland vs UCA 12/14/24 9. D.J. Wagner vs WI Abama 02/08/25 11. Boogie Fland vs UCA 12/14/24 9. D.J. Wagner vs WI Abama 02/08/25 11. Boogie Fland vs UCA 12/14/24 9. D.J. Wagner vs WI Abama 02/08/25 6. Adou Thiero vs 0AkIand 12/30/24 2 (2x), Jonas Aidoo vs NC A&T 12/21/24 6. (2x), LAST Johnell Davis at Kentucky 02/01/25
12 7 7 7 7 7 7 9 9 8 Season Opener: SEC Opener: SEC Opener: SEC Opener: SEC Same: SEC Courney: NCAA Tourney: Bud Walton: Road Game: Neutral Site: Ranked Opp: Freshman: Sophomore: Junior: Senior: Senior: Sh-Yr SR/Grad:	Zvonimir Ivisic at Texas 02/05/25 Karter Knox vs LSU 02/12/25 Zvonimir Ivisic at Missouri 01/18/25 Jonas Aidoo vs Florida 01/11/25 Adou Thiero vs UTSA 12/07/24 Trevon Brazile vs UCA 12/14/24 Trevon Brazile vs Lipscomb 11/06/24 <b>MOST ASSISTS:</b> Boogie Fland vs NC A&T 12/21/24 D.J. Wagner vs Alabama 02/08/25 Boogie Fland vs UCA 12/14/24 D.J. Wagner at Kentucky 02/01/25 3, Boogie Fland vs UCA 12/14/24 J. Hand, Wagner, Thiero at Tennessee 01/04/25 9, D.J. Wagner vs Alabama 02/08/25 Boogie Fland vs NC A&T 12/21/24 8, D.J. Wagner vs Alabama 02/08/25 11, Boogie Fland vs NC A&T 12/21/24 8, D.J. Wagner vs Alabama 02/08/25 9, Boogie Fland vs UCA 12/14/24 9, D.J. Wagner vs Alabama 02/08/25 11, Boogie Fland vs NC A&T 12/21/24 8, D.J. Wagner vs Alabama 02/08/25 5, Adou Thiero vs Oakland 12/30/24 2 (2x), Jonas Aidoo vs NC A&T 12/21/24 6 (2x), LAST Johnell Davis at Kentucky 02/01/25 5 <b>T POINTS-REBOUNDS-ASSISTS:</b>
12 7 7 7 7 7 7 9 9 8 Season Opener: SEC Opener: SEC Game: SEC Game: SEC Game: SEC Game: SEC Tourney: NCAA Tourney: Bud Walton: Road Game: Neutral Site: Ranked Opp: Freshman: Sophomore: Junior: Senior: Senior: Sth-Yr SR/Grad:	Zvonimir Ivisic at Texas 02/05/25 Karter Knox vs LSU 02/12/25 Zvonimir Ivisic at Missouri 01/18/25 Jonas Aidoo vs Florida 01/11/25 Adou Thiero vs UTSA 12/07/24 Trevon Brazile vs UCA 12/14/24 Trevon Brazile vs UCA 12/14/24 <b>MOST ASSISTS:</b> Boogie Fland vs NC A&T 12/21/24 D.J. Wagner vs Alabama 02/08/25 Boogie Fland vs UCA 12/14/24 J. Wagner at Kentucky 02/01/25 3, Boogie Fland vs Lipscomb 11/06/24 3, Fland, Wagner, Thiero at Tennessee 01/04/25 9, D.J. Wagner vs Alabama 02/08/25 11, Boogie Fland vs NC A&T 12/21/24 8, D.J. Wagner vs Alabama 02/08/25 11, Boogie Fland vs NC A&T 12/21/24 8, D.J. Wagner vs Alabama 02/08/25 11, Boogie Fland vs NC A&T 12/21/24 8, D.J. Wagner vs Alabama 02/08/25 11, Boogie Fland vs NC A&T 12/21/24 9, D.J. Wagner vs Alabama 02/08/25 11, Boogie Fland vs NC A&T 12/21/24 9, D.J. Wagner vs Alabama 02/08/25 6, Adou Thiero vs Oakland 12/30/24 2 (2x), Jonas Aidoo vs NC A&T 12/21/24 6 (2x), LAST Johnell Davis at Kentucky 02/01/25 <b>TPOINTS-REBOUNDS-ASSISTS:</b> Adou Thiero vs UTSA 12/07/24
12 7 7 7 7 7 7 7 7 7 7 7 8 8 8 8 8 8 8 8 8 8 8 8 8	Zvonimir Ivisic at Texas 02/05/25 Karter Knox vs LSU 02/12/25 Zvonimir Ivisic at Missouri 01/18/25 Jonas Aidoo vs Florida 01/11/25 Adou Thiero vs UTSA 12/07/24 Trevon Brazile vs Lipscomb 11/06/24 <b>MOST ASSISTS:</b> Boogie Fland vs NC A&T 12/21/24 D.J. Wagner vs Alabama 02/08/25 Boogie Fland vs UCA 12/14/24 D.J. Wagner at Kentucky 02/01/25 3, Boogie Fland vs UCA 12/14/24 D.J. Wagner, Thiero at Tennessee 01/04/25 9, D.J. Wagner vs Alabama 02/08/25 11, Boogie Fland vs NC A&T 12/21/24 8, D.J. Wagner at Kentucky 02/01/25 9, D.J. Wagner vs Alabama 02/08/25 11, Boogie Fland vs NC A&T 12/21/24 8, D.J. Wagner vs Alabama 02/08/25 11, Boogie Fland vs NC A&T 12/21/24 8, D.J. Wagner vs H3 Alabama 02/08/25 11, Boogie Fland vs NC A&T 12/21/24 9, D.J. Wagner vs H3 Alabama 02/08/25 11, Boogie Fland vs NC A&T 12/21/24 9, D.J. Wagner vs Na Alabama 02/08/25 12, Jonas Aidoo vs NC A&T 12/21/24 6 (2x), LAST Johnell Davis at Kentucky 02/01/25 <b>TPOINTS-REBOUNDS-ASSISTS:</b> Adou Thiero vs UTSA 12/07/24 Zvonimir Ivisic vs Alabama 02/08/25
12 7 7 7 7 7 7 9 9 8 Season Opener: SEC Opener: SEC Game: SEC Game: SEC Game: SEC Game: SEC Tourney: NCAA Tourney: Bud Walton: Road Game: Neutral Site: Ranked Opp: Freshman: Sophomore: Junior: Senior: Senior: Sth-Yr SR/Grad:	Zvonimir Ivisic at Texas 02/05/25 Karter Knox vs LSU 02/12/25 Zvonimir Ivisic at Missouri 01/18/25 Jonas Aidoo vs Florida 01/11/25 Adou Thiero vs UTSA 12/07/24 Trevon Brazile vs UCA 12/14/24 Trevon Brazile vs UCA 12/14/24 <b>MOST ASSISTS:</b> Boogie Fland vs NC A&T 12/21/24 D.J. Wagner vs Alabama 02/08/25 Boogie Fland vs UCA 12/14/24 J. Wagner at Kentucky 02/01/25 3, Boogie Fland vs Lipscomb 11/06/24 3, Fland, Wagner, Thiero at Tennessee 01/04/25 9, D.J. Wagner vs Alabama 02/08/25 11, Boogie Fland vs NC A&T 12/21/24 8, D.J. Wagner vs Alabama 02/08/25 11, Boogie Fland vs NC A&T 12/21/24 8, D.J. Wagner vs Alabama 02/08/25 11, Boogie Fland vs NC A&T 12/21/24 8, D.J. Wagner vs Alabama 02/08/25 11, Boogie Fland vs NC A&T 12/21/24 9, D.J. Wagner vs Alabama 02/08/25 11, Boogie Fland vs NC A&T 12/21/24 9, D.J. Wagner vs Alabama 02/08/25 6, Adou Thiero vs Oakland 12/30/24 2 (2x), Jonas Aidoo vs NC A&T 12/21/24 6 (2x), LAST Johnell Davis at Kentucky 02/01/25 <b>TPOINTS-REBOUNDS-ASSISTS:</b> Adou Thiero vs UTSA 12/07/24
12 7 7 7 7 7 7 7 7 7 7 7 8 8 8 8 8 8 8 8 8 8 8 8 8	Zvonimir Ivisic at Texas 02/05/25 Karter Knox vs LSU 02/12/25 Zvonimir Ivisic at Missouri 01/18/25 Jonas Aidoo vs Florida 01/11/25 Adou Thiero vs UTSA 12/07/24 Trevon Brazile vs Lipscomb 11/06/24 <b>MOST ASSISTS:</b> Boogie Fland vs NC A&T 12/21/24 D.J. Wagner vs Alabama 02/08/25 Boogie Fland vs UCA 12/14/24 D.J. Wagner at Kentucky 02/01/25 3, Boogie Fland vs UCA 12/14/24 D.J. Wagner, Thiero at Tennessee 01/04/25 9, D.J. Wagner vs Alabama 02/08/25 11, Boogie Fland vs NC A&T 12/21/24 8, D.J. Wagner vs Alabama 02/08/25 9, D.J. Wagner vs Alabama 02/08/25 11, Boogie Fland vs NC A&T 12/21/24 8, D.J. Wagner vs Alabama 02/08/25 11, Boogie Fland vs NC A&T 12/21/24 8, D.J. Wagner vs H3 Alabama 02/08/25 11, Boogie Fland vs NC A&T 12/21/24 9, D.J. Wagner vs H3 Alabama 02/08/25 11, Boogie Fland vs NC A&T 12/21/24 9, D.J. Wagner vs Na Alabama 02/08/25 12, Jonas Aidoo vs NC A&T 12/21/24 6 (2x), LAST Johnell Davis at Kentucky 02/01/25 <b>TPOINTS-REBOUNDS-ASSISTS:</b> Adou Thiero vs UTSA 12/07/24 Zvonimir Ivisic vs Alabama 02/08/25

DECT EDEE TUDOW DEDA

	MOST	FREE THROWS ATTEMPTED:
21	(12-21)	Adou Thiero vs Illinois 11/28/24
13	(11-13)	Karter Knox vs Georgia 01/23/25
13	(10-13)	Adou Thiero vs UTSA 12/07/24
12	(6-12)	Adou Thiero at Texas 02/05/25
12	(9-12)	Adou Thiero vs Florida 01/11/25

	MOST STEALS:
6	Adou Thiero vs Little Rock 11/22/24
5	Boogie Fland vs UCA 12/14/24
4	Johnell Davis vs Missouri 02/22/25
4	Johnell Davis at Texas 02/05/25
4	Johnell Davis vs Oklahoma 01/25/25
4	Adou Thiero vs UMES 11/25/24
4	Adou Thiero vs Pacific 11/18/24
4	Boogie Fland vs Pacific 11/18/24
4	D.J. Wagner vs Troy 11/13/24
Season Opener:	3, Adou Thiero vs Lipscomb 11/06/24
SEC Opener:	3, Boogie Fland at Tennessee 01/04/25
SEC Game:	4 (3x), LAST Johnell Davis vs Missouri 02/22/25
SEC Tourney:	
NCAA Tourney:	
Bud Walton:	6, Adou Thiero vs Little Rock 11/22/24
Road Game:	4, Johnell Davis at Texas 02/05/25
Neutral Site:	5, Boogie Fland vs UCA 12/14/24
Ranked Opp:	4, Johnell Davis vs Missouri 02/22/25
Freshman:	5, Boogie Fland vs UCA 12/14/24
Sophomore:	4, D.J. Wagner vs Troy 11/13/24
Junior:	6, Adou Thiero vs Little Rock 11/22/24
Senior:	1, Jonas Aidoo vs UTSA 12/07/24
5th-Yr SR/Grad:	4 (3x), LAST Johnell Davis vs Missouri 02/22/25
	MOST BLOCKED SHOTS:
6	Trevon Brazile vs Oakland 12/30/24
5	Trevon Brazile vs UCA 12/14/24
5	Zvonimir Ivisic vs Troy 11/13/24
Season Opener:	3, Zvonimir Ivisic vs Lipscomb 11/06/24

5	
Season Opener:	3, Zvonimir Ivisic vs Lipscomb 11/06/24
SEC Opener:	3, Ivisic and Aidoo at Tennessee 01/04/25
SEC Game:	4 (4x), LAST Zvonimir Ivisic at Texas A&M 02/15/25
SEC Tourney:	
NCAA Tourney:	
Bud Walton:	6, Trevon Brazile vs Oakland 12/30/24
Road Game:	4 (2x), LAST Zvonimir Ivisic at Texas 02/05/25
Neutral Site:	5, Trevon Brazile vs UCA 12/14/24
Ranked Opp:	4, Zvonimir Ivisic at Texas A&M 02/15/25
Freshman:	2, Billy Richmond III vs Troy 11/13/24
Sophomore:	5, Zvonimir Ivisic vs Troy 11/13/24
Junior:	6, Trevon Brazile vs Oakland 12/30/24
Senior:	4, Jonas Aidoo at LSU 01/15/25
5th-Yr SR/Grad:	1, Johnell Davis vs Lipscomb 11/06/24

#### MOST MINUTES:

	MUSI MINUILS.
39:25	Johnell Davis at Texas 02/05/25
39:01	Boogie Fland vs Baylor 11/09/24
39:00	Johnell Davis vs Missouri 02/22/25
38:49	D.J. Wagner vs Ole Miss 01/08/25
38:48	D.J. Wagner vs Florida 01/11/25
38:22	D.J. Wagner vs Little Rock 11/22/24
38:15	Johnell Davis at Kentucky 02/01/25
38:14	Boogie Fland at LSU 01/15/25
Season Opener:	36:15, Johnell Davis vs Lipscomb 11/06/24
SEC Opener:	36:27, D.J. Wagner at Tennessee 01/04/25
SEC Game:	39:25, Johnell Davis at Texas 02/05/25
SEC Tourney:	
NCAA Tourney:	
Bud Walton:	38:49, D.J. Wagner vs Ole Miss 01/08/25
Road Game:	38:15, Johnell Davis at Kentucky 02/01/25
Neutral Site:	39:01, Boogie Fland vs Baylor 11/09/24
Ranked Opp:	39:01, Boogie Fland vs #8 Baylor 11/09/24
Freshman:	39:01, Boogie Fland vs Baylor 11/09/24
Sophomore:	38:49, D.J. Wagner vs Ole Miss 01/08/25
Junior:	37:41, Adou Thiero at Miami 12/03/24
Senior:	26:34, Jonas Aidoo vs UTSA 12/07/24
5th-Yr SR/Grad:	39:25, Johnell Davis at Texas 02/05/25

## ARKANSAS TEAM HIGHS/LOWS • CAL ERA:

	MOST POINTS:	
109	vs UMES 11/25/24	W, 109-35
95	vs NC A&T 12/21/24	W, 95-67
92	vs Missouri 02/22/25	W, 92-85
92	vs Oakland 12/30/24	W, 92-62
91	vs Pacific 11/18/24	W, 91-72
	FEWEST POINTS:	
52	at Tennessee 01/04/25	L, 52-76
60	at Auburn 02/19/25	
61	at Texas A&M 02/15/25	L, 61-69
62	vs Oklahoma 01/25/25	L, 62-65
02		
63	vs Florida 01/11/25	L, 63, 71

FEWEST POINTS:			
	at Tennessee 01/04/25	L, 52-76	
	at Auburn 02/19/25		
	at Texas A&M 02/15/25	L, 61-69	
	vs Oklahoma 01/25/25	L, 62-65	
	vs Florida 01/11/25	L, 63, 71	

LARGEST MARGIN OF VICTO	RY:
vs UMES 11/25/24	W, 109-35
vs Oakland 12/30/24	W, 92-62
vs NC A&T 12/21/24	W, 95-67
vs UCA 12/14/24	W, 82-57

1

SEC - LARGEST MARGIN OF VICTORY:		
12	vs LSU 02/12/25	W, 70-58
10	at Kentucky 02/01/25	W, 89-79
8	at Texas 02/05/25	W, 78-70
I ADGEST MADGIN OF VICTODY @ DWA.		

	LANDEST MANUN OF VIC	IUNI @ DWA.
74	vs UMES 11/25/24	W, 109-35
30	vs Oakland 12/30/24	W, 92-62
28	vs NC A&T 12/21/24	W, 95-67

SEC - LARGEST MARGIN OF VICTORY @ BWA:		
12	vs LSU 02/12/25	W, 70-58
7	vs Missouri 02/22/25	W, 92-85
3	vs Georgia 01/23/25	W, 68-65

	LARGEST MARGIN IN ROAD	VICTORY:
10	at Kentucky 02/01/25	W, 89-79
8	at Texas 02/05/25	W, 78-70
3	at Miami 12/03/24	W, 76-73

S	EC - LARGEST MARGIN IN ROAD	VICTORY:
10	at Kentucky 02/01/25	W, 89-79
8	at Texas 02/05/25	W, 78-70

at Texas 02/05/25 8

LARGEST MARGIN IN NEUTRAL SITE VICTORY: 25 vs UCA 12/14/24 W, 82-57

LARGEST MARGIN OF VICTORY SEC TOURNEY:

LARGEST MARGIN OF VICTORY NCAA TOURNEY:

	LARGEST MARGIN OF DE	FEAT:
24	at Tennessee 01/04/25	L, 52-76
18	at Missouri 01/18/25	L, 65-83
13	vs Illinois 11/28/24	L, 77-90
8	at Texas A&M 02/15/25	L, 61-69
8	vs Florida 01/11/25	L, 63-71
S	EC - LARGEST MARGIN OF	DEFEAT:
24	at Tennessee 01/04/25	L, 52-76
18	at Missouri 01/18/25	L, 65-83
8	at Texas A&M 02/15/25	L, 61-69
8	vs Florida 01/11/25	L, 63-71
L/	ARGEST MARGIN OF DEFEA	Г @ BWA:
8	vs Florida 01/11/25	L, 63-71
7	vs Ole Miss 01/08/25	L, 66-73
	<ul> <li>LARGEST MARGIN OF DEF</li> </ul>	
8	vs Florida 01/11/25	L, 63-71
7	vs Ole Miss 01/08/25	L, 66-73
	EST MARGIN OF DEFEAT IN	
24	at Tennessee 01/04/25	L, 52-76
18	at Missouri 01/18/25	L, 65-83
8	at Texas A&M 02/15/25	Lm 61-69
4	at LSU 01/15/25	L, 74-78

#### SEC - LARGEST MARGIN OF DEFEAT IN ROAD GM: 24 18 L, 52-76 L, 65-83 at Tennessee 01/04/25 at Missouri 01/18/25 at Texas A&M 02/15/25 at LSU 01/15/25 L, 61-69 L, 74-78 8 4

#### LARGEST MARGIN OF DEFEAT NEUTRAL SITE:

#### LARGEST MARGIN OF DEFEAT SEC TOURNEY:

#### LARGEST MARGIN OF DEFEAT NCAA TOURNEY:

		<b>MOST FIELD</b>	GOALS MADE:
40	(40-72)	vs UMES 11/25/24	
37	(37-74)	vs NC A&T 12/21/	
35	(35-58)	vs Oakland 12/30	)/24
			ALS ATTEMPTED:
74	(37-74)	vs NC A&T 12/21/	
72 69	(40-72) (27-69)	vs UMES 11/25/24 at LSU 01/15/25	ł
66	(33-66)	vs Michigan 12/1	0/24
0	(33 00)		0/24
	RF	ST FIFLD GO	AL PERCENTAGE:
30-49	FGA	ST FIELD 60	AL PERGENTAGE.
50-59		.603 (35-58)	vs Oakland 12/30/24
50 57	10/1	.600 (33-55)	vs UCA 12/14/24
		.596 (31-52)	vs Pacific 11/18/24
60-69	FGA	.540 (34-63)	vs Lipscomb 11/06/24
		.500 (33-66)	vs Michigan 12/10/24
70 PLI	JS FGA	.556 (40-72)	vs UMES 11/25/24
		.500 (37-74)	vs NC A&T 12/21/24
	_		
			D GOALS MADE:
18	(18-58)	vs Georgia 01/23	
18 20	(18-60)	vs Florida 01/11/2	
20	(20-48) (20-54)	at Texas A&M 02 vs Oklahoma 01/	
20	(20-53)	at Tennessee 01	
	(20 00)	ut termessee of	0 1/20
	EEW	EST FIFI D C	OALS ATTEMPTED:
48	(20-48)	at Texas A&M 02	
50	(22-50)	at Texas 02/05/2	
52	(31-52)	vs Pacific 11/18/2	
	(0. 02)		
	WO	RST FIFI D G	DAL PERCENTAGE:
.300	(18-60)	vs Florida 01/11/2	
.310	(18-58)	vs Georgia 01/23	
.370	(20-54)	vs Oklahoma 01/	
.373	(22-59)	vs Ole Miss 01/0	8/25
		MOST 3-POI	NTERS MADE:
14	(14-34)	vs UMES 11/25/24	
13	(13-25)	at Kentucky 02/	
11	(11-23)	at Miami 12/03/2	
10	(10-22)	vs Oakland 12/30	)/24
10	(10-23)	vs Troy 11/13/24	
	- 144	CT 2 DOUNE	
24			ERS ATTEMPTED:
34 27	(14-34) (9-27)	vs UMES 11/25/24 vs Oklahoma 01/	
25	(13-25)	at Kentucky 02/	
24	(6-24)	vs NC A&T 12/21/	
24	(7-24)	vs Little Rock 11/	
	J.	SEST 3-POIN	T PERCENTAGE:
10-19 3		.429 (9-21)	vs Pacific 11/18/24
		.412 (7-17)	at Texas 02/05/25
20-29	3PTA	.520 (13-25)	at Kentucky 02/01/25
		.478 (11-23)	at Miami 12/03/24
		.455 (10-22)	vs Oakland 12/30/24
		.450 (9-20)	at LSU 01/15/25
30-DI	US 3PTA	.450 (9-20) .441 (15-34)	vs UCA 12/14/24 vs UMES 11/25/24
JUTL	UJ JI IA	.171 (13 34)	V3 UNIL3 II/LJ/LT
		EWECT 2-D	
2		at Auburn 02/19	DINTERS MADE:
3 3	(3-19) (3-23)	vs Georgia 01/23	
3	(3-16)	vs Florida 01/11/2	
	(4-12)	vs LSU 02/12/25	
4			

4 (4-19) vs Lipscomb 11/06/24

	FE	WEST 3-POINTERS ATTEMPTED:	
2	(4-12)	vs LSU 02/12/25	

(5-15) (3-16) 15 vs UTSA 12/07/24 vs Florida 01/11/25

13

16

	V	VORST 3-POINT PERCENTAGE:
.130	(3-23)	vs Georgia 01/23/25
.158	(3-19)	at Auburn 02/19/25
.188	(3-16)	vs Florida 01/11/25
.207	(6-29)	at Tennessee 01/04/25

			MOCT CTEALO	
20 (22.2.1	MOST FREE THROWS MADE:	1/	MOST STEALS:	
29 (29-34)	vs Georgia 01/23/25	16	vs Troy 11/13/24	
28 (28-37)	vs Missouri 02/22/25	15 11	vs Little Rock 11/22/24	
27 (27-35) 24 (24-35)	at Texas 02/05/25 vs Florida 01/11/25	11	vs Missouri 02/22/25 vs Lipscomb 11/06/24	
LT (LT JJ)	vs nonuu on mes			
MO	ST FREE THROWS ATTEMPTED:		FEWEST STEALS:	
37 (28-37)	vs Missouri 02/22/25	2	vs Ole Miss 01/08/25	
37 (28-37) 35 (27-35)	at Texas 02/05/25	2 4	vs die miss 01/08/25 vs NC A&T 12/21/24	
35 (21-35)	vs Florida 01/11/25	4 5	vs LSU 02/12/25	
34 (29-34)	vs Georgia 01/23/25	5	at Missouri 01/18/25	
	···	5	vs UCA 12/14/24	
RE	ST FREE THROW PERCENTAGE:	5	vs UTSA 12/07/24	
10-19 FTA	.857 (12/14) vs Oakland 12/30/24	5	vs Baylor 11/09/24	
	.846 (11-13) at LSU 01/15/25			
	.824 (14/17) vs UMES 11/258/24		MOST BLOCKED SHOTS:	
	.824 (14-17) vs Baylor 11/09/24	11	vs Troy 11/13/24	
20-29 FTA	.857 (18-21) vs Alabama 02/08/25	10	at Tennessee 01/04/25	
	.815 (22-27) vs Little Rock 11/25/24	10	vs Oakland 12/30/24	
	.800 (20-25) vs Pacific 11/18/24			_
30-PLUS FTA	.853 (29-34) vs Georgia 01/23/25 .771 (27-35) at Texas 02/05/25		FEWEST BLOCKED SHOTS:	
	.771 (27-35) at Texas 02/05/25 .757 (28-37) vs Missouri 02/22/25	1	vs Georgia 01/23/25	
	(LO 017 ¥3 MI330UIT 0L/LL/LJ	2	at Kentucky 02/01/25	
	EWEST FREE THROWS MADE:	2 2	at Miami 12/03/24 vs Illinois 11/28/24	
	at Missouri 01/18/25	2 3	vs Illinois 11/28/24 vs Michigan 12/10/24	
4 (4-8) 4 (4-7)	vs Lipscomb 11/06/24	3	vs Michigan 12/10/24 vs Pacific 11/18/24	
5 (5-9)	at Miami 12/03/24			
6 (6-13)	at Tennessee 01/04/25		MOST TURNOVERS:	
		19	vs Little Rock 11/22/24	
FFW	EST FREE THROWS ATTEMPTED:	19	vs Missouri 02/22/25	
7 (4-7)	vs Lipscomb 11/06/24	17	at Texas A&M 02/15/25	
8 (4-8)	at Missouri 01/18/25			
9 (7-9)	vs UCA 12/14/24		FEWEST TURNOVERS:	
9 (5-9)	at Miami 12/03/24	4	vs UMES 11/25/24	
		6	vs Ole Miss 01/08/25	
WO	RST FREE THROW PERCENTAGE:	6	vs NC A&T 12/21/24	
.462 (6-13)	at Tennessee 01/04/25	7	at Kentucky 02/01/25	
.500 (4-8)	at Missouri 01/18/25	8	vs LSU 02/12/25	
.500 (7-14)	at Auburn 02/19/25	8	vs Florida 01/11/25	
.500 (7-14)	vs Troy 11/13/24			
	MOST REBOUNDS:			
49	vs UMES 11/25/24			
47	vs NC A&T 12/21/24			
40	vs Georgia 01/23/25			
	MOST OFFENSIVE REBOUNDS:			
18	vs Georgia 01/23/25			
17	at LSU 01/15/25			
15	vs Florida 01/11/25			
	MOST DEFENSIVE REBOUNDS:			
40	vs UMES 11/25/24			
33 32	at Texas 02/05/25			
32 30	vs LSU 02/12/25 vs Little Rock 11/22/24			
- 50	TO EACH NOON IIILEILT			
	FEWEST REBOUNDS:			
28	vs Missouri 02/22/25			
28 29	at Auburn 02/19/25			
29	vs Oklahoma 01/25/25			
29	at Tennessee 01/04/25			
F	EWEST OFFENSIVE REBOUNDS:			
3	at Texas 02/05/25			
3	vs Pacific 11/18/24			
4	at Auburn 02/19/25			
4	at Kentucky 02/01/25			
FE	EWEST DEFENSIVE REBOUNDS:			
19	vs Alabama 02/08/25			
20	vs Missouri 02/22/25			
20	at LSU 01/15/25			
20	at Tennessee 01/04/25			
	MOST ASSISTS:			
26	vs NC A&T 12/21/24			
23	vs UCA 12/14/24			
23	vs UMES 11/25/24			
21	vs Oakland 12/30/24			
	FEWEST ASSISTS:			
6	vs Georgia 01/23/25			
9	vs Georgia 01/23/25 at Tennessee 01/04/25			
	vs Georgia 01/23/25			

OPPONE	NT	PLAYER GAME HIGHS • CAI	L ERA:
POINTS	29	Chaz Lanier at Tennessee 01/04/25	
	27	Cam Carter at LSU 01/15/25	
	25 23	Tre Johnson at Texas 02/05/25 Kasparas Jakucionis vs Illinois 11/28/24	
	23	Elijah Fisher vs Pacific 11/18/24	
FG Made	10	Chaz Lanier at Tennessee 01/04/25	(10-20)
	9 9	Amari Williams at Kentucky 02/01/25	(9-13)
	9	Tuburu Naivalurua vs Oakland 12/30/214 Nijel Pack at Miami 12/03/24	(9-15) (9-16)
FG ATT	28	Ryan Forrest vs NC A&T 12/21/24	(9-28)
10/111	21	Landon Glasper vs NC A&T 12/21/24	(7-21)
	22	Tre Johnson at Texas 02/05/25	(6-22)
2DT Mada	20	Chaz Lanier at Tennessee 01/04/25	(10-20)
3PT Made	6 5	Tomislav Ivisic vs Illinois 11/28/24 Chaz Lanier at Tennessee 01/04/25	(6-9) (5-9)
	4	Jaxson Robinson at Kentucky 02/01/25	(4-8)
	4	Jalen Blackmon at Miami 12/03/24	(4-7)
	4	Jefferson Kouilbaly vs Pacific 11/18/24 Jayden Nunn vs Baylor 11/09/24	(4-6) (4-7)
3PT ATT	11	Landon Glasper vs NC A&T 12/21/24	(2-11)
JITAN	9	Tre Johnson at Texas 02/05/25	(3-9)
	9	Walter Clayton Jr. vs Florida 01/11/25	(2-9)
	9 9	Chaz Lanier at Tennessee 01/04/25 Marcus Millender vs UTSA 12/07/24	(5-9)
	9	Tomislav Ivisic vs Illinois 11/28/24	(3-9) (6-9)
	9	Elias Ralph vs Pacific 11/18/24	(1-9)
FT Made	10	Tre Johnson at Texas 02/05/25	(10-12)
	10	Cam Carter at LSU 01/15/25	(10-10)
	8 7	Asa Newell vs Georgia 01/23/25 Kasparas Jakucionis vs Illinois 11/28/24	(8-9)
FT ATT	12	Tre Johnson at Texas 02/05/25	(7-8) (10-12)
ITAII	10	Cam Carter at LSU 01/15/25	(10-12)
	10	Ante Beljan vs Little Rock 11/22/24	(6-10)
	9	Asa Newelll vs Georgia 01/23/25	(8-9)
DEDOLINIDO	9	Malik Dia vs Ole Miss 01/08/25	(5-9)
REBOUNDS	18 13	Igor Milicic Jr. at Tennessee 01/04/25 Johni Broom at Auburn 02/19/25	
	13	Arthur Kaluma Tre Johnson at Texas 02/05	/25
	12	Johnathan Lawson vs Little Rock 11/22/24	
	12 11	Norchad Omier vs Baylor 11/09/24	
OFF REB	6	Amari Williams at Kentucky 02/01/25 Igor Milicic Jr. at Tennessee 01/04/25	
UT KLD	4	Kadin Shedrick at Texas 02/05/25	
	4	Asa Newell vs Georgia 01/23/25	
	4	Thomas Haugh vs Florida 01/11/25 Sam Alexis vs Florida 01/11/25	
	4	Camian Shell vs NC A&T 12/21/24	
	4	Elias Ralph vs Pacific 11/18/24	
	4	Jackson Fields vs Troy 11/13/24	
DEF REB	12	Igor Milicic Jr. at Tennessee 01/04/25	
	10 10	Arthur Kaluma at Texas 02/05/25 Daimion Collins at LSU 01/15/25	
	10	Tomislav Ivisic vs Illinois 11/28/24	
ASSISTS	9	Wade Taylor IV at Texas A&M 02/15/25	
	9	Danny Wolf vs Michigan 12/10/24	
	7 6	Zakai Zeigler at Tennessee 01/04/25 Jaylen Murray vs Ole Miss 01/08/25	
	6	Nijel Pack at Miami 12/03/24	
	6	Kylan Boswell vs Illinois 11/28/24	
	6	Tayton Conerway vs Troy 11/13/24	
TURNOVERS	7	Lamar Washington vs Pacific 11/18/24	
	7 6	Marcus Rigsby Jr. vs Troy 11/13/24 Mark Sears vs Alabama 02/08/25	
	6	Isaiah Lewis vs Little Rock 11/22/24	
	6	Victor Baldes vs Troy 11/13/24	
BLK SHOTS	4	Daimion Collins at LSU 01/15/25	
	4 3	Mo Njie vs UTSA 12/07/24 Corey Chest at LSU 01/15/25	
	3	Alex Condon vs Florida 01/11/25	
	3	Tomislav Ivisic vs Illinois 11/28/24	
STEALS	4	Miles Kelly at Auburn 02/19/25	
	4	Zhuric Phelps at Texas A&M 02/15/25	
	4 3	Caleb Grill at Missouri 01/18/25 Derek Fountain at LSU 01/15/25	
	3 3	Zakai Zeigler at Tennessee 01/04/25	
	3	Jahmai Mashack at Tennessee 01/04/25	
	5	lardan Cainey at Tannaasaa 01/04/2E	
	3	Jordan Gainey at Tennessee 01/04/25	
	3 3	Brayden Fagbemim, vs UCA 12/14/24	
	3	Brayden Fagbemim, vs UCA 12/14/24 Tre Donaldson vs Michigan 12/10/24	
	3 3 3 3 3	Brayden Fagbemim, vs UCA 12/14/24 Tre Donaldson vs Michigan 12/10/24 Tai'Reon Joseph vs UTSA 12/07/24 Tayton Conerway vs Troy 11/13/24	
	3 3 3 3	Brayden Fagbemim, vs UCA 12/14/24 Tre Donaldson vs Michigan 12/10/24 Tai'Reon Joseph vs UTSA 12/07/24	

OPPONEN		HS/LOWS • (	AL ERA:	2 (2 3 (3
90	vs Illinois 11/28/		L, 77-90	4 (4
87	vs Michigan 12/1		W, 89-87	4 (4 4 (4
85 84	vs Missouri 02/2 vs Alabama 02/		W, 92-85 L, 81-85	4 (4
83	at Missouri 01/1		L, 65-83	
_	FFWFC	T POINTS:		14 (5
35	VS UMES 11/25/2		W, 109-35	17 (2 18 (8
49	vs Troy 11/13/24		W, 65-49	19 (5
57 58	vs UCA 12/14/24 vs LSU 02/12/25		W, 82-57 W, 70-58	19 (3
	V3 L30 0L/1L/L3		11, 10 30	
		<b>GOALS MADE:</b>		.111 (2
34 (34-62) 34 (34-59)	vs Alabama 02/ vs Michigan 12/1			.154 (4 .158 (3
30 (30-68)	vs Michigan 12/1			.167 (4
30 (30-62)	at Kentucky 02/			.182 (4
30 (30-57)	vs Illinois 11/28/	24		
М	OST FIELD GO	ALS ATTEMPT	ED:	26 (2
75 (27-75)	vs NC A&T 12/21/	24		20 (2
68 (30-68) 69 (27-69)	vs Missouri 02/2 at Tennessee 01			20 (2 18 (18
64 (25-64)	vs LSU 02/12/25			
64 (22-264) 64 (25-64)	at Texas 02/05/ vs Florida 01/11/			
64 (25-64)	VS FIOLIUA UI/II/	23		. 29 (2 28 (2
B	EST FIELD GO	AL PERCENTA	GE:	28 (18
30-49 FGA	.435 (20-46)	vs Georgia 01/23/2	5	27 (2
50-PLUS FGA	.576 (34-59) .520 (30-57)	vs Michigan 12/10/ vs Illinois 11/28/24	24	
60-PLUS FGA	.548 (34-62)	vs Alabama 02/08		10-19 FTA
	.484 (30-62)	at Kentucky 02/01	/25	
	.483 (29-60) .460 (29-63)	at Miami 12/03/24 at Missouri 01/18/2	25	. 20-29 FTA
				20-29 FTA
		D GOALS MADE	:	20 01110 0
14 (14-61) 18 (18-54)	vs UMES 11/25/2 vs UCA 12/14/24	4		30 PLUS F
20 (20-46)	vs Georgia 01/23			
21 (21-51) 21 (21-55)	vs Oklahoma 01	/25/25		3 (3
21 (21-55)	vs Troy 11/13/24			. 3 (3 4 (4
FEV	VEST FIELD G	OALS ATTEMP	TED:	5 (5
46 (20-46)	vs Georgia 01/2			
50 (23-50) 51 (21-51)	vs Ole Miss 01/0 vs Oklahoma 01			5 (5
54 (18-54)	vs UCA 12/14/24			. 6 (3
WO			05.	7 (4
.230 (14-61)	VS UMES 11/25/2	OAL PERCENTA	GE:	8 (6 8 (3
.333 (18/54)	vs UCA 12/14/24	*		()
.344 (22-64)	at Texas 02/05/			
.360 (27-75) .379 (22-58)	vs NC A&T 12/21/ vs Lipscomb 11/			.375 (3
				500 (3 529 (9
		INTERS MADE:		.571 (4
15 (15-31) 12 (12-35)	vs Illinois 11/28/ vs Pacific 11/18/2			
12 (12-36)	vs Missouri 02/2	22/25		51
11 (11-23)	at Missouri 01/1	8/25		. 49
M	UCT 3-DOINT	ERS ATTEMPTI	·	42 41
36 (12-36)	vs Missouri 02/2		-U.	41
35 (12-35)	vs Pacific 11/18/2	24		
31 (15-31) 29 (9-29)	vs Illinois 11/28/ at Miami 12/03/			
L7 (7L7)	at maini 12/03/	L 1		. 24 17
		T PERCENTAGE		17
10-19 3PTA	.444 (8-18)	vs Michigan 12/10/		16
20-29 3PTA	.333 (9-27) .478 (11-23)	vs Lipscomb 11/06, at Missouri 01/18/2		
	.435 (10-23)	at Kentucky 02/01	/25	33
	.391 (9-23) .385 (10-26)	vs Ole Miss 01/08/ at Tennessee 01/0		30
30-PLUS 2PTA	.385 (10-28) .484 (15-31)	vs Illinois 11/28/24	7/23	29 28
	.343 (12-35)	vs Pacific 11/18/24	' <b>2</b> E	28
	.333 (12-36)	vs Missouri 02/22/	25	28
				22
				22
				28 28

2	(2-17)	vs Oakland 12/30/	NTERS MADE:
3	(3-19)	vs Troy 11/13/24	
4	(4-24)	at Auburn 02/19/2	
4 4	(4-22) (4-26)	vs NC A&T 12/21/2 vs UMES 11/25/24	
4	(4 20)	VS UNILS 11/23/24	
	FEV	VEST 3-POINT	ERS ATTEMPTED:
14	(5-14)	vs Georgia 01/23/	
17 18	(2-17)	vs Oakland 12/30/ vs Michigan 12/10	
19	(8-18) (5-19)	vs Alabama 02/0	
19	(3-19)	vs Troy 11/13/24	
.111	(2-17)	vs Oakland 12/30/	<b>F PERCENTAGE:</b>
.iii 154	(4-26)	vs UMES 11/25/24	214
158	(3-19)	vs Troy 11/13/24	-
167 182	(4-24) (4-22)	at Auburn 02/19/2 vs NC A&T 12/21/2	
IUL	(4 LL)	V3 NC Adl IL/LI/L	r
			HROWS MADE:
26	(26-28)	at LSU 01/15/25	
20 20	(20-27) (20-29)	at Texas 02/05/25 vs Georgia 01/23/	
18	(18-28)	vs Ole Miss 01/08	
			OWS ATTEMPTED:
29 28	(20-29) (26-28)	vs Georgia 01/23/ at LSU 01/15/25	25
28 28	(26-28) (18-23)	vs Ole Miss 01/08	25
27	(20-27)	at Texas 02/05/25	
10.5			W PERCENTAGE:
)-19 F	IA	.923 (12-13) .800 (12-15)	vs Pacific 11/18/24 at Tennessee 01/04/25
		.778 (14-18)	vs UCA 12/21/24
)-29	FTA	.929 (26-28)	at LSU 01/15/25
		.800 (16-20) .741 (20-27)	vs Oklahoma 01/25/25 at Texas 02/05/25
) PLL	JS FTA		
			THROWS MADE:
3	(3-6) (3-8)	vs LSU 02/12/25	
3 3 4	(3-6) (3-8) (4-7)	vs LSU 02/12/25 vs UMES 11/25/24 vs Troy 11/13/24	
3	(3-8)	vs UMES 11/25/24	
3 4	(3-8) (4-7) (5-5)	vs UMES 11/25/24 vs Troy 11/13/24 vs UTSA 12/07/24	NUC ATTEMPTED.
3 4 5	(3-8) (4-7) (5-5) FEW	vs UMES 11/25/24 vs Troy 11/13/24 vs UTSA 12/07/24 EST FREE THI	OWS ATTEMPTED:
3 4	(3-8) (4-7) (5-5)	vs UMES 11/25/24 vs Troy 11/13/24 vs UTSA 12/07/24	OWS ATTEMPTED:
3 4 5 5 6 7	(3-8) (4-7) (5-5) <b>FEW</b> (5-5) (3-6) (4-7)	vs UMES 11/25/24 vs Troy 11/13/24 vs UTSA 12/07/24 <b>EST FREE THI</b> vs UTSA 12/07/24 vs LSU 02/12/25 vs Troy 11/13/24	OWS ATTEMPTED:
3 4 5 5 6 7 8	(3-8) (4-7) (5-5) (5-5) (3-6) (4-7) (6-8)	vs UMES 11/25/24 vs Troy 11/13/24 vs UTSA 12/07/24 <b>EST FREE THI</b> vs UTSA 12/07/24 vs LSU 02/12/25 vs Troy 11/13/24 at Miami 12/03/24	OWS ATTEMPTED:
3 4 5 5 6 7	(3-8) (4-7) (5-5) <b>FEW</b> (5-5) (3-6) (4-7)	vs UMES 11/25/24 vs Troy 11/13/24 vs UTSA 12/07/24 <b>EST FREE THI</b> vs UTSA 12/07/24 vs LSU 02/12/25 vs Troy 11/13/24	OWS ATTEMPTED:
3 4 5 5 6 7 8	(3-8) (4-7) (5-5) (5-5) (3-6) (4-7) (6-8) (3-8)	vs UMES 11/25/24 vs Troy 11/13/24 vs UTSA 12/07/24 <b>EST FREE THI</b> vs UTSA 12/07/24 vs LSU 02/12/25 vs Troy 11/13/24 at Miami 12/03/24 vs UMES 11/25/24 <b>RST FREE THR</b>	OWS ATTEMPTED:
3 4 5 5 6 7 8 8 8 8	(3-8) (4-7) (5-5) (3-6) (4-7) (6-8) (3-8) <b>WOF</b> (3-8)	vs UMES 11/25/24 vs Troy 11/13/24 vs UTSA 12/07/24 <b>EST FREE THI</b> vs UTSA 12/07/24 vs LSU 02/12/25 vs Troy 11/13/24 at Miami 12/03/24 vs UMES 11/25/24 <b>EST FREE THR</b> vs UMES 11/25/24	
3 4 5 6 7 8 8 8 375 600	(3-8) (4-7) (5-5) (5-5) (3-6) (4-7) (6-8) (3-8) (3-8) (3-8) (3-6)	vs UMES 11/25/24 vs Troy 11/13/24 vs UTSA 12/07/24 <b>EST FREE THI</b> vs UTSA 12/07/24 vs LSU 02/12/25 vs Troy 11/13/24 at Miami 12/03/24 vs UMES 11/25/24 <b>EST FREE THR</b> vs UMES 11/25/24 vs LSU 02/12/25	OW PERCENTAGE:
3 4 5 5 6 7 8 8 8 8	(3-8) (4-7) (5-5) (3-6) (4-7) (6-8) (3-8) <b>WOF</b> (3-8)	vs UMES 11/25/24 vs Troy 11/13/24 vs UTSA 12/07/24 <b>EST FREE THI</b> vs UTSA 12/07/24 vs LSU 02/12/25 vs Troy 11/13/24 at Miami 12/03/24 vs UMES 11/25/24 <b>EST FREE THR</b> vs UMES 11/25/24	OW PERCENTAGE:
3 4 5 6 7 8 8 8 375 500 529	(3-8) (4-7) (5-5) (5-5) (3-6) (4-7) (6-8) (3-8) (3-8) (3-8) (3-6) (9-17)	vs UMES 11/25/24 vs Troy 11/13/24 vs UTSA 12/07/24 <b>EST FREE THI</b> vs UTSA 12/07/24 vs LSU 02/12/25 vs Troy 11/13/24 at Miami 12/03/24 vs UMES 11/25/24 <b>RST FREE THR</b> vs UMES 11/25/24 vs LWES 11/25/24 vs LNES 11/25/24 vs NC A&T 12/21/2 vs Troy 11/13/24	OW PERCENTAGE:
3 4 5 6 7 8 8 8 375 500 529 571	(3-8) (4-7) (5-5) (5-5) (3-6) (4-7) (6-8) (3-8) (3-8) (3-8) (3-6) (9-17)	vs UMES 11/25/24 vs Troy 11/13/24 vs UTSA 12/07/24 <b>EST FREE THI</b> vs UTSA 12/07/24 vs LSU 02/12/25 vs Troy 11/13/24 <b>ts UMES 11/25/24</b> <b>ts TFREE THR</b> vs UMES 11/25/24 vs UMES 11/25/24 vs LSU 02/12/25 vs NC A&T 12/21/2 vs Troy 11/13/24	OW PERCENTAGE:
3 4 5 6 7 8 8 8 375 500 529	(3-8) (4-7) (5-5) (5-5) (3-6) (4-7) (6-8) (3-8) (3-8) (3-8) (3-6) (9-17)	vs UMES 11/25/24 vs Troy 11/13/24 vs UTSA 12/07/24 <b>EST FREE THI</b> vs UTSA 12/07/24 vs LSU 02/12/25 vs Troy 11/13/24 at Miami 12/03/24 vs UMES 11/25/24 <b>RST FREE THR</b> vs UMES 11/25/24 vs LWES 11/25/24 vs LNES 11/25/24 vs NC A&T 12/21/2 vs Troy 11/13/24	OW PERCENTAGE: B BOUNDS: 4/25
3 4 5 6 7 8 8 8 375 600 529 571 51 49 42	(3-8) (4-7) (5-5) (5-5) (3-6) (4-7) (6-8) (3-8) (3-8) (3-8) (3-6) (9-17)	vs UMES t1/25/24 vs Troy 11/13/24 vs UTSA 12/07/24 <b>EST FREE THI</b> vs UTSA 12/07/24 vs LSU 02/12/25 vs Troy 11/13/24 vs UMES 11/25/24 <b>RST FREE THR</b> vs UMES 11/25/24 <b>RST FREE THR</b> vs UMES 11/25/24 vs Troy 11/13/24 <b>MOST RE</b> at Tennessee 01/ vs Florida 01/11/21 at Auburn 02/19/2	OW PERCENTAGE: B BOUNDS: 4/25 5
3 4 5 6 7 8 8 8 375 600 529 571 51 49 42 41	(3-8) (4-7) (5-5) (5-5) (3-6) (4-7) (6-8) (3-8) (3-8) (3-8) (3-6) (9-17)	vs UMES 11/25/24 vs Troy 11/13/24 vs UTSA 12/07/24 <b>EST FREE THI</b> vs UTSA 12/07/24 <b>EST FREE THI</b> vs UUSA 12/07/24 at Miami 12/03/24 vs UMES 11/25/24 <b>EST FREE THR</b> vs UMES 11/25/24 <b>EST FREE THR</b> vs UMES 11/25/24 vs LSU 02/12/25 vs NC A&T 12/21/2 vs Troy 11/13/24 <b>EXT FREE THR</b> at Tennessee 01/( vs Florida 01/11/24 <b>EXT FREE CHR</b> at Tennessee 01/( vs Florida 01/11/24) <b>EXT FREE CHR</b>	OW PERCENTAGE: B BOUNDS: 4/25 5
3 4 5 6 7 8 8 8 375 500 529 571 51 49 42	(3-8) (4-7) (5-5) (5-5) (3-6) (4-7) (6-8) (3-8) (3-8) (3-8) (3-6) (9-17)	vs UMES t1/25/24 vs Troy 11/13/24 vs UTSA 12/07/24 <b>EST FREE THI</b> vs UTSA 12/07/24 vs LSU 02/12/25 vs Troy 11/13/24 vs UMES 11/25/24 <b>RST FREE THR</b> vs UMES 11/25/24 <b>RST FREE THR</b> vs UMES 11/25/24 vs Troy 11/13/24 <b>MOST RE</b> at Tennessee 01/ vs Florida 01/11/21 at Auburn 02/19/2	OW PERCENTAGE: B BOUNDS: 4/25 5
3 4 5 6 7 8 8 8 375 600 529 571 51 49 42 41	(3-8) (4-7) (5-5) (3-6) (4-7) (6-8) (3-8) (3-8) (3-8) (3-8) (3-6) (9-17) (4-7)	vs UMES 11/25/24 vs Troy 11/13/24 vs UTSA 12/07/24 <b>EST FREE THI</b> vs UTSA 12/07/24 vs LSU 02/12/25 vs Troy 11/13/24 at Miami 12/03/24 vs UMES 11/25/24 <b>EST FREE THR</b> vs UMES 11/25/24 <b>EST FREE THR</b> vs UMES 11/25/24 vs LSU 02/12/25 vs NC A&T 12/21/2 vs Troy 11/13/24 <b>MOST RE</b> at Tennessee 01/( vs Florida 01/11/2! at Texas 02/05/22 vs NC A&T 12/21/2	OW PERCENTAGE: B BOUNDS: 4/25 5
3 4 5 6 7 8 8 8 375 600 529 571 51 49 42 41 41 24	(3-8) (4-7) (5-5) (3-6) (4-7) (6-8) (3-8) (3-8) (3-8) (3-8) (3-6) (9-17) (4-7)	vs UMES t1/25/24 vs Troy 11/13/24 vs UTSA 12/07/24 <b>EST FREE THI</b> vs UTSA 12/07/24 vs LSU 02/12/25 vs Troy 11/13/24 at Miami 12/03/24 vs UMES 11/25/24 <b>EST FREE THR</b> vs UMES 11/25/24 vs LSU 02/12/25 vs NC A&T 12/21/2 at Tennessee 01// vs Florida 01/11/21 at Tennessee 01// vs NC A&T 12/21/2 <b>EST OFFENSI</b> at Tennessee 01//	OW PERCENTAGE: BOUNDS: 4/25 5 4 VE REBOUNDS: 4/25
3 4 5 6 7 8 8 8 375 500 529 571 51 49 42 41 41 24 17	(3-8) (4-7) (5-5) (3-6) (4-7) (6-8) (3-8) (3-8) (3-8) (3-8) (3-6) (9-17) (4-7)	vs UMES 11/25/24 vs Troy 11/13/24 vs UTSA 12/07/24 <b>EST FREE THI</b> vs UTSA 12/07/24 vs LUSA 12/07/24 vs LSU 02/12/25 vs Troy 11/13/24 at Miami 12/03/24 vs UMES 11/25/24 <b>EST FREE THR</b> vs UMES 11/25/24 <b>EXT FREE THR</b> vs UMES 11/25/24 vs LSU 02/12/25 vs NC A&T 12/21/2 vs Troy 11/13/24 <b>MOST RE</b> at Tennessee 01/( vs Florida 01/11/2 at Auburn 02/19/2 at Tensessee 01/( vs NC A&T 12/21/2 vs NC A&T 12/21/2	OW PERCENTAGE: 4 BOUNDS: 4/25 5 4 VE REBOUNDS: 4/25 /25
3 4 5 6 7 8 8 8 375 600 529 571 51 49 42 41 41 24	(3-8) (4-7) (5-5) (3-6) (4-7) (6-8) (3-8) (3-8) (3-8) (3-8) (3-6) (9-17) (4-7)	vs UMES 11/25/24 vs Troy 11/13/24 <b>EST FREE THI</b> vs UTSA 12/07/24 <b>EST FREE THI</b> vs UTSA 12/07/24 vs LSU 02/12/25 vs Troy 11/13/24 at Miami 12/03/24 vs UMES 11/25/24 <b>RST FREE THR</b> vs UMES 11/25/24 <b>VS UMES 11/25/24</b> vs UMES 11/25/24 vs LSU 02/12/25 vs NC A&T 12/21/2 vs Troy 11/13/24 <b>MOST RE</b> at Tennessee 01// vs Florida 01/11/21 at Texas 02/05/22 vs NC A&T 12/21/2 vs NC A&T 12/21/2 vs NC A&T 12/21/2	OW PERCENTAGE: BOUNDS: 4/25 5 4 VE REBOUNDS: 4/25 4 25
3 4 5 6 7 8 8 8 375 500 529 571 51 49 42 41 41 24 17 17	(3-8) (4-7) (5-5) (3-6) (4-7) (6-8) (3-8) (3-8) (3-8) (3-8) (3-6) (9-17) (4-7)	vs UMES 11/25/24 vs Troy 11/13/24 vs UTSA 12/07/24 <b>EST FREE THI</b> vs UTSA 12/07/24 vs LUSA 12/07/24 vs LSU 02/12/25 vs Troy 11/13/24 at Miami 12/03/24 vs UMES 11/25/24 <b>EST FREE THR</b> vs UMES 11/25/24 <b>EXT FREE THR</b> vs UMES 11/25/24 vs LSU 02/12/25 vs NC A&T 12/21/2 vs Troy 11/13/24 <b>MOST RE</b> at Tennessee 01/( vs Florida 01/11/2 at Auburn 02/19/2 at Tensessee 01/( vs NC A&T 12/21/2 vs NC A&T 12/21/2	OW PERCENTAGE: BOUNDS: 4/25 5 4 VE REBOUNDS: 4/25 4 25
3 4 5 6 7 8 8 8 7 5 6 00 529 571 5 1 49 42 41 41 24 17 17 16	(3-8) (4-7) (5-5) (3-6) (4-7) (6-8) (3-8) (3-8) (3-8) (3-6) (9-17) (4-7)	vs UMES 11/25/24 vs Troy 11/13/24 vs UTSA 12/07/24 <b>EST FREE THI</b> vs UTSA 12/07/24 vs LSU 02/12/25 vs Troy 11/13/24 at Miami 12/03/24 vs UMES 11/25/24 <b>RST FREE THR</b> vs UMES 11/25/24 <b>RST FREE THR</b> vs UMES 11/25/24 vs LSU 02/12/25 vs NC A&T 12/21/2 vs Troy 11/13/24 <b>MOST RE</b> at Tennessee 01/4 vs Florida 01/11/2 at Texas 02/05/25 vs NC A&T 12/21/2 vs Florida 01/11/2 <b>SST DEFENS</b>	OW PERCENTAGE: BOUNDS: 4/25 5 4/25 4/
3 4 5 6 7 8 8 8 375 5000 529 571 49 42 41 41 24 17 17 16 33	(3-8) (4-7) (5-5) (3-6) (4-7) (6-8) (3-8) (3-8) (3-8) (3-6) (9-17) (4-7)	vs UMES 11/25/24 vs Troy 11/13/24 vs UTSA 12/07/24 <b>EST FREE THI</b> vs UTSA 12/07/24 vs LUSA 12/07/24 vs LSU 02/12/25 vs Troy 11/13/24 at Miami 12/03/24 vs UMES 11/25/24 <b>EST FREE THR</b> vs UMES 11/25/24 <b>EXT FREE THR</b> vs UMES 11/25/24 vs LSU 02/12/25 vs NC A&T 12/21/2 vs Troy 11/13/24 <b>MOST RE</b> at Tennessee 01/( vs Florida 01/11/21 <b>IOST DEFENSI</b> vs Florida 01/11/21	OW PERCENTAGE: BOUNDS: 4/25 5 4/25 VE REBOUNDS: VE REBOUNDS:
3 4 5 6 7 8 8 8 375 000 529 571 51 49 42 41 41 7 7 6 24 17 17 16 33 30	(3-8) (4-7) (5-5) (3-6) (4-7) (6-8) (3-8) (3-8) (3-8) (3-6) (9-17) (4-7)	vs UMES 11/25/24 vs Troy 11/13/24 EST FREE THI vs UTSA 12/07/24 EST FREE THI vs UTSA 12/07/24 vs LSU 02/12/25 vs Troy 11/13/24 at Miami 12/03/24 vs UMES 11/25/24 EST FREE THR vs UMES 11/25/24 vs LSU 02/12/25 vs NC A&T 12/21/2 vs Troy 11/13/24 MOST RE at Tennessee 01// vs Florida 01/11/21 vs NC A&T 12/21/2 vs Florida 01/11/21 vs Florida 01/11/21 vs Florida 01/11/21 vs Florida 01/11/21 vs Ole Miss 01/08	OW PERCENTAGE: BOUNDS: 4/25 5 4/25 VE REBOUNDS: 4/25 VE REBOUNDS: 25
3 4 5 6 7 8 8 8 375 5000 529 571 49 42 41 41 24 17 17 16 33	(3-8) (4-7) (5-5) (3-6) (4-7) (6-8) (3-8) (3-8) (3-8) (3-6) (9-17) (4-7)	vs UMES 11/25/24 vs Troy 11/13/24 vs UTSA 12/07/24 <b>EST FREE THI</b> vs UTSA 12/07/24 vs LUSA 12/07/24 vs LSU 02/12/25 vs Troy 11/13/24 at Miami 12/03/24 vs UMES 11/25/24 <b>EST FREE THR</b> vs UMES 11/25/24 <b>EXT FREE THR</b> vs UMES 11/25/24 vs LSU 02/12/25 vs NC A&T 12/21/2 vs Troy 11/13/24 <b>MOST RE</b> at Tennessee 01/( vs Florida 01/11/21 <b>IOST DEFENSI</b> vs Florida 01/11/21	OW PERCENTAGE: BOUNDS: 4/25 5 4/25 4/25 4/25 4/25 4/25 5 4 4/25 5 4 4/25 5 4 4 4 4 5 4 4 4 4 4 4 4 4 4 4 4 4 4
3 4 5 6 7 8 8 8 375 000 529 571 51 49 42 41 41 7 17 16 33 30 29 28 28	(3-8) (4-7) (5-5) (3-6) (4-7) (6-8) (3-8) (3-8) (3-8) (3-6) (9-17) (4-7)	vs UMES 11/25/24 vs Troy 11/13/24 EST FREE THI vs UTSA 12/07/24 EST FREE THI vs UTSA 12/07/24 vs LSU 02/12/25 vs Troy 11/13/24 at Miami 12/03/24 vs UMES 11/25/24 EST FREE THR vs UMES 11/25/24 EST FREE THR vs UMES 11/25/24 vs LSU 02/12/25 vs NC A&T 12/21/2 vs Troy 11/13/24 EXT FREE THR vs UMES 11/25/24 vs LSU 02/12/25 vs NC A&T 12/21/2 vs Troy 11/13/24 EXT OFFENSE at Tennessee 01/( vs Florida 01/11/21 vs Nissouri 02/22 vs NC A&T 12/21/2 vs N	OW PERCENTAGE: 4 BOUNDS: 4/25 5 4 VE REBOUNDS: 4/25 25 5
3 4 5 6 7 8 8 8 7 5 7 8 8 8 8 7 5 7 8 8 8 7 5 7 8 8 8 7 5 7 8 8 8 7 5 7 8 8 8 7 5 7 8 8 8 7 5 7 8 8 8 7 5 7 8 8 8 7 7 8 8 8 8	(3-8) (4-7) (5-5) (3-6) (4-7) (6-8) (3-8) (3-8) (3-8) (3-6) (9-17) (4-7)	vs UMES 11/25/24 vs Troy 11/13/24 vs UTSA 12/07/24 <b>EST FREE THI</b> vs UTSA 12/07/24 vs LSU 02/12/25 vs Troy 11/13/24 at Miami 12/03/24 vs UMES 11/25/24 <b>EST FREE THR</b> vs UMES 11/25/24 <b>EST FREE THR</b> vs UMES 11/25/24 vs LSU 02/12/25 vs NC A&T 12/21/2 vs Troy 11/13/24 <b>MOST RE</b> at Tennessee 01/4 vs Florida 01/11/21 at Auburn 02/19/2 at Texas 02/05/25 vs NC A&T 12/21/2 vs Florida 01/11/21 vs Florida 01/11/2	OW PERCENTAGE: 4 BOUNDS: 4/25 5 4 VE REBOUNDS: 4/25 25 5
3 4 5 6 7 8 8 8 375 000 529 571 51 49 42 41 41 7 17 16 33 30 29 28 28	(3-8) (4-7) (5-5) (3-6) (4-7) (6-8) (3-8) (3-8) (3-8) (3-6) (9-17) (4-7)	vs UMES 11/25/24 vs Troy 11/13/24 vs UTSA 12/07/24 <b>EST FREE THI</b> vs UTSA 12/07/24 vs USA 12/07/24 vs USA 12/07/24 vs USU 02/12/25 vs Troy 11/13/24 <b>EST FREE THR</b> vs UMES 11/25/24 <b>EST FREE THR</b> vs NC A&T 12/21/2 vs Florida 01/11/24 vs OLE Misso 01/08 at Auburn 02/19/2 at Texas 02/05/25 zd Missouri 01/18/ vs Illinois 11/28/24	OW PERCENTAGE: BOUNDS: 4/25 5 4 VE REBOUNDS: 4/25 25 5 25 25
3 4 5 6 7 8 8 8 375 000 529 571 51 49 42 41 41 7 17 16 33 30 29 28 28	(3-8) (4-7) (5-5) (3-6) (4-7) (6-8) (3-8) (3-8) (3-8) (3-6) (9-17) (4-7)	vs UMES 11/25/24 vs Troy 11/13/24 vs UTSA 12/07/24 <b>EST FREE THI</b> vs UTSA 12/07/24 vs USA 12/07/24 vs USA 12/07/24 vs USU 02/12/25 vs Troy 11/13/24 <b>EST FREE THR</b> vs UMES 11/25/24 <b>EST FREE THR</b> vs NC A&T 12/21/2 vs Florida 01/11/24 vs OLE Misso 01/08 at Auburn 02/19/2 at Texas 02/05/25 zd Missouri 01/18/ vs Illinois 11/28/24	OW PERCENTAGE: 4 BOUNDS: 4/25 5 4 VE REBOUNDS: 4/25 25 5
3 4 5 6 7 8 8 8 8 375 000 529 571 49 42 41 41 41 7 17 16 33 30 29 28 28 28 28 28 28 28 28 22 22	(3-8) (4-7) (5-5) (3-6) (4-7) (6-8) (3-8) (3-8) (3-8) (3-6) (9-17) (4-7)	vs UMES 11/25/24 vs Troy 11/13/24 est FREE THI vs UTSA 12/07/24 est FREE THI vs UTSA 12/07/24 vs LSU 02/12/25 vs Troy 11/13/24 at Miami 12/03/24 vs UMES 11/25/24 est FREE THR vs UMES 11/25/24 est 12/21/2 vs Troy 11/13/24 est 12/21/2 vs Troy 11/13/24 est 12/21/2 vs Troy 11/13/24 est 12/21/2 vs Troy 11/13/24 est 12/21/2 vs NC A&T 12/21/2 vs Florida 01/11/21 vs Florida 01/11/21 vs Florida 01/11/21 vs Florida 01/11/21 vs SIeorida 01/11/21 vs SIeorida 01/11/21 vs SIeorida 01/11/21 vs SIeorida 01/11/21 vs SIeorida 01/11/21 vs Ole Miss 01/08 at Texas 02/05/25 at Missouri 01/18 vs IIInois 11/28/22 est Alaburn 02/19/2 st Texas 02/05/25 at Missouri 01/18 vs USA 12/07/24	OW PERCENTAGE: BOUNDS: 4/25 5 4/25 5 4/25 5 4/25 5 4/25 5 225 EBOUNDS:
3 4 5 6 7 8 8 8 8 375 6 7 7 8 8 8 8 375 6 00 529 571 49 42 41 41 7 17 16 33 30 229 28 22	(3-8) (4-7) (5-5) (3-6) (4-7) (6-8) (3-8) (3-8) (3-8) (3-6) (9-17) (4-7)	vs UMES 11/25/24 vs Troy 11/13/24 vs UTSA 12/07/24 <b>EST FREE THI</b> vs UTSA 12/07/24 vs UTSA 12/07/24 <b>EST FREE THI</b> vs UMES 11/25/24 <b>EST FREE THR</b> vs UMES 11/25/24 <b>EST FREE THR</b> vs UMES 11/25/24 <b>EST FREE THR</b> vs UMES 11/25/24 vs LSU 02/12/25 vs NC A&T 12/21/2 vs Troy 11/13/24 <b>EXT FREE THR</b> at Tennessee 01/6 vs Florida 01/11/21 vs Florida 01/11/22 vs VC A&T 12/21/22 vs UC A&T 12/21/22 vs UC A&T 12/21/22 vs UC A&T 12/21/22 vs UC A&T 12/21/24	OW PERCENTAGE: BOUNDS: 4/25 5 4/25 5 4/25 5 4/25 5 225 EBOUNDS:

	EWEST OFFENSIVE REBOUNDS:
4	vs UTSA 12/07/24
5	vs Lipscomb 11/06/24
6	vs Ole Miss 01/08/25
6	vs UCA 12/14/24
6	vs Illinois 11/28/24
FE	EWEST DEFENSIVE REBOUNDS:
16	vs UCA 12/14/24
17	vs Oakland 12/30/214
18	vs Missouri 02/22/25
18	vs UTSA 12/07/24
	MOST ASSISTS:
20	at Missouri 01/18/25
18	at Tennessee 01/04/25
18	vs Michigan 12/10/24
17	vs Alabama 02/08/25
	FEWEST ASSISTS:
3	vs UMES 11/25/24
7	vs Georgia 01/23/25
7	vs NC A&T 12/21/24
7	vs UTSA 12/07/24
	MOST STEALS:
11	at Texas A&M 02/15/25
10	at Missouri 01/18/25
10	at Tennessee 01/04/25
10	vs Pacific 11/18/24
2	FEWEST STEALS:
2	at Kentucky 02/01/25
3 4	at Miami 12/03/24 vs Florida 01/11/25
4	vs UMES 11/25/24
	MOST BLOCKED SHOTS:
11	at LSU 01/15/25
7	vs Florida 01/11/25
5	vs Troy 11/13/24
	FEWEST BLOCKED SHOTS:
0	at Missouri 01/18/25
0	vs Pacific 11/18/24
1 (9x)	LAST vs Missouri 02/22/25
	MOST TURNOVERS:
24	vs Troy 11/13/24
19	vs UMES 11/25/24
19	vs Little Rock 11/22/24
19	vs Lipscomb 11/06/24
5	FEWEST TURNOVERS: vs Ole Miss 01/08/25
5 8	vs NC A&T 12/21/24
8	vs Baylor 11/09/24
9 (4x)	LAST vs LSU 02/12/25

JOHNELL DAVIS

6-4, 205, G, Grad. Sr. || Gary, Ind. || 21st Century Charter HS || Florida Atlantic

First Name is Pronounced: john-ELL ... Known as "Nelly" ... Graduated from FAU in the summer of 2024 with a
degree in Business ... Is pursuing a second undergraduate degree in Arts & Sciences at Arkansas ... Son of John and
Lucresia Davis ... Older siblings: Sister Jaunesia ... Brothers Jonathan and Jeffrey.

- 2024 NABC All-District 24 first team || 2024 AAC co-Player of the Year || 2024 All-AAC first team || 2023 NABC All-District 17 first team || 2023 Conference USA Sixth Player of the Year || 2023 All-C-USA first team || 2023 C-USA All-Tournament Team
- Slowed in the preseason and later missed two games (NC A&T & Oakland) with a wrist injury.
   LAST NINE GAMES ... 26 Steals (2.9 avg)

	G/GS	MIN / AVG	FG	FG%	3PT	3PT%	FT	0-D = REB	AVG	Α	ST	PTS/AVG
1st 6 SEC GMS	6/1	159 / 26.5	13-49	.265	7-32	.219	8-8	6 • 13 = 19	3.2	5	4	41 / 6.8
Last 8 SEC GMS	8/8	282 / 35.2	40-104	.385	15-48	.313	28-34	4-23 = 27	3.4	17	23	123 / 15.4

#### 2024-25 HIGHLIGHTS

- UMES: Hit his first 3-point attempt and finished 4-of-7 from deep for 16 points ... Added five rebounds, four assists and two steals.
- •vs ILLINOIS: Dished out a season-high six assists (6 of the team's 12 for the game)
- at MIAMI: Tied for the team lead with five rebounds and tw0 steals ... Sank 3-of-6 from deep and scored 11 of his 12 points in the second half in the come-from-behind win.
- vs UTSA: Once again had a strong second half to help the Hogs in the come-from-behind win ... Scored 13 points, 10 in the second half ... Was 4-of-5 from the field (2-of-3 3PT) in the period.
- vs MICHIGAN: Only scored six points (2-of-8 FG; 1-of-4 3PT) with four rebounds but made a big defensive play inside the final three seconds to help preserve the win as he tipped away a pass to a player at the basket to force a last-second shot, turn-around jumper at the free throw line.
   OLE MISS: Had 15 points, making three 3-pointers and going 4-of-4 from the line.
- GEORGIA: Had a then season-high three steals, including one with the game tied and 53 seconds left .... Added nine points and two assists
   OKLAHOMA: For the first time this season, led the team in scoring (18 points) as had then season-highs in free throws made and attempted (5-of-6) ... Had a season-high four steals.
- at KENTUCKY: Scored 18 points (7-of-14 FG / 3-of-6 3PT) ... Started the game draining a 3-point from the top of the key to set the tone ... Scored 12 of his 18 in the first half ... Tied his season-high with six assists, adding five rebounds and two steals.
- at TEXAS: Led the team with a season-high 24 points (his first 20-point game of the season) ... Tied season highs with field goals made (7), 3-pointers made (4) and steals while making a season-high six free throws and playing a season-high 39:25 (played all 20 minutes of the 2nd half) ... Made some key plays in the win ... FIRST to start the seocnd half, made two 3-pointers, made two free throws and had an assist as Arkansas opened with a 10-0 and 21-point lead ... SECOND with 4 minutes left and Arkansas leading by eight, Davis drained a 3-pointer ... THIRD with 50 seconds left and Arkansas clinging to a 5-point lead, Davis made two free throws ... FOURTH with 3 seconds left and Arkansas leading by five, Davis got his fourth steal and Arkansas went back up seven after two D.J. Wagner free throws.
- LSU: Played a game-high 36:03 and was a team-best +16 in the 12-point win ... Scored 11 points and tied his SEC-best with three steals.
- MISSOURI: Scored 18 points and led the team in both steals (4) and assists (4) ... His four steals tied his season and SEC highs ... Played all 20 minutes of the second half.

				J	JHN	ELL	DAV	IS i	2024	-25	GA	ME S	1/1	S										
Opponent	Date	GS	Min	FG	FGA	Pct	3FG	3A	Pct	FT	FTA	Pct	0	D	Tot	Avg	PF	FO	A	TO I	Blk	Stl	Pts	Avg
LIPSCOMB	11/06/24	*	36	7	12	.583	1	4	.250	0	0	.000	1	5	6	6.0		0	1	2	1	1	15	15.0
vs Baylor	11/09/24	*	22	2	9	.222	0	5	.000	4	4	1.000	2	1	3	4.5	3	0	1	1	0	0	8	11.5
TROY	11/13/24	*	32	3	9	.333	1	4	.250	0	0	.000	1	4	5	4.7	3	0	0	1	0	0	7	10.0
PACIFIC	11/18/24	*	33	3	5	.600	2	3	.667	0	0	.000	0	6	6	5.0		0	1	3	0	0	8	9.5
LITTLE ROCK	11/22/24	*	31	1	5	.200	0	3	.000	0	0	.000	1	2	3	4.6	2	0	2	2	0	2	2	8.0
UMES	11/25/24	*	26	5	8	.625	4	7	.571	2	2	1.000	0	6	6	4.8		0	4	1	0	2	16	9.3
vs Illinois	11/28/24	*	32	1	3	.333	1	2	.500	0	0	.000	1	1	2	4.4	2		6	1	0	2	3	8.4
at Miami (FL)	12/03/24	*	27	4	7	.571	3	6	.500	1	2	.500	1	4	5	4.5	4	0	0	1	0	2	12	8.9
UTSA	12/07/24	*	34	5	7	.714	3	5	.600	0	0	.000	0	1	1	4.1		0	3	4	1	0	13	9.3
vs Michigan	12/10/24	*	31	2	8	.250	1	4	.250	1	1	1.000	0	4	4	4.1	3		1	2	0	0	6	9.0
vs Central Arkansas	12/14/24	*	30	4	7	.571	3	6	.500	0	0	.000	0	1	1	3.8	1	0	1	1	0	0	11	9.2
N.C. A&T	12/21/24		(P-Inj																					
OAKLAND	12/30/24	DN	(P-Inj																					
at Tennessee	01/04/25		25	0	4	.000	0	4	.000	0	0	.000	1	1	2	3.7		0	0	1	0	0	0	8.4
OLE MISS	01/08/25		30	4	9	.444	3	7	.429	4	4	1.000	0	3	3	3.6			1	0	0	0	15	8.9
FLORIDA	01/11/25		20	0	8	.000	0	5	.000	0	0	.000	0	3	3	3.6	2		0	3	0	0	0	8.3
at LSU	01/14/25		28	4	8	.500	2	3	.667	0	0	.000	3	2	5	3.7	2	-	1	3	0	1	10	8.4
at Missouri	01/18/25		19	2	6	.333	1	3	.333	2	2	1.000	1	1	2	3.6	1	0	1	1	0	0		8.3
GEORGIA	01/22/25	*	37	3	14	.214	1	10	.100	2	2	1.000	1	3	4	3.6		0	2	3	0	3	9	8.4
OKLAHOMA	01/25/25	*	36	5	16	.313	3	11	.273	5	6	.833	1	2	3	3.6		0	0	1	0	4	18	8.9
at Kentucky	02/01/25	*	38	7	14	.500	3	6	.500		2	.500	0	5	5	3.6		0	6	1	0	2	18	9.4
at Texas	02/05/25	*	39	7	15	.467	4	8	.500	6	6	1.000	1	4	5	3.7	2		2	1	0	4	24	10.1
ALABAMA	02/08/25	*	29	4	13	.308	1	5	.200	4	4	1.000	1	2	3	3.7			0	1	0	1	13	10.2
LSU	02/12/25	*	36	4	13	.308	0	2	.000	3	5	.600	0	3	3	3.6		0	0	0	0	3	11	10.3
at Texas A&M	02/15/25	*	28	3	13	.231	1	7	.143	0	0	.000	0	3	3	3.6	3		1	4	0	2	7	10.1
at Auburn	02/19/25	*	37	5	9	.556	0	2	.000	4	5	.800	0	3	3	3.6		0	4	0	0	3	14	10.3
MISSOURI	02/22/25	*	39	5	11	.455	3	7	.429	5	6	.833	1	1	2	3.5		0	4	3	0	4	18	10.6
Totals		20	775	90	233	.386	41	129	.318	44	51	.863	17	71	88	3.5	52	0	42	41	2	36	265	10.6



#### <u>\_\_\_\_</u>

## PRESEASON HONORS • John R. Wooden Award Preseason Top 50 List

John K. Wooden Award Preseason top 50 List
 1 of 20 on NABC Division I Player of the Year List
 1 of 50 on Lute Olson Player of the Year Watch List
 1 of 50 on Jerry West Shooting Guard of the Year List
 All-America (3rd Team) - CBS / SI / Fox
 All-SEC (2nd Team) - SEC Media & Coaches

#1 overall transfer - On3
#1 "Impact Transfer" by Field of 68



## **DOUBLE-DOUBLES (6)**

)
)
)
)
)

#### DAVIS' PERSONAL BESTS

POINT	S	
Season:	24	at Texas (02/05/25)
Career:	35	vs Arizona (12/03/23)
SEC:	24	at Texas (02/05/25)
FG MA		
Season:	7 (3x)	LAST at Texas (02/05/25)
Career:	15	vs Arizona (12/03/23)
SEC:	7 (2x)	LAST at Texas (02/05/25)
FG AT		
Season:	16	vs Oklahoma (01/25/25)
Career:	27	vs Arizona (12/03/23)
SEC:	16	vs Oklahoma (01/25/25)
3-POI		MADE
Season:	4 (2x)	LAST at Texas (02/05/25)
Career:	6 (2x)	LAST vs North Texas (01/28/24)
SEC:	4	at Texas (02/05/25)
Season:	11	vs Oklahoma (01/25/25)
Career:	11	vs Oklahoma (01/25/25)
SEC:	11	vs Oklahoma (01/25/25)
FT MA		
Season:	6	at Texas (02/05/25)
Career:	10	vs UAB (01/05/23)
SEC:	6	at Texas (02/05/25)
FT ATT		
Season:	6	vs Oklahoma (01/25/25)
Career: SEC:	<b>11</b> 6	vs UAB (01/05/23) vs Oklahoma (01/25/25)
	-	VS UKIdIIUIIId (UI/23/23)
REBOU	6 (2x)	LAST vs Pacific (11/18/24)
Season: Career:		LAST vs Bryant (11/19/23)
SEC:	<b>12 (2x)</b> 5 (3x)	LAST at Texas (02/05/25)
ASSIS		
Season:	6 (2x)	LAST at Kentucky (02/01/25)
Career:	8	vs Tulane (01/11/24)
SEC:	6	at Kentucky (02/01/25)
STEAL	-	
Season:	4 (4x)	vs Missouri (02/22/25)
Career:	5	vs Fairleigh Dickinson (03/19/23)
SEC:	4 (3x)	vs Missouri (02/22/25)
BLOCK		
Season:	1(2x)	LAST vs UTSA (12/07/24)
Career:	2 (2x)	LAST vs La. Tech (02/03/22)
SEC:		
MINUT	ES	
Season:	39:25	at Texas (02/05/25)
Career:	48:32	vs Arizona (12/23/23)
SEC:	39:25	at Texas (02/05/25)

								JO	HNEL	L DAV	IS CA	REER	STATI	STICS	5										
Year	GP	GS	Min	Avg	FG	FGA	Pct	3FG	3FGA	Pct	FT	FTA	Pct	Off	Def	Tot	Avg	PF	F0	Ast	T0	Blk	Stl	Pts	Avg
2020-21 (FAU)	23	0	224	9.7	29	61	.475	6	26	.231	10	13	.769	25	39	64	2.8	27	0	24	17	4	13	74	3.2
2021-22 (FAU)	34	3	646	19.0	81	175	.463	23	69	.333	45	56	.804	37	106	143	4.2	70	0	34	44	7	37	230	6.8
2022-23 (FAU)	37	16	962	26.0	176	362	.486	45	126	.357	112	131	.855	43	158	201	5.4	66	1	61	68	5	56	509	13.8
2023-24 (FAU)	34	34	1098	32.3	214	443	.483	58	140	.414	132	154	.857	47	166	213	6.3	96	1	100	97	7	49	618	18.2
2024-25 (ARK)	25	20	775	31.0	90	233	.386	41	129	.318	44	51	.863	17	71	88	3.5	52	0	42	41	2	36	265	10.6
TOTAL	153	73	3705	24.2	590	1274	.463	173	490	.353	343	405	.847	169	540	709	4.6	311	2	261	267	25	191	1696	11.1

# **BOOGIE FLAND**

<u>@boogiefland</u> @<u>@boogieee</u>

First name is Johnuel (pronounced JOHN-well) but has been called "Boogie" since he was six as he was always dancing ... Major: Arts & Sciences
 Son of Johnuel Fland and Shakima Smith ... • Has three younger siblings, Brother, RJ Archer, and Sisters Aly Fland and Riley Archer.

 HIGH SCHOOL: 2024 McDonald's All-American || • 2024 Jordan Brand Classic || • 2024 USA Basketball Nike Hoop Summit selection || • Voted Mr. New York Basketball ... • TEAM USA: 2024 USA Basketball Men's Junior National Select Team || Played for 2022 USA Basketball U17 National Team and helped team to a gold medal at the 2022 FIBA U17 World Cup

### HAD SURGERY ON HIS RIGHT THUMB ON JAN. 22 ... PRIOR TO THE SURGERY:

6-2, 185, G, Fr. || Bronx, N.Y. | Archbishop Stepinac HS

- Fland led all NCAA freshmen in assists per game, total assists and assist-turnover ratio ... Also led all players in the SEC in assist-turnover ratio ... IN THE SEC / NCAA RANKINGS PRIOR TO THE SURGERY:
- Assists (5.72): 2nd SEC / 29th NCAA
   AST/TO (3.68): 2nd SEC / 8th NCAA
   Minutes (34:07): 1st SEC
   Steals (1.50): 22nd SEC
   Scoring (15.1): 18th SEC

• HAS NOT PLAYED THE LAST 9 GAMES AND STILL RANKS 7th IN THE SEC IN TOTAL ASSISTS (103)

#### 2024-25 HIGHLIGHTS

- LIPSCOMB: In his collegiate debut, led the Hogs in scoring with 17 while adding a team-best three assists.
- vs BAYLOR: Pumped in 17 points, making 3-of-5 from deep and 4-of-4 at the line) with a team-best seven assists ... His five rebounds were second best on the team ... Five of his assist and four of his rebounds were in the second half.
- TROY: Scored 12 points, going 2-of-3 from deep) with seven assists and three steals .. Had five second-half assists ... In a decisive 7-0 run, Fland had two assists, a steal and capped the run with a 3-pointer.
- PACIFIC: Scored a then season-high 20-points, going 2-of-4 from deep and 6-of-6 at the line ... Added a season-high four steals.
- LITTLE ROCK: For the second game in a row, eclipsed 20 points with 21, scoring 13 in the first half (5-of-5 FG, 2-of-2 3PT) ... For the third time, dished out a season-high seven assists while adding three steals.
- UMES: Led the team with six assists and scored 16 points (second-best on the team) with five rebounds ... Was 5-of-7 from the field (2-od-2 from 3PT) and 4-of-4 at the line.
- at MIAMI: Led Arkansas with 18 points and six assists in the come-from behind win ... Had 10 points and four assists in the second half ... More specifically, he scored five points in a decisive 8-0 run at the end of the game to help secure the win including two free throws with 2:25 left to tie the game at 71 and, after getting a key defensive rebound, sank a 3-pointer with 1:47 left to give the Hogs a lead it wouldn't surrender ... After Miami scored to get within one, Fland drilled a jumper off the left elbow to provide the 76-73 final score.
- SEC FROSH OF THE WEEK: Led Arkansas in both scoring and assists in victories over #14 Michigan and UCA ... Averaged 18.0 points, 8.0 assists and 3.5 steals ... vs MICHIGAN: Returned to his hometown ... Scored 20 points with seven assists, against just one turnover, and two steals ... Scored 16 of his 20 points and dished out five of his seven assists as Arkansas turned a 15-point deficit into an 18-point lead ... vs UCA: Had 16 points, a career-high nine assists, a career-high five steals and five rebounds .. Set the tone early with back-to-back steals and layups to put the Razorbacks up 22-7 ... Finished the first half with 13 points ... In the second half, Fland only took three shots but had six assists.
   NC AST: Recorded his first career double-double with 12 points and 11 assists.
- OAKLAND: Scored a career-best 24 points while making a career-high five 3-pointers ... Scored 23 of his 24 points in the second half (Note, Oakland only scored 23 in the half) ... Was 9-of-10 from the field in the period including 5-of-5 from 3-point range.
- OLE MISS: Tied his career high with six rebounds, adding 14 points and five assists with zero turnovers.
- at LSU: While dealing with his thumb injury (second-to-last game prior to surgery), had a team-high 19 points, including 15 in the second half ... Scored nine straight to get the Hogs back in the game with 3:29 to play.

					0.00				0004	95														
						_	FLAN	_				ME S'		_										
Opponent	Date	GS	Min	FG	FGA	Pct	3FG	3A	Pct	FT	FTA	Pct	0	D	Tot	Avg		FO	A	TO	Blk	Stl	Pts	Avg
LIPSCOMB	11/06/24	*	36	7	18	.389	1	8	.125	2	2	1.000	0	3	3	3.0	0	0	3	1	0	1	17	17.0
vs Baylor	11/09/24	*	39	5	13	.385	3	5	.600	4	4	1.000	1	4	5	4.0	2	0	7	0	0	1	17	17.0
TROY	11/13/24	*	33	3	7	.429	2	3	.667	4	8	.500	0	0	0	2.7	0		7	4	0	3	12	15.3
PACIFIC	11/18/24	*	31	6	10	.600	2	4	.500	6	6	1.000	1	2	3	2.8		0	3	2	0	4	20	16.5
LITTLE ROCK	11/22/24	*	38	6	11	.545	3	5	.600	6	7	.857	1	3	4	3.0	3	-	7	4	0	3	21	17.4
UMES	11/25/24	*	27	5	7	.714	2	2	1.000	4	4	1.000	0	5	5	3.3		0	6	0	0	1	16	17.2
vs Illinois	11/28/24	*	25	2	12	.167	0	3	.000	4	5	.800	0	4	4	3.4		0	1	2	0	0	8	15.9
at Miami (FL)	12/03/24	*	33	6	13	.462	4	9	.444	2	2	1.000	0	4	4	3.5	3	0	6	2	0	0	18	16.1
UTSA	12/07/24	*	31	3	11	.273	0	3	.000	0	1	.000	1	5	6	3.8	1	0	7	4	0	1	6	15.0
vs Michigan	12/10/24	*	37	6	18	.333	2	7	.286	6	6	1.000	0	1	1	3.5	0		7	2	0	2	20	15.5
vs Central Arkansas	12/14/24	*	34	7	11	.636	2	4	.500	0	0	.000	0	5	5	3.6	2	0	9	1	0	5	16	15.5
N.C. A&T	12/21/24	*	36	5	10	.500	1	6	.167	1	1	1.000	0	3	3	3.6		0	11	2	0	1	12	15.3
OAKLAND	12/30/24	*	36	9	16	.563	5	8	.625	1	2	.500	0	2	2	3.5	0		6	0	0	0	24	15.9
at Tennessee	01/04/25	*	35	5	15	.333	2	9	.222	0	0	.000	3	0	3	3.4	2	0	3	1	0	3	12	15.6
OLE MISS	01/08/25	*	36	5	20	.250	1	8	.125	3	5	.600	1	5	6	3.6	1	0	5	0	0	0	14	15.5
FLORIDA	01/11/25	*	34	4	13	.308	2	3	.667	5	5	1.000	1	2	3	3.6		0	4	1	0	1	15	15.5
at LSU	01/14/25	*	38	6	17	.353	3	5	.600	4	4	1.000	0	1	1	3.4		0	5	2	0	1	19	15.7
at Missouri	01/18/25	*	33	2	13	.154	0	4	.000	0	0	.000	0	4	4	3.4	3	0	6	0	1	0	4	15.1
GEORGIA	01/22/25	DN	IP-Inj																					
OKLAHOMA	01/25/25	DN	IP-Inj																					
at Kentucky	02/01/25	DN	IP-Inj																					
at Texas	02/05/25	DN	IP-Inj																					
ALABAMA	02/08/25	DN	IP-Inj																					
LSU	02/12/25	DN	IP-Inj																					
at Texas A&M	02/15/25	DN	IP-Inj																					
at Auburn	02/19/25	DN	IP-Inj																					
MISSOURI	02/22/25	DN	IP-Inj																					
Totals		18	612	92	235	.391	35	96	.365	52	62	.839	9	53	62	3.4	32	0	103	28	1	27	271	15.1





#### PRESEASON HONORS

#### 1 of 20 on Jerry West Shooting Guard of the Year Watch List

• #8 "Impact Freshman" by Field of 68

<b>DOUBLE-DOU</b>	BLES (1)	
FRESHMAN		(1)
12/21/24 • vs NC A&T	12 nts	11 asts

12/21/2	4 • VS NC	ΑλΙ	12 pts	11 asts
		'S PERSONAI	RES	TS
POINT		JI ENJONAL		
Career:	24	vs Oakland (12/30/	24)	
SEC:	19	at LSU (01/14/25)	,	
FG M/	DE			
Career:	9	vs Oakland (12/30/	24)	
SEC:	6	at LSU (01/14/25)		
FG AT	TEMP			
Career:	20	vs Ole Miss (01/08)		
SEC:	20	vs Ole Miss (01/08/2	5)	
		MADE		_
Career:	5	vs Oakland (12/30/	24)	
SEC:	3	at LSU (01/14/25)		
	FG AT1 9	<b>TEMPTS</b> at Miami (12/03/24		
Career: SEC:	9	at Tennessee (01/04		
FT MA	<u> </u>	dt lelillessee (01/04	(23)	
Career:	6 (3x)	LAST vs Michigan (	12/10/2/	n in
SEC:	5	vs Florida (01/11/25)	12/10/24	
	TEMP			
Career:		vs Troy (11/13/24)		
SEC:	5 (2x)	LAST vs Florida (01/	11/25)	
REBO	UNDS			
Career:	6 (2x)	LAST vs Ole Miss (		i)
SEC:	6	vs Ole Miss (01/08/2	5)	
ASSIS				
Career:	11	vs NC A&T (12/21/2		
SEC:	6	at Missouri (01/18/25	o)	
STEAL				
Career: SEC:	<b>5</b> 3	vs UCA (12/14/24)	(25)	
	-	at Tennessee (01/04	/23)	
BLOCI Career:	KED SI	at Missouri (01/18/	25)	
SEC:	1	at Missouri (1/18/25)		
MINU1		ut mi350011 (1/10/23)		
Career:	39:01	vs Baylor (11/09/24	1)	
SEC:	38:14	at LSU (01/14/25)	.,	
020.	00.11	at 200 (01/11/20)		

								BO	OGIE	FLAN	D CAI	REER	STATIS	STICS										
Year	GP	GS	Min	Avg	FG	FGA	Pct	3FG	3FGA	Pct	FT	FTA	Pct	Off	Def	Tot	Avg	PF FO	Ast	T0	Blk	Stl	Pts	Avg
2024-25	18	18	612	34.0	92	235	.391	35	96	.365	52	62	.839	9	53	62	3.4	32 0	103	28	1	27	271	15.1

6-8, 220, F, Jr. || Pittsburgh, Pa. || Quaker Valley HS || Kentucky



**ADOU THIERO** 

• Name is Pronounced: uh-DEW thEErow (like Hero) ... Major: Communications ... Son of Almamy Thiero and Mariam Sy, both natives of Mali ... Has three sisters, Oumou, Yassa, Nudiya ... Chose No. 3 because it was the same number his father wore ... His father played for Coach Calipari at Memphis (2002-06) ... His mother was a star at NAIA Oklahoma City University before being drafted No. 33 overall in the 2006 WNBA Draft by the Washington Mystics.

#### • IN THE SEC/NCAA RANKINGS:

- FG% (.548): 3rd SEC / 51st NCAA • Scoring (15.6): 13th SEC
- FT Att (173): 3rd SEC / 38th NCAA
- FT Made (119): 4th SEC
- Steals (1.69): 9th SEC
- SEC ONLY: 6.2 rpg

• NON-CON GAMES: 5.8 rpg • Thiero Is just the 8th Razorback (9th time) to compile 400+ points, 150+ rebounds, 50+ assists, 40+ steals and 20+ blocks in a season. Joins Todd Day (2x): Oliver Miller: Corliss Williamson: Derek Hood: J.D. Notae: Javlin Williams: Anthony Black

#### 2024-25 HIGHLIGHTS

• vs BAYLOR: Had a then career-high 24 points, making career-highs with 10 FG and 3 3PT ... Also led the team with six rebounds while adding two assists and two blocked shots ... Scored six of Arkansas' 11 points in an 11-2 run to start the second half to tie the game at 42 ... • TROY: Tied for the team lead with 19 points and led the team with seven rebounds ... 12 of the points and six of the rebounds came in the second half ... During a decisive 7-0 run. Thiero had an alley-oop dunk, a fastbreak layup and assist on a Boogie Fland 3-pointer ... • PACIFIC: Led the team with 23 points and tied for the team lead with six rebounds and four steals ... The four steals were then a career high ... Was 8-of-10 from the field with six dunks and going 1-of-2 from 3-point range ... Was 6-of-7 from the line ... • LITTLE ROCK: Led the team with 23 points - going 9-of-10 at the line ... Also led the team with eight rebounds and a career-high six steals ... Was 7-of-9 from the field with four dunks ... Scored 16 of his points in the second half ... • vs ILLINOIS: Scored a career-high 26 points, including 18 in the second half ... Also made a career-high 12 free throws while attempting a career-high 21 free throws ... Also tied for the team lead with six rebounds and added five assists ... • UTSA: Led an impressive second-half charge in the come-from-behind win ... Recorded his first double-double of the season as he tied his career high with 26 points while grabbing 10 rebounds ... Did not miss a shot in the second half (5-of-5 FG and 7-of-7 FT) while scoring 17 of his 26 points ... Added six rebounds and two assists in the second half ... • vs MICHIGAN: Despite battling severe illness, started, played 22 minutes and scored 13 points with four rebounds ... Also had a key steal and deflection in the run to start the second half ... • OAKLAND: Scored 20 points (16 in the first half) ... Had a career-high six assists ... Added six rebounds, three steals and two blocked shots ... • OLE MISS: Scored a then SEC career-best 17 points (7-of-12 FG) with a team-best nine rebounds ... • FLORIDA: Matched his then SEC career-high with 17 points (9-of-12 FT) ... • at LSU: Posted his third career (and second as a Hog) double-double with 13 points and 10 rebounds ... 10 boards tied a then season-high and was a then career-high in SEC games ... Had 11 and 5 in the second half ... Also led team with two steals ... • GEORGIA: Led Arkansas to the win with his third double-double of the season (17 points and 11 rebounds) ... The 17 points tied a then SEC career best and the 11 boards were a both a season high and SEC career high ... Had a five offensive rebounds, including two in the last three seconds to win the game ... Overall, made four game-winning plays inside the final 1:35 .. First, at 1:34 and the game tied, blocked a shot .. Second, with 30 seconds left and game still tied, made a jumper in the lane for a 2-point lead ... Third, with 2 seconds left and the game tied, grabbed an offensive rebound, was fouled and made the first of two free throws ... Fourth, he missed the second free throw but grabbed his own rebound and made the put-back as the buzzer sounded for the 3-point win ... • at KENTUCKY: Led the team in points (21), rebounds (8) and steals (3) ... The three steals were a career best in an SEC game ... Scored the first four points of the second half as Arkansas opened the period on a 12-2 run ... • at TEXAS: Despite an illness (played just 21:46) but scored 14 points ... Was 4-of-5 from the field with four dunks ... Was 6-of-12 at the line, shooting 10 free throws (making five) in the last 2:33 of the first half ... • ALABAMA: Scored an SEC career-best 22 points (as his 8 FG and 14 FGA were SEC career highs too) ... Added six rebounds, two assists and two steals ... Battled foul trouble but was +12 in 23:39 ... • LSU: Had a slow first half, but was a team-best +14 in the second half, playing 18:53 ... Finished with seven rebounds and tied his SEC career-best with three assists (all in the second half) ... • at TEXAS A&M & MISSOURI: Twice in a three-game span, had an SEC career high with four assists ... Versus Mizzou, added two steals and tied for the team lead with five rebounds and was a team-best +19 in the seven-point win.

					ADO	U TI	HIER	0 2	024-	25 (	GAN	IE SI	A	S										
Opponent	Date	GS	Min	FG	FGA	Pct	3FG	3A	Pct	FT	FTA	Pct	0	D	Tot	Avg	PF	FO	A	TO	Blk	Stl	Pts	Avq
LIPSCOMB	11/06/24	*	19	4	6	.667	0	1	.000	0	2	.000	1	3	4	4.0	3	0	1	0	0	3	8	8.0
vs Baylor	11/09/24	*	31	10	15	.667	2	4	.500	2	4	.500	2	4	6	5.0	4	0	2	2	2	1	24	16.0
TROY	11/13/24	*	33	8	15	.533	1	4	.250	2	4	.500	2	5	7	5.7	2		1	3	1	1	19	17.0
PACIFIC	11/18/24	*	29	8	10	.800	1	2	.500	6	7	.857	1	5	6	5.8	3	0	2	1	0	4	23	18.5
LITTLE ROCK	11/22/24	*	29	7	9	.778	0	1	.000	9	10	.900	2	6	8	6.2	4	0	0	5	2	6	23	19.4
UMES	11/25/24	*	26	4	8	.500	0	2	.000	3	3	1.000	1	3	4	5.8		0	5	1	0	4	11	18.0
vs Illinois	11/28/24	*	35	7	13	.538	0	2	.000	12	21	.571	1	5	6	5.9	3	0	1	2	0	1	26	19.1
at Miami (FL)	12/03/24	*	37	3	10	.300	0	2	.000	1	3	.333	1	3	4	5.6	0	0	5	1	0	0	7	17.6
UTSA	12/07/24	*	30	8	10	.800	0	1	.000	10	13	.769	3	7	10	6.1		0	3	2	1	0	26	18.6
vs Michigan	12/10/24	*	22	6	9	.667	1	2	.500	0	0	.000	2	2	4	5.9	1	0	0	2	0	1	13	18.0
vs Central Arkansas	12/14/24		NP-illne																					
N.C. A&T	12/21/24	*	19	5	8	.625	1	1	1.000	3	4	.750	2	2	4	5.7	2	-	0	0	1	0	14	17.6
OAKLAND	12/30/24	*	30	7	11	.636	0	1	.000	6	6	1.000	1	5	6	5.8	-	0	6	3	2	3	20	17.8
at Tennessee	01/04/25	*	25	3	7	.429	0	2	.000	0	4	.000	0	5	5	5.7	4		3	2	2	2	6	16.9
OLE MISS	01/08/25	*	28	7	12	.583	0	0	.000	3	5	.600	4	5	9	5.9	3	0	2	1	1	2	17	16.9
FLORIDA	01/11/25	*	20	4	10	.400	0	1	.000	9	12	.750	2	1	3	5.7	5	1	0	0	1	1	17	16.9
at LSU	01/14/25	*	33	4	11	.364	0	1	.000	5	6	.833	4	6	10	6.0		0	2	1	1	2	13	16.7
at Missouri	01/18/25	*	29	5	11	.455	0	1	.000	2	2	1.000	2	4	6	6.0	2		2	4	3	1	12	16.4
GEORGIA	01/22/25	*	34	5	8	.625	0	1	.000		9	.778	5	6	11	6.3	4		1	3	1	1	17	16.4
OKLAHOMA	01/25/25	*	30	2	4	.500	1	2	.500	5	6	.833	1	4	5	6.2	2	-	0	2	0	2	10	16.1
at Kentucky	02/01/25	*	35	5	10	.500	1	3	.333	10	12	.833	2	6	8	6.3	•	0	0	2	0	3	21	16.4
at Texas	02/05/25	*	22	4	5	.800	0	0	.000	6	12	.500	0	5	5	6.2	5	1	2	1	1	0	14	16.2
ALABAMA	02/08/25	*	24	8	14	.571	1	1	1.000	5	6	.833	3	3	6	6.2		0	2	3	0	2	22	16.5
LSU	02/12/25		27	2	8	.250	0	1	.000	2	4	.500	2	5	1	6.3		0	3	1	0	0	6	16.0
at Texas A&M	02/15/25	*	32	2	6	.333		2	.500	5	6	.833	2	1	3	6.1	•	1	4	3	1	1	10	15.8
at Auburn	02/19/25	*	31	6	13	.462		3	.333	3	6	.500	2	2	4	6.0	2		0	0	0	1	16	15.8
MISSOURI	02/22/25	*	25	4	9	.444	0	1	.000	3	6	.500	0	5	5	6.0		0	4	0	0	2	11	15.6
Totals		26	735	138	252	.548	11	42	.262	119	173	.688	48	108	156	6.0	69	3	51	45	20	44	406	15.6

								A	DOU 1	THIER	D CAR	EER S	STATIS	TICS											
Year	GP	GS	Min	Avg	FG	FGA	Pct	3FG	3FGA	Pct	FT	FTA	Pct	0ff	Def	Tot	Avg	PF I	-0	Ast	T0	Blk	Stl	Pts	Avg
2022-23 (UK)	20	0	190	9.5	10	29	.345	3	9	.333	23	33	.697	16	21	37	1.9	26	0	8	13	6	9	46	2.3
2023-24 (UK)	25	19	536	21.4	65	132	.492	7	22	.318	44	55	.800	38	86	124	5.0	52	0	28	17	27	17	181	7.2
2024-25 (ARK)	26	26	735	28.3	138	252	.548	11	42	.262	119	173	.688	48	108	156	6.0	69	3	51	45	20	44	406	15.6
TOTAL	71	45	1461	20.6	213	413	.516	21	73	.288	186	261	.713	102	215	317	4.5	147	3	87	75	53	70	633	8.9



### **DOUBLE-DOUBLES (4)**

SOPHOMORE (at Kentucky)		(1)
11/14/23 • vs Kansas	16 pts	13 rebs
JUNIOR (at Arkansas)		(3)
12/07/24 • vs UTSA	26 pts	10 rebs
01/14/25 • at LSU	13 pts	10 rebs
01/22/25 • GEORGIA	17 pts	11 rebs

THIEDOVS DEDSONAL DEST

	IERO'	S PERSONAL BESTS
POINT	S	
Season:	26 (2x)	LAST vs UTSA (12/07/24)
Career:	26 (2x)	LAST vs UTSA (12/07/24)
SEC:	22	vs Alabama (02/08/25)
FG MA	DE	
Season:	10	vs Baylor (11/09/24)
Career:	10	vs Baylor (11/09/24)
SEC:	8	vs Alabama (02/08/25)
FG AT	ГЕМРТ	ED
Season:	15 (2x)	LAST vs Troy (11/13/24)
Career:	15 (2x)	LAST vs Troy (11/13/24)
SEC:	14	vs Alabama (02/08/25)
<b>3-POI</b>	NT FG	MADE
Season:	2	vs Baylor (11/09/24)
Career:	2	vs Baylor (11/09/24)
SEC:	1 (8x)	LAST at Kentucky (02/01/25)
3-PT F		EMPTS
Season:	4 (2x)	LAST vs Troy (11/13/24)
Career:	4 (2x)	LAST at Troy (11/13/24)
SEC:	4	LAST at Miss State (02/27/24)
FT MA	DE	
Season:	12	vs Illinois (11/28/24)
Career:	12	vs Illinois (11/28/24)
SEC:	10	at Kentucky (02/01/25)
FT AT		
Season:	21	vs Illinois (11/28/24)
Career:	21	vs Illinois (11/28/24)
SEC:	12 (3x)	LAST at Texas (02/05/25)
REBOU		a sector testers
Season:	11	vs Georgia (01/22/25)
Career:	13	vs Kansas (11/14/23)
SEC:	11	vs Georgia (01/22/25)
ASSIS		
Season:	6	vs Oakland (12/20/24)
Career:	6	vs Oakland (12/20/24)
SEC:	4 (2x)	LAST vs Missouri (02/22/25)
STEAL		
Season:	4	vs Pacific (11/18/24)
Career:	4	vs Pacific (11/18/24)
SEC:	3	at Kentucky (02/01/25)
BLOCK		
Season:	3	at Missouri (01/18/25)
Career:	4 (2x)	LAST at LSU (02/21/24)
SEC:	4 (2x)	at LSU (02/21/24)
MINUT		-+ Ni
Season:	37:41	at Miami (12/03/24)
Career:	37:41	at Miami (12/03/24)
SEC:	34:29	at Kentucky (02/01/25)

# TREVON BRAZILE


6-10, 230, F, Jr. || Springfield, Mo. || Kickapoo HS || Missouri

- Name is Pronounced: **Trev-In "Brazil"** ... Major: Communications The son of Phillip Brazile and Melissa Baldwin
- Siblings: Phillip Brazile II, Brittany Brazile, Reece Winn, Tamia Brazile, Mariah Fuller, Prince Fuller.
- Only played nine games in 2022-23 before suffering a season-ending knee injury to redshirt PARTICIPATED IN THE 2024 NBA DRAFT COMBINE
- Missed two-plus games after rolling his ankle early in the Troy win ... Returned vs UMES.

#### 2024-25 HIGHLIGHTS

- LIPSCOMB: Led the team with eight rebounds ... Added two steals
- vs BAYLOR: Only Razorback with a positive plus/minus at 1 in 21:46 played.
- TROY: Got his first start of the season but only played 9:25 before exiting with an ankle injury in the first half .. Still managed to grab five rebounds, get two steals and block two shots.
- at MIAMI: In his second start of the season, tied for the team with five rebounds, adding six points (3-of-4 shooting) and a steal.
- vs MICHIGAN: Had his best overall game of the season ... Had a career-high three steals with a season-high 13 points (6-of-8 FG; 1-3 3PT) ... His highlight-reel dunk was #4 Play of the Day on ESPN ... Came up with a huge blocked shot with 15 seconds left and hit a free throw with 14 ticks left to provide the eventual 89-87 final score.
- vs UCA: Continued his strong play with 11 points, team-best seven rebound and a season-best five blocked shots.
- NC AST: Just missed a double-double with 11 points (5-of-6 FG) and a season-high nine rebounds ... Tied a career-high with three assists and added three blocked shots.
- OAKLAND: Continued his strong play with a career-high six blocked shots and leading the team with eight rebounds ... Added nine points.
- FLORIDA: Had a solid stat line with seven points, six rebounds and two blocked shots ... Tied his career high with three steals.
- at LSU: Was 2-of-3 from 3-point range, a season-high and marking the first time in his career he made more than one triple in an SEC game.
- GEORGIA: Facing the team's largest deficit (15 points with 15:24 left), Brazile sank a 3-poiner and made two free throws to start the second-half comeback.
- at KENTUCKY: Only scored five points, but made a key 3-pointer with 1:15 left in the first half to get the Hogs to within one (44-43).

				TR	EV(	)N B	RAZ	LE	202	4-2	5 G/	ME :	STA	<b>TS</b>										
Opponent	Date	GS	Min	FG	FGA	Pct	3FG	3A	Pct	FT	FTA	Pct	0	D	Tot	Avg	PF	FO	A	TO	Blk	Stl	Pts	Avg
LIPSCOMB	11/06/24		23	3	5	.600	0	0	.000	0	0	.000	1	7	8	8.Ó	2	0	1	1	0	2	6	6.Ó
vs Baylor	11/09/24		22	2	3	.667	0	1	.000	0	1	.000	1	2	3	5.5	3	0	1	1	1	1	4	5.0
TROY	11/13/24	*	9	2	4	.500	0	1	.000	0	0	.000	2	3	5	5.3	0	0	0	0	2	2	4	4.7
PACIFIC	11/18/24	DN	IP-Inj																					
LITTLE ROCK	11/22/24	DN	IP-Inj																					
UMES	11/25/24		12	1	2	.500	0	0	.000	0	0	.000	0	1	1	4.3	2		1	0	1	0	2	4.0
vs Illinois	11/28/24		6	2	2	1.000	1	1	1.000	0	0	.000	1	1	2	3.8		0	1	0	0	0	5	4.2
at Miami (FL)	12/03/24	*	19	3	4	.750	0	0	.000	0	0	.000	1	4	5	4.0	2	0	0	1	0	1	6	4.5
UTSA	12/07/24		15	3	4	.750	0	0	.000	0	0	.000	0	4	4	4.0	1	0	0	0	1	1	6	4.7
vs Michigan	12/10/24		26	6	8	.750	1	3	.333	2	6	.333	1	5	6	4.3	4	0	1	1	1	3	15	6.0
vs Central Arkansas	12/14/24	*	21	4	6	.667	0	1	.000	3	4	.750	3	4	7	4.6	3	0	1	3	5	0	11	6.6
N.C. A&T	12/21/24		27	5	6	.833	1	2	.500	0	0	.000	3	6	9	5.0	2	0	3	1	3	0	11	7.0
OAKLAND	12/30/24		25	4	7	.571	0	2	.000	1	2	.500	2	6	8	5.3	3	0	1	3	6	0	9	7.2
at Tennessee	01/04/25		13	0	2	.000	0	2	.000	2	2	1.000	0	2	2	5.0	4	0	0	1	1	0	2	6.8
OLE MISS	01/08/25		21	1		1.000	0	0	.000	1	2	.500	2	5	7	5.2	1	0	2	0	1	0	3	6.5
FLORIDA	01/11/25		27	2	3	.667	0	0	.000	3	6	.500	3	3	6	5.2	-	0	0	1	2	3	7	6.5
at LSU	01/14/25		10	2	3	.667	2	2	1.000	0	0	.000	1	1	2	5.0	2	0	2	1	1	0	6	6.5
at Missouri	01/18/25	*	19	3	4	.750	1	1	1.000	0	2	.000	1	3	4	4.9	1	0	1	3	0	1	7	6.5
GEORGIA	01/22/25		11	2	3	.667	1	2	.500	2	2	1.000	3	0	3	4.8	4	-	0	0	0	0	7	6.5
OKLAHOMA	01/25/25		17	1	2	.500	0	1	.000	1	1	1.000	1	1	2	4.7	2	<u> </u>	0	1	0	0	3	6.3
at Kentucky	02/01/25		10	2	3	.667	1	2	.500	0	0	.000	0	2	2	4.5		0	0	1	1	1	5	6.3
at Texas	02/05/25		17	1	3	.333	0	1	.000	1	2	.500	0	2	2	4.4		0	1	0	0	1	3	6.1
ALABAMA	02/08/25		18	1		1.000	0	0	.000	0	0	.000	2	4	6	4.5	0	0	0	0	2	0	2	5.9
LSU	02/12/25		14	1		1.000	0	0	.000	1	2	.500	0	4	4	4.5	1	0	1	1	1	0	3	5.8
at Texas A&M	02/15/25		14	0	2	.000	0	2	.000	0	0	.000	0	2	2	4.3	0	0	1	0	1	0	0	5.5
at Auburn	02/19/25		8	0	0	.000	0	0	.000	0	0	.000	0	0	0	4.2	2	-	0	1	0	0	0	5.3
MISSOURI	02/22/25		13	1	2	.500	0	1	.000	0	0	.000	0	2	2	4.1	2	0	0	1	0	0	2	5.2
Totals		4	417	52	81	.642	8	25	.320	17	32	.531	28	74	102	4.1	50	0	18	22	30	16	129	5.2



## **CAREER DOUBLE-DOUBLES (6)**

SOPHOMORE (at ARK)		(2)
1/07/22 • NORTH DAKOTA STATE 1/16/22 • South Dakota State	21 pts 13 pts	12 reb 10 reb
	•	

R-SOPHOMORE (at ARK)		(4)
11/22/23 • vs Stanford	# 14 pts	17 reb
11/23/23 • vs Memphis	# 13 pts	10 reb
11/29/23 • DUKE	19 pts	11 reb
03/13/24 • vs Vanderbilt (SEC)	13 pts	12 reb
# - back-to-back games		



BR	4 <b>7</b> 11E	'S PERSONAL BESTS
POINT	S	
Season:	13	vs Michigan (12/10/24)
Career:	23	vs San Jose State (12/03/22)
SEC:	11 (2x)	LAST vs Auburn (01/06/24)
FG MA	DE	
Season:	6	vs Michigan (12/10/24)
Career:	8	vs San Jose State (12/03/22)
SEC:	6	at Alabama (013/09/24)
FG AT	TEMPT	ED
Season:	8	vs Michigan (12/10/24)
Career:	14 (2x)	LAST vs San Diego St (11/23/22)
SEC:	12	at Alabama (013/09/24)
3-POI	NT FG	MADE
Season:	2	at LSU (01/14/25)
Career:	4	vs Duke (11/29/23)
SEC:	2	at LSU (01/14/25)
3-PT I	FG ATT	EMPTS
Season:	3	vs Michigan (12/10/24)
Career:	8	vs San Diego State (11/23/22)
SEC:	5	vs Auburn (01/06/24)
FT MA	DE	
Season:	3	vs UCA (12/14/24)
Career:	6 (3x)	LAST vs Texas A&M (01/16/24)
SEC:	6	vs Texas A&M (01/16/24)
FT AT	TEMPT	
Season:	6	vs Michigan (12/10/24)
Career:	8 (2x)	LAST vs Texas A&M (01/16/24)
SEC:	8	vs Texas A&M (01/16/24)
REBO		
Season:	9	vs NC A&T (12/21/24)
Career:	17	vs Stanford (11/22/23)
SEC:	10	vs Georgia (03/05/22)
ASSIS		
Season:	3	vs NC A&T (12/21/24)
Career:	3 (2x)	LAST vs NC A&T (12/21/24)
SEC:	3	vs Alabama (01/08/22)
STEAL		
Season:	3 (2x)	LAST vs Florida (01/11/25)
Career:	3 (2x)	LAST vs Florida (01/11/25)
SEC:	3 (2x)	LAST vs Florida (01/11/25)
BLOC	(ED SH	
Season:	5	vs UCA (12/14/24)
Career:	6	vs Illinois (12/22/21)
SEC:	4 (2x)	LAST vs Georgia (03/05/22)
MINUT	ES	
Season:	26:51	vs NC A&T (12/21/24)
Career:	45:52	vs Stanford (11/22/23)
SEC:	34:20	vs Texas A&M (01/16/24)

								TRE	VON	BRAZ	ILE CA	REE	STAT	ISTIC	S										
Year	GP	GS	Min	Avg	FG	FGA	Pct	3FG	3FGA	Pct	FT	FTA	Pct	Off	Def	Tot	Avg	PF	F0	Ast	T0	Blk	Stl	Pts	Avg
2021-22 (MIZZO	<mark>J)</mark> 24	22	507	21.1	57	105	.543	10	31	.323	27	46	.587	28	92	120	5.0	30	0	18	27	46	10	151	6.3
2022-23 (ARK)	* 9	0	243	27.0	37	77	.481	11	29	.379	21	31	.677	9	45	54	6.0	23	1	9	20	11	9	106	11.8
2023-24 (ARK)	26	23	665	25.6	79	162	.488	24	68	.353	41	59	.695	44	109	153	5.9	61	3	12	39	32	17	223	8.6
2024-25 (ARK)	25	4	417	16.7	52	81	.642	8	25	.320	17	32	.531	28	74	102	4.1	50	0	18	22	30	16	129	5.2
TOTAL	84	49	1832	21.8	225	425	.529	53	153	.346	106	168	.631	109	320	429	5.1	164	4	57	108	119	43	609	7.3

\* - Received a medical redshirt

# JONAS AIDOO

6-11, 240, F, Grad Sr. || Durham, N.C. || Liberty Heights Athletic Institute || Tennessee

- Last is pronounced AY-doo Graduated from Tennessee in August 2024 (B.S. in Journalism & Electronic Media) ... Is pursuing a second undergraduate degree in Arts & Sciences from Arkansas. • The son of Regina Parker-Aidoo and Tony Aidoo ... Brother: Billy
- 2024 NABC 2nd Team All-District || 2024 1st Team All-SEC (AP) || 2024 2nd Team All-SEC (Coaches) || • 2024 SEC All-Defensive Team
- 2022-23 Winter SEC Academic Honor Roll || 2021-22 First-Year SEC Academic Honor Roll

**PRESEASON HONORS** • 1 of 20 on Kareem Abdul-Jabbar Center of the Year List

• All-SEC (2nd Team) - SEC Media & Coaches #10 overall transfer - 0n3

💥 @Jonasaidooo 👩 @jonasaidooo

#### 2024-25 HIGHLIGHTS

- vs ILLINOIS: Played his first extended minutes of the season, playing 10:54 ... Scored two points off an offensive rebound ... Finished with three rebounds.
- at MIAMI: Extended those minutes to 12:19 and was the first sub off the bench ... Scored four points, both dunks.
- UTSA: Got his first start of the year ... Just missed a double-double with seven points and eight rebounds .. Had two blocked shots, two assists and a steal in 26:34.
- vs MICHIGAN: Got his second start and once again just missed a double-double with 11 points and seven rebounds ... Added two steals and two blocked shots.
- vs UCA: Was 6-of-6 from the field and blocked two shots and his +24 was second-best on the team.
- NC A&T: Lead the team in scoring and rebounds while recording his first double-double as a Razorback ... Scored a season-high 17 points and grabbed a season-high 11 rebounds ... Also tied for the team lead with a season-high three blocked shots.
- at TENNESSEE: Tied for the team lead with five rebounds and three blocked shots ... Added two steals.
- FLORIDA: Just missed a double-double with 11 points and nine rebounds while playing a season-high 32:08 ... Added two assists and two blocked shots.
- at LSU: Posted his second double-double of the year (11th career) with 12 points and 10 rebounds ... Had five offensive boards, his 11th career time to get at least five offensive rebounds in a game ... Added a season-high four blocked shots
- at TEXAS A&M: Had a season-high three assists with a steal and a blocked shot.
- MISSOURI: Was 2-of-2 from the field in scoring six points while tying for the team lead with five rebounds.

					JON	AS I	IDO	0 2	024-	-25	GAI	IE S'	ΙA1	S										
Opponent	Date	GS	Min	FG	FGA	Pct	3FG	3A	Pct	FT	FTA	Pct	0	D	Tot	Avg	PF F	0	A	TO	Blk	Stl	Pts	Avg
LIPSCOMB	11/06/24		7	1	2	.500	0	0	.000	0	0	.000	1	2	3	3.0	0	0	0	2	0	0	2	2.0
vs Baylor	11/09/24		9	0	1	.000	0	0	.000	0	0	.000	0	1	1	2.0	0	0	0	1	0	0	0	1.0
TROY	11/13/24		4	0	0	.000	0	0	.000	0	0	.000	0	0	0	1.3	0	0	0	0	0	0	0	0.7
PACIFIC	11/18/24	DI	NP-Inj																					
LITTLE ROCK	11/22/24		NP-Inj																					
UMES	11/25/24	DI	NP-Inj																					
vs Illinois	11/28/24		11	1	1	1.000	0	0	.000	0	0	.000	1	2	3	1.8	0	0	0	0	0	0	2	1.0
at Miami (FL)	12/03/24		12	2	5	.400	0	0	.000	0	0	.000	0	2	2	1.8		0	0	0	0	1	4	1.6
UTSA	12/07/24	*	27	3	9	.333	0	0	.000	2	2	1.000	2	5	7	2.7	0	0	2	0	2	1	8	2.7
vs Michigan	12/10/24	*	26	3	6	.500	0	0	.000	5	8	.625	3	4	7	3.3		0	0	2	2	2	11	3.9
vs Central Arkansas	12/14/24	*	25	6		1.000	0	0	.000	1	2	.500	0	4	4	3.4		0	0	0	2	0	13	5.0
N.C. A&T	12/21/24	*	22	7	13	.538	0	1	.000	3	3	1.000	5	6	11	4.2	0	0	2	1	3	1	17	6.3
OAKLAND	12/30/24	*	16	3	4	.750	0	0	.000	0	0	.000	0	2	2	4.0		0	0	1	1	1	6	6.3
at Tennessee	01/04/25	*	29	2	3	.667	0	1	.000	0	2	.000	0	5	5	4.1	2		0	1	3	2	4	6.1
OLE MISS	01/08/25	*	17	0	0	.000	0	0	.000	2	3	.667	1	4	5	4.2		0	0	2	1	0	2	5.8
FLORIDA	01/11/25	*	32	4	5	.800	0	0	.000	3	6	.500	2	7	9	4.5	2		2	2	3	0	11	6.2
at LSU	01/14/25	*	30	6	13	.462	0	3	.000	0	1	.000	5	5	10	4.9	2		1	3	4	0	12	6.6
at Missouri	01/18/25	*	10	2	2	1.000	0	0	.000	0	0	.000	2	1	3	4.8	2		0	1	0	0	4	6.4
GEORGIA	01/22/25	*	17	2	6	.333	0	0	.000	1	2	.500	2	2	4	4.8	2	0	0	0	0	1	5	6.3
OKLAHOMA	01/25/25	*	9	0	0	.000	0	0	.000	0	0	.000	0	1	1	4.5		0	0	1	0	0	0	5.9
at Kentucky	02/01/25		10	0	0	.000	0	0	.000	0	0	.000	0	0	0	4.3	3		0	1	1	0	0	5.6
at Texas	02/05/25		4	1	2	.500	0	0	.000	0	0	.000	0	0	0	4.1	1		1	0	0	0	2	5.4
ALABAMA	02/08/25		8	0	3	.000	0	0	.000	0	0	.000	0	1	1	3.9		0	0	0	1	0	0	5.2
LSU	02/12/25		11	1	2	.500	0	0	.000	0	0	.000	0	5	5	4.0	2		2	0	1	0	2	5.0
at Texas A&M	02/15/25		20	1	1	1.000	0	0	.000	2	4	.500	0	3	3	3.9	2	0	3	0	1	1	4	5.0
at Auburn	02/19/25		9	0	0	.000	0	0	.000	0	0	.000	0	2	2	3.8		0	0	0	0	1	0	4.7
MISSOURI	02/22/25		15	2		1.000	0	0	.000	2	4	.500	2	3	5	3.9		0	1	1	1	0	6	4.8
Totals		12	380	47	86	.547	0	5	.000	21	37	.568	26	67	93	3.9	33	0	14	19	26	11	115	4.8



### **DOUBLE-DOUBLES (11)**

SOPHOMORE (at Tennessee)			(1)
02/15/23 • at Alabama		12 pts	11 reb
JUNIOR (at Tennessee)			(8)
11/20/23 • vs Syracuse		14 pts	11 reb
12/12/23 • GA SOUTHERN		29 pts	11 reb
01/06/24 • OLE MISS		24 pts	10 reb
01/13/24 • at Georgia	#	10 pts	15 reb
01/16/24 • FLORIDA	#	19 pts	10 reb
02/03/24 • at Kentucky		11 pts	11 reb
02/114/24 • at Arkansas		23 pts	12 reb
02/24/24 • TEXAS A&M		18 pts	14 reb
SENIOR (at Arkansas)			(2)
12/21/24 • vs NC A&T		17 pts	11 rebs
01/14/25 • at LSU		12 pts	10 rebs
# - back-to-back games			

#### **AIDOO'S PERSONAL BESTS**

POINT	S	
Season:	17	vs NC A&T (12/21/24)
Career:	29	vs Georgia Southern (12/12/23)
SEC:	24	vs Ole Miss (01/06/24)
FG M/		
Season:	7	vs NC A&T (12/21/24)
Career:	11	at Arkansas (02/15/24)
SEC:	11	at Arkansas (02/15/24)
	TEMP	
Season:	13	vs NC A&T (12/21/24)
Career:	<b>19</b> 19	vs Ole Miss (01/06/24)
SEC:		vs Ole Miss (01/06/24)
Season:	NT FG	MADE
Career:	2 (2x)	LAST vs George Mason (12/05/23)
SEC:	2	at South Carolina (01/07/23)
3-PT		
Season:	3	at LSU (01/14/25)
Career:	3 (3x)	LAST at LSU (01/14/25)
SEC:	3	at LSU (01/14/25)
FT MA	-	
Season:	5	vs Michigan (12/10/24)
Career:	8	vs Georgia Southern (12/12/23)
SEC:	6	at Alabama (03/02/24)
FT AT	TEMP	
Season:	8	vs Michigan (12/10/24)
Career:	11	vs Georgia Southern (12/12/23)
SEC:	9	at Alabama (03/02/24)
REBO		
Season:	11	vs NC A&T (12/21/24)
Career:	15	at Georgia (01/13/24)
SEC:	15	at Georgia (01/13/24)
ASSIS		
Season:	2 (2x)	LAST vs NC A&T (12/21/24)
Career:	4 (4x)	LAST vs Georgia Mason (12/05/23)
SEC:	4	vs Mississippi State (01/02/23)
STEA		
Season:	2 (2x)	LAST at Tennessee (01/04/25)
Career: SEC:	3 (2x) 2 (2x)	LAST vs Kansas (11/22/23) LAST at South Carolina (03/06/24)
Season:	4 4	at LSU (01/14/25)
Career:	5 (3x)	LAST vs Kentucky (03/09/24)
SEC:	5 (3x) 5 (2x)	LAST vs Kentucky (03/09/24)
MINU1		Enor to hencucky (00/07/24)
Season:	32:08	vs Florida (01/11/25)
Career:	34:04	at Georgia (01/13/24)
SEC:	34:04	at Georgia (01/13/24)
	5	
F F0	Ast	TO Blk Stl Pts Avg
) 0	3	5 10 4 40 21

																		-							
								J	DNAS	AIDO	O CAR	EER S	STATIS	TICS											
Year	GP	GS	Min	Avg	FG	FGA	Pct	3FG	3FGA	Pct	FT	FTA	Pct	Off	Def	Tot	Avg	PF	F0	Ast	T0	Blk	Stl	Pts	Avg
2021-22 (TENN)	19	0	148	7.8	13	40	.325	0	0	.000	14	17	.824	19	23	42	2.2	19	0	3	5	10	4	40	2.1
2022-23 (TENN	25	9	637	18.2	76	150	.507	5	18	.278	21	28	.750	63	108	171	4.9	69	1	33	28	44	17	178	5.1
2023-24 (TENN	36	36	895	24.9	173	336	.515	3	15	.20	62	99	.626	100	163	263	7.3	78	4	35	36	66	26	411	11.4
2024-25 (ARK)	24	12	380	15.8	47	86	.547	0	5	.000	21	37	.568	26	67	93	3.9	33	0	14	19	26	11	115	4.8
TOTAL	104	57	2060	19.8	309	612	.505	8	38	.211	118	181	.652	208	361	569	5.5	199	5	85	88	146	58	744	7.2

## **KARTER KNOX** 6-6, 220, F, Fr. || Tampa, Fla. || Overtime Elite - RWE

<u>@thekarterknkox</u>

@karterknox

 Major: Communications ... Son of Kevin and Michell Knox ... Siblings are Kevin and Kobe ... His father, Kevin Sr., played wide receiver at Florid State and later with the Arizona Cardinals ... His older brother, Kevin II, was the ninth pick of the 2018 draft and played for Calipari at Kentucky where he was the 2018 SEC Freshman of the Year ... His older brother, Kobe, plays basketball at South Florida.

#### • HIGH SCHOOL: 2024 McDonald's All-American

- ^ 5 Star by 247 Composite (#22 national)
- ^ Consensus top 30 player in the 2024 recruiting class.

- #9 "Impact Freshman" by Field of 68
- TEAM USA: Played for 2022 USA Basketball U17 National Team and helped team to a gold medal at the 2022 FIBA U17 World Cup .

• 1st 18 games:	16.9 min	6.3 pts	2.8 reb	39-99 FG (39.4%)	15-54 3PT (27.8%)
•Last 9 games %:	33.6 min	10.1 pts	4.4 reb	30-52 FG (57.7%)	11-21 3PT (52.4%)
% - since Boogie Fland	surgery				

#### 2024-25 HIGHLIGHTS

- LIPSCOMB: Only scored five points, but it came in the final 1:08 of the first half with a 3-pointer and a dunk to turn a six-point lead into an 11-point lead at the break.
- vs BAYLOR: Grabbed four boards.
- LITTLE ROCK: Tied a season-high four rebounds.
- UMES: Had a breakout game, leading the team in scoring with a career-best 21 points ... Was 8-of014 from the field including 3-of-8 from 3-point ... Added a career-best six rebounds ... Also got his first career blocked shot ... Was +44 in 24:10 played.
- MICHIGAN: Scored six points including s 3-pointer in the first half and a key driving basket in the second ... Added three boards.
- UCA: Scored 14 points (second best on the team) with four rebounds and a career-high three assists.
- NC A&T: Got his first career start and responded with 11 points.
- OAKLAND: Had his most efficient game shooting, going 6-of-8 from the field, 3-of-5 from 3PT and 2-of-2 at the line ... Finished with 17 points.
   GEORGIA: Had a breakout performance in the win, playing a then career-high 33:56 ... Was a team-best +11, in fact, he was the only Hog better than +5 ... Was just 1-of-5 from the field, but the one basket was critical ... Was a career-best 11-of-13 from the line en route to 13 points .. Tied his then career-high with six rebounds ... Scored 12 of the 13 points in the second half and 10 in the final 35-17 run ... Down four with 7:51 left, Knox grabbed an offensive rebound and converted an old-fashion, 3-point play to get the Hogs to within one ... With 6:36, left, he made two free throws, the first tying the game for the first time and the second giving Arkansas' its first lead ... With 2:51 left, he made two free throws to tie the game at 61.
- at KENTUCKY: Scored 10 points, 8 in the first half ... Added four rebounds and two steals ... Hit a huge 3-pointer with 32 seconds left before halftime to give Arkansas 46-45 lead at the break ... Had two fast break dunks, one in each half.
- at TEXAS: Scored nine points, going 6-of-6 at the line, and led the team with a +10 while playing a career-high 35:51 ... Added two steals ... Made four key free throws inside the final 1:10 ... First, with Arkansas, sank two free throws for an eight-point cushion ... Then, put the game out of reach with two free throws and 23 seconds left to put the Hogs up nine.
- LSU: Played all 20 minutes of the second half ... Had a career-high eight rebounds ... Was 4-of-5 from the field and scored nine points.
- at TEXAS A&M: Had his most efficient game ... Scored an SEC career-high, and led the team, with 17 points, going 7-of-9 from the field including 3-of-4 from 3-point ... Added five rebounds.
- at AUBURN: Scored 11 points as he was 5-of-6 from the field (1-of-1 3PT) and had two steals.
- MISSOURI: Played a career-high 36:13 and scored 14 points (5-of-7 FG; 3-of-4 FT).

				Ľ	(AR	TER	KNO	)X 2	2024-	-25	GAI	ME SI		S									
Opponent	Date	GS	Min	FG	FGA	Pct	3FG	3A	Pct	FT	FTA	Pct	0	D	Tot	Avg	PF F(	)	A TO	Blk	Stl	Pts	Avq
LIPSCOMB	11/06/24		11	2	4	.500	1	3	.333	0	0	.000	1	1	2	2.Ó	10		0 0	0	1	5	5.0
vs Baylor	11/09/24		10	0	3	.000	0	2	.000	0	0	.000	1	3	4	3.0	20		1 1	0	0	0	2.5
TROY	11/13/24		15	0	5	.000	0	2	.000	0	0	.000	2	0	2	2.7	20		0 1	0	1	0	1.7
PACIFIC	11/18/24		22	0	2	.000	0	2	.000	2	2	1.000	0	3	3	2.8	30		20	0	0	2	1.8
LITTLE ROCK	11/22/24		18	2	11	.182	0	6	.000	2	4	.500	0	4	4	3.0	20		12	0	0	6	2.6
UMES	11/25/24		24	8	14	.571	3	8	.375	2	2	1.000	1	5	6	3.5	20		1 (	1	0	21	5.7
vs Illinois	11/28/24		7	0	0	.000	0	0	.000	0	0	.000	0	1	1	3.1	10		0 1	0	0	0	4.9
at Miami (FL)	12/03/24		8	1	3	.333	0	0	.000	0	0	.000	1	0	1	2.9	1 0		0 1	0	0	2	4.5
UTSA	12/07/24		19	2	4	.500	1	3	.333	2	3	.667	0	2	2	2.8	0 0		0 1	0	1		4.8
vs Michigan	12/10/24		13	2		1.000	1		1.000	0	1	.000	0	3	3	2.8	1 0		0 0	0	0	5	4.8
vs Central Arkansas	12/14/24		22	5	8	.625	1	2	.500	3	3	1.000	1	3	4	2.9	1 0		32	0	0	14	5.6
N.C. A&T	12/21/24	*	23	3	9	.333	1	5	.200	4	4	1.000	0	4	4	3.0	20		20	1	0	11	6.1
OAKLAND	12/30/24	*	28	6	8	.750	3	5	.600	2	2	1.000	0	3	3	3.0	1 0		2 1	0	1	17	6.9
at Tennessee	01/04/25	*	17	2	4	.500	2	4	.500	0	0	.000	0	0	0	2.8	20		02	1	0	6	6.9
OLE MISS	01/08/25	*	18	1	2	.500	1	2	.500	1	2	.500	0	1	1	2.7	20		1 1	1	0	4	6.7
FLORIDA	01/11/25	*	18	1	7	.143	0	2	.000	2	2	1.000	2	2	4	2.8	30		1 0	1	0	4	6.5
at LSU	01/14/25	*	11	1	6	.167	0	2	.000	0	0	.000	1	3	4	2.8	0 0		0 1	0	1	2	6.2
at Missouri	01/18/25		20	3	7	.429	1	5	.200	0	0	.000	1	1	2	2.8	20		1 0	0	1	7	6.3
GEORGIA	01/22/25	*	34	1	5	.200	0	3	.000	11	13	.846	2	4	6	2.9	30		0 1	0	1	13	6.6
OKLAHOMA	01/25/25	*	35	3	7	.429	2	4	.500	0	0	.000	0	4	4	3.0	1 0		1 0	1	0	8	6.7
at Kentucky	02/01/25	*	34	4	7	.571	2	3	.667	0	0	.000	1	3	4	3.0	30		1 0	0	2	10	6.9
at Texas	02/05/25	*	35	1	2	.500	1	1	1.000	6	6	1.000	1	3	4	3.1	4 0		22	1	2	9	7.0
ALABAMA	02/08/25	*	30	0	4	.000	0	0	.000	0	0	.000	2	1	3	3.1	20		1 1	0	0	0	6.7
LSU	02/12/25	*	34	4	5	.800	1	2	.500	0	2	.000	1	7	8	3.3	0 0		02	1	1	9	6.8
at Texas A&M	02/15/25	*	35	7	9	.778	3	4	.750	0	0	.000	1	4	5	3.4	20		0 1	1	1	17	7.2
at Auburn	02/19/25	*	29	5	6	.833	1	1	1.000	0	2	.000	0	4	4	3.4	10		02	1	2	11	7.3
MISSOURI	02/22/25	*	36	5	7	.714	1	3	.333	3	4	.750	0	2	2	3.3	4 0		02	0	1	14	7.6
Totals		15	606	69	151	.457	26	75	.347	40	52	.769	19	71	90	3.3	48 0	2	0 25	10	16	204	7.6



	NOX'	S PERSONAL BESTS
POINT	S	
Career:	21	vs UMES (11/25/24)
SEC:	17	at Texas A&M (02/15/25)
FG MA	DE	
Career:	9	vs UMES (11/25/24)
SEC:	7	at Texas A&M (02/15/25)
FG AT	TEMP	FED
Career:	14	vs UMES (11/25/24)
SEC:	9	at Texas A&M (02/15/25)
3-P01	NT FG	MADE
Career:	3 (3x)	LAST at Texas A&M (02/15/24)
SEC:	3	at Texas A&M (02/15/25)
3-PT I	FG ATT	<b>EMPTS</b>
Career:	8	vs UMES (11/25/24)
SEC:	5	at Missouri (01/18/25)
FT MA	DE	
Career:	11	vs Georgia (01/22/25)
SEC:	11	vs Georgia (01/22/25)
FT AT	TEMPT	
Career:	13	vs Georgia (01/22/25)
SEC:	13	vs Georgia (01/22/25)
REBO	UNDS	
Career:	7	vs LSU (02/12/25)
SEC:	7	vs LSU (02/12/25)
ASSIS		
Career:	3	vs UCA (12/14/24)
SEC:	2	at Texas (02/05/25)
STEAI		
Career:	2 (3x)	LAST at Auburn (02/19/25)
SEC:	2 (3x)	LAST at Auburn (02/19/25)
	(ED SI	
Career:	1 (10x)	
SEC:	1 (8x)	LAST at Auburn (02/19/25)
MINUT		
Career:	36:13	vs Missouri (02/22/25)
SEC:	36:13	vs Missouri (02/22/25))

								K	ARTE	r KNO	X CAR	REER	STATIS	STICS										
Year	GP	GS	Min	Avg	FG	FGA	Pct	3FG	3FGA	Pct	FT	FTA	Pct	0ff	Def	Tot	Avg	PF FO	Ast	T0	Blk	Stl	Pts	Avg
2024-25	27	15	606	22.4	69	151	.457	26	75	.347	40	52	.769	19	71	90	3.3	48 0	20	25	10	16	204	7.6

## .J. WAGNER



6-4, 195, G, So. || Camden, N.J. || Camden HS || Kentucky

• Major: Communications ... Son of Syreeta Brittingham and Dajuan Wagner ... His father played college basketball at Memphis for John Calipari and was drafted sixth overall by the Cleveland Cavaliers in 2002 ... Grandfather is Milt Wagner who won a national championship at Louisville in 1986 (with Kenny Payne) and was a second round pick by the Dallas Mavericks in 1986 ... Siblings are Dayonni Wagner and current Razorback Kareem Watkins.

- TEAM USA: Played for 2022 USA Basketball U17 National Team and helped team to a **PRESEASON HONORS** gold medal at the 2022 FIBA U17 World Cup
- 2024 SEC All-Freshman Team || Three-Time SEC Freshman of the Week in 2023-24
- 2nd in the SEC in minutes (34:06) ... Has played all 20 minutes of a half 6x
- SINCE TAKING OVER AT POINT GUARD (last 9 games), is averaging: 33.8 min 11.2 pts 5.1 assists ^ PRIOR TO MOVING TO THE POINT was averaging: 34.2 min • 10.0 pts • 2.7 assists

#### 2024-25 HIGHLIGHTS

- •vs BAYLOR: Played a career-high 37:50 vs Baylor and grabbed four rebounds.
- TROY: Had a career-high four steals while adding five assists and a blocked shot.
- PACIFIC: Posted a season-high in points (14) while tying season-highs in rebounds (4) and assists (5).
- LITTLE ROCK: Made two 3's inside the final seven minutes to put the Hogs up 13 and later 17.
- UMES: Had 13 points, making 5-of-11 from the field (3-of-7 from 3PT) ... Had a career-high six rebounds ... Added two steals.
- at MIAMI: Tied his season high with 14 points while making and attempting season highs in field goals (6) and attempts (12) ... Scored nine of his 14 points in the second half, including a 3-pointer to start the frame, in the come-from-behind win ... Finished with five assists and two steals with four assists and both steals coming in the second half.
- UTSA: Tied his career high with six rebounds.
- vs MICHIGAN: Played a key role in Arkansas' second-half surge, going from down eight at halftime to up 18 midway through the second ... Led the team with a +12 and was the only Hog in double-digits for +/- ... Scored a then season-high 16, including 14 in the second half ... Was 7-of-12 from the field and 2-of-3 from 3PT ... Added five assists.
- vs UCA: Scored 13 points (3-of-4 from 3PT) with six assists ... Had a team-best +31.
- at TENNESSEE: Led the team with a season-high 17 points and tied for the team lead with three assists ... Scored the team's first seven points as Arkansas took a 12-9 lead.
- OKLAHOMA: Had 13 points and led the team with five assists, both his bests in an SEC game this season ... Added four rebounds, which tied his career SEC high.
- at KENTUCKY: Tied his season high with 17 points, all coming in the second half ... In the second half, was 7-of-8 from the field including 2-of-2 from 3-point range ... During a 13-7 run, with Arkansas up six, Wagner scored seven points to put the Hogs up 12 with 8:43 left ... Scored five of Arkansas' final eight points ... Added a season-high eight assists, six in the first half, with just one turnover.
- at TEXAS: Scored 13 points, including the Hogs' first six points of the game ... Put Arkansas up seven with 30 seconds left by making two free throws
- ALABAMA: Dished out an SEC career-high nine assists (1 shy of his overall career high) ... 6 FT made is season high and an SEC career high.
- LSU: Scored 10 points and dished out seven assists
- MISSOURI: Tied a season-high with 17 points, 12 in the second half (7-of-8 FT) ... Overall set career highs for FT made (8) and FT attempts (10).

					D.J.	WA	<u>GNE</u>	R 2	<u>024-</u>	25 (	<b>J</b> AN	IE S1	$\Delta 1$	<u>s</u>										
Opponent	Date	GS	Min	FG	FGA	Pct	3FG	3A	Pct	FT	FTA	Pct	0	D	Tot	Avg	PF	FO	A	TO	Blk	Stl	Pts	Avg
IPSCOMB	11/06/24	*	32	3	7	.429	0	1	.000	1	1	1.000	0	2	2	2.0	2	0	2	3	0	1	7	7.0
vs Baylor	11/09/24	*	38	4	10	.400	0	3	.000	0	0	.000	0	4	4	3.0	3	0	1	3	1	1	8	7.5
TROY	11/13/24	*	37	0	4	.000	0	2	.000	0	0	.000	0	2	2	2.7	0	0	5	1	1	4	0	5.0
PACIFIC	11/18/24	*	35	5	9	.556	2	4	.500	2	3	.667	1	3	4	3.0	0	0	5	1	0	2	14	7.3
LITTLE ROCK	11/22/24	*	39	4	10	.400	3	6	.500	0	0	.000	0	5	5	3.4	1	0	1	3	0	3	11	8.0
UMES	11/25/24	*	25	5	11	.455	3	7	.429	0	0	.000	1	5	6	3.8	0	0	3	0	0	2	13	8.8
vs Illinois	11/28/24	*	30	4	9	.444	0	1	.000	0	0	.000	0	0	0	3.3	2	0	3	2	0	0	8	8.7
at Miami (FL)	12/03/24	*	36	6	12	.500	1	2	.500	1	2	.500	0	2	2	3.1	0	0	5	1	0	2	14	9.4
UTSA	12/07/24	*	33	3	7	.429	1	3	.333	0	0	.000	1	5	6	3.4		0	0	3	0	1	7	9.1
vs Michigan	12/10/24	*	35	7	12	.583	2	3	.667	0	0	.000	2	1	3	3.4	3	0	5	2	0	0	16	9.8
vs Central Arkansas	12/14/24	*	30	5	9	.556	3	4	.750	0	0	.000	0	1	1	3.2	2	0	6	3	0	0	13	10.1
N.C. A&T	12/21/24	*	36	3	8	.375	2	5	.400	2	2	1.000	0	4	4	3.3	1	0	3	1	0	0	10	10.1
OAKLAND	12/30/24	*	35	3	7	.429	2	5	.400	0	0	.000	1	4	5	3.4		0	2	2	0	2	8	9.9
at Tennessee	01/04/25	*	36	6	12	.500	1	5	.200	4	5	.800	0	2	2	3.3		0	3	4	0	0	17	10.4
OLE MISS	01/08/25	*	39	4	13	.308	0	5	.000	3	3	1.000	0	2	2	3.2		0	0	1	0	0	11	10.5
FLORIDA	01/11/25	*	39	3	11	.273	1	4	.250	2	4	.500	1	3	4	3.3		0	3	0	0	1	9	10.4
at LSU	01/14/25	*	33	3	6	.500	2	3	.667	2	2	1.000	0	2	2	3.2	3	0	0	1	0	0	10	10.4
at Missouri	01/18/25	*	28	3	8	.375	0	4	.000	0	0	.000	0	3	3	3.2	0	0	1	4	0	0	6	10.1
GEORGIA	01/22/25	*	33	3	14	.214	0	3	.000	2	2	1.000	0	3	3	3.2	3	0	3		0	1	8	10.0
OKLAHOMA	01/25/25	*	37	5	12	.417	1	3	.333	2	3	.667	2	2	4	3.2		0	5	2	0	1	13	10.2
at Kentucky	02/01/25	*	37	7	13	.538	2	4	.500	1	2	.500	0	3	3	3.2	2	0	8	1	0	0	17	10.5
at Texas	02/05/25	*	37	4	13	.308	1	4	.250	4	4	1.000	0	3	3	3.2	1	0	4	3	0	1	13	10.6
ALABAMA	02/08/25	*	35	1	6	.167	0	4	.000	6	6	1.000	0	0	0	3.0	0	0	9	2	0	1	8	10.5
LSU	02/12/25	*	28	4	8	.500	0	1	.000	2	2	1.000	1	2	3	3.0	3	0	7	3	0	0	10	10.5
at Texas A&M	02/15/25	*	27	2	6	.333	0	2	.000	0	1	.000	0	2	2	3.0	2	0	2	3	0	1	4	10.2
at Auburn	02/19/25	*	37	5	12	.417	1	4	.250	0	1	.000	0	2	2	3.0	1	0	5	3	0	1	11	10.2
MISSOURI	02/22/25	*	33	4	10	.400	1	3	.333	8	10	.800	0	1	1	2.9	0	0	3	3	0	2	17	10.5
Totals		27	920	106	259	.409	29	95	.305	42	53	.792	10	68	78	2.9	41	0	94	56	2	27	283	10.5

 1 of 30 "Impact Transfers" - College Hoops Today • #38 player - CBS Sports transfer rankings • #92 - ESPN Top 100 Players for 2024-25



#### **FRESHMAN** (at Kentucky) (1)

POINTS

#### 01/20/24 • vs GEORGIA 18 pts 10 asts WAGNER'S PERSONAL BESTS

PUINT		
Season:	17 (3x)	LAST vs Missouri (02/22/25)
Career:	28	vs Marshall (11/24/23)
SEC:	19	vs Arkansas (03/02/24)
FG MA		
Season:	7 (2x)	LAST at Kentucky (02/01/25)
Career:	10	vs Marshall (11/24/23)
SEC:	8	vs Georgia (01/20/24)
FG AT	TEMPT	FED
Season:	13 (3x)	LAST at Texas (02/05/25)
Career:	15	at Texas A&M (01/13/24)
SEC:	15	at Texas A&M (01/13/24)
3-POI	NT FG	MADE
Season:	3 (2x)	LAST vs UCA (12/14/24)
Career:	4	vs Arkansas (03/02/24)
SEC:	4	vs Arkansas (03/02/24)
3-PT I	FG ATT	EMPTS
Season:	7	vs UMES (11/25/24)
Career:	8	vs Stonehill (11/17/23)
SEC:	5 (3x)	LAST vs Ole Miss (01/08/25)
FT MA		
Season:	8	vs Missouri (02/22/25)
Career:	8	vs Missouri (02/22/25)
SEC:	8	vs Missouri (02/22/25)
FT AT	-	
Season:	10	vs Missouri (02/22/25)
Career:	10	vs Missouri (02/22/25)
SEC:	10	vs Missouri (02/22/25)
REBO		V3 MI330011 (02/22/23)
Season:	6 (2x)	LAST vs UTSA (12/07/24)
Career:	6 (3x)	LAST vs UTSA (12/07/24)
SEC:	4 (3x)	LAST vs Oklahoma (01/25/25)
ASSIS		vo Alabama (02/00/2E)
Season:	9	vs Alabama (02/08/25)
Career:	10	vs Georgia (01/20/24)
SEC:	10	vs Georgia (01/20/24)
STEAL		T (11/10/04)
Season:	4	vs Troy (11/13/24)
Career:	4	vs Troy (1/13/24)
SEC:	3	at South Carolina (01/23/24)
BLOCK		
Season:	1 (2x)	vs Troy (11/13/24)
Career:	2	vs Stonehill (11/17/23)
SEC:	-	
MINUT	ES	
Season:	38:49	vs Ole Miss (01/08/25)
Career:	38:49	vs Ole Miss (01/08/25)
SEC:	38:49	vs Ole Miss (01/08/25)

								D	.J. W	AGNE	r CAR	EER S	TATIS	TICS											
Year	GP	GS	Min	Avg	FG	FGA	Pct	3FG	3FGA	Pct	FT	FTA	Pct	Off	Def	Tot	Avg	PF F	0	Ast	T0	Blk	Stl	Pts	Avg
2023-24 (UK)	29	28	748	25.8	105	259	.405	28	96	.292	49	64	.766	5	49	54	1.7	45	1	96	43	5	24	287	9.9
2024-25 (ARK)	27	27	920	34.1	106	259	.409	29	95	.305	42	53	.792	10	68	78	2.9	41	0	94	56	2	27	283	10.5
TOTAL	56	55	1668	29.8	211	518	.407	57	164	.348	91	117	.778	15	117	132	2.4	86	1	190	99	7	51	570	10.2

# 24 BILLY RICHMOND III

X <u>@BillyRichmondl</u> @@billyyyz

6-5, 205, F, Fr. || Memphis, Tenn. || Camden (N.J.) HS

• Major: Communications ... • Son of Billy Richmond Jr. and Kimberly Thomas ... Siblings: Brother, Trevor Richmond ... Sisters: Kristian Richmond and McKenzie Thomas • His father, Billy Jr., began his career at Vanderbilt before transferring to Memphis and playing for John Calipari with the Tigers (2002-04).

- HIGH SCHOOL: 2024 Jordan Brand Classic National Team || 2024 Iverson Classic
- ^ 5 Star by 247 Composite (#25 national)
- ^ Consensus top 40 player in the 2024 recruiting class.
- Stat sheet doesn't show his impact through his high energy .... Has moved to back-up point guard in Boogie Fland's absence
- Only played one minute vs Michigan due to illness.

#### 2024-25 HIGHLIGHTS

- TROY: Had three rebounds, two steals, two blocked shots and an assist in 14:47 played.
- PACIFIC: Had a breakout game with 9 points, including an alley-oop dunk.
- LITTLE ROCK: Was 2-of-2 from the field and 2-of-2 at the line ... Grabbed a season-high six rebounds.
- UMES: Led the team with a career-high nine rebounds (had three of the team's nine offensive boards) ... Also scored in double figures for the first time with 14 points (6-of-8 FG and 2-of-4 FT).
- vs ILLINOIS: For the second straight game, scored double figures with 12 on 6-of-9 shooting ... Added four rebounds.
- NC A&T: Scored 10 points with five rebounds while dishing out a then career-high three assists and tying a career-high with two steals.
   OAKLAND: Handed out a career-best four assists.
- at KENTUCKY: Only played 10:21, but made an impact as he was +10 ... Scored four points thanks to a steal and a dunk in the first half.
- at TEXAS: Once again, only played nine minutes, but made a big impact in the win as he was +5 ... With Arkansas up seven and 23 seconds left, blocked a layup that led to a Razorback rebound and two free throws made ... Then, provided the 78-70 final score by making two free throws with eight seconds left.
- ALABAMA: Scored nine points, including a big dunk during the Hog's 12-0 run ... Added SEC bests with four rebounds, two steals and a blocked shot.
- LSU: Coach Calipari said of Billy that his energy and effort in the second half "changed the game" for the Razorbacks ... Had four points, three rebounds and he tied his career-high with four assists (zero turnovers) ... Was second on the team at +11.

BILLY RICHMOND III 2024-25 GAME STATS

- at TEXAS A&M: Had an SEC career-high six rebounds.
- MISSOURI: Tied for the team lead with five rebounds, playing just 11:21 due to foul trouble ... Added three assists.

5	RUDAN	
1	B	2
	K	2

#### **RICHMOND'S PERSONAL BESTS**

				D 3 PERSUNAL DESIS
Pts	Avg	POINT	'S	
4	4.0	Career:	14	vs UMES (11/25/24)
4	4.0	SEC:	9	vs Alabama (02/08/25)
4	4.0	FG M/	\DE	
9	5.3	Career:	6 (2x)	LAST vs Illinois (11/28/24)
6	5.4	SEC:	4 (2x)	LAST at Auburn (02/19/25)
14	6.8	FG AT	TEMP	ſED
12	7.6	Career:	9	vs Illinois (11/28/24)
2	6.9	SEC:	6 (2x)	LAST at Texas A&M (02/15/25)
2	6.3	3-P01	NT FG	MADE
0	5.7	Career:		
4	5.5	SEC:		
10	5.9		FG AT1	TEMPTS
8	6.1	Career:	2	vs Illinois (11/28/24)
2	5.8	SEC:	1 (3x)	LAST at Texas A&M (02/15/25)
0	5.4	FT MA		
0	5.1	Career:	4	at Texas (02/05/25)
2	4.9	SEC:	4	at Texas (02/05/25)
4	4.8		TEMPI	
2	4.7	Career:	5	vs NC A&T (12/21/24)
0	4.5	SEC:	4	at Texas (02/05/25)
4	4.4	REBO	· ·	ut lexus (02/05/25)
4	4.4	Career:	9	vs UMES (11/25/24)
9	4.6	SEC:	6	at Texas A&M (02/15/25)
4	4.6	ASSIS	-	at lexas Adm (02/13/23)
6	4.6	Career:	4 (2x)	LAST vs LSU (02/12/25)
8	4.8	SEC:	4	vs LSU (02/12/25)
4	4.7	STEA		V3 L30 (0L/1L/L3)
128	4.7	Career:	2 (4x)	LAST vs Alabama (02/08/25)
		SEC:	2	vs Alabama (02/08/25)
			CED SI	
		Career:	2 2	vs Troy (11/13/24)
		SEC:	1 (3x)	LAST at Auburn (02/19/25)
		MINU		LAST & AUDUITI (V2/19/23)
				vo Illinoio (11/20/24)
		Career:	25:44	vs Illinois (11/28/24)
		SEC:	25:41	vs Alabama (02/08/25)

								BILL	Y RIC	HMONI	D III C	AREE	R STA	TISTI	CS										
Year	GP	GS	Min	Avg	FG	FGA	Pct	3FG	3FGA	Pct	FT	FTA	Pct	0ff	Def	Tot	Avg	PF	F0	Ast	T0	Blk	Stl	Pts	Avg
2024-25	27	0	412	15.3	54	95	.568	0	6	.000	20	28	.714	22	54	76	2.8	59	2	28	26	10	16	128	4.7

				• I I •		1121		ד י	140	- C - M	4. L.	1.14		1:12	2							
Opponent	Date	GS	Min	FG	FGA	Pct	3FG	3A	Pct	FT	FTA	Pct	0	D	Tot	Avg	PF FO	A	TO	Blk	Stl	Pts
LIPSCOMB	11/06/24		15	2	3	.667	0	0	.000	0	0	.000	0	2	2	2.0	10	2	1	1	1	4
vs Baylor	11/09/24		12	1	1	1.000	0	0	.000	2	2	1.000	0	2	2	2.0	20	0	1	1	0	4
TROY	11/13/24		15	2	4	.500	0	0	.000	0	0	.000	1	2	3	2.3	0 0	1	1	2	2	4
PACIFIC	11/18/24		23	4	7	.571	0	1	.000	1	3	.333	0	3	3	2.5	0 0	1	1	0	0	9
LITTLE ROCK	11/22/24		20	2	2	1.000	0	0	.000	2	2	1.000	1	5	6	3.2	40	1	0	0	0	6
UMES	11/25/24		21	6	8	.750	0	0	.000	2	4	.500	3	6	9	4.2	20	1	1	0	0	14
vs Illinois	11/28/24		32	6	9	.667	0	2	.000	0	1	.000	2	2	4	4.1	30	0	1	0	2	12
at Miami (FL)	12/03/24		14	1	3	.333	0	0	.000	0	0	.000	1	1	2	3.9	20	0	1	0	1	2
UTSA	12/07/24		11	1	1	1.000	0	0	.000	0	0	.000	0	0	0	3.4	10	0	0	0	0	2
vs Michigan	12/10/24		1	0	0	.000	0	0	.000	0	0	.000	0	0	0	3.1	0 0	0	0	0	0	0
vs Central Arkansas	12/14/24		19	2	4	.500	0	0	.000	0	0	.000	3	2	5	3.3	30	1	1	0	0	4
N.C. A&T	12/21/24		19	4	6	.667	0	0	.000	2	5	.400	1	4	5	3.4	30	3	1	1	2	10
OAKLAND	12/30/24		23	3	4	.750	0	0	.000	2	2	1.000	1	3	4	3.5	30	4	2	0	1	8
at Tennessee	01/04/25		10	1	4	.250	0	0	.000	0	0	.000	1	1	2	3.4	10	0	1	0	1	2
OLE MISS	01/08/25		7	0	0	.000	0	0	.000	0	0	.000	0	0	0	3.1	20	1	1	0	0	0
FLORIDA	01/11/25		4	0	1	.000	0	0	.000	0	0	.000	1	0	1	3.0	10	0	0	0	0	0
at LSU	01/14/25		10	1	3	.333	0	0	.000	0	0	.000	0	0	0	2.8	40	1	0	0	1	2
at Missouri	01/18/25		12	2	3	.667	0	0	.000	0	0	.000	0	2	2	2.8	51	0	0	1	0	4
GEORGIA	01/22/25		12	0	1	.000	0	0	.000	2	2	1.000	0	0	0	2.6	20	0	1	0	1	2
OKLAHOMA	01/25/25		9	0	3	.000	0	0	.000	0	0	.000	0	0	0	2.5	10	0	1	0	0	0
at Kentucky	02/01/25		11	2	3	.667	0	0	.000	0	0	.000	0	2	2	2.5	10	1	0	0	1	4
at Texas	02/05/25		10	0	0	.000	0	0	.000	4	4	1.000	1	1	2	2.5	40	0	1	1	0	4
ALABAMA	02/08/25		25	4	6	.667	0	1	.000	1	1	1.000	2	2	4	2.5	4 0	1	2	1	2	9
LSU	02/12/25		22	2	4	.500	0	1	.000	0	0	.000	0	3	3	2.5	10	4	0	0	0	4
at Texas A&M	02/15/25		24	2	6	.333	0	1	.000	2	2	1.000	2	4	6	2.7	20	2	4	0	1	6
at Auburn	02/19/25		19	4	5	.800	0	0	.000	0	0	.000	0	4	4	2.7	20	1	1	1	0	8
MISSOURI	02/22/25		12	2	4	.500	0	0	.000	0	0	.000	2	3	5	2.8	51	3	3	1	0	4
Totals		0	412	54	95	.568	0	6	.000	20	28	.714	22	54	76	2.8	59 2	28	26	10	16	128

# **VONIMIR IVIŠIĆ**



7-2, 235, F, So. || Vodice, Croatia || Kentucky

• Name is pronounced ZVON-uh-meer EE-Vee-sitch ... Major: Communications ... Son of Mladenko and Marina Ivisic • Has three siblings, Nikola, Jelena and Tomislav ... His twin (younger by four minutes) brother, Tomislav, plays at Illinois and is his life's greatest influence.

- THE FIRST PLAYER (on record) IN NCAA HISTORY to make six 3-pointers, have five blocked shots and have three steals in a single game (vs Troy) - according to Jonathan Wesserman (@NBADraftWass)
- THE FIRST RAZORBACK to have at least 27 points, 7 rebounds, 3 steals and 3 blocked shots in a game (vs Alabama).
- THE 40/50 CLUB: is THE ONLY PLAYER in the NCAA with at least 40 3-pointers made (42) and 50 blocked shots (54).
- His 2.08 blocks per game ranks 2nd in the SEC / 21st in the NCAA ... HAS 20 BLKS over the last 6 games (4 3x, 3 2x)
- Did not play versus UTSA due to injury ... After that, only scored 14 points with 19 rebounds in the next eight games.
- ^ Broke out of the slump at Missouri with game highs in points (14), a career-high 10 rebounds and in steals (2).

	G/GS	MIN / AVG	FG	FG%	3PT	3PT%	FT	0-D = REB	AVG	A	BLK	PTS/AVG					_		
1st 4 SEC GMS	4/0	27 / 6.8	1-8	.125	1-5	.200	0-0	2.5=7	1,8	0	4	3 / 0.8							PTS/AVG
Last 10 GMS	10/7	276 / 27.6	50-98	.510	21-54	.389	18-24	11.53 = 64	6.4	11	26	139 / 13.9	vs MIZ	12-17	3-8	7-9	14 / 7.0	5	34 / 17.0

#### 2024-25 HIGHLIGHTS

• LIPSCOMB: Scored 12 points, including a personal 8-0 run that helped turn a four-point lead to an 11-point cushion late in the game ... Specifically, hit a 3-pointer and later converted an old-fashioned 3-point play to start the run ... • TROY: Tied for the team lead with a then career-high 19 points (going a career-high 6-of-7 from 3-point range) while adding career highs in both blocked shots (5) and steals (3) ... Played a key role in the Hogs second half dominance, out-scoring Troy 39-22 to erase a one-point halftime deficit) ... Scored 16 of his 19 points in the second half, going 5-of-6 from the field - all 3-pointers ... Also, four of his blocked shots and two of his steals came in the second half ... • UMES: Had 14 points, making 3-of-6 from deep, with six rebounds, three blocked shots and two assists ... • vs ILLINOIS: Facing his twin brother Tomislav, played a strong game with 13 points, making 3-of-6 from 3-point, with two blocked shots (both against Tomislav) and two steals ... Also tied for the team lead with six rebounds ... • at MIAMI: Scored 11 points off the bench and was 3-of-3 from the field (2-of-2 3PT in the second half ... Made a key 3-pointer with 3:59 left to start an 8-0 run that gave Arkansas its first lead and a lead it would not relinquish ... • at MISSOURI: Recorded his first career double-double with 14 points and a then career-high 10 rebounds ... Led the team in scoring, rebounding and steals (2) ... Played a career-high 29:30 ... • OKLAHOMA: Scored 10 points with six rebounds, a career-high four assists and three blocked shots ... • at KENTUCKY: Continued his strong play with 14 points, making an SEC career-high four 3-pointers ... After UK cut its deficit to six with 6:58 to play, hit a 3-pointer and the Hogs stayed in control the rest of the way ... • at TEXAS: Had a career-high 12 rebounds (all defensive) and played a career-high 35:24 ... Tied an SEC career high with four blocked shots ... • ALABAMA: Led the team in points, rebounds, steals and blocked shots ... Had a career-high 27 points (career highs with 10 FG and 18 FGA) while going 5-of-9 from 3-point rage ... The 27 points were the most by a Razorback for the season ... Added seven rebounds, tied a career-high with three steals and had three blocked shots ... • LSU: Backed-up his career game with his second-best career game ... Scored 25 points (his second-best effort and just the second time he scored at least 20 points) ... Tied his career high with 10 FG made (10-of-13) and was 3-of-5 from 3-point in 27:59 minutes ... Blocked four shots, tying his SEC career-high ... • at TEXAS A&M: For the second-straight game and third time in four games, tied his SEC career-high with four blocked shots ... Scored 13 points, making a pair of 3-pointers late and posted season highs free throws (5) and free throw attempts (6) ... • at AUBURN: Despite going 0-of-10 (0-of-9 3PT), still led the team with eight rebounds and he blocked three shots while adding two steals ... • MISSOURI: Led the team with 20 points, tying career highs in FT made (7) and FT attempts (7) ... Was 6-of-8 from the field (5-of-5 inside the arc with three dunks) ... Added two steals and two blocked shots

				2	<b>U</b> N	MI :		SIC	2024	14	6	AME :	ST A	15									
Opponent	Date	GS	Min	FG	FGA	Pct	3FG	3A	Pct	FT	FTA	Pct	0	D	Tot	Avg	PF FO	A	TO B	lk 🛛	Stl	Pts	Avg
LIPSCOMB	11/06/24	*	21	5	6	.833	1	2	.500	1	2	.500	1	2	3	3.0	20	0	2	3	1	12	12.0
vs Baylor	11/09/24	*	17	0	3	.000	0	0	.000	2	2	1.000	3	2	5	4.0	0 0	0	1	1	1	2	7.0
TROY	11/13/24		22	6	8	.750	6	7	.857	1	2	.500	0	2	2	3.3	40	0	3	5	3	19	11.0
PACIFIC	11/18/24	*	27	5	9	.556	2	5	.400	3	4	.750	0	5	5	3.8	20	3	7	3	0	15	12.0
LITTLE ROCK	11/22/24	*	25	3	5	.600	1	3	.333	3	4	.750	0	3	3	3.6	40	0	3	2	1	10	11.6
UMES	11/25/24	*	27	5	8	.625	3	6	.500	1	2	.500	1	5	6	4.0	20	2	0	3	0	14	12.0
vs Illinois	11/28/24	*	22	5	9	.556	3	6	.500	0	0	.000	2	4	6	4.3	30	0	2	2	2	13	12.1
at Miami (FL)	12/03/24		14	4	5	.800	3	4	.750	0	0	.000	1	1	2	4.0	20	1	2	2	0	11	12.0
UTSA	12/07/24	DI	NP-Inj																				
vs Michigan	12/10/24		ģ	1	3	.333	1	3	.333	0	0	.000	0	1	1	3.7	20	2	2	0	0	3	11.0
vs Central Arkansas	12/14/24		15	0	4	.000	0	3	.000	0	0	.000	0	6	6	3.9	0 0	2	1	2	0	0	9.9
N.C. A&T	12/21/24		13	4	12	.333	0	4	.000	0	0	.000	2	1	3	3.8	40	1	0	0	0	8	9.7
OAKLAND	12/30/24		7	0	1	.000	0	1	.000	0	0	.000	0	2	2	3.7	20	0	1	1	0	0	8.9
at Tennessee	01/04/25		10	1	2	.500	1	2	.500	0	0	.000	1	2	3	3.6	10	0	2	3	0	3	8.5
OLE MISS	01/08/25		4	0	2	.000	0	1	.000	0	0	.000	0	1	1	3.4	10	0	0	0	0	0	7.9
FLORIDA	01/11/25		6	0	2	.000	0	1	.000	0	0	.000	1	2	3	3.4	0 0	0	1	1	0	0	7.3
at LSU	01/14/25		7	0	2	.000	0	1	.000	0	0	.000	0	0	0	3.2	20	0	0	0	0	0	6.9
at Missouri	01/18/25		30	6	9	.667	2	5	.400	0	2	.000	3	7	10	3.6	20	1	0	3	2	14	7.3
GEORGIA	01/22/25		22	2	7	.286	1	4	.250	2	2	1.000	1	3	4	3.6	20	0	1	0	0	7	7.3
OKLAHOMA	01/25/25		27	4	10	.400	2	6	.333	0	0	.000	0	6	6	3.7	20	4	1	3	0	10	7.4
at Kentucky	02/01/25	*	25	5	8	.625	4	7	.571	0	0	.000	0	4	4	3.8	20	1	1	0	1	14	7.8
at Texas	02/05/25	*	36	4	10	.400	1	3	.333	0	1	.000	0	12	12	4.1	40	2	1	4	0	9	7.8
ALABAMA	02/08/25	*	31	10	18	.556	5	9	.556	2	4	.500	2	5	7	4.3	30	2	1	3	3	27	8.7
LSU	02/12/25	*	28	10	13	.769	3	5	.600	2	2	1.000	0	3	3	4.2	10	0	1	4	1	25	9.4
at Texas A&M	02/15/25	*	20	3	5	.600	2	3	.667	5	6	.833	2	4	6	4.3	10	1	1	4	0	13	9.5
at Auburn	02/19/25	*	30	0	10	.000	0	9	.000	0	0	.000	1	7	8	4.4	10	0	3	3	2	0	9.2
MISSOURI	02/22/25	*	27	6	8	.750	1	3	.333	7	7	1.000	2	2	4	4.4	30	0	3	2	2	20	9.6
Totals		13	522	89	179	.497	42	103	.408	29	40	.725	23	92	115	4.4	52 O	22 /	10 5	<b>5</b> 4	19	249	9.6



REDREACK

### 01/18/25 • at Missouri 14 pts 10 rebs

POINTS           Season: 27         vs Alabama (02/08/25)           Career: 27         vs Alabama (02/08/25)           SEC: 27         vs Alabama (02/08/25)           FG MADE         Season: 10 (2x)         LAST vs LSU (02/12/25)           Sect: 10 (2x)         LAST vs LSU (02/12/25)         SEC: 10 (2x)         LAST vs LSU (02/12/25)           Sect: 10 (2x)         LAST vs LSU (02/12/25)         SEC: 10 (2x)         LAST vs LSU (02/12/25)           Secaon: 18         vs Alabama (02/08/25)         SEC: 18         vs Alabama (02/08/25)           Secaon: 18         vs Alabama (02/08/25)         SEC: 18         vs Alabama (02/08/25)           Secaon: 6         vs Troy (11/13/24)         Secaon: 7         vs Alabama (02/08/25)           Sec: 5         vs Alabama (02/08/25)         SEC: 9         vs Alabama (02/08/25)           Sec: 7         vs Alabama (02/08/25)         SEC: 9         vs Alabama (02/08/25)           SEC: 9         vs Alabama (02/08/25)         SEC: 7         Vs Missouri (02/22/25)           Career: 7 (2x)         LAST vs Missouri (02/22/25)         SEC: 7 (2x)         LAST vs Missouri (02/22/25)           SEC: 7 (2x)         LAST vs Missouri (02/22/25)         SEC: 7 (2x)         LAST vs Missouri (02/22/25)           Sec: 7 (2x)         LAST vs Missouri (02/22/25)	1	'ISIC'	S PERSONAL BESTS
Career:         27         vs Alabama (02/08/25)           SEC:         27         vs Alabama (02/08/25)           SEC:         27         vs Alabama (02/08/25)           Season:         10 (2x)         LAST vs LSU (02/12/25)           Season:         10 (2x)         LAST vs LSU (02/12/25)           SEC:         10 (2x)         LAST vs LSU (02/08/25)           SEC:         18         vs Alabama (02/08/25)           SEC:         18         vs Alabama (02/08/25)           SEC:         19         vs Alabama (02/08/25)           SEC:         9         vs Alabama (02/08/25)           SEC:         9         vs Alabama (02/08/25)           SEC:         9         vs Alabama (02/08/25)           Career:         9         vs Alabama (02/08/25)           SEC:         9         vs Alabama (02/08/25)           SEC:         9         vs Alabama (02/08/25)           SEC:         7 (2x)         LAST vs Missouri (02/22/25)           SEC:         7 (2x)         LAST vs Missouri (02/22/2	POINT	'S	
SEC:         27         vs Alabama (02/08/25)           FG MADE         Season:         10 (2x)         LAST vs LSU (02/12/25)           Season:         10 (2x)         LAST vs LSU (02/12/25)           SEC:         18         vs Alabama (02/08/25)           SEC:         18         vs Alabama (02/08/25)           SEC:         5         vs Alabama (02/08/25)           SEC:         5         vs Alabama (02/08/25)           SEC:         9         vs Alabama (02/08/25)           SEC:         7 (2x)         LAST vs Missouri (02/22/25)           Career:         7 (2x)         LAST vs Missouri (02/22/25)           SEC:         7 (2x)         LAST vs Missouri (02/22/25)           SEC:         7 (2x)         LAST vs Missouri (02/22/25)           SEC:         <	Season:	27	vs Alabama (02/08/25)
FG MADE         Season:         10 (2x)         LAST vs LSU (02/12/25)           Career:         10 (2x)         LAST vs LSU (02/12/25)         Season:         Season:         Vs Alabama (02/08/25)           Season:         18         vs Alabama (02/08/25)         Season:         Season:         Season:         Vs Vs Alabama (02/08/25)           Season:         18         vs Alabama (02/08/25)         Season:         Season:         Season:         Vs Vs Alabama (02/08/25)           Season:         6         vs Troy (11/13/24)         Season:         Season:         Vs Alabama (02/08/25)           Season:         7         vs Alabama (02/08/25)         Season:         Season:         Season:         Vs Alabama (02/08/25)           SEC:         9         vs Alabama (02/08/25)         Season:         Season:         Vs Alabama (02/08/25)           SEC:         9         vs Alabama (02/08/25)         Season:         Season:         Vs Alabama (02/08/25)           SEC:         7         vs Alabama (02/08/25)         Season:         Ys Missouri (02/22/25)           Career:         7 (2x)         LAST vs Missouri (02/22/25)         Sec:         7 (2x)         LAST vs Missouri (02/22/25)           SEC:         7 (2x)         LAST vs Missouri (02/22/25)         Sec:	Career:	27	vs Alabama (02/08/25)
Season:         10 (2x)         LAST vs LSU (02/12/25)           Career:         10 (2x)         LAST vs LSU (02/12/25)           SEC:         10 (2x)         LAST vs LSU (02/12/25)           Season:         18         vs Alabama (02/08/25)           Career:         18         vs Alabama (02/08/25)           SEC:         5         vs Alabama (02/08/25)           SEC:         5         vs Alabama (02/08/25)           SEC:         9         vs Alabama (02/08/25)           Career:         9         vs Alabama (02/08/25)           SEC:         9         vs Alabama (02/08/25)           SEC:         9         vs Alabama (02/08/25)           SEC:         7         vs Missouri (02/22/25)           Season:         7         vs Missouri (02/22/25)           Season:         12         at Texas (02/05/25)           SEC:         7 (2x)         LAST vs Missouri (02/22/25)           SEC:         7 (2x)         LAST vs Missouri (02/22/25)	SEC:	27	vs Alabama (02/08/25)
Career:         10         2x)         LAST vs         LSU (02/12/25)           SEC:         10 (2x)         LAST vs         LSU (02/12/25)           FG         ATTEMPTED         Season:         18         vs         Alabama (02/08/25)           Sec:         18         vs         Alabama (02/08/25)         Secence:         Season:         Vs         Alabama (02/08/25)           SEC:         18         vs         Alabama (02/08/25)         Secence:         Vs         Season:         Vs         Season:         Vs         Season:         Vs         Secence:         Secence:         Vs         Secence:         Secence:         Vs         Secence:         Vs         Secence:         Secence:         Secence:         Secence:         Vs         Secence:         Secence:         Secence:         Secence:         Secence:         Secence:         Secence:	FG MA	DE	
SEC:         10 (2x)         LAST vs         LSU (02/12/25)           FG         ATTEMPTED         season:         18         vs         Alabama (02/08/25)           Season:         18         vs         Alabama (02/08/25)         SEC:         18         vs         Alabama (02/08/25)           Season:         18         vs         Alabama (02/08/25)         SEC:         18         vs         Alabama (02/08/25)           Season:         6         vs         Troy (11/13/24)         Career:         vs         Vs         Alabama (02/08/25)           SEC:         5         vs         Alabama (02/08/25)         SEC:         Season:         9         vs         Alabama (02/08/25)           SEC:         9         vs         Alabama (02/08/25)         SEC:         SEC:         9         vs         Alabama (02/08/25)           SEC:         7         vs         Missouri (02/22/25)         SEC:         T (2x)         LAST vs         Missouri (02/22/25)           Career:         7         (2x)         LAST vs         Missouri (02/22/25)         SEC:         7 (2x)         LAST vs         Missouri (02/22/25)         SEC:         Season:         7         vs         Missouri (02/22/25)         SEC:         2	Season:	10 (2x)	LAST vs LSU (02/12/25)
FG ATTEMPTED           Season: 18         vs Alabama (02/08/25)           Career: 18         vs Alabama (02/08/25)           SEC: 18         vs Alabama (02/08/25)           S-POINT FG MADE         vs Troy (11/13/24)           Season: 6         vs Troy (11/13/24)           Season: 9         vs Alabama (02/08/25)           SEC: 18         vs Alabama (02/08/25)           SEC: 5         vs Alabama (02/08/25)           Season: 9         vs Alabama (02/08/25)           SEC: 7         vs Missouri (02/22/25)           SEC: 7 (2x)         LAST vs Missouri (02/22/25)           SEC: 12         at Texas (02/05/25)           Career: 12         at Texas (02/05/25)           SEC: 12         at Texas (02/05/25) <td< td=""><td>Career:</td><td>10 (2x)</td><td>LAST vs LSU (02/12/25)</td></td<>	Career:	10 (2x)	LAST vs LSU (02/12/25)
Season:         18         vs Alabama (02/08/25)           Career:         18         vs Alabama (02/08/25)           SEC:         18         vs Alabama (02/08/25)           Senson:         6         vs Troy (11/13/24)           SEC:         5         vs S Troy (11/13/24)           SEC:         9         vs Alabama (02/08/25)           Senson:         9         vs Alabama (02/08/25)           Career:         9         vs Alabama (02/08/25)           Sect:         9         vs Alabama (02/08/25)           Sect:         9         vs Alabama (02/08/25)           Sect:         7         vs Missouri (02/22/25)           Sect:         7 (2x)         LAST vs Missouri (02/22/25)           SEC:         7 (2x)         LAST vs Missouri (02/22/25)           SEC:         7 (2x)         LAST vs Missouri	SEC:	10 (2x)	LAST vs LSU (02/12/25)
Career:         18         vs Alabama (02/08/25)           SEC:         18         vs Alabama (02/08/25)           SEC:         18         vs Alabama (02/08/25)           Season:         6         vs Troy (11/13/24)           SEC:         5         vs Alabama (02/08/25)           SEC:         5         vs Alabama (02/08/25)           SEC:         9         vs Alabama (02/08/25)           SEC:         7 (2x)         LAST vs Missouri (02/22/25)           Career:         7 (2x)         LAST vs Missouri (02/22/25)           SEC:         7 (2x)         LAST vs Missouri (02/22/25)           Career:         7 (2x)         LAST vs Missouri (02/22/25)           SEC:         12         at Texas (02/05/25)           SEC:         12         at Texas (02/05/25)           Career:         12         at Texas (02/05/25)	FG AT	TEMP1	FED
SEC:         18         vs Alabama (02/08/25)           3-POINT FG MADE         Season:         vs Troy (11/13/24)           Career:         6         vs Troy (11/13/24)           SEC:         5         vvs Alabama (02/08/25)           3-PT FG ATTEMPTS         Season:         vs Alabama (02/08/25)           Secson:         9         vs Alabama (02/08/25)           SEC:         9         vs Alabama (02/08/25)           Career:         7 (2x)         LAST vs Missouri (02/22/25)           SEC:         12         at Texas (02/05/25)           Career:         12         at Texas (02/05/25)           Season:         12	Season:	18	vs Alabama (02/08/25)
S-POINT FG MADE           Season: 6         vs Troy (11/13/24)           Career: 6         vs Troy (11/13/24)           SEC: 5         vs Alabama (02/08/25)           3-PT FG ATTEMPTS         vs Alabama (02/08/25)           Season: 9         vs Alabama (02/08/25)           SEC: 7 (2x)         LAST vs Missouri (02/22/25)           Career: 7 (2x)         LAST vs Missouri (02/22/25)           SEC: 7 (2x)         LAST vs Missouri (02/22/25)           Season: 7         vs Missouri (02/22/25)           Season: 7         vs Missouri (02/22/25)           Season: 12         at Texas (02/05/25)           Sec: 12         vs Oklahoma (01/25/25)           SEC: 4         vs Oklahoma (01/25/25)           SEC: 4         vs Oklahoma (02/08/25)           SEC: 5         vs S	Career:	18	
Season:         6         vs Troy (11/13/24)           Career:         6         vs Troy (11/13/24)           SEC:         5         vs Alabama (02/08/25)           3-PT FG ATTEMPTS         Season:         9           Season:         9         vs Alabama (02/08/25)           SEC:         7 (2x)         LAST vs Missouri (02/22/25)           Career:         7 (2x)         LAST vs Missouri (02/22/25)           Season:         7 (2x)         LAST vs Missouri (02/22/25)           Season:         12         at Texas (02/05/25)           Career:         12         at Texas (02/05/25)           Season:         12         at Texas (02/05/25)           Season:         12         at Texas (02/05/25)           SEC:         12         at Texas (02/05/25)           SEC:         12         at Texas (02/05/25)           SEC:         4         vs Oklahoma (01/25/25)	SEC:	18	vs Alabama (02/08/25)
Career:         6         vs Troy (11/13/24)           SEC:         5         vs Alabama (02/08/25)           Season:         9         vs Alabama (02/08/25)           SEC:         7 (2x)         LAST vs Missouri (02/22/25)           SEC:         7 (2x)         LAST vs Missouri (02/22/25)           Season:         7         vs Missouri (02/22/25)           Season:         7         vs Missouri (02/22/25)           Season:         2         at Texas (02/05/25)           Season:         2         at Texas (02/05/25)           SEC:         12         at Texas (02/05/25)           SEC:         4         vs Oklahoma (01/25/25)           SEC:	3-P01	NT FG	
Career:         6         vs Troy (11/13/24)           SEC:         5         vs Alabama (02/08/25)           Season:         9         vs Alabama (02/08/25)           SEC:         7 (2x)         LAST vs Missouri (02/22/25)           SEC:         7 (2x)         LAST vs Missouri (02/22/25)           Season:         7         vs Missouri (02/22/25)           Season:         7         vs Missouri (02/22/25)           Season:         2         at Texas (02/05/25)           Season:         2         at Texas (02/05/25)           SEC:         12         at Texas (02/05/25)           SEC:         4         vs Oklahoma (01/25/25)           SEC:			vs Troy (11/13/24)
3-PT FG ATTEMPTS           Season: 9         vs Alabama (02/08/25)           Career: 9         vs Alabama (02/08/25)           SEC: 9         vs Alabama (02/08/25)           SEC: 9         vs Alabama (02/08/25)           FT MADE         Season: 7           Season: 7         vs Missouri (02/22/25)           SEC: 7 (2x)         LAST vs Missouri (02/22/25)           SEC: 7 (2x)         LAST vs Missouri (02/22/25)           Season: 7         vs Missouri (02/22/25)           Career: 7 (2x)         LAST vs Missouri (02/22/25)           SEC: 7 (2x)         LAST vs Missouri (02/22/25)           Season: 7         vs Missouri (02/22/25)           Season: 12         at Texas (02/05/25)           Career: 12         at Texas (02/05/25)           Season: 2         at Texas (02/05/25)           SEC: 12         at Texas (02/05/25)           SEC: 4         vs Oklahoma (01/25/25)           SEC: 4         vs Oklahoma (01/25/25)           SEC: 4         vs Oklahoma (01/25/25)           SEC: 3         vs Alabama (02/08/25)           SEC: 3         vs Alabama (02/08/25)           SEC: 4         vs Sirboy (11/3/24)           Season: 5         vs Troy (11/3/24)           Season: 5 <tb< td=""><td></td><td>-</td><td>vs Troy (11/13/24)</td></tb<>		-	vs Troy (11/13/24)
Season:         9         vs Alabama (02/08/25)           Career:         9         vs Alabama (02/08/25)           SEC:         9         vs Alabama (02/08/25)           FT MADE         vs Missouri (02/22/25)           Career:         7 (2x)         LAST vs Missouri (02/22/25)           SEC:         7 (2x)         LAST vs Missouri (02/22/25)           Season:         7         vs Missouri (02/22/25)           Season:         7 (2x)         LAST vs Missouri (02/22/25)           Season:         7 (2x)         LAST vs Missouri (02/22/25)           Season:         7 (2x)         LAST vs Missouri (02/22/25)           Season:         12         at Texas (02/05/25)           Career:         12         at Texas (02/05/25)           Season:         12         at Texas (02/05/25)           Season:         12         at Texas (02/05/25)           Season:         12         at Texas (02/05/25)           SEC:         12         at Texas (02/05/25)           SEC:         4         vs Oklahoma (01/25/25)           SEC:         4         vs Oklahoma (02/08/25)           SEC:         4         vs Nabama (02/08/25)           SEC:         4         vs Nabama (02/08/25)		-	
Career:         9         vs Alabama (02/08/25)           SEC:         9         vs Alabama (02/08/25)           SEC:         9         vs Alabama (02/08/25)           FT MADE         xseason:         7           Season:         7         vs Missouri (02/22/25)           SEC:         7 (2x)         LAST vs Missouri (02/22/25)           SEC:         2 at Texas (02/05/25)           SEC:         2 at Texas (02/05/25)           SEC:         4 vs Oklahoma (01/25/25)           SEC:         4 vs Oklahoma (01/25/25)           SEC:         4 vs Oklahoma (02/08/25)           SEC:         4 vs Oklahoma (02/08/25)           SEC:         2 vs Alabama (02/08/25)           SEC:         4 vs Tovy (11/13/24) <t< td=""><td></td><td></td><td></td></t<>			
SEC:         9         vs Alabama (02/08/25)           FT MADE         Season:         7         vs Missouri (02/22/25)           Career:         7 (2x)         LAST vs Missouri (02/22/25)           SEC:         7 (2x)         LAST vs Missouri (02/22/25)           Season:         7         vs Missouri (02/22/25)           Career:         7 (2x)         LAST vs Missouri (02/22/25)           Season:         7         vs Missouri (02/22/25)           SEC:         7 (2x)         LAST vs Missouri (02/22/25)           SEC:         7 (2x)         LAST vs Missouri (02/22/25)           Season:         1         at Texas (02/05/25)           Career:         12         at Texas (02/05/25)           SEC:         4         vs Oklahoma (01/25/25)           SEC:         4         vs Oklahoma (01/25/25)           SEC:         4         vs Oklahoma (02/08/25)           SEC:         4         vs Alabama (02/08/25)           SEC:         4         vs Toy (11/13/24)           Career:         5         v			
FT MADE         vs Missouri (02/22/25)           Season: 7         vs Missouri (02/22/25)           Career: 7 (2x)         LAST vs Missouri (02/22/25)           SEC: 7 (2x)         LAST vs Missouri (02/22/25)           FT ATTEMPTED         Season: 7           Season: 7         (2x)           LAST vs Missouri (02/22/25)         SEC: 7 (2x)           Season: 7         (2x)           LAST vs Missouri (02/22/25)         SEC: 7 (2x)           Season: 12         at Texas (02/05/25)           Career: 12         at Texas (02/05/25)           Season: 2         vs Oklahoma (01/25/25)           Season: 4         vs Oklahoma (01/25/25)           SEC: 4         vs Oklahoma (01/25/25)           SEC: 4         vs Oklahoma (01/25/25)           SEC: 3         vs Alabama (02/08/25)           SEC: 3         vs Alabama (02/08/25)           SEC: 3         vs Alabama (02/08/25)           SEC: 4         vs Stroy (11/3/24)           Season: 5         vs Troy (11/3/24)           Sec: 4 (4x)         LAST vs Alabama (02/05/25)           MINUTES         vs Troy (11/3/24)           Season: 35:24         at Texas (02/05/25)			
Season: 7         vs Missouri (02/22/25)           Career: 7 (2x)         LAST vs Missouri (02/22/25)           SEC: 7 (2x)         LAST vs Missouri (02/22/25)           FT ATTEMPTED         Season: 7         vs Missouri (02/22/25)           Career: 7 (2x)         LAST vs Missouri (02/22/25)         SEC: 7 (2x)           REBOUNDS         Season: 12         at Texas (02/05/25)           SEC: 7 (2x)         LAST vs Missouri (02/22/25)           REBOUNDS         Season: 12         at Texas (02/05/25)           SEC: 3         vs Oklahoma (01/25/25)           SEC: 4         vs Oklahoma (01/25/25)           SEC: 3         vs Alabama (02/08/25)           SEC: 3         vs Alabama (02/08/25)           SEC: 3         vs Tory (11/13/24)           Career: 5         vs Tory (11/13/24)           Season: 5         vs Tory (11/13/24)           SEC: 4         4t Texas (02/05/25)           Season: 35:24         at Texas (02/05/25)			vs Alabama (02/08/25)
Career:         7 (2x)         LAST vs Missouri (02/22/25)           SEC:         7 (2x)         LAST vs Missouri (02/22/25)           Season:         7         vs Missouri (02/22/25)           SEC:         7 (2x)         LAST vs Missouri (02/22/25)           Season:         12         at Texas (02/05/25)           Season:         12         at Texas (02/05/25)           SEC:         4         vs Oklahoma (01/25/25)           SEC:         4         vs Oklahoma (01/25/25)           SEC:         4         vs Alabama (02/08/25)           SEC:         4         vs Alabama (02/08/25)           SEC:         4         vs Troy (11/13/24)           Career:         5         vs Troy (11/13/24)           Sec:         4 (4x)         LAST vs Alabama (02/05/25)           MINUTES         Season:         35:24			
SEC:         7 (2x)         LAST vs Missouri (02/22/254)           FT ATTEMPTED         Season:         7 vs Missouri (02/22/25)           Career:         7 (2x)         LAST vs Missouri (02/22/25)           SEE:         7 (2x)         LAST vs Missouri (02/22/25)           Season:         12         at Texas (02/05/25)           Career:         12         at Texas (02/05/25)           Season:         12         at Texas (02/05/25)           Season:         4         vs Oklahoma (01/25/25)           Season:         4         vs Oklahoma (01/25/25)           SEC:         4         vs Oklahoma (02/08/25)           SEC:         3         vs Alabama (02/08/25)           SEC:         3         vs Alabama (02/08/25)           SEC:         vs Troy (11/3/24)           Career:         5         vs Troy (11/3/24)           SEC:         4 (4x)         LAST at Texas (02/05/25)           MINUTES         Season:         35:24			
FT ATTEMPTED         vs Missouri (02/22/25)           Season: 7         vs Missouri (02/22/25)           SEC: 7 (2x)         LAST vs Missouri (02/22/25)           SEC: 7 (2x)         LAST vs Missouri (02/22/25)           SEC: 7 (2x)         LAST vs Missouri (02/22/25)           Season: 12         at Texas (02/05/25)           Career: 12         at Texas (02/05/25)           SEC: 12         at Texas (02/05/25)           Season: 4         vs Oklahoma (01/25/25)           SEC: 4         vs Oklahoma (01/25/25)           STEALS         Season: 3 (2x)           Sect: 3         vs Alabama (02/08/25)           SEC: 4         vs Sklahoma (02/08/25)           SEC: 4         vs Sklahoma (02/08/25)           SEC: 3         vs Alabama (02/08/25)           SEC: 5         vs Troy (11/13/24)           Season: 35:24         at Texas (02/05/25)           MINUTES         Season: 35:24           Season: 35:24         at Texas (02/05/25)			
Season:         7         vs Missouri (02/22/25)           Career:         7 (2x)         LAST vs Missouri (02/22/25)           SEC:         7 (2x)         LAST vs Missouri (02/22/25)           Season:         12         at Texas (02/05/25)           Career:         12         at Texas (02/05/25)           SEC:         4         vs Oklahoma (01/25/25)           SEC:         3         vs Alabama (02/08/25)           SEC:         3         vs Alabama (02/08/25)           SEC:         4         vs Troy (11/13/24)           Career:         5         vs Troy (11/13/24)           SEC:         4         texas (02/05/25)           MINUTES         Season:         35:24         at Texas (02/05/25)			
Career:         7 (2x)         LAST vs         Missouri         (02/22/25)           SEC:         7 (2x)         LAST vs         Missouri         (02/22/25)           Season:         12         at         Texas         (02/05/25)           Career:         12         at         Texas         (02/05/25)           SEC:         4         vs         Oklahoma         (01/25/25)           SEC:         4         vs         Alabama         (02/08/25)           SEC:         3         vs         Alabama         (02/08/25)           SEC:         3         vs         Alabama         (02/08/25)           BLOCKED         SHOTS         vs         Tory         (11/13/24)           Secson:         3         vs         Tory         (11/13/24) <td< td=""><td></td><td></td><td></td></td<>			
SEC:         7 (2x)         LAST vs Missouri (02/22/254)           REBOUNDS         At Texas (02/05/25)           Season:         12         at Texas (02/05/25)           SEC:         12         at Texas (02/05/25)           SES         Season:         4           Season:         4         vs Oklahoma (01/25/25)           Season:         4         vs Oklahoma (01/25/25)           SEC:         3         vs Alabama (02/08/25)           BLOCKED SHOTS         vs Stroy (11/13/24)           SEC:         4 (4x)         LAST at Texas (02/05/25)           Season:         35:24         at Texas (02/05/25)	Season.		vc Miccouri (02/22/25)
REBOUNDS         at Texas (02/05/25)           Career:         12         at Texas (02/05/25)           SEC:         12         at Texas (02/05/25)           ASSISTS         Season:         4           Season:         4         vs Oklahoma (01/25/25)           Career:         4         vs Oklahoma (01/25/25)           SEC:         3         vs Oklahoma (02/08/25)           SEC:         3         vs Alabama (02/08/25)           SEC:         3         vs Alabama (02/08/25)           SEC:         3         vs Troy (11/13/24)           Career:         5         vs Troy (11/13/24)           SEC:         4 (4x)         LAST at Texas A&M (02/15/25)           MINUTES         Season:         35:24           Season:         35:24         at Texas (02/05/25)			VS MISSOUT (UZ/ZZ/ZJ)
Season:         12         at Texas (02/05/25)           Career:         12         at Texas (02/05/25)           SEC:         12         at Texas (02/05/25)           Season:         4         vs 0klahoma (01/25/25)           SEC:         4         vs Alabama (02/08/25)           Career:         3 (2x)         LAST vs Alabama (02/08/25)           BLOCKED SHOTS         Season:         5         vs Troy (11/13/24)           Career:         5         vs Troy (11/13/24)         Sec:         4 (4x)         LAST at Texas (02/05/25)           MINUTES         Season:         35:24         at Texas (02/05/25)         Career:         35:24         at Texas (02/05/25)	Career:	7 (2x)	LAST vs Missouri (02/22/25)
Career:         12         at Texas (02/05/25)           SEC:         12         at Texas (02/05/25)           ASSISTS         Season:         4           Season:         4         vs Oklahoma (01/25/25)           SEC:         4         vs Oklahoma (01/25/25)           STEALS         Season:         3 (2x)           SEC:         4         vs Oklahoma (01/25/25)           SEC:         4         vs Oklahoma (01/25/25)           SEC:         4         vs Oklahoma (02/08/25)           SEC:         3 (2x)         LAST vs Alabama (02/08/25)           SEC:         vs Alabama (02/08/25)           Career:         3 (2x)         LAST vs Alabama (02/08/25)           SEC:         vs S Troy (11/13/24)           Career:         5 vs Troy (11/13/24)           SEC:         4 (4x)         LAST at Texas (02/05/25)           Gareer:         35:24         at Texas (02/05/25)           Career:         35:24         at Texas (02/05/25)	Career: SEC:	7 (2x) 7 (2x)	LAST vs Missouri (02/22/25)
SEC:         12         at Texas (02/05/25)           ASSISTS         Season:         4         vs 0klahoma (01/25/25)           Career:         4         vs 0klahoma (01/25/25)         SEC:           SEC:         4         vs 0klahoma (01/25/25)         SEC:           STEALS         Season:         3 (2x)         LAST vs Alabama (02/08/25)         SEC:           Career:         3 (2x)         LAST vs Alabama (02/08/25)         SEC:         3         vs Alabama (02/08/25)           BLOCKED SHOTS         Season:         5         vs Troy (11/13/24)         Career:         5         vs Troy (11/13/24)         SEC:         4 (4x)         LAST at Texas A&M (02/15/25)         MINUTES         Season:         35:24         at Texas (02/05/25)         Career:         35:24         at Texas (02/05/25)         Career:         35:24         at Texas (02/05/25)         Season:         35:24	Career: SEC: REBO	7 (2x) 7 (2x) UNDS	LAST vs Missouri (02/22/25) LAST vs Missouri (02/22/254)
ASSISTS         vs 0klahoma (01/25/25)           Career:         4         vs 0klahoma (01/25/25)           SEC:         2         LAST vs Alabama (02/08/25)           SEC:         3         vs Alabama (02/08/25)           BLOCKED         SHOTS         Season:         5         vs Troy (11/13/24)           Career:         5         vs Troy (11/13/24)         SEC:         4 (4x)         LAST at Texas (02/05/25)           MINUTES         Season:         35:24         at Texas (02/05/25)         Career:         35:24         at Texas (02/05/25)	Career: SEC: REBOI Season:	7 (2x) 7 (2x) UNDS 12	LAST vs Missouri (02/22/25) LAST vs Missouri (02/22/254) at Texas (02/05/25)
Season:         4         vs Oklahoma (01/25/25)           Career:         4         vs Oklahoma (01/25/25)           SEC:         4         vs Oklahoma (01/25/25)           STEALS         Season:         3 (2x)           Season:         3 (2x)         LAST vs Alabama (02/08/25)           SEC:         3         vs Alabama (02/08/25)           SEC:         3         vs Alabama (02/08/25)           BLOCKED SHOTS         vs Troy (11/13/24)           Sec:         4 (4x)         LAST ta Texas A&M (02/15/25)           MINUTES         Season:         35:24         at Texas (02/05/25)           Career:         35:24         at Texas (02/05/25)	Career: SEC: REBOI Season: Career:	7 (2x) 7 (2x) UNDS 12 12	LAST vs Missouri (02/22/25) LAST vs Missouri (02/22/254) at Texas (02/05/25) at Texas (02/05/25)
Career:         4         vs Oklahoma (01/25/25)           SEC:         4         vs Oklahoma (01/25/25)           STEALS         Season:         3 (2x)           LAST vs Alabama (02/08/25)         Season:         3 (2x)           LAST vs Alabama (02/08/25)         SEC:         3           SEC:         3         vs Alabama (02/08/25)           BLOCKED SHOTS         Season:         5           Season:         5         vs Troy (11/13/24)           Career:         5         vs Troy (11/13/24)           SEC:         4 (4x)         LAST at Texas A&M (02/15/25)           MINUTES         Season:         35:24           Season:         35:24         at Texas (02/05/25)	Career: SEC: REBOU Season: Career: SEC:	7 (2x) 7 (2x) <b>UNDS</b> 12 12 12 12	LAST vs Missouri (02/22/25) LAST vs Missouri (02/22/254) at Texas (02/05/25) at Texas (02/05/25)
SEC:         4         vs Oklahoma (01/25/25)           STEALS         Season:         3 (2x)         LAST vs Alabama (02/08/25)           SEC:         3         vs Alabama (02/08/25)           SEC:         3         vs Alabama (02/08/25)           BLOCKED SHOTS         Season:         5         vs Troy (11/13/24)           Career:         5         vs Troy (11/13/24)         SEC:         4 (4x)           SEC:         4 (4x)         LAST at Texas A&M (02/15/25)         MINUTES           Season:         35:24         at Texas (02/05/25)         Career:         35:24	Career: SEC: REBOI Season: Career: SEC: ASSIS	7 (2x) 7 (2x) 12 12 12 12 TS	LAST vs Missouri (02/22/25) LAST vs Missouri (02/22/254) at Texas (02/05/25) at Texas (02/05/25) at Texas (02/05/25)
STEALS         LAST vs Alabama (02/08/25)           Career:         3 (2x)         LAST vs Alabama (02/08/25)           SEC:         3 vs Alabama (02/08/25)           BLOCKED SHOTS         vs Troy (11/13/24)           Career:         5 vs Troy (11/13/24)           SEC:         4 (4x)         LAST at Texas A&M (02/15/25)           MINUTES         Season:         35:24           Variation         35:24         at Texas (02/05/25)	Career: SEC: REBOU Season: Career: SEC: ASSIS Season:	7 (2x) 7 (2x) 7 (2x) UNDS 12 12 12 12 12 12 12 12 12	LAST vs Missouri (02/22/25) LAST vs Missouri (02/22/254) at Texas (02/05/25) at Texas (02/05/25) at Texas (02/05/25) vs Oklahoma (01/25/25)
Season:         3 (2x)         LAST vs Alabama (02/08/25)           Career:         3 (2x)         LAST vs Alabama (02/08/25)           BLOCKED SHOTS         vs Alabama (02/08/25)           BLOCKED SHOTS         vs Troy (11/13/24)           Season:         5         vs Troy (11/13/24)           SEC:         4 (4x)         LAST at Texas A&M (02/15/25)           MINUTES         Season:         35:24           Season:         35:24         at Texas (02/05/25)	Career: SEC: REBOI Season: Career: SEC: ASSIS Season: Career:	7 (2x) 7 (2x) UNDS 12 12 12 12 TS 4 4 4	LAST vs Missouri (02/22/25) LAST vs Missouri (02/22/254) at Texas (02/05/25) at Texas (02/05/25) at Texas (02/05/25) vs Oklahoma (01/25/25) vs Oklahoma (01/25/25)
Career:         3 (2x)         LAST vs         Alabama (02/08/25)           SEC:         3         vs         Alabama (02/08/25)           BLOCKED         SHOTS         Season:         5         vs         Troy (11/13/24)           Career:         5         vs         Troy (11/13/24)         SEC:         4 (4x)         LAST at Texas A&M (02/15/25)           MINUTES         Season:         35:24         at Texas (02/05/25)         Career:         35:24         at Texas (02/05/25)	Career: SEC: REBOU Season: Career: SEC: ASSIS Season: Career: SEC:	7 (2x) 7 (2x) UNDS 12 12 12 12 TS 4 4 4 4	LAST vs Missouri (02/22/25) LAST vs Missouri (02/22/254) at Texas (02/05/25) at Texas (02/05/25) at Texas (02/05/25) vs Oklahoma (01/25/25) vs Oklahoma (01/25/25)
SEC:         3         vs Alabama (02/08/25)           BLOCKED         SHOTS           Season:         5         vs Troy (11/13/24)           Career:         5         vs Troy (11/13/24)           SEC:         4 (4x)         LAST at Texas A&M (02/15/25)           MINUTES         Season:         35:24           Career:         35:24         at Texas (02/05/25)	Career: SEC: REBOU Season: Career: SEC: ASSIS Season: Career: SEC: STEAI	7 (2x) 7 (2x) JNDS 12 12 12 12 12 12 12 12 4 4 4 4 5	LAST vs Missouri (02/22/25) LAST vs Missouri (02/22/254) at Texas (02/05/25) at Texas (02/05/25) at Texas (02/05/25) vs Oklahoma (01/25/25) vs Oklahoma (01/25/25) vs Oklahoma (01/25/25)
BLOCKED SHOTS           Season: 5         vs Troy (11/13/24)           Career: 5         vs Troy (11/13/24)           SEC: 4 (4x)         LAST at Texas A&M (02/15/25)           MINUTES         Season: 35:24           Career: 35:24         at Texas (02/05/25)           Career: 35:24         at Texas (02/05/25)	Career: SEC: REBO Season: Career: SEC: ASSIS Season: Career: SEC: STEAI Season:	7 (2x) 7 (2x) <b>JUNDS</b> 12 12 12 12 12 4 4 4 4 4 3 (2x)	LAST vs Missouri (02/22/25) LAST vs Missouri (02/22/254) at Texas (02/05/25) at Texas (02/05/25) vs Oklahoma (01/25/25) vs Oklahoma (01/25/25) vs Oklahoma (01/25/25) LAST vs Alabama (02/08/25)
Season:         5         vs Troy (11/13/24)           Career:         5         vs Troy (11/13/24)           SEC:         4 (4x)         LAST at Texas A&M (02/15/25)           MINUTES         Season:         35:24           Season:         35:24         at Texas (02/05/25)           Career:         35:24         at Texas (02/05/25)	Career: SEC: REBOI Season: Career: SEC: ASSIS Season: Career: SEC: STEAI Season: Career:	7 (2x) 7 (2x) <b>JUNDS</b> 12 12 12 12 12 4 4 4 4 5 3 (2x) 3 (2x)	LAST vs Missouri (02/22/25) LAST vs Missouri (02/22/254) at Texas (02/05/25) at Texas (02/05/25) at Texas (02/05/25) vs Oklahoma (01/25/25) vs Oklahoma (01/25/25) vs Oklahoma (01/25/25) LAST vs Alabama (02/08/25) LAST vs Alabama (02/08/25)
Career:         5         vs Troy (11/13/24)           SEC:         4 (4x)         LAST at Texas A&M (02/15/25)           MINUTES         Season:         35:24         at Texas (02/05/25)           Career:         35:24         at Texas (02/05/25)	Career: SEC: REBO Season: Career: SEC: ASSIS Season: Career: SEC: STEAI Season: Career: SEC:	7 (2x) 7 (2x) 12 12 12 12 12 12 12 12 12 12 12 12 12	LAST vs Missouri (02/22/25) LAST vs Missouri (02/22/254) at Texas (02/05/25) at Texas (02/05/25) at Texas (02/05/25) vs Oklahoma (01/25/25) vs Oklahoma (01/25/25) vs Oklahoma (02/08/25) LAST vs Alabama (02/08/25) LAST vs Alabama (02/08/25) Vs Alabama (02/08/25)
SEC:         4 (4x)         LAST at Texas A&M (02/15/25)           MINUTES         Season:         35:24         at Texas (02/05/25)           Career:         35:24         at Texas (02/05/25)	Career: SEC: REBO Season: Career: SEC: ASSIS Season: Career: SEC: SEAI Season: Career: SEC: BLOCI	7 (2x) 7 (2x) JNDS 12 12 12 12 12 12 12 12 12 12 12 12 12	LAST vs Missouri (02/22/25) LAST vs Missouri (02/22/254) at Texas (02/05/25) at Texas (02/05/25) at Texas (02/05/25) vs Oklahoma (01/25/25) vs Oklahoma (01/25/25) vs Oklahoma (01/25/25) LAST vs Alabama (02/08/25) LAST vs Alabama (02/08/25) Vs Alabama (02/08/25) Tots
MINUTES           Season:         35:24         at Texas (02/05/25)           Career:         35:24         at Texas (02/05/25)	Career: SEC: REBO Season: Career: SEC: ASSIS Season: Career: SEC: STEA Season: Career: SEC: BLOCI Season:	7 (2x) 7 (2x) 12 12 12 12 12 12 12 12 12 12 12 12 12	LAST vs Missouri (02/22/25) LAST vs Missouri (02/22/254) at Texas (02/05/25) at Texas (02/05/25) vs Oklahoma (01/25/25) vs Oklahoma (01/25/25) vs Oklahoma (01/25/25) vs Oklahoma (01/25/25) LAST vs Alabama (02/08/25) LAST vs Alabama (02/08/25) vs Alabama (02/08/25) toTs vs Troy (11/13/24)
Season: 35:24 at Texas (02/05/25) Career: 35:24 at Texas (02/05/25)	Career: SEC: REBO Season: Career: SEC: ASSIS Season: Career: SEC: STEAI Season: Career: SEC: BLOCI Season: Career:	7 (2x) 7 (2x) 12 12 12 12 12 12 12 12 12 12 12 12 12	LAST vs Missouri (02/22/25) LAST vs Missouri (02/22/254) at Texas (02/05/25) at Texas (02/05/25) at Texas (02/05/25) vs Oklahoma (01/25/25) vs Oklahoma (01/25/25) vs Oklahoma (01/25/25) LAST vs Alabama (02/08/25) LAST vs Alabama (02/08/25) vs Alabama (02/08/25) vs Toy (11/3/24) vs Troy (11/3/24)
Career: 35:24 at Texas (02/05/25)	Career: SEC: REBOI Season: Career: SEC: ASSIS Season: Career: SEC: BLOCI Season: Career: SEC: BLOCI Season: Se	7 (2x) 7 (2x) 12 12 12 12 12 12 12 12 12 12 12 12 3 (2x) 3 (2x) 3 (2x) 3 (2x) 5 5 4 (4x)	LAST vs Missouri (02/22/25) LAST vs Missouri (02/22/254) at Texas (02/05/25) at Texas (02/05/25) at Texas (02/05/25) vs Oklahoma (01/25/25) vs Oklahoma (01/25/25) vs Oklahoma (01/25/25) LAST vs Alabama (02/08/25) LAST vs Alabama (02/08/25) vs Alabama (02/08/25) vs Toy (11/3/24) vs Troy (11/3/24)
	Career: SEC: REBOI Season: Career: SEC: Season: Career: SEC: BLOCI Season: Career: SEC: BLOCI Season: Career: SEC: BLOCI Season: SEC: BLOCI Season: SEC: BLOCI Season: SEC: SEC: BLOCI Season: SEC: SEC: BLOCI Season: SEC: BLOCI Season: SEC: BLOCI Season: SEC: BLOCI Season: SEC: Season: SEC: SEC: SEC: SEC: SEC: SEC: SEC: SEC	7 (2x) 7 (2x) 7 (2x) UNDS 12 12 12 12 12 5 4 4 4 3 (2x) 3 (2x) 3 (2x) 3 (2x) 5 5 4 (4x) 5 5 4 (4x)	LAST vs Missouri (02/22/25) LAST vs Missouri (02/22/254) at Texas (02/05/25) at Texas (02/05/25) at Texas (02/05/25) vs Oklahoma (01/25/25) vs Oklahoma (01/25/25) vs Oklahoma (02/08/25) LAST vs Alabama (02/08/25) LAST vs Alabama (02/08/25) vs Alabama (02/08/25) AST vs Alabama (02/08/25) AST vs Alabama (02/08/25) Vs Alabama (02/08/25) Vs Alabama (02/08/25) AST vs Alabama (02/08/25) Vs Alabama (0
3LU. 33.24 at IEAas (U2/U3/23)	Career: SEC: REBOI Season: Sec: ASSIS Season: Career: SEC: BLOCI Season: Career: SEC: BLOCI Season: Career: MINUT Season:	7 (2x) 7 (2x) 7 (2x) UNDS 12 12 12 12 12 12 12 3 (2x) 3 (2x) 3 (2	LAST vs Missouri (02/22/25) LAST vs Missouri (02/22/254) at Texas (02/05/25) at Texas (02/05/25) at Texas (02/05/25) vs Oklahoma (01/25/25) vs Oklahoma (01/25/25) vs Oklahoma (02/08/25) LAST vs Alabama (02/08/25) vs Alabama (02/08/25) vs Troy (11/13/24) LAST vs Troy (11/13/24) LAST at Texas A&M (02/15/25) at Texas (02/05/25)
	Career: SEC: REBO: Season: Career: SEC: Season: Career: SEC: SEC: BLOCI Season: Career: SEC: BLOCI Season: Career: SEC: MINU Season: Career: SEC: BLOCI Season: Career: SEC: Season: Career: SEC: Season: Career: SEC: Season: Career: SEC: Season: Career: Season: Career: SEC: Season: Career: SEC: Season: Career: SEC: Season: Career: SEC: Season: Career: SEC: Season: Career: SEC: Season: Career: SEC: Season: Career: SEC: Season: Career: SEC: Season: Career: SEC: Season: Career: SEC: Season: Season: Career: SEC: Season	7 (2x) 7 (2x) 7 (2x) 12 12 12 12 12 12 12 12 12 12 12 12 12	LAST vs Missouri (02/22/25) LAST vs Missouri (02/22/254) at Texas (02/05/25) at Texas (02/05/25) at Texas (02/05/25) vs Oklahoma (01/25/25) vs Oklahoma (01/25/25) vs Oklahoma (01/25/25) LAST vs Alabama (02/08/25) LAST vs Alabama (02/08/25) vs Alabama (02/08/25) to TS vs Troy (11/13/24) vs Troy (11/13/24) LAST at Texas A&M (02/15/25) at Texas (02/05/25) at Texas (02/05/25)
	Career: SEC: REBO: Season: Career: SEC: Season: Career: SEC: SEC: BLOCI Season: Career: SEC: BLOCI Season: Career: SEC: MINU Season: Career: SEC: BLOCI Season: Career: SEC: Season: Career: SEC: Season: Career: SEC: Season: Career: SEC: Season: Career: Season: Career: SEC: Season: Career: SEC: Season: Career: SEC: Season: Career: SEC: Season: Career: SEC: Season: Career: SEC: Season: Career: SEC: Season: Career: SEC: Season: Career: SEC: Season: Career: SEC: Season: Career: SEC: Season: Season: Career: SEC: Season	7 (2x) 7 (2x) 7 (2x) 12 12 12 12 12 12 12 12 12 12 12 12 12	LAST vs Missouri (02/22/25) LAST vs Missouri (02/22/254) at Texas (02/05/25) at Texas (02/05/25) at Texas (02/05/25) vs Oklahoma (01/25/25) vs Oklahoma (01/25/25) vs Oklahoma (01/25/25) LAST vs Alabama (02/08/25) LAST vs Alabama (02/08/25) vs Alabama (02/08/25) to TS vs Troy (11/13/24) vs Troy (11/13/24) LAST at Texas A&M (02/15/25) at Texas (02/05/25) at Texas (02/05/25)

								ZVO	DNIMI	R IVIS	SIC CA	REER	STAT	STIC	5									
Year	GP	GS	Min	Avg	FG	FGA	Pct	3FG	3FGA	Pct	FT	FTA	Pct	Off	Def	Tot	Avg	PF F0	Ast	T0	Blk	Stl	Pts	Avg
2023-24 (UK)	15	0	1476	11.7	30	52	.577	6	16	.375	17	22	.723	16	33	49	3.3	23 1	9	15	20	5	83	5.5
2024-25 (ARK)	26	13	522	20.1	89	179	.497	42	103	.408	29	40	.725	23	92	115	4.4	52 0	22	40	54	19	249	9.6
TOTAL	41	13	698	17.0	119	231	.515	48	119	.403	46	62	.742	39	125	164	4.0	75 1	31	55	74	24	332	8.1

JADEN KARULETWA 0

6-5, 185, G, Fr. || Sun Valley, Calif. || Village Christian HS

 First Name is Pronounced: Car-RUE-leh-Twah
 Son of Arthur and Amy Karuletwa ... His dad played basketball at Master's University in Ventura, Calif. • Has a younger sister, Zuri

• Missed the first 10 games of the season with a wrist injury.

2024-25 HIGHLIGHTS •



			JAD	DEN	JAR	ULE	τW	A 202	24-2	25 (	<b>JAME</b>	<b>S</b> 1	M	5									KARULI		VA'S PI	ERSON/	
Opponent	Date	GS Min	FG	FGA	Pct	3FG	3A	Pct	FT	FTA	Pct	0	D	Tot	Avg	PF FO	A	TO	Blk	Stl	Pts	Avg	POINTS				_
LIPSCOMB	11/06/24	DNP-Inj																					Career:				
vs Baylor	11/09/24	DNP-Inj																					SEC:				
TROY	11/13/24	DNP-Inj																					FG MADE				
PACIFIC	11/18/24	DNP-Inj																					Career:				
LITTLE ROCK	11/22/24	DNP-Inj																					SEC:				
UMES	11/25/24	DNP-Inj																					FG ATTE	MPT	ED		
vs Illinois	11/28/24	DNP-Inj																					Career: 1		vs NC A&T	(12/21/24)	)
at Miami (FL)	12/03/24	DNP-Inj																					SEC:				
UTSA	12/07/24	DNP-Inj																					<b>3-POINT</b>	FG	MADE		
vs Michigan	12/10/24	DNP-Inj																					Career:				
vs Central Arkansas	12/14/24	1	0	0	.000	0	0	.000	0	0	.000	0	0	0	0.0	0 0	0	0	0	0	0	0.0	SEC:				
N.C. A&T	12/21/24	2	0	1	.000	0	0	.000	0	0	.000	0	0	0	0.0	10	0	0	0	0	0	0.0	3-PT FG	ATT	EMPTS		_
OAKLAND	12/30/24	DNP																					Career:				
at Tennessee	01/04/25	DNP																					SEC:				
OLE MISS	01/08/25	DNP																					FT MADE				
FLORIDA	01/11/25	DNP																					Career:				
at LSU	01/14/25	DNP																					SEC:				
at Missouri	01/18/25	DNP																					FT ATTEN	MPT	ED		_
GEORGIA	01/22/25	DNP																					Career:				
OKLAHOMA	01/25/25	DNP																					SEC:				
at Kentucky	02/01/25	DNP																					REBOUND	DS			_
at Texas	02/05/25	DNP																					Career:				
ALABAMA	02/08/25	DNP																					SEC:				
LSU	02/12/25	DNP																					ASSISTS				-
at Texas A&M	02/15/25	DNP																					Career:				
at Auburn	02/19/25	DNP																					SEC:				
MISSOURI	02/22/25	DNP																					STEALS				-
Totals		0 3	0	1	.000	0	0	.000	0	0	.000	0	0	0	0.0	10	0	0	0	0	0	0.0	Career:				
																							SEC:				
																							020.				

Lareer:	
SEC:	
FT MADE	
Career:	
SEC:	
FT ATTEMPTED	
Career:	
SEC:	
REBOUNDS	
Career:	
SEC:	
ASSISTS	
Career:	
SEC:	
STEALS	
Career:	
200	

BLOCKED SHOTS Career: SEC: MINUTES Career: 1:33 SEC: vs NC A&T (12/21/24)

JADEN KARULETWA CAREER STATISTICS 
 Avg
 FG
 FGA
 Pct
 3FG
 3FGA
 Pct
 FT
 FTA
 Pct
 Off
 Def
 Tot
 Avg
 PF
 FO
 Ast
 TO
 Blk
 Sti

 1.5
 0
 1
 .000
 0
 0
 .000
 0
 0
 0
 0
 0
 0
 0
 0
 0
 0
 0
 0
 0
 0
 0
 0
 0
 0
 0
 0
 0
 0
 0
 0
 0
 0
 0
 0
 0
 0
 0
 0
 0
 0
 0
 0
 0
 0
 0
 0
 0
 0
 0
 0
 0
 0
 0
 0
 0
 0
 0
 0
 0
 0
 0
 0
 0
 0
 0
 0
 0
 0
 0
 0
 0
 0
 0
 0
 0
 0
 0
 0
 0
 0
 0
 0
 0</ GP GS Min Pts Avg Year 2024-25 0 2 3 0 0 0.0

## 5 CASMIR CHAVIS 6-0, 185, G, Fr. || Minneapolis, Minn. || Park Center Senior HS



C	HAV E	S' PERSONAL BESTS
POINT	S	
Career:	2	vs UMES (11/25/24)
FG MA	DE	
Career:	1	vs UMES (11/25/24)
FG AT	TEMP'	TED
Career:	3	vs UMES (11/25/24)
3-POI	NT FG	MADE
Career:		
3-PT I	FG AT	TEMPTS
Career:		
FT MA	DE	
Career:		
FT AT	TEMP	FED
Career:		
REBOU	JNDS	
Career:	1	vs UMES (11/25/24)
ASSIS	TS	
Career:		
STEAL	.s	
Career:		
BLOCK	(ED SI	HOTS
Career:		
MINUT	ES	
Career:	5:44	vs UMES (11/25/24)

		led "Cash" Originally signed with Washington (Fall 2023) but was released from his NLI. avisi • Ssiblings, Chrisette Chambers and Chaing Ring
	CAS	MIR CHAVIS 2024-25 GAME STATS

Opponent	Date	GS	Min	FG	FGA	Pct	3FG	3A	Pct	FT	FTA	Pct	0	D	Tot	Avg	PF	FO	A	TO	Blk	Stl	Pts	Avg
LIPSCOMB	11/06/24		DNP																					
vs Baylor	11/09/24		DNP																					
TROY	11/13/24		DNP																					
PACIFIC	11/18/24		DNP																					
LITTLE ROCK	11/22/24		DNP																					
UMES	11/25/24		6	1	3	.333	0	0	.000	0	0	.000	0	1	1	1.0	0	0	0	1	0	0	2	2.0
vs Illinois	11/28/24		DNP																					
at Miami (FL)	12/03/24		DNP																					
UTSA	12/07/24		DNP																					
vs Michigan	12/10/24		DNP																					
vs Central Arkansas	12/14/24		DNP																					
N.C. A&T	12/21/24		DNP																					
OAKLAND	12/30/24		DNP																					
at Tennessee	01/04/25		DNP																					
OLE MISS	01/08/25		DNP																					
FLORIDA	01/11/25		DNP																					
at LSU	01/14/25		DNP																					
at Missouri	01/18/25		DNP																					
GEORGIA	01/22/25		DNP																					
OKLAHOMA	01/25/25		DNP																					
at Kentucky	02/01/25		DNP																					
at Texas	02/05/25		DNP																					
ALABAMA	02/08/25		DNP																					
LSU	02/12/25		DNP																					
at Texas A&M	02/15/25		DNP																					
at Auburn	02/19/25		DNP																					
MISSOURI	02/22/25		DNP																					
Totals		0	6	1	3	.333	0	0	.000	0	0	.000	0	1	1	1.0	0	0	0	1	0	0	2	2.0

								CAS	SMIR	C	AV	S C	AR		ST	ATIS'	IC	3										
Year	GP GS I	Min Avo	αΙ	FG F	FGA	Pct		3FG	3FGA		Pct	FT		FTA	F	Pct	Off	Def	Tot	Avg		PF FO	A	st T(	) Blk	Stl	I P	ts Avq
2024-25	1 0	6 6.0		1	3	.333		0	0	0	00	0	)	0	0	00	0	1	1	1.0		0 0		0	1 0	0		2 2.0
202120	• •1	• •	° I	•	•			•	v		•• 1	Ŭ		v			v	•			1	•••		•		Ů		
	<b>1ELO</b> 4, 185, G, Jr.							. // ப	awai'	i Da	cific							lelos nelo.		<u>ez23</u>			SHMA	UBL N (at May	vai'i Pacif	ic)		(1)
0-4	i, 105, 0, Ji.	Sall Dieyo	), <b>c</b> ai		erna	SALA	uein	y    n	awaii	ra												07/03	3/23 •	CONCOR	2DIA-IRV	INE	16 pt	s 12 rebs
• First Name is Emil • Son of Javier and			thers: .		Alek ar	nd Sisit	er: Da	talia						on										• CONCO			16 pt	<u>(1)</u> s 10 rebs
• •					_								_									S	NC	174	S PEI	RSON	AL B	ESTS
Opponent	Date	<u>GS Min</u> DNP	FG	FGA	Pct	3FG	3A	Pct	FT	FIA	Pct	0	D	lot	Avg	PF FO	A	10 8	lk Stl	Pts	Avg	POIN	TS					
LIPSCOMB	11/06/24																					Career		2 vs	Slipper	v Rock	(11/26/2	3)
<u>vs Baylor</u> TROY	<u>11/09/24</u> 11/13/24	DNP																				FG N			- onppoi	,		,
PACIFIC	11/13/24	DNP																				Career			Holv Na	ames (O	1/26/23	)
LITTLE ROCK	11/10/24	DNP																					_	MPTE		•••		•
UMES	11/25/24	2	0	1.0	100	0	1	.000	٥	0	.000	0	0	0	0.0	0 0	0	0	0 0	0	0.0	Career		(2x) L/		oint Lo	ma (01/2	25/24)
vs Illinois	11/28/24	DNP	U	1.1	000	U		.000	U	U	.000	U	U	U	0.0	00	U	U	0 0	U	0.0			FG M				
at Miami (FL)	12/03/24	DNP																								Slipperv	Rock (1	/26/23)
UTSA	12/07/24	DNP																						ATTE			•	• • •
vs Michigan	12/10/24	DNP																						(3x) L/		cad of	Art (01/	1/24)
vs Central Arkansas		1	0	0.0	)00	0	0	.000	0	0	.000	0	0	0	0.0	0 0	0	0	0 0	0	0.0	FT N						• •
N.C. A&T	12/21/24	DNP																		-		Career	: 10	(3x) L/	AST vs C	SUSB (	12/17/23	)
OAKLAND	12/30/24	DNP																				FT A	TTE	MPTE	D			
at Tennessee	01/04/25	DNP																				Career	: 11	(2x) L/	AST vs C	SUSB (	12/17/23	)
OLE MISS	01/08/25	DNP																				REB				•		•
FLORIDA	01/11/25	DNP																				Career	: 12	vs vs	Concor	dia-Irvi	ne (01/0	3/23)
at LSU	01/14/25	DNP																				ASS						
at Missouri	01/18/25	DNP																				Career			Azusa	Pacific (	01/23/2	4)
GEORGIA	01/22/25	DNP																				STE/	ALS					•
OKLAHOMA	01/25/25	DNP																				Career	: 4	(2x) L/	AST vs C	SUSB (	12/17/23	)
at Kentucky	02/01/25	DNP																						D SHO		•••••		•
at Texas	02/05/25	DNP																						(4x) at		nv of Ar	t (01/24	/23)
ALABAMA	02/08/25	DNP																				MIN						
LSU	02/12/25	DNP																				Career			Lincoln	(CA) (1	2/18/23	)
at Texas A&M	02/15/25	DNP																							2		_,,	
at Auburn	02/19/25	DNP																										
MISSOURI	02/22/25	DNP																	• •									
Totals		03	0	1.0	00	0	1.	.000	0	0	.000	0	0	0	0.0	0 0	0	U	0 0	0	0.0							

								ME	LO S	ANCH	Z CA	REER	STATI	STICS	5										
Year	GP	GS	Min	Avg	FG	FGA	Pct	3FG	3FGA	Pct	FT	FTA	Pct	Off	Def	Tot	Avg	PF F	0	Ast	T0	Blk	Stl	Pts	Avg
2022-23 (HPU)	28	28	1964	34.4	144	293	.491	74	158	.468	42	55	.764	21	90	111	4.0	60	0	40	49	17	29	404	14.4
2023-24 (HPU)	29	29	996	34.3	130	361	.360	73	211	.346	91	114	.798	14	126	140	4.8	60	0	49	46	9	26	424	14.6
2024-25 (ARK)	2	0	3	1.5	0	1	.000	0	1	.000	0	0	.000	0	0	0	0.0	0	0	0	0	0	0	0	0.0
Total	59	57	1963	34.3	274	655	.417	147	370	.396	133	169	.787	35	216	251	4.4	120	0	89	95	26	55	828	14.3

# **AYDEN KELLEY**



#### **KELLEY'S PERSONAL BESTS** POINTS Career: 2 SEC: vs NC A&T (12/21/24)

5-10, 170, G, Fr. || Mmephis, Tenn. || Northpoint (Miss.) Christian HS • Major: Busineess ... Son of Antonio Burks and Ayena Harris ... Siblings, Adrielle Harris, Antonio Harris, Breanna Burks ... His father, Antonio, played three seasons at Memphis under John Calipari at Memphis from 2001-04 ... Stepfather Tony Harris, a former Tennessee Volunteers star point guard from 1997-01.

• Major: Busineess S	70, G, Fr.												na Rur	ke	Uic fa	thar A	Intonio	havod	throo	50350	nc at	Momnhi	SEC: FG M	ADE		
under John Calipari at l	on of Antonio Memnhis from	2001-0.	a Ste	nd ndi I nfath	115 er Tom	y Harris	s, Auri a for	ene na mer Te	nnesse	o Volur	teers	star no	int nu;	ns i ard fri	піз іа nm 19	uiei, A 97-01	(11101110, )	лауеи	unee	56920	iis al	mempin	Career:	1	vs NC A&T (12/21	/24)
naen oonn oanparraen	inchipino n'oni	2001 0		pracin	er ron,	, marrie	, a ron	ner re	messe	. ronan		star por	ine gae										SEC:			
				4	WD:	NK		EV 2	024	-25	GA	ME S	1/1	S											IPTED	
ponent	Date	GS	Min		_	Pct			Pct		FTA				Tot	Δva	PF FO	۵	TO	Blk :	112	Pts A	Career:	2	vs UMES (11/25/2	24)
SCOMB	11/06/24		DNP					•						-									JEL.			
Baylor	11/09/24		DNP																						FG MADE	
OY	11/13/24		DNP																				- Career:			
CIFIC	11/18/24		DNP																				SEC:			
TLE ROCK	11/22/24		DNP																						TTEMPTS	
IES	11/25/24		2	0	2	.000	0	1	.000	0	0	.000	1	0	1	1.0	0 0	0	0	0	0	0 0	.0 Career:	1	vs UMES (11/25/2	24)
Illinois	11/28/24		DNP																				SEC:			
Miami (FL)	12/03/24		DNP																				FT M			
SA	12/07/24		DNP																				Career:			
Michigan	12/10/24		DNP																				SEC:			
Central Arkansas	12/14/24		DNP																						IPTED	
C. A&T	12/21/24		2	1	1	1.000	0	0	.000	0	0	.000	0	0	0	0.5	0 0	0	0	0	0	2 1	.0 Career:			
KLAND	12/30/24		DNP																				SEC:			
Tennessee	01/04/25		DNP																				REBO			
E MISS	01/08/25		DNP																				Career:	1	vs UMES (11/25/2	24)
ORIDA	01/11/25		DNP																				SEC:			
LSU	01/14/25		DNP																				ASSI			
Missouri	01/18/25		DNP																				Career:			
DRGIA	01/22/25		DNP																				SEC:			
LAHOMA	01/25/25		DNP																				STEA			
Kentucky	02/01/25		DNP																				Career:			
Texas	02/05/25		DNP																				SEC:			
ABAMA	02/08/25		DNP																						SHOTS	
J	02/12/25		DNP																				Career:			
Texas A&M	02/15/25		DNP																				SEC:			
Auburn	02/19/25		DNP																				MINU			
SSOURI	02/22/25		DNP																				Career:	2	vs UMES (11/25/2	24)
tals		0	4	1	3	.333	0	1	.000	0	0	.000	1	0	1	1.0	0 0	0	0	0	0	2 1	.0 SEC:			

								AY	DEN	K		Y C	AR	ER	ST/	TIST	ICS											
Year GF	P GS	Min Av	g	FG	FGA	Pc	t	3FG	3FG/		Pct	F	T_	FTA	P	Pct	0ff	Def	Tot	: Av	g_	PF FO	Ast	T0	Blk	Stl	Pts	Avg
2024-25 2		4 2.		1	3	.33	3	0	1	.0	00		0	0	.00	00	1	0		0.		0 0	0	0	0	0	2	1.0
			- 1	•	Ũ		- 1	v	•		1		-	v		1	•	Ů			- 1		Ĭ	v	·	- 1	-	
																						W	ATKI	167 1	<b>PD</b>	ONAL	DEG	76
	ARE	HM.	W	Δ		ΚII	NI	S								ര	@re	emv	vat			POIN			ENO	UNAL	DES	
																کا		C III				Career						
5-8.3	175, G, Grd. :	Sr.,    Cam	den.	N.J.	ll Kin	aswav	/ Rei	nional	HS II	Ker	ntuckv	/										SEC:						
														_								FG M	ADE					
Mother is Syreeta Bri	ittingham and his	s stepfather is	s Dajuai	n Wagn	er, who	o played	l at M	emphis	for Joh	n Cali	pari	Siblin	gs are	Dayon	ni Wa	gner and	curren	nt Razo	orback D	).J. Wag	ner.	Career						
				तवव	M W		NS	202	4-2	5 G	AME	ST	ATS.									SEC:						
Opponent	Date	GS Min				3FG			FT						Ava	PF FO	Α	TO R	lk Stl	Pts	Ava		ГТЕМР					
LIPSCOMB	11/06/24	DNP				010	-							101 1			~			. 13	nyg	Career				erbilt (O		)
vs Baylor	11/09/24	DNP																				SEC:	1 (2x)			erbilt (02,	(06/24)	
TROY	11/13/24	DNP																					INT FO	; MAC	DE			
PACIFIC	11/18/24	DNP																				Career						
LITTLE ROCK	11/22/24	DNP																				SEC:						
UMES	11/25/24	2	0	0	.000	0	0	.000	0	0	.000	0	1	1	1.0	00	0	0	00	0	0.0					erbilt (O	2/06/24	0
vs Illinois	11/28/24	DNP																				Career: SEC:	1 (3x) 1 (2x)			erbilt (02)		J
at Miami (FL)	12/03/24	DNP																				FT M		Lasi			00/24)	
UTSA	12/07/24	DNP																				Career						
vs Michigan vs Central Arkansas	12/10/24 12/14/24	DNP 2	•	•	.000	•	0	.000	•	•	.000	•	•	•	0 E	0 0	•	•	0 0	0	0.0	SEC:						
N.C. A&T	12/14/24		0		.000	0	0	.000	0	0	.000	0	0		0.5 0.3	0 0	0	0	00	0	0.0		ГТЕМР	TED				
OAKLAND	12/21/24	DNP	<u> </u>	<u> </u>	.000	<u> </u>	U	.000	U	U	.000	<u> </u>	U	U	0.3	0 0		U	<u> </u>	U	0.0	Career						
at Tennessee	01/04/25	DNP																				SEC:						
OLE MISS	01/08/25	DNP																				REBO	UNDS					
FLORIDA	01/11/25	DNP																					: 1 (4x)			derbilt ((		4)
at LSU	01/14/25	DNP																				SEC:	1	vs Va	nderbill	: (03/06/2	4)	
at Missouri	01/18/25	DNP																				ASSI						
GEORGIA	01/22/25	DNP																					: 1 (5x)	Last	vs NC /	&T (12.2	1/23)	
OKLAHOMA	01/25/25	DNP																				SEC:						
at Kentucky	02/01/25	DNP																				STEA						
at Texas	02/05/25	DNP																					: 1 (2x)	Last	vs High	Point (1)	2/31/21)	
ALABAMA	02/08/25	DNP																				SEC:						
LSU	02/12/25	DNP																					KED S	HOTS	5			
at Texas A&M	02/15/25	DNP																				Career	-					
at Auburn	02/19/25	DNP																				SEC:						
MISSOURI	02/22/25	DNP	•	•	000	•	•	000	•	•	000	•	1	1	0.2	• •	1	•	• •	•	• •	MINU Career:		ve N	arth Ela	rida (11/2	>>/>>	
Totals		0 5	U	U.	.000	U	0	.000	U	U	.000	U			0.3	0 0		0	00	0	0.0	SEC:	2:02		ortn Fio Jburn (O		-3/22)	
																						SEL.	2.UZ	VS AL	1) II IDUL	1/23/23)		

								KAR	REEM	WATK	INS C	AREE	R STAT	ISTIC	S										
Year	GP	GS	Min	Avg	FG	FGA	Pct	3FG	3FGA	Pct	FT	FTA	Pct	0ff	Def	Tot	Avg	PF F	0	Ast	T0	Blk	Stl	Pts	Avg
2020-21 (UK)	1	0	2	2.0	0	0	.000	0	0	.000	0	0	.000	0	0	0	0.0	0	0	0	0	0	0	0	0.0
2021-22 (UK)	9	0	13	1.4	0	1	.000	0	0	.000	0	0	.000	1	2	3	0.3	2	0	2	3	0	2	0	0.0
2022-23 (UK)	4	0	8	2.0	0	1	.000	0	1	.000	0	0	.000	0	0	0	0.0	0	0	1	1	0	0	0	0.0
2023-24 (UK)	5	1	5	0.8	0	2	.000	0	2	.000	0	0	.000	0	1	1	0.0	0	0	1	0	0	0	0	0.0
2024-25 (ARK)	3	0	5	1.7	0	0	.000	0	0	.000	0	0	.000	0	1	1	0.3	0	0	1	0	0	0	0	0.0
TOTAL	22	1	33	1.5	0	4	.000	0	3	.000	0	0	.000	1	4	5	0.2	2	0	5	4	0	2	0	0.0

## **ARKANSAS RAZORBACKS** 2024-25 SEASON RESULTS & LEADERS

<u>record:</u> All game Conferen			16	RALL HOME -11 11-4 -9 3-4	AWAY 3-5 2-5	<u>NEUTRAL</u> 2-2 0-0							
NON-CONI				-2 8-0	1-0	2-2							
DATE	TIME (CT)	R	ANK	OPPONENT	ту			RESULT	ATTEND	RECORD	(SEC)	HIGH POINTS	HIGH REBOUNDS
11/06/24	7:00 pm	16/1	6 -/-	LIPSCOMB	SE	C Network Plus	W	76-60	19200	1-0		(17)Boogie Fland	(8)Trevon Brazile
11/09/24	6:30 pm	^ 16/1		vs Baylor		PNU		67-72 L	10207	1-1		(24)Adou Thiero	(6)Adou Thiero
11/13/24	7:00 pm	18/2	!1 -/-	TROY	SE	C Network Plus	W	65-49	19200	2-1		(19)Adou Thiero (19)Zvonimir Ivisic	(7)Adou Thiero
11/18/24	7:00 pm	20/1	_	PACIFIC		C Network Plus	W	91-72	19200	3-1		(23)Adou Thiero	(6)Adou Thiero (6)Johnell Davis
11/22/24	8:00 pm	20/7		LITTLE ROCK	SE	C Network	W	79-67	19200	4-1		(23)Adou Thiero	(8)Adou Thiero
11/25/24	7:00 pm	19/2		MD-EASTERN SHORE	SE SE	C Network Plus	W	109-35	19200	5-1		(21)Karter Knox	(9)Billy Richmond III
11/28/24	3:00 pm			vs Illinois	CB	S		77-90 L	5707	5-2		(26)Adou Thiero	(6)Adou Thiero (6)Zvonimir Ivisic
12/03/24	6:00 pm			at Miami (Fla.)	ES	PN2	W	76-73	6389	6-2		(18)Boogie Fland	(5)Johnell Davis (5)Trevon Brazile
12/07/24	1:00 pm	RV/I		UTSA		C Network Plus			19200	7-2		(26)Adou Thiero	(10)Adou Thiero
12/10/24	8:00 pm	! RV/I		vs Michigan	ES		W	89-87	14846	8-2		(20)Boogie Fland	(7)Jonas Aidoo
12/14/24		& RV/I		vs Central Arkansas		C Network Plus	W	82-57	15535	9-2		(16)Boogie Fland	(7)Trevon Brazile
12/21/24	1:30 pm	RV/I		NORTH CAROLINA A		C Network	W	95-67	19200	10-2		(17)Jonas Aidoo	(11)Jonas Aidoo
12/30/24	7:00 pm	TB		OAKLAND		PN2	W	92-62	19200	11-2		(24)Boogie Fland	(8)Trevon Brazile
01/04/25	Noon	* 23/I	<b>X</b> 1/1	at Tennessee	ES	PN		52-76 L	21678	11-3	0-1	(17)D.J. Wagner	(5)Adou Thiero (5)Jonas Aidoo
01/08/25	6:00 pm	* RV/I	V 22/23	3 OLE MISS	ES	PN2		66-73 L	19200	11-4	0-2	(17)Adou Thiero	(9)Adou Thiero
01/11/25	3:00 pm	* RV/I	V 8/8	FLORIDA	ES	PN		63-71 L	19200	11-5	0-3	(17)Adou Thiero	(9)Jonas Aidoo
01/14/25	8:00 pm	* -/·		at LSU	SE	C Network		74-78 L	8675	11-6	0-4	(19)Boogie Fland	(10)Jonas Aidoo (10)Adou Thiero
01/18/25	5:00 pm	* -/-		/ at Missouri	SE	C Network		65-83 L	15061	11-7	0-5	(14)Zvonimir Ivisic	(10)Zvonimir Ivisic
01/22/25	8:00 pm	* -/-	RV/R	/ GEORGIA	SE	C Network	W	68-65	19200	12-7	1-5	(17)Adou Thiero	(11)Adou Thiero
01/25/25	7:30 pm	* -/·	-/RV	OKLAHOMA	ES	PN2		62-65 L	19200	12-8	1-6	(18) Johnell Davis	(6)Zvonimir Ivisic
02/01/25	8:30 pm	* -/-		at Kentucky	ES	PN	W	89-79	21266	13-8	2-6	(21)Adou Thiero	(8)Adou Thiero
	8:00 pm	* -/-		at Texas	ES	PN2	W	78-70	10799	14-8	3-6	(24)Johnell Davis	(12)Zvonimir Ivisic
02/08/25	7:30 pm	* -/·		ALABAMA	ES	PN		81-85 L	19200	14-9	3-7	(27)Zvonimir Ivisic	(7)Zvonimir Ivisic
02/12/25	8:00 pm	* -/·	-/-	LSU	ES	PN2	W	70-58	19200	15-9	4-7	(25)Zvonimir Ivisic	(8)Karter Knox
02/15/25	11:00 am	* -/·	8/9	at Texas A&M	ES	PN		61-69 L	10752	15-10	4-8	(17)Karter Knox	(6)Zvonimir Ivisic (6)Billy Richmond III
02/19/25	8:00 pm	* -/·		at Auburn	ES	PN		60-67 L	9121	15-11	4-9	(16)Adou Thiero	(8)Zvonimir Ivisic
02/22/25	7:00 pm	* -/·	15/16	MISSOURI	ES	PN	W	92-85	19200	16-11	5-9	(20)Zvonimir Ivisic	(5)Jonas Aidoo (5)Adou Thiero (5)Billy Richmond III
	8:00 pm	*		TEXAS	ES	PN2							
03/01/25		*		at South Carolina	SE	C Network							
03/04/25	9:00 pm	*		at Vanderbilt	SE	C Network							
	11:00 am	*		MISSISSIPPI STATE	ES	PN/SEC							
03/12-16/2	25	۸		SEC Tournament									

Home Games in CAPS | \* - Southeastern Conference game | ^ played in Dallas (American Airlines Center) | @ - played in Kansas City (T-Mobile Center) | % - SEC/ACC Challenge | ! - Jimmy V Classic (New York - Madison Square Gardner) | & - played in North Little Rock (Simmons Bank Arena) | ^ - SEC Tournament (Nashville, Tenn. - Bridgestone Arena) |

ATTENDANCE SUMMARY	GAMES	TOTALS	AVG/GAME
HOME	15	288000	19200
AWAY	8	103741	12968
NEUTRAL	4	46295	11574
TOTAL	27	438036	16224

## **ARKANSAS RAZORBACKS** 2024-25 COMBINED REPORT

									$\overline{}$	$\sim$																
		RE	COR	RD:					OVE	RALL			ном	E		AWAY	,	NEU	UTRA	۱L						
		AL	L G/	AMES					16	5-11			11-4			3-5			2-2							
		C0	NFE	REN	CE				5	5-9			3-4			2-5		(	0-0							
		NO	N-C	ONFE	ERENC	Έ			1	1-2			8-0			1-0			2-2							
						• 1	OTA		1	3 - P	тс <b>.</b>					E D O	UND							1		
шш	DI	00	~~											<b>D</b> .1								то		0.1	DL	
	Player	GP			Avg		FGA		3FG		Pct		FTA	Pct		Def		Avg		<u>F0</u>						Avg
	Adou Thiero	26			28.3	138		.548	11	42	.262	119		.688	48		156	6.0	69		51	45	20	44		15.6
2	Boogie Fland	18	18	612	34.0	92	235	.391	35	96	.365	52	62	.839	9	53	62	3.4	32	0	103	28	1	27	271	15.1
1	Johnell Davis	25	20	775	31.0	90	233	.386	41	129	.318	44	51	.863	17	71	88	3.5	52	0	42	41	2	36	265	10.6
21	D.J. Wagner	27	27	920	34.1	106	259	.409	29	95	.305	42	53	.792	10	68	78	2.9	41	0	94	56	2	27	283	10.5
44	Zvonimir lvisic	26	13	522	20.1	89	179	.497	42	103	.408	29	40	.725	23	92	115	4.4	52	0	22	40	54	19	249	9.6
11	Karter Knox	27	15	606	22.4	69	151	.457	26	75	.347	40	52	.769	19	71	90	3.3	48	0	20	25	10	16	204	7.6
4	Trevon Brazile	25	4	417	16.7	52	81	.642	8	25	.320	17	32	.531	28	74	102	4.1	50	0	18	22	30	16	129	5.2
9	Jonas Aidoo	24	12	380	15.8	47	86	.547	0	5	.000	21	37	.568	26	67	93	3.9	33	0	14	19	26	11	115	4.8
24	Billy Richmond III	27	0	412	15.3	54	95	.568	0	6	.000	20	28	.714	22	54	76	2.8	59	2	28	26	10	16	128	4.7
5	Casmir Chavis	1	0	6	6.0	1	3	.333	0	0	.000	0	0	.000	0	1	1	1.0	0	0	0	1	0	0	2	2.0
14	Ayden Kelley	2	0	4	2.0	1	3	.333	0	1	.000	0	0	.000	1	0	1	0.5	0	0	0	0	0	0	2	1.0
25	Kareem Watkins	3	0	5	1.7	0	0	.000	0	0	.000	0	0	.000	0	1	1	0.3	0	0	1	0	0	0	0	0.0
8	Melo Sanchez	2	0	3	1.5	0	1	.000	0	1	.000	0	0	.000	0	0	0	0.0	0	0	0	0	0	0	0	0.0
0	Jaden Karuletwa	2	0	3	1.5	0	1	.000	0	0	.000	0	0	.000	0	0	0	0.0	1	0	0	0	0	0	0	0.0
	TEAM														42	39	81	3.0	0			6			0	
	THE HOGS	27				739	1579	.468	192	<b>578</b>	.332	384	<b>528</b>	.727	245	699	944	35.0	437	5	393	309	155	212	2054	76.1
	Opponents	27				673	1612	.417	199	643	.309	330	466	.708	285	652	937	34.7	449	10	325	349	70	178	1875	69.4
						·			•			-									•				-	-

Team Statistics		ARK		OPP
SCORING		2054		1875
Points per game		76.1		69.4
Scoring margin		+6.6		-
FIELD GOALS-ATT		739-15	79	673-1612
Field goal pct		.468		.417
3 POINT FG-ATT		192-57	/8	199-643
3-point FG pct		.332		.309
3-pt FG made per game		7.1		7.4
FREE THROWS-ATT		384-52	28	330-466
Free throw pct		.727		.708
F-Throws made per game		14.2		12.2
REBOUNDS		944		937
Rebounds per game		35.0		34.7
Rebounding margin		+0.3		-
ASSISTS		393		325
Assists per game		14.6		12.0
TURNOVERS		309		349
Turnovers per game		11.4		12.9
Turnover margin		+1.5		-
Assist/turnover ratio		1.3		0.9
STEALS		212		178
Steals per game		7.9		6.6
BLOCKS		155		70
Blocks per game		5.7		2.6
ATTENDANCE		28800	0	150036
Home games-Avg/Game		15-192	00	8-12968
Neutral site-Avg/Game		-		4-11574
SCORE BY PERIODS:	1st	2nd	Total	
Arkansas	982	1072		
Opponents	961	914	1875	

		Ark.				
	Date	Rank	Opponent	Result	Score	Attend
	11/06/24	16/16	LISPCOMB	W	76-60	19200
۸	11/09/24	16/16	vs 8/8 Baylor	L	67-72	10207
	11/13/24	18/21	TROY	W	65-49	19200
	11/18/24	20/24	PACIFIC	W	91-72	19200
_	11/22/24	20/24	LITTLE ROCK	W	79-67	19200
	11/25/24	19/21	UMES	W	109-35	19200
@	11/28/24	19/21	vs Illinois	L	77-90	5707
%	12/03/24	RV/RV	at Miami (FL)	W	76-73	6389
_	12/07/24	RV/RV	UTSA	W	75-60	19200
!	12/10/24	RV/RV	vs 14/14 Michigan	W	89-87	14846
&	12/14/24	RV/RV	vs Central Arkansas	W	82-57	15535
	12/21/24	RV/RV	N.C. A&T	W	95-67	19200
_	12/30/24	23/RV	OAKLAND	W	92-62	19200
*	01/04/25	23/RV	at 1/1 Tennessee	L	52-76	21678
*	01/08/25	RV/RV	23/22 OLE MISS	L	66-73	19200
*	01/11/25	RV/RV	8/8 FLORIDA	L	63-71	19200
*	01/14/25	-/-	at LSU	L	74-78	8675
*	01/18/25	-/-	RV/RV at Missouri	L	65-83	15061
*	01/22/25	-/-	RV/RV GEORGIA	W	68-65	19200
*	01/25/25	-/-	-/RV OKLAHOMA	L	62-65	19200
*	02/01/25	-/-	12/12 at Kentucky	W	89-79	21266
*	02/05/25	-/-	RV/- at Texas	W	78-70	10799
*	02/08/25	-/-	3/3 ALABAMA	L	81-85	19200
*	02/12/25	-/-	LSU	W	70-58	19200
*	02/15/25	-/-	8/9 at Texas A&M	L	61-69	10752
*	02/19/25	-/-	1/1 at Auburn	L	60-67	9121
*	02/22/25	-/-	15/16 MISSOURI	W	92-85	19200

\* = SEC game || ^ played in Dallas (American Airlines Center) | @ - played in Kansas City (T-Mobile Center) |
 % - SEC/ACC Challenge | ! - Jimmy V Classic (New York - Madison Square Gardner) |
 & - played in North Little Rock (Simmons Bank Arena) | ^ - SEC Tournament (Nashville, Tenn. - Bridgestone Arena) |

## ARKANSAS RAZORBACKS 2024-25 SEASON STATISTICS • ALL GAMES



RECORD:	OVERALL	HOME	AWAY	NEU																	-			
ALL GAMES	16-11	11-4	<u>AWA1</u> 3-5	<u>NEU</u> 2.																				
CONFERENCE	5-9	3-4	2-5	0.																				
NON-CONFERENCE	11-2	8-0	1-0	2.	-2																			
				• ]	OTA	•	• 3	3 - P T	S •				• R	EBO	UND	)S •								
## Player	GPGS	Min	Avg	FG	FGA	Pct	3FG	FGA	Pct	FT	FTA	Pct	Off	Def	Tot	Avg	PF	FO	Α	ΤO	Blk	St	Pts	Avg
3 Adou Thiero	26 26	735	28.3	138	252	.548	11	42	.262	119	173	.688	48	108	156	6.0	69	3	51	45	20	44	406	15.6
2 Boogie Fland	18 18	612	34.0	92	235	.391	35	96	.365	52	62	.839	9	53	62	3.4	32	0	103	28	1	27	271	15.1
1 Johnell Davis	25 20	775	31.0	90	233	.386	41	129	.318	44	51	.863	17	71	88	3.5	52	0	42	41	2	36	265	10.6
21 D.J. Wagner	27 27	920	34.1	106	259	.409	29	95	.305	42	53	.792	10	68	78	2.9	41	0	94	56	2	27	283	10.5
44 Zvonimir Ivisic	26 13	522	20.1	89	179	.497	42	103	.408	29	40	.725	23	92	115	4.4	52	0	22	40	54	19	249	9.6
11 Karter Knox	27 15	606	22.4	69	151	.457	26	75	.347	40	52	.769	19	71	90	3.3	48	0	20	25	10	16	204	7.6
4 Trevon Brazile	25 4	417	16.7	52	81	.642	8	25	.320	17	32	.531	28	74	102	4.1	50	0	18	22	30	16	129	5.2
9 Jonas Aidoo	24 12	380	15.8	47	86	.547	0	5	.000	21	37	.568	26	67	93	3.9	33	0	14	19	26	11	115	4.8
24 Billy Richmond II	I 27 0	412	15.3	54	95	.568	0	6	.000	20	28	.714	22	54	76	2.8	59	2	28	26	10	16	128	4.7
5 Casmir Chavis	1 0	6	6.0	1	3	.333	0	0	.000	0	0	.000	0	1	1	1.0	0	0	0	1	0	0	2	2.0
14 Ayden Kelley	20	4	2.0	1	3	.333	0	1	.000	0	0	.000	1	0	1	0.5	0	0	0	0	0	0	2	1.0
25 Kareem Watkins	30	5	1.7	0	0	.000	0	0	.000	0	0	.000	0	1	1	0.3	0	0	1	0	0	0	0	0.0
8 Melo Sanchez	20	3	1.5	0	1	.000	0	1	.000	0	0	.000	0	0	0	0.0	0	0	0	0	0	0	0	0.0
0 Jaden Karuletwa	20	3	1.5	0	1	.000	0	0	.000	0	0	.000	0	0	0	0.0	1	0	0	0	0	0	0	0.0
TEAM													42	39	81	3.0	0			6			0	
ARKANSAS	. 27			739	1579	.468	192	578	.332	384	528	.727	245	699	944	35.0	437	5	393	309	155	212	2054	76.1
Opponents	27			673	1612	.417	199	643	.309	330	466	.708	285	652	937	34.7	449	10	325	349	70	178	1875	69.4
SCORE BY PERIODS:	1st	2nd	Total																					

SCORE BY PERIODS:	1st	2nd	lotal
Arkansas	982	1072	2054
Opponents	961	914	1875
DEADBALL REBOUNDS:	0FF	DEF	TOTAL
Arkansas	72	20	92
Opponents	71	14	85

## ARKANSAS RAZORBACKS

2024-25 STATISTICS • SEC GAMES ONLY

RECORD: CONFERENCE	OVERALL 5-9	HOME 3-4	AWAY 2-5																				L	ノ
				• T	OTAI	•	• 3	3 - P T	S •				• R	EBO	UND	S •								
## Player	GPGS	Min	Avg	FG	FGA	Pct	3FG	FGA	Pct	FT	FTA	Pct	Off	Def	Tot	Avg	PF	FO	Α	то	Blk	St	Pts	Avg
3 Adou Thiero	14 14	395 2	28.2	61	128	.477	5	19	.263	65	96	.677	29	58	87	6.2	42	3	25	23	11	20	192	13.7
2 Boogie Fland	55	176 3	35.2	22	78	.282	8	29	.276	12	14	.857	5	12	17	3.4	12	0	23	4	1	5	64	12.8
1 Johnell Davis	14 9	441 3	31.5	53	153	.346	22	80	.275	36	42	.857	10	36	46	3.3	30	0	22	22	0	27	164	11.7
21 D.J. Wagner	14 14	479 3	34.2	54	144	.375	10	49	.204	36	45	.800	4	30	34	2.4	23	0	53	31	0	9	154	11.0
44 Zvonimir Ivisic	14 7	303 2	21.6	51	106	.481	22	59	.373	18	24	.750	13	58	71	5.1	25	0	11	16	30	11	142	10.1
11 Karter Knox	14 13	386 2	27.6	38	78	.487	15	36	.417	23	31	.742	12	39	51	3.6	29	0	8	15	8	12	114	8.1
9 Jonas Aidoo	14 7	221 <sup>-</sup>	15.8	21	39	.538	0	4	.000	10	22	.455	14	39	53	3.8	28	0	10	12	16	5	52	3.7
4 Trevon Brazile	14 1	212 <sup>-</sup>	15.1	17	30	.567	5	14	.357	11	19	.579	13	31	44	3.1	26	0	8	11	10	6	50	3.6
24 Billy Richmond III	14 0	187 <i>'</i>	13.4	20	43	.465	0	3	.000	9	9	1.000	9	22	31	2.2	35	2	14	15	5	7	49	3.5
TEAM													22	17	39	2.8	0			3			0	
RAZORBACKS	14			337	799	.422	87	293	.297	220	302	.728	131	342	473	33.8	250	5	174	152	81	102	981	70.1
Opponents	14			357	837	.427	106	321	.330	204	283	.721	170	363	533	38.1	252	6	184	165	42	93	1024	73.1
	4.4	2-1																						

SCORE BY PERIODS:	1st	2nd	Total
Arkansas	458	523	981
Opponents	520	504	1024
DEADBALL REBOUNDS:	0FF	DEF	TOTAL
Arkansas	47	10	57
Opponents	37	3	40

## **2024-25 ARKANSAS RAZORBACKS GAME HIGHS AND LEADERS**

Opponent	DATE		RESULT	POINTS	REBOUNDS	ASSISTS	STEALS	BLOCKED SHOTS
IPSCOMB	11/06/24	76-60	W	17-Boogie Fland	8-Trevon Brazile	3-Boogie Fland	3-Adou Thiero	3-Zvonimir Ivisic
vs Baylor	11/09/24	67-72	L	24-Adou Thiero	6-Adou Thiero	7-Boogie Fland	1-Trevon Brazile Adou Thiero Boogie Fland Zvonimir Ivisic D.J. Wagner	2-Adou Thiero
TROY	11/13/24	65-49	w	19-Zvonimir Ivisic Adou Thiero	7-Adou Thiero	7-Boogie Fland	4-D.J. Wagner	5-Zvonimir Ivisic
PACIFIC	11/18/24	91-72	w	23-Adou Thiero	6-Adou Thiero Johnell Davis	5-D.J. Wagner	4-Boogie Fland Adou Thiero	3-Zvonimir Ivisic
LITTLE ROCK	11/22/24	79-67	w	23-Adou Thiero	8-Adou Thiero	7-Boogie Fland	6-Adou Thiero	2-Zvonimir Ivisic Adou Thiero
UMES	11/25/24	109-35	W	21-Karter Knox	9-Billy Richmond III	6-Boogie Fland	4-Adou Thiero	3-Zvonimir Ivisic
vs Illinois	11/28/24	77-90	L	26-Adou Thiero	6-Zvonimir Ivisic Adou Thiero	6-Johnell Davis	2-Billy Richmond III Zvonimir Ivisic Johnell Davis	2-Zvonimir Ivisic
at Miami (FL)	12/03/24	76-73	W	18-Boogie Fland	5-Trevon Brazile Johnell Davis	6-Boogie Fland	2-D.J. Wagner Johnell Davis	2-Zvonimir Ivisic
UTSA	12/07/24	75-60	W	26-Adou Thiero	10-Adou Thiero	7-Boogie Fland	1-Boogie Fland Karter Knox Trevon Brazile D.J. Wagner Jonas Aidoo	2-Jonas Aidoo
vs Michigan	12/10/24	89-87	W	20-Boogie Fland	7-Jonas Aidoo	7-Boogie Fland	3-Trevon Brazile	2-Jonas Aidoo
/s Central Arkansas	12/14/24	82-57	W	16-Boogie Fland	7-Trevon Brazile	9-Boogie Fland	5-Boogie Fland	5-Trevon Brazile
N.C. A&T	12/21/24	95-67	W	17-Jonas Aidoo	11-Jonas Aidoo	11-Boogie Fland	2-Billy Richmond III	3-Jonas Aidoo Trevon Brazile
OAKLAND	12/30/24	92-62	w	24-Boogie Fland	8-Trevon Brazile	6-Adou Thiero Boogie Fland	3-Adou Thiero	6-Trevon Brazile
at Tennessee	01/04/25	52-76	L	17-D.J. Wagner	5-Jonas Aidoo Adou Thiero	3-Adou Thiero Boogie Fland D.J. Wagner	3-Boogie Fland	3-Jonas Aidoo Zvonimir Ivisic
OLE MISS	01/08/25	66-73	L	17-Adou Thiero	9-Adou Thiero	5-Boogie Fland	2-Adou Thiero	1-Trevon Brazile Jonas Aidoo Adou Thiero Karter Knox
FLORIDA	01/11/25	63-71	L	17-Adou Thiero	9-Jonas Aidoo	4-Boogie Fland	3-Trevon Brazile	3-Jonas Aidoo
at LSU	01/14/25	74-78	L	19-Boogie Fland	10-Adou Thiero Jonas Aidoo	5-Boogie Fland	2-Adou Thiero	4-Jonas Aidoo
at Missouri	01/18/25	65-83	L	14-Zvonimir Ivisic	10-Zvonimir Ivisic	6-Boogie Fland	2-Zvonimir Ivisic	3-Adou Thiero Zvonimir Ivisic
GEORGIA	01/22/25	68-65	W	17-Adou Thiero	11-Adou Thiero	3-D.J. Wagner	3-Johnell Davis	1-Adou Thiero
OKLAHOMA	01/25/25		L	18-Johnell Davis	6-Zvonimir Ivisic	5-D.J. Wagner	4-Johnell Davis	3-Zvonimir Ivisic
at Kentucky	02/01/25	89-79	W	21-Adou Thiero	8-Adou Thiero	8-D.J. Wagner	3-Adou Thiero	1-Trevon Brazile Jonas Aidoo
at Texas	02/05/25		W	24-Johnell Davis	12-Zvonimir Ivisic	4-D.J. Wagner	4-Johnell Davis	4-Zvonimir Ivisic
ALABAMA	02/08/25		L	27-Zvonimir Ivisic	7-Zvonimir Ivisic	9-D.J. Wagner	3-Zvonimir Ivisic	3-Zvonimir Ivisic
LSU	02/12/25		W	25-Zvonimir Ivisic	8-Karter Knox	7-D.J. Wagner	3-Johnell Davis	4-Zvonimir Ivisic
at Texas A&M	02/15/25	61-69	L	17-Karter Knox	6-Billy Richmond III Zvonimir Ivisic	4-Adou Thiero	2-Johnell Davis	4-Zvonimir Ivisic
at Auburn	02/19/25		L	16-Adou Thiero	8-Zvonimir Ivisic	5-D.J. Wagner	3-Johnell Davis	3-Zvonimir Ivisic
MISSOURI	02/22/25	92-85	W	20-Zvonimir Ivisic	5-Billy Richmond III Adou Thiero Jonas Aidoo	4-Johnell Davis Adou Thiero	4-Johnell Davis	2-Zvonimir Ivisic

LED TEAM IN POINTS (including ties)		LED TEAM II			IN ASSISTS ng ties)	LED TEAM I _(includir		LED TEAM IN BLKS (including ties)			
Thiero	11	Thiero	12	Fland	16	Thiero	9	lvisic	16		
Fland	6	lvisic	7	Wagner	9	Davis	9	Aidoo	8		
lvisic	5	Aidoo	6	Thiero	4	Fland	6	Thiero	5		
Davis	2	Brazile	4	Davis	2	lvisic	4	Brazile	5		
Knox	2	Richmond	3			Wagner	4	Knox	1		
Aidoo	1	Davis	2			Brazile	3				
Wagner	1	Кпох	1			Richmond	2				
						Кпох	1				
						Brazile	1				
						Aidoo	1				

## **2024-25 RAZORBACK GAME-BY-GAME STATISTICS**

				• TC	)TAL •		• 3-PTRS •						•	REBO	UNDS	•							
Opponent	Date	Score		FG	FGA	Pct	3FG	FGA	Pct	FT	FTA	Pct	Off	Def	Tot	Avg	PF	A	T0	Blk	Stl	Pts	Avg
LIPSCOMB	11/06/24	76-60	W	34	63	.540	4	19	.211	4	7	.571	6	29	35	35.0	11	10	12	5	11	76	76.0
vs Baylor	11/09/24	67-72	L	24	58	.414	5	20	.250	14	17	.824	12	25	37	36.0	19	13	11	6	5	67	71.5
TROY	11/13/24	65-49	W	24	56	.429	10	23	.435	7	14	.500	9	21	30	34.0	11	14	14	11	16	65	69.3
PACIFIC	11/18/24	91-72	W	31	52	.596	9	21	.429	20	25	.800	3	27	30	33.0	14	17	15	3	10	91	74.8
LITTLE ROCK	11/22/24	79-67	W	25	53	.472	7	24	.292	22	27	.815	8	30	38	34.0	20	12	19	4	15	79	75.6
UMES	11/25/24	109-35	W	40	72	.556	15	34	.441	14	17	.824	9	40	49	36.5	10	23	4	5	9	109	81.2
vs Illinois	11/28/24	77-90	L	28	58	.483	5	17	.294	16	27	.593	10	21	31	35.7	20	12	11	2	7	77	80.6
at Miami (FL)	12/03/24	76-73	W	30	62	.484	11	23	.478	5	9	.556	9	24	33	35.4	14	17	11	2	7	76	80.0
UTSA	12/07/24	75-60	W	28	53	.528	5	15	.333	14	19	.737	9	29	38	35.7	7	15	15	5	5	75	79.4
vs Michigan	12/10/24	89-87	W	33	66	.500	9	23	.391	14	22	.636	12	22	34	35.5	17	16	14	3	8	89	80.4
vs Central Arkansas	12/14/24	82-57	W	33	55	.600	9	20	.450	7	9	.778	1	29	36	35.5	13	23	12	9	5	82	80.5
N.C. A&T	12/21/24	95-67	W	37	74	.500	6	24	.250	15	19	.789	14	33	47	36.5	16	26	6	9	4	95	81.8
OAKLAND	12/30/24	92-62	W	35	58	.603	10	22	.455	12	14	.857	6	27	33	36.2	15	21	13	10	8	92	82.5
at Tennessee	01/04/25	52-76	Ļ	20	53	.377	6	29	.207	6	13	.462	9	20	29	35.7	19	9	15	10	8	52	80.4
OLE MISS	01/08/25	66-73	Ļ	22	59	.373	5	23	.217	17	24	.708	8	27	35	35.7	18	12	6	4	2	66	79.4
FLORIDA	01/11/25	63-71	Ļ	18	60	.300	3	16	.188	24	35	.686	15	24	39	35.9	21	10	8	8	6	63	78.4
at LSU	01/14/25	74-78	Ļ	27	69	.391	9	20	.450	11	13	.846	17	20	37	35.9	19	12	12	6	6	74	78.1
at Missouri	01/18/25	65-83	L	28	63	.444	5	23	.217	4	8	.500	10	28	38	36.1	18	13	13	8	5	65	77.4
GEORGIA	01/22/25	68-65	W	18	58	.310	3	23	.130	29	34	.853	18	22	40	36.3	23	6	10	1	8	68	76.9
OKLAHOMA	01/25/25 02/01/25	62-65 89-79	L	20 32	54	.370 .552	9	27	.333 .520	13	16	.813 .750		22 26	29	35.9 35.6	14	10 17	9 7	4	7 10	62	76.2
at Kentucky	02/01/25	78-70	W	22	58 50		13	25	.520	12	16 35	.750	4	20 33	30 36		18 23	14	•	2	8	89 78	76.8
at Texas ALABAMA	02/05/25	70-70 81-85	VV	22	50 65	.440 .431	7	17 20	.412	18	21	.857	13	33 19	30 32	35.6 35.5	23 18	14	9 11	7	0 9	81	76.8 77.0
LSU	02/06/25	70-58	W	20	54	.431	4	12	.333	10	17	.057	13	32	32 39	35.6	10	17	8	7	9 5	70	76.7
at Texas A&M	02/12/25	61-69	VV I	20	48	.315	4	21	.333	14	19	.300	8	24	39	35.5	17	14	17	8	7	61	76.1
at Auburn	02/19/25	60-67	ь 1	20	40 55	.417	3	19	.158	14	14	.500	4	24	29	35.2	14	10	11	5	10	60	75.5
MISSOURI	02/19/25	92-85	Ŵ	29	53	.433	6	18	.130	28	37	.300	8	20	29	35.2 35.0	14	15	16	4	11	92	76.1
Arkansas	ULILLILJ	2054	VV	739	1579	.468	192	578	.332	384	528	.727	245	699	944	<u>35.0</u>	437	393	309	155	212	2054	76.1
Opponents		1875		673	1612	.400	192	643	.309	330	466	.708	245	652	937	33.0 34.7	449	325	349	70	178	1875	69.4
ophonenies		10/ J		013	1012	.417	133	040	.003	100	400	.100	203	UJZ	331	J4./	44J	JZJ	JHJ	10	110	1013	03.4

Games played: 27 Points/game: 76.1 FG Pct: 46.8 3FG Pct: 33.2 FT Pct: 72.7

Rebounds/game: 35.0 Assists/game: 14.6 Turnovers/game: 11.4 Assist/turnover ratio: 1.3 Steals/game: 7.9 Blocks/game: 5.7

# **2023-24 OPPONENT GAME-BY-GAME STATISTICS**

				• TC	)TAL •		• 3-P	TRS •					•	REBO	UNDS	•							
<b>Opponent</b>	Date	Score		FG	FGA	Pct	3FG	FGA	Pct	FT	FTA	Pct	Off	Def	Tot	Avg	PF	A	<u>T0</u>	Blk	Stl	Pts	Avg
LIPSCOMB	11/06/24	76-60	W	22	58	.379	9	27	.333	7	9	.778	5	24	29	29.0	12	8	19	1	8	60	60.0
vs Baylor	11/09/24	67-72	L	27	58	.466	7	24	.292	11	17	.647	9	23	32	30.5	16	12	8	1	6	72	66.0
TROY	11/13/24	65-49	W	21	55	.382	3	19	.158	4	7	.571	13	24	37	32.7	16	12	24	5	8	49	60.3
PACIFIC	11/18/24	91-72	W	24	60	.400	12	35	.343	12	13	.923	8	20	28	31.5	20	14	17	0	10	72	63.2
LITTLE ROCK	11/22/24	79-67	W	22	59	.373	6	22	.273	17	23	.739	13	23	36	32.4	19	13	19	1	7	67	64.0
UMES	11/25/24	109-35	W	14	61	.230	4	26	.154	3	8	.375	7	23	30	32.0	9	3	19	1	4	35	59.2
vs Illinois	11/28/24	77-90	L	30	57	.526	15	31	.484	15	22	.682	6	28	34	32.3	22	16	11	4	7	90	63.6
at Miami (FL)	12/03/24	76-73	W	29	60	.483	9	29	.310	6	8	.750	8	25	33	32.4	12	14	11	4	3	73	64.8
UTSA	12/07/24	75-60	W	24	59	.407	7	24	.292	5	-	1.000	4	18	22	31.2	17	7	9	4	8	60	64.2
vs Michigan	12/10/24	89-87	W	34	59	.576	8	18	.444	11	18	.611	8	24	32	31.3	19	18	17	2	7	87	66.5
vs Central Arkansas	12/14/24	82-57	W	18	54	.333	1	28	.250	14	18	.778	6	16	22	30.5	9	8	9	1	6	57	65.6
N.C. A&T	12/21/24	95-67	W	27	75	.360	4	22	.182	9	17	.529	17	24	41	31.3	13	1	8	1	5	67	65.8
OAKLAND	12/30/24	92-62	W	24	60	.400	2	17	.118	12	18	.667	11	17	28	31.1	13	9	13	3	6	62	65.5
at Tennessee	01/04/25	52-76	Ļ	27	69	.391	10	26	.385	12	15	.800	24	27	51	32.5	16	18	13	1	10	76	66.2
OLE MISS	01/08/25	66-73	L	23	50	.460	9	23	.391	18	28	.643	6	30	36	32.7	21	13	5	2	5	73	66.7
FLORIDA	01/11/25	63-71	L.	25	64	.391	8	28	.286	13	20	.650	16	33	49	33.8	23	13	10	7	4	71	66.9
at LSU	01/14/25	74-78	L	22	55	.400	8	22	.364	26	28	.929	12	27	39	34.1	11	10	15	11	8	78	67.6
at Missouri	01/18/25	65-83	L	29	63	.460	11	23	.478	14	19	.737	11	28	39	34.3	14	20	9	0	10	83	68.4
GEORGIA	01/22/25	68-65	W	20	46	.435	5	14	.357	20	29	.690	8	22	30	34.1	26	7	13	3		65	68.3
OKLAHOMA	01/25/25	62-65	L	21	51	.412	1	21	.333	16	20	.800	8	27	35	34.2	18	11	13	2	6	65	68.1
at Kentucky at Texas	02/01/25 02/05/25	89-79 78-70	W	30 22	62 64	.484 .344	10 6	23 22	.435 .273	9 20	18 27	.500 .741	9 13	24 28	33 41	34.1 34.4	11 24	11	13 11	1	2 5	79 70	68.6 68.7
ALABAMA	02/03/25	81-85	VV	34	64 62	.544	-	19	.213	12		.741		20 24	41 35	34.4 34.4		17	14	3	5 5	85	69.4
LSU	02/06/25	70-58		25	64	.391	5 5	20	.203	3	18	.007	11	24	33	34.4	16 19	13	9	2	5	58	69.4 68.9
at Texas A&M	02/12/25	61-69	W	25 24	04 57	.391	5	20	.250	15	6 21	.500	12	23	35 35	34.4 34.4	14	13	10	4	- 5 - 11	- 50 69	68.9
at Auburn	02/19/25	60-67	- L	24	62	.403	4	20	.167	13	17	.765	13	29	42	34.7	13	11	12	2	7	67	68.8
MISSOURI	02/19/25	92-85	Ŵ	30	68	.403	12	36	.333	13	17	.765	17	18	42 35	34.7 34.7	26	14	18	4	8	85	69.4
Opponents	UZIZZIZJ	<u>92-05</u> 1875	VV	673	1612	.441	199	<u> </u>	<u>.309</u>	330	466	.705	285	652	937	<u>34.7</u> 34.7	449	325	349	70	178	1875	<u>69.4</u>
Arkansas		2054		739	1579	.468	199	578	.309	384	400 528	.700	205	699	937 944	34.7 35.0	449 437	393	309			2054	76.1
mindiisas		2034		133	1313	.400	IJZ	J10	.332	304	JZU	.121	24J	033	J44	22.0	431	222	203	IJJ	212	2034	10.1

Games played: 27 Points/game: 69.4 FG Pct: 41.7 3FG Pct: 30.9 FT Pct: 70.8

Rebounds/game: 34.7 Assists/game: 12.0 Turnovers/game: 12.9 Assist/turnover ratio: 0.9 Steals/game: 6.6 Blocks/game: 2.6

# **ARKANSAS RAZORBACKS** 2024-25 GAME-BY-GAME POINTS-ASSISTS-REBOUNDS

				0	1	2	3	4	5	8	9	11	14	21	24	25	44	45
Opponent	Date	Score	WL	Karuletwa	Davis	Fland	Thiero	Brazile	Chavis	Sanchez	Aidoo	Knox	Kelley	Wagner	Richmond	Watkins	lvisic	Blake
LIPSCOMB	11/06/24	76-60	W	DNP-Inj	15-6-1	17-3-3	8-4-1	6-8-1	DNP	DNP	2-3-0	5-2-0	DNP	7-2-2	4-2-2	DNP	12-3-0	DNP-Inj
vs Baylor	11/09/24	67-72	L	DNP-Inj	8-3-1	17-5-7	24-6-2	4-3-1	DNP	DNP	0-1-0	0-4-1	DNP	8-4-1	4-2-0	DNP	2-5-0	DNP-Inj
TROY	11/13/24	65-49	W	DNP-Inj	7-5-0	12-0-7	19-7-1	4-5-0	DNP	DP	0-0-0	0-2-0	DNP	0-2-5	4-3-1	DNP	19-2-0	DNP-Inj
PACIFIC	11/18/24	91-72	W	DNP-Inj	8-6-1	20-3-3	23-6-2	DNP-Inj	DNP	DNP	DNP-Inj	2-3-2	DNP	14-4-5	9-3-1	DNP	15-5-3	DNP-Inj
LITTLE ROCH	<b>{</b> 11/22/24	79-67	W	DNP-Inj	2-3-2	21-4-7	23-8-0	DNP-Inj	DNP	DNP	DNP-Inj	6-4-1	DNP	11-5-1	6-6-1	DNP	10-3-0	DNP-Inj
UMES	11/25/24	109-35	W	DNP-Inj	16-6-4	16-5-6	11-4-5	2-1-1	2-1-0	0-0-0	DNP-Inj	21-6-1	0-1-0	13-6-3	14-9-1	0-1-0	14-6-2	DNP-Inj
vs Illinois	11/28/24	77-90	L	DNP-Inj	3-2-6	8-4-1	26-6-1	5-2-1	DNP	DNP	2-3-0	0-1-0	DNP	8-0-3	12-4-0	DNP	13-6-0	DNP-Inj
at Miami	12/03/24	76-73	W	DNP-Inj	12-5-0	18-4-6	7-4-5	6-5-0	DNP	DNP	4-2-0	2-1-0	DNP	14-2-5	2-2-0	DNP	11-2-1	DNP-Inj
UTSA	12/07/24	75-60	W	DNP-Inj	13-1-3	6-6-7	26-10-3	6-4-0	DNP	DNP	8-7-2	7-2-0	DNP	7-6-0	2-0-0	DNP	DNP-Inj	DNP-Inj
vs Michigan	12/10/24	89-87	W	DNP-Inj	6-4-1	20-1-7	13-4-0	15-6-1	DNP	DNP	11-7-0	5-3-0	DNP	16-3-5	0-0-0	DNP	3-1-2	DNP-Inj
vs UCA	12/14/24	82-57	W	0-0-0	11-1-1	16-5-9	DNP-III	11-7-1	DNP	0-0-0	13-4-0	14-4-3	DNP	13-1-6	4-5-1	0-0-0	0-6-2	DNP-Inj
NCA&T	12/21/24	95-67	W	0-0-0	DNP-Inj	12-3-11	14-4-0	11-9-3	DNP	DNP	17-11-2	11-4-2	2-0-0	10-4-3	10-5-3	0-0-1	8-3-1	DNP-Inj
OAKLAND	12/30/24	92-62	W	DNP	DNP-Inj	24-2-6	20-6-6	9-8-1	DNP	DNP	6-2-0	17-3-2	DNP	8-5-2	8-4-4	DNP	0-2-0	DNP-Inj
at Tennessee	01/04/25	52-76	L	DNP	0-2-0	12-3-3	6-5-3	2-2-0	DNP	DNP	4-5-0	6-0-0	DNP	17-2-3	2-2-0	DNP	3-3-0	DNP-Inj
OLE MISS	01/08/25	66-73	L	DNP	15-3-1	14-6-5	17-9-2	3-7-2	DNP	DNP	2-5-0	4-1-1	DNP	11-2-0	0-0-1	DNP	0-1-0	DNP-Inj
FLORIDA	01/11/25	63-71	L	DNP	0-3-0	15-3-4	17-3-0	7-6-0	DNP	DNP	11-9-2	4-4-1	DNP	9-4-3	0-1-0	DNP	0-3-0	DNP-Inj
at LSU	01/14/25	74-78	L	DNP	10-5-1	19-1-5	13-10-2	6-2-2	DNP	DNP	12-10-1	2-4-0	DNP	10-2-0	2-0-1	DNP	0-0-0	DNP-Inj
at Missouri	01/18/25	65-83	L	DNP	7-2-1	4-4-6	12-6-2	7-4-1	DNP	DNP	4-3-0	7-2-1	DNP	6-3-1	4-2-0	DNP	14-10-1	DNP-Inj
GEORGIA	01/22/25	68-65	W	DNP	9-4-2	DNP-Inj	17-11-1	7-3-0	DNP	DNP	5-4-0	13-6-0	DNP	8-3-3	2-0-0	DNP	7-4-0	DNP-Inj
OKLAHOMA	01/25/25	62-65	L	DNP	18-3-0	DNP-Inj	10-5-0	3-2-0	DNP	DNP	0-1-0	8-4-1	DNP	13-4-5	0-0-0	DNP	10-6-4	DNP-Inj
at Kentucky	02/01/25	89-79	W	DNP	18-5-6	DNP-Inj	21-8-0	5-2-0	DNP	DNP	0-0-0	10-4-1	DNP	17-3-8	4-2-1	DNP	14-4-1	DNP-Inj
at Texas	02/05/25	78-70	W	DNP	24-5-2	DNP-Inj	14-5-2	3-2-1	DNP	DNP	2-0-1	9-4-2	DNP	13-3-4	4-2-0	DNP	9-12-2	DNP-Inj
ALABAMA	02/08/25	81-85	L	DNP	13-3-0	DNP-Inj	22-6-2	2-6-0	DNP	DNP	0-1-0	0-3-1	DNP	8-0-9	9-4-1	DNP	27-7-2	DNP-Inj
LSU	02/12/25	70-58	W	DNP	11-3-0	DNP-Inj	6-7-3	3-4-1	DNP	DNP	2-5-2	9-8-0	DNP	10-3-7	4-3-4	DNP	25-3-0	DNP-Inj
at Texas A&N	02/15/25	61-69	L	DNP	7-3-1	DNP-Inj	10-3-4	0-2-1	DNP	DNP	4-3-3	17-5-0	DNP	4-2-2	6-6-2	DNP	13-6-1	DNP-Inj
at Auburn	02/19/25	60-67	L	DNP	14-3-4	DNP-Inj	16-4-0	0-0-0	DNP	DNP	0-2-0	11-4-0	DNP	11-2-5	8-4-1	DNP	0-8-0	DNP-Inj
MISSOURI	02/22/25	92-85	W	DNP	18-2-4	DNP-Inj	11-5-4	2-2-0	DNP	DNP	6-5-1	14-2-0	DNP	17-1-3	4-5-3	DNP	20-4-0	DNP-Inj

# ARKANSAS RAZORBACKS 2024-25 STARTING LINEUPS

Date	Opponent						1st SUB(S)	Outcome	RECORD BY	LINEUPS (8)	:				RECORD BY	STAR	TER
Nov. 6	Lipscomb	Fland	Wagner	Davis	Thiero	lvisic	Brazile/Aidoo	W, 76-60	Fland	Wagner	Davis	Thiero	lvisic	4-2	Wagner		16-11
Nov. 9	vs Baylor	Fland		Davis	Thiero	lvisic	Knox	L, 67-72	Fland	Wagner	Davis	Thiero	Brazile	2-0	Thiero		15-11
Nov. 13	Troy	Fland	Wagner	Davis	Thiero	Brazile	Knox	W, 65-49	Fland	Wagner	Davis	Thiero	Aidoo	2-0	Davis	21	15-6
Nov. 18	Pacific	Fland		Davis	Thiero	lvisic	Richmond/Knox	W, 91-72	Fland	Wagner	Davis	Brazile	Aidoo	1-0	Fland	18	11-7
Nov. 22	Little Rock	Fland	Wagner	Davis	Thiero	lvisic	Knox	W, 79-67	Fland	Wagner	Knox	Thiero	Aidoo	2-4	Knox	15	7-8
Nov. 25	UMES	Fland	Wagner	Davis	Thiero	lvisic	Brazile/Richmond	W, 109-35	Fland	Wagner	Thiero	Brazile	Aidoo	0-1	lvisic	13	8-5
Nov. 28	vs Illinois	Fland	Wagner	Davis	Thiero	lvisic	Richmond	L, 77-90	Wagner	Davis	Knox	Thiero	Aidoo	1-1	Aidoo	12	6-6
Dec. 3	at Miami	Fland	Wagner	Davis	Thiero	Brazile	Aidoo	W, 76-73	Wagner	Davis	Knox	Thiero	lvisic	4-3	Brazile	4	3-1
Dec. 7	UTSA	Fland	Wagner	Davis	Thiero	Aidoo	Knox/Brazile	W, 75-60	,								
Dec. 10	vs Michigan	Fland	Wagner	Davis	Thiero	Aidoo	Brazile	W, 89-87							RECORD BY	1ST S	UB
Dec. 14		Fland	Wagner	Davis	Brazile	Aidoo	Knox/Ivisic	W, 82-57							(includ	ing ties	)
Dec. 21	NC A&T	Fland	Wagner	Knox	Thiero	Aidoo	Brazile/Ivisic	W, 95-67							Brazile	14	10-4
Dec. 30	Oakland	Fland	Wagner	Knox	Thiero	Aidoo	Brazile	W, 92-62							Richmond	8	3-5
Jan. 4	at Tennessee	Fland	Wagner	Knox	Thiero	Aidoo	Davis/Richmond	L, 52-76							Knox	6	5-1
Jan. 8	Ole Miss	Fland	Wagner	Knox	Thiero	Aidoo	Brazile/Davis	L, 66-73							Davis	5	0-5
	Florida	Fland	Wagner	Knox	Thiero	Aidoo	Brazile/Davis	L, 63-71							Aidoo	5	3-2
Jan. 14		Fland	Wagner	Knox	Thiero	Aidoo	Brazile/Davis/Ivisic	L, 74-78							lvisic	4	3-1
Jan. 18	at Missouri	Fland	Wagner	Thiero	Brazile	Aidoo	Davis	L, 65-83									
	Georgia	Wagner	Davis	Knox	Thiero	Aidoo	lvisic/Brazile	W, 68-65									
Jan. 25	Oklahoma	Wagner	Davis	Knox	Thiero	Aidoo	Richmond	L, 62-65									
Feb. 1	at Kentucky	Wagner	Davis	Knox	Thiero	lvisic	Brazile	W, 89-79									
Feb. 5	at Texas	Wagner	Davis	Knox	Thiero	lvisic	Brazile	W, 78-70									
Feb. 8	Alabama	Wagner	Davis	Knox	Thiero	lvisic	Richmond	L, 81-85									
Feb. 12		Wagner	Davis	Knox	Thiero	lvisic	Aidoo	W, 70-58									
	at Texas A&M	Wagner	Davis	Knox	Thiero	lvisic	Aidoo	L, 61-69									
	at Auburn	Wagner	Davis	Knox	Thiero	lvisic	Brazile/Richmond/Aidoo										
Feb. 19	Missouri	Wagner	Davis	Knox	Thiero	lvisic	Brazile/Richmond	W, 92-85									

# **ARKANSAS RAZORBACKS** 2024-25 SPECIALTY STATS (ARKANSAS/OPPONENT)

<b>0</b>	Pts Off	Pts in	2nd	Fast	Deach	Lead	π.,		Best Ark	<b>O</b> m 1 mm 41 ml	Best Opp	Ark	Орр	0
<u>Opponent</u>	TO	Paint	Chance	Break	Bench	Chng	Ties	Ark Largest Lead	Run	Opp Largest Lead	Run	Led	Led	<u>Gm Tied</u>
LIPSCOMB	25/13	<b>54</b>   22	6 / 18	23 / 5	17 / 11	2	5	17 2:04 2nd	11-0	5 10:01 1st	11-0	30:50	5:25	3:45
vs Baylor	10 / 10	28 / 38	10 / 11	15/13	8/13	0	3		9-0	11 11:18 2nd	6-0		38:07	1:41
TROY	24 / 15	22 / 34	4/12	15/8	23 / 11	3	7	17 4:05 2nd	8-0	6 13:58 1st	5-0	16:59	16:47	6:40
PACIFIC	22/9	40 / 20	2/6	20 / 10	11 / 0	0	0	22 0:34 2nd	10-0		11-0	39:02		0:58
LITTLE ROCK	28 / 17	32 / 24	12 / 11	22 / 9	12 / 11	0	0	22 3:46 2nd	9-0		10-0	37:10		1:07
UMES	31/0	46 / 20	15/8	18/5	<b>39</b> / 18	0	0	74 6:32 2nd	29-0		4-0	39:44		0:16
vs Illinois	11/9	42 / 28	18/9	16/9	19 / 19	0	0		6-0	17 1:01 1st	11-0		39:18	0:42
at Miami	11 / 17	36 / 30	11 / 8	9 / 11	19 / 28	1	2	3 1:47 2nd	8-0	11 7:33 1st	8-0	1:47	36:15	1:58
UTSA	18 / 12	40 / 22	13/0	12 / 13	15 / 11	4	6	16 4:59 2nd	11-0	8 0:25 1st	8-0	24:54	6:15	8:57
vs Michigan	21 / 17	42 / 46	12/9	10 / 4	23 / 24	4	2	18 10:15 2nd	12-0	15 6:27 1st	12-0	21:22	15:18	3:20
vs UCA	11/9	44 / 18	11 / 8	21/0	18/8	0	0	31 10:34 2nd	9-0		5-0	39:38		0:22
NC A&T	12/6	52 / 40	14 / 12	11/ <b>18</b>	31 / 19	0	0	37 9:14 2nd	9-0		8-0	39:48		0:12
OAKLAND	21 / 11	38 / 42	8/2	<b>28</b> / 10	17/6	7	7	30 0:26 2nd	11-0	2 19:08 1st	6-0	32:31	1:35	5:44
at Tennessee	6/13	22 / 26	10/16	8/3	7/9	4	3	3 16:13 1st	5-0	27 0:57 2nd	12-0	3:09	34:00	2:51
OLE MISS	6/4	28 / 26	15/7	4/8	18 / 12	1	3	9 16:19 1st	7-0	11 4:54 2nd	7-0	18:05	19:09	2:45
FLORIDA	12/8	22 / 32	6/ <b>19</b>	10 / 12	7 / 19	1	2	9 16:46 1st	7-0	11 9:21 2nd	11-0	8:03	30:00	1:57
at LSU	16/15	34 / 26	11/8	16 / 13	18 / 31	5	3	12 7:02 1st	12-0	9 6:07 2nd	14-0	22:27	12:45	4:48
at Missouri	4 / 13	42 / 32	10/13	6/16	32 / 23	1	0	2 19:39 1st	8-0	20 19:00 2nd	18-0	0:59	38:40	0:21
GEORGIA	14 / 18	26 / 26	<b>33</b> / 16	10/3	16 / 14	3	4	3 0:00 2nd	7-0	15 16:40 2nd	8-0	0:29	36:48	2:44
OKLAHOMA	10 / 10	20 / 28	7/13	4/6	13/16	5	11	6 10:06 2nd	9-0	13 4:05 1st	8-0	11:14	22:28	6:18
at Kentucky	12/13	32 / 28	3/14	18/5	9/10	6	3	14 2:49 2nd	9-0	8 16:06 1st	7-0	26:10	12:57	0:53
at Texas	12/6	26 / 30	4/8	9/15	9/15	1	3	23 14:22 2nd	15-0	2 19:03 1st	12-0	36:05	1:57	1:58
ALABAMA	13/15	36 / <b>56</b>	12/12	12/6	11 / 31	1	1	2 19:23 1st	12-0	18 6:29 2nd	7-0	0:13	38:25	1:22
LSU	7/8	40 / 36	6/16	7/4	9/30	11	6	12 0:40 2nd	6-0	5 18:45 1st	6-0	27:00	10:58	2:02
at Texas A&M	7/22	22/34	9/7	4/10	10/25	3	5	8 16:43 1st	8-0	11 2:45 2nd	9-0	8:00	28:44	3:16
at Auburn	10/8	40 / 30	3/16	8/6	8/33	11	5	4 6:43 1st	8-0	9 6:29 2nd	11-0	7:28	29:30	3:02
MISSOURI	30 / 14	44 / 28	0/17	22/4	12/41	9	6	11 6:07 2nd	6-0	8 2:19 1st	10-0	20:01	17:12	2:47
						3	-							

BOLD INDICATES SEASON HIGHS BLACKBOX LARGEST UA LEAD IN A LOSS REDBOX INDICATES LARGEST UA DEFICIT

# **ARKANSAS RAZORBACKS**

# 2024-25 SCORES BY HALF

		1st H	ALF	ARK	2ND	HAL	F ARK				1st	HALF	ARK	2ND	HALF	ARK	I I	MOST	PTS IN A HALF	BY ARK	FEWE	ST PTS IN A HAL	F BY ARK
Date	Opponent	ARK	OPP	DIFF	ARK	OPF	DIFF	FINAL	Date	Opponent	ARK	OPP	DIFF	ARK	OPP	DIFF	FINAL	60	UMES	1st	25	FLORIDA	1st
Nov. 6	LIPSCOMB	39	28	+11	37	32	+5	W, 76-60	Feb. 9	ALABAMA	34	40	-6	47	45	+2	L, 81-85	54	NC A&T	1st	25	TENNESSEE	2nd
Nov. 9	vs Baylor	33	42	-11	34	30	+4	L, 67-72	Feb. 12	LSU	34	35	-1	36	23	+13	W, 70-58	51	MISSOURI	2nd	26	GEORGIA	1st
Nov. 13	TROY	26	27	-1	39	22	+17	W, 65-49	Feb. 15	at Texas A&M	28	33	-5	33	36	-3	L, 61-69	50 49	OAKLAND UMES	2nd	26	TROY	1st 1st
Nov. 18	PACIFIC	44	37	+7	47	35	+12	W, 91-72	Feb. 19	at Auburn	27	33	-6	33	34	-1	L, 60-67	49	UWES	2nd	27 27	at Tennessee UTSA	1st
Nov. 22	LITTLE ROCK	42	24	+18	37	43	-6	W, 79-67	Feb. 2	MISSOURI	41	48	-7	51	37	+14	W, 92-85				I		
Nov. 25	UMES	60	15	+45	49	20	+19	W, 109-35						11					PTS IN A HALF			<u>ST PTS IN A HAL</u>	
Nov. 28	vs Illinois	34	49	-15	43	41	+2	L, 77-90						11				52	at Missouri	1st	15	UMES	1st
Dec.3	at Miami (Fla.)	32	40	-8	44	33	+11	W, 76-73						11				49	vs Michigan	1st	20	UMES	2nd
Dec.7	UTSA	27	32	-5	48	28	+20	W, 75-60						11				49	vs Illinois MISSOURI	1st 1st	22 23	TROY LSU	2nd 2nd
Dec. 10	vs Michigan	45	49	-4	44	38	+6	W, 89-87						11				40	at Texas	2nd	23	OAKLAND	2nd
Dec. 14	vs UCA	46	28	+18	36	29	+7	W, 82-57						11				10					
Dec. 21	NC A&T	54	31	+23	41	36	+5	W, 95-67						11					EST HALFTIME			<u>EST HALFTIME [</u>	
Dec. 30	OAKLAND	42	39	+3	50	23	+27	W, 92-62						11				+45	UMES	W by 65	-17	at Missouri	L, 65-83
Jan. 4	at Tennessee	27	42	-15	25	34	-9	L, 52-76						11				+23 +18	NC A&T vs UCA	W by 28 W by 25	-15 -15	at Tennessee vs Illinois	L, 52-76 L, 77-90
Jan. 8	OLE MISS	33	33	0	33	40	-7	L, 66-73						11				+18	LITTLE ROCK	W by 25 W by 12	-15	vs minus vs Baylor	L, 11-90 L, 67-72
Jan. 11	FLORIDA	25	28	-3	38	43	-5	L, 63-71						11				+11	LIPSCOMB	W by 12 W by 16	-8	at Miami	W, 76-73
Jan. 14	at LSU	36	34	+2	38	44	-6	L, 74-78						11						,			
Jan. 18	at Missouri	35	52	-17	30	31	-1	L, 65-83						11					2nd HALF DIFF			2nd HALF COME	
Jan. 22	GEORGIA	26	38	-12	42	27	+15	W, 68-65						11				+27	OAKLAND	W by 30	-12	GEORGIA	W, 68-65
Jan. 25	OKLAHOMA	31	35	-4	31	30	+1	L, 62-65						11				+20 +19	UTSA UMES	W by 15 W by 65	-8 -7	at Miami MISSOURI	W, 76-73 W, 92-85
Feb. 1	at Kentucky	46	45	+1	43	34	+9	W, 89-79						11				+17	TROY	W by 05 W by 16	-5	UTSA	W, 72-03 W, 75-60
Feb. 5	at Texas	35	24	+11	43	46	-3	W, 78-70										+15	GEORGIA	W by 10	-4	vs Michigan	W, 89-87
									1									15	020110111	27 7	-1	LSU	W, 70-58
																					-1	TROY	W, 65-49

# LAST TIME AN ARKANSAS PLAYER...

SCORING •

Scored 30 Points: 34 Khalif Battle at Kentucky (03/02/24) Scored 40 Points: 42 Khalif Battle vs Missouri (02/24/24) Scored 50 Points: 51 Rotnei Clarke vs. Alcorn State (11/13/09) RECORD: 51 Rotnei Clarke vs. Alcorn State (11/13/09)

### • FIELD GOALS MADE •

Made 15 Field Goals: 15 (15-21) Rotnei Clarke vs. Alcorn State (11/13/09) Made 20 Field Goals: 20 (2-30) Dean Tolson vs. Texas A&M (03/02/74) RECORD: 20 (20-30) Dean Tolson vs. Texas A&M (03/02/74)

### • FIELD GOALS ATTEMPTED •

Attempted 20 Field Goals: 20 (10-20) Tramon Mark at Kentucky (03/02/24) Attempted 25 Field Goals: 26 (11-26) JD Notae vs Mercer (11/09/21) RECORD: 30 (20-30) Dean Tolson vs. Texas A&M (03/02/74)

### FIELD GOAL PERCENTAGE •

Shot 100% FG (Min. 8 att): 100% Moses Kingsley (8-8) at Missouri (01/12/16) RECORD (min 10 att): 100% Daryll Saulsberry (10-10) (01/14/75)

#### 3-POINTERS MADE

Made 7 3-pointers: 8 (8-11) Mason Jones at Texas A&M (03/07/20) Made 10 3-pointers: 10 (10-13) by Isaiah Joe vs. FIU (12/01/18) Made 11-Plus 3-pointers: 13 (13-17) by Rotnei Clarke vs. Alcorn State (11/13/09) RECORD: 13 (13-17) by Rotnei Clarke vs. Alcorn State (11/13/09) (SEC record)

# 3-POINTERS ATTEMPTED •

Attempted 15 3-Pointers: 15 (6-15) Isaiah Joe at Texas A&M (03/07/20) Attempted 20 3-Pointers: 24 (10-24) Pat Bradley vs. North Texas (12/30/98) RECORD: 24 (10-24) Pat Bradley vs. North Texas (12/30/98) (SEC record)

#### • FREE THROWS MADE •

Made 10 Free Throws: 111 (11-13) Karter Knox vs Georgia (01/22/25) Made 15 Free Throws: 17 (17-18) Khalif Battle (03/02/24) Made 20 Plus Free Throws: 22 (22-24) Martin Terry vs. Texas A&M (01/22/72) RECORD: 22 (22-24) by Martin Terry vs. Texas A&M (01/22/72)

### FREE THROWS ATTEMPTED •

Attempted 15 Free Throws: 18 (17-18) Khalif Battle at Kentucky (03/02/24) Attempted 20 Free Throws: 21 (12-21) Adou Thiero vs Illinois (11/28/24) Attempted 24 Plus Free Throws: 24 (22-24) Martin Terry vs. Texas A&M (01/22/72) RECORD: 24 (22-24) Martin Terry vs. Texas A&M (01/22/72)

#### FREE THROW PERCENTAGE •

Shot 94% FT (min 15 att): 94.4% (17-18) Khalif Battle at Kentucky (03/02/24) Shot 100% FT (min 10 att): 100% (11-11) Khalif Battle at Alabama (03/09/24) RECORD (min. 11 att): 9x - Best: Tommy Boyer (18-18) in 1963

#### REBOUNDS •

Grabbed 15-19 Rebounds: 17 Trevon Brazile vs Stanford (11/22/23) Grabbed 20-Plus Rebounds: 23 Nick Davis vs. Jackson State (11/21/97) RECORD: 23 by Nick Davis vs. Jackson State (11/21/97) Grabbed 10 Offensive Rebounds: 111 Justin Smith vs Oral Roberts (03/27/21)
 Grabbed 10 Defensive Rebounds: 14 Khi Mltchell & Devo Davis vs UNCG (12/06/22)

ASSISTS •

Had 10 Assists: 11 by Boogie Fland vs NC A&T (12/21/24) Had 15 Assists: 15 by Dontell Jefferson vs. Portland State (11/18/05) RECORD: 15 by Dontell Jefferson vs. Portland State (11/18/05)

# STEALS •

Had 5 Steals: 5 Boogie Fland vs UCA (12/14/24) Had 6-7 Steals: 6 Adou Thiero vs Little Rock (11/22/24) Had 8-9 Steals: 8 JD Notae vs New Mexico State (03/19/22) RECORD: 9 by Robert Shepard at Arizona (12/06/92)

# BLOCKED SHOTS •

Had 5 Blocks: 5 Trevon Brazile vs UCA (12/14/24 Had 6-9 Blocks: 7 Makhel Mitchell vs Texas A&M (01/31/23) Had 10 Blocks: 10 Steven Hill vs. Texas State (12/06/05) RECORD: 10 Steven Hill vs. Texas St. (12/06/05) & Oliver Miller vs. Texas (02/04/90)

#### • TURNOVERS •

Committed 5-9 Turnovers: 7 Zvonimir Ivisic vs Pacific (11/18/24) Committed 10 Plus Turnovers: 10 Courtney Fortson at South Carolina (02/21/09)

#### • MINUTES PLAYED •

40 Minutes (Regulation): 40:00 Khalif Battle vs South Carolina (03/14/24) 40+ Min w/OT: 42:17 Trevon Brazile & 40:24 Khalif Battle vs Vandy (03/13/24) 45+ Minutes: 2 vs Stanford (11/22/23) - Brazile (45:52) - Davis (45:14)

 MISCELLANEOUS • 2 Players Scored 20+ Pts In Same Game: Boogie Fland (24) and Adou Thiero (20) vs Oakland (12/30/24) 3 Players Scored 20+ Pts in Same Game: at Alabama (02/25/23) Nick Smith Jr. (24), Davonte Davis (21) and Ricky Council IV (20) 2 Players Scored 20+ Pts In Back-To-Back Gms: Nick Smith Jr. (26/24) & Ricky Council IV (22/20) vs Georgia (02/21/23) and at Alabama (02/25/23) vs Georgia (02/21/23) and at Anabana (02/23/23) 2 Players Scored 20+ Pts In 3 Straight: Mason Jones (41/20/21) & Isaiah Joe (20/21/24) vs Tulsa (12/14/19), Valpo (12/21/19) and Indiana (12/29/19) 8 Players Scored in Double Digits: Mississippi Valley State (11/25/20) Connor Vanover (25), Desi Sills (19), Moses Moody (16), Vance Jackson (15) Khalen Robinson (15), Justin Smith (13), JD Notae (13), Jalen Tate 12) Scored 20-Plus in 5+ Consecutive Gens: (7) Khalif Battle 42, 36, 34, 29, 22, 24, 20 (02/24 to 03/14/24) Scored 20 or More Points in 10-Plus Consecutive Games: (11) Todd Day 20, 23, 26, 26, 22, 31, 23, 21, 27, 21, 20 (12/01/90 to 01/12/91) Most Pts 4-Straight: 141 Khalif Battle 2024 - 43 vs MIZ (2/24), 36 vs VU (2/27), 34 at UK (3/2), 29 vs LSU (3/6) Consecutive Free Throws Made: 48 Ricky Medlock (20 gms; 12/21/74 to 03/04/75) Double-Double: Pts/Rebs: Adou Thiero (17 & 11) vs Georgia (01/22/25) Double-Double: Pts/Assists: Boogie Fland (12 & 11) vs CA&T (12/21/24) Two Players with Double-Double in Same Game: at LSU (01/14/25) Jonas Aidoo (12 pts & 10 rebs) and Adou Thiero (13 pts & 10 rebs) 5 Straight Double-Doubles: (7) Jaylin Williams 13 & 11 vs AUB); 22 & 10 at BAMA; 13 & 11 at MIZ; 13 & 16 vs TENN; 15 & 10 at FLA; 16 & 12 vs UK; 19 & 10 vs LSU 3+ Straight Double-Doubles in SEC: (5) Jaylin Williams (AUB/@Bama/@MIZ/TEN/@FLA/UK/LSU) Most Consecutive Double-Doubles: 9 Dean Tolson (1973-74) and 6 by Derek Hood (1998-99) Three Players with Double-Double in Same Game: vs Alabama (01/16/10) - Marshawn Powell 18 pts, 10 rebs), Mike Washington (17 pts, 13 rebs) and Courtney Fortson (12 pts, 10 assists) 5-Plus Assists in 5-Plus Consecutive Games: (6) Boogie Fland 6, 7, 7, 9, 11, 6 (12/03/24 thru 12/30/24) Had 10 or More Assists in Back-to-Back Games: Jalen Harris 10 vs. FIU (12/01/18) and 12 at Colorado State (12/05/18) Three-Plus Players with 5-Plus Assists in a Game: at Miami (12/03/24) Boogie Fland (6), Adou Thiero (5) and D.J. Wagner (5) Had 5 or More Steals in Back-to-Back Games: Ronnie Brewer 5 vs. Western Illinois (01/01/06) and 5 vs. Mississippi State (01/07/06) LAST TIME AN OPPONENT PLAYER... SCORING • Scored 30 Points: 33 Shawn East II vs Missouri (02/24/24) Scored 40 Points: 41 Wade Taylor IV vs Texas A&M (01/16/24) Scored 50 Points: 56 Oscar Robertson vs. Cincinnati (03/15/58) (most on record) • FIELD GOALS MADE • Made 15 Field Goals: 17 (17-24) Jodie Meeks vs. Kentucky (02/14/09) Made 20 Field Goals: 21 Oscar Robertson vs. Cincinnati (03/15/58) (most on record) • FIELD GOALS ATTEMPTED • Att 30 Field Goals: 32 (13-32) Wade Taylor IV vs Texas A&M (01/16/24) (record) Attempted 35 Field Goals: 36 Oscar Robertson vs. Cincinnati (03/15/58) (most on record) • FIELD GOAL PERCENTAGE • Shot 100% FG (Min. 7 att): Adam Wing (8-8) vs. Evansville (12/08/15) 3-POINTERS MADE Made 7 3-pointers: 7 (7-15) Tyler Hall vs. Montana State (11/21/18) Made 10 3-pointers: 10 (10-19) Lance Weems at Auburn (01/06/96) 3-POINTERS ATTEMPTED • Attempted 15 3-pointers: 15 (7-15) Tyler Hall vs. Montana State (11/21/18) Attempted 20 3-pointers: 22 (5-22) Jeff Fryer vs. Loyola Marymount (03/16/89)

• FREE THROWS MADE •

Made 10 Free Throws: 10 (10-10) Cam Carter at LSU (01/14/25) Made 15 Free Throws: 15 (15-16) Shawn ast II (02/24/24)

#### • FREE THROWS ATTEMPTED •

Attempted 15 Free Throws: 15 (9-15) Trazarien White UNCW (12/30/23) Attempted 20 Free Throws: 24 (18-24) Frank Williams vs. Illinois (12/08/01)

# FREE THROW PERCENTAGE • Shot 100% FT (min 10 att): 10-10 Cam Carter at LSU (01/14/25)

### REBOUNDS •

Grabbed 15-19 Rebounds: 18 Igo Milicic Jr. at Tennessee (01/04/25) Grabbed 20 Rebounds: 20 Antonio McDyess vs. Alabama (03/11/95) Grabbed 10 Offensive Rebounds: 11 Tyler Davis at Texas A&M (01/30/18) Grabbed 10 Defensive Rebounds: 12 Igo Milicic Jr. at Tennessee (01/04/25)

# ASSISTS

Had 10 Assists: 11 Tremont Waters vs. LSU (01/12/19) Had 13 Assists: 13 Chuck Evans at Mississippi State (01/27/93) (most on record)

#### • STEALS •

Had 5 Steals: 6 Alpha Diallo at Providence (03/19/19) Had 8 Steals: 8 Terry Conerway vs. Texas State (12/21/02)

#### BLOCKED SHOTS •

Had 6-9 Blocks: 6 Johni Broome at Auburn (01/07/23) Had 10 Plus Blocks: 10 P.J. Roberson vs. Grambling State (11/26/11)

#### TURNOVERS •

Committed 7-9 Turnovers: 7 Lamar Washington vs Pacific (11/18/24) Committed 10 Plus Turnovers: 12 Devin Gibson vs. UTSA (12/12/07)

# AST TIME ARKANSAS HIGHS...

# SCORING •

Scored 100-119 Points: 109 vs UMES (11/26/24) Scored 120-Plus Points: 142 vs. Mississippi Valley State (11/25/20) Scored 50 Points in 1st Half: 54 vs NC A&T (12/21/24) Scored 50 Points in 2nd Half: 51 vs Missouri (02/22/25) Scored 60 or More Points in a Half: 60 (1st) vs UMES (11/26/24) Scored 70 or More Points in a Half: 71 (1st) vs. Alcorn (11/13/09) Scored 80 or More Points in a Half: 81 (2nd) vs. Miss Valley State (11/2520) Most Points in a Half: 88 (2nd) vs. U.S. International (12/09/89)

### • FIELD GOALS MADE •

Made 40 Field Goals: 40 (40-72) vs UMES (11/26/24) Made 50 Field Goals: 57 (57-99) vs. Troy (12/10/96) RECORD: 68 (68-101) vs. U.S. International (12/09/89)

# FIELD GOALS ATTEMPTED •

Attempted 80 Field Goals: 86 (48-86) vs Miss Valley State (11/25/20) Attempted 90 Field Goals: 99 (57-99) vs. Troy (12/10/96) Attempted 100 Field Goals: 101 (68-101) vs. US International (12/09/89) RECORD: 101 (68-101) vs. U.S. International (12/09/89)

#### FIELD GOAL PERCENTAGE •

Shot 60% FG: .603 (35-58) vs Oakland (12/30/24) Shot 70% or Better FG: .727 (32-44) vs. Alabama State (12/21/83) RECORD: .794 (27-34) vs. Texas Tech (1979)

3-POINTERS MADE

Made 15 3-pointers: 15 (15-34) vs UMES (11/26/24) Made 20 3-pointers: 20 (20-40) vs Miss Valley State (11/25/20) RECORD: 21 (21-37) vs. Troy (12/10/96)

# 3-POINTERS ATTEMPTED •

Attempted 30 3-pointers: 34 (15-34) vs UMES (11/26/2 Attempted 40 3-pointers: 40 (20-40) vs Miss Valley State (11/25/20) RECORD: 54 (19-54) vs. North Texas (12/30/98)

#### • 3-POINT PERCENTAGE •

Shot 50% 3PT FG (min. 15 att): .520 (13-25) at Kentucky (02/01/25) Shot 60% or Better 3PT FG (min. 15 att): .611 (11-18) at Vanderbilt (03/06/19) RECORD (min. 15 att): .667 (16-24) vs. Mississippi State (01/09/16)

#### • FREE THROWS MADE •

Made 30 Free Throws: 31 (31-40) vs Texas A&M (01/16/24) Made 40 Free Throws: 41 (41-49) at Kentucky (01/25/92) RECORD: 48 (48-53) vs. Ole Miss (01/17/04)

### FREE THROW ATTEMPTS •

Attempted 40 Free Throws: 40 (31-40) vs Texas A&M (01/16/24) Attempted 50 Free Throws: 54 (36-54) vs LSU (03/04/20) Attempted 60 Free Throws: 65 vs. TCU (1955) RECORD: 65 vs. TCU (1955)

### • FREE THROW PERCENTAGE •

Shot 85% FT (min. 20 att): .889 (24-27) at Alabama (03/09/24) Shot 90% or Better FT (min. 20 att): .964 (27-28) at Kentucky (03/02/24) RECORD (min 10 att): 100 3x - Best 16-16 at Kentucky (02/27/14)

#### • REBOUNDS •

Grabbed 45 Rebounds: 47 vs NC A&T (12/21/24) Grabbed 50 Rebounds: 52 vs Stanford (11/22/23) Grabbed 55-Plus Rebounds: 58 vs Oral Roberts (12/20/20) RECORD: 77 vs. Jackson State (01/22/02)

#### ASSISTS •

Had 25 Assists: 26 vs NC A&T (12/21/2 Had 30 Assists: 32 vs. Jackson State (11/22/96) Had 40 Assists: 40 vs. Troy (12/10/96) RECORD: 47 vs. U.S. International (12/09/89)

### STEALS •

Had 15 Steals: 15 vs Little Rocl (11/22/24) Had 20 Steals: 24 vs. Maryland-Eastern Shore (01/02/01) Had 25 Steals: 26 vs. Louisiana-Monroe (11/25/00) RECORD: 26 vs. Louisiana-Monroe (11/25/00)

### BLOCKED SHOTS •

Had 10 Blocks: 10 at Tennessee (01/04/25) Had 13 Blocks: 13 vs Texas A&M (01/31/23) Had 15 Blocks: 15 vs Gardner-Webb (11/10/23) RECORD: 18 vs. Missouri (12/05/95)

#### MOST TURNOVERS

Had 25 Turnovers: 25 at South Carolina (02/21/09) Had 30 Turnovers: 32 vs. Providence (11/16/07) RECORD: 32 vs. Providence (11/16/07)

### • FOULS •

Committed 25 Fouls: 27 at Texas A&M (02/20/24) Committed 30 Fouls: 33 at Missouri (01/18/23) RECORD: 38 vs. Missouri (12/04/61)

# AST TIME ARKANSAS LOWS...

#### SCORING •

Held to 40-45 Points: 43 at Florida (01/22/11) Held to 46-49 Points: 46 at Mississippi State (02/09/16) Held to 50-55 Points: 52 at Tennessee (01/04/25) Held to 56-59 Points: 57 vs Kentucky (01/27/24) Held to 19 Points or Less in a Half: 19 (1st half) at LSU (12/28/22)

#### FIELD GOALS •

Held to Below 20 Field Goals Made: 18 (18-58) vs Georgia (01/22/25)

#### FIELD GOAL PERCENTAGE •

Held to 20-29% FG: .275 (14-51) vs New Mexico State (03/19/22) Held to 30-35% FG: .310 (18-58) vs Georgia (01/22/25)

### • 3-POINTERS •

Did not Make a 3-pointer: 0 (0-1) vs South Carolina (01/18/22) Held to 1-2 3-PT FG Made: 2 (2-16) at Auburn (01/07/23) Attempted Single-Digit 3-pointers: 6 (4-6) at Missouri (01/31/24)

## 3-POINT PERCENTAGE •

Shot 10% or Worse 3PT FG: 0.0 (0-11) vs South Carolina (01/18/22) Shot 11-19% 3PT FG: .130 (3-23) vs Georgia (01/22/25)

# • FREE THROWS •

Made 5 or Less Free Throws: 5 (5-9) vs Miami (12/03/24) Attempted Single Digit Free Throws: 9 (5-9) vs Miami (12/03/24)

# • FREE THROW PERCENTAGE •

Shot 40-49% FT: .462 (6-13) at Tennessee (01/04/25) Shot Below 40% FT: .267 (4-15) at Texas A&M (01/09/13)

#### • REBOUNDING •

Had 19 or Fewer Rebounds: 19 at Missouri (03/05/13) Had 20-25 Rebounds: 25 vs Oklahoma (12/10/22)

#### ASSISTS • Held to 6 Assists or less: 6 vs Georgia (01/22/25)

• STEALS •

#### Had 0 Steals: vs Texas Tech (03/21/21) (only time on record) Had 1 Steal: 1 vs Texas A&M (01/16/24)

Had 2-3 Steals: 3 at Vanderbilt (01/14/23)

 BLOCKED SHOTS • Had No Blocked Shots: 0 vs Missouri (1/23/19)

### FEWEST TURNOVERS •

Had 1-4 Turnovers: 4 vs UMES (11/26/24) Had 5 Turnovers: 5 vs South Carolina 013/20/24)

FOULS •

Had Single Digit Fouls: 7 vs UTSA (12/07/24)

# ARKANSAS IN OVERTIME...

Overall Record • Single OT • Double OT • Triple OT	<b>71-60</b> 62-57 9-2 0-1	<b>Cal Era: 0-0</b> Cal Era: Cal Era: Cal Era:
LAST TIME: Played in a Single OT game: • Cal Era	03/13/24 vs Vanderbilt	W, 80-85 (OT)
Played in a 20T game: • Cal Era	11/22/23 vs Stanford	W, 77-74 (2 OT)
Played in a 30T game: • Cal Era	02/09/80 vs Houston 	L, 90-84 (3 0T)

# LAST TIME AN OPPONENT HIGHS...

SCORING •

Scored 100 Points: 106 at Tennessee (01/15/19) Scored 111 Points: 111 at Kentucky (03/02/24) Scored 50 Points in 1st Half: 53 at Kentucky (03/02/24) Scored 50 Points in 2nd Half: 58 at Kentucky (03/02/24) Scored 60 or More Points in a Half: 63 (2nd half) at Vanderbilt (01/14/23)

### • FIELD GOALS MADE •

Made 40 Field Goals: 40 (40-68) by Texas (01/05/10) Made 45 Field Goals: 45 (45-80) vs. Pittsburgh (12/29/86)

• FIELD GOALS ATTEMPTED •

Attempted 70 Field Goals: 75 (25-75) vs NC A&T (12/21/24) Attempted 80 Field Goals: 80 (30-80) by Auburn (02/08/22)

• FIELD GOAL PERCENTAGE •

Shot 60% FG: .611 (15-23) vs. Auburn (02/17/16) Shot 65% FG: .677 (4-65) vs. North Carolina (03/23/08) Shot 69% FG: .698 (37-53) at Auburn (01/14/95)

• 3-POINTERS MADE •

Made 15 3-pointers: 15 (15-31) vs Illinois (11/28/24) Made 17 3-pointers: 17 (17-37) vs UNI (11/17/21) - TIES RECORD BY OPP (3x)

• 3-POINTERS ATTEMPTED •

Attempted 30 3-pointers: 31 (15-31) vs Illinois (11/28/24) Attempted 35 3-pointers: 37 (17-7) vs UNI (11/17/21)

## • 3-POINT PERCENTAGE •

Shot 50% 3PT FG (min 15 att): .522 (12-23) at LSU (02/03/24) Shot 60% or Better 3PT FG (min 15 att): .667 (12-18) at Tennessee (03/05/22)

FREE THROWS •

Made 30 Free Throws: 34 (34-42) at Kentucky (03/02/24) Made 40 Free Throws: 40 (40-50) vs. UMass (11/25/94)

• FREE THROW ATTEMPTS •

Attempted 35 Free Throws: 39 (25-39) at Texas A&M (02/20/24) Attempted 40 Free Throws: 42 (34-42) at Kentucky (03/02/24) Attempted 50 Free Throws: 50 (39-50) vs. South Carolina (03/11/04)

#### • FREE THROW PERCENTAGE •

Shot 85% FT (min. 10 att): .875 (21-24) vs Tennessee (02/14/24) Shot 90% or Better FT (min. 10 att): .929 (26-28) at LSU (01/14/25) Shot 100% (min. 10 att): 1.000 (14-14) vs Florida (02/16/21)

#### REBOUNDING •

Grabbed 45 Rebounds: 49 vs Florida (01/11/25) Grabbed 50 Rebounds: 51 at Tennessee (01/04/25) Grabbed 55 Plus Rebounds: 60 vs Auburn (02/08/22) • Grabbed 20 Offensive Rebounds: 24 at Tennessee (01/04/25)

• ASSISTS •

Had 25 Assists: 25 vs. Louisville (11/17/09)

Had 30 Assists: 30 at UAB (01/27/90)

# • STEALS •

Had 15 Steals: 15 at LSU (02/24/10) Had 18 Steals: 18 vs. Alcorn State (12/02/95)

#### • BLOCKED SHOTS •

Had 10-12 Blocks: 11 at LSU (01/14/25) Had 13 Blocks: 13 at Kentucky (01/17/12)

#### • MOST TURNOVERS •

Had 20 Turnovers: 24 vs Troy (11/13/24) Had 25 Turnovers: 27 vs Bradley (12/17/22) Had 30 Turnovers: 30 vs. Fordham (11/11/22) MOST ON RECORD: 42 vs. Grambling (12/31/00) and Bethune-Cookman (12/02/97)

• FOULS •

Committed 30-plus Fouls: 32 vs Alabama (02/24/21) RECORD: 36 vs. Centenary (12/04/82)

# LAST TIME AN OPPONENT LOWS

• SCORING •

Held to 30-39 Points: 35 vs UMES (11/26/24) Held to 40-45 Points: 40 vs LSU (01/24/23) Held to 46-49 Points: 49 vs Troy (11/13/24) Held to 50-55 Points: 50 vs Lipscomb (12/05/20) Held Below 20 Points in 1st Half: 15 vs UMES (11/26/24) Held Below 20 Points in 2nd Half: 18 vs Savannah State (12/12/13) No Opponent Player Scored in Double-Digits: vs UMES (11/26/24)

# • FIELD GOAL PERCENTAGE •

Held to 21% or Worse FG: .209 (13-62) vs. Jackson State (11/22/02) Held to 20-29% FG: .230 (14-61) vs UMES (11/26/24) Held to 30-35% FG: .333 (18-54) vs UCA (12/14/24)

• 3-POINTERS •

Did not Make a 3-pointer: 0 (0-10) by Mississippi State (02/07/15) Held to 1 3-PT FG Made: 1 (1-10) vs Texas A&M (03/10/23) Held to 2 3-PT FG Made: 2 (2-17) vs Oakland (12/30/24)

## • 3-POINT PERCENTAGE •

Shot 10% or Worse 3PT FG: .100 (1-10) vs Texas A&M (03/10/22) Shot 11-16% 3PT FG: .118 (2-17) vs Oakland (12/30/24) Shot 17-19% 3PT FG: .182 (4-22) vs NCA &T (12/21/24)

• FREE THROWS •

Made Fewer than 5 Free Throws: 3 (3-6) vs LSU 02/12//25) Made 5-9 Free Throws: 5 (5-5) vs UTSA (12/07/24)

• FREE THROW ATTEMPTS •

Attempted Single Digit Free Throws: 6 (3-6) vs LSU (02/12/25)

## FREE THROW PERCENTAGE •

Shot Below 40% FT: 38.1 (8-21) vs. Texas State (12/22/18) Shot 40-49% FT: 46.2 (5-13) vs Ole Miss (01/21/23)

• **REBOUNDING** •

Had 19 or Fewer Rebounds: 19 vs Auburn (03/09/23) Had 20-25 Rebounds: 22 vs UTSA (12/07/23)

• ASSISTS •

Held 5 Assists or Fewer: 3 vs UMES (11/26/24) • STEALS •

Had No Steals: 0 vs Vanderbilt (01/15/20) Had 1 Steal: 1 vs South Carolina (01/20/24) Had 2 Steals: 2 vs UNCW (12/30/23)

• BLOCKED SHOTS •

Had No Blocked Shots: 0 at Missouri (01/18/25)

• FEWEST TURNOVERS •

Had 0-2 Turnovers: 2 vs Texas A&M (01/16/24) Had 3-5 Turnovers: 5 vs Ole Miss (01/08/25)

• FOULS •

Had Single Digit Fouls: 9 vs UMES (11/26/24) Committed 10-14 Fouls: 14 vs UNI (11/17/21)



				1			1								1	
##	Player			FG-FGA	FG-FGA	FT-FTA		Def		PF	TP	Α	TO	Blk	Stl	Min
06	Charlie Williams		f	1-5	1-2	0-0	0	0	0	0	3	2	2	0	0	17
41	Jacob Ognacevic		f	5-12	1-5	5-6	0	6	6	3	16	1	4	0	0	35
02	Will Pruitt		g	4-12	3-6	1-1	1	7	8	2	12	0	2	1	0	32
10	Gyasi Powell		g	5-12	2-6	0-1	0	2	2	1	12	1	1	0	2	32
22	Joe Anderson		g	2-5	2-5	0-0	0	5	5	2	6	3	3	0	3	33
01	Rylan Houck			1-2	0-0	0-0	1	1	2	0	2	0	0	0	0	8
05	Miles White			0-1	0-1	0-0	0	0	0	0	0	0	1	0	0	13
11	Logan Suber			2-3	0-0	1-1	1	0	1	2	5	0	2	0	2	11
35	Grant Asman			2-6	0-2	0-0	1	1	2	2	4	1	3	0	1	19
	Team						1	2	3				1			
	Totals			22-58	9-27	7-9	5	24	29	12	60	8	19	1	8	200
	FG % 1st Half: 10-27	37.0%						22-58		7.9%						Deadba
	3FG % 1st Half: 4-13	30.8%					me:	9-27		3.3% 7.8%					F	Reboun 4
					3-4 75.	.0% Ga	me:	7-9								
	FT % 1st Half: 4-5	80.0%	21	Total	3-Ptr		Re	boun	ds		тр	۵	то	Bik	Sti	Min
##	xansas 76 • 1-0 Player	80.0%		Total FG-FGA	3-Ptr FG-FGA	FT-FTA	Re Off	boun Def	ds Tot	PF	TP	<u>A</u>	TO	Blk	Stl	
## 03	xansas 76 • 1-0 Player Adou Thiero	80.0%	f	Total FG-FGA 4-6	3-Ptr FG-FGA 0-1	FT-FTA 0-2	Re Off 1	bound Def 3	ds Tot 4	PF 3	8	1	0	0	3	19
## 03 44	Ansas 76 • 1-0 Player Adou Thiero Zvonimir Ivisic	80.0%	f	Total FG-FGA 4-6 5-6	3-Ptr FG-FGA 0-1 1-2	FT-FTA 0-2 1-2	Re Off 1	bound Def 3 2	ds Tot 4 3	PF 3 2	8 12	1 0	0	0 3	3 1	Min 19 21
## 03 44 01	kansas 76 • 1-0 Player Adou Thiero Zvonimir Ivisic Johnell Davis	80.0%	f f	Total FG-FGA 4-6 5-6 7-12	3-Ptr FG-FGA 0-1 1-2 1-4	FT-FTA 0-2 1-2 0-0	Re Off 1 1	bound Def 3 2 5	ds Tot 4 3 6	PF 3 2 0	8 12 15	1 0 1	0 2 2	0 3 1	3 1 1	19 21 36
## 03 44 01 02	Adou Thiero Zvonimir Ivisic Johnell Davis Boogie Fland	80.0%	f f g	Total FG-FGA 4-6 5-6 7-12 7-18	3-Ptr FG-FGA 0-1 1-2 1-4 1-8	FT-FTA 0-2 1-2 0-0 2-2	Re Off 1 1 1 0	bound Def 3 2 5 3	ds Tot 4 3 6 3	PF 3 2 0	8 12 15 17	1 0 1 3	0 2 2 1	0 3 1 0	3 1 1 1	19 21 36 36
## 03 44 01 02 21	Adou Thiero Zvonimir Ivisic Johnell Davis Boogie Fland D.J. Wagner	80.0%	f f	Total FG-FGA 4-6 5-6 7-12 7-18 3-7	3-Ptr FG-FGA 0-1 1-2 1-4 1-8 0-1	FT-FTA 0-2 1-2 0-0 2-2 1-1	Re Off 1 1 1 0 0	bound Def 3 2 5 3 2	ds Tot 4 3 6 3 2	PF 3 2 0 0 2	8 12 15 17 7	1 0 1 3 2	0 2 2 1 3	0 3 1 0 0	3 1 1 1 1	19 21 36 36 32
## 03 44 01 02 21 04	kansas 76 • 1-0 Player Adou Thiero Zvonimir Ivisic Johnell Davis Boogie Fland D.J. Wagner Trevon Brazile	80.0%	f f g	Total FG-FGA 4-6 5-6 7-12 7-18 3-7 3-5	3-Ptr FG-FGA 0-1 1-2 1-4 1-8 0-1 0-0	FT-FTA 0-2 1-2 0-0 2-2 1-1 0-0	Re 0ff 1 1 1 0 0	bound Def 3 2 5 3 2 7	ds Tot 4 3 6 3 2 8	PF 3 2 0 0 2 2	8 12 15 17 7 6	1 0 1 3 2 1	0 2 2 1 3 1	0 3 1 0 0 0	3 1 1 1 1 2	19 21 36 36 32 23
## 03 44 01 02 21 04 09	kansas 76 • 1-0 Player Adou Thiero Zvonimir Ivisic Johnell Davis Boogie Fland D.J. Wagner Trevon Brazile Jonas Aidoo	80.0%	f f g	Total FG-FGA 4-6 5-6 7-12 7-18 3-7 3-5 1-2	3-Ptr FG-FGA 0-1 1-2 1-4 1-8 0-1 0-0 0-0	FT-FTA 0-2 1-2 0-0 2-2 1-1 0-0 0-0	Re Off 1 1 1 0 0 1 1	bound Def 3 2 5 3 2 7 2 7 2	ds Tot 4 3 6 3 2 8 3	PF 3 2 0 0 2 2 0	8 12 15 17 7 6 2	1 0 1 3 2 1 0	0 2 2 1 3 1 2	0 3 1 0 0 0 0	3 1 1 1 1 2 0	19 21 36 36 32 23 7
## 03 44 01 02 21 04 09 11	kansas 76 • 1-0 Player Adou Thiero Zvonimir Ivisic Johnell Davis Boogie Fland D.J. Wagner Trevon Brazile Jonas Aidoo Karter Knox	80.0%	f f g	Total FG-FGA 4-6 5-6 7-12 7-18 3-7 3-5 1-2 2-4	3-Ptr FG-FGA 0-1 1-2 1-4 1-8 0-1 0-0 0-0 1-3	FT-FTA 0-2 1-2 0-0 2-2 1-1 0-0 0-0 0-0	Re Off 1 1 1 0 0 1 1 1	bound Def 3 2 5 3 2 7 2 1	ds Tot 4 3 6 3 2 8 3 2 8 3 2	PF 3 2 0 0 2 2 0 1	8 12 15 17 7 6 2 5	1 0 1 3 2 1 0 0	0 2 1 3 1 2 0	0 3 1 0 0 0 0 0 0	3 1 1 1 2 0 1	19 21 36 32 23 7 11
## 03 44 01 02 21 04 09	kansas 76 • 1-0 Player Adou Thiero Zvonimir Ivisic Johnell Davis Boogie Fland D.J. Wagner Trevon Brazile Jonas Aidoo Karter Knox Billy Richmond III	80.0%	f f g	Total FG-FGA 4-6 5-6 7-12 7-18 3-7 3-5 1-2	3-Ptr FG-FGA 0-1 1-2 1-4 1-8 0-1 0-0 0-0	FT-FTA 0-2 1-2 0-0 2-2 1-1 0-0 0-0	Re Off 1 1 1 0 0 1 1 1 1 0	bound Def 3 2 5 3 2 7 2 7 2 1 2	ds <u>Tot</u> 4 3 6 3 2 8 3 2 2 2	PF 3 2 0 0 2 2 0	8 12 15 17 7 6 2	1 0 1 3 2 1 0	0 2 2 1 3 1 2	0 3 1 0 0 0 0	3 1 1 1 1 2 0	19 21 36 32 23 7 11
## 03 44 01 02 21 04 09 11	kansas 76 • 1-0 Player Adou Thiero Zvonimir Ivisic Johnell Davis Boogie Fland D.J. Wagner Trevon Brazile Jonas Aidoo Karter Knox Billy Richmond III Team	80.0%	f f g	Total FG-FGA 4-6 5-6 7-12 7-18 3-7 3-5 1-2 2-4 2-3	3-Ptr FG-FGA 0-1 1-2 1-4 1-8 0-1 0-0 0-0 1-3 0-0	FT-FTA 0-2 1-2 0-0 2-2 1-1 0-0 0-0 0-0 0-0	Re Off 1 1 1 0 0 1 1 1 1 0 0 0	bound Def 3 2 5 3 2 7 2 7 2 1 2 2 2	ds Tot 4 3 6 3 2 8 3 2 2 2 2 2	PF 3 2 0 0 2 2 0 1 1	8 12 15 17 7 6 2 5 4	1 0 1 3 2 1 0 0 2	0 2 1 3 1 2 0 1	0 3 1 0 0 0 0 0 0 1	3 1 1 1 2 0 1 1	19 21 36 32 23 7 11 15
## 03 44 01 02 21 04 09 11	kansas 76 • 1-0 Player Adou Thiero Zvonimir Ivisic Johnell Davis Boogie Fland D.J. Wagner Trevon Brazile Jonas Aidoo Karter Knox Billy Richmond III Team Totals		f g g	Total FG-FGA 4-6 5-6 7-12 7-18 3-7 3-5 1-2 2-4 2-4 2-3 34-63	3-Ptr FG-FGA 0-1 1-2 1-4 1-8 0-1 0-0 0-0 1-3 0-0 1-3 0-0 4-19	FT-FTA 0-2 1-2 0-0 2-2 1-1 0-0 0-0 0-0 0-0 0-0 4-7	Re Off 1 1 1 0 0 1 1 1 0 0 0 0 6	bound Def 3 2 5 3 2 7 2 1 2 2 29	ds Tot 4 3 6 3 2 8 3 2 2 2 35	PF 3 2 0 0 2 2 0 1 1 1	8 12 15 17 7 6 2 5	1 0 1 3 2 1 0 0	0 2 1 3 1 2 0	0 3 1 0 0 0 0 0 0	3 1 1 1 2 0 1 1 1 1	19 21 36 32 23 7 11 15 200
## 03 44 01 02 21 04 09 11	kansas 76 • 1-0 Player Adou Thiero Zvonimir Ivisic Johnell Davis Boogie Fland D.J. Wagner Trevon Brazile Jonas Aidoo Karter Knox Billy Richmond III Team Fo % 1st Half: 17-33	51.5%	f f g g g	Total FG-FGA 4-6 5-6 7-12 7-18 3-7 3-5 1-2 2-4 2-3 34-63 34-63	3-Ptr FG-FGA 0-1 1-2 1-4 1-8 0-1 0-0 0-0 1-3 0-0 4-19 -30 56.	FT-FTA 0-2 1-2 0-0 2-2 1-1 0-0 0-0 0-0 0-0 0-0 4-7 7% Ga	Re Off 1 1 1 1 0 0 1 1 1 0 0 0 6 mme:	boun <u>Def</u> 3 2 5 3 2 7 2 1 2 2 29 34-63	ds Tot 4 3 6 3 2 8 3 2 2 2 35	PF 3 2 0 0 2 2 0 1 1 1 1 4.0%	8 12 15 17 7 6 2 5 4	1 0 1 3 2 1 0 0 2	0 2 1 3 1 2 0 1	0 3 1 0 0 0 0 0 0 1	3 1 1 1 2 0 1 1 1	19 21 36 32 23 7 11 15 200 Deadba
## 03 44 01 02 21 04 09 11	kansas 76 • 1-0 Player Adou Thiero Zvonimir Ivisic Johnell Davis Boogie Fland D.J. Wagner Trevon Brazile Jonas Aidoo Karter Knox Billy Richmond III Team Totals		f f g g g z 1	Total FG-FGA 4-6 5-6 7-12 7-18 3-7 3-5 1-2 2-4 2-3 3-4-63 34-63 dt half: 17 rd half: 2	3-Ptr FG-FGA 0-1 1-2 1-4 1-4 1-8 0-1 0-0 0-0 1-3 0-0 4-19 	FT-FTA 0-2 1-2 0-0 2-2 1-1 0-0 0-0 0-0 0-0 4-7 7% Ga 0% Ga	Re Off 1 1 1 0 0 1 1 1 0 0 0 0 6	bound Def 3 2 5 3 2 7 2 1 2 2 29	ds Tot 4 3 6 3 2 8 3 2 2 2 35	PF 3 2 0 0 2 2 0 1 1 1	8 12 15 17 7 6 2 5 4	1 0 1 3 2 1 0 0 2	0 2 1 3 1 2 0 1	0 3 1 0 0 0 0 0 0 1	3 1 1 1 2 0 1 1 1	19 21 36 32 23 7 11 15 200

Score by periods	1st	2nd	Total		In	Off	2nd	Fast	
Lipscomb	28	32	60	Points LIPS	Paint	T/O 13	Chance	Break	
Arkansas	39	37	76	ARK	54	25	6	23	

Score tied - 5 times. Lead changed - 2 times.

Lipscomb 60 • 1-1

Last FG - LIPS 2nd-00:41, ARK 2nd-00:18. Largest lead - LIPS by 5 1st-10:01, ARK by 17 2nd-02:04. LIPS led for 05:25. ARK led for 30:50. Game was tied for 03:45.

	GAME 3	T	49	Troy #18/21 <b>A</b>	RKANSAS		27 <b>26</b>		2 9	4	9 5	65	5		
	ALL ANTHER T	V	Nov. 13	8, 2024	<ul> <li>Fayette</li> </ul>	evill	e, Ar	'k. •	Bud	Walt	on /	\ren	a S	20	<b>3</b>
Tro	oy 49 • 2-1											_			
			Total	3-Ptr		Re	bound	ds .							
##	Player		FG-FGA	FG-FGA	FT-FTA	Off	Def	Tot	PF	TP	Α	TO	Blk	Stl	Min
01	Thomas Dowd	f	1-4	1-4	0-0	2	5	7	0	3	1	1	0	2	27
04	Myles Rigsby	f	5-15	0-4	2-3	1	3	4	3	12	0	0	1	1	31
15	Jackson Fields	f	6-8	0-1	1-2	4	2	6	1	13	1	2	1	0	30
02	Marcus Rigsby Jr.	g	3-6	2-5	0-0	0	1	1	4	8	0	7	1	1	22
12	Tayton Conerway	g	1-11	0-3	0-0	1	1	2	5	2	6	4	1	3	28
00	Kerrington Kiel		0-0	0-0	0-0	0	2	2	0	0	0	1	0	0	8
03	Cooper Campbell		0-1	0-1	0-0	0	1	1	0	0	2	2	0	0	14
10	Jerrell Bellamy		4-7	0-0	1-2	1	1	2	2	9	0	0	1	0	10
11	Victor Valdes		0-1	0-1	0-0	0	3	3	1	0	2	6	0	1	17
33	Theo Seng		1-2	0-0	0-0	1	3	4	0	2	0	1	0	0	13
	Team					3	2	5							
_	Totals		21-55	3-19	4-7	13	24	37	16	49	12	24	5	8	200
	FG % 1st Half: 11-27 3FG % 1st Half: 3-11			)-28 35. )-8 0.			21-55 3-19		8.2% 5.8%						Deadball lebounds
	FT % 1st Half: 2-3			2-4 50.			4-7		7.1%						3,3

Arkansas 65 • 2-1

An	Cansas 65 • 2-1															
				Total	3-Ptr		Re	boun	ds							
##	Player			FG-FGA	FG-FGA	FT-FTA	Off	Def	Tot	PF	ТР	Α	то	Blk	Stl	Min
03	Adou Thiero		f	8-15	1-4	2-4	2	5	7	2	19	1	3	1	1	33
04	Trevon Brazile		f	2-4	0-1	0-0	2	3	5	0	4	0	0	2	2	9
01	Johnell Davis		g	3-9	1-4	0-0	1	4	5	3	7	0	1	0	0	32
02	Boogie Fland		g	3-7	2-3	4-8	0	0	0	0	12	7	4	0	3	33
21	D.J. Wagner		g	0-4	0-2	0-0	0	2	2	0	0	5	1	1	4	37
09	Jonas Aidoo			0-0	0-0	0-0	0	0	0	0	0	0	0	0	0	4
11	Karter Knox			0-5	0-2	0-0	2	0	2	2	0	0	1	0	1	15
24	Billy Richmond III			2-4	0-0	0-0	1	2	3	0	4	1	1	2	2	15
44	Zvonimir Ivisic			6-8	6-7	1-2	0	2	2	4	19	0	3	5	3	22
	Team						1	3	4							
	Totals			24-56	10-23	7-14	9	21	30	11	65	14	14	11	16	200
	FG % 1st Half: 10-34	29.4%	2	nd half: 1	.4-22 63	.6% Ga	me:	24-56	4	2.9%						Deadball
	3FG % 1st Half: 2-11	18.2%	2	nd half:	8-12 66	.7% Ga	me:	10-23	4	13.5%					F	Rebounds
	FT % 1st Half: 4-5	80.0%	2	nd half:	3-9 33	.3% Ga	me:	7-14	5	0.0%						3

Attendance: 19200

22	49
39	65
	_

Last FG - TROY 2nd-02:16, AR 2nd-01:17. Largest lead - TROY by 6 1st-13:58, AR by 17 2nd-04:05. TROY led for 16:21. AR led for 16:59. Game was tied for 06:40.



#### Arkansas 67 • 1-1

Ark	alisas 07 • 1-1														
			Total	3-Ptr		Re	boun	ds .							
##	Player		FG-FGA	FG-FGA	FT-FTA	Off	Def	Tot	PF	TP	Α	TO	Blk	Stl	Min
03	Adou Thiero	f	10-15	2-4	2-4	2	4	6	4	24	2	2	2	1	31
44	Zvonimir Ivisic	f	0-3	0-0	2-2	3	2	5	0	2	0	1	1	1	17
01	Johnell Davis	g	2-9	0-5	4-4	2	1	3	3	8	1	1	0	0	22
02	Boogie Fland	g	5-13	3-5	4-4	1	4	5	2	17	7	0	0	1	39
21	D.J. Wagner	g	4-10	0-3	0-0	0	4	4	3	8	1	3	1	1	38
04	Trevon Brazile		2-3	0-1	0-1	1	2	3	3	4	1	1	1	1	22
09	Jonas Aidoo		0-1	0-0	0-0	0	1	1	0	0	0	1	0	0	9
11	Karter Knox		0-3	0-2	0-0	1	3	4	2	0	1	1	0	0	10
24	Billy Richmond III		1-1	0-0	2-2	0	2	2	2	4	0	1	1	0	12
	Team					2	2	4							
	Totals		24-58	5-20	14-17	12	25	37	19	67	13	11	6	5	200
	FG % 1st Half: 11-30 36.7	% 2ı	nd half: 13	3-28 46.	.4% Ga	me:	24-58	4	1.4%						Deadball
	3FG % 1st Half: 2-12 16.75	% 2ı	nd half: 3	8-8 37	.5% Ga	me:	5-20	2	5.0%					1	Rebounds
	FT % 1st Half: 9-11 81.8	% 2ı	nd half:	5-6 83.	.3% Ga	me:	14-17	8	2.4%						2
Bay	lor 72 • 1-1														
Day	101 72 • 1-1		Total	3-Ptr			boun								
						i - 1		· ·				-			
##	Player		FG-FGA	FG-FGA	FT-FTA	Off	Def	Tot	PF	TP	A	TO	Blk	Stl	Min
15	Norchad Omier	f	7-10	0-1	1-2	3	9	12	4	15	1	0	0	0	29
17	Josh Ojianwuna	f	2-2	0-0	0-0	0	3	3	2	4	0	2	0	1	20
02	Jayden Nunn	g	6-13	4-7	0-0	2	0	2	1	16	0	1	0	3	35
03	Jeremy Roach	g	5-10	1-4	2-4	0	1	1	2	13	2	2	0	0	30
07	V.J. Edgecombe	g	3-12	1-7	4-6	2	6	8	2	11	5	1	1	1	36
01	Robert Wright		3-4	0-0	4-5	0	1	1	3	10	2	2	0	0	17
05	Jason Asemota		0-1	0-0	0-0	0	0	0	0	0	0	0	0	0	2
32	Jalen Celestine		1-6	1-5	0-0	2	3	5	2	3	2	0	0	1	31
	Team		27.50	7.04		0	0	0			4.0		-		200
	Totals		27-58	7-24	11-17	9	23	32	16	72	12	8	1	6	200
	FG % 1st Half: 16-32 50.09	% 2ı	nd half: 1:	-26 42	.3% Ga	me:	27-58	4	6.6%						Deadball
	3FG % 1st Half: 3-9 33.3					me:	7-24		9.2%					1	Rebounds 3
	FT % 1st Half: 7-9 77.8	% 21	nd half: 4	1-8 50.	.0% Ga	me:	11-17	6	4.7%						5
Offic	ials: Doug Sirmons, Bryon Jarrett, 1	Tony Pac	lilla												
	nical fouls: Arkansas-Billy Richmon	d III. Bay	lor-Jeremy	Roach.											
Atter	ndance: 10207														
Scor	e by periods	1st	2nd T	otal					In	Of	r <b>f</b>	2nd	Fa		
	insas	33		67			Point	s	Paint	T/		Chance			Bench
Bayl		42	-	72			ARK		28	10		10	1		8
Duyi	01	42	50				BAYL	JR	38	10	0	11	1	3	13
Last F	G - ARK 2nd-00:24, BAYLOR 2nd-02:33								Sci	ore tied	d - 3 tir	nes.			
	st lead - ARK None, BAYLOR by 11 1st-								Lei	ad char	nged -	0 time:	5.		
AKKI	ed for 00:00. BAYLOR led for 38:08. Ga	me was i	ied for 01:41										_		
	GAMF 4		77	Pacific			37	3	5	- 7	12	<b>1</b>			
			11	#20/24 M	RKANSA	c	44	4	7		91	7			
6		۶J					_		-						6
	Continued of	_	Nov. 1	3, 2024	<ul> <li>Fayett</li> </ul>	evill	e, A	rk. •	Bud	Walt	on /	\ren	a 👂	000	
_															
Pac	ific 72 • 3-3														
			Total	3-Ptr		Re	boun	ds .							
##	Player		FG-FGA	FG-FGA	FT-FTA	Off	Def	Tot	PF	TP	Α	TO	Blk	Stl	Min
	511 B I I		0.40							4.0		-		-	

##	Player		FG-FGA	FG-FGA	FT-FTA	Off	Def	Tot	PF	TP	Α	TO	Blk	Stl	Min
02	Elias Ralph	f	3-12	1-9	5-6	4	6	10	3	12	3	5	0	2	37
00	Jefferson Koulibaly	g	4-7	4-6	0-0	0	3	3	4	12	2	2	0	2	36
01	Lamar Washington	g	7-16	2-5	3-3	0	5	5	2	19	5	7	0	1	40
03	Petar Krivokapic	g	2-8	2-5	0-0	1	4	5	5	6	2	0	0	0	20
22	Elijah Fisher	g	8-10	3-4	4-4	0	0	0	3	23	2	1	0	2	40
07	Seth Jones		0-5	0-5	0-0	2	0	2	1	0	0	1	0	2	15
08	Kris Keinys		0-2	0-1	0-0	1	0	1	2	0	0	0	0	1	9
10	Jazz Gardner		0-0	0-0	0-0	0	0	0	0	0	0	0	0	0	3
	Team					0	2	2				1			
	Totals		24-60	12-35	12-13	8	20	28	20	72	14	17	0	10	200
	FG % 1st Half: 14-29	48.3%	2nd half: 10	0-31 32	.3% Ga	me:	24-60	4	40.0%						Deadball
	3FG % 1st Half: 8-18	44.4%	2nd half: 4	-17 23	.5% Ga	me:	12-35	3	4.3%					F	Rebounds
	FT % 1st Half: 1-2	50.0%	2nd half: 1	1-11 100.	.0% Ga	me:	12-13	9	2.3%						1,1

Arkansas 91 • 3-1

			Total	3-Ptr		Re	boun	ds							
##	Player		FG-FGA	FG-FGA	FT-FTA	Off	Def	Tot	PF	TP	Α	TO	Blk	Stl	Min
03	Adou Thiero	f	8-10	1-2	6-7	1	5	6	3	23	2	1	0	4	29
44	Zvonimir Ivisic	f	5-9	2-5	3-4	0	5	5	2	15	3	7	3	0	27
01	Johnell Davis	g	3-5	2-3	0-0	0	6	6	3	8	1	3	0	0	33
02	Boogie Fland	g	6-10	2-4	6-6	1	2	3	3	20	3	2	0	4	31
21	D.J. Wagner	g	5-9	2-4	2-3	1	3	4	0	14	5	1	0	2	35
11	Karter Knox		0-2	0-2	2-2	0	3	3	3	2	2	0	0	0	22
24	Billy Richmond III		4-7	0-1	1-3	0	3	3	0	9	1	1	0	0	23
	Team					0	0	0							
	Totals		31-52	9-21	20-25	3	27	30	14	91	17	15	3	10	200
	FG % 1st Half: 18-29 3FG % 1st Half: 6-12 FT % 1st Half: 2-2	50.0% 2	nd half:	3-9 33.	3% Ga	me:	31-52 9-21 20-25	4	9.6% 2.9% 0.0%						Deadball Rebounds 2,1

Officials: Marques Pettigrew,Courtney Green,Jeb Hartness Technical fouls: Pacific-None. Arkansas-None. Attendance: 19200

e by periods	1st	2nd	Total
:	37	35	72
5	44	47	91

Last FG - UOP 2nd-00:17, AR 2nd-00:34. Largest lead - UOP None, AR by 22 2nd-00:34. UOP led for 00:00. AR led for 39:02. Game was tied for 00:58.

Score tied - 0 times Lead changed - 0 times.



Litt	le Rock 67 • 3-3															
				Total	3-Ptr		Re	boun	ds							
##	Player			FG-FGA	FG-FGA	FT-FTA	Off	Def	Tot	PF	TP	Α	TO	Blk	Stl	Min
05	Mwani Wilkinson		f	5-14	2-8	6-6	3	2	5	5	18	1	2	0	2	37
21	Ante Beljan		f	2-6	0-0	6-10	1	3	4	4	10	2	2	0	1	31
32	Tuongthach Gatkek		f	0-1	0-0	0-0	0	0	0	0	0	0	0	0	0	5
03	Isaiah Lewis		g	5-14	2-5	1-2	1	5	6	4	13	1	6	0	2	29
11	Johnathan Lawson		g	5-14	2-8	3-3	3	9	12	3	15	5	3	1	2	40
00	Christian Hughes			3-5	0-1	0-0	3	2	5	1	6	2	1	0	0	30
10	Caleb Pennyfeather			1-3	0-0	1-2	0	1	1	1	3	2	1	0	0	12
12	Jordan Jefferson			1-2	0-0	0-0	0	1	1	1	2	0	2	0	0	15
13	Kristiyan Popov			0-0	0-0	0-0	0	0	0	0	0	0	0	0	0	1
	Team						2	0	2				2			
	Totals			22-59	6-22	17-23	13	23	36	19	67	13	19	1	7	200
	FG % 1st Half: 8-27	29.6%						22-59		7.3%						Deadball
	3FG % 1st Half: 1-11 FT % 1st Half: 7-8	9.1% 87.5%						6-22 17-23		.7.3% '3.9%					F	lebounds 0,1

#### Arkansas 79 • 4-1

			Total	3-Ptr		Re	boun	ds							
##	Player		FG-FGA	FG-FGA	FT-FTA	Off	Def	Tot	PF	ΤР	Α	TO	Blk	Stl	Min
03	Adou Thiero	f	7-9	0-1	9-10	2	6	8	4	23	0	5	2	6	29
44	Zvonimir Ivisic	f	3-5	1-3	3-4	0	3	3	4	10	0	3	2	1	25
01	Johnell Davis	g	1-5	0-3	0-0	1	2	3	2	2	2	2	0	2	31
02	Boogie Fland	g	6-11	3-5	6-7	1	3	4	3	21	7	4	0	3	38
21	D.J. Wagner	g	4-10	3-6	0-0	0	5	5	1	11	1	3	0	3	39
11	Karter Knox		2-11	0-6	2-4	0	4	4	2	6	1	2	0	0	18
24	Billy Richmond III		2-2	0-0	2-2	1	5	6	4	6	1	0	0	0	20
	Team					3	2	5							
	Totals		25-53	7-24	22-27	8	30	38	20	79	12	19	4	15	200
	FG % 1st Half: 18-31 3FG % 1st Half: 4-14 FT % 1st Half: 2-2	28.6% 2	nd half: 3	-10 30.	.0% Ga	me:	25-53 7-24 22-27	2	17.2% 29.2% 31.5%						Deadball Rebounds 1

Officials: Jason Deering, William Covington, Mike Nance Technical fouls: Little Rock-None. Arkansas-None. Attendance: 19200

Score by periods	1st	2nd	Total
Little Rock	24	43	67
Arkansas	42	37	79

Last FG - LR 0T2-00:45, AR 0T2-00:19.

CAME 7

Г

Largest lead - LR None, AR by 22 1st-03:46. LR led for 00:00. AR led for 48:53. Game was tied for 01:07.

	UMML I			90	#10/21	RKANSA	c	34		3	1	7	[]			
	CBS	7		Nov		4 • Kans				-	_	-	nter			2
Illi	nois 90 • 6-1			NOV.	20, 202	A Kalls	603 C	11,	wi0.				nuei		80	-
				Total	3-Ptr		Re	boun	ds							
##	Player			FG-FGA	FG-FGA	FT-FTA	Off	Def	Tot	PF	TP	А	то	Blk	Stl	Min
03	Ben Humrichous		f	3-4	3-4	0-0	1	1	2	4	9	1	0	0	1	29
13	Tomislav Ivisic		с	7-14	6-9	1-2	0	10	10	5	21	2	2	3	2	30
04	Kylan Boswell		g	6-10	1-4	5-7	1	4	5	2	18	6	3	1	1	31
22	Tre White		g	0-1	0-1	0-0	0	2	2	2	0	0	0	0	0	11
32	Kasparas Jakucionis		g	7-13	2-5	7-8	2	4	6	3	23	4	5	0	0	34
00	Carey Booth			0-0	0-0	0-0	0	0	0	0	0	0	0	0	0	1
02	Dra Gibbs-Lawhorn			2-3	1-2	0-0	0	1	1	0	5	0	0	0	0	13
07	Will Riley			2-9	1-5	0-1	0	0	0	0	5	2	0	0	1	30
15	Jake Davis			1-1	1-1	0-0	0	0	0	3	3	1	0	0	0	e
21	Morez Johnson Jr.			2-2	0-0	2-4	1	3	4	3	6	0	0	0	2	15
	Team						1	3	4				1			
	Totals			30-57	15-31	15-22	6	28	34	22	90	16	11	4	7	200
	FG % 1st Half: 16-29	55.2%					ime:	30-57		2.6%						Deadba
	3FG % 1st Half: 9-16	56.3%					ime:	15-31		8.4%					F	Reboun
	FT % 1st Half: 8-12	66.7%	21	nd half:	7-10 7	0.0% Ga	ime:	15-22	e	8.2%						5

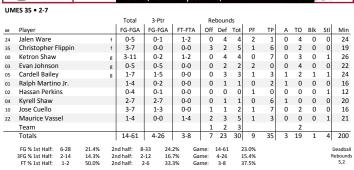
Arkansas 77 • 5-2

3 A 4 Zv 1 Jo	layer dou Thiero vonimir Ivisic			Total FG-FGA	3-Ptr FG-FGA	FT-FTA	Off	boun Def	Tot	PF	ТР	А	то	Blk	Stl	Min
3 A 4 Zv 1 Jo	dou Thiero		,		FG-FGA	FI-FIA		Dei	101	۲г	1 1 1					
a Zv 1 Jo									_					_		
ı Jo	vonimir luicic		f	7-13	0-2	12-21	1	5	6	3	26	1	2	0	1	35
	VUIIIIIIII IVISIC		f	5-9	3-6	0-0	2	4	6	3	13	0	2	2	2	22
	ohnell Davis		g	1-3	1-2	0-0	1	1	2	2	3	6	1	0	2	32
2 B	oogie Fland		g	2-12	0-3	4-5	0	4	4	4	8	1	2	0	0	25
ı D	J. Wagner		g	4-9	0-1	0-0	0	0	0	2	8	3	2	0	0	30
t Ti	revon Brazile			2-2	1-1	0-0	1	1	2	2	5	1	0	0	0	6
ə Jo	onas Aidoo			1-1	0-0	0-0	1	2	3	0	2	0	0	0	0	11
1 K	arter Knox			0-0	0-0	0-0	0	1	1	1	0	0	1	0	0	7
s Bi	illy Richmond III			6-9	0-2	0-1	2	2	4	3	12	0	1	0	2	32
Te	eam						2	1	3							
Т	otals			28-58	5-17	16-27	10	21	31	20	77	12	11	2	7	200
F	G % 1st Half: 12-27	44.4%	21	nd half: 16	5-31 51	.6% Ga	me:	28-58	4	8.3%						Deadball
3Fi	G % 1st Half: 0-7	0.0%	21	nd half: 5	-10 50.	.0% Ga	me:	5-17	2	9.4%					F	Rebounds
F	T % 1st Half: 10-15	66.7%	21	nd half: 6	-12 50.	.0% Ga	me:	16-27	5	9.3%						3,2

Pointe
Points Paint
ILLINI 28
AR 42

Last FG - ILLINI 2nd-01:16, AR 2nd-01:41. Largest lead - ILLINI by 17 1st-01:01, AR None. ILLINI led for 39:18. AR led for 00:00. Game was tied for 00:42.





35

<sup>35</sup> 109

- 16

#### Arkansas 109 • 5-1

dis

##

00

05

			Total	3-Ptr		Re	boun	ds .							
##	Player		FG-FGA	FG-FGA	FT-FTA	Off	Def	Tot	PF	TP	Α	то	Blk	Stl	Min
03	Adou Thiero	f	4-8	0-2	3-3	1	3	4	1	11	5	1	0	4	26
44	Zvonimir Ivisic	f	5-8	3-6	1-2	1	5	6	2	14	2	0	3	0	27
01	Johnell Davis	g	5-8	4-7	2-2	0	6	6	0	16	4	1	0	2	26
02	Boogie Fland	g	5-7	2-2	4-4	0	5	5	1	16	6	0	0	1	27
21	D.J. Wagner	g	5-11	3-7	0-0	1	5	6	0	13	3	0	0	2	25
04	Trevon Brazile		1-2	0-0	0-0	0	1	1	2	2	1	0	1	0	12
05	Casmir Chavis		1-3	0-0	0-0	0	1	1	0	2	0	1	0	0	6
08	Melo Sanchez		0-1	0-1	0-0	0	0	0	0	0	0	0	0	0	2
11	Karter Knox		8-14	3-8	2-2	1	5	6	2	21	1	0	1	0	24
14	Ayden Kelley		0-2	0-1	0-0	1	0	1	0	0	0	0	0	0	2
24	Billy Richmond III		6-8	0-0	2-4	3	6	9	2	14	1	1	0	0	21
25	Kareem Watkins		0-0	0-0	0-0	0	1	1	0	0	0	0	0	0	2
_	Team					1	2	3							
	Totals		40-72	15-34	14-17	9	40	49	10	109	23	4	5	9	200
	FG % 1st Half: 22-33				2% Ga	me:	40-72		5.6%						Deadball
	3FG % 1st Half: 7-13	53.8% 2	nd half: 8	-21 38.	1% Ga	me:	15-34	4	4.1%					F	lebounds
	FT % 1st Half: 9-11	81.8% 2	nd half:	5-6 83.	3% Ga	me:	14-17	8	2.4%						1

Officials: Matt Jarman.Ron Groover.Don Daily Technical fouls: UMES-None. Arkansas-None

Attendance: 19200

Sc

Score tied - 0 times

49 41

Lead changed - 0 times.

90 77 🛸

Score by periods	1st	2nd	Total		In	Off	2nd	Fast	
UMES	15	20	35	Points	Paint	T/O	Chance	Break	Be
Arkansas	60	49	109	UMES AR	28 48	0 31	10 15	5 18	1
Last FG - UMES OT-01:53, AR OT-02:25.					Sco	re tied - 0	) times.		
Largest lead - UMES None, AR by 75 OT-03:5					Lea	d change	d - 0 times.		

Last FG - UMES OT-01:53, AR 01-02:25. Largest lead - UMES None, AR by 75 OT-03:58.

UMES led for UU:UU. AR led for 4	4:44. Game was tied	TOP UU:16.					
GAME 8	Con.	76	rv/rv ARKANSAS Miami	32 4 40 3	14 76 33 73	73	
	5.85 P		Dec. 3, 2024 • Mia	mi, Fla.	• Watsco Center		

#### Arkansas 76 • 6-2

			Total	3-Ptr		Re	bound	ds .							
##	Player		FG-FGA	FG-FGA	FT-FTA	Off	Def	Tot	PF	TP	Α	TO	Blk	Stl	Min
03	Adou Thiero	f	3-10	0-2	1-3	1	3	4	0	7	4	1	0	0	37
04	Trevon Brazile	f	3-4	0-0	0-0	1	4	5	2	6	0	1	0	1	19
01	Johnell Davis	g	4-7	3-6	1-2	1	4	5	4	12	1	1	0	2	27
02	Boogie Fland	g	6-13	4-9	2-2	0	4	4	3	18	6	2	0	0	33
21	D.J. Wagner	g	6-12	1-2	1-2	0	2	2	0	14	5	1	0	2	36
09	Jonas Aidoo		2-5	0-0	0-0	0	2	2	0	4	0	0	0	1	12
11	Karter Knox		1-3	0-0	0-0	1	0	1	1	2	0	1	0	0	8
24	Billy Richmond III		1-3	0-0	0-0	1	1	2	2	2	0	1	0	1	14
44	Zvonimir Ivisic		4-5	3-4	0-0	1	1	2	2	11	1	2	2	0	14
	Team					3	3	6				1			
	Totals		30-62	11-23	5-9	9	24	33	14	76	17	11	2	7	200
	FG % 1st Half: 13-31 3FG % 1st Half: 3-9 FT % 1st Half: 3-4	33.3% 2	nd half: 8	-14 57.	.1% Ga		30-62 11-23 5-9	4	18.4% 17.8% 55.6%						Deadball lebounds 1

#### Miami (FL) 73 • 3-5

			Total	3-Ptr		Re	boun	ds							
##	Player		FG-FGA	FG-FGA	FT-FTA	Off	Def	Tot	PF	TP	А	то	Blk	Stl	Min
02	Brandon Johnson	1	2-7	1-5	0-1	1	2	3	1	5	4	1	1	0	34
01	Lynn Kidd		4-7	0-0	0-0	1	1	2	2	8	2	2	1	0	26
11	A.J. Staton-McCray	1	1-5	0-3	0-0	0	1	1	1	2	1	1	0	2	14
23	Austin Swartz	1	2-7	1-6	2-2	0	3	3	2	7	0	0	0	0	21
24	Nijel Pack	1	9-16	3-7	1-2	3	3	6	1	22	6	2	0	0	33
00	Matthew Cleveland		7-9	0-0	1-1	2	8	10	2	15	0	2	1	1	25
03	Jalil Bethea		0-1	0-1	0-0	0	2	2	1	0	1	0	0	0	9
05	Jalen Blackmon		4-7	4-7	0-0	1	2	3	2	12	0	3	0	0	20
10	Paul Djobet		0-1	0-0	2-2	0	1	1	0	2	0	0	1	0	18
	Team					0	2	2							
	Totals		29-60	9-29	6-8	8	25	33	12	73	14	11	4	3	200
	FG % 1st Half: 15-30 3FG % 1st Half: 4-13 FT % 1st Half: 6-7	30.8%	2nd half: 5	-16 31	3% Ga	me: me: me:	29-60 9-29 6-8	3	18.3% 11.0% 75.0%						Deadball tebounds 1,1

Officials: Eric Lewis, Clarence Armstrong, Ron Groover Technical fouls: Arkansas-None. Miami (FL)-None.

attendance. 0505									
Score by periods	1st	2nd	Total		In	Off	2nd	Fast	
Arkansas	32	44	76	Points	Paint	T/O	Chance	Break	B
Miami (FL)	40	33	73	AR UM	36 30	11 17	11 6	9 11	

Last FG - AR 2nd-00:54, UM 2nd-01:22. Largest lead - AR by 3 2nd-01:47, UM by 11 1st-07:33. AR led for 01:47. UM led for 36:15. Game was tied for 01:58.

Score tied - 2 times. Lead changed - 1 time.



			Total	3-Ptr		Re	boun	ds							
##	Player		FG-FGA	FG-FGA	FT-FTA	Off	Def	Tot	PF	ΤР	А	TO	Blk	Stl	Min
05	Raekwon Horton	f	2-4	0-1	2-2	2	3	5	1	6	2	1	0	1	33
06	Mo Njie	c	1-3	0-1	0-0	1	2	3	2	2	0	0	4	0	9
01	Primo Spears	g	8-19	3-6	0-0	0	0	0	3	19	2	3	0	1	37
03	Tai'Reon Joseph	g	2-6	0-2	0-0	0	2	2	1	4	0	1	0	3	21
04	Marcus Millender	g	6-14	3-9	3-3	1	1	2	0	18	2	1	0	1	36
02	Jaquan Scott		2-7	0-2	0-0	0	1	1	4	4	0	1	0	1	17
12	Damari Monsanto		1-2	1-2	0-0	0	4	4	2	3	1	0	0	0	19
15	Jonnivius Smith		2-3	0-0	0-0	0	4	4	4	4	0	1	0	1	22
88	Skylar Wicks		0-1	0-1	0-0	0	1	1	0	0	0	0	0	0	6
	Team					0	0	0				1			
	Totals		24-59	7-24	5-5	4	18	22	17	60	7	9	4	8	200
	FG % 1st Half: 13-31						24-59		0.7%						Deadball
	3FG % 1st Half: 4-12			-12 25			7-24		9.2%					F	ebounds 0.1
	FT % 1st Half: 2-2	100.0% 2	nd half: 3	8-3 100.	.U% Ga	me:	5-5	10	0.0%						0,1

#### Arkansas 75 • 7-2

UTSA 60 • 3-5

Ar	ansas /5 • /-2														
			Total	3-Ptr		Re	boun	ds .							
##	Player		FG-FGA	FG-FGA	FT-FTA	Off	Def	Tot	PF	ΤР	А	TO	Blk	Stl	Min
03	Adou Thiero	f	8-10	0-1	10-13	3	7	10	1	26	3	2	1	0	30
09	Jonas Aidoo	f	3-9	0-0	2-2	2	5	7	0	8	2	0	2	1	27
01	Johnell Davis	g	5-7	3-5	0-0	0	1	1	1	13	3	4	1	0	34
02	Boogie Fland	g	3-11	0-3	0-1	1	5	6	1	6	7	4	0	1	31
21	D.J. Wagner	g	3-7	1-3	0-0	1	5	6	2	7	0	3	0	1	33
04	Trevon Brazile		3-4	0-0	0-0	0	4	4	1	6	0	0	1	1	15
11	Karter Knox		2-4	1-3	2-3	0	2	2	0	7	0	1	0	1	19
24	Billy Richmond III		1-1	0-0	0-0	0	0	0	1	2	0	0	0	0	11
	Team					2	0	2				1			
	Totals		28-53	5-15	14-19	9	29	38	7	75	15	15	5	5	200
	FG % 1st Half: 10-26 3FG % 1st Half: 3-9 FT % 1st Half: 4-8	33.3%	2nd half:	2-6 33	3% Ga	me:	28-53 5-15 14-19	3	2.8% 3.3% 3.7%						Deadball Rebounds 1,2

Officials: Bharat Ramnanan, Steven Anderson, Doug Shows Technical fouls: UTSA-None. Arkansas-None. Attendance: 19200

core by periods	1st	2nd	Total		In	Off	2nd	Fast	
UTSA	32	28	60	Points UTSA	Paint	T/O	Chance	Break	
Arkansas	27	48	75	AR	22 40	12	13	13	

Score tied - 6 times. Lead changed - 4 times.

Last FG - UTSA 2nd-02:25, AR 2nd-01:17. Largest lead - UTSA by 8 1st-00:25, AR by 16 2nd-04:59. UTSA led for 05:43. AR led for 25:20. Game was tied for 08:57.

	CAME 11	<b>2</b>		UCA			28	2	9	5	7 F			à.,	
	GAME II	Alternation.	57				20	_		J	1	<b>X</b> 7	/	-	
4	die earn in		JI	RV/RV AF	RANSAS		46	3	6	8	2	U/			
	ALL ALLAN T		Dec. 14,	2024 • N	orth Litt	e Ro	ck, A	rk. •	Simn	ions l	Bank	Are	na	20	3
Cen	itral Arkansas 57 • 2	-8													
			Total	3-Ptr		Re	bound	ls							
##	Player		FG-FGA	FG-FGA	FT-FTA	Off	Def	Tot	PF	ΤР	Α	то	Blk	Stl	Min
00	Ubong Abasi Etim	f	0-0	0-0	0-0	0	1	1	0	0	0	0	0	1	16
03	Brayden Fagbemi	g	3-11	2-5	1-2	2	0	2	0	9	2	2	0	3	34
13	Ben Fox	g	2-7	2-6	6-8	0	2	2	2	12	0	0	0	0	30
25	Elias Cato	g	4-11	0-5	7-8	0	2	2	3	15	0	1	1	0	33
32	Layne Taylor	g	5-13	3-8	0-0	0	3	3	1	13	3	2	0	0	36
04	Nehemiah Turner		0-1	0-0	0-0	0	1	1	1	0	1	1	0	0	8
10	Owen Derhmann		0-0	0-0	0-0	0	0	0	0	0	0	0	0	0	1
15	Michael Evbagharu	I	2-6	0-1	0-0	1	4	5	1	4	2	0	0	0	18
17	Ethan Thomas		0-0	0-0	0-0	0	0	0	0	0	0	0	0	0	1
23	Diogo Seixas		0-0	0-0	0-0	0	1	1	0	0	0	1	0	0	6
24	Cole McCormick		2-5	0-3	0-0	0	1	1	1	4	0	1	0	2	17
	Team					3	1	4				1			
	Totals		18-54	7-28	14-18	6	16	22	9	57	8	9	1	6	200
	FG % 1st Half: 9-27 3FG % 1st Half: 3-15 FT % 1st Half: 7-8	20.0% 2	nd half: 4	-27 33. -13 30. -10 70.	8% Gai	me:	18-54 7-28 14-18	2	3.3% 5.0% 7.8%						Deadball ebound: 1

Arkansas 82 • 9-2

					Total	3-Ptr		Re	boun	ds							
*#	Player				FG-FGA	FG-FGA	FT-FTA	Off	Def	Tot	PF	TP	Α	то	Blk	Stl	Min
04	Trevon Brazil	le		f	4-6	0-1	3-4	3	4	7	3	11	1	3	5	0	21
09	Jonas Aidoo			f	6-6	0-0	1-2	0	4	4	1	13	0	0	2	0	25
01	Johnell Davis			g	4-7	3-6	0-0	0	1	1	1	11	1	1	0	0	30
02	Boogie Fland			g	7-11	2-4	0-0	0	5	5	2	16	9	1	0	5	34
21	D.J. Wagner			g	5-9	3-4	0-0	0	1	1	2	13	6	3	0	0	30
00	Jaden Karule	twa			0-0	0-0	0-0	0	0	0	0	0	0	0	0	0	1
08	Melo Sanche	z			0-0	0-0	0-0	0	0	0	0	0	0	0	0	0	1
11	Karter Knox				5-8	1-2	3-3	1	3	4	1	14	3	2	0	0	22
24	Billy Richmor	nd III			2-4	0-0	0-0	3	2	5	3	4	1	1	0	0	19
25	Kareem Wat	kins			0-0	0-0	0-0	0	0	0	0	0	0	0	0	0	2
14	Zvonimir Ivis	ic			0-4	0-3	0-0	0	6	6	0	0	2	1	2	0	15
	Team							0	3	3							
	Totals				33-55	9-20	7-9	7	29	36	13	82	23	12	9	5	200
	FG % 1st Half:	19-28	67.9%	21	nd half: 14	4-27 51	.9% Ga	me:	33-55	6	0.0%						Deadball
	3FG % 1st Half:	5-11	45.5%	21	nd half:	4-9 44	.4% Ga	me:	9-20	4	5.0%					F	Rebound
	FT % 1st Half:	3-3	100.0%	21	nd half: 4	4-6 66	.7% Ga	me:	7-9	7	7.8%						1,4

re by periods	1st	2nd	Total		In	Off	2nd	Fast	
Central Arkansas	28	29	57	Points	Paint	T/O	Chance	Break	
Arkansas	46	36	82	UCA AR	18 44	9 11	8 11	21	

Last FG - UCA 2nd-00:29, AR 2nd-04:44. Largest lead - UCA None, AR by 31 2nd-10:34. UCA led for 00:00. AR led for 39:38. Game was tied for 00:22.



			Total	3-Ptr		Re	boun	ds							
	Player		FG-FGA	FG-FGA	FT-FTA	Off	Def	Tot	PF	TP	А	то	Blk	Stl	Min
01	Danny Wolf	f	6-11	0-2	2-3	2	7	9	3	14	9	3	0	0	33
50	Vladislav Goldin	с	7-9	0-0	3-5	1	8	9	2	17	1	1	2	0	28
03	Tre Donaldson	g	3-7	1-3	2-4	0	2	2	3	9	3	4	0	3	32
04	Nimari Burnett	g	4-8	1-3	1-2	2	1	3	4	10	0	3	0	0	25
11	Roddy Gayle Jr.	g	6-13	0-2	1-2	0	3	3	2	13	2	3	0	2	29
10	Justin Pippen		1-1	1-1	0-0	0	0	0	1	3	0	0	0	0	3
15	Rubin Jones		1-3	0-1	0-0	0	1	1	0	2	3	1	0	2	19
24	Sam Walters		2-2	2-2	0-0	0	0	0	1	6	0	0	0	0	14
42	Will Tschetter		4-5	3-4	2-2	0	0	0	3	13	0	2	0	0	17
	Team					3	2	5							
	Totals		34-59	8-18	11-18	8	24	32	19	87	18	17	2	7	200
	FG % 1st Half: 19-31 3FG % 1st Half: 7-12 FT % 1st Half: 4-5	58.3% 2	nd half: 1	-6 16	7% Ga	me:	34-59 8-18 11-18	4	57.6% 14.4% 51.1%						Deadball Rebounds 2

#### Arkansas 89 • 8-2

			Total	3-Ptr		Re	boun	ds							
##	Player		FG-FGA	FG-FGA	FT-FTA	Off	Def	Tot	PF	TP	А	TO	Blk	Stl	Min
03	Adou Thiero	f	6-9	1-2	0-0	2	2	4	1	13	0	2	0	1	22
09	Jonas Aidoo	f	3-6	0-0	5-8	3	4	7	3	11	0	2	2	2	26
01	Johnell Davis	g	2-8	1-4	1-1	0	4	4	3	6	1	2	0	0	31
02	Boogie Fland	g	6-18	2-7	6-6	0	1	1	0	20	7	2	0	2	37
21	D.J. Wagner	g	7-12	2-3	0-0	2	1	3	3	16	5	2	0	0	35
04	Trevon Brazile		6-8	1-3	2-6	1	5	6	4	15	1	1	1	3	26
11	Karter Knox		2-2	1-1	0-1	0	3	3	1	5	0	0	0	0	13
24	Billy Richmond III		0-0	0-0	0-0	0	0	0	0	0	0	0	0	0	1
44	Zvonimir Ivisic		1-3	1-3	0-0	0	1	1	2	3	2	2	0	0	9
	Team					4	1	5				1			
	Totals		33-66	9-23	14-22	12	22	34	17	89	16	14	3	8	200
	FG % 1st Half: 17-33 3FG % 1st Half: 4-11 FT % 1st Half: 7-8	36.4%	2nd half: 5	-12 41	.7% Ga	me:	33-66 9-23 14-22	1	0.0% 9.1% 53.6%						Deadball Rebounds 5

Officials: Owen Shortt, Paul Szelc, Keith Kimble Technical fouls: Michigan-Will Tschetter. Arkansas-D.J. Wagner. Attendance: 14846

Score by periods Michigan Arkansas 
 1st
 2nd
 Total

 49
 38
 87

 45
 44
 89

Last FG - MICH 2nd-01:28, AR 2nd-03:01. Largest lead - MICH by 15 1st-08:58, AR by 18 2nd-10:15. MICH led for 15:18. AR led for 21:22. Game was tied for 03:20.

GAME 12	<b>66</b> Dec. 2	North Carolina A&T RV/RV ARKANSAS 1, 2024 • Fayettevill	31 <mark>54</mark> le, Ark	36 <mark>41</mark> . • Bu	67 <mark>95</mark> Id Walton	<b>95</b> Arena	
N.C. A&T 67 • 3-10							

			Total	3-Ptr		Re	boun	ds							
**	Player		FG-FGA	FG-FGA	FT-FTA	Off	Def	Tot	PF	TP	Α	то	Blk	Stl	Min
16	Nikolaos Chitikoudis	f	2-2	0-0	1-2	3	3	6	1	5	0	1	0	1	12
01	Ryan Forrest	g	8-28	1-5	2-6	3	5	8	2	19	3	1	0	1	35
03	Camian Shell	g	2-4	0-0	0-1	4	1	5	2	4	1	0	0	1	36
05	Jahnathan Lamothe	g	2-11	0-4	0-0	1	5	6	3	4	0	2	0	0	34
07	Landon Glasper	g	7-21	2-11	0-0	0	1	1	0	16	3	2	0	1	34
11	Jordan Martin		0-1	0-0	0-0	0	0	0	0	0	0	0	0	0	2
13	Jason Murphy		3-3	0-0	0-0	3	1	4	1	6	0	1	0	0	11
15	Jalal McKie		2-3	1-2	4-6	0	1	1	0	9	0	0	0	0	16
20	Chanler Montgomery		0-0	0-0	0-0	0	0	0	0	0	0	0	0	0	1
31	Efstratios Kalliontz		1-2	0-0	0-0	2	1	3	4	2	0	1	1	1	18
33	Julius Reese		0-0	0-0	2-2	0	1	1	0	2	0	0	0	0	1
	Team					1	5	6							
	Totals		27-75	4-22	9-17	17	24	41	13	67	7	8	1	5	200
	FG % 1st Half: 11-31 35.5%	21	nd half: 16	5-44 36.	.4% Ga	me:	27-75		6.0%						Deadball
	3FG % 1st Half: 3-11 27.3%					me:	4-22		.8.2%					F	lebounds
	FT % 1st Half: 6-13 46.2%	21	nd half: 3	8-4 75.	.0% Ga	me:	9-17	5	2.9%						6,1

Arkansas 95 • 10-2

			Total	3-Ptr		Re	boun	ds							
**	Player		FG-FGA	FG-FGA	FT-FTA	Off	Def	Tot	PF	TP	Α	то	Blk	Stl	Min
03	Adou Thiero	f	5-8	1-1	3-4	2	2	4	2	14	0	0	1	0	19
09	Jonas Aidoo	f	7-13	0-1	3-3	5	6	11	0	17	2	1	3	1	22
11	Karter Knox	f	3-9	1-5	4-4	0	4	4	2	11	2	0	1	0	23
02	Boogie Fland	g	5-10	1-6	1-1	0	3	3	1	12	11	2	0	1	36
21	D.J. Wagner	g	3-8	2-5	2-2	0	4	4	1	10	3	1	0	0	36
00	Jaden Karuletwa		0-1	0-0	0-0	0	0	0	1	0	0	0	0	0	2
04	Trevon Brazile		5-6	1-2	0-0	3	6	9	2	11	3	1	3	0	27
14	Ayden Kelley		1-1	0-0	0-0	0	0	0	0	2	0	0	0	0	2
24	Billy Richmond III		4-6	0-0	2-5	1	4	5	3	10	3	1	1	2	19
25	Kareem Watkins		0-0	0-0	0-0	0	0	0	0	0	1	0	0	0	1
44	Zvonimir Ivisic		4-12	0-4	0-0	2	1	3	4	8	1	0	0	0	13
	Team					1	3	4							
	Totals		37-74	6-24	15-19	14	33	47	16	95	26	6	9	4	200
	FG % 1st Half: 21-40 3FG % 1st Half: 3-12 FT % 1st Half: 9-10	25.0%	2nd half: 3	3-12 25	.0% Ga	me:	37-74 6-24 15-19	2	0.0% 5.0% 8.9%						Deadball Rebounds 2
	ials: Chris Ford, Mike Nar														

Technical fouls: N.C. A&T-None. Arkansas-None. Attendance: 19200

1st	2nd	Total		In	Off	2nd	Fast	
31	36	67	Points	Paint	T/O	Chance	Break	В
54	41	95	AR	40	12	12	18	
	31	31 36	31 36 <b>67</b>	31 36 67 Points 54 41 95 NCA&T	31 36 67 Points Paint NCA&T 40	31         36         67         Points         Paint         T/O           54         41         95         NCA&T         40         6	31         36         67         Points         Paint         T/O         Chance           54         41         95         NCA&T         40         6         12	31         36         67         Points         Paint         T/O         Chance         Break           54         41         05         NCA&T         40         6         12         18

Last FG - NCA&T 2nd-00:37, AR 2nd-00:53. Largest lead - NCA&T None, AR by 37 2nd-09:14. NCA&T led for 00:00. AR led for 39:48. Game was tied for 00:12.

Lead changed - 0 times.

 Off
 2nd
 Fast

 T/O
 Chance
 Break

 17
 9
 4

 21
 12
 10

Score tied - 2 times. Lead changed - 4 times.

Bench 24 23

In Paint 46 42

Points MICH AR



#### Oakland 62 • 4-10 Total 3-Ptr Rebounds Player DQ Cole FG-FGA FG-FGA FT-FTA Off Def Tot PF TP A TO Blk Stl Min ## 10 4-7 1-4 0-0 2 1 3 1 9 2 2 1 2 34 12 Tuburu Naivalurua 9-15 0-0 0-0 2 7 9 2 18 0 1 0 0 37 23 Allen David Mukeba 7-13 0-0 3-6 5 6 0 4 17 2 2 5 1 2 0 32 1 Malcolm Christie 1-10 1-8 3-4 0 0 1 6 0 0 30 06 g 1-5 0-1 07 Isaiah Jones 0-3 4-6 2 3 5 0 3 6 0 0 1 1 0 0 0 20 0-0 0 0 0 00 Nassim Mashhour 0-0 0 0 5 Jaylen Jones Jeremiah Bembry 1-4 1-3 01 0-0 2-2 0 0 0 0 3 0 1 1 0 2 0 18 4 0-0 0-0 0 0 0 0 0 02 3 9 Jayson Woodrich 0-1 0-1 0-0 0 0 0 1 0 0 0 0 0 11 13 Warren Marshall IV 0-0 0-0 0-0 0-0 0-0 0 0 0 0 0 0 0 0 0 0 0 0 0 1 0-0 Deng Majak 0 0 22 1 1 0 1 5 25 Cooper Craggs 0-1 0-1 0-0 0 0 0 0 0 0 1 0 6 Team 24-60 2-17 12-18 28 13 62 9 13 3 6 200 Totals 11 17 FG % 1st Half: 16-29 3FG % 1st Half: 1-5 FT % 1st Half: 6-8 55.2% 20.0% 75.0% 2nd half: 8-31 25.8% 2nd half: 1-12 8.3% 2nd half: 6-10 60.0% Game: 24-60 Game: 2-17 Game: 12-18 Deadball Rebound: 3,1 40.0% 40.0% 11.8% 66.7%

39 23

42 50

62 92

92

Score tied - 7 times. Lead changed - 7 times.

Deadball Rebounds 4

#### Arkansas 92 • 11-2

AII	ansas 52 • 11-2														
			Total	3-Ptr		Re	boun	ds .							
88	Player		FG-FGA	FG-FGA	FT-FTA	Off	Def	Tot	PF	TP	Α	то	Blk	Stl	Min
03	Adou Thiero	f	7-11	0-1	6-6	1	5	6	3	20	6	3	2	3	30
09	Jonas Aidoo	f	3-4	0-0	0-0	0	2	2	1	6	0	1	1	1	16
11	Karter Knox	f	6-8	3-5	2-2	0	3	3	1	17	2	1	0	1	28
02	Boogie Fland	g	9-16	5-8	1-2	0	2	2	0	24	6	0	0	0	36
21	D.J. Wagner	g	3-7	2-5	0-0	1	4	5	2	8	2	2	0	2	35
04	Trevon Brazile		4-7	0-2	1-2	2	6	8	3	9	1	3	6	0	25
24	Billy Richmond III		3-4	0-0	2-2	1	3	4	3	8	4	2	0	1	23
44	Zvonimir Ivisic		0-1	0-1	0-0	0	2	2	2	0	0	1	1	0	7
	Team					1	0	1							
	Totals		35-58	10-22	12-14	6	27	33	15	92	21	13	10	8	200
	FG % 1st Half: 16-28	57.1% 2	nd half: 19	9-30 63.	3% Ga	me:	35-58	e	0.3%						Deadball
	3FG % 1st Half: 3-9						10-22		15.5%					1	Rebounds
	FT % 1st Half: 7-8	87.5% 2	nd half:	5-6 83.	3% Ga	me:	12-14	8	85.7%						1,1

Officials: Josue Nieves, Vladimir Toyard-Tadal, Chuck Jones Technical fouls: Oakland-None, Arkansas-None

Attendance: 19200

re by periods	1st	2nd	Total		In	Off	2nd	Fast
akland	39	23	62	Points	Paint	T/O	Chance	Break
kansas	42	50	92	OAK AR	42 38	11 21	2	10 28

Last FG - OAK 2nd-02:55, AR 2nd-00:26. Largest lead - OAK by 2 1st-19:08, AR by 30 2nd-00:26. OAK led for 01:45. AR led for 32:31. Game was tied for 05:44.

	GAME 15	Ole		73	#23/22 () RV/RV AF	lle Miss R <mark>kansas</mark>		33 33		10 13		73 16	66	j		
_		Tues	4	Jan. 8	, 2025 •	<ul> <li>Fayette</li> </ul>	eville	e, Ar	k. •	Bud	Walt	on A	rena	1	20	3
Ole	e Miss 73 • 13-2,2-0 S	SEC														
				Total	3-Ptr		Re	bound	ds							
##	Player			FG-FGA	FG-FGA	FT-FTA	Off	Def	Tot	PF	ΤР	Α	TO	Blk	Stl	Min
00	Malik Dia		f	7-12	2-4	5-9	1	7	8	4	21	1	0	1	0	28
03	Sean Pedulla		g	4-8	3-4	5-7	1	0	1	4	16	3	0	0	1	35
07	Davon Barnes		g	2-3	1-1	0-0	0	0	0	1	5	0	1	0	0	19
11	Matthew Murrell		g	3-7	2-5	1-2	0	4	4	2	9	0	0	0	1	28
14	Dre Davis		g	2-4	0-2	6-8	2	5	7	3	10	1	1	0	1	19
04	Jaemyn Brakefield			1-4	0-1	1-2	2	4	6	5	3	2	0	0	0	22
05	Jaylen Murray			2-9	0-4	0-0	0	6	6	2	4	6	2	0	2	34
08	Eduardo Klafke			2-3	1-2	0-0	0	2	2	0	5	0	0	0	0	11
10	John Bol			0-0	0-0	0-0	0	0	0	0	0	0	0	1	0	4
	Team						0	2	2				1			
	Totals			23-50	9-23	18-28	6	30	36	21	73	13	5	2	5	200

# 3FG % 1st Half: 4-12 FT % 1st Half: 7-11 Arkansas 66 • 11-4,0-2 SEC

FG % 1st Half: 11-27

				Total	3-Ptr		Re	boun	ds							
##	Player			FG-FGA	FG-FGA	FT-FTA	Off	Def	Tot	PF	TP	А	TO	Blk	Stl	Min
03	Adou Thiero		f	7-12	0-0	3-5	4	5	9	3	17	2	1	1	2	28
09	Jonas Aidoo		f	0-0	0-0	2-3	1	4	5	2	2	0	2	1	0	17
11	Karter Knox		f	1-2	1-2	1-2	0	1	1	2	4	1	1	1	0	18
02	Boogie Fland		g	5-20	1-8	3-5	1	5	6	1	14	5	0	0	0	36
21	D.J. Wagner		g	4-13	0-5	3-3	0	2	2	2	11	0	1	0	0	39
01	Johnell Davis			4-9	3-7	4-4	0	3	3	4	15	1	0	0	0	30
04	Trevon Brazile			1-1	0-0	1-2	2	5	7	1	3	2	0	1	0	21
24	Billy Richmond III			0-0	0-0	0-0	0	0	0	2	0	1	1	0	0	7
44	Zvonimir Ivisic			0-2	0-1	0-0	0	1	1	1	0	0	0	0	0	4
	Team						0	1	1							
	Totals			22-59	5-23	17-24	8	27	35	18	66	12	6	4	2	200
	FG % 1st Half: 13-30	43.3%	2	nd half: 9	-29 31	0% Ga	me:	22-59	3	7.3%						Deadball
	3FG % 1st Half: 4-12	33.3%	2	nd half: 1	-11 9.	1% Ga	me:	5-23	2	1.7%					F	Rebound
	FT % 1st Half: 3-7	42.9%	2	nd half: 14	-17 82.	4% Ga	me:	17-24	7	0.8%						6

52.2% 45.5%

64.7%

2nd half: 12-23

2nd half:

2nd half:

5-11 11-17

40.7%

33.3%

63.6%

Game: 23-50 Game: 9-23 Game: 18-28

46.0%

39.1% 64.3%

1st	2nd	Total		In	Off	2nd	Fast
33	40	73	Points	Paint	T/O	Chance	Break
33	33	66	OM AR	26 28	4	7 11	8
				22 22 66 OM	22 22 66 OM 26	22 22 66 OM 26 4	22 22 66 OM 26 4 7

Last FG - OM 2nd-01:10, AR 2nd-00:21. Largest lead - OM by 11 2nd-08:31, AR by 9 1st-16:19. OM led for 19:09. AR led for 18:06. Game was tied for 02:45.



Pohounde

Total 2 Dtr

#### Arkansas 52 • 11-3,0-1 SEC

01

04

24

44

Johnell Davis

Trevon Brazile

Zvonimir Ivisic

Team

Totals

Attendance: 19200

Score by periods Florida

Arkansas

Billy Richmond III

FG % 1st Half: 9-31 3FG % 1st Half: 1-6 FT % 1st Half: 6-8

Officials: Rob Rorke, Chuck Jones, Joe Lindsay Technical fouls: Florida-None. Arkansas-None

				Total	3-Ptr			ouno	ds .							
##	Player			FG-FGA	FG-FGA	FT-FTA		Def	Tot	PF	TP	Α	то	Blk	Stl	Min
03	Adou Thiero		f	3-7	0-2	0-4	0	5	5	4	6	3	2	2	2	25
09	Jonas Aidoo		f	2-3	0-1	0-2	0	5	5	2	4	0	1	3	2	29
11	Karter Knox		f	2-4	2-4	0-0	0	0	0	2	6	0	2	1	0	17
)2	Boogie Fland		g	5-15	2-9	0-0	3	0	3	2	12	3	1	0	3	35
21	D.J. Wagner		g	6-12	1-5 0-4	4-5	0	2	2	2	17	3	4	0	0	36 25
)1	Johnell Davis Trevon Brazile			0-4		0-0	0	2	2	4	0	0	1	0	0	
04				0-2	0-2	2-2 0-0	1	2	2	4	2	0	1	1	1	13 10
24 44	Billy Richmond III Zvonimir Ivisic			1-4	1-2	0-0	1	2	2	1	2	0	2	3	0	10
4	Team			1-2	1-2	0-0	3	2	5	1	5	0	2	5	0	10
	Totals			20-53	6-29	6-13	9	20	29	19	52	9	15	10	8	200
	FG % 1st Half: 10-24 3FG % 1st Half: 4-12 FT % 1st Half: 3-8	41.7 33.3 37.5	% 2	nd half: 2	)-29 34. -17 11. 3-5 60.	8% Ga	me:	0-53 6-29 6-13	2	7.7% 0.7% 6.2%						Deadba ebound 4
Ten	nessee 76 • 14-0,1-0	D SEC		Total	3-Ptr		Reb	ound	ds							
811	Player			FG-FGA	FG-FGA	FT-FTA	Off	Def	Tot	PF	TP	Α	то	Blk	Stl	Min
)7	Igor Milicic Jr.		f	4-11	2-5	3-5	6	12	18	3	13	5	4	1	1	36
34	Felix Okpara		с	4-8	0-0	2-2	3	1	4	3	10	0	0	0	0	23
)2	Chaz Lanier		g	10-20	5-9	4-4	0	2	2	2	29	0	1	0	0	36
)5	Zakai Zeigler		g	4-11	2-5	2-2	2	3	5	1	12	7	2	0	3	37
15	Jahmai Mashack		g	1-4	0-0	1-2	0	3	3	3	3	3	0	0	3	22
)3	Bishop Boswell			0-0	0-0	0-0	0	0	0	0	0	0	1	0	0	1
08	Darlinstone Dubar			0-3	0-1	0-0	1	1	2	0	0	1	1	0	0	9
1	Jordan Gainey			3-10	1-6	0-0	3	2	5	1	7	2	3	0	3	25
2	Cade Phillips			1-2	0-0	0-0	4	2	6	3	2	0	0	0	0	11
	Team						5	1	6				1			
	Totals			27-69	10-26	12-15	24	27	51	16	76	18	13	1	10	200
	FG % 1st Half: 15-37	40.5	% 2	nd half: 12	2-32 37	5% Ga	me: 2	7-69	3	9.1%						Deadba
	3FG % 1st Half: 5-14 FT % 1st Half: 7-8	35.7 87.5	%2 %2	nd half: 5 nd half: !	-12 41. 5-7 71.	.7% Ga	me: 1	0-26 2-15		8.5% 0.0%						ebound 1
ech tter	ials: Wil Howard,Courtne nical fouls: Arkansas-Non ndance: 21678				otal					In	0	ff	2nd	Fa	st	
iech itter Scor	nical fouls: Arkansas-Non		1st 27 42	2nd T 25	otal 52 76			Point: AR UT	s	In Paint 22 26	0' T/ 6	0	2nd Chance 10 16	Fa Bre	eak B	Bench 7 9
Fech Atter Arka Arka Tenr ast F arge	nical fouls: Arkansas-Non ndance: 21678 <b>re by periods</b> ansas	e. Tennes	1st 27 42	2nd T 25 34	52			AR	s	Paint 22 26 Sc	т/	0 1 3 d - 3 tir	Chance 10 16 nes.	Bre	eak B	7
Fech Atter Arka Arka Tenr ast F arge	nical fouls: Arkansas-Non ndance: 21678 e <b>by periods</b> ansas nessee ::G - AR 2nd-00:33, UT 2nd-00 st lead - AR by 3 1st-16-13, L	e. Tennes	1st 27 42	2nd T 25 34	52	rida		AR		Paint 22 26 Sc	T/ 6 1: core tiee ead chai	0 1 3 d - 3 tir	Chance 10 16 nes.	Bre	eak B	7
Fech Atter Atter Arka Tenr Last F Large	nical fouls: Arkansas-Non ndance: 21678 <b>'e by periods</b> Insas nessee :G - AR 2nd-00:33, UT 2nd-0 st lead - AR by 3 1st-16:13, L d for 03:09. UT led for 34:00	e. Tennes	1st 27 42	2nd T 25 34	52 76 #8/8 Flo	rida RKANSAS		AR UT	3 4	Paint 22 26 Sc	T/ 6 1: core tiec ead char	0 3 1 - 3 tir nged	Chance 10 16 nes.	Bre	eak B	7
Fech Atter Arka Arka Tenr ast F arge	nical fouls: Arkansas-Non ndance: 21678 <b>'e by periods</b> Insas nessee :G - AR 2nd-00:33, UT 2nd-0 st lead - AR by 3 1st-16:13, L d for 03:09. UT led for 34:00	e. Tennes	1st 27 42	2nd T 25 34 r 02:51.	52 76 #8/8 Flo RV/RV Af	RKANSAS		ar ut 28 35	; 4 ; 3	Paint 22 26 Sc Le	T/ 6 1: core tiee ead chai	0 1 3 d - 3 tir nged 71 3	times.	Bre 8 1 1	eak B	7
ech Atter Arka Fenr ast F arge R lei	nical fouls: Arkansas-Non ndance: 21678 <b>te by periods</b> Instas <b>ressee</b> <b>resse</b> <b>resse</b> <b>resse</b> <b>resse</b> <b>resse</b> <b>resse</b> <b>resse</b> <b>resse</b> <b>resse</b> <b>resse</b> <b>resse</b> <b>resse</b> <b>resse</b> <b>resse</b> <b>resse</b> <b>resse</b> <b>resse</b> <b>resse</b> <b>resse</b> <b>resse</b> <b>resse</b> <b>resse</b> <b>resse</b> <b>resse</b> <b>resse</b> <b>resse</b> <b>resse</b> <b>resse</b> <b>resse</b> <b>resse</b> <b>resse</b> <b>resse</b> <b>resse</b> <b>resse</b> <b>resse</b> <b>resse</b> <b>resse</b> <b>resse</b> <b>resse</b> <b>resse</b> <b>resse</b> <b>resse</b> <b>resse</b> <b>resse</b> <b>resse</b> <b>resse</b> <b>resse</b> <b>resse</b> <b>resse</b> <b>resse</b> <b>resse</b> <b>resse</b> <b>resse</b> <b>resse</b> <b>resse</b> <b>resse</b> <b>resse</b> <b>resse</b> <b>resse</b> <b>resse</b> <b>resse</b> <b>resse</b> <b>resse</b> <b>resse</b> <b>resse</b> <b>resse</b> <b>resse</b> <b>resse</b> <b>resse</b> <b>resse</b> <b>resse</b> <b>resse</b> <b>resse</b> <b>resse</b> <b>resse</b> <b>resse</b> <b>resse</b> <b>resse</b> <b>resse</b> <b>resse</b> <b>resse</b> <b>resse</b> <b>resse</b> <b>resse</b> <b>resse</b> <b>resse</b> <b>resse</b> <b>resse</b> <b>resse</b> <b>resse</b> <b>resse</b> <b>resse</b> <b>resse</b> <b>resse</b> <b>resse</b> <b>resse</b> <b>resse</b> <b>resse</b> <b>resse</b> <b>resse</b> <b>resse</b> <b>resse</b> <b>resse</b> <b>resse</b> <b>resse</b> <b>resse</b> <b>resse</b> <b>resse</b> <b>resse</b> <b>resse</b> <b>resse</b> <b>resse</b> <b>resse</b> <b>resse</b> <b>resse</b> <b>resse</b> <b>resse</b> <b>resse</b> <b>resse</b> <b>resse</b> <b>resse</b> <b>resse</b> <b>resse</b> <b>resse</b> <b>resse</b> <b>resse</b> <b>resse</b> <b>resse</b> <b>resse</b> <b>resse</b> <b>resse</b> <b>resse</b> <b>resse</b> <b>resse</b> <b>resse</b> <b>resse</b> <b>resse</b> <b>resse</b> <b>resse</b> <b>resse</b> <b>resse</b> <b>resse</b> <b>resse</b> <b>resse</b> <b>resse</b> <b>resse</b> <b>resse</b> <b>resse</b> <b>resse</b> <b>resse</b> <b>resse</b> <b>resse</b> <b>resse</b> <b>resse</b> <b>resse</b> <b>resse</b> <b>resse</b> <b>resse</b> <b>resse</b> <b>resse</b> <b>resse</b> <b>resse</b> <b>resse</b> <b>resse</b> <b>resse</b> <b>resse</b> <b>resse</b> <b>resse</b> <b>resse</b> <b>resse</b> <b>resse</b> <b>resse</b> <b>resse</b> <b>resse</b> <b>resse</b> <b>resse</b> <b>resse</b> <b>resse</b> <b>resse</b> <b>resse</b> <b>resse</b> <b>resse</b> <b>resse</b> <b>resse</b> <b>resse</b> <b>resse</b> <b>resse</b> <b>resse</b> <b>resse</b> <b>resse</b> <b>resse</b> <b>resse</b> <b>resse</b> <b>resse</b> <b>resse</b> <b>resse</b> <b>resse</b> <b>resse</b> <b>resse</b> <b>resse</b> <b>resse</b> <b>resse</b> <b>resse</b> <b>resse</b> <b>resse</b> <b>resse</b> <b>resse</b> <b>resse</b> <b>resse</b> <b>resse</b> <b>resse</b> <b>resse</b> <b>resse</b> <b>resse</b> <b>resse</b> <b>resse</b> <b>resse</b> <b>resse</b> <b>resse</b>	D:57. JT by 27 2r. Game wa	1st 27 42	2nd T 25 34 r 02:51.	52 76 #8/8 Flo	RKANSAS		ar ut 28 35	; 4 ; 3	Paint 22 26 Sc Le	T/ 6 1: core tiee ead chai	0 1 3 d - 3 tir nged 71 3	times.	Bre 8 1 1	eak B	7
ech Atter Arka Fenr ast F arge R lei	nical fouls: Arkansas-Non ndance: 21678 <b>'e by periods</b> Insas nessee :G - AR 2nd-00:33, UT 2nd-0 st lead - AR by 3 1st-16:13, L d for 03:09. UT led for 34:00	D:57. JT by 27 2r. Game wa	1st 27 42	2nd T 25 34 r 02:51.	52 76 #8/8 Flo RV/RV AF 3, 2025 (	RKANSAS	eville	ar UT 28 35 , Ar	4 3 k. •	Paint 22 26 Sc Le	T/ 6 1: core tiee ead chai	0 1 3 d - 3 tir nged 71 3	times.	Bre 8 1 1	eak B	7
Floi	nical fouls: Arkansas-Non ndance: 21678 'e by periods Insas nessee 'G - AR 2nd 40:33, UT 2nd 40 st lead - AR by 3 15:16:13, U GAME 16 GAME 16 cor 303, UT 16 for 34:00	D:57. JT by 27 2r. Game wa	1st 27 42	2nd T 25 34 r 02:51. Jan. 8 Total	52 76 #8/8 Flo RV/RV Af 3, 2025 ( 3-Ptr	KANSAS Fayette	eville	28 35 , Ar	3 4 3 1 <b>k. •</b> ds	Paint 22 26 Sc Le 3 8 Bud	T/ 6 1: core tiee ead chain 7 Walt	0 3 d - 3 tir nged - 71 3 on A	Chance 10 16 nes. 4 times		eak 3	7 9
ech ttter Arka Fenn Ast F arge R leo	nical fouls: Arkansas-Non ndance: 21678 *e by periods misas messee *G - AR 2nd-00:33, UT 2nd-0 st lead - AR by 3 1st-16:13, U GANE 16 GANE 16 SSSSC 10 rida 71 • 15-1,2-1 SE Player	D:57. JT by 27 2r. Game wa	1st 27 42 nd-00:57 as tied fo	2nd T 25 34 r02:51. Jan. 8 Total FG-FGA	52 76 #8/8 Flo RV/RV Af 3, 2025 9 3-Ptr FG-FGA	KANSAS Fayett	eville Reb	AR UT 28 35 , Ar Def	4 3 k. •	Paint 22 26 Sc Le <b>3</b> 8 Bud PF	T/ 6 1: core tied ead char Walt TP	0 1 3 3 3 3 3 71 3 0 0 1 4 3 0 0 1 4 3	Chance 10 16 mes. 4 times rrent	Bree State S	stl	7 9
ech tter arka enr ast F arge R leo	nical fouls: Arkansas-Non ndance: 21678 <b>e by periods</b> nisas nessee <sup>26</sup> - AR 2nd-00:33, UT 2nd-01 st lead - AR by 3 1st-16:13, 10 <b>GAME 16</b> <b>GAME 16</b> <b>CAME </b>	D:57. JT by 27 2r. Game wa	1st 27 42 42 1st ied fo	2nd T 25 34 r 02:51. Jan. 8 Total FG-FGA 4-7	52 76 #8/8 Flo RV/RV Af 3, 2025 9 3-Ptr FG-FGA 1-1	Fayette	Reb Off 2	28 35 , Ar Def 8	4 3 10 4 3 3 10	Paint 22 26 Sc Le 3 8 Bud PF 3	T// 6 1: core tiese ead chain 7 7 Walt TP 12	3 3 3 3 3 3 3 3 7 1 3 3 0 0 1 4 4	Chance 10 16 nes. 4 times 16 16 nes. 17 16 16 16 16 16 16 16 16 16 16	Bree State	Stl 0	7 9 Min 26
ech tter icor Arka en ast F arge R ler Flor	nical fouls: Arkansas-Non ndance: 21678 <b>e by periods</b> ansas messee G- AA 2nd-00-33, UT 2nd-00 st lead - AR by 3 1st-1613, 1 d for 03:09. UT led for 34:00 GAME 16 GAME 16 Finda 71 • 15-1,2-1 SE Player Alex Condon Rueben Chinyelu	D:57. JT by 27 2r. Game wa	1st 27 42 nd-00:57 as tied fo	2nd T 25 34 r02:51. Total FG-FGA 4-7 1-2	52 76 #8/8 Flo RV/RV Af 3, 2025 9 3-Ptr FG-FGA 1-1 0-0	FT-FTA 3-5 0-1	eville Reb Off 2 1	28 35 , Ar Def 8 6	4 3 k. • ds Tot 10 7	Paint 22 26 Sc Le 8 8 Bud 9 F 3 3 5	T/, f 6 1: core tiese ead chain Walt TP 12 2	A 4 1	Chance 10 16 nes. 4 times <b>6</b> <b>6</b> <b>6</b> <b>7</b> 0 0 0	BIK BIK 3 2	Stl 0 0	7 9 <u>Min</u> 26 20
ech tter Goor Arka en ast F en ge R leo floo	nical fouls: Arkansas-Non ndance: 21678 *e by periods misas messee *G - AR 2nd 400:33, UT 2nd-01 st lead - AR by 3 1st-16:13, U GAME 16 dor 34:00 GAME 16 dor 34:00 rida 71 • 15-1,2-1 SE Player Alex Condon Rueben Chinyelu Walter Clayton Jr.	D:57. JT by 27 2r. Game wa	1st 27 42 42 1st ied fo	2nd T 25 34 r02:51. Total FG-FGA 4-7 1-2 4-15	52 76 #8/8 Flo RV/RV Af 3, 2025 9 3-Ptr FG-FGA 1-1 0-0 2-9	FT-FTA 3-5 0-1 2-2	Reb Off 2 1 1	28 35 , Ar Def 8 6 2	4 3 k. • ds Tot 10 7 3	Paint 22 26 Sc Le 8 Bud PF 3 5 1	T/, f f f f f f f f f f f f f f f f f f f	A A 5	Chance 10 16 mes. 4 times <b>6</b> <b>6</b> <b>7</b> 0 0 0 3	Blk 3 0	Stl 0 0 0	7 9 Min 26 20 34
ech tter icor Arka ist Farge R lee farge 1 1 9 11	nical fouls: Arkansas-Non ndance: 21678 <b>e by periods</b> nisas nessee <sup>rg</sup> - AR 2nd -00:33, UT 2nd-0 st lead - AR by 3 151-1613, U <b>GANEE 16</b> <b>GANEE 16</b> <b>CONTRACT 1 • 15-1,2-1 SE</b> Player Alex Condon Rueben Chinyelu Walter Clayton Jr. Will Richard	D:57. JT by 27 2r. Game wa	1st 27 42 42 1st ied fo	2nd T 25 34 r 02:51. <b>71</b> Jan. 8 FG-FGA 4-7 1-2 4-15 4-11	52 76 #8/8 Flo RV/RV Af 3, 2025 C 3-Ptr FG-FGA 1-1 0-0 2-9 1-6	FT-FTA 3-5 0-1 2-2 3-5	Reb Off 2 1 1 1	AR UT 28 35 , Ar Def 8 6 2 7	3 3 k. ● 10 7 3 8	Paint 22 26 3 8 Burd PF 3 5 1 3	T// 6 6 12 12 12 12 12 12 12 12	A A 4 1 5 1	Chance 10 16 nes. 4 times TO 0 0 3 1	Blk 3 0 0	Stl 0 0 0 2	7 9 Min 26 20 34 35
ech tter icor Arka ist Farge R lee farge 1 1 9 11	nical fouls: Arkansas-Non ndance: 21678 <b>e by periods</b> nisas nessee <sup>cg</sup> - AR 2nd-00:33, UT 2nd-01 st lead - AR by 3 1st-16:13, 1 <b>d</b> for 03:09, UT led for 34:00 <b>GAME 16</b> <b>Second Second Sec</b>	D:57. JT by 27 2r. Game wa	f c g g	2nd T 25 34 r02:51. Total FG-FGA 4-7 1-2 4-15 4-11 5-11	52 76 #8/8 Flo RV/RV AF 3, 2025 4 3-Ptr FG-FGA 1-1 0-0 2-9 1-6 4-7	Fayett           FT-FTA           3-5           0-1           2-2           3-5           0-0	Reb Off 2 1 1 1 3	AR UT 28 35 , Ar Def 8 6 2 7 1	4 3 k. ● ds Tot 10 7 3 8 4	Paint 22 26 3 8 8 8 8 8 8 8 8 8 8 8 8 8 8 8 8 8 8	T/ 6 2 2 2 7 7 7 7 7 7 7 7 7 7 7 7 7 7 7 7	A A A A A A A A A A A A A A A A A A A	Chance 10 16 nes. 4 times TO 0 0 0 3 1 1	Blk 3 0 0 1	Stl 0 0 0 2 1	7 9 Min 26 20 34 35 27
ech tter Arka enn ast F arge R ler flor # 1 9 1	nical fouls: Arkansas-Non ndance: 21678 *e by periods misas messee :G - AR 2nd -00:33, UT 2nd -01 st lead - AR by 3 154:16:13, U GAME 16 GAME 16 GAME 16 	D:57. JT by 27 2r. Game wa	f c g g g g	2nd T 25 34 r02:51. Total FG-FGA 4-7 1-2 4-15 4-11 5-11 2-5	52 76 #8/8 Flo RV/RV Al 3, 2025 3-Ptr FG-FGA 1-1 0-0 2-9 1-6 4-7 0-0	FT-FTA 3-5 0-1 2-2 3-5 0-0 2-3	Reb Off 2 1 1 1 3 4	28 35 36 7 8 6 2 7 1 3	ds Tot 10 7 3 8 4 7	Paint 22 26 3 8 8 But 9 F 3 5 1 3 5 1 3 5 1	T// 6 1: core tieved chain Walt TP 12 12 12 12 14 6	A A A A A A A A A A A A A A A A A A A	Chance 10 16 mes. 4 times TO 0 0 3 1 1 0	BIK 3 2 0 1 0	Stl 0 0 0 2 1 0	7 9 Min 26 20 34 35 27 13
ech tter urka enn st F rige R lei for ge 1 9 1 5 5 4	nical fouls: Arkansas-Non ndance: 21678 Te by periods misas nessee TG - AR 2nd -00:33, UT 2nd-01 st lead - AR by 3 1st-16:13, U GGANE 16 GGANE 16 GGANE 16 Trida 71 • 15-1,2-1 SE Player Alex Condon Rueben Chinyelu Walter Clayton Jr. Will Richard Alijah Martin Sam Alexis Thomas Haugh	D:57. JT by 27 2r. Game wa	f c g g g g	2nd T 25 34 r02:51. Total FG-FGA 4-7 1-2 4-15 4-11 5-11 5-11 2-3-6	52 76 #8/8 Flo RV/RV Af 3, 2025 5 3-Ptr FG-FGA 1-1 0-0 2-9 1-6 4-7 0-0 0-2	Fayett           FT-FTA           3-5           0-1           2-2           3-5           0-0	Reb Off 2 1 1 1 3 4	28 35 , Ar bound Def 8 6 2 7 1 3 3	4 3 k. • ds Tot 10 7 3 8 4 7 7	Paint 22 26 Sc Le Burd 9 F 3 5 1 3 5 1 3 5 1 5 1 5 5	T// 6 1: core tieved chain Walt TP 12 12 12 12 14 6 8	A A A A A A A A A A A A A A A A C D O D O O O O O O O O O O O O O O O O	Chance 10 16 mes. 4 times TO 0 0 3 1 1 0 1 1	BIK 3 2 0 0 1 0 1	Stl 0 0 2 1 0 1	7 9 Min 26 20 34 35 27 13 21
ech tter urka enn st F rige R leo # 1 9 1 5 5 4 0	nical fouls: Arkansas-Non ndance: 21678 *e by periods misas messee :G - AR 2nd -00:33, UT 2nd -01 st lead - AR by 3 154:16:13, U GAME 16 GAME 16 GAME 16 	D:57. JT by 27 2r. Game wa	f c g g g g	2nd T 25 34 r02:51. Total FG-FGA 4-7 1-2 4-15 4-11 5-11 2-5	52 76 #8/8 Flo RV/RV Al 3, 2025 3-Ptr FG-FGA 1-1 0-0 2-9 1-6 4-7 0-0	FT-FTA 3-5 0-1 2-2 3-5 0-0 2-3	Reb Off 2 1 1 1 3 4	28 35 36 7 8 6 2 7 1 3	ds Tot 10 7 3 8 4 7	Paint 22 26 3 8 8 But 9 F 3 5 1 3 5 1 3 5 1	T// 6 1: core tieved chain Walt TP 12 12 12 12 14 6	A A A A A A A A A A A A A A A A A A A	Chance 10 16 mes. 4 times TO 0 0 3 1 1 0	BIK 3 2 0 1 0	Stl 0 0 0 2 1 0	7 9 Min 26 20 34 35 27 13
ech tter urka enn st F rige R leo # 1 9 1 5 5 4 0	nical fouls: Arkansas-Non ndance: 21678 *e by periods misas nessee :G - AR 2nd 00:33, UT 2nd 00 st lead - AR by 3 15:16:13, U GAME 16 GAME 16 Fida 71 • 15-1,2-1 SE Player Alex Condon Rueben Chinyelu Walter Clayton Jr. Will Richard Alijah Martin Sam Alexis Thomas Haugh Denzel Aberdeen Team	D:57. JT by 27 2r. Game wa	f c g g g g	2nd T 25 34 r02-51. Total FG-FGA 4-7 1-2 4-15 4-11 5-11 2-5 3-6 2-7	52 76 #8/8 Flo RV/RV Al 3.Ptr FG-FGA 1-1 0-0 2-9 1-6 4-7 0-0 0-2 0-3	FT-FTA 3-5 0-1 2-2 3-5 0-0 2-3 2-2 1-2	Reb Off 2 1 1 3 4 4 0 0	AR UT 28 35 , Ar 00000 8 6 2 7 1 3 3 2 1	4 3 k. • ds Tot 10 7 3 8 4 7 7 2 1	Paint 22 26 3 8 Bud 9 F 3 5 1 3 5 1 3 5 1 3 5 1 3 5 1 3 5 1 3 5 1 3 5 1 3 5 1 3 5 1 2 5 0	T/ 6 1: : : : : : : : : : : : : : : : : :	A A A A A A A A A A A A A A A A A A A	Chance 10 16 mes. 4 times <b>TO</b> 0 0 0 0 1 1 0 1 1 0 1 3 1	BIK BIK 3 2 0 0 1 0 1 0	Stl 0 0 0 2 1 0 1 0	7 9 Min 26 20 34 35 27 13 21 24
ech tter icor Arka enn ast F arge R leo flor # 19 11 15 5 44 0	nical fouls: Arkansas-Non ndance: 21678 te by periods misas messee TG - AR 2nd-00:33, UT 2nd-01 st lead - AR by 3 151-1613, U GANE 16 GANE 16 Filder 71 • 15-1,2-1 SE Player Alex Condon Rueben Chinyelu Walter Clayton Jr. Will Richard Alijah Martin Sam Alexis Thomas Haugh Denzel Aberdeen	D:57. JT by 27 2r. Game wa	f c g g g g	2nd T 25 34 r02:51. Total FG-FGA 4-7 1-2 4-15 4-11 5-11 5-11 2-3-6	52 76 #8/8 Flo RV/RV Af 3, 2025 5 3-Ptr FG-FGA 1-1 0-0 2-9 1-6 4-7 0-0 0-2	FT-FTA 3-5 0-1 2-2 3-5 0-0 2-3 2-2	Reb Off 2 1 1 1 3 4 4 0	28 35 , Ar bound Def 8 6 2 7 1 3 3 3 2	4 3 k. • ds Tot 10 7 3 8 4 7 7 7 2	Paint 22 26 Sc Le Burd 9 F 3 5 1 3 5 1 3 5 1 5 1 5 5	T// 6 1: core tieved chain Walt TP 12 12 12 12 14 6 8	A A A A A A A A A A A A A A A A C D O D O O O O O O O O O O O O O O O O	Chance 10 16 mes. 4 times <b>TO</b> 0 0 0 0 1 1 0 1 3	BIK 3 2 0 0 1 0 1	Stl 0 0 2 1 0 1	7 9 Min 26 20 34 35 27 13 21
Flor Flor Flor Flor Flor Flor Flor Flor Flor Flor 10 5 15 10 10 10 10 10 10 10 10 10 10	nical fouls: Arkansas-Non ndance: 21678 *e by periods misas nessee :G - AR 2nd 00:33, UT 2nd 00 st lead - AR by 3 15:16:13, U GAME 16 GAME 16 Fida 71 • 15-1,2-1 SE Player Alex Condon Rueben Chinyelu Walter Clayton Jr. Will Richard Alijah Martin Sam Alexis Thomas Haugh Denzel Aberdeen Team	D:57. JT by 27 2r. Game wa	1st 27 42 ad-00:57 s tied fo f f c g g g g g g g g g g g g g g g g g	2nd T 25 34 ro2:51. 71 Jan. 8 Total FG-FGA 4-7 1-2 4-15 4-11 5-11 2-5 3-6 2-7 25-64 nd half: 12	52 76 #8/8 Flo RV/RV AF 3, 2025 3-Ptr FG-FGA 1-1 0-0 2-9 1-6 4-7 0-0 0-2 9 1-6 4-7 0-3 8-28 8-28 8-29 48.	FT-FTA           3-5           0-1           2-2           3-5           0-0           2-3           2-2           3-5           0-0           2-3           2-2           3-5           0-0           2-3           2-2           3-5           0-0           2-3           2-2           1-2           1-2           13-20           3%         Ga           7%         Ga	Reb Off 2 1 1 1 3 4 4 0 0 16 me: 2	AR UT 28 35 7 7 1 3 3 2 1 33 25-64 8-28	4 3 k. • ds Tot 10 7 3 8 4 7 7 2 1 49	Paint 22 26 3 8 Bud 9 F 3 5 1 3 5 1 3 5 1 3 5 1 3 5 1 3 5 1 3 5 1 3 5 1 3 5 1 3 5 1 2 5 0	T/ 6 1: : : : : : : : : : : : : : : : : :	A A A A A A A A A A A A A A A A A A A	Chance 10 16 mes. 4 times <b>TO</b> 0 0 0 0 1 1 0 1 1 0 1 3 1	BIK BIK 3 2 0 0 1 0 1 0	Stl 0 0 1 0 1 0 4	7 9 Min 26 20 34 35 27 13 21 24 200 Deeadbal
ech ttter Goor Arka Tenn ast Farge R lec ## 21 09 01 05 15 04 10 11	nical fouls: Arkansas-Non ndance: 21678 e by periods misas messee TG - AR 2nd-00:33, UT 2nd-01 st lead - AR by 3 151-1613, L GANE 16 GANE 16 GANE 16 FOR 17 • 15-1,2-1 SE Player Alex Condon Rueben Chinyelu Walter Clayton Jr. Will Richard Alijah Martin Sam Alexis Denzel Aberdeen Team Totals FG % 1st Half: 11-35 SG % 1st Half: 11-35	е. Tennes 2):57. If by 27 2r Game wa С С 31.4' 18.8' 50.0'	1st 27 42 ad-00:57 s tied fo f f c g g g g g g g g g g g g g g g g g	2nd         T           25	52 76 <b>#8/8 Flo</b> <b>RV/RV AF</b> <b>3.</b> Ptr FG-FGA 1-1 0-0 2-9 1-6 4-7 0-0 0-2 9 1-6 4-7 0-3 <b>8-28</b> <b>8-28</b> <b>8-28</b> <b>4.</b> 29 1-2 41. 1-2 1-2 1-2 1-2 1-2 1-2 1-2 1-2 1-2 1-2	FT-FTA           3-5           0-1           2-2           3-5           0-0           2-3           2-2           3-5           0-0           2-3           2-2           3-5           0-0           2-3           2-2           3-5           0-0           2-3           2-2           1-2           1-2           13-20           3%         Ga           7%         Ga	Reb           Off           2           1           3           4           0           16           me:         1           me:         1	AR UT 28 35 , AT 000000 00000 00000 00000 00000 8 6 2 7 1 3 3 2 1 3 3 2 1 3 3 2 1 3 3 2 5-64 8-62 3 5 2 1 3 3 2 2 1 3 3 2 2 1 3 3 3 2 3 5 3 5 8 5 8 5 8 5 8 5 8 5 8 5 8 5 8 5	4 3 k. • 10 7 3 8 4 7 7 7 2 1 49 3 2 6 6	Paint 22 26 Sc Le Bud PF 3 5 1 3 5 1 3 5 1 5 0 23 9.1% 8.86%	T/ 6 1: : : : : : : : : : : : : : : : : :	A A A A A A A A A A A A A A A A A A A	Chance 10 16 mes. 4 times <b>TO</b> 0 0 0 0 1 1 0 1 1 0 1 3 1	BIK BIK 3 2 0 0 1 0 1 0	Stl 0 0 1 0 1 0 4	7 9 Min 26 20 34 35 27 13 21 24 200 Deadbal
ech ttter Goor Arka Tenn ast Farge R lec ## 21 09 01 05 15 04 10 11	nical fouls: Arkansas-Non ndance: 21678 e by periods misas messee rig - AR 2nd-00:33, UT 2nd-01 st lead - AR by 3 151-1613, U for 03:39. UT led for 34:00 GANE 16 GANE 16 Fida 71 • 15-1,2-1 SE Player Alex Condon Rueben Chinyelu Walter Clayton Jr. Will Richard Alijah Martin Sam Alexis Thomas Haugh Denzel Aberdeen Team Totals FG % 1st Half: 11-35 3FG % 1st Half: 3-6	е. Tennes 2):57. If by 27 2r Game wa С С 31.4' 18.8' 50.0'	1st 27 42 ad-00:57 s tied fo f f c g g g g g g g g g g g g g g g g g	2nd T 25 34 r02:51. Total FG-FGA 4-7 1-2 4-15 4-11 5-11 5-11 2-5 3-6 2-7 25-64 nd half: 14 nd half: 14	52 76 77 76 77 77 77 77 77 77 77 77 77 77	FT-FTA           3-5           0-1           2-2           1-2-2           3-3-5           0-0           3-2-2           1-2-2           1-2-2           1-2-2           1-2-2           1-2-2           1-2-2           1-2-2           1-2-2           1-2-2           3-2-2	Reb Off 2 1 1 1 3 4 4 0 0 0 16 me: 1 me: 1 Reb	AR UT 28 35 35 00000 00000 8 6 2 7 1 3 3 2 1 33 2 1 33 2 5-64 8-28 3-20 000000	4 3 k. • 10 7 3 8 4 7 7 7 2 1 49 3 2 6 6	Paint 22 26 Sc Le Bud PF 3 5 1 3 5 1 3 5 1 5 0 23 9.1% 8.86%	T/ 6 1: : : : : : : : : : : : : : : : : :	A A A A A A A A A A A A A A A A A A A	Chance 10 16 mes. 4 times <b>TO</b> 0 0 0 0 1 1 0 1 1 0 1 3 1	BIK BIK 3 2 0 0 1 0 1 0	Stl 0 0 0 1 0 1 0 5 5 5 5 5 5 5 5 5 5 5 5 5	7 9 Min 26 20 34 35 27 13 21 24 200 Deadbal
echtter ico	nical fouls: Arkansas-Non ndance: 21678 e by periods misas messee rig - AR 2nd-00:33, UT 2nd-01 st lead - AR by 3 151-1613, U for 03:39. UT led for 34:00 GANE 16 GANE 16 Fida 71 • 15-1,2-1 SE Player Alex Condon Rueben Chinyelu Walter Clayton Jr. Will Richard Alijah Martin Sam Alexis Thomas Haugh Denzel Aberdeen Team Totals FG % 1st Half: 11-35 3FG % 1st Half: 3-6	е. Tennes 2):57. If by 27 2r Game wa С С 31.4' 18.8' 50.0'	1st 27 42 ad-00:57 s tied fo f f c g g g g g g g g g g g g g g g g g	2nd         T           25	52 76 <b>#8/8 Flo</b> <b>RV/RV AF</b> <b>3.</b> Ptr FG-FGA 1-1 0-0 2-9 1-6 4-7 0-0 0-2 9 1-6 4-7 0-3 <b>8-28</b> <b>8-28</b> <b>8-28</b> <b>4.</b> 29 1-2 41. 1-2 1-2 1-2 1-2 1-2 1-2 1-2 1-2 1-2 1-2	FT-FTA           3-5           0-1           2-2           3-5           0-0           2-3           2-2           3-5           0-0           2-3           2-2           3-5           0-0           2-3           2-2           1-2           1-2           1-3-20           3%         Ga           7%         Ga	Reb           Off           2           1           3           4           0           16           me:         1           me:         1	AR UT 28 35 35 00000 00000 8 6 2 7 1 3 3 2 1 33 2 1 33 2 5-64 8-28 3-20 000000	4 3 k. • 10 7 3 8 4 7 7 7 2 1 49 3 2 6 6	Paint 22 26 Sc Le Bud PF 3 5 1 3 5 1 3 5 1 5 0 23 9.1% 8.86%	T/ 6 1: : : : : : : : : : : : : : : : : :	A A A A A A A A A A A A A A A A A A A	Chance 10 16 mes. 4 times <b>TO</b> 0 0 0 0 1 1 0 1 1 0 1 3 1	BIK BIK 3 2 0 0 1 0 1 0	Stl 0 0 1 0 1 0 4	7 9 Min 26 20 34 35 27 13 21 24 200 Deadbala
echtter Sco	nical fouls: Arkansas-Non ndance: 21678 *e by periods misas nessee *G - AR 2nd 00:33, UT 2nd-01 st lead - AR by 3 154:16:13, U for 0:30, UT lead for 34:00 Fider 0:30, UT lead for 34:00 Player Alex Condon Rueben Chinyelu Walter Clayton Jr. Will Richard Alijah Martin Sam Alexis Thomas Haugh Denzel Aberdeen Team Totals FG % 1st Half: 11:33 3FG % 1st Half: 11:35 *G % 1st Half: 11:35 *G % 1st Half: 3:6 *Condon State (1) 150 *Condon Stat	е. Tennes 2):57. If by 27 2r Game wa С С 31.4' 18.8' 50.0'	1st 27 42 ad-00:57 s tied fo f f c g g g g g g g g g g g g g g g g g	2nd T 25 34 r02:51. Total FG-FGA 4-7 1-2 4-15 4-11 5-11 2-5 3-6 2-7 25-64 nd half: 1 nd half: 5 so nd half: 10 rotal 7 25-64 rotal 2-564 rotal 2-564 rotal 2-57 rotal 2-57 rotal 2-57 rotal 2-777 rotal 2-777 rotal 2-777 rotal 2-777 rotal 2-777 rotal 2-777 rotal 2-777 rotal 2-7777 rotal 2-7777 rotal 2-77777 rotal 2-777777777777777777777777777777777777	52 76 77 76 77 77 77 77 77 77 77 77 77 77	FT-FTA           3-5           0-1           2-2           1-2-2           3-5           6-3           4-4           6-3	Reb Off 2 1 1 1 3 4 4 0 0 0 16 me: 1 me: 1 Reb	AR UT 28 35 35 00000 00000 8 6 2 7 1 3 3 2 1 33 2 1 33 2 5-64 8-28 3-20 000000	4 3 k. ● ds Tot 10 7 3 8 4 7 7 2 1 1 49 3 2 2 6 6 ds	Paint 22 26 8 Burd 3 8 Burd 3 5 1 3 5 1 3 5 1 3 5 1 3 5 1 3 5 1 3 5 1 3 5 1 3 5 1 3 5 5 1 3 5 5 1 3 5 5 1 3 5 5 1 3 5 5 1 9 8 9 8 9 8 9 8 9 8 9 8 9 8 9 8 9 8 9	T/ 6 12 12 12 12 12 12 12 12 12 12	A A A A A A A A A A A A A A A A A A A	TO         O           0         3           10         16	Bik Bik Bik Bik Bik Bik Bik Bik Bik Bik	Stl 0 0 0 1 0 1 0 5 5 5 5 5 5 5 5 5 5 5 5 5	7 9 Min 26 20 34 35 27 13 21 24 200 Deadbal
echtter scor scor strefen s	nical fouls: Arkansas-Non ndance: 21678 *e by periods ninsas nessee *G - AR 2nd 00:33, UT 2nd-01 st lead - AR by 3 1st - 16:18, 1 GAME 16 or 34:00 GAME 16 or 34:00 GAME 16 or 34:00 Fida 71 • 15-1,2-1 SE Player Alex Condon Rueben Chinyelu Walter Clayton Jr. Will Richard Alijah Martin Sam Alexis Thomas Haugh Denzel Aberdeen Team Totals FG % 1st Half: 31-6 F7 % 1st Half: 3-6 iransas 63 • 11-5,0-3 :	е. Tennes 2):57. If by 27 2r Game wa С С 31.4' 18.8' 50.0'	1st         27           42         42           ist ided for         6           f         c           g         g           g         g           %         2           %         2	2nd         T           25	52 76 77 76 77 77 77 77 77 77 77 77 77 77	FT-FTA           3-5           0-1           2-2           13-20           3%           Ga           4%           FT-FTA	eville Reb Off 2 1 1 1 3 4 4 0 0 16 me: 1 Reb Off Control (Control (	AR UT 28 35 , Ar 0 0 0 0 0 1 3 3 2 1 3 3 2 1 3 3 2 1 3 3 2 1 3 3 2 1 3 3 2 0 0 0 0 0 0 0 0 0 0 0 0 0 0 0 0 0	4 3 k. ● ds Tot 10 7 3 8 4 7 7 2 1 49 3 2 6 6 6 5 5 6 6 5 5 7 0 1 5 6 6 5 5 7 6 6 5 7 7 7 2 1 5 6 7 7 6 7 7 7 7 7 6 7 7 7 7 8 8 8 7 7 7 7	Paint 22 26 8 BUTC 3 8 BUTC 3 5 1 3 5 1 3 5 1 3 5 1 3 5 1 3 5 1 3 5 1 3 5 1 3 5 1 3 5 1 2 3 9.1% PF 23 9.1% PF PF PF	т/, е 1 1 1 1 1 1 1 1 1 1 1 2 1 2 1 2 1 2 1	A A A A A A A A A A	Chance 10 16 mes. 4 times TO 0 0 0 1 1 0 1 1 10 16 TO TO TO TO TO	Bik Bik Bik	Stl Stl Stl Stl	7 9 Min 26 20 34 35 27 13 21 24 200 0 eadbal ebound 4 Min
echtter Scor Fenn H Floi H H H H H H H H H H H H H	nical fouls: Arkansas-Non ndance: 21678 e by periods misas nessee G - A8 2nd-00:33, UT 2nd-0 st lead - AR by 3 1st-16:13, d for 03:39. UT led for 34:00 GGANE 16 GGANE 1	е. Tennes 2):57. If by 27 2r Game wa С С 31.4' 18.8' 50.0'	1st         27           42         42           is tied for         6           f         c           g         g	2nd         T           25	52 76 77 76 77 77 77 77 77 77 77 77 77 77	Fayett           FT-FTA           3-5           0-1           2-2           3-5           0-0           2-3           2-2           1-2           1-2           1-2           3%           6a           7%           6a           4%           6a           FT-FTA           9-12	eville Reb Off 2 1 1 1 3 4 4 0 0 16 me: 1 Reb Off 2 1 1 3 4 4 0 0 0 1 1 3 4 4 0 0 0 1 1 3 4 4 0 0 0 1 1 3 4 4 0 0 0 1 1 3 4 4 0 0 0 1 1 3 4 4 0 0 0 1 1 1 3 4 4 0 0 0 1 1 1 3 4 4 0 0 0 0 1 1 1 1 3 4 4 0 0 0 0 0 1 1 1 1 1 1 1 1 1 1 1 1 1	AR UT 28 35 , Ar 00000 00000 2 7 1 3 3 2 1 3 3 2 1 3 3 3 2 2 1 3 3 5 -64 8-28 3-20 00000 00000 00000 00000 00000 00000 0000	ds Tot 10 7 3 8 4 7 7 2 1 49 3 2 6 6 Tot 3 3	Paint 22 26 8 8 Bud 9 7 3 5 1 3 5 1 3 5 1 3 5 1 2 3 9.1% 8.6% 5.0%	T/	A 4 - 3 tir 71 3 0 n A 4 1 5 1 1 1 0 0 1 1 3 1 3 0 1 1 3	TO 0 0 0 0 0 0 0 0 0 0 0 0 0 0 0 0 0 0 0	Blk 3 2 0 0 1 0 1 0 7 7 Blk 1	Stl 0 0 1 0 1 0 1 0 1 0 1 0 1 0 1 0 1 0 1	7 9 Min 26 200 34 35 27 13 21 24 200 Deadbal ebound 4 Min 20
echttter Scoor Fenn H H H H H H H H H H H H H	nical fouls: Arkansas-Non ndance: 21678 *e by periods misas nessee *G - AR 2nd 00:33, UT 2nd 00 st lead - AR by 3 15-16:13, U GAME 16 GAME 16 GAME 16 FOR 200, UT 2nd 00 Rueben Chinyelu Walter Clayton Jr. Will Richard Alijah Martin Sam Alexis Thomas Haugh Denzel Aberdeen Team Totals FG % 1st Half: 11-35 376 % 1st Half: 3-6 tansas 63 • 11-5,0-3 : Player Adou Thiero Jonas Aidoo Karter Knox	е. Tennes 2):57. If by 27 2r Game wa С С 31.4' 18.8' 50.0'	1st 27 42 42 1st 6 1st 27 42 1st 1st 27 42 1st 42 1st 42 1st 42 1st 42 1st 42 1st 42 1st 42 1st 1st 1st 1st 1st 1st 1st 1st	2nd         T           25	52 76 77 76 77 77 77 77 77 77 77 77 77 77	FT-FTA           3-5           0-1           2-2           3-5           0-23           2-2           1-2           3-5           0-4           2-3           3-5           0-1           2-3           3-5           0-1           2-3           3-5           0-1           3-5           0-1           2-2           1-1-2           3-5           6-3           6-4           9-12           3-6           2-2	eville Reb Off 2 1 1 1 3 4 4 4 0 0 16 me: 1 Reb Off 2 2 2 2 2	AR UT 28 35 , Ar Def 8 6 2 7 1 3 3 2 1 3 3 2 1 3 3 2 5-64 8-28 3-20 Def 1 7 2 00000 0 Def 7 2 3 2 2 1 3 3 2 2 1 3 3 5 5 7 7 7 7 7 8 8 8 9 7 7 7 7 8 8 8 8 9 7 7 7 8 8 8 8	4 3 7 10 7 3 8 4 4 7 7 7 2 1 49 3 2 6 6 5 7 0 5 6 5 7 0 5 7 6 5 7 6 5 7 6 7 8 8 8 4 4 7 7 7 2 1 10 9 9 4	Paint 22 26 3 8 Bud 5 1 3 5 1 3 5 1 3 5 1 3 5 1 3 5 1 3 5 1 3 5 1 3 5 1 3 5 1 3 5 1 3 5 1 3 5 1 2 3 8 9.00 9.00 9.00 9.00 9.00 9.00 9.00 9.	TP 12 2 12 12 12 12 12 12 12 12 12 12 12 1	A A A A A A A A A A A C C C A A A C C C A A C C C C C C C C C C C C C	TO         0           10         16           nes.         4 times           66.         10           Trent         10           0         0           3         1           10         10           TO         0           2         10	Blk 3 2 0 0 1 0 1 0 7 7 Blk 1 3	Stl 0 0 0 1 0 0 1 0 0 1 0 0 1 0 0 1 0 0 1 0 0 0 1 0	7 9 Min 26 20 35 27 13 21 24 200 Deeadbal 4 Min 200 32
Floi	nical fouls: Arkansas-Non ndance: 21678 *e by periods misas nessee *G - AR 2nd 00:33, UT 2nd 00 st lead - AR by 3 15:16:13, 1 for 0:39, UT 12nd for 34:00 <b>GAME 16</b> ************************************	е. Tennes 2):57. If by 27 2r Game wa С С 31.4' 18.8' 50.0'	1st         27           42         42           is the for         6           f         c           g         g           g         g           %         2           %         2           %         2           f         f           f         f	2nd         T           25	52 76 76 77 76 76 76 76 76 76 76 76 76 76	KANSAS           FT-FTA           3-5           0-1           2-2           3-5           0-0           2-3           2-2           13-20           3%           6a           4%           6a           FT-FTA	eville Reb 0ff 2 1 1 3 4 4 4 0 0 16 me: 1 Reb 0ff 2 2 2 2 2 2 2 2 2 2 2 2 2	AR UT 28 35 , AT 00000 0 00000 2 7 1 3 3 2 1 3 3 2 1 3 3 3 2 2 1 3 3 5 -64 8-28 3-20 00000 0 00000 0 0 0 0 0 0 0 0 0 0 0	4 3 k. • ds Tot 10 7 3 8 4 7 7 2 1 1 49 3 2 6 6 5 Tot 3 9	Paint 22 26 8 Bud PF 3 5 1 3 5 1 3 5 1 3 5 1 3 5 1 3 5 1 2 3 8 8 8 8 8 8 8 8 8 8 8 8 8 8 8 8 8 8	T/ E T E T T T T T T T T T T T T T	A A A A A A A A A A A A C A A A A A A A A A A A A A	TO 0 16 16 16 16 16 16 16 16 16 16	Blk Blk Blk 1 3 1	Stl 0 0 0 1 0 1 0 1 0 0 0 0 0 0 0 0 1 0 0 0 1 0	7 9 Min 26 20 34 35 27 13 321 24 200 Deadball ebound 4 Min 20 32 18

3

1

2

Game: 18-60

Game: Game:

3-16 24-35 18.8% 68.6%

0-0 0 3

3-6

0-0

0-0 1 2

24-35 15

31.0%

20.0% 66.7%

0-8

2-3

0-1

0-2

2nd half: 9-29 2nd half: 2-10 2nd half: 18-27

 1st
 2nd
 Total

 28
 43
 71

63

25 38

29.0%

16.7% 75.0%

18-60 3-16

0-5

0-0

0-0

0-1

24 39 21

3

0

30.0%

Last FG - UF 2nd-01:23, AR 2nd-00:04.	
Largest lead - UF by 12 2nd-01:23, AR by 9 1st-16:46.	

UF led for 30:00. AR led for 08:03. Game was tied for 01:57.

Off 2nd Fast Points UF AR Paint 32 22 T/O 8 Chance 19 6 Break 12 10 Bench 19 7 12 Score tied - 2 times. Lead changed - 1 time.

0 7 0 0 3 0 0 20 27

0 0 0

0 0 1 1 0 6

63 10

1 2

8 8

0

3 0

4

6 200

Deadball Rebounds 5,2



#### Arkansas 74 • 11-6.0-4 SEC

			Total	3-Ptr		Re	boun	ds							
##	Player		FG-FGA	FG-FGA	FT-FTA	Off	Def	Tot	PF	ΤР	А	TO	Blk	Stl	Min
03	Adou Thiero	f	4-11	0-1	5-6	4	6	10	1	13	2	1	1	2	33
09	Jonas Aidoo	f	6-13	0-3	0-1	5	5	10	2	12	1	3	4	0	30
11	Karter Knox	f	1-6	0-2	0-0	1	3	4	0	2	0	1	0	1	11
02	Boogie Fland	g	6-17	3-5	4-4	0	1	1	3	19	5	2	0	1	38
21	D.J. Wagner	g	3-6	2-3	2-2	0	2	2	3	10	0	1	0	0	33
01	Johnell Davis		4-8	2-3	0-0	3	2	5	2	10	1	3	0	1	28
04	Trevon Brazile		2-3	2-2	0-0	1	1	2	2	6	2	1	1	0	10
24	Billy Richmond III		1-3	0-0	0-0	0	0	0	4	2	1	0	0	1	10
44	Zvonimir Ivisic		0-2	0-1	0-0	0	0	0	2	0	0	0	0	0	7
	Team					3	0	3							
	Totals		27-69	9-20	11-13	17	20	37	19	74	12	12	6	6	200
	FG % 1st Half:         14-32           3FG % 1st Half:         4-8           FT % 1st Half:         4-5	50.0% 2	nd half: 5	1-37 35. -12 41. 7-8 87.	7% Ga	me:	27-69 9-20 11-13	4	9.1% 5.0% 4.6%						Deadball tebounds 0

#### LSU 78 • 12-5.1-3 SEC

				Total	3-Ptr		Re	boun	ds							
411	Player			FG-FGA	FG-FGA	FT-FTA	Off	Def	Tot	PF	TP	Α	TO	Blk	Stl	Min
10	Daimion Collins		f	2-2	0-0	3-4	3	7	10	0	7	1	1	4	1	30
11	Corey Chest		f	1-5	0-0	0-0	2	4	6	1	2	0	1	3	0	14
03	Curtis Givens III		g	1-4	1-3	0-0	0	1	1	2	3	0	1	0	0	15
04	Dji Bailey		g	4-7	0-1	0-0	3	6	9	1	8	0	0	1	0	24
05	Cam Carter		g	7-15	3-6	10-10	0	4	4	3	27	2	3	1	1	36
01	Jordan Sears			5-13	3-8	4-4	0	0	0	1	17	3	1	0	2	28
02	Mike Williams III			2-2	1-1	3-4	1	1	2	0	8	2	2	1	1	17
06	Robert Miller III			0-0	0-0	0-0	1	0	1	2	0	0	1	1	0	10
20	Derek Fountain			0-7	0-3	6-6	1	4	5	1	6	2	2	0	3	26
	Team						1	0	1				3			
	Totals			22-55	8-22	26-28	12	27	39	11	78	10	15	11	8	200
	FG % 1st Half: 10-29	34.5%	2	nd half: 12	2-26 46	.2% Ga	me:	22-55	4	0.0%						Deadbal
	3FG % 1st Half: 4-12	33.3%					me:	8-22		6.4%					1	Rebound
	FT % 1st Half: 10-10	100.0%	2	nd half: 16	5-18 88	.9% Ga	me:	26-28	9	2.9%						3

Officials: A.J. Desai, Olandis Poole, Jeb Hartness Technical fouls: Arkansas-None. LSU-None.

Attendance: 8675

ore by periods	1st	2nd	Total		In	Off	2nd	Fast	
Arkansas	36	38	74	Points	Paint	T/0	Chance	Break	
LSU	34	44	78	AR LS	34 26	18 16	11 8	16 13	

Score tied - 3 times. Lead changed - 5 times.

Score tied - 4 times. Lead changed - 3 times.

Last FG - AR 2nd-00:37, LS 2nd-02:34. Largest lead - AR by 12 1st-07:02, LS by 9 2nd-06:07. AR led for 22:27. LS led for 12:45. Game was tied for 04:48.

	GAME 19	G	$\geq$	65	RV/RV Ge ARKANS	AS		38 26	4	2	6	•	68			1
<b>.</b>			_	Jan. 27	2, 2025	<ul> <li>Fayett</li> </ul>	evill	e, A	rk. •	Bud	Walt	on /	Aren	a 👂	20	
Geo	orgia 65 • 14-5,2-4 S	EC		Total	3-Ptr		Re	boun	ds							
##	Player			FG-FGA	FG-FGA	FT-FTA	Off	Def	Tot	PF	ΤР	А	то	Blk	Stl	Min
10	RJ Godfrey		f	4-6	0-0	3-5	0	3	3	4	11	0	3	0	0	21
14	Asa Newell		f	5-8	0-2	8-9	4	4	8	5	18	0	1	0	1	28
00	Blue Cain		g	3-6	2-3	0-0	1	2	3	5	8	1	1	0	0	21
05	Silas Demary Jr.		g	3-8	2-4	1-1	0	2	2	1	9	0	4	0	2	35
07	Tyrin Lawrence		g	2-5	1-2	0-0	0	2	2	0	5	4	2	0	0	22
01	Dakota Leffew			1-6	0-3	0-0	0	2	2	3	2	1	0	0	1	22
02	De'Shayne Montgo	omery		1-5	0-0	3-7	1	2	3	2	5	1	1	0	2	20
06	Somto Cyril			0-0	0-0	5-6	1	3	4	1	5	0	1	2	1	18
13	Dylan James			1-2	0-0	0-1	0	0	0	4	2	0	0	0	0	9
25	Justin Abson			0-0	0-0	0-0	0	0	0	1	0	0	0	1	0	4
	Team						1	2	3							
	Totals			20-46	5-14	20-29	8	22	30	26	65	7	13	3	7	200

#### FG % 1st Half: 12-29 41.4% 2nd half: 8-17 47.1% Game: 20-46 Game: 5-14 43.5% 35.7% Deadball Rebounds 3FG % 1st Half: 5-9 55.6% 2nd half: 0-5 0.0% FT % 1st Half: 9-13 69.2% 2nd half: 11-16 68.8% Game: 20-29 69.0%

#### Arkansas 68 • 12-7,1-5 SEC

			Total	3-Ptr		Re	boun	ds							
##	Player		FG-FGA	FG-FGA	FT-FTA	Off	Def	Tot	PF	TP	А	то	Blk	Stl	Min
03	Adou Thiero	f	5-8	0-1	7-9	5	6	11	4	17	1	3	1	1	34
09	Jonas Aidoo	f	2-6	0-0	1-2	2	2	4	2	5	0	0	0	1	17
11	Karter Knox	f	1-5	0-3	11-13	2	4	6	3	13	0	1	0	1	34
01	Johnell Davis	g	3-14	1-10	2-2	1	3	4	3	9	2	3	0	3	37
21	D.J. Wagner	g	3-14	0-3	2-2	0	3	3	3	8	3	1	0	1	33
04	Trevon Brazile		2-3	1-2	2-2	3	0	3	4	7	0	0	0	0	11
24	Billy Richmond III		0-1	0-0	2-2	0	0	0	2	2	0	1	0	1	12
44	Zvonimir Ivisic		2-7	1-4	2-2	1	3	4	2	7	0	1	0	0	22
	Team					4	1	5							
	Totals		18-58	3-23	29-34	18	22	40	23	68	6	10	1	8	200
Tech	3FG % 1st Half: 1-11 9	.1% 2 .8% 2 en,K.B. Bur	nd half: 2 nd half: 2 dett Jr.	-12 16	7% Ga	me:	18-58 3-23 29-34	1	1.0% 13.0% 85.3%						Deadball Rebounds 5,1
Scor	re by periods	1st	2nd T	otal					In	Of		2nd	Fa		
Geo	orgia	38	27	65			Point UG	S	Paint 26	T/0 18		Chance 14	Bre		Bench 14
Arka	ansas	26	42	68			AR		26	18		27	1		14

 
 38
 27
 65

 26
 42
 68
 Arkansas Last FG - UG 2nd-02:09, AR 2nd-00:00. Largest lead - UG by 15 1st-01:10, AR by 3 2nd-00:00. UG led for 36:48. AR led for 00:28. Game was tied for 02:44.



			Total	3-Ptr		Re	boun	ds							
**	Player		FG-FGA	FG-FGA	FT-FTA	Off	Def	Tot	PF	TP	Α	то	Blk	Stl	Min
03	Adou Thiero	f	5-11	0-1	2-2	2	4	6	2	12	2	4	3	1	29
04	Trevon Brazile	f	3-4	1-1	0-2	1	3	4	1	7	1	3	0	1	19
09	Jonas Aidoo	f	2-2	0-0	0-0	2	1	3	2	4	0	1	0	0	10
02	Boogie Fland	g	2-13	0-4	0-0	0	4	4	3	4	6	0	1	0	33
21	D.J. Wagner	g	3-8	0-4	0-0	0	3	3	0	6	1	4	0	0	28
01	Johnell Davis		2-6	1-3	2-2	1	1	2	1	7	1	1	0	0	19
11	Karter Knox		3-7	1-5	0-0	1	1	2	2	7	1	0	0	1	20
24	Billy Richmond III		2-3	0-0	0-0	0	2	2	5	4	0	0	1	0	12
44	Zvonimir Ivisic		6-9	2-5	0-2	3	7	10	2	14	1	0	3	2	30
	Team					0	2	2							
	Totals		28-63	5-23	4-8	10	28	38	18	65	13	13	8	5	200
	FG % 1st Half: 16-38 3FG % 1st Half: 3-14	21.4% 2	nd half: 2	2-9 22	2% Ga	me:	28-63 5-23	2	4.4% 1.7%						Deadball tebounds
	FT % 1st Half: 0-0	0.0% 2	nd half: 4	I-8 50.	.0% Ga	me:	4-8	5	60.0%						1

#### Missouri 83 • 15-3,4-1 SEC

			Total	3-Ptr		Re	bound	ds							
##	Player		FG-FGA	FG-FGA	FT-FTA	Off	Def	Tot	PF	TP	Α	то	Blk	Stl	Min
11	Trent Pierce	f	4-4	2-2	0-0	0	5	5	4	10	4	1	0	0	19
25	Mark Mitchell	f	6-15	1-2	4-7	0	5	5	1	17	4	2	0	2	36
00	Anthony Robinson II	g	1-7	1-3	4-4	3	3	6	3	7	4	2	0	1	31
02	Tamar Bates	g	6-12	3-6	0-0	2	2	4	1	15	0	2	0	1	22
12	Tony Perkins	g	3-6	1-3	4-6	0	1	1	1	11	3	1	0	1	20
01	Marques Warrick		0-0	0-0	0-0	0	0	0	0	0	0	0	0	0	2
04	Marcus Allen		0-2	0-0	2-2	3	2	5	0	2	1	0	0	1	17
05	T.O. Barrett		0-0	0-0	0-0	0	0	0	0	0	0	0	0	0	1
06	Annor Boateng		0-0	0-0	0-0	0	0	0	0	0	0	0	0	0	1
21	Peyton Marshall		0-1	0-0	0-0	0	0	0	0	0	0	0	0	0	6
31	Caleb Grill		7-10	3-5	0-0	0	5	5	2	17	3	1	0	4	29
33	Josh Gray		0-0	0-0	0-0	0	0	0	1	0	1	0	0	0	4
35	Jacob Crews		2-6	0-2	0-0	1	2	3	1	4	0	0	0	0	12
	Team					2	3	5							
	Totals		29-63	11-23	14-19	11	28	39	14	83	20	9	0	10	200
	FG % 1st Half: 19-34						29-63		6.0%						Deadball
	3FG % 1st Half: 9-17						11-23		7.8%					F	Rebounds
	FT % 1st Half: 5-7	71.4% 2	nd half: 9	-12 75.	.0% Ga	me:	14-19	7	3.7%						0

Officials: Lucas Santos, Keith Kimble, Doug Shows Technical fouls: Arkansas-None. Missouri-None. Attendance: 15061

Score by periods

 
 1st
 2nd
 Total

 35
 30
 65

 52
 31
 83
 rkansas Missouri

Last FG - AR 2nd-03:43, MO 2nd-01:13. Largest lead - AR by 2 1st-19:39, MO by 20 2nd-19:00. AR led for 00:59. MO led for 38:40. Game was tied for 00:21.



2nd Chance 10 11 Off T/O 4 13

Score tied - 0 times. Lead changed - 1 time.

In Paint 42 32

Points AR MO

Fast Break 6 16

Bench 32 23

#### Oklahoma 65 • 15-4.2-4 SEC

			Total	3-Ptr		Re	bound	ds .							
##	Player		FG-FGA	FG-FGA	FT-FTA	Off	Def	Tot	PF	TP	А	TO	Blk	Stl	Min
10	Sam Godwin	f	2-5	0-0	1-4	2	0	2	1	5	0	0	1	0	17
14	Jalon Moore	f	6-14	0-3	1-2	1	5	6	2	13	1	3	1	1	37
00	Jeremiah Fears	g	4-8	1-1	7-7	1	4	5	2	16	3	2	0	0	31
02	Brycen Goodine	g	3-6	3-6	0-0	0	3	3	4	9	0	2	0	1	20
15	Duke Miles	g	2-5	0-1	2-2	2	5	7	0	6	3	2	0	1	31
01	Kobe Elvis		0-1	0-1	0-0	0	2	2	1	0	1	1	0	0	14
05	Mohamed Wague		0-1	0-0	2-2	0	0	0	4	2	0	2	0	2	11
07	Dayton Forsythe		0-0	0-0	0-0	0	0	0	0	0	1	1	0	1	3
35	Glenn Taylor Jr.		3-7	2-5	0-0	0	6	6	2	8	2	0	0	0	23
45	Luke Northweather		1-4	1-4	3-3	0	1	1	2	6	0	0	0	0	13
	Team					2	1	3							
	Totals		21-51	7-21	16-20	8	27	35	18	65	11	13	2	6	200
	FG % 1st Half: 13-31						21-51		1.2%						Deadball
	3FG % 1st Half: 7-16					me:	7-21		3.3%					F	tebounds 3
	FT % 1st Half: 2-4	50.0% 2	nd half: 14	-16 87	5% Ga	me:	16-20	8	0.0%						5

#### Arkansas 62 • 12-8,1-6 SEC

			Total	3-Ptr		Re	boun	ds							
##	Player		FG-FGA	FG-FGA	FT-FTA	Off	Def	Tot	PF	TP	А	то	Blk	Stl	Min
03	Adou Thiero	f	2-4	1-2	5-6	1	4	5	2	10	0	2	0	2	30
09	Jonas Aidoo	f	0-0	0-0	0-0	0	1	1	1	0	0	1	0	0	9
11	Karter Knox	f	3-7	2-4	0-0	0	4	4	1	8	1	0	1	0	35
01	Johnell Davis	g	5-16	3-11	5-6	1	2	3	3	18	0	1	0	4	36
21	D.J. Wagner	g	5-12	1-3	2-3	2	2	4	2	13	5	2	0	1	37
04	Trevon Brazile		1-2	0-1	1-1	1	1	2	2	3	0	1	0	0	17
24	Billy Richmond III		0-3	0-0	0-0	0	0	0	1	0	0	1	0	0	9
44	Zvonimir Ivisic		4-10	2-6	0-0	0	6	6	2	10	4	1	3	0	27
	Team					2	2	4							
	Totals		20-54	9-27	13-16	7	22	29	14	62	10	9	4	7	200
	FG % 1st Half: 11-27	40.7% 2	nd half: 9	-27 33	3% Ga	me:	20-54	1	37.0%						Deadball
	3FG % 1st Half: 5-13	38.5% 2	nd half: 4	-14 28	6% Ga	me:	9-27	3	33.3%					F	Rebounds
	FT % 1st Half: 4-5	80.0% 2	nd half: 9	-11 81	8% Ga	me:	13-16	8	31.3%						3,1
Offic	tials: Jason Baker.Todd Au	stin.loe Lindsav													
		,,													

Technical fouls: Oklahoma-None. Arkansas-None.

Attendance: 19200

Score by periods	1st	2nd	Total
Oklahoma	35	30	65
Arkansas	31	31	62
st FG - OK 2nd-00:00, AR 2nd-0 rgest lead - OK by 13 1st-04:05		ò.	

Last FG - OK 2nd-00:00, AR 2nd-02:13. Largest lead - OK by 13 1st-04:05, AR by 6 2nd-10:06. OK led for 22:28. AR led for 11:14. Game was tied for 06:18.



Arl	kansas 89 • 13-8,2-6 SE	с														
				Total	3-Ptr		Re	boun	ds							
==	Player			FG-FGA	FG-FGA	FT-FTA	Off	Def	Tot	PF	ΤР	Α	то	Blk	Stl	Min
03	Adou Thiero		f	5-10	1-3	10-12	2	6	8	3	21	0	2	0	3	35
11	Karter Knox		f	4-7	2-3	0-0	1	3	4	3	10	1	0	0	2	34
44	Zvonimir Ivisic		f	5-8	4-7	0-0	0	4	4	2	14	1	1	0	1	25
01	Johnell Davis		g	7-14	3-6	1-2	0	5	5	2	18	6	1	0	2	38
21	D.J. Wagner		g	7-13	2-4	1-2	0	3	3	2	17	8	1	0	0	37
04	Trevon Brazile			2-3	1-2	0-0	0	2	2	2	5	0	1	1	1	10
09	Jonas Aidoo			0-0	0-0	0-0	0	0	0	3	0	0	1	1	0	10
24	Billy Richmond III			2-3	0-0	0-0	0	2	2	1	4	1	0	0	1	11
	Team						1	1	2							
	Totals			32-58	13-25	12-16	4	26	30	18	89	17	7	2	10	200
	FG % 1st Half: 16-33	48.5%	21	nd half: 16	5-25 64	.0% Ga	me:	32-58	5	5.2%						Deadball
	3FG % 1st Half: 9-18	50.0%						13-25		2.0%					8	Rebounds 2.1
	FT % 1st Half: 5-6	83.3%	21	nd half: 7	-10 70	.0% Ga	me:	12-16	7	5.0%						2,1

<mark>89</mark> 79

79

2nd Fast Chance Break 3 18 12 5

Bench 9 10

Off T/O 12 13

뇫

#### Kentucky 79 • 15-6,4-4 SEC

			Total	3-Ptr		Re	bound	ds							
==	Player		FG-FGA	FG-FGA	FT-FTA	Off	Def	Tot	PF	TP	А	TO	Blk	Stl	Min
15	Ansley Almonor	f	4-6	3-5	1-1	2	1	3	2	12	2	0	0	0	25
22	Amari Williams	f	9-13	0-0	4-7	3	8	11	3	22	3	3	0	1	26
00	Otega Oweh	g	5-13	0-1	0-1	1	1	2	0	10	0	1	0	0	31
02	Jaxson Robinson	g	6-9	4-6	4-8	0	3	3	0	20	2	2	0	0	34
04	Koby Brea	g	2-8	1-6	0-0	0	4	4	1	5	1	2	0	0	30
05	Collin Chandler		1-3	0-1	0-1	0	0	0	1	2	0	1	0	0	17
07	Andrew Carr		1-4	1-2	0-0	0	4	4	3	3	1	1	1	0	15
10	Brandon Garrison		1-4	0-1	0-0	2	1	3	1	2	2	1	0	1	14
11	Travis Perry		1-2	1-1	0-0	0	1	1	0	3	0	2	0	0	8
	Team					1	1	2							
	Totals		30-62	10-23	9-18	9	24	33	11	79	11	13	1	2	200
	FG % 1st Half: 17-29 3FG % 1st Half: 7-10 FT % 1st Half: 4-8	70.0% 2	nd half: 3	-13 23.	1% Ga		30-62 10-23 9-18	4	8.4% 3.5% 0.0%						Deadball Rebounds 5

Officials: Vladimir Voyard-Tadal, Don Daily, Terry Oglesby Technical fouls: Arkansas-Johnell Davis; Billy Richmond III. Kentucky-Amari

Williams.

Attendance: 21266

In Paint 32 38 
 1st
 2nd
 Total

 46
 43
 89

 45
 34
 79
 Score by periods Points AR UK Arkansas Kentucky Score tied - 3 times. Lead changed - 6 times.

Last FG - AR 2nd-00:29, UK 2nd-00:18. Largest lead - AR by 14 2nd-02:49, UK by 6 1st-16:06. AR led for 26:09. UK led for 12:58. Game was tied for 00:53.

GAME 23	A	ŌJ	#3/3 Alabama ARKANSAS 3, 2025 • Fayetteville,	40 <mark>34</mark> Ark.	45 <mark>47</mark> • Bud W	85 <mark>81</mark> alton	<b>81</b> Arena	
Alabama 85 • 20-3,9-1	SEC							

			Total	3-Ptr		Re	bound	ds .							
==	Player		FG-FGA	FG-FGA	FT-FTA	Off	Def	Tot	PF	TP	Α	TO	Blk	Stl	Min
04	Grant Nelson	f	5-7	0-1	5-6	1	3	4	3	15	3	0	2	0	27
15	Jarin Stevenson	f	1-2	0-1	2-3	1	4	5	2	4	1	0	1	1	22
11	Clifford Omoruyi	с	4-6	0-0	1-2	2	1	3	3	9	0	1	0	0	22
01	Mark Sears	g	5-12	1-4	0-0	0	3	3	1	11	3	6	0	1	34
08	Chris Youngblood	g	5-9	2-6	3-5	1	2	3	1	15	1	2	0	0	31
00	Labaron Philon		1-6	0-3	0-0	0	1	1	1	2	3	0	0	1	18
02	Aden Holloway		3-7	2-4	0-0	0	5	5	1	8	4	0	0	1	23
10	Mouhamed Dioubate		7-9	0-0	0-0	2	2	4	4	14	2	4	0	1	15
22	Aiden Sherrell		3-4	0-0	1-2	2	1	3	0	7	0	1	0	0	8
	Team					2	2	4							
	Totals		34-62	5-19	12-18	11	24	35	16	85	17	14	3	5	200
	FG % 1st Half:         16-27         59.3%           3FG % 1st Half:         3-9         33.3%           FT % 1st Half:         5-6         83.3%	2	nd half: 2	-10 20.	0% Ga	me:	34-62 5-19 12-18	2	i4.8% 16.3% i6.7%						Deadball Rebounds 1,1

Arkansas 81 • 14-9.3-7 SEC

				Total	3-Ptr		Re	boun	ds .							
##	Player			FG-FGA	FG-FGA	FT-FTA	Off	Def	Tot	PF	ΤР	Α	TO	Blk	Stl	Min
03	Adou Thiero		f	8-14	1-1	5-6	3	3	6	4	22	2	3	0	2	24
11	Karter Knox		f	0-4	0-0	0-0	2	1	3	2	0	1	1	0	0	30
44	Zvonimir Ivisic		f	10-18	5-9	2-4	2	5	7	3	27	2	1	3	3	31
01	Johnell Davis		g	4-13	1-5	4-4	1	2	3	4	13	0	1	0	1	29
21	D.J. Wagner		g	1-6	0-4	6-6	0	0	0	0	8	9	2	0	1	35
04	Trevon Brazile			1-1	0-0	0-0	2	4	6	0	2	0	0	2	0	18
09	Jonas Aidoo			0-3	0-0	0-0	0	1	1	1	0	0	0	1	0	8
24	Billy Richmond III			4-6	0-1	1-1	2	2	4	4	9	1	2	1	2	25
	Team						1	1	2				1			
	Totals			28-65	7-20	18-21	13	19	32	18	81	15	11	7	9	200
	FG % 1st Half: 13-37	35.1%	21	nd half: 15	5-28 53.	.6% Ga	me:	28-65	4	3.1%						Deadball
	3FG % 1st Half: 4-9	44.4%	21	nd half: 3	-11 27.	3% Ga	me:	7-20	3	5.0%					F	Rebound
	FT % 1st Half: 4-4	100.0%	21	nd half: 14	-17 82	.4% Ga	me:	18-21	8	5.7%						2,3

Officials: Lucas Santos,Courtney Green,Doug Shows Technical fouls: Alabama-Chris Youngblood. Arkansas-Zvonimir Ivisic.

Attendance: 19200

1st	2nd	Total		In	Off	2nd	
40	45	85	Points	Paint		Chance	
34	47	81	AR	56 36	15	12	
	40	40 45	40 45 85	40 45 85 Points UA	40 45 85 Points Paint 24 47 91 UA 56	40 45 85 Points Paint T/O UA 56 15	40 45 85 Points Paint T/O Chance UA 56 15 12

Last FG - UA 2nd-00:57, AR 2nd-00:38. Largest lead - UA by 18 2nd-12:17, AR by 2 1st-19:23. UA led for 38:06. AR led for 00:13. Game was tied for 01:22.



		5.00	3	ł	eb. 5, 2(	)25 • Au	stin,	Теха	as •	Mood	y Ce	nter				
Ark	ansas 78 • 14-8,3-6	SEC														
	-,			Total	3-Ptr		Re	boun	ds							
	Player			FG-FGA	FG-FGA	FT-FTA	Off	Def	Tot	PF	TP	Α	то	Blk	Stl	Min
03	Adou Thiero		f	4-5	0-0	6-12	0	5	5	5	14	2	1	1	0	22
11	Karter Knox		f	1-2	1-1	6-6	1	3	4	4	9	2	2	1	2	35
44	Zvonimir Ivisic		f	4-10	1-3	0-1	0	12	12	4	9	2	1	4	0	36
01	Johnell Davis		g	7-15	4-8	6-6	1	4	5	2	24	2	1	0	4	39
21	D.J. Wagner		g	4-13	1-4	4-4	0	3	3	1	13	4	3	0	1	37
04	Trevon Brazile			1-3	0-1	1-2	0	2	2	2	3	1	0	0	1	17
09	Jonas Aidoo			1-2	0-0	0-0	0	0	0	1	2	1	0	0	0	4
24	Billy Richmond III			0-0	0-0	4-4	1	1	2	4	4	0	1	1	0	10
	Team						0	3	3							
	Totals			22-50	7-17	27-35	3	33	36	23	78	14	9	7	8	200
	FG % 1st Half: 10-22	45.59	6 21	nd half: 12	2-28 42.	.9% Ga	me:	22-50	4	14.0%						Deadball
	3FG % 1st Half: 2-8	25.09					me:	7-17		11.2%					F	Rebounds
	FT % 1st Half: 13-18	72.29	6 2ı	nd half: 14	I-17 82.	.4% Ga	me:	27-35	7	77.1%						5
Tov	as 70 • 15-8,4-6 SEC															
Tex	as 70 • 15-6,4-0 SEC	-		Total	3-Ptr		Ro	boun	de							
	2			1	1		1								اس	
##	Player			FG-FGA	FG-FGA	FT-FTA	Off	Def	Tot	PF	TP	A	TO	Blk	Stl	Min
05	Kadin Shedrick		f	3-5	0-0	4-8	4	4	8	2	10	1	1	2	1	19
06	Arthur Kaluma		f	3-11	0-3 2-5	6-6	3	10	13	4	12	0	3	1	1	33
00	Jordan Pope		g	3-6		0-0	0	0	0		8	1	1	0	0	25
12	Tramon Mark		g	0-2	0-1	0-0	0	4	4	4	0 25	1	0	0	0	21
20	Tre Johnson		g	6-22	3-9	10-12	0	5	5			4	1	0	2	37
01	Julian Larry			5-9	1-3	0-1	0	0	0	3	11	3	3	0	1	28
10	Nic Codie			0-0	0-0	0-0	1	1	2	0	0	0	0	0	0	3
21	Ze'rik Onyema			0-4 1-1	0-0 0-0	0-0	2	2	4	2	0	1	0	0	0	15 9
22 25	Devon Pryor Jayson Kent			1-1	0-0	0-0	0	1	1	0	2	0	0	0	0	10
25	Team			1-4	0-1	0-0	3	0	3	0	2	0	1	0	0	10
	Totals			22-64	6-22	20-27	13	28	41	24	70	12	11	3	5	200
	10(0)5			22 04	0 22	2027	1 15	20	71	24	101	12		5	5	200
	FG % 1st Half: 10-28	35.79						22-64		34.4%						Deadball
	3FG % 1st Half: 2-10 FT % 1st Half: 2-3	20.09 66.79					me: me:	6-22 20-27		27.3% 74.1%						Rebounds 3
	ials: Jeb Hartness, Steven			nox												
	nical fouls: Arkansas-Nor Idance: 10799	ie. Texas-r	ione.													
Auci	idance. 10755															
Scor	e by periods		1st	2nd T	otal					In	0		2nd		ist	
Arka	insas		35		78			Point AR	s	Paint 26	T/ 1		Chance 4	e Bro		Bench 9
Теха	IS		24	46	70			тх		30	8		8	1		15
	· · · · · · · · · · · · · · · · · · ·	0.40								<i>c</i> -						
	G - AR 2nd-02:14, TX 2nd-0 st lead - AR by 23 2nd-14:22		t-19:03.								ore tied ad chai					
AR lea	d for 36:05. TX led for 01:57	. Game wa	s tied for	01:58.												
	GAME 24			EO	LSU			35	5	23	ļ	58 F	7(		~	
	UAML 24	1 5		138		242		34		36	-	70	/			
l ē	3CT 2	_			ARKAN			-	_			I U				62
				Feb. 12	2, 2025	<ul> <li>Fayett</li> </ul>	evill	e, A	rk. •	• Bud	Wali	ton /	Aren	la 💧	20	
LSU	58 • 12-12,1-10 SE	с														
	,			Total	3-Ptr		Re	boun	ds							
##	Player			FG-FGA	FG-FGA	FT-FTA	Off	Def	Tot	PF	ΤР	A	то	Blk	Stl	Min
10	Daimion Collins		f	2-7	0-1	0-1	2	4	6	3	4	1	2	0	0	11
11	Corey Chest		f	3-6	0-0	1-2	2	3	5	1	7	1	0	1	0	24
01	Jordan Sears		g	1-5	0-0	0-0	0	3	3	4	2	3	1	0	0	24
04	Dji Bailey		g	1-3	0-1	0-0	2	3	5	3	2	2	1	1	2	29
05	Cam Carter		g	4-15	3-7	2-2	0	3	3	2	13	4	2	0	0	33
00	Vyctorius Miller		ь	4-5	1-2	0-0	0	2	2	0	9	0	1	0	0	14
02	Mike Williams III			0-3	0-3	0-0	0	1	1	2	0	0	0	0	1	6
03	Curtis Givens III			0-4	0-1	0-0	0	0	0	1	0	2	0	0	0	13
06	Robert Miller III			8-13	0-0	0-1	2	2	4	2	16	0	2	0	1	29

			Total	3-Ptr		Re	boun	ds							
==	Player		FG-FGA	FG-FGA	FT-FTA	Off	Def	Tot	PF	ΤР	Α	то	Blk	Stl	Min
10	Daimion Collins	f	2-7	0-1	0-1	2	4	6	3	4	1	2	0	0	11
11	Corey Chest	f	3-6	0-0	1-2	2	3	5	1	7	1	0	1	0	24
01	Jordan Sears	g	1-5	0-4	0-0	0	3	3	4	2	3	1	0	0	27
04	Dji Bailey	g	1-3	0-1	0-0	2	3	5	3	2	2	1	1	2	29
05	Cam Carter	g	4-15	3-7	2-2	0	3	3	2	13	4	2	0	0	33
00	Vyctorius Miller		4-5	1-2	0-0	0	2	2	0	9	0	1	0	0	14
02	Mike Williams III		0-3	0-3	0-0	0	1	1	2	0	0	0	0	1	6
03	Curtis Givens III		0-4	0-1	0-0	0	0	0	1	0	2	0	0	0	13
06	Robert Miller III		8-13	0-0	0-1	2	2	4	2	16	0	2	0	1	29
08	Trey'Dez Green		0-0	0-0	0-0	0	1	1	0	0	0	0	0	0	3
20	Derek Fountain		2-3	1-1	0-0	1	1	2	1	5	0	0	0	1	11
	Team					1	0	1							
	Totals		25-64	5-20	3-6	10	23	33	19	58	13	9	2	5	200
	FG % 1st Half: 15-36 41.3 3FG % 1st Half: 4-14 28.0					me: me:	25-64 5-20		9.1% 5.0%						Deadball ebounds
	FT % 1st Half: 1-4 25.0	0% 2r	nd half: 2	2-2 100	0% Ga	me:	3-6	5	0.0%						0,1

#### Arkansas 70 • 15-9,4-7 SEC

				Total	3-Ptr		Re	boun	ds							
##	Player			FG-FGA	FG-FGA	FT-FTA	Off	Def	Tot	PF	TP	Α	то	Blk	Stl	Min
03	Adou Thiero		f	2-8	0-1	2-4	2	5	7	1	6	3	1	0	0	27
11	Karter Knox		f	4-5	1-2	0-2	1	7	8	0	9	0	2	1	1	34
44	Zvonimir Ivisic		f	10-13	3-5	2-2	0	3	3	1	25	0	1	4	1	28
01	Johnell Davis		g	4-13	0-2	3-5	0	3	3	1	11	0	0	0	3	36
21	D.J. Wagner		g	4-8	0-1	2-2	1	2	3	3	10	7	3	0	0	28
04	Trevon Brazile			1-1	0-0	1-2	0	4	4	1	3	1	1	1	0	14
09	Jonas Aidoo			1-2	0-0	0-0	0	5	5	2	2	2	0	1	0	11
24	Billy Richmond III			2-4	0-1	0-0	0	3	3	1	4	4	0	0	0	22
	Team						3	0	3							
	Totals		Т	28-54	4-12	10-17	7	32	39	10	70	17	8	7	5	200
	FG % 1st Half: 13-29 3FG % 1st Half: 2-7 FT % 1st Half: 6-9	44.8% 28.6% 66.7%	2ni	d half: 2	-5 40	.0% Ga	me:	28-54 4-12 10-17	3	51.9% 33.3% 58.8%						Deadball Rebounds 2

Officials: Tony Chiazza, Kipp Kissinger, Joe Lindsay Technical fouls: LSU-None. Arkansas-None. Attendance: 19200

Bench 31 11

re by periods	1st	2nd	Total		In	Off	2nd	Fast	
U	35	23	58	Points	Paint	T/O	Chance	Break	
rkansas	34	36	70	LS	36 40	8	16	4	

Last FG - LS 2nd-02:39, AR 2nd-01:06. Largest lead - LS by 5 1st-18:45, AR by 12 2nd-00:40. LS led for 10:58. AR led for 26:48. Game was tied for 02:02.

Score tied - 6 times. Lead changed - 11 times.



#### Arkansas 61 • 15-10,4-8 SEC

~	xansas 01 • 15-10,4-8 5	LC													
			Total	3-Ptr		Re	boun	ds .							
##	Player		FG-FGA	FG-FGA	FT-FTA	Off	Def	Tot	PF	ΤР	Α	TO	Blk	Stl	Min
03	Adou Thiero	f	2-6	1-2	5-6	2	1	3	5	10	4	3	1	1	32
11	Karter Knox	f	7-9	3-4	0-0	1	4	5	2	17	0	1	1	1	35
44	Zvonimir Ivisic	f	3-5	2-3	5-6	2	4	6	1	13	1	1	4	0	20
01	Johnell Davis	g	3-13	1-7	0-0	0	3	3	3	7	1	4	0	2	28
21	D.J. Wagner	g	2-6	0-2	0-1	0	2	2	2	4	2	3	0	1	27
04	Trevon Brazile		0-2	0-2	0-0	0	2	2	0	0	1	0	1	0	14
09	Jonas Aidoo		1-1	0-0	2-4	0	3	3	2	4	3	0	1	1	20
24	Billy Richmond III		2-6	0-1	2-2	2	4	6	2	6	2	4	0	1	24
	Team					1	1	2				1			
	Totals		20-48	7-21	14-19	8	24	32	17	61	14	17	8	7	200
	FG % 1st Half: 8-21	38.1% 2	nd half: 12	2-27 44.	4% Ga	me:	20-48	4	1.7%						Deadball
	3FG % 1st Half: 3-9					me:	7-21		3.3%					F	lebounds
	FT % 1st Half: 9-12	75.0% 2	nd half: 5	5-7 71.	.4% Ga	me:	14-19	7	3.7%						2

#### Texas A&M 69 • 20-5,9-3 SEC

			Total	3-Ptr		Re	boun	ds .							
	Player		FG-FGA	FG-FGA	FT-FTA	Off	Def	Tot	PF	ТР	Α	то	Blk	Stl	Min
21	Pharrel Payne	f	3-5	0-0	0-2	2	2	4	4	6	0	0	1	0	21
23	Henry Coleman III	f	3-7	0-0	0-0	1	2	3	3	6	0	0	0	0	23
01	Zhuric Phelps	g	4-10	1-4	3-4	0	9	9	0	12	1	2	0	4	29
04	Wade Taylor IV	g	4-13	3-9	7-8	0	1	1	0	18	9	5	0	3	35
35	Manny Obaseki	g	1-3	0-0	0-0	0	0	0	2	2	1	1	1	0	14
00	Jace Carter		1-1	0-0	0-0	0	1	1	1	2	0	0	0	1	9
02	Hayden Hefner		0-1	0-1	2-2	0	1	1	2	2	0	0	0	0	10
09	Solomon Washington		2-5	0-1	0-0	1	3	4	1	4	0	0	2	1	27
10	C.J. Wilcher		2-4	2-4	0-0	0	0	0	1	6	0	0	0	0	7
11	Andersson Garcia		4-8	0-1	3-5	4	1	5	0	11	3	1	0	2	25
	Team					4	3	7				1			
	Totals		24-57	6-20	15-21	12	23	35	14	69	14	10	4	11	200
	FG % 1st Half: 10-27 3FG % 1st Half: 4-12 FT % 1st Half: 9-12	33.3%	2nd half:	2-8 25	.0% Ga	me:	24-57 6-20 15-21	3	42.1% 30.0% 71.4%						Deadball tebounds 3

Officials: Garrick Shannon, Jeb Hartness, Don Daily Technical fouls: Arkansas-None. Texas A&M-None.

Attendance: 10752

Score by periods	1st	2nd	Total		In	Off	2nd	Fast	
Arkansas	28	33	61	Points	Paint	T/O	Chance	Break	Ber 1
Texas A&M	33	36	69	AR AM	22 34	20	7	4 10	2

Score tied - 5 times. Lead changed - 3 times.

Score tied - 6 times. Lead changed - 9 times.

Last FG - AR 2nd-00:15, AM 2nd-02:01. Largest lead - AR by 8 1st-16:43, AM by 11 2nd-02:45. AR led for 08:20. AM led for 28:24. Game was tied for 03:16.

	GAME 27		85	#15/16 M Arkans			48 41		7 1		85 12	92	2		
-			Feb. 2		• Fayett	evill				_	-	Aren	a	20	3
Mi	ssouri 85 • 20-7,9-5 SEC														
			Total	3-Ptr		Re	boun	ds							
##	Player		FG-FGA	FG-FGA	FT-FTA	Off	Def	Tot	PF	TP	Α	то	Blk	Stl	Min
11	Trent Pierce	f	2-6	1-3	0-0	3	3	6	4	5	1	0	1	0	16
25	Mark Mitchell	f	5-10	0-2	7-9	2	5	7	3	17	3	6	0	0	31
00	Anthony Robinson II	g	0-2	0-1	3-5	0	1	1	2	3	5	1	0	4	20
02	Tamar Bates	g	3-6	3-4	0-0	3	1	4	3	9	1	1	0	1	22
12	Tony Perkins	g	5-11	0-3	0-0	3	1	4	0	10	3	4	0	0	28
01	Marques Warrick		6-11	4-6	0-0	1	1	2	1	16	0	0	0	1	19
04	Marcus Allen		0-0	0-0	0-0	1	1	2	1	0	0	1	0	0	7
21	Peyton Marshall		0-0	0-0	0-0	1	1	2	4	0	0	1	0	0	4
23	Aidan Shaw		1-1	0-0	0-0	2	1	3	3	2	0	2	0	0	8
31	Caleb Grill		4-14	2-12	3-3	1	1	2	2	13	0	1	0	2	30
35	Jacob Crews		4-7	2-5	0-0	0	0	0	3	10	1	1	0	0	15
	Team					0	2	2							
	Totals		30-68	12-36	13-17	17	18	35	26	85	14	18	1	8	200
	3FG % 1st Half: 8-19	42.1% 2r	nd half: 4	-33 36. -17 23. -12 75.	5% Ga	me:	30-68 12-36 13-17	3	4.1% 3.3% 6.5%						Deadball Rebounds 3,1

#### Arkansas 92 • 16-11,5-9 SEC

Last FG - MO 2nd-00:40, AR 2nd-00:53. Largest lead - MO by 8 1st-02:19, AR by 11 2nd-06:07. MO led for 17:12. AR led for 20:01. Game was tied for 02:47.

			Total	3-Ptr		Re	boun	ds							
##	Player		FG-FGA	FG-FGA	FT-FTA	Off	Def	Tot	PF	TP	Α	то	Blk	Stl	Min
03	Adou Thiero	f	4-9	0-1	3-6	0	5	5	1	11	4	0	0	2	25
11	Karter Knox	f	5-7	1-3	3-4	0	2	2	4	14	0	2	0	1	36
44	Zvonimir Ivisic	f	6-8	1-3	7-7	2	2	4	3	20	0	3	2	2	27
01	Johnell Davis	g	5-11	3-7	5-6	1	1	2	1	18	4	3	0	4	39
21	D.J. Wagner	g	4-10	1-3	8-10	0	1	1	0	17	3	3	0	2	33
04	Trevon Brazile		1-2	0-1	0-0	0	2	2	2	2	0	1	0	0	13
09	Jonas Aidoo		2-2	0-0	2-4	2	3	5	2	6	1	1	1	0	15
24	Billy Richmond III		2-4	0-0	0-0	2	3	5	5	4	3	3	1	0	12
	Team					1	1	2							
	Totals		29-53	6-18	28-37	8	20	28	18	92	15	16	4	11	200
	FG % 1st Half: 15-28 53.6 3FG % 1st Half: 1-10 10.0					me: me:	29-53 6-18		4.7% 13.3%						Deadball Rebounds
	FT % 1st Half: 10-13 76.9						28-37		5.7%						6,2
Tech	ials: Josue Nieves,Wil Howard,Cou Inical fouls: Missouri-None. Arkans ndance: 19200														
Sco	re by periods	1st	2nd T	otal					In	0		2nd	Fa		
Mis	souri	48	37	85			Point MO	s	Paint 28	T/ 1		Chance 17	Bre		Bench 41
Arka	ansas	41	51	92			AR		44	3		9	2		12

60 ARKANSAS #1/1 Auburn 60 67 27 33 **GAME 26** 6 33 34 ווחכ Feb. 19, 2025 • Auburn, Ala. • Neville Arena

#### Arkansas 60 • 15-11,4-9 SEC

				Total	3-Ptr		Re	boun	ds							
##	Player			FG-FGA	FG-FGA	FT-FTA	Off	Def	Tot	PF	TP	А	TO	Blk	Stl	Min
03	Adou Thiero		f	6-13	1-3	3-6	2	2	4	2	16	0	0	0	1	31
11	Karter Knox		f	5-6	1-1	0-2	0	4	4	1	11	0	2	1	2	29
44	Zvonimir Ivisic		f	0-10	0-9	0-0	1	7	8	1	0	0	3	3	2	30
01	Johnell Davis		g	5-9	0-2	4-5	0	3	3	1	14	4	0	0	3	37
21	D.J. Wagner		g	5-12	1-4	0-1	0	2	2	1	11	5	3	0	1	37
04	Trevon Brazile			0-0	0-0	0-0	0	0	0	2	0	0	1	0	0	8
09	Jonas Aidoo			0-0	0-0	0-0	0	2	2	4	0	0	0	0	1	9
24	Billy Richmond III			4-5	0-0	0-0	0	4	4	2	8	1	1	1	0	19
	Team						1	1	2				1			
	Totals			25-55	3-19	7-14	4	25	29	14	60	10	11	5	10	200
	FG % 1st Half: 12-28 3FG % 1st Half: 1-9 FT % 1st Half: 2-6	42.9% 11.1% 33.3%	2	nd half: 2	10 20	.0% Ga	me: me: me:	25-55 3-19 7-14	1	15.5% 15.8% 60.0%						Deadball Rebounds 4

#### Auburn 67 • 24-2,12-1 SEC

				Total	3-Ptr		Re	boun	ds							
##	Player			FG-FGA	FG-FGA	FT-FTA	Off	Def	Tot	PF	TP	Α	TO	Blk	Stl	Min
05	Chris Moore		f	1-2	0-1	0-0	0	1	1	0	2	0	1	0	1	13
04	Johni Broome		с	7-15	0-3	2-2	4	9	13	2	16	3	2	0	0	33
44	Dylan Cardwell		с	0-1	0-0	0-2	3	0	3	0	0	1	2	1	0	19
02	Denver Jones		g	3-9	1-3	2-2	1	2	3	0	9	1	1	0	0	30
13	Miles Kelly		g	3-10	1-6	0-0	1	7	8	1	7	1	2	0	4	35
00	Tahaad Pettiford			1-4	1-4	1-2	0	2	2	4	4	4	1	0	0	17
10	Chad Baker-Mazara			4-8	1-5	6-6	0	3	3	2	15	0	3	0	0	25
31	Chaney Johnson			6-13	0-2	2-3	2	4	6	4	14	1	0	1	2	28
	Team						2	1	3							
	Totals			25-62	4-24	13-17	13	29	42	13	67	11	12	2	7	200
	FG % 1st Half: 12-31 3FG % 1st Half: 4-14 FT % 1st Half: 5-8	38.7% 28.6% 62.5%	2r	nd half: 0	-31 41. -10 0. -9 88.	0% Ga	me:	25-62 4-24 13-17	1	10.3% 16.7% 76.5%						Deadball Rebounds 3

Officials: Steven Anderson, K.B. Burdett Jr., Doug Shows Technical fouls: Arkansas-Zvonimir Ivisic. Auburn-Chad Baker-Mazara. Attendance: 9121

Score by periods 
 1st
 2nd
 Total

 27
 33
 60

 33
 34
 67
 Arkansas Auburn

Score tied - 5 times. Lead changed - 11 times.

 Off
 2nd
 Fast

 T/O
 Chance
 Break
 Bench

 10
 2
 8
 8

 8
 16
 6
 33

Last FG - AR 2nd-03:06, AU 2nd-01:53. Largest lead - AR by 4 1st-06:43, AU by 9 2nd-06:29. AR led for 07:20. AU led for 29:38. Game was tied for 03:02.

In Points Paint AR 40 AU 30