	ARK RANK OPP RANK ARK RANK OPP RANK Day Ap/coach opponent	E / RESULTS TV RESULT • AILLY MES(🖩 ARKANSAS RAZO	KRACK
	Wed 16/16 -/- LIPSCOMB rk. Bud Walton Arena - Nolan Richardson Court		GAME 31: ARKANSAS RAZORBACKS vs MISSISSIP	
ov. 9 F	FTI 16/16 8/8 VS Baylor American Airlines Center	ESPNU L 67	72 Mai. 6, 2023 • Saturday • 11.00 and (c1) • Payettevine, Ark. • Bud walton Art	
ov. 13 🛛 🗤	Wed 18/21 -/- TROY			TV: SEC NETWORK Kevin Fitzgerald (PxP) Ron Slay (Analyst)
ov. 18	rk. Bud Walton Arena - Nolan Richardson Court Mon 20 /24 -/- PACIFIC		72 OVERALL 18-12 John Calipari (Clarion '82) vs. Mississippi State: 20-1	Watch ESPN
	rk. Bud Walton Arena - Nolan Richardson Court Fri 20 /24 -/- LITTLE ROCK	Links to: Video • Live Stats • Final St SEC Network W 79		RADIO: Learfield Razorback Sports Netw Chuck Barrett (PxP) Matt Zimmerman (Analyst)
-	rk. Bud Walton Arena - Nolan Richardson Court Mon 19/21 -/- MD-EASTERN SHORE	Links to: Video • Live Stats • Final St SEC + W 109		Arkansas Gameday App
	rk. Bud Walton Arena - Nolan Richardson Court CBS THANKSGIVING	Links to: Video • Live Stats • Final St		Sirius: 380 XM: 380 SXM App/Online Channel 970
	Thur 19/21 RV/RV vs Illinois	CBS L 77	90 SEC 8-9 at MSU: 62-37 (3rd yr) Career: 205-81 (9th yr)	MORE: <u>Live Stats</u> • <u>2024-25</u> Arkansas Media G
ansas city, m	10. T-Mobile Center ESPN SEC/ACC CHAL		Versus Mississippi State	VS MISS STATE: ALL SE
	Tues RV/RV -/- at Miami Watsco Center	ESPN2 W 76 Links to: Video • Live Stats • Final St		OVERALL (ARK-OPP) 35-3430 Home: (ARK-OPP) 23-922
	Sat RV/RV -/- UTSA rk. Bud Walton Arena - Nolan Richardson Court	SEC + W 75 Links to: Video • Live Stats • Final St	60 in the series. The series is tied at 30-30 since Arkansas joined the SEC.	Away: (ARK-OPP) 7-246 Neutral: (ARK-OPP) 5-12 MOST RECENT MEETINGS:
ac 10 1	JIMMY V CLASSI Tues RV/RV 14/14 vs Michigan	CEESPN W 89	22-8 advantage since the Razorbacks joined the SEC.	01/09/2016 W 82-68
ew York City,	, N.Y. Madison Square Garden	Links to: Video • Live Stats • Final St	tats Thiero Still Out	02/09/2016 L 78-46 01/10/2017 L 84-78
orth Little Ro	Sat RV/RV -/- vs Central Arkansas ock, Ark. Simmons Bank Arena	Links to: Video • Live Stats • Final St	overextension to his left knee in the second han of the missouri game	01/02/2018 22/- L 78-75 02/16/2019 L 77-67
yetteville, A	Sat RV/RV / NORTH CAROLINA A&T rk. Bud Walton Arena - Nolan Richardson Court	SEC Network W 95 Links to: Video • Live Stats • Final St	There is no timetable for his return.	01/22/2020 L 77-70 02/15/2020 L 78-77
yetteville, A	MON 23/RV -/- OAKLAND rk. Bud Walton Arena - Nolan Richardson Court	Links to: Video • Live Stats • Final St		02/20/2021 W 61-45 12/29/2021 L 81-69
	Sat 23/RV 1/1 at Tennessee * n. Thompson-Boling Arena at Food City Center - The Su	ESPN L 52 ummitt Links to: Video • Live Stats • Final St	76 • IN HOME WINS VERSUS MISSOURI AND TEXAS, Arkansas had two	02/05/2022 W 63-55 02/11/2023 L 70-64
	Wed RV /RV 23/22 OLE MISS * rk. Bud Walton Arena - Nolan Richardson Court	ESPN2 L 66 Links to: Video • Live Stats • Final St	73 ^ Scored 92 and 86 points, respectively, its best and third-best outputs of	02/17/2024 L 71-67 '24-25 NCAA STAT
	Sat RV/RV 8/8 FLORIDA * rk. Bud Walton Arena - Nolan Richardson Court	ESPN L 63 Links to: Video • Live Stats • Final Si	Π ^ Scored 41 and 42 points, respectively, in the first half. That was its	COMPARISON (BOLD = Leads Conf)
n. 14 1	Tues -//- at LSU * a. Pete Maravich Assembly Center - Dale Brown/Sue Gunter C		record and third-best outputs in the first half in SEC play this season (until scoring 43 in the first half at Vandy). Added 51 second-half points	76.1 115th Scoring Off. 79.2 58
in. 18 - S	Sat -/- RV/RV at Missouri *		83 versus Mizzou, its most second-half points all season.	70.2 129th Scoring Def. 73.6 22
an. 22	o. Mizzou Arena - Norm Stewart Court Wed -/· NV/NV GEORGIA *	SEC Network W 68	65 ^ Shot 52.9% from 3-point range vs Texas, its best shooting from deep this	+5.9 100th Scoring Margin +5.6 10 .464 96th FG% .452 15
an. 25 S	rk. Bud Walton Arena - Nolan Richardson Court Sat -/· -/RV OKLAHOMA *		65 • THAT ALL CHANGED AT SOUTH CAROLINA.	.418 72nd FG% Def435 16
	rk. Bud Walton Arena - Nolan Richardson Court Sat -/· 12/12 at Kentucky *	Links to: Video • Live Stats • Final St ESPN W 89	 A Scored 53 points, its second-lowest of the season (52 at Tennessee). A Scored 14 first-half points. That is the second-fewest by Arkansas in the 	.331 232nd 3PT% .310 31
	y. Rupp Arena at Central Bank Center - Cawood's Co Wed -/- RV/- at Texas *	ourt Links to: Video • Live Stats • Final St ESPN2 W 78	first half in the shot clock era. The fewest was 12 at Nebraska in the 1987 NIT. Overall, the 14 points ties for seventh-fewest in the first half.	7.1 249th 3PT Made/Gm 8.2 12 .315 63rd 3PT% Def366 33
ustin, Texas	s Moody Center Sat -/- 3/3 ALABAMA *	Links to: Video • Live Stats • Final St ESPN L 81		20.3 117th FTA/Gm 20.2 12
yetteville, A	rk. Bud Walton Arena - Nolan Richardson Court Wed -/· -/· LSU *	Links to: Video • Live Stats • Final St	first 17 3-point attempts at South Carolina and finished 3-of-22 (13.6%) –	.729 150th FT% .699 25
yetteville, A	rk. Bud Walton Arena - Nolan Richardson Court Sat -/- 8/9 at Texas A&M *	Links to: Video • Live Stats • Final St	 ^ Only had eight assists, just the third single-digit assist total for the 	14.8 113th FT Made/Gm 14.1 15 35.1 190th Reb./Gm 38.4 38
ryan-Colleg	ge Station, Texas Reed Arena - Gary Blair Court	Links to: Video • Live Stats • Final St	• AT VANDERBILT SOME THAT MAGIC RETURNED IN MEMORIAL GYM	0.3 204th Reb. Margin +5.6 10
uburn, Ala.	Wed -/- 1/1 at Auburn * .// Neville Arena	Links to: Video • Live Stats • Final St	to go up 43-35 that included two old-fashion 3-point plays by Karter Knov	1.23 145th A/TO Ratio 1.41 56
yetteville, A	Sat -/- 15/16 MISSOURI * rk. Bud Walton Arena - Nolan Richardson Court	ESPN W 92 Links to: Video • Live Stats • Final Si	and a highlight real steal and dunk by Trevon Brazile.	14.3 124th Assists/Gm 15.3 72 +1.2 116th TO Margin +2.5 42
yetteville, A	Wed -/- /- TEXAS * rk. Bud Walton Arena - Nolan Richardson Court	Links to: Video • Live Stats • Final St	from the field while holding Vandy to 1-of-16 shooting from the field over	12.8 107th TO Forced 13.4 65
olumbia, S.	Sat -/· -/· at South Carolina * C. Colonial Life Arena	SEC Network L 53 Links to: Video • Live Stats • Final St		11.6 158th TO/Gm 10.9 86
n r. 4 1 ashville, Te	Tues -/- W/N at Vanderbilt * enn. Memorial Gymnasium - Ingram Court	SEC Network W 90 Links to: Video • Live Stats • Final St		7.7 82nd Steals/Gm 9.3 16 16.3 130th Fouls/Gm 17.0 19
	Sat -/- 25/RV MISSISSIPPI STATE * rk. Bud Walton Arena - Nolan Richardson Court	SEC Network 11:00 an Links to: Video • Live Stats • Final St	were the most by the Hogs in an SEC game this year (third-most of the	5.7 5th Blocks/Gm 4.7 33
	SEC TOURNAMEN WED-SUN SEC TOURNAMENT		- Arkansas out-rebounded Vandy, 22-10, in the second half.	16.0 294th Bench Pts/Gm 29.6 19
	n. Bridgestone Arena	Links to: Video • Live Stats • Final S	and 12 I this year when out rebounding its opponent.	.525 120th Effective FG% .517 16 13.2 44th Fastbreak Pts 13.3 39
r. 20 & 2		e • Seattle • Wichita	 Oddly enough, Arkansas committed 15 turnovers at Vandy (one less that it did in the win over Mizzou). However, Arkansas is 14-9 this 	
ır. 21 & 2	23 Cleveland • Denver • I NCAA REGIONAL		year when committing at least 15 turnovers.	7 161
ar. 27 & 2 ar. 28 & 3	29 EAST: Newark • WEST: 30 SOUTH: Atlanta • MIDV	San Francisco	Getting to the Line • Arkansas was just 7-of-14 from the free throw line in the seven-point loss	6-8
	NCAA FINAL FOUR (San Antonio, 1		at #1 Auburn (who was 13-of-17). • Over the last four games, Arkansas is 87-of-117 (74.4%) at the line with 37,	
or. 5 or. 7	SEMIFINALS NCAA CHAMPIONSHIP		31, 27 and 22 attempts, respectively.	74 3 21

CHAMPION 4 OF FAMERS 6 FOURS 11 EIGHTS 14 SIXTEENS 31 TITLES 33 AMERICANS 36 BERTHS 48 DRAFT PICKS RUNNER-UP

THE DATODDACKS

	THE RAZO	RBACKS						Wing	Standing	МАХ
<u>No.</u>	Name		Pos.	Yr.	Ht.	Wt.	Hometown High School / Previous School	Span	Reach	Vertical
0	Jaden Karuletwa	Car-Rue-leh-Twah	G	Fr.	6-5	180	Sun Valley, Calif. / Village Christian HS	6-3	8-0	34"
1	Johnell "Nelly" Davis	john-ELL	G	Grad. Sr.	6-4	205	Gary, Ind. / 21st Century Charter HS / Florida Atlantic	6-8	8-4	32.5"
2	Boogie Fland		G	Fr.	6-2	180.	Bronx, N.Y. / Archbishop Stepinac HS	6-5.5	8-4	36"
3	Adou Thiero	uh-DEW thEErow (like Hero)	F	Jr.	6-8	220	Pittsburgh, Pa. / Quaker Valley HS / Kentucky	7-0	8-9	38.5"
4	Trevon Brazile	Trev-In "Brazil"	F	Jr.	6-10	230	Springfield, Mo. / Kickapoo HS / Missouri	7-3	9-1	41″
5	Casmir "Cash" Chavis	CASH-mere CHAY-vis	G	Fr.	6-0	180	Minneapolis, Minn.Park Center Senior HS	•	•	-
8	Melo Sanchez		G	Jr.	6-4	185	San Diego, Calif. / Veritas Academy / Hawai'i Pacific	-	-	-
9	Jonas Aidoo	AY-doo	F	Grad. Sr.	6-11	240	Durham, N.C. / Liberty Heights Athletic Institute / Tennessee	7-5	9-6	28"
11	Karter Knox		F	Fr.	6-6	220.	Tampa, Fla. / Overtime Elite – RWE	6-10	8-10	38.5"
14	Ayden Kelley		G	Fr.	5-10	170	Memphis, Tenn. / Northpoint (Miss.) Christian School	6-1.5	7-7	40″
21	D.J. Wagner		G	So.	6-4	195	Camden, N.J. / Camden HS / Kentucky	6-5.5	8-3	38"
24	Billy Richmond III		F	Fr.	6-5	205	Memphis, Tenn. / Camden (N.J.) HS	6-8.5	8-8	40″
25	Kareem Watkins		G	Grad. Sr.	5-8	175	Camden, N.J. / Kingsway Regional HS / Kentucky	5-7	6-9	39″
44	Zvonimir Ivišić	ZVON-uh-meer EE-Vee-sitch	F	So.	7-2	245	Vodice, Croatia / Kentucky	7-3.5	9-8	26"
45	Lawson Blake		F	Sr.	6-10	245	Fayetteville, Ark. / Fayetteville HS / Link Year (Mo.) Prep	6' 6.5"	8' 8.5"	31.0"

Head Coach: John Calipari (Clarion, 1982)

Associate Head Coach: Kenny Payne (Louisville, 2003)

Associate Head Coach: Chin Coleman (Lamar, 1997)

Assistant Coach/Recruiting Coordinator: Chuck Martin (Monmouth, 1993) Assistant Coach/Dir. of On-Court Player Development: Brad Calipari (Kentucky, 2019)

Special Assistant to the Head Coach: Bruiser Flint (Saint Joseph's, 1987)

Basketballl Assistant: Tyler Ulis (Kentucky, Dec. 2024)

Director of Operations: Riley Hall (Arkansas, 2016) Dir. of Student-Athlete Devel./Mid-South Recruitingr:Ronnie Brewer (Arkansas, 2015) Video Coordinator: Kevin Butty (San Diego State, 2020)

Head Coach

Associate Head Coach

Chief of Staff: Lunetha Pryor

Head Athletic Trainer: Matt Townsend (Idaho, 2017) Head Strength Coach: Dave Richardson (Louisiana-Monroe, 1989)

Graduate Assistants: Tony Hall (Arkansas Tech '21) • Darin Minniefield (Our Lady of the Lake '22) • Timajh Parker-Rivera (Towson '16) • Ray Surratt (Kentucky '24)

0

Jaden KARULETWA

Business



Johnell "Nelly" DAVIS FAU '24 (Business) • pursuing 2nd undergrad degree in Arts & Sciences



7

Boogie FLAND Arts & Sciences



Communications



Trevon BRAZILE Communications



General Manager: Chris Woolard (UCLA, 1997)

Kenny PAYNE Associate Head Coach



Casmir "Cash" CHAVIS **Recreation & Sport Management**



Melo SANCHEZ Communications



undergrad degree in Arts & Sciences



Karter KNOX Communications



Ayden KELLEY Rusiness



Chuck MARTIN Assistant Coach/ **Recruiting Coordinator**



D.J. WAGNER Communications



Communications



Kareem WATKINS Kentucky '24 (Finance) • pursuing Master's in Adult & Lifelong Learning

Riley HALL

Director of Operations



Zvonimir IVIŠIĆ Communications



Lawson BLAKE Exercise Science (Pre-Med)





Bruiser FLINT Special Assistant to the Head Coach



Tyler ULIS Basketball Assistant



Chris WOOLARD General Manager



Ronnie BREWER Director of Student-Athlete Development & Mid-South Recruiting



Video Coordinator

Court Player Development Dave RICHARDSON

Head Strength & Conditioning Coach



Matt TOWNSEND Head Athletic Trainer



• Over the last four games, Arkansas is averaging 29.3 attempts and 21.8 makes.

^ Arkansas season averages are 20.3 attempts and 14.8 makes.

^ The 74.4% at the last the last four is better than its season average of 72.9%.

Brazile Steps Up vs Texas and at Vandv

 Trevon Brazile stepped into the starting lineup versus Texas with Adou Thiero's injury. Brazile had HUGE games in two of his last three games and, despite scoring just 2 points with 6 boards at South Carolina, overall in the three starts: 10.0 ppg and 9.3 rpg • 11-of-18 FG (61.1%), 5-of-11 3PT (45.5%) • 28 total rebs • 34.0 min

^ Vs Texas: 12 points, a team-best eight rebounds and two assists while playing an SEC career-best 39:44.

- ^ At Vandy: had his first double-double of the season with 16 points and 14 rebounds.
- vs TEXAS:

A Had 10 points and six boards in the first half as the Hogs led by 12 at the break. Scored the Hogs' first six points of the game on back-to-back trevs ... Was a team-best +11 in the five-point win.

^ The 12 total points tied an SEC regular-season, career-high ... It was just Brazile's fourth double-digit scoring game of the season and first since accomplishing the feat in three-straight games in December (15 vs Michigan, 11 vs UCA and 11 vd NC A&T). In the 15 games between double-digit scoring efforts, Brazile had scored 59 points (3.93 ppg).

- ^ The eight rebounds vs Texas tied his rebound total from the previous four games.
- * He was 5-of-6 from the field. He was just 6-of-11 from the field in the previous seven games.

^ He was 2-of-3 from 3-point. It was his second game of the year to make more than two 3-pointers. He had not made a triple in the previous six games and was 3-of-10 from deep in the previous 10 games.

• at VANDERBILT:

Posted his first double-double of the season (7th for his career) thanks to a season and SEC career-high 16 points and a season and SEC career-high 14 rebounds ... HAD THREE HIGHLIGHT REEL DUNKS, including a steal and windmill throw down. A Was 6-of-8 from the field (6 makes tying an SEC career high) and was 3-of-5 from 3-point (3 makes is an SEC career high) ... Added two assists, two steals and two blocked shots.

Playing Short Handed

Arkansas has had at least one of its top 9 players miss a game or not be fully healthy 25 times this year.

^ Arkansas has had nine different starting lineups in 30 games.

^ In the last 12 games, Arkansas is 7-5 despite Boogie Fland having thumb surgery and Adou Thiero also missing the last two contests

^ Arkansas is 18-7 this year when the rotation has been shortened to 7 or 8.

^ Arkansas is 0-5 when each of its top 9 players were fully available and healthy. (The Hogs' 0-5 star to the SEC schedule.)

Block Party; Hogs #6 in NCAA

 Arkansas has blocked at least five shots 19 times this season, including 14 of the last 20 games and ranks 5th nationally / 2nd SEC in blocked shots, averaging 5.7 per game.

^ Arkansas had 11 rejections vs Troy, 10 each versus Oakland and Tennessee, and nine each versus both UCA and NC A&T.

^ In SEC games Arkansas has had highs of:

- 10 at TN 8 vs Fla 8 at Mizzou 8 at A&M 8 at Vandy 7 at TX 7 vs Bama 7 vs LSU
- ^ At Tennessee, Jonas Aidoo and Zvonimir Ivisic each had three blocked shots while Adou Thiero had two.
- ^ At Missouri, Adou Thiero and Zvonimir Ivisic each had three rejections. Ivisic added three rejections vs Oklahoma.
- ^ at Texas, Ivisic had four blocked shots
- ^ vs Alabama, lyisic had three blocked shots and Trevon Brazile added two
- ^ vs LSU, Ivisic had four blocked shots
- ^ at Texas A&M, Ivisic once again had four blocked shots
- ^ at Auburn, lvisic had three blocked shots
- Zvonimir Ivisic has multiple blocked shots in 19 of his 29 games
- ^ He ranks 2nd in the SEC / 20th NCAA in blocked shots (2.1 avg).
- ^ Had five blocked shots ONCE: vs Troy
- ^ Had four 4x: at Texas, vs LSU, at Texas A&M and at South Carolina
- ^ Had three 8x: vs Lipscomb, Pacific, UMES, at Tennessee, at Missouri, vs Oklahoma, vs Alabama and at Auburn

Strong February, March Has Been 50-50; But 6-4 in Last 10

- After a 1-6 January. Arkansas went 5-3 in February and is 1-1 in March.
- ^ Three of losses came to top 10 opponents, two were back-to-back road games

^ Those 3 losses were in a 4-game span to #3 Alabama (85-81), at #8 Texas A&M (69-61) and at #1 Auburn (67-60) ^ Arkansas had a road win at then #12 Kentucky, a home win over then #15 Missouri as well as a sweep of Texas.

LAST 10 GAMES (6-4) FG FG% 3PT 3PT% FT FT% REB/AVG A/AVG TO/AVG BLK.AVG STL/AVG PTS/AVG ARKANSAS 259-558 46.4% 67-195 34.4% 175-239 73.2% 334/33.4 139/13.9 119/11.9 55/5.5 80/8.0 760/76.0 **OPPONENTS** 268-623 43.0% 72-229 31.4% 135-185 73.0% 359/35.9 138/13.8 123/12.3 23/2.3 64/6.4 743/74.3

Last 12 GMS: Strong 2nd Halves Defending the 3; Shooting the 3

• Over the last 12 games, including all seven Razorback wins, Arkansas has shot the 3-point ball better in the second half, while holding down opponents from deep in the final 20 minutes.

• In the last 12 games, ARKANSAS AND OPPONENTS 1ST HALF 3PT SHOOTING VS 2ND HALF: 2nd Half from 3PT: 41-of-121 (33.9%)

- 1st Half from 3PT: 38-of-124 (30.6%) ^ ARK:
- ^ OPP: 1st Half from 3PT: 54-of-148 (36.5%)

• Highlights holding down opponents include:

UGA was	1ST HALF: 7-of-16 (43.8%)
OKLA was	1ST HALF: 5-of-9 (55.5%)
at UK was	1ST HALF: 7-of-10 (70%)
Bama was	1ST HALF: 3-of-9 (33.3%)
LSU was	1ST HALF: 4-of-14 (28.6%)
at TX A&M was	1ST HALF: 4-of-12 (33.3%)
at AUB was	1ST HALF: 4-of-14 (28.6%)
MIZ was	1ST HALF: 8-of-19 (42.1%)

2nd Half from 3PT: 28-of-111 (25.2%) 2ND HALF: 0-of-5 (0%) 2ND HALF: 0-of-5 (0%) 2ND HALF: 3-of-13 (23.1%) 2ND HALF: 2-of-10 (20%) 2ND HALF: 1-of-6 (16.7%) 2ND HALF: 2-of-8 (25.0%)

2ND HALF: 0-of-10 (0%) 2ND HALF: 4-of-17 (23.5%)

Arkansas Pretty Good Inside the Arc; On Record Pace for 2-Point Shooting

 Prior to SEC play, Arkansas ranked 4th in the NCAA in overall field goal percentage at 50.8%. ^ In SEC games, Arkansas is shooting just 42.3% from the field (13th in SEC games) and has fallen to 96th in the NCAA at 46.4% overall.

A COMPARISON Coach Cal & Arkansas Histories (prior to 2024-25)

			····· ·· -	
		IPARI (15 yrs SEC)		ANSAS (33 yrs SEC)
National Championships	5 1	(1)	1	(1)
National Runners-Up	2	(1)	1	(1)
Final Fours	6	(4)	6	(2)
Elite 8	12	(7)	11	(4)
Sweet 16	15	(8)	14	(7)
All-Americans	24	(14)	33	(11)
NCAA Berths	23	(12)	36	(18)
Conf Reg-Season Titles	18	(6)	26	(4)
Conf Tourney Titles	15	(6)	7	(1)
NBA Draft Picks	61	(50)	44	(17)
NBA 1st Rd Picks	43	(37)	15	(10)
As AP #1 Team	110- 13	(69-8)	16-4	(15-3)
As a AP Top 5 Team	299 -37	(162-24)	109-23	(43-7)
Vs AP #1 Team	6-6	(3-3)	3-11	(2-6)
In AP Top 25 Matchups	89-66	(60-41)	48-52	(28-30)

Fland Has Thumb Surgery

- · Arkansas freshman guard Boogie Fland had successful surgery on Jan. 22 to repair an injury to his Ulnar Collateral Ligament (UCL) on his right thumb.
- The injury originally occurred in Arkansas' game against Florida (Jan. 11) and he attempted to play through it over the Razorbacks' past two games (at LSU and at Missouri).
- After consulting with team physicians and multiple hand specialists, surgery was selected as the best option for full recovery.
- There is no timetable for his return. Fland is rehabbing with the training staff at the University of Arkansas.
- Fland started the first 18 games of the season for the Razorbacks and was leading the SEC in minutes played per game (34:07). As of Jan. 20, Fland:
 - was second on the team in scoring (15.1).
- ^ led all NCAA freshmen in assist-turnover ratio (3.68). ^ ranked eighth overall in the NCAA and first in the SEC in assist-turnover ratio.
- ^ led all NCAA freshmen in assists per game (5.72)
- ^ ranked 29th overall in the NCAA in assists per game.

^ tallied 103 total assists with just 28 turnovers.

- ^ was shooting 36.5% from 3-point range and 83.9% from the free throw line.
- ^ led the team in scoring six times (second-best on the team) and led the team in assists in 16 of his 18 games.
- DID YOU KNOW: Fland has missed the last 12 games but still

ranks 11th in the SEC (1st on the team) in total assists (103).



PLAYER MISCELLANEOUS STATS

mulcates	piayeu ili	some yo	anies but	reusiin	ieu illai	season
LED HIS T	AMIN	SCODI			IFS)	
Plaver	20-21	21-22	22-23	23-24	24-25	Career
Aidoo	-	1	0	4	1	6
Brazile	-	0	2 *	0	0	2
Davis	0	1	11	15	3	30
Fland	-	-	-	-	6	6
lvisic	-	-	-	0	6	6
Knox	-	-	-	-	3	3
Richmond III	-	-	-	-	0	0
Sanchez	-	-	7	10	0	17
Thiero	-	-	0	0	11	11
Wagner	-	-	-	2	1	3

LED HIS TE	AM IN	REBOU	INDING	(INCLU	DES TIE.	S)
Player	20-21	21-22	22-23	23-24	24-25	Career
Aidoo	-	0	9	17	7	33
Brazile	-	7	5 *	12	6	30
Davis	0	5	6	10	2	23
lvisic	-	-	-	3	7	10
Knox	-	-	-	-	1	1
Richmond III	-	-	-	-	3	3
Sanchez	-	-	3	9	0	12
Thiero	-	-	0	8	12	20
Wagner	-	-	-	2	0	2

LED HIS TEAM IN ASSISTS (INCLUDES TIES)												
Player	20-21	21-22	22-23	23-24	24-25	Career						
Brazile	-	0	0	0	0	0						
Davis	0	1	5	12	2	20						
Fland	-	-	-	-	16	16						
Knox	-	-	-	-	1	1						
Sanchez	-	-	4	4	0	8						
Thiero	-	-	0	1	3	4						
Wagner	-	-	-	7	11	18						

DOUBLE-FI	DOUBLE-FIGURE SCORING GAMES											
Player	20-21	21-22	22-23	23-24	24-25	Career						
Aidoo	-	0	4	22	6	32						
Brazile	-	4	6 *	9	5	14						
Davis	0	6	24	31	15	76						
Fland	-	-	-	-	15	15						
lvisic	-	-	-	4	16	20						
Knox	-	-	-	-	12	12						
Richmond III	-	-	-	-	3	3						
Sanchez	-	-	21	20	0	41						
Thiero	-	-	0	5	21	26						
Wagner	-	-	-	13	18	31						

DOUBLE FIGURE REBOUNDING GAMES											
20-21	21-22	22-23	23-24	24-25	Career						
-	0	2	10	3	15						
-	1	2 *	4	1	8						
0	0	3	3	0	6						
-	-	-	0	2	2						
-	-	1	2	0	3						
-	-	0	1	3	4						
		<u>20-21 21-22</u> - 0 - 1	20-21 21-22 22-23 - 0 2 - 1 2*	20-21 21-22 22-23 23-24 - 0 2 10 - 1 2* 4	20-21 21-22 22-23 23-24 24-25 - 0 2 10 3 - 1 2 * 4 1 0 0 3 3 0 - - - 0 2						

DOUBLE FIGURE ASSISTS GAMES											
Player	20-21	21-22	22-23	23-24	24-25	Career					
Fland	-	-	-	-	1	1					
Wagner	-	-	-	1	0	1					
DOUBLE-DOUBLES											
Player	20-21	21-22	22-23	23-24	24-25	Career					
Aidoo	-	0	1	8	3	12					
D 11		•	2 4	4	4	-					

Brazile	-	0	2 *	4	1	7
Davis	0	0	3	3	0	6
Fland	-	-	-	-	1	1
lvisic	-	-	-	0	1	1
Sanchez	-	-	1	1	0	2
Thiero	-	-	0	1	3	4
Wagner	-	-	-	1	0	1

TRIPLE-DOUBLES Player 20-21

20-21 21-22 22-23 23-24 24-25 Career

IN MEMORY OF BOB HOLT

Sept. 21, 1959 - Dec. 4, 2024 Bob was a long-time sports writer at the Arkansas Democrat-Gazette, AP MBB voter and member of the USBWA Board of Directors. He was part owner of the Green Bay Packers (owned one share) and fan of the Detroit Tigers. He was universally liked and respected by media, coaches, players and administrators across the country. More importantly, he was a friend of everyone that crossed his path.

- ^ HOWEVER, at Kentucky, Arkansas shot 55.2% from the field, the team's best performance in an SEC game this season, shot 54.7% in the win over Missouri, 51.9% in the win over LSU and shot 50.8% at Vanderbilt.
- ^ Arkansas has had four other good shooting games since that Kentucky game:
- 44% at Texas 43.1% vs Alabama 45.5% at Auburn 46.6% vs Texas
- ^ In the Texas home win, Arkansas shot 46.9% from the field BUT SHOT A SEASON-BEST 52.9% (9-of-17) FROM 3PT ^ It was the second time this season Arkansas shot over 50% from 3PT this season, making 52% (13-25) from deep at UK
- Arkansas is 232nd in the NCAA in 3-pt shooting for the season to bring down its overall FG% BUT Arkansas is shooting
- 54.09% (602-of-1113) from 2-point range for the season. • Arkansas IS ON PACE TO SET THE SCHOOL RECORD for best 2PT% in a season since the 3PT arc was adopted for the 1986-87.
- AFRANSAS IS ON PALE TO SET THE SUMUL RECORD FOR DEST 2P1% IN a season since the 3P1 arc was adopted for the 1986 ^ The Hogs are currently making 54.09% of its shots inside the 3-point arc - the record is 53.78% in 1993-94.

Starting 5 In Double Digits vs Mizzou and Texas; All 7 Get an Assist vs Texas

- Versus Mizzou and Texas, each of the Razorback starting five scored in double figures.
- Versus Texas, all 7 Razorbacks that played had at least one assist for a total of 17, tying an SEC high (at UK and vs LSU)

Mizzou Was Another Come-From-Behind Win

- Arkansas has won 7 games this season when trailing at the half and is 7-9 in such games this year, including 5-3 at home.
- vs TROY: In game three of the season, Arkansas trailed Troy by one (27-26), but out-scored the Trojans, 39-22, in the second half, shooting 63.6%. Troy only shot 35.8% in the second half, going 0-of-8 from 3-point.
- At Miami: Arkansas was down 11 with 7:33 to go in the first half and was down 8 at the break. The Hurricanes scored first in the second half, led by eight with eight minutes left and held a lead until a Boogie Fland 3-pointer with 1:47 left put the Hogs up three. After a Miami bucket, Fland hit a jumper at the elbow with 54 seconds left to provide the 78-73 final score.
- vs UTSA: Arkansas was down five at halftime (32-27). The Razorbacks shot a blistering 66.7% in the second half and outscored the Roadrunners 48-28 for the 75-60 win.
- vs MICHIGAN: Arkansas trailed Michigan by 15 midway through the first half before out-scoring the Wolverines 57-24 over the next 15:51 to take an 18-point lead (78-60) with 10:15 left. The Razorbacks held on for an 89-87 victory in the Jimmy V Classic at Madison Square Garden.
- vs GEORGIA: Arkansas was down 12 at halftime (38-16) and 15 (48-33) with 15:24 left in the game. Trevon Brazile hit a 3-pointer and two free throws to cut the Razorback deficit to 10 (48-38) and started a 35-17 Arkansas run to end the game in the 68-65 victory. In the run, Karter Knox led the Hogs with 10 points and Adou Thiero had 9.
- vs LSU: Arkansas was up two after a Karter Knox 3-pointer but Vyktorius Miller answered with a 3-pointer with 4 ticks left to give LSU a 3-534 lead at the break. The half featured eight lead changes, five tied and neither team led by more than five. Arkansas took a 2-point lead on a Zvonimir Ivisic 3-pointer with 16:29 left. LSU answered to tie the game, then Knox got an offensive rebound and put back to put the Hogs back up two – a lead they would not surrender. Arkansas used its largest run (6-0) to lead by 10 with 5:12 left and led comfortably the rest of the way.
- vs Mizzou. Arkansas was down seven at halftime and out-scored the Tigers by 14 in the second half. However, Arkansas never had a scoring run of more than six points. But, Arkansas did have two 6-0 runs for a 12-2 run to go from up one (64-63 with 9:07 left) to up 11 (76-65 with 6:07 left).

Most Top 10 CONFERENCE Opponents, Most OVERALL Top 25 Opponents in a Regular Season

- Over a three-game span Arkansas played at #8 Texas A&M, play at #1 Auburn and host #15 Missouri.
- Arkansas has faced five conference opponents ranked in the top 10 this season.
- ^ THIS THE MOST AP top-10 conference opponents Arkansas has faced in regular-season in both SEC and SWC action.
- ^ Arkansas played #1 twice this season (at Tennessee and at Auburn)
- ^ Arkansas faced #3 Alabama
- ^ Arkansas faced #8 twice (Florida and at Texas A&M).
- With Miss State coming to town ranked #25, Arkansas will face 11 top 25 teams this season and is 3-7 in such games so far.
 *** THIS THE MOST AP top-25 overall opponents Arkansas has faced** in regular-season.
- Note: Arkansas faced 11 ranked opponents in 1994-95 (5 in the regular season) and 11 in 1990-91 (8 in the regular season)
- ^ lost to then #8 Baylor on Nov. 9 in Dallas
- ^ won versus then \ddagger 14 Michigan on Dec. 10 in Madison Square Garden
- ^ lost at then #1 Tennessee on Jan. 4
- ^ lost to then #22 Ole Miss on Jan. 8 in Bud Walton Arena
- ^ lost to then #8 Florida on Jan. 11
- ^ won at then #12 Kentucky on Feb. 1 in Rupp Arena
- ^ lost to then #3 Alabama on Feb. 8
- ^ lost to then #8 Texas A&M on Feb. 15
- ^ lost at current #1 Auburn on Feb. 19
- ^ won versus then #15 Missouri on Feb. 22 in Bud Walton Arena
- ^ host #25 Mississippi State on Mar. 8

Big Z Makes it a Baker's Dozen

 Zvonimir Ivisic did not play versus UTSA (Dec. 7) due to injury. After that, he only scored 14 points with 19 rebounds in the next eight games. Broke out of the slump at Missouri with points (14), a then career-high 10 rebounds and 2 steals.

	G/GS	MIN / AVG	FG	FG%	3PT	3PT%	FT	0-D = REB	AVG	A	BLK	PTS/AVG
1st 4 SEC GMS	4/0	27 / 6.8	1-8	.125	1-5	.200	0-0	2 • 5 = 7	1,8	0	4	3/0.8
Last 13 GMS	13/10	351 / 27.0	63-128	.492	26-70	.371	25-36	14.67 = 81	6.2	14	33	177 / 13.6

• OVER THE LAST 13 GAMES:

 $^{\circ}$ Scored in double figures 8 times, led the team in scoring four times (3x scoring at least 20 points), led the team in rebounding six times, led the team in steals twice and led the team in blocked shots 10 times.

- ^ At Missouri, recorded his first career double-double with a then career-high 10 rebounds
- Versus Oklahoma, had a career-high four assists with three blocked shots.
- ^ At Kentucky, made a then SEC career-best 4 3-pointers.

At Texas, had a career-high 12 rebounds and had an SEC career-high four blocked shots. Also played a career-high 35:24 (his first career game to play over 30 minutes).

Versus Alabama, he scored a career-high 27 points (10-of-18 FG are both career bests) while tying his career-high with three steals. He made an SEC career-best five 3-pointers while taking an overall career-high 9 3-point attempts ... BECAME THE FIRST RAZORBACK to have at least 27 points, 7 rebounds, 3 steals and 3 blocked shots in a game (vs Alabama).
Versus LSU, scored a team-best 25 points (his second-best career effort), tied his career-high (from the previous game) with 10 field goals made and tied his SEC career-high with four blocked shots.

A at Taxas ASM: Seared 12 points, hitting a pair of 2-pointers late and for the second straight same and third time is a four	
^ at Texas A&M: Scored 13 points, hitting a pair of 3-pointers late and, for the second-straight game and third time in a four- game span, tied his SEC career-high with four blocked shots.	TEAM MISCELLANEOUS STATS
A at Auburn: Led the team with eight rebounds and three blocked shots.	RECORD BREAKDOWN
• vs Missouri: Led the team with 20 points, with career highs of 7 FT and 7 FTA Added two steals and two blocked shots	At Bud Walton Arena 2024-25: 12-4 Cal Era: 12-4
• vs Texas: Led the team with 18 points, going 3-of-6 from 3PT and 5-of-8 at the line Added seven rebounds Scored a	On The Road 2024-25: 4-6 Cal Era: 4-6
team-best seven points in overtime	Neutral Site 2024-25: 2-2 Cal Era: 2-2 White "Razorbacks" Uni 2024-25: 11-4 * Cal Era: 11-4 *
^ at South Carolina: For the third time this season, tied his SEC career high with four blocked shots.	White '94 "Razorbacks" Uni 2024-25: 0-1 Cal Era: 0-1
	White "Hog" Uni 2024-25: 3-1 Cal Era: 3-1
Ivisic Has Career Day vs Alabama	Cardinal "Árkansas" Uni 2024-25: 3-5 Cal Era: 3-5
• Zvonimir Ivisic had a career game versus Alabama.	Cardinal '94 "Razorbacks" Uni 2024-25: 1-1 Cal Era: 1-1
^ He led the team in points, rebounds, steals and blocked shots.	* L at Mizzou '25
^ He became THE FIRST RAZORBACK to have at least 27 points, 7 rebounds, 3 steals and 3 blocked shots in a game.	STARTING THE GAME
• He scored a career-high 27 points.	When ARK wins tip 2024-25: 15-8 Cal Era: 15-8
^ The best point total by a Razorback this season and his first time to ever score over 20 points.	When OPP wins tip 2024-25: 3-4 Cal Era: 3-4
• He also had career highs:	When ARK scores first 2024-25: 9-8 Cal Era: 9-8 When OPP scores first 2024-25: 9-4 Cal Era: 9-4
^ with 10 FG made and 18 FG ATT, 9 3-PT attempts, and 3 steals.	
• He had an SEC career-best 5 3-pointers made.	LEADS AND DEFICITS
Ivisic IS the 45/60 Club 3 Treys from Joining Exclusive 50/60 Club	Leading at the half 2024-25: 11-1 Cal Era: 11-1
 • Zvonimir Ivisic is THE ONLY PLAYER in the NCAA to have at least 45 made 3-pointers and 55 blocked shots. 	• 2024-25: home: 7-0 / road: 3-1 / neutral 1-0 Trailing at the half 2024-25: 7-10 Cal Era: 7-10
Zvonimir Ivisic, Arkansas 47 3's 61 Blks	• 2024-25: home: 5-3 road: 1-5 neutral 1-2
• When Ivisic makes his 50th 3-pointer this season, he will have made 50 3's become the 51st person (57th occurrence as five	Tied at the half 2024-25:0-1 Cal Era: 0-1
players have accomplished it multiple times) to have at least 50 triples and 50 blocked shots in a season.	 2024-25: home: 0-0 road: 0-0 neutral 0-0
^ Since he already has 60 blocked shots, he will be the 21st player in NCAA history with 50 3's and 60 Blks.	24-25 W/ 10:00 left Leading: 16-2 Trailing: 2-10 Tied: 0-0
^ Current Pitt Panther Zack Austin has 53 3's and 50 Blks. He has done 50/50 3x (at Pitt 2024-25; at High Point 2022-23 and at	• Cal Era Leading: 16-2 Trailing: 2-10 Tied: 0-0 '24-25 W/ 5:00 left Leading: 16-0 Trailing: 2-11 Tied: 0-1
High Point 2021-22)	*24-25 W/ 5:00 left • Cal Era Leading: 16-0 Trailing: 2-11 Tied: 0-1 Leading: 16-0 Trailing: 2-11 Tied: 0-1
• When lvisic makes 3 triples to give him 50 for the season, he will become the third SEC player to enter 50/50 club:	'24-25 W/ 2:00 left Leading: 16-0 Trailing: 1-11 Tied: 1-1
Luke Kornet, Vanderbilt (2017 53 3's 71 Blks	Cal Era Leading: 16-0 Trailing: 1-11 Tied: 1-1
Robert Horry, Alabama (1990) 50 3's 51 Blks	'24-25 in OT ALL: 1-0 OT: 1-0 20T: 0-0 30T: 0-0
Ivisic Made NCAA History	• Cal Era ALL: 1-0 07: 1-0 207: 0-0 307: 0-0
	1 Possession GMS (3 pts or less) 2024-25: 3-1 Cal Era: 3-1 GMS decided by 4-to-10 pts 2024-25: 4-7 Cal Era: 4-7
Zvonimir Ivisic made NCAA history in the win over Troy when he became the first player in recorded history to make six anisters have five blocked shots and have these stack in a single same via leasthap Wesserman (@NPADraftWass)	GMS decided by 4 to 10 pts 2024 23 . 4 7 Cal Era . 4 7 GMS decided by 11-to-20 pts 2024-25 : 7-3 Cal Era : 7-3
3-pointers, have five blocked shots and have three steals in a single game - via Jonathan Wesserman (@NBADraftWass) • Ivisic tied for the team lead with a career-high 19 points (going a career-high 6-of-7 from 3-point range) while adding career-	GMS decided by 21-plus pts 2024-25: 4-1 Cal Era: 4-1
highs in both blocked shots (5) and steals (3).	Overtime games 2024-25: 0-0 Cal Era: 0-0
ngha ni both blocked anota (a) dhu ateula (a).	PLAYER SCORING
Fort Knox	1 Hog in Double Figures 2024-25: 0-0 Cal Era: 0-0
Razorback freshman Karter Knox has scored double figures in six straight games and 8 of the last 12 (SEE BELOW).	2 Hogs in Double Figures 2024-25: 3-3 Cal Era: 3-3
 He was good as gold in the win over Georgia and has continued to produce in the absence of Boogie Fland. 	3 Hogs in Double Figures 2024-25: 5-4 Cal Era: 5-4
• VS GEORGIA	4 Hogs in Double Figures 2024-25: 3-3 Cal Era: 3-3
^ Played a career-high 33:56 including ALL 20 MINUTES OF THE SECOND HALF	5 Hogs in Double Figures 2024-25: 5-1 Cal Era: 5-1 6 Hogs in Double Figures 2024-25: 1-0 Cal Era: 1-0
^ Was a team-best +11, in fact, he was the only Hog better than +5 in the 3-point win	7 Hogs in Double Figures 2024-25: 2-0 Cal Era: 2-0
[^] Was a career-best 11-of-13 from the line en route to an SEC-best 13 points	8+ Hogs in Double Figures 2024-25: 0-0 Cal Era: 0-0
^ Scored 12 of his 13 points in the second half and a team-best 10 in the final 35-17 run to close the game	At Least 1 Hog Scores 20+ 2024-25: 9-3 Cal Era: 9-3
^ Tied his then career-high with six rebounds	2 Hogs Score 20+ 2024-25: 3-1 Cal Era: 3-1
• Down four with 7:51 left, Knox grabbed an offensive rebound and converted an old-fashion, 3-point play to get the Hogs to	3+ Hogs Score 20+ 2024-25: 0-0 Cal Era: 0-0
within one.	SCORING ARK OPP
 With 6:36 left, he made two free throws to once again get the Hogs to within one. With 4:40 left, made two free throws, the first tying the game for the first time and the second giving Arkansas' its first lead 	30-39 pts '24-25: 0-0 Cal Era: 0-0 '24-25: 1-0 Cal Era: 1-0
of the game.	40-49 pts '24-25: 0-0 Cal Era: 0-0 '24-25: 1-0 Cal Era: 1-0
• With 2:51 left, he made two free throws to tie the game at 61.	50-59 pts '24-25: 0-2 Cal Era: 0-2 '24-25: 2-0 Cal Era: 2-0 60-69 pts '24-25: 2-7 Cal Era: 2-7 '24-25: 6-3 Cal Era: 6-3
• NOTE: Knox entered the Georgia game just 20-of-25 from the free throw line for the season (18 games).	70-79 pts '24-25: 6-2 Cal Era: 6-2 '24-25: 5-6 Cal Era: 5-6
^ In the Georgia game (GM19), Knox was 11-of-13 at the free throw line.	80-89 pts '24-25: 4-1 Cal Era: 4-1 '24-25: 3-2 Cal Era: 3-2
• AT TEXAS A&M	90-99 pts '24-25: 5-0 Cal Era: 45-0 '24-25: 0-1 Cal Era: 0-1
^ Scored 17 points, his best in an SEC game and second-best effort of his career.	100+ pts '24-25: 1-0 Cal Era: 1-0 '24-25: 0-0 Cal Era: 0-0
^ Was 7-of-9 from the field, including 2-of-3 from 3-point range.	ARK SHOOTING PCT FG% 3PT%
^ Added five rebounds	50% or Better '24-25: 11-0 Cal Era: 11-0 '24-25: 2-0 Cal Era: 2-0
• OTHER GOOD GAMES OF LATE:	40% - 49.9% '24-25: 6-6 Cal Era: 6-6 '24-25: 6-1 Cal Era: 6-1 30% - 39.9% '24-25: 1-5 Cal Era: 1-5 '24-25: 5-3 Cal Era: 5-3
 Versus Oklahoma, Knox played 35:21 and joined Johnell Davis as the only Razorbacks with a positive plus/minus (+1). 	30% - 39.9% '24-25: 1-5 Cal Era: 1-5 '24-25: 5-3 Cal Era: 5-3 20% - 29.9% '24-25: 0-1 Cal Era: 0-1 '24-25: 4-5 Cal Era: 4-5
At Kentucky, Knox scored 10 points, including 8 in the first half with a 3-pointer to put the Hogs up one at halftime.	19.9% or Worse '24-25: 0-0 Cal Era: 0-0 '24-25: 1-3 Cal Era: 1-3
AT Texas , Knox scored 9 points, going 6-of-6 at the line, but was a team-best +10 in the win while playing 35:51.	
Versus LSU , Knox scored nine points and grabbed a career-high eight rebounds Played all 20 minutes of the 2nd half	OPP SHOOTING PCT FG% 3PT% 50% or Better '24-25: 2-1 Cal Era: 2-1 '24-25: 0-0 Cal Era: 0-0
AT Auburn, Knox scored 11 points, going 5-of-6 from the field (1-of-1 3PT) with two steals.	40% - 49.9% '24-25: 7-10 Cal Era: 7-10 '24-25: 4-2 Cal Era: 4-2
Versus Missouri: Scored 14 points on 5-pf-7 shooting (4-of-4 insider the 3-point arc)	30% - 39.9% '24-25: 7-2 Cal Era: 7-2 '24-25: 5-6 Cal Era: 5-6
Versus Texas: Played a career-best 40:34, scored 12 points and had two assists. A T South Carelina Lod the team with 11 points and five assiste. The five assiste are a career high. Was (of C FT.	20% - 29.9% '24-25: 1-0 Cal Era: 1-0 '24-25: 5-3 Cal Era: 5-3
AT South Carolina: Led the team with 11 points and five assists The five assists are a career high Was 6-of-6 FT AT Vanderbilt: Scored 10 points, playing just 26:53, but was a team-best +17 with two assists and two blocked shots	19.9% or Worse '24-25: 0-0 Cal Era: 0-0 '24-25: 4-1 Cal Era: 4-1
	REBOUNDING/TURNOVERS
 1st 18 games: 16.9 min 6.3 pts 2.8 reb 39-99 FG (39.4%) 15-54 3PT (27.8%) 6 Stls Last 12 games: 33.7 min 10.3 pts 3.9 reb 39-73 FG (53.4%) 13-29 3PT (44.8%) 13 Stls 	Out-rebounding opponent 2024-25: 12-1 Cal Era: 12-1
- Lust 12 yunies. 33.1 mm 10.3 pts 3.7 169 37 13 10 (33.470) 13 27 381 (44.070) 13 SUS	Out-rebounded by opp. 2024-25: 5-11 Cal Era: 5-11
Davis on the Offensive; 14.4 PPG Over the Last 11 Games	Rebounds are even 2024-25: 1-0 Cal Era: 1-0 Grabbing 10+ off reb 2024-25: 4-7 Cal Era: 4-7
In the last 11 games, Johnell Davis has scored in double figures nine times . Highlights include;	Forcing 15+ turnovers 2024-25: 7-1 Cal Era: 7-1
A Had a then season-best 18 points versus Oklahoma, followed by 18 at Kentucky, a season-high 24 points at Texas, 18 in the	Committing less than 15 TO 2024-25: 14-9 Cal Era: 14-9
win over Missouri and a team-high 21 at Vanderbilt.	BY MONTH
^ For the first time this season, Davis led the team with 18 points vs Oklahoma. He then led the team with 24 points at Texas.	In November 2024-25: 5-2 Cal Era: 5-2
^ Had 18 points at Kentucky, going 7-of-14 from the field and 3-of-6 from 3-point while tying a season-high with six assists	In December 2024-25: 6-0 Cal Era: 6-0
^ While scoring a season-best 24 points at Texas, Davis added five rebounds.	In January 2024-25: 1-6 Cal Era: 1-6
^ Scored 18 versus Missouri, nine each half. He added four assists.	In February 2024-25: 5-3 Cal Era: 5-3
^ Has season highs in free throws (7) and free throw attempts (8) vs Texas, scoring 14 points . Only scored two points in the	In March 2024-25: 1-1 Cal Era: 1-1

^ Has season highs in free throws (7) and free throw attempts (8) vs Texas, scoring 14 points ... Only scored two points in the

second half, but had six in the overtime period as he went 4-of-4 at the line.

Cal Era: 0-0

2024-25: 0-0

In April

PLAYER MISCELLANEOUS STATS Indicates played in some games but redshirted that season

20+ POINT	SCORI	NG GA	MES			
Player	20-21	21-22	22-23	23-24	24-25	Career
Aidoo	-	0	0	3	0	3
Brazile	-	0	3 *	0	0	3
Davis	0	0	4	12	2	18
Fland	-	-	-	-	4	4
lvisic	-	-	-	0	3	3
Knox	-	-	-	-	1	1
Richmond III	-	-	-	-	0	0
Sanchez	-	-	6	5	0	11
Thiero	-	-	0	0	8	8
Wagner	-	-	-	2	0	2

				-		
30+/40+ P	'UINT S	CURIN	g gami	-5		
Player	20-21	21-22	22-23	23-24	24-25	Career
Davis	0/0	0/0	1/0	3/0	0/0	4/0
Sanchez	-	-	1/0	3/0	0/0	4/0

1+/3+ THR	EE-POI	NTERS	MADE	IN A G	AME	
Player	20-21	21-22	22-23	23-24	24-25	Career
Aidoo	-	0/0	4/0	2/0	0/0	6/0
Brazile	-	10/0	5/3 *	15/2	9/1	39/6
Davis	5/0	20/0	24/4	27/7	21/9	97/20
Fland	-	-	-	-	15/5	15/5
lvisic	-	-	-	4/1	21/8	25/9
Knox	-	-	-	-	19/3	19/3
Richmond III	-	-	-	-	0/0	0/0
Sanchez	-	-	27/13	28/14	0/0	55/27
Thiero	-	-	3/0	7/0	10/0	20/0
Wagner	-	-	-	16/3	19/3	35/6

5+ REBOUNDS IN A GAME

Player	20-21	21-22	22-23	23-24	24-25	Career
Aidoo	-	5	16	27	12	60
Brazile	-	16	6 *	15	13	50
Davis	7	16	24	25	7	79
Fland	-	-	-	-	5	5
lvisic	-	-	-	5	14	19
Knox	-	-	-	-	5	5
Richmond III	-	-	-	-	5	5
Sanchez	-	-	9	13	0	22
Thiero	-	-	3	16	18	37
Wagner	-	-	-	2	4	6

3+/5+ ASSISTS IN A GAME	3+/5+	ASSISTS II	N A GAME
-------------------------	-------	-------------------	----------

Player	20-21	21-22	22-23	23-24	24-25	Career
Davis	3/3	4/3	9/5	18/11	6/2	40/24
Aidoo	-	0/0	1/0	4/0	1/0	6/0
Brazile	-	0	0 *	0	1/0	1/0
Fland	-	-	-	-	17/13	17/13
lvisic	-	-	-	0/0	2/0	2/0
Knox	-	-	-	-	2/1	2/1
Richmond III	-	-	-	-	5/0	5/0
Sanchez	-	-	4	10	0	14
Thiero	-	-	0/0	3/0	8/3	11/3
Wagner	-	-	-	20/7	20/11	40/18

3+ BLOC	KS IN A (GAME				
Player	20-21	21-22	22-23	23-24	24-25	Career
Aidoo	-	3	6	11	4	24
Brazile	-	5 *	1	4	3	13
lvisic	-	-	-	4	12	16
Thiero	-	-	0	4	1	5
Wagner	-	-	-	0	0	0

3+ STEA	LS IN A G	AME				
Player	20-21	21-22	22-23	23-24	24-25	Career
Aidoo	-	0	1	1	0	3
Brazile	-	0	0 *	0	2	2
Davis	0	4	9	6	6	25
Fland	-	-	-	-	4	4
lvisic	-	-	-	0	1	1
Sanchez	-	-	1	1	0	2
Thiero	-	-	0	1	6	7
Wagner	-	-	-	3	1	4

DUNKS						
Player	20-21	21-22	22-23	23-24	24-25	Career
Aidoo	-	3	21	47	18	89
Brazile	-	NA	12 *	28	28	68
Davis	NA	NA	NA	NA	4	
Fland	-	-	-	-	0	0
lvisic	-	-	-	15	20	35
Knox	-	-	-	-	10	10
Richmond III	-	-	-	-	15	15
Sanchez	-	-	NA	NA	0	NA
Thiero	-	-	2	23	44	69
Wagner	-	-	-	1	3	4

- ^ At Vanderbilt, scored a game-high 21 points 15 in the first-half.
- Over the 11 games, he is averaging 15.0 points. Prior to the recent success, he was averaging just 8.4 points in his first 17 games of the season with two games of zero points.

Davis on the Defensive; 28 Steals Last 12 Games

- · Johnell Davis, who had 10 steals in his first 16 games of the season, has 28 in the last 12 games.
- GEORGIA: Davis was just 1-of-10 from 3-point range in the win over Georgia but he was still praised for his overall contributions.
 Specifically, he had a then season-high three steals, including one critical theft, while being credited with several deflections that resulted in turnovers as well.
- ^ His biggest steal came with 53 seconds left and the game tiled. It led to a Thiero basket with 30 ticks left.
 ^ He scored seven points with four rebounds and two assists.
- ^ He was +15 in the second half, playing 17:38 ... the same plus/minus as two Hogs that played all 20 minutes of the half). • OKLAHOMA: Davis had a season-best four steals.
- ^ Also had season-highs in free throws made and attempted (5-of-6)
- AT KENTUCKY: Davis had two steals
- AT TEXAS: Tied his season-high with four steals, including one after Texas cut its deficit to five with 35 seconds left.
- ALABAMA: Had one steal and it came during Arkansas' 19-4 run. He made two free throws after getting the steal.
- LSU: Had a team-best three steals and was a team-best +16, playing 36:03, in the 12-point win.
- At TEXAS A&M: Had two steals and was a team-best +5 in the 8-point loss while playing 28:03.
- At AUBURN: Had three steals with four assists and zero turnovers in 36:15 minutes.
- MIZZOU: Had tied his season and SEC career highs with four steals.
- AT South Carolina: Tied for the team lead with two steals.

Aidoo Coming On Strong

- According to Coach Cal, Jonas Aidoo had been playing well, although the box score didn't necessarily show until the last 3 games.
 A edid show up in the box score vs Texas, playing 20 minutes, scoring eight points, getting four rebounds, dishing out two assists, getting two steals and getting a blocked shot.
- Aidoo was in the starting lineup for 12 games, but the run ended when he only played nine minutes with zero shots and one rebound vs Oklahoma. Over the next seven games, Aidoo averaged just 11 min 2.0 pts 2.3 rebs
- Versus Texas, that all changed. Aidoo:
- ^ Played 23 minutes, his most in 11 games since playing 30 at LSU (Jan. 14)
- ^ Scored 8 points, his most in 11 games since scoring 12 at LSU (Jan. 14)
- ^ Tied a season-high with two steals, tying his total in the Michigan win
- ^ A 56% free throw shooter entering the game, he knocked down two free throws with seven seconds left in overtime to clinch the win.
- Then, at South Carolina, Aidoo
- ^ Recorded his third double-double of the year and 12th for his career with 10 points and 10 rebounds.
- ^ Had four offensive rebounds
- ^ Had two steals for the second straight game ... in the previous 13 games, only had three steals
- At Vanderbilt, Aidoo
- ^ Scored 7 points (all in the second half) with eight rebounds (five in the first half).

Wagner Picking Up Slack

- With Boogie Fland's injury, D.J. Wagner has moved to the point guard spot.
- ^ In his 12 games at the point, Wagner has led the team in assists nine times Including 54 over the span (4.5 avg)
- ^ Big assist games over the last 12 include getting 9 assists vs Alabama, 8 at Kentucky and 7 vs LSU
- In addition to his assists numbers going from 2.7 avg. the first 22 games to 4.5 average the last 12:
- ^ his scoring average has improved| going from 10.1 ppg to 11.5
- ^ his free throws went from 17-22 in the first 22 games to 35-of-43 in the last 12 $\,$
- Versus Oklahoma, Wagner had 13 points and led the team with five assists, both were his bests in an SEC game this season.
- ^ Added four rebounds, which tied his career SEC high.
- At Kentucky, he bettered his season SEC bests with 17 points and 8 assists.
- ^ Scored all 17 of his points in the second half, going 7-of-8 from the field including 2-of-2 from 3-point.
- At Texas, he had a team-best four assists with 13 points. He scored Arkansas' first six points and sank to free throws to put the Hogs up seven with 30 seconds left.
- Versus Alabama, he dished out nine assists (with just two turnovers). The **nine helpers were an SEC career high** and one shy of his overall career best.
- Versus Missouri, he scored 17 points as he had career highs in free throws made (8) and free throws attempted (10).
- Versus Texas, he scored 16 points, including a free throw with eight seconds left to force overtime.
- At Vanderbilt, he scored 14 points, all in the second half, and committed zero turnovers in 30:28 played.
- In addition to being a leader on the offensive end, Wagner's ball pressure on defense has somewhat been overlooked.
- He isn't getting steals, but his pressure on the ball has disrupted team's offense, especially at Kentucky and Texas.
- His play should not come as a surprise. Remember, last year, Wagner:
- ^ was an All-Southeastern Conference Freshman Team selection ... A three-time SEC Freshman of the Week honoree ^ ranked seventh in the SEC in assists/turnover ratio (2.23) and 12th in assists per game (3.3)
- $\mbox{^{\ }}$ recorded 20 games with three or more assists

Billy The Kid

- Razorback freshman Billy Richmond III isn't putting up big numbers. However, his worth cannot be measured in stats.
- Prior to the game at Texas, Adou Thiero told ESPN's Alyssa Lang that Richmond is the unsung hero. He brings a ton of energy off the bench and is perhaps Arkansas' best defender.
- After the LSU game, Coach Cal praised Richmond saying his energy and effort "changed the game."
- at KENTUCKY: Only played 10:21, but made an impact as he was +10 .. Had a steal and a dunk in the first half.
- at TEXAS: Only played nine minutes, but made a big impact in the win as he was +5 ... With Arkansas up seven and 23 seconds left, blocked a layup that led to a Razorback rebound and two free throws made ... Then, provided the 78-70 final score by making two free throws with eight seconds left.
- vs ALÁBAMA: Scored nine points (4-of-6 FG), including a big dunk int he 19-4 run late in the game Added four rebounds and two steals ... Played 25:41, his most playing time since logging 32 minuted versus Illinois.
- vs LSU: Scored four points (in the Hogs' best 6-0 run to go up 10) and tied his career-high with four assists (with zero turnovers.)

- at TEXAS A&M: Tied for the team lead with six rebounds, which is an SEC best and tied his overall season high.
- at Auburn: Scored eight points on 4-of-5 shooting (with two dunks) while adding four rebounds.
- at South Carolina: Had an SEC-best nine points
- at Vanderbilt: Played a career-best 26:53, scored eight points, with three dunks, while adding two steals.

Just a Minute ... Or 30-Plus

- Despite playing over 30 minutes and all 20 minutes of the second half at Vandy: D.J. Wagner slipped to third the SEC at 34:01 minutes per game
- Wagner had ranked first or second in the SEC in minutes played all season.
- Karter Knox is the only Razorback to play at least 40 minutes in a game as he clocked 40:34 in the overtime win over Texas. Trevon Brazile just missed the mark by playing 39:44.
 PLAYING 20 MINUTES OF A HALF
- D.J. Wagner (7x) Baylor (2nd) Ole Miss (2nd) Florida (2nd) Georgia (2nd) at Kentucky (2nd) at Auburn (2nd) at Vandy (2nd)
 Johnell Davis (4x) Lipscomb (2nd) at Texas (2nd) Missouri (2nd) at Vandy (2nd)
 Boogie Fland (4x) Baylor (2nd) Little Rock (2nd) Michigan (2nd) at LSU (2nd)
 Adou Thiero (2x) Troy (2nd) Illinois (2nd)
- Karter Knox (2x) Georgia (2nd) LSU (2nd)

Hogs Sign 3; Cal Gets 55th & 56th 5 Stars

- Arkansas signed the #1 point guard (Darius Acuff Jr.), the #1 shooting guard (Meleek Thomas) and the top-rated player from Arkansas (Isaiah Sealy) for its class of 2025.
 Arkansas was the only school to sign two players inside the ESPN Top 10 (#8 Acuff and
- #9 Thomas). ESPN rates Acuff the #1 point guard and Thomas #2 point guard.
- Acuff and Thomas become the 55th and 56th ESPN five-stars to commit to Calipari since 2007 (as far back as records go). They are the 13th and 14th players to be rated among the top two point guards by ESPN. Since 2007, Coach Calipari has landed at least one fivestar point guard in every class except 2008, 2012 and 2019.

• THE CLASS CURRENTLY RANKS:

#3 overall	#1 SEC	0n3
#3 overall	#1 SEC	ESPN
#4 overall	#1 SEC	247Sports
#4 overall	#1 SEC	Rivals

Darius Acuff Jr.

6-2, 180, G

Detroit, Mich. || IMG Academy (Fla.)

- 1 OF 5 FINALIST FOR THE 2025 JERSEY MIKE'S NAISMITH TROPHY PLAYER OF THE YEAR
- 1 of 10 players named to the MaxPreps National Player of the Year
- 2025 Jersey Mike's Naismith Trophy Boys High School All-America (1st Team)
- 2025 McDonald's All-American and selected to play in the Iverson Classic

Publication	Rating N	ational	Position	State
247Sports	****	5	1 PG	2 FLA
ESPN	****	8	1 PG	1 MICH
On3 Composite	****	9	1 PG	2 FLA
247 Composite	****	12	2 PG	3 FLA
Rivals	****	13	4 PG	-
0n3	****	22	4 PG	4 FI A

Meleek Thomas

6-4, 180, G

- Pittsburgh, Pa. || Overtime Elite City Reapers (Ga.)
- Named to the 2024-25 Jersey Mike's Naismith Trophy Boy's High School Player of the Year Midseason Team
- 2025 Jersey Mike's Naismith Trophy Boys High School All-America (HM)
- 2025 McDonald's All-American and selected to play in the Iverson Classic

				P,
Publication	Rating N	lational	Position	State
0n3	****	7	2 SG	2 GA
Rivals	****	7	2 SG	-
247 Composite	****	8	1 SG	2 GA
On3 Composite	****	8	2 SG	2 GA
ESPN	****	9	2 PG	1 PA
247Sports	****	11	1 SG	2 GA

Isaiah Sealy

6-7, 200, F

Springdale, Ark. || Springdale HS

Publication	Rating	National	Position	State
ESPN	****	55	15 SF	1 ARK
On3 Composite	****	69	17 SF	1 ARK
247 Composite	****	70	15 SF	1 ARK
0n3	****	82	17 SF	1 ARK
Rivals	****	88	26 SG	-
247Sports	****	98	25 SF	1 ARK

ARKANSAS IN 2024-25 RANKINGS



TEAM IN THE NCAA/SEC	NCAA	SEC	NO.
Assist/Turnover Ratio (355 ranked)	145	11	1.23
Assists Per Game (355 ranked)	124	8	14.3
Bench Points per game (355 ranked)	294	16	15.97
Blocks Per Game (355 ranked)	5	2	5.7
Effective FG pct (355 ranked)	120	10	0.525
Fastbreak Points (355 ranked)	44	5	13.17
Field Goal Percentage (355 ranked)	96	9	46.4
Field Goal Percentage Defense (355 ranked)	72	6	41.8
Fouls Per Game (355 ranked)	130	3	16.3
Free Throw Attempts Per Game (355 ranked)	117	13	20.3
Free Throw Percentage (355 ranked)	150	8	72.9
Free Throws Made Per Game (355 ranked)	113	12	14.8
Rebound Margin (355 ranked)	204	13	0.3
Rebounds (Defensive) Per Game (355 ranked)	76	4	25.97
Rebounds (Offensive) Per Game (355 ranked)	285	15	9.1
Rebounds Per Game (355 ranked)	190	11	35.07
Scoring Defense (355 ranked)	129	6	70.2
Scoring Margin (355 ranked)	100	11	5.9
Scoring Offense (355 ranked)	115	11	76.1
Steals Per Game (355 ranked)	82	7	7.7
Three Point Attempts Per Game (355 ranked)	231	13	21.4
Three Point Percentage (355 ranked)	232	10	33.1
Three Point Percentage Defense (355 ranked)	63	8	31.5
Three Pointers Per Game (355 ranked)	249	13	7.1
Turnover Margin (355 ranked)	116	10	1.2
Turnovers Forced Per Game (355 ranked)	107	6	12.83
Turnovers Per Game (355 ranked)	158	10	11.6
Winning Percentage (354 ranked)	124	12	60

RAZORBACKS IN THE NCAA/SEC	PLAYER	NCAA	SEC	NO.
Assist/Turnover Ratio (350 ranked)	D.J. Wagner	263	13	1.57
Assists (346 ranked)	Boogie Fland	238	11	103
	D.J. Wagner	245	12	102
Assists Per Game (350 ranked)	D.J. Wagner	259	12	3.4
Blocks (342 ranked)	Zvonimir Ivisic	21	2	61
	Trevon Brazile	189	16	33
	Jonas Aidoo	274	25	27
Blocks Per Game (344 ranked)	Zvonimir Ivisic	20	2	2.1
	Trevon Brazile	163	15	1.18
	Jonas Aidoo	236	22	1
Double Doubles (273 ranked)	Jonas Aidoo	273	14	3
	Adou Thiero	273	14	3
Field Goal Attempts (348 ranked)				
Field Goal Percentage (348 ranked)	Adou Thiero	50	2	54.8
Field Goals (328 ranked)				
Free Throw Attempts (345 ranked)	Adou Thiero	69	5	173
Free Throw Percentage (350 ranked)				
Free Throws (343 ranked)	Adou Thiero	113	7	119
Minutes Per Game (350 ranked)	D.J. Wagner	123	3	34:01
Points (349 ranked)				
Points Per Game (1477 ranked)	Adou Thiero	215	13	15.6
	Johnell Davis	830	40	11
	D.J. Wagner	891	44	10.7
	Zvonimir Ivisic	1042	56	9.9
	Karter Knox	1460	78	7.9
Rebounds (350 ranked)				
Rebounds (Defensive) Per Game (346 ranked)				
Rebounds (Offensive) Per Game (345 ranked)				
Rebounds Per Game (350 ranked)	Adou Thiero	315	19	6
Steals (325 ranked)	Adou Thiero	215	16	44
Steals Per Game (350 ranked)	Adou Thiero	117	10	1.69
	Johnell Davis	322	21	1.36
Three Point Attempts (344 ranked)				
Three Point Percentage (117 ranked)				
Three Pointers Per Game (348 ranked)				
Total 3-point FGM (345 ranked)				
Triple Doubles (3 ranked)				
······································				

2024-25 SEC STANDINGS

Thru Mar 5 2025



54

24-5

V				hru I	nar.	5, 1	2025				V	42	As
		SEC	PCT.	HOME	AW	AY	OVERALL	PCT.	HOME	ROAD	NEUTRA	L STRK	As As
1	Auburn	15-2	.882	7-1	8-	1	27-3	.900	13-1	8-2	6-0	L1	AS
2	Florida	13-4	.765	7-1	6-		26-4	.867	14-1	7-3	5-0	W2	As
3.	Alabama	12-5	.706	6-3	6-		23-7	.767	12-3	8-3	3-1	L2	As
4	Tennessee	11-6	.647	7-1	4-	-	24-6	.800	15-1	6-5	3-0	L1	As As
5	Texas A&M	10-7	.588	6-3	4-	-	21-9	.700	13-3	4-5	4-1	W1	As
	Missouri	10-7	.588	7-1	3-	-	21-9	.700	18-1	3-7	0-1	L2	As
	Ole Miss	10-7	.588	6-3	4-	4	21-9	.700	13-3	5-5	3-1	W2	As As
	Kentucky	9-8	.529	6-3	3-	-	20-10	.667	15-3	3-6	2-1	W1	As
	Mississippi State	8-9	.471	4-5	4-		20-10	.667	10-5	6-4	4-1	L1	As
	Vanderbilt	8-9	.471	6-3	2-	-	20-10	.667	14-3	3-6	3-1	L1	As As
	Arkansas	7-10	.412	4-4	3-		18-12	.600	12-4	4-6	2-2	W1	AS
	Georgia	7-10	.412	5-3	2-		19-11	.633	14-3	3-7	2-1	W3	As
	Texas	6-11	.353	3-5	3-	-	17-13	.567	11-6	4-6	2-1	W1	As
	Oklahoma	5-12	.292	4-5	1-	_	18-12	.600	12-5	1-7	5-0	W1	As As
	LSU	3-14	.177	2-6	1-8		14-16	.467	11-6	2-8	1-2	L4	As
16	South Carolina	2-15	.118	2-7	0-	8	12-18	.400	10-8	1-8	1-1	L1	As
	AP (I	lar.	3)				CC	DACH	ES (Mar.	3)		As <u>As</u> To
1	AUBURN (31)		27-2	152	5	1	AUBUR	RN (30))	2	7-2	774	TO
2	Duke		26-3			2	Duke (1		•	2	6-3	737	
3	Houston		25-4	139	6	3	Housto	'n		2	5-4	707	Ve
4	TENNESSEE		24-5			4	TENNE			_	4-5	671	Vs Vs
5	FLORIDA		25-4			5	FLORI					653	Vs
6	St. John's		26-4			6	St. Joh				6-4	612	Vs
7	ALABAMA		23-6	117		7	Michig		te		4-5	587	Vs Vs
8	Michigan State		24-5	116		8	ALABA					566	Vs
9	Texas Tech		22-7	94		9 10	Texas 1				2-7	504	Vs
10 11	lowa State Clemson		22-7 24-5	91 90		10 11	lowa St Clemso				2-7 4-5	484 442	Vs Vs
12	Wisconsin		24-5	90 81	-	12	Wiscon				2-7	442 391	VS
13	Maryland		22-7	62		12	Louisvi				3-6	365	Vs
14	Louisville		23-6			14	Maryla				2-7	341	Vs Vs
15	MISSOURI		21-8			15	MICHI					288	VS
16	Memphis		24-5	56	-	16	Memph				4-5	272	Vs
17	MICHIGAN		22-7			17	Saint N				7-4	262	Vs
18	Purdue		20-9		-	18	Purdue			2	0-9	257	Vs Vs
19	KENTUCKY		19-10	41	7	19	MISSO	URI		2	1-8	236	VS
20	Marquette		22-7	40		20	Marque				2-7	204	Vs
21	Saint Mary's		27-4	39	9	21	TEXAS	A&M		20)-9	169	Vs
	TEXAS A&M		20-9			22	BYU			2	21-8	127	Vs Vs
23	BYU		21-8	28		23	Arizon	-			9-10	91	Vs
24	Arizona		19-10	16		24	KENTU	ICKY		19	-10	88	Vs TO

87

25 VCU

RECEIVING VOTES: VCU 85, VANDERBILT 78, Oregon 37, Drake 18, UC San Diego 17, ILLINOIS 16; OLE MISS 13, UCLA 8, Gonzaga 8, Kansas 5, High Point 4, UConn 4, New Mexico 2, Creighton 2, Akron 1

25 MISSISSIPPI STATE 20-9

SEC SCHED	ULE		
SATURDAY, MARCH 8	τν	ст	WE
Mississippi State at Arkansas	SEC	11:00a	Pre No
/anderbilt at Georgia	ESPNU	11:00a	
Kentucky at Missouri	ESPN	11:00a	No
Alabama at Auburn	ESPN	1:30p	No
South Carolina at Tennessee	SEC	1:00p	De
Fexas A&M at LSU	SEC	3:00p	<u>De</u>
Die Miss at Florida	SEC	5:00p	De
Oklahoma at Texas	SEC	7:00p	De
			De

9; ILLINOIS 6; OLE MISS 2; Boise State 1 HOCS BANKING BY WEEK

RECEIVING VOTES: MISSISSIPPI STATE

38; New Mexico 24; Creighton 24; UC

San Diego 21; VANDERBILT 17; Gonzaga

17: Oregon 14: UConn 10: Drake 10: UCLA

	Πυι	JƏ KANNI	NU DI WE	ER
-	WEEK	AP	COACH	NET
T)a	Preseason	16	16	No Poll
a)	Nov. 11	18	21	No Poll
a)	Nov. 18	20	24	No Poll
lp	Nov. 25	19	21	No Poll
lp	Dec. 2	RV (#27)	RV (#33)	51
lp	Dec. 9	RV (#31)	RV (#42)	49
p	Dec. 16	RV (#27)	RV (#32)	47
p	Dec. 23	23	RV (#29)	47
	Dec. 30	23	RV (#27)	43
	Jan. 6	RV (#28)	RV (#39)	40
	Jan. 13			49
	Jan. 20			57
	Jan. 27			57
	Feb. 3			47
	Feb. 10			43
	Feb. 17			42
	Feb. 23			40
	Mar. 23			47

ARKANSAS IN THE POLLS Ranking in AP Poll unless " * " indicating only ranked in the Coaches Poll As Overall Last Meeting Last Win 16-4 38-4 As #1 As #2 W, 97-79 vs #14 Georgetown @MEM (11/27/94) Same 8-0 2-2 6-2 17-1 7-0 14-3 W, 76-72 vs #2 Duke @NCAA (4/4/94) Same As #3 29-5 13-0 10-5 W, 97-79 vs Tennessee (1/7/95) 6-0 Same 3-2 2-4 As #4 13-2 8-0 2-0 W, 94-71 at Missouri (12/3/94) Same L (OT), 95-93 vs #3 Kentucky @SEC (3/12/95) 69-58 vs #20 Alabama @SEC (3/11/95) 10-3 As #5 13-8 1-1 5-0 L, 89-78 vs #1 UCLA @NCAA (4/3/95) 75-68 vs #4 N. Carolina @NCAA (4/1/95) As #6 18-3 6-0 7-3 As #7 18-1 4-0 7-0 7-1 W, 68-66 vs Auburn (3/4/95) Same 9-10 27-7 L, 78-71 vs LSU @SEC (3/13/21) 6-1 7-1 70-64 vs Missouri @SEC (3/12/21) As #8 1-5 2-4 6-2 15-4 L, 60-57 at LSU (12/28/22) 88-78 vs Oklahoma (12/10/22) @ Tulsa As #9 W, 85-51 vs UNC Asheville (12/21/22) W, 99-58 vs San Jose St (12/03/22) As #10 20-4 11-1 12-2 2-1 7-2 4-0 Same As #11 22-6 As #12 22-9 6-4 Same 8-5 11-0 L. 88-66 vs Oklahoma (12/11/21) 86-66 vs Charlotte (12/8/21) 2-4 3-5 8-2 12-1 As #13 18-6 3-0 L, 72-59 at #22 Auburn (1/7/23) 74-68 vs #20 Missouri (1/4/23) As #14 32-6 16-1 86-77 vs Old Dominion (11/13/23) 8-3 L, 78-72 vs UNCG (11/17*23) As #15 16-6 4-2 9-2 3-2 L, 97-84 at Vanderbilt (1/14/23) 90-68 vs Tennessee State (11/17/00) As #16 18-6 13-0 3-4 5-2 L, 72-67 vs Baylor @ Dallas (11/09/24) 2-2 Same As #17 18-9 5-0 *8-7 W, 69-78 vs #9 Duke @NCAA (3/26/22) 74-68 vs #1 Gonzaga @NCAA (3/24/22) As #18 21-9 *11-4 8-4 2-1 W, 65-49 vs Troy (11/13/24) Same As #19 17-8 9-2 5-3 L, 90-77 vs Illinois @KC (11/28/24) 109-35 vs UMES (11/25/24) 3-3 As #20 27-6 13-0 1-0 *13-6 W, 79-67 vs Little Rock (11/22/24) Same As #21 6-4 3-0 0-1 3-3 L, 87-78 vs #15 N. Carolina @NCAA (3/21/15) 56-53 vs Wofford @NCAA (3/19/15) As #22 8-5 4-1 2-3 2-1 L, 78-77 at Auburn (1/6/18) 84-79 (OT) vs Miss State @SEC (3/6/99) L, 76-52 vs #1 Tennessee (1/4/25) 2-2 58-48 vs #16 Tennessee (2/19/22) As #23 7-2 5-0 0-0 As #24 7-1 L, 89-81 vs Hofstra @ NLR (12/18/21) 4-0 3-0 0-1 Same As #25 6-4 6-0 0-3 TOT. 446-135 209-18 110-61 0-1 127-56 W, 69-57 vs Ole Miss (01/21/23) L, 76-52 at #1 Tennessee (1/4/25)

<u>Same</u> 92-62 vs Oakland (12/30/24)

ARKANSAS VERSUS THE POLLS

		_	Rankin	g in AP	Poll unless "*" indicating only ranked in	the Coaches Poll
Vs	Overall		A	N	Last Meeting	Last Win
Vs #	1 3-13	1-2	0-4	2-7	L, 67-60 at Auburn (2/19/25)	74-68 vs Gonzaga @NCAA (03/24/22)
Vs #	2 6-9	5-2	0-6	1-1	L, 86-83 at Alabama (2/25/23)	Same
Vs #		0-2	0-3	0-11	L, 84-81 vs Alabama (2/08/25)	
Vs #	4 6-13	2-3	1-7	3-3	W, 72-71 vs Kansas @ NCAA (3/18/23)	Same
Vs #		4-1	0-1	0-2	W, 74-71 vs Texas A&M (1/27/16)	Same
Vs #		4-4	0-5	3-3	L, 63-57 vs Kentucky (1/27/24)	75-73 vs Kentucky (2/26/22)
Vs #		2-0	0-1	0-4	W, 80-75 vs Duke *11/29/23)	Same
Vs #		2-2	1-4	0-2	L, 69=61 at Texas A&M (2/15/25)	88-61 vs Alabama (1/6/07)
Vs #		0-0	1-4	1-2	L, 78-69 vs Duke @NCAA (3/26/22)	91-82 vs Arizona @NCAA (4/2/94)
Vs #		2-2	2-1	1-3	L, 88-65 vs UConn @NCAA (03/23/23)	(OT), 86-81 at Missouri (2/13/21)
Vs #		2-2	1-4	2-2	L (OT), 79-76 vs Auburn (2/4/20)	104-93 vs Missouri (12/5/95)
Vs #		2-2	3-5	*3-3	W, 89-79 at Kentucky (2/01/25)	Same
Vs #		3-0	0-2	3-2	L, 78-74 at Tennessee (3/5/22)	87-85 vs Kentucky (1/14/14)
Vs #		3-2	0-3	3-3	W, 89-87 vs Michigan (12/10/24)	Same
Vs #		4-0	0-2	0-3	W, 92-85 vs Missouri (2/23/25)	Same
Vs #		2-2	0-6	2-1	L, 92-88 OT at Alabama (3/9/24)	Same
Vs #		1-2	1-1	2-1	L, 67-64 at Baylor (1/28/23)	(OT), 78-74 vs San Diego St (11/23/22)
Vs #		1-2	2-3	2-3	L, 67-61 vs Texas A&M @SEC (3/10/23)	80-73 at Ole Miss (1-31-10)
Vs #		3-1	3-1	2-2	L, 79-70 vs Oklahoma @ Tulsa (12/9/23)	90-89 at LSU (2/2/19)
Vs #		5-2	1-2	5-1	W, 74-68 vs Missouri (1/5/23)	Same
Vs #		2-1	1-0	2-2	W, 68-66 vs TX Tech @NCAA (3/21/21)	Same
Vs #		4-1	0-2	0-0	L, 72-59 at Auburn (1/7/23)	(OT), 77-76 vs Kentucky (2/23/11)
Vs #		1-3	0-3	2-2	L, 73-66 vs Ole Miss (1/8/25)	106-92 (OT) vs LSU (3/3/92)
Vs #		1-2	*0-1	*1-1	*L, 90-59 at Alabama (1/16/21)	*86-72 vs Indiana @NCAA (3/21/08)
	<u>25 4-6</u>	*3-3	<u>*0-1</u>	1-2	L, 83-51 vs Auburn (1/6/24)	<u>82-74 vs Vanderbilt (1/31/12)</u>
TOT.	117-182	59-43	17-72	41-67	W, 92-85 vs #15 Missouri (2/22/25)	Same

RANKED ARKANSAS VERSUS RANKED OPPONENT

Overall H A N 48-53 18-5 4-17 26-31 LAST TIME: #23 ARK at #1 TENN - L, 76-52 (1/4/25) LAST W at Home: #13 ARK v #20 MIZ - W, 74-68 (01/04/23) LAST W on Road: #10 ARK at #18 BAMA - W, 86-80 (2/15/95) LAST W vs Neutral: #9 ARK vs #17 AZTECS - W, 78-74 (ot) (11/23/22) LAST W: 74-68 v #20 MIZ (01/04/23)

LAST TIME HOGS WON	S TOP 25	LAST TIME H	IOGS WON 🚺	🔊 TOP 25
• HOME • • ROAD •	I. NEUTRAL .	• HOME •	• ROAD •	NEUTRAL
#1: Miss State 3/5/94 LSU 3/2/9	Georgetown 11/27/94	#1: Auburn 2/9/22	(0-2)	Gonzaga 3/124/22
#2: NW (La) St 12/4/93 Baylor 1/26/9	l Duke 4/4/94	#2: Florida 2/5/13	(0-6)	UCLA 3/16/78
#3: Tennessee 1/7/95 Ole Miss 1/4/9		#3: (0-1)	(0-3)	(0-11)
#4: Jackson St. 11/30/94 Missouri 12/03/9		#4: Oklahoma 12/30/08	Kentucky 2/9/94	Kansas 3/18/23
#5: Miss State 1/11/95 Tennessee 1/29/9	Alabama 3/11/95	#5: Texas A&M 1/27/16	(0-1)	(0-2)
#6: Montevallo 2/5/94 UAB 1/27/9) N. Carolina 4/1/95	#6: Kentucky 2/26/22	(0-5)	Duke 4/4/94
#7: Auburn 3/4/95 Florida 2/28/9	i Texas 3/24/90	#7: Duke 11/29-23	(0-1)	(0-4)
#8 Montevallo 2/25/95 LSU 2/22/9	i Missouri 3/12/21	#8 Alabama 1/6/07	Kentucky 1/25/92	(0-1)
#9: Oklahoma 12/10/22 S. Carolina 1/21/9	5 San Diego St. 11/23/22	#9:	Arizona 12/6/92	Arizona 4/2/94
#10: UNCA 12/21/22 Alabama 2/15/9	oral Roberts 3/27/21	#10: Florida 2/18/06	Missouri 2/13/21	LSU 3/11/00
#11: San Jose St 12/03/22 S. Alabama 11/29/8	Alabama St. 12/2/91	#11: Missouri 12/5/95	Texas 2/1/79	Missouri 11/28/80
#12: Charlotte 12/7/21 S. Carolina 3/2/2	1 St. Louis 12/26/97	#12: Texas 2/6/82	Kentucky 2/1/25	Fresno St. 11/29/97
#13: Missouri 01/04/23 S. Carolina 1/9/9	3 San Diego St. 12/3/81	#13: Kentucky 1/14/14	(0-1)	Virginia 3/26/95
#14: Old Dominion 11/13/23 Alabama 2/13/9	3 St. John's 3/20/93	#14: Auburn 2/27/18	(0-3)	Michigan 12/10/24
#15: Tenn State 11/27/00 Miss State 1/31/9	3 LSU 03/11/22	#15: Missouri 2/22/125	(0-2)	(0-3)
#16: Lipscomb 11/07/24 S. Alabama 12/30/9	Tennessee 3/6/98	#16: Tennessee 2/19/22	(0-4)	Florida 3/10/06
#17: SE Mo. State 11/27/82 Florida 2/6/9	3 Gonzaga 3/24/22	#17: Ole Miss 2/5/10	Kentucky 2/27/14	San Diego St 11/23/22
#18: Troy 11/13/24 Florida 2/22/2	2 VCU 11/18/07	#18: Vanderbilt 3/1/08	Ole Miss 1/31/10	Vanderbilt 3/14/08
#19: UMES 11/25/07 Wake Forest 12/23/9	3 N. Mexico St. 11/21/98	#19: Auburn 3/5/00	LSU 2/2/19	Alabama 3/21/91
#20: Little Rock 11/18/24 LSU 1/2/9	Stanford 11/22/23	#20: Missouri 1/05/23	Alabama 2/28/01	Marguette 3/16/96
#21: North Texas 12/05/00 (0-1) Wofford 3/19/15	#21: Texas A&M 2/17/18	S. Carolina 2/15/17	Texas Tech 3/21/21
#22: Providence 1/23/99 Memphis 1/10/9	Miss State 3/6/99	#22: Kentucky 2/23/11	(0-1)	-
#23: Tennessee 2/19/22 Missouri 2/15/2	2 (0-1)			
#24: Florida 2/16/21 Ole Miss 2/14/1	j	#24: UAB 1/2/00	(0-1*)	Indiana * 3/21/08
#25: Iona 11/30/14 (0-1) (0-1)	#25: Vanderbilt 1/31/12	(0-0)	Syracuse 3/19/95

VERSUS 2024-25 OPPONENTS

NON-CONFERENCE

School	Gms	Series Record	Strk	Н	Α	Ν	Last Meeting
Baylor	146	Arkansas Leads, 96-50	L4	53-11	37-33	6-6	N - L, 72-67 (11/09/24) @ Dallas
Central Arkansas	9	Arkansas Leads, 9-0	W9	5-0	3-0	1-0	N - W, 8-57 (12/14/24) @ NLR
Illinois	7	Arkansas Trails, 1-6	L1		0-1	1-5	N - L, 90-77 (11/28/24) @ KC
Little Rock	2	Arkansas Leads, 2-0	W2	2-0			H - W, 79-67 (11/22/24)
Lipscomb	5	Arkansas Leads, 4-0	W4	3-0		1-0	H - W, 76-60 (11/06/24)
UMES	2	Arkansas Leads, 2-0	W2	2-0			H - W, 109-35 (01/02/24)
Miami	2	Series Tied, 1-1	W1		1-0	0-1	A - W, 76-73 (12/03/24)
Michigan	8	Series Tied, 4-4	W1	2-0	0-2	2-2	N - W, 89-87 (12/10/24) @ NYC
North Carolina A&T	4	Arkansas Leads, 4-0	W4	3-0		1-0	H - W, 95-67 (12/21/24)
Oakland	3	Arkansas Leads, 3-0	W3	3-0			H - W, 92-62 (12/30/24)
Pacific	1	Arkansas Leads, 2-0	W1	1-0			H - W, 91-72 (11/18/24)
UTSA	7	Arkansas Leads, 7-0	W7	4-0	1-0	2-0	H - W, 75-60 (12/07/24)
Troy	7	Arkansas Leads, 6-1	W5	4-1		2-0	H - W, 65-49 (11/13/24)

School	Gms	Series Record	Strk	Н	A	N	Last Meeting
Alabama	69	Arkansas Leads, 36-34	L5	20-8	8-24	8-2	H - L, 84-81 (02/08/25)
 SEC Only 	60	Arkansas Trails, 29-31		20-8	8-22	1-1	
Auburn	61	Arkansas Leads, 38-23	L2	23-6	13-16	2-1	A - L, 60-67 (02/19/25)
 SEC Only 	60	Arkansas Leads, 38-22		23-6	13-16	2-0	
Florida	43	Arkansas Trails, 15-28	L2	10-8	3-15	2-5	H - L, 71-63 (01/11/25)
· SEC Only	SAME						
Georgia	45	Arkansas Leads, 28-17	W2	15-3	6-11	6-3	H - W, 68-65 (01/23/25)
SEC Only	SAME						
Kentucky	51	Arkansas Trails, 15-36	W1	8-10	6-16	1-10	A - W, 89-79 (01/01/25)
• SEC Only	46	Arkansas Trails, 18-32		8-10	6-14	1-8	
LSU	81	Arkansas Leads, 44-37	W1	25-8	13-22	6-7	H - W, 70-58 (01/12/25)
· SEC Only	72	Arkansas Leads, 40-32		24-8	1221	3-3	
Ole Miss	87	Arkansas Leads, 52-35	L2	18-12	10-21	24-2	H - L, 66-73 (01/09/25)
SEC Only	58	Arkansas Leads. 30-29		18-11	10-19	1-0	
Mississippi State	69	Arkansas Leads, 35-34	L2	23-9	7-24	5-1	A - L, 77-67 (02/18/24)
SEC Only	60	Series Tied, 30-30		22-8	6-22	2-0	
Missouri	64	Arkansas Leads, 36-28	W1	20-10	13-18	2-0	H - W, 92-85 (02/22/25)
· SEC Only	27	Arkansas Leads, 17-10		10-2	5-8	1-0	
Oklahoma	32	Arkansas Leads, 17-15	L2	8-5	3-8	6-2	H - L, 65-62 (01/25/25)
SEC Only	1	Arkansas Trails, 0-1		0-1	0-0	0-0	
South Carolina	40	Arkansas Leads, 23-17	L3	12-6	8-9	3-2	A - L, 72-53 (03/01/25)
 SEC Only 	SAME						
Tennessee	49	Arkansas Trails, 22-27	L4	12-5	4-17	6-5	A - L, 75-52 (01/014/25)
 SEC Only 	45	Arkansas Trails, 19-26		12-5	4-17	3-4	
Texas	157	Arkansas Leads, 89-68	W2	47-22	28-42	14-4	H - W, 86-81 (OT) (02/27/25)
SEC Only	2	Arkansas Leads 2-0		1-0	1-0	0-0	
Texas A&M	170	Arkansas Leads, 108-62	L1	62-15	39-41	7-6	A - I, 69-61 (02/15/25)
SEC Only	24	Arkansas Leads 13-11		10-1	3-8	0-2	
/anderbilt	45	Arkanasa Laada 20.1E	W1	16-5	9-9	5-1	A W 00 77 (02/04/24)
Vanuer Dill	40	Arkansas Leads, 29-15	W I	10-2	7-7	3-1	A - W, 90-77 (03/04/24)

AT THE SEC TOURNEY .30-30 Overall:

overun	••••••	
1st Rd:		
2nd Rd:		2-2
Quarterfi	nal [.]	
Somifinal		
FINAI:		1-6
	DV.	
		OPPONENT
Opponent	Record	Last Meeting
Alabama	1-1	1995, W, 69-58 (Semis)
Auburn	2-0	2023, W, 76-73 (2nd)
Florida	2-5	2019, L, 66-50 (2nd)
Georgia	6-3	2015, W, 60-49 (Semis)
Kentucky	1-9	2017. L. 82-65 (Final)
LSU	3-3	2022, W, 79-67 (Semis)
Ole Miss	1-0	2017. W. 73-72 (Quart)
Mississippi State	2-0	2007. W. 81-72 (Semis)
Missouri	1-0	2021, W. 70-64 (Quart)
Oklahoma		2021, 11, 10 01 (40011)
South Carolina	3-2	2018, W, 69-64 (2nd)
Tennessee	3-4	2018. L. 84-66 (Semis)
Texas	34	2010, 2, 01 00 (301113)
Texas A&M	0-2	2023. L. 67-61 (Quart)
Vanderbilt	5-1	2020, W, 86-73 (1st)
	-	

Baylor

Butler

Duke

Illinois

lowa

1 SU

Marquette

UMass

Memphis

Miami (Fla.)

Mercer

Michigan

1-0

0-1

1-1

1-0

0-1 1-0

Kansas





AT THE NCAA TOURNEY
Overall:



1996, W, 65-56 (2nd) 1996, L, 79-63 (Sweet 16)

1995, W, 96-91 OT (Sweet

1981. W. 73-67 (1st)

2000, L, 75-71 (1st)

1994, W. 76-68 (Elite 8)

Virginia

Wake Forest

Weber State

Wofford

Wvomina

Washington State

0-1

0-1

2-0

1-0

2-0

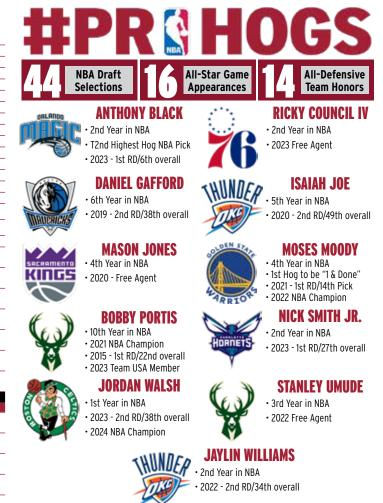
1995, W, 68-61 (Elite 8)

1977. L. 86-80 (1st)

1941. L, 64-53 (Final 4) 1980, W, 74-63 (2nd)

2015, W, 56-53 (2nd*)

1949, W, 61-48 (Reg con)





PROHOGS AROUND THE WORLD

Adrio Bailev Jaylen Barford Patrick Beverley Coty Clarke Jeantal Cylla Jeremiah Davenport Tamis PN'(Serbia) El Ellis Jalen Graham Dusty Hannahs Kamani Johnson Joe Johnson Chandler Lawson Chris Lykes Daryl Macon Rashad Madden Keyon Menifield

JD Notae

Janerro Pargo

Michael Qualls

Justin Smith

Charles Thomas

Dustin Thomas

Sonny Weems

Jalen Tate

NH Ostrava (Czech Republic) Reggio Emilia (Italy) Hapoel Shlomo (Israel) Shimane Susanoo Magic (Japan) Selenge Bodons Sukhbaatar (Mongolia) Iowa Wolves (G League) Hapoel Eilat (Israel) Hapoel Eilat (Israel) Memphis Hustle (G League) Triplets (USA BIG3) Orbi (Georgia) Spirou Basket Charleroi (Belgium) Maccabi Playtika Tel-Aviv (Israel) Doxa Lefkadas (Greece) Texas Legends (G League) Sportinvest Trapani (Italy) Triplets (USA BIG3) Borneo (Indonesia) Hapoel Bank Yahav (Israel) Castello (Spain) Regatas (Argentina) Haremspor (Turkey) Shenzhen Leopards (China)





ON-COURT SUCCESS

A "players-first" coach whose biggest goal is helping people reach their dreams, John Calipari, a Naismith Memorial Basketball Hall of Famer, has guided six teams to the Final Four, led one to a national championship and helped 58 players earn selection in the NBA Draft during his 32-year college coaching career

Calipari took UMass to the Final Four in 1996, guided Memphis to the National Championship game in 2008 and led Kentucky to four Final Fours - including the 2012 National Championship, to become only the second coach in NCAA history to lead three different schools to the Final Four. He has racked up more than 850 on-court victories, 23 NCAA Tournament appearances, six Final Fours and numerous National Coach of the Year honors

At every collegiate stop, Calipari's career has been successful throughout, but his 10-year stretch at Kentucky (2009-19) was among the best decades in NCAA history, reaching four Final Fours (with a 2012 championship and 2014 national runner-up), seven Elite 8 berths and nine trips to the Sweet 16.

The 2015 campaign was highlighted by Coach Cal directing the first ever college basketball team to own a 38-0 record (before falling in the Final Four) and became one of just three coaches to make four Final Fours in a five-year span. At the end of that 2015 season, Calipari became the 96th coach to join the Naismith Memorial Basketball Hall of Fame.

Coach Cal bas led three teams to an NCAA-record 38 wins on the court in a season (once at Memphis and twice at Kentucky) led the NCAA in wins six times (at least once at UMass, Memphis and Kentucky) and tallied 29, 20-win seasons (including 11 30-win campaigns). With his sustained success, Coach Cal received the John R. Wooden Award Legends of Coaching honor in 2024.

While building a program out of obscurity at UMass and returning Memphis and Kentucky to national contenders, he has totaled the second-most wins in NCAA history in the first 20 years of a college coaching career.

PLAYER SUCCESS

Quite honestly, though, Calipari's on-court success overshadows a much more significant picture.

In his goal to lead a players-first program, he has helped 61 young men realize their dreams by earning NBA Draft selections. He has had four No. 1 overall picks, which are more than any other coach, and a total of 43 first-round picks. In 2010, he had a record five first-round draft picks. Two years later, six of his players heard their names called at the 2012 draft, the most in the two-round draft era. Them in 2015, Cal would have six picks again, including a record-tying four lottery selections.

Calipari's players have entered the league NBA-ready. His players have garnered 39 All-Star selections, including a record-breaking seven in 2024, with Anthony Davis winning the game's MVP honor in 2017. Derrick Rose was named NBA MVP in 2011. Nine of his players have been tabbed All-NBA (16 times), three have been named NBA Rookie of the Year and 18 players have made the NBA All-Rookie teams. He is the only coach in history to have a player win each of the NBA's major honors: MVP, Rookie of the Year, Most Improved Player, Sixth Man of the Year and Clutch Player of the Year

While producing top-noth talent, Calipari has stressed academics at each of his stops. At UMass, nearly 80% of his players graduated. Seventeen of his last 20 seniors at Memphis earned their bachelor's degrees. All 33 players at UK who were eligible to graduate by the end of their senior years walked away with a diploma in hand, including five players who earned their degree in just three years. Calipari's teams routinely have posted a combined team grade-point average of 3.0 or better.

COMMUNITY SUCCESS

Calipari has raised millions of dollars to help the lives of those in need. He has had a particular passion to assist those impacted by natural disasters. For instance, in 2010, he used a telethon to raise more than \$1 million for victims of the devastating earthquake in Haiti. He followed that up with telethons in 2012, raising \$1 million for victims of Superstorm Sandy, in 2017 for victims of Hurricane Harvey, played a leading role in the "Kentucky United" efforts that generated more than \$5 million for victims of devastating tornadoes in Western Kentucky in 2021, and raised nearly \$4 million with the Kentucky Flood Relief Telethon and open practice at Rupp Arena in 2022.

Calipari launched his THE CALIPARI FOUNDATION in 2012 and has worked with several key partners to donate more than \$1.5 million, a figure that does not include matching funds that have been contributed from individuals and corporations. In 2013, Calipari initiated hosting an annual alumni weekend around his basketball fantasy experience with the intent to raise money for charity. After generating \$350,000 for selected organizations and charities during the inaugural game, the weekend has generated millions of dollars for charity since its inception.

In 2019, when federal workers were without pay due to a government shutdown, he, his wife and his foundation assisted workers with financial help and grocery gift cards. He and his wife, Ellen, teamed up with Fayette County Public Schools to help families in need during the COVID-19 pandemic.

Additional efforts include spearheading the creation of the JOHN MCLENDON MINORITY LEADERSHIP INITIATIVE, a nationwide coach-driven initiative to provide minorities a jump-start to their careers through practical experiences, opportunities to build their network and instilling the values of John McLendon: integrity, education, leadership and mentorship. Participants in the initiative will be known as MITE Future Leaders

He was awarded the Jefferson Award for Outstanding Public Service in Sports by Multiplying Good in 2022. For more than 50 years, Multiplying Good has honored those who put others first. Those receiving the Jefferson Award are empowered to do more, while their stories of ex traordinary public service inspire others to action. It is an award that underscores impact. He earned the Race Amity Medal of Honor in 2023. **OTHER SUCCESS**

In 2017, Coach Cal was named the head coach of the 2017 USA Basketball Men's U19 World Cup Team, which finished third at the 2017 FIBA U19 World Cup in Cairo. Also, he won gold as head coach of the 2012Dominican Republic team at the Centrobasket Championship.

Author of five books, including the New York Times Best Seller "Players First: Coaching from the Inside Out," Calipari is a master of communication and maximizing talent. He lives by the motto that "it's never a matter of how far you have fallen, but instead it's about how high you bounce back."

CALIPARI COMPOSITE COACHING RECORD

			UVEI dii	LUIII.
COLLEGIATE		32 Years	873-275	413-141
UMass	1988-96	8 years	193-71	91-41
Memphis	2000-09	9 years	252-69	117-25
Kentucky	2009-24	15 years	410-123	198-65
ARKANSAS	2024-pres.	1st year	18-12	7-10
PROFESSIONAL		3 Years	72-112	
New Jersey	1996-99	3 years	72-112	
INTERNATIONAL		3 Years	20-8	
Dominican Republic	2011-12	2 years	15-7	
USA U-19	2017	1 year	5-1	


Hometown: Moon Township, Pa. (Moon Area HS, 1978) Collegiate Career: UNC Wilmington (1978-80); Clarion (1980-82) Alma Mater: Clarion State, 1982 (Business Marketing) Family: Wife: Ellen. Children: Erin, Megan, Brad

COACHING CAREER

- Kansas (Associate Assistant Coach) 1982-85
- 1985-88 Pittsburgh (Assistant Coach)
- 1988-96 UMass (Head Coach)
- New Jersey Nets (Head Coach & Exec. VP of BB Ops) 1996-99 1999-00
- Philadelphia 76ers (Assistant Coach) 2000-09
- Memphis (Head Coach) 2000-24 Kentucky (Head Coach)
- 2024-pres. Arkansas (Head Coach)

COACHING AWARDS

- 2024 John R. Wooden Award "Legends of Coaching" honor President of the NABC Board of Directors (2024-25)
- 2023 Race Amity Medal of Honor
- 2022 Jefferson Award for Outstanding Public Service in Sports
- 2022 Conference USA Hall of Fame
- 2021 NABC Guardians of the Game Pillar Award Inclusion NABC District 20 Coach of the Year USBWA District IV Coach of the Year
- 2020 SEC Coach of the Year (Coaches)
- 2019 The Sporting News Coach of the Decade
- 2018 Naismith Hall of Fame 'Service Above Self' Honoree NABC Metropolitan Award
- 2015 Naismith Memorial Basketball Hall of Fame Inductee AP National Coach of the Year Naismith National Coach of the Year NABC National Coach of the Year The Sporting News National Coach of the Year Adolph Rupp National Coach of the Year SEC Coach of the Year (AP/Coaches) USBWA District IV Coach of the Year
- 2012 Nell & John Wooden Coach of the Year Leadership Award Naismith National Coach of the Year Finalist SEC Coach of the Year (AP/Coaches)
- 2010 Adolph Rupp National Coach of the Year Naismith National Coach of the Year Finalist SEC Coach of the Year (AP) Sporting News SEC Coach of the Year Yahoo! Sports SEC Coach of the Year USBWA District IV Coach of the Year
- 2009 NABC National Co-Coach of the Year Sports Illustrated National Coach of the Year Phelan National Coach of the Year Iba National Coach of the Year Finalist C-USA Coach of the Year
- 2008 Naismith National Coach of the Year C-USA Coach of the Year Iba National Coach of the Year Finalist Phelan National Coach of the Year Finalist
- 2007 Phelan National Coach of the Year Finalist USBWA District IV Coach of the Year Basketball Times South Region Coach of the Year
- 2006 C-USA Coach of the Year 2004 NABC District 7 Coach of the Year
- 1996 Naismith National Coach of the Year NABC National Coach of the Year The Sporting News National Coach of the Year Atlantic 10 Coach of the Year 1995 Naismith National Coach of the Year Finalist
- 1994 Naismith National Coach of the Year Finalist Atlantic 10 Coach of the Year
- 1993 USBWA District I Coach of the Year Atlantic 10 Coach of the Year
- 1992 Eastern Basketball Coach of the Year



CALIPARI BY YEAR

		- CONFEREI			Final Rank
Year	School	Reg Season		Postseason	AP/Coach
1988-89	UMass	8th			
1989-90	UMass	6th	Won	NIT 1st Rd	
1990-91	UMass	T-3rd		NIT Final Four (4th)	(
1991-92	UMass	1st	Won	NCAA SWEET 16	17 / 21
1992-93	UMass	1st	Won	NCAA Rd of 32	14 / 22
1993-94	UMass	1st	Won	NCAA Rd of 32	8 / 15
1994-95	UMass	1st	Won	NCAA ELITE 8	7/7
1995-96	UMass	1st	Won	NCAA FINAL FOUR	₹ 1/1
2000-01	Memphis	2nd (National)	NIT Final Four (3rd)	
2001-02	Memphis	1st (National)	NIT Champion	
2002-03	Memphis	1st (National)	NCAA Rd of 64	19 /
2003-04	Memphis	T-1st		NCAA Rd of 32	24 /
2004-05	Memphis	T-6th		NIT Final Four	
2005-06	Memphis	1st	Won	NCAA ELITE 8	4/6
2006-07	Memphis	1st	Won	NCAA ELITE 8	5/7
2007-08	Memphis	1st	Won	NCAA RUNNER-UP	
2008-09	Memphis	1st	Won	NCAA SWEET 16	3/9
2009-10	Kentucky	1st (East)	Won	NCAA ELITE 8	2/5
2010-11	Kentucky	2nd (East)	Won	NCAA FINAL FOUR	₹ 11/3
2011-12	Kentucky	1st		NCAA CHAMPION	1/1
2012-13	Kentucky	T-2nd		NIT First Rd	
2013-14	Kentucky	T-2nd		NCAA RUNNER-UP	
2014-15	Kentucky	1st	Won	NCAA FINAL FOUR	
2015-16	Kentucky	T-1st	Won	NCAA Rd of 32	10 / 16
2016-17	Kentucky	1st	Won	NCAA ELITE 8	6/5
2017-18	Kentucky	T-4th	Won	NCAA SWEET 16	18 / 17
2018-19	Kentucky	T-2nd		NCAA ELITE 8	7/7
2019-20	Kentucky		& NCAA	Postseason Canceled	• 8/7
2020-21	Kentucky	8th			
2021-22	Kentucky	T-2nd		NCAA Rd of 64	7 / 16
2022-23	Kentucky	3rd		NCAA Rd of 32	RV / RV
2023-24	Kentucky	T-2nd		NCAA Rd of 64	20 / 19
2024-25	Arkansas	-		-	

2024-25 Arkansas

- 1 NCAA National Championship
- 1 NIT Championship (4 total NIT Final Fours)
- 3 NCAA National Title Games
- 6 Final Fours • 12 NCAA Elite 8's
- 15 NCAA Sweet 16's
- 15 Conference Tournaments Titles Won
- 18 Regular Season Conference Titles Won or Shared
- 23 NCAA Tournament Berths
- 29 Combined NCAA and NIT Berths
- 72.2 winning percentage (57-22) in NCAA Tourney
- 78.4 winning percentage (58-16) in Conference Tourneys
- 130 Total Postseason Wins (130-42 75.6%) ^ Including Conference Tourneys, NIT and NCAA

		OVERALL	H	A	N	CONF.	H	A
CAREER	33 YRS	OVERALL 873-275 193-71 252-69 410-123 18-12	485-62	219-137	169-76	413-141	236-39	177-102
• UMASS	8 YRS	193-71	86-14	54-42	53-15	91-41	54-11	37-30
• UM	9 YRS	252-69	153-19	69-28	30-22	117-25	63-8	54-17
• UK	15 YRS	410-123	234-25	92-61	84-37	198-65	115-16	83-49
• ARK	1 YR	18-12	12-4	4-6	2-2	7-10	4-4	3-6

	Thad Matta Will Wade	484-204 243-104
	VNOW	

Tom Izzo

Grant McCasland

Mike Krzyzewski

Rick Pitino (active)

Rick Barnes (active)

Bill Self (active)

JOHN CALIPARI (active)

738-151 .830 824-259 .761

873-275 .760

880-310 .739

689-267

560-220

732-300 .709

257-107 .706

.761

.718

.704

700

Jim Boeheim

Roy Williams

Bob Knight

Dean Smith

Jim Calhoun

Adolph Rupp

Bob Huggins

Eddie Sutton

Cliff Ellis

DID YOU KNUW... Calipari Record in Conference Games: 413-141 (.745) Calipari's April Record:..... 172-59 (745) Calipari's NCAA Tournament Record:..... Record in Conference Tournaments:.... ..58-16 (.784) · Calipari's players have earned: ^ 4 National Players of the Year (3 UK, 1 UMass) ^ 2 National Freshmen of the Year (1 UK, 1 MEM) ^ 12 Conference Players of the Year (6 UK, 3 MEM, 3 UMass) ^ 20 Conference Frosh/Newcomers of the Year (12 UK, 6 MEM, 2 UMass) ^ 25 All-American Honors (14 UK, 8 MEM, 3 UMass) ^ 80 All-Conference Selections (36 UK, 22 MEM, 22 UMass) · Calipari has won an NCAA, single-season record 38 games three times in his career ... Memphis in '08, UK in '12 and UK in 2015. Also, his 35 wins at UMass in '96 led the NCAA and are a UMass record. · Calipari's teams have led the NCAA in wins six times. ^ 38 - '08 (MEM) • '12 (UK) • '15 (UK) ^ 35 - '10 tied (UK) • '96 (UMass) ^ 33 - '06 tied (Memphis) · Calipari is the winningest coach in NCAA Division I history for a fiveyear span with 173 victories from 2008-12. Calipari is the first coach in NCAA Division I history to record five straight 30-win seasons. · Calipari is one of only two coaches (Rick Pitino) to lead three different schools to a Final Four. Calipari is one of only three coaches (John Wooden, Mike Kzryzewski) to go to four Final Fours in a five-season span. · Calipari has advanced to the Sweet 16 in 12 of the last 18 NCAA Tournaments played and the Elite Eight 10 times. · Calipari has helped 61 players earn selection in the NBA Draft, including 43 first-round picks, and has had at least two players selected in 18 straight years (since 2007) with 11 times having three players drafted including five times with at least four. Calipari had seven players make the 2024 NBA All-Star game rosters. The next closest was Duke with two. Also, Calipari had a nation's best 22 players on 2024 NBA Playoff rosters (on 13 of the 22 teams). Calipari had seven players on the Olympic rosters in 2024, the most of any coach. ^ USA: Bam Adebayo, Anthony Davis and Devin Booker

- ^ CANADA: Shai Gilgeous-Alexander, Jamal Murray and Trey Lyles
- ^ SOUTH SUDAN: Wenyen Gabriel · In his career, his players have won each of the six NBA major awards: ^ 1 NBA Player of the Year
- ^ 1 NBA Defensive Player of the Year
- ^1 NBA Sixth Man of the Year
- ^ 2 NBA Most Improved Players
- ^ 3 NBA Rookies of the Year
- Calipari had more wins in a 10-year period than any other coach in college basketball history with 327 from 2006-15.
- Calipari was the fourth-fastest coach to 800 on-court wins, behind Adolph Rupp, Roy Williams and Dean Smith.
- Calipari was the eighth-fastest NCAA Division I men's basketball coach to reach 400 victories at a single school (516 games at UK).
- Calipari's 31 combined regular season and tournament league titles trail only Mark Few (41) of Gonzaga for most among active coaches.
- Calipari's 57 NCAA Tournament wins ties for the most by any active coach.

S - 29 NBA Lottery Picks Player (School) Year Rd (Overall Lou Roe (UMass) 1995 Second (3) Marcus Camby (UMASS) S 1996 First (2) • UMASS 2 Players 11st & 12nd Dajuan Wagner (MEM) S 2002 First (6) Antonio Burks (MEM) 2006 First (16) Shawne Williams (MEM) 2008 FIRST (1) Joey Dorsey (MEM) 2008 Second (3) Tyreke Evans (MEM) 2008 Second (4) Tyreke Evans (MEM) 2009 Second (4) Robert Dozier (MEM) 2009 Second (4) JOHN WALL (UK) S 2010 First (17) DeMarcus Cousins (UK) S 2010 First (18) Daniel Orton (UK) 2010 First (8) Daniel Orton (UK) 2011 First (29) Enes Kanter (UK) S 2012 First (2) Dens Lamb (UK) 2013 Second (4) Daniel Orton (UK) 2014 First (2) Dens Lamb (UK) 2011 Second (4)	All-Time Calipa 61 PLAYERS (43 1s	t Rd 🛛	18 2n	t Picks
Lou Roe (UMass) 1995 Second (3) Marcus Camby (UMASS) \$ 1996 First (2) • UMASS 2 Players 11st Rd • 12nd Dajuan Wagner (MEM) 2004 Second (3) Rodney Carney (MEM) 2006 First (1) Joey Dorsey (MEM) 2008 Second (3) Joey Dorsey (MEM) 2008 Second (4) Tyreke Evans (MEM) \$ 2009 First (1) Joey Dorsey (MEM) 2009 Second (6) • MEMPHIS 9 Players \$1st Rd + 4 2nd JOHN WALL (UK) \$ 2010 First (1) DeMarcus Cousins (UK) \$ 2010 First (3) Daniel Orton (UK) 2010 First (3) Brandon Knight (UK) 2011 First (3) Daniel Orton (UK) 2011 First (2) First (2) First (2) Erres Badose (UK) 2011 Second (3) Second (4) DeAndre Liggins (UK) 2011 Second (4) Deandre Liggins (UK) 2012 First (2) Jortus	\$ - 29 NBA I	ottery		
Marcus Camby (UMASS) \$ 1996 First (2) UMASS 2 Players 11st Id. + 12nd Dajuan Wagner (MEM) 2002 First (6) Shame Williams (MEM) 2006 First (17) DERRICK ROSE (MEM) \$ 2008 Second (3) Shame Williams (MEM) 2008 Second (4) Tyreke Evans (MEM) \$ 2009 First (17) DeRRICK ROSE (MEM) \$ 2009 First (17) Nobert Dozier (MEM) \$ 2009 First (17) DeMarcus Cousins (UK) \$ 2010 First (17) Patrick Patterson (UK) \$ 2010 First (2) Patrick Patterson (UK) \$ 2010 First (2) Enes Kanter (UK) \$ 2010 First (2) Daniel Orton (UK) \$ 2011 First (2) Darene Ligoins (UK) \$ 2011 First (2) Darene Counes (UK) \$ 2012 First (2) Darene Counes (UK) \$ 2012 First (2) <tr< td=""><td></td><td></td><td></td><td>Rd (Overall)</td></tr<>				Rd (Overall)
UMASS 2 Players 11st Rd + 12nd Dajuan Wagner (MEM) \$2002 First (6) Antonio Burks (MEM) 2006 First (16) Shawne Williams (MEM) 2006 First (17) DERRICK ROSE (MEM) \$2008 FIRST (11) Joey Dorsey (MEM) 2008 Second (3) Chris Douglas-Roberts (MEM) 2009 First (4) Robert Dozier (MEM) 2009 First (4) Robert Dozier (MEM) 2009 Second (4) Phewerts 51st Rd + 42ad JOHN WALL (UK) \$2010 First (14) Eric Bedsoe (UK) 2010 First (15) Patrick Patterson (UK) \$2010 First (3) Brandon Knight (UK) \$2011 First (3) Brandon Knight (UK) \$2012 First (2) Marquis Teague (UK) 2012 First (2) Doron Lamb (UK) \$2012 First (2) Darius Miller (UK) \$2013 First (6) Artheore Goes (UK) 2014 First (7) Jamas Young (UK) \$2014		~		
Dajuan Wagner (MEM) \$ 2002 First (6) Antonio Burks (MEM) 2006 First (16) Shawne Williams (MEM) 2006 First (17) DERRICK ROSE (MEM) \$ 2008 Second (3) Joey Dorsey (MEM) \$ 2008 Second (4) Tyreke Evans (MEM) \$ 2009 First (17) Robert Dozier (MEM) \$ 2009 First (4) Robert Dozier (MEM) \$ 20010 First (4) Patrick Patterson (UK) \$ 2010 First (7) Patrick Patterson (UK) \$ 2010 First (3) Brandon Knight (UK) \$ 2011 First (3) Brandon Knight (UK) \$ 2011 Second (4) DeAndre Liggins (UK) 2011 Second (4) Deandre Liggins (UK) 2012 First (7) Michael Kidd-Gilchrist (UK) \$ 2012 First (2) Terrence Jones (UK) \$ 2012 First (7) Marquis Teague (UK) \$ 2013 First (7)				
Antonio Burks (MEM) 2004 Second (38 Rodney Carney (MEM) 2006 First (16) Shawne Williams (MEM) 2008 FIRST (17) DERRICK ROSE (MEM) 2008 Second (37) Joey Dorsey (MEM) 2009 Second (37) Joey Dorsey (MEM) 2009 Second (37) Tyreke Evans (MEM) 2009 Second (66) Tyreke Evans (MEM) 2009 First (41) Robert Dozier (MEM) 2009 First (42) DeMarcus Cousins (UK) \$2010 First (51) Patrick Patterson (UK) \$2010 First (81) Daniel Orton (UK) 2011 First (81) Daniel Orton (UK) 2011 First (81) Josh Harrellson (UK) 2011 Second (57) ANTHONY DAVIS (UK) \$2012 First (71) Michael Kidd-Gilchrist (UK) \$2012 First (22) Doron Lamb (UK) 2012 First (68) Darius Miller (UK) 2013 First (72) Jorta Miller (UK) \$2013 First (72) Jo				
Rodney Carney (MEM) 2006 First (16) Shawne Williams (MEM) 2008 FIRST (17) DERRICK ROSE (MEM) 2008 Second (3) Chris Douglas-Roberts (MEM) 2009 Second (3) Tyreke Evans (MEM) 2009 First (4) Robert Dozier (MEM) 2009 Second (4) JOHN WALL (UK) \$ 2010 FIRST (1) DeMarcus Cousins (UK) \$ 2010 First (5) Patrick Patterson (UK) \$ 2010 First (3) Brandon Knight (UK) \$ 2011 First (3) Brandon Knight (UK) \$ 2011 First (2) Denkarter (UK) \$ 2011 Second (4) Deharce Liggins (UK) \$ 2012 First (2) Terrence Jones (UK) \$ 2012 First (2) Dron Lamb (UK) \$ 2012 First (7) James Young (UK) \$ 2013 First (7) Joans Young (UK) \$ 2014 First (7) Joant (UK) \$<				
Shawne Williams (MEM) 2006 First (17 DERRICK ROSE (MEM) \$ 2008 Second (3) Chris Douglas-Roberts (MEM) 2008 Second (4) Tyreke Evans (MEM) \$ 2009 First (4) Robert Dozier (MEM) 2009 Second (4) MeMPHIS 9 Players Stat 4 - 42ad JOHN WALL (UK) \$ 2010 First (5) Patrick Patterson (UK) \$ 2010 First (5) Patrick Patterson (UK) \$ 2010 First (7) Demarcus Cousins (UK) \$ 2011 First (2) Enes Kanter (UK) \$ 2011 First (8) Dash Harrellson (UK) 2011 Second (4) DeAndre Liggins (UK) 2012 First (2) Terrence Jones (UK) 2012 First (2) Doron Lamb (UK) 2012 First (2) Darius Miller (UK) \$ 2013 First (6) Archie Goodwin (UK) \$ 2014 First (7) James Young (UK) \$ 2015 <td></td> <td></td> <td></td> <td></td>				
DERRICK ROSE (MEM) \$ 2008 FIRST (1) Joey Dorsey (MEM) 2008 Second (3) Chris Douglas-Roberts (MEM) 2009 First (4) Robert Dozier (MEM) 2009 First (4) Preke Evans (MEM) \$ 2009 Second (4) MEMPHIS 9 Players 51st M + 42nd JOHN WALL (UK) \$ 2010 First (5) Patrick Patterson (UK) \$ 2010 First (7) DeMarcus Cousins (UK) \$ 2010 First (7) Demarcus Cousins (UK) \$ 2010 First (8) Daniel Orton (UK) 2011 First (8) Josh HarrelIson (UK) 2011 Second (4) DeAndre Liggins (UK) 2012 First (2) First (1) Michael Kidd-Gilchrist (UK) \$ 2012 First (2) Doron Lamb (UK) 2012 First (2) First (2) Darius Miller (UK) 2013 First (1) James Young (UK) 2014 First (1) Jarius Miller (UK) \$ 2015 First (, , , ,			
Chris Douglas-Roberts (MEM) 2008 Second (44 Tyreke Evans (MEM) \$ 2009 First (4) Robert Dozier (MEM) 2009 Second (66 MEUPHIS 9 Players 51st Rd + 4 2nd JOHN WALL (UK) \$ 2010 First (14) Demarcus Cousins (UK) \$ 2010 First (14) Eric Bledsoe (UK) 2010 First (14) Erist (13) Daniel Orton (UK) 2010 First (13) Brandon Knight (UK) \$ 2011 First (13) Brandon Knight (UK) \$ 2011 First (13) Dash Harrelison (UK) \$ 2012 First (2) Pernece Jones (UK) 2012 First (2) First (14) Marquis Teague (UK) \$ 2012 First (29) Doron Lamb (UK) \$ 2013 First (29) Jorius Miller (UK) \$ 2013 First (14) Marquis Teague (UK) \$ 2013 First (2) Doron Lamb (UK) \$ 2014 First (17)		\$		FIRST (1)
Tyreke Evans (MEM) \$ 2009 First (4) Robert Dozier (MEM) 2009 Second (6) MEMPHIS 9 Players 5 1st Rd + 4 2nd JOHN WALL (UK) \$ 2010 First (5) Patrick Patterson (UK) \$ 2010 First (5) Patrick Patterson (UK) 2010 First (7) Daniel Orton (UK) 2010 First (29) Enes Kanter (UK) \$ 2011 First (3) Josh Harrellson (UK) 2011 Second (4) DeAndre Liggins (UK) 2012 First (1) Michael Kidd-Gilchrist (UK) 2012 First (2) Pernece Jones (UK) 2012 First (2) Doron Lamb (UK) 2012 Second (4) Darius Miller (UK) 2012 Second (4) Nerlens Noel (UK) 2013 First (7) James Young (UK) 2014 First (1) Julius Randle (UK) \$ 2015 First (1) Yillie Cauley-Stein (UK) \$ 2015 First (1) Jamal Murray (UK) \$ 2015 First (1) Dekari Johnso	Joey Dorsey (MEM)		2008	Second (33)
Robert Dozier (MEM) 2009 Second (6 MEMPHIS 9 Players 5 1st Rd + 42nd JOHN WALL (UK) \$ 2010 First (1) DeMarcus Cousins (UK) \$ 2010 First (5) Patrick Patterson (UK) \$ 2010 First (2) Enes Kanter (UK) \$ 2011 First (3) Brandon Knight (UK) \$ 2011 First (3) Josh Harrellson (UK) 2011 Second (4) DeAndre Liggins (UK) 2012 First (1) Michael Kidd-Gilchrist (UK) \$ 2012 First (2) Terrence Jones (UK) 2012 Second (4) Marquis Teague (UK) 2012 Second (4) Doron Lamb (UK) 2012 Second (4) Narchie Goodwin (UK) 2012 Second (4) Darius Miller (UK) 2013 First (2) Julius Randle (UK) \$ 2013 First (1) James Young (UK) \$ 2015 First (1) Marchie Goodwin (UK) \$ 2015 First (1) Jamal Murray (UK) \$ 2015 First (1) Jamal	Chris Douglas-Roberts (MEM)		2008	Second (40)
MEMPHIS 9 Players 5 lst M < 4 2nd JOHN WALL (UK) \$ 2010 FirST (1) DeMarcus Cousins (UK) \$ 2010 First (1) Patrick Patterson (UK) \$ 2010 First (12) Daniel Orton (UK) 2010 First (29) First (3) Brandon Knight (UK) \$ 2011 First (3) Brandon Knight (UK) \$ 2011 Second (4) Josh Harrellson (UK) 2012 First (3) DeAndre Liggins (UK) 2012 First (2) Michael Kidd-Gilchrist (UK) \$ 2012 First (2) Doron Lamb (UK) 2012 Second (4) Darius Miller (UK) 2013 First (2) Doron Lamb (UK) 2014 First (7) James Young (UK) 2014 First (7) James Young (UK) \$ 2015 First (1) Willie Cauley-Stein (UK) \$ 2015 First (2) Devin Booker (UK) \$ 2015 First (2) Devin Booker (UK) \$,	\$	2009	First (4)
JOHN WALL (UK) \$ 2010 FIRST (1) DeMarcus Cousins (UK) \$ 2010 First (5) Patrick Patterson (UK) \$ 2010 First (14) Eric Bledsoe (UK) 2010 First (18) Daniel Orton (UK) 2011 First (29) Enes Kanter (UK) \$ 2011 First (3) Brandon Knight (UK) \$ 2011 Second (4) DeAndre Liggins (UK) 2012 First (2) Michael Kidd-Gilchrist (UK) \$ 2012 First (2) Marquis Teague (UK) 2012 Second (4) Darius Miller (UK) 2012 First (2) Doron Lamb (UK) 2012 Second (4) Darius Miller (UK) 2012 Second (4) Darius Miller (UK) 2013 First (2) Julius Randle (UK) \$ 2014 First (7) James Young (UK) 2015 First (1) Yillie Cauley-Stein (UK) \$ 2015 First (2) Devin Booker (UK) \$ 2015 First (Second (60)
DeMarcus Cousins (UK) \$ 2010 First (5) Patrick Patterson (UK) \$ 2010 First (14) Eric Bledsoe (UK) 2010 First (18) Daniel Orton (UK) 2010 First (18) Daniel Orton (UK) 2011 First (29) Enes Kanter (UK) \$ 2011 First (3) Brandon Knight (UK) 2011 Second (4) DeAndre Liggins (UK) 2012 First (2) Michael Kidd-Gilchrist (UK) \$ 2012 First (2) Michael Kidd-Gilchrist (UK) \$ 2012 First (3) Marquis Teague (UK) 2012 Second (4) Darius Miller (UK) 2012 Second (4) Nerlens Noel (UK) 2013 First (7) James Young (UK) 2014 First (17) Julius Randle (UK) \$ 2015 First (12) Julius Randle (UK) \$ 2015 First (13) Andrew Harrison (UK) \$ 2015 First (12) Julius Randle (UK) \$ 2016				
Patrick Patterson (UK) \$ 2010 First (14) Eric Bledsoe (UK) 2010 First (18) Daniel Orton (UK) 2010 First (18) Daniel Orton (UK) 2011 First (29) Enes Kanter (UK) \$ 2011 First (3) Brandon Knight (UK) 2011 Second (4) DeAndre Liggins (UK) 2012 First (1) Michael Kidd-Gilchrist (UK) \$ 2012 First (2) Marquis Teague (UK) 2012 First (18) Marquis Teague (UK) 2012 Second (4) Doron Lamb (UK) 2012 Second (4) Darius Miller (UK) 2012 Second (4) Narchie Goodwin (UK) 2013 First (1) First (2) Julius Randle (UK) 2014 First (7) James Young (UK) 2015 First (11) Second (4) Second (4) Willie Cauley-Stein (UK) \$ 2015 First (12) Devin Booker (UK) \$ 2015 First (13) Andrew Harrison (UK) \$ 2016 First (13)				
Eric Bledsoe (UK) 2010 First (18) Daniel Orton (UK) 2010 First (29) Enes Kanter (UK) \$ 2011 First (3) Brandon Knight (UK) \$ 2011 Second (4) DeAndre Liggins (UK) 2011 Second (5) ANTHONY DAVIS (UK) \$ 2012 First (1) Michael Kidd-Gilchrist (UK) \$ 2012 First (2) Terrence Jones (UK) 2012 First (2) First (2) Doron Lamb (UK) 2012 Second (4) Narquis Teague (UK) 2012 Second (4) Nerlens Noel (UK) \$ 2013 First (7) James Young (UK) 2014 First (7) James Young (UK) 2015 First (1) James Young (UK) \$ 2015 First (1) Second (4) Villie Cauley-Stein (UK) \$ 2015 First (1) James Young (UK) \$ 2015 First (1) Devin Booker (UK) \$ 2015 First (1) Jamal Murray (UK) \$ <td></td> <td>¢ ¢</td> <td></td> <td></td>		¢ ¢		
Daniel Orton (UK) 2010 First (29) Enes Kanter (UK) \$ 2011 First (3) Brandon Knight (UK) \$ 2011 First (3) Josh Harrellson (UK) 2011 Second (4) DeAndre Liggins (UK) 2012 First (1) Michael Kidd-Gilchrist (UK) \$ 2012 First (2) Terrence Jones (UK) 2012 First (2) First (2) Doron Lamb (UK) 2012 Second (4) Darius Miller (UK) 2012 Second (4) Nerlens Noel (UK) 2013 First (2) Julius Randle (UK) \$ 2014 First (7) James Young (UK) \$ 2015 First (1) Willie Cauley-Stein (UK) \$ 2015 First (1) Willie Cauley-Stein (UK) \$ 2015 First (2) Devin Booker (UK) \$ 2015 First (2) Devin Booker (UK) \$ 2016 First (7) Skal Labissière (UK) 2016 First (7) Skal Labissière (UK) <		Ŷ		
Brandon Knight (UK) \$ 2011 First (8) Josh Harrellson (UK) 2011 Second (42) DeAndre Liggins (UK) 2011 Second (42) Michael Kidd-Gilchrist (UK) \$ 2012 First (1) Michael Kidd-Gilchrist (UK) \$ 2012 First (2) Terrence Jones (UK) 2012 Second (42) Darius Miller (UK) 2012 Second (42) Darius Miller (UK) 2012 Second (42) Nerlens Noel (UK) 2013 First (2) Julius Randle (UK) \$ 2014 First (7) James Young (UK) \$ 2015 First (1) Willie Cauley-Stein (UK) \$ 2015 First (1) Willie Cauley-Stein (UK) \$ 2015 First (2) Devin Booker (UK) \$ 2015 Second (42) Jamal Murray (UK) \$ 2015 Second (42) Jamal Murray (UK) \$ 2016 First (1) Sat Labissière (UK) 2016 First (2) Je'Aaron Fox (UK) <td></td> <td></td> <td></td> <td></td>				
Brandon Knight (UK) \$ 2011 First (8) Josh Harrellson (UK) 2011 Second (42) DeAndre Liggins (UK) 2011 Second (42) Michael Kidd-Gilchrist (UK) \$ 2012 First (1) Michael Kidd-Gilchrist (UK) \$ 2012 First (2) Terrence Jones (UK) 2012 Second (42) Darius Miller (UK) 2012 Second (42) Darius Miller (UK) 2012 Second (42) Nerlens Noel (UK) \$ 2013 First (2) Julius Randle (UK) \$ 2014 First (7) James Young (UK) \$ 2015 First (1) Willie Cauley-Stein (UK) \$ 2015 First (1) Willie Cauley-Stein (UK) \$ 2015 First (1) Andrew Harrison (UK) \$ 2015 Second (42) Jamal Murray (UK) \$ 2015 Second (42) Jamal Murray (UK) \$ 2016 First (1) Sat Labissière (UK) 2016 First (1) <t< td=""><td>· · ·</td><td>\$</td><td></td><td></td></t<>	· · ·	\$		
DeAndre Liggins (UK) 2011 Second (5: First (2) ANTHONY DAVIS (UK) \$ 2012 FIRST (1) Michael Kidd-Gilchrist (UK) \$ 2012 First (2) Terrence Jones (UK) 2012 First (2) Doron Lamb (UK) 2012 Second (4: Darius Miller (UK) 2013 First (29) Doron Lamb (UK) 2013 First (29) Julius Randle (UK) 2014 First (7) James Young (UK) 2014 First (7) James Young (UK) 2015 First (17) KARL-ANTHONY TOWNS (UK) \$ 2015 First (12) Devin Booker (UK) \$ 2015 First (12) Devin Booker (UK) \$ 2015 First (12) Devin Booker (UK) 2015 Second (4: Jamal Murray (UK) \$ 2016 First (7) Skal Labissière (UK) 2016 First (7) Second (3: Jamal Murray (UK) \$ 2016 First (7) Skal Labissière (UK) \$ 2016				
ANTHONY DAVIS (UK) \$ 2012 FIRST (1) Michael Kidd-Gilchrist (UK) \$ 2012 First (2) Terrence Jones (UK) 2012 First (2) Marquis Teague (UK) 2012 Second (4) Darius Miller (UK) 2013 First (29) Doron Lamb (UK) 2013 First (29) Julius Randle (UK) 2013 First (29) Julius Randle (UK) 2014 First (7) James Young (UK) 2015 First (17) KARL-ANTHONY TOWNS (UK) \$ 2015 First (12) Devin Booker (UK) \$ 2016 First (28) Jyler Ulis (UK) \$ 2016 First (7) Skal Labissière (UK) \$ 2016 First (28) Tyler Ulis (UK) \$ 2016 First (29) Skal Labissière (UK) \$	Josh Harrellson (UK)		2011	Second (45)
Michael Kidd-Gilchrist (UK) \$ 2012 First (2) Terrence Jones (UK) 2012 First (18) Marquis Teague (UK) 2012 First (29) Doron Lamb (UK) 2012 Second (44) Darius Miller (UK) 2013 First (29) Julius Randle (UK) 2013 First (29) Julius Randle (UK) 2014 First (7) James Young (UK) 2014 First (7) James Young (UK) 2015 First (17) KARL-ANTHONY TOWNS (UK) \$ 2015 First (12) Devin Booker (UK) \$ 2015 First (12) Devin Booker (UK) 2015 Second (44) Dakari Johnson (UK) 2016 First (7) Skal Labissière (UK) 2016 First (29) Malik Monk (UK) \$ 2017 First (20) Malik Monk (UK) \$ 2017 First (11) Bam Adebayo (UK) \$ 2017 First (12) Malik Monk (UK) \$ 2017 First (11) Bam	DeAndre Liggins (UK)		2011	Second (53)
Terrence Jones (UK) 2012 First (18) Marquis Teague (UK) 2012 First (29) Doron Lamb (UK) 2012 Second (44) Darius Miller (UK) 2013 First (29) Julius Randle (UK) 2013 First (29) Julius Randle (UK) 2014 First (29) Julius Randle (UK) 2014 First (7) James Young (UK) 2015 First (17) KARL-ANTHONY TOWNS (UK) \$ 2015 First (17) KARL-ANTHONY TOWNS (UK) \$ 2015 First (12) Devin Booker (UK) \$ 2015 First (12) Devin Booker (UK) 2015 Second (42) Jamal Murray (UK) \$ 2016 First (7) Skal Labissière (UK) 2016 First (28) Tyler Ulis (UK) 2016 Second (42) Jamal Murray (UK) \$ 2017 First (11) Second (42) Jamal Murray (UK) \$ 2016 First (11) Second (42) Jamal Murray (UK) \$ 2017 First (FIRST (1)
Marquis Teague (UK) 2012 First (29) Doron Lamb (UK) 2012 Second (44) Darius Miller (UK) 2013 First (29) Julius Randle (UK) 2013 First (29) Julius Randle (UK) 2014 First (29) Julius Randle (UK) 2014 First (7) James Young (UK) 2015 FIRST (1) KARL-ANTHONY TOWNS (UK) \$ 2015 First (27) Willie Cauley-Stein (UK) \$ 2015 First (12) Devin Booker (UK) \$ 2015 First (12) Devin Booker (UK) 2015 Second (44) Dakari Johnson (UK) 2016 First (7) Skal Labissière (UK) 2016 First (28) Tyler Ulis (UK) 2016 Second (34) De'Aaron Fox (UK) \$ 2017 First (19) Shai Gilgeous-Alexander (UK) \$ 2017 First (11) Bam Adebayo (UK) \$ 2017 First (12) Malik Monk (UK) \$ 2018 First (11)		\$		
Doron Lamb (UK) 2012 Second (4) Darius Miller (UK) 2012 Second (4) Nerlens Noel (UK) 2013 First (6) Archie Goodwin (UK) 2013 First (29) Julius Randle (UK) 2014 First (7) James Young (UK) 2015 FIRST (1) KARL-ANTHONY TOWNS (UK) \$ 2015 First (2) Willie Cauley-Stein (UK) \$ 2015 First (12) Devin Booker (UK) \$ 2015 First (12) Devin Booker (UK) \$ 2015 First (12) Devin Booker (UK) \$ 2015 Second (4) Andrew Harrison (UK) 2015 Second (4) Jamal Murray (UK) \$ 2016 First (2) Jamal Murray (UK) \$ 2016 First (2) Skal Labissière (UK) 2016 Second (3) Tyler Ulis (UK) \$ 2017 First (1) Bam Adebayo (UK) \$ 2017 First (1) Bam Adebayo (UK) \$ 2018				
Darius Miller (UK) 2012 Second (44) Nerlens Noel (UK) 2013 First (6) Archie Goodwin (UK) 2013 First (29) Julius Randle (UK) 2014 First (7) James Young (UK) 2015 First (17) KARL-ANTHONY TOWNS (UK) \$ 2015 First (17) KARL-ANTHONY TOWNS (UK) \$ 2015 First (12) Devin Booker (UK) \$ 2015 First (12) Devin Booker (UK) 2015 Second (44) Dakari Johnson (UK) 2015 Second (44) Dakari Johnson (UK) 2016 First (7) Skal Labissière (UK) 2016 First (28) Tyler Ulis (UK) 2016 First (28) Tyler Ulis (UK) 2016 First (11) Bam Adebayo (UK) \$ 2017 First (12) Maik Monk (UK) \$ 2017 First (11) Bam Adebayo (UK) \$ 2017 First (11) Jarred Vanderbilt (UK) 2018 Second (42) Hamidou Diallo (UK				
Nerlens Noel (UK) \$ 2013 First (6) Archie Goodwin (UK) 2013 First (29) Julius Randle (UK) \$ 2014 First (7) James Young (UK) 2014 First (7) KARL-ANTHONY TOWNS (UK) \$ 2015 FIRST (1) Willie Cauley-Stein (UK) \$ 2015 First (2) Devin Booker (UK) \$ 2015 First (12) Devin Booker (UK) \$ 2015 First (13) Andrew Harrison (UK) 2015 Second (4) Dakari Johnson (UK) 2016 First (7) Skal Labissière (UK) 2016 First (7) Skal Labissière (UK) 2016 First (7) Skal Labissière (UK) 2016 Second (3) De'Aaron Fox (UK) \$ 2017 First (1) Bam Adebayo (UK) \$ 2017 First (1) Bam Adebayo (UK) \$ 2018 First (1) Jarred Vanderbilt (UK) \$ 2018 First (1) Jarred Vanderbilt (UK) \$ <td></td> <td></td> <td></td> <td></td>				
Archie Goodwin (UK) 2013 First (29) Julius Randle (UK) 2014 First (7) James Young (UK) 2014 First (7) KARL-ANTHONY TOWNS (UK) \$ 2015 FIRST (1) KARL-ANTHONY TOWNS (UK) \$ 2015 First (17) KARL-ANTHONY TOWNS (UK) \$ 2015 First (12) Devin Booker (UK) \$ 2015 First (12) Devin Booker (UK) 2015 Second (4) Dakari Johnson (UK) 2015 Second (4) Jamal Murray (UK) \$ 2016 First (28) Tyler Ulis (UK) 2016 First (28) Tyler Ulis (UK) Second (3) 2016 Second (3) Second (3) De'Aaron Fox (UK) \$ 2017 First (11) Bam Adebayo (UK) \$ 2017 First (12) Maik Monk (UK) \$ 2017 First (11) Jarred Vanderbilt (UK) \$ 2018 First (11) Jarred Vanderbilt (UK) \$ 2019 First (12)		ć		
Julius Randle (UK) \$ 2014 First (7) James Young (UK) 2014 First (17) KARL-ANTHONY TOWNS (UK) \$ 2015 FIRST (17) Willie Cauley-Stein (UK) \$ 2015 First (12) Devin Booker (UK) \$ 2015 First (12) Devin Booker (UK) \$ 2015 Second (44) Jamal Murray (UK) \$ 2016 First (7) Skal Labissière (UK) 2016 First (7) Skal Labissière (UK) 2016 Second (34) De'Aaron Fox (UK) \$ 2017 First (5) Malik Monk (UK) \$ 2017 First (11) Bam Adebayo (UK) \$ 2017 First (11) Bam Adebayo (UK) \$ 2017 First (11) Jarred Vanderbilt (UK) \$ 2018 First (11) Jarred Vanderbilt (UK) \$ 2018 Second (42) PJ Washington (UK) \$ 2019 First (22) Tyrese Maxey (UK) 2020 First (22)		Ş		
James Young (UK) 2014 First (T) KARL-ANTHONY TOWNS (UK) \$ 2015 FIRST (1) Willie Cauley-Stein (UK) \$ 2015 First (6) Trey Lyles (UK) \$ 2015 First (12) Devin Booker (UK) \$ 2015 First (12) Devin Booker (UK) \$ 2015 Second (4) Dakari Johnson (UK) 2015 Second (4) Jamal Murray (UK) \$ 2016 First (7) Skal Labissière (UK) 2016 First (7) Skal Labissière (UK) 2016 Second (3) De'Aaron Fox (UK) \$ 2017 First (1) Bam Adebayo (UK) \$ 2017 First (1) Bam Adebayo (UK) \$ 2017 First (1) Shai Gilgeous-Alexander (UK) \$ 2018 First (1) Jarred Vanderbilt (UK) 2018 Second (4) Hamidou Diallo (UK) 2019 First (2) Tyler Herro (UK) \$ 2019 First (2) Tylere Maxey (UK)		Ś		
KARL-ANTHONY TOWNS (UK) \$ 2015 FIRST (1) Willie Cauley-Stein (UK) \$ 2015 First (6) Trey Lyles (UK) \$ 2015 First (12) Devin Booker (UK) \$ 2015 First (13) Andrew Harrison (UK) 2015 Second (44) Dakari Johnson (UK) 2016 First (7) Skal Labissière (UK) 2016 First (7) Skal Labissière (UK) 2016 Second (34) De'Aaron Fox (UK) \$ 2017 First (5) Malik Monk (UK) \$ 2017 First (14) Kevin Knox (UK) \$ 2017 First (14) Kevin Knox (UK) \$ 2018 First (19) Shai Gilgeous-Alexander (UK) \$ 2018 First (12) Jarred Vanderbilt (UK) 2018 Second (44) Hamidou Diallo (UK) \$ 2019 First (12) Tyler Herro (UK) \$ 2019 First (22) Tyler Herro (UK) \$ 2019 First (22) <		Ŷ		
Willie Cauley-Stein (UK) \$ 2015 First (6) Trey Lyles (UK) \$ 2015 First (12) Devin Booker (UK) \$ 2015 First (12) Devin Booker (UK) \$ 2015 Second (4) Dakari Johnson (UK) 2015 Second (4) Jamal Murray (UK) \$ 2016 First (7) Skal Labissière (UK) 2016 First (28) Tyler Ulis (UK) 2016 Second (3) De'Aaron Fox (UK) \$ 2017 First (5) Malik Monk (UK) \$ 2017 First (11) Bam Adebayo (UK) \$ 2017 First (12) Kevin Knox (UK) \$ 2018 First (19) Shai Gilgeous-Alexander (UK) \$ 2018 First (11) Jarred Vanderbilt (UK) 2018 Second (4) Hamidou Diallo (UK) \$ 2019 First (2) Tyler Herro (UK) \$ 2019 First (2) Tyler Maxey (UK) 2020 First (2) Tylere Maxey (() \$		FIRST (1)
Devin Booker (UK) \$ 2015 First (13) Andrew Harrison (UK) 2015 Second (44) Dakari Johnson (UK) 2015 Second (44) Jamal Murray (UK) \$ 2016 First (7) Skal Labissière (UK) 2016 First (28) Tyler Ulis (UK) 2016 Second (34) De'Aaron Fox (UK) \$ 2017 First (15) Malik Monk (UK) \$ 2017 First (14) Kevin Knox (UK) \$ 2018 First (19) Shai Gilgeous-Alexander (UK) \$ 2018 First (10) Jarred Vanderbilt (UK) 2018 Second (44) Hamidou Diallo (UK) \$ 2019 First (12) Tyler Herro (UK) \$ 2019 First (29) Tyrese Maxey (UK) 2020 First (22) First (22) Tyrese Maxey (UK) 2020 First (22) First (22) Tyrese Maxey (UK) 2020 First (22) Second (44) Isaiah Jackson (UK) 2020 First (22) Second (42) </td <td></td> <td></td> <td></td> <td></td>				
Andrew Harrison (UK) 2015 Second (44) Dakari Johnson (UK) 2016 First (7) Skal Labissière (UK) 2016 First (7) Skal Labissière (UK) 2016 First (28) Tyler Ulis (UK) 2017 First (5) Malik Monk (UK) \$ 2017 First (5) Malik Monk (UK) \$ 2017 First (1) Bam Adebayo (UK) \$ 2017 First (1) Bam Adebayo (UK) \$ 2018 First (1) Kevin Knox (UK) \$ 2018 First (1) Jarred Vanderbilt (UK) 2018 Second (44) Hamidou Diallo (UK) 2018 Second (44) PJ Washington (UK) \$ 2019 First (12) Tyler Herro (UK) \$ 2019 First (22) Tyrese Maxey (UK) 2020 First (21) Immanuel Quickley (UK) 2020 Second (42) Isaiah Jackson (UK) 2020 First (22) Second (42) Second (42) Isaiah Jackson (UK) 2020 Second (42) </td <td>Trey Lyles (UK)</td> <td>\$</td> <td>2015</td> <td>First (12)</td>	Trey Lyles (UK)	\$	2015	First (12)
Dakari Johnson (UK) 2015 Second (44 Jamal Murray (UK) \$ 2016 First (7) Skal Labissière (UK) 2016 First (28) Tyler Ulis (UK) 2016 Second (34 De'Aaron Fox (UK) \$ 2017 First (28) Malik Monk (UK) \$ 2017 First (11) Bam Adebayo (UK) \$ 2018 First (14) Kevin Knox (UK) \$ 2018 First (19) Shai Gilgeous-Alexander (UK) \$ 2018 First (11) Jarred Vanderbilt (UK) 2018 Second (44 Hamidou Diallo (UK) 2019 First (12) Tyler Herro (UK) \$ 2019 First (12) Tyler Herro (UK) \$ 2019 First (29) Tyrese Maxey (UK) 2020 First (21) Immanuel Quickley (UK) 2020 First (22) Brandon Johnson (UK) 2020 Second (44 Isaiah Jackson (UK) 2020 First (22) Brandon Boston Jr. (UK) 2020 Second (50		\$	2015	
Jamal Murray (UK) \$ 2016 First (7) Skal Labissière (UK) 2016 First (28) Tyler Ulis (UK) 2016 Second (32) De'Aaron Fox (UK) \$ 2017 First (5) Malik Monk (UK) \$ 2017 First (11) Bam Adebayo (UK) \$ 2017 First (14) Kevin Knox (UK) \$ 2018 First (19) Shai Gilgeous-Alexander (UK) \$ 2018 First (19) Jarred Vanderbilt (UK) 2018 Second (41) Hamidou Diallo (UK) 2019 First (12) Tyler Herro (UK) \$ 2019 First (12) Tyler Herro (UK) \$ 2019 First (22) Tyrese Maxey (UK) 2020 First (21) Immanuel Quickley (UK) 2020 Second (42) Isaiah Jackson (UK) 2020 First (22) Brandon Boston Jr. (UK) 2020 First (22) Brandon Boston Jr. (UK) 2021 Second (51) Shaedon Sharpe (UK) \$ 2022				
Skal Labissière (UK) 2016 First (28) Tyler Ulis (UK) 2016 Second (32) De'Aaron Fox (UK) \$2017 First (5) Malik Monk (UK) \$2017 First (5) Malik Monk (UK) \$2017 First (11) Bam Adebayo (UK) \$2017 First (14) Kevin Knox (UK) \$2018 First (14) Kevin Knox (UK) \$2018 First (19) Shai Gilgeous-Alexander (UK) \$2018 First (11) Jarred Vanderbilt (UK) 2018 Second (42) Hamidou Diallo (UK) \$2019 First (12) Tyler Herro (UK) \$2019 First (12) Tylere Maxey (UK) 2020 First (22) Tyrese Maxey (UK) 2020 First (22) Nick Richards (UK) 2020 Second (42) Isaiah Jackson (UK) 2020 First (22) Brandon Boston Jr. (UK) 2020 Second (42) Isaiah Jackson (UK) 2021 Second (42) Isaiah Jackson (UK) 2022 First (22) Brandon Bosto				
Tyler Ulis (UK) 2016 Second (3- Second (3- De'Aaron Fox (UK) De'Aaron Fox (UK) \$ 2017 First (5) Malik Monk (UK) \$ 2017 First (1) Bam Adebayo (UK) \$ 2017 First (14) Kevin Knox (UK) \$ 2018 First (9) Shai Gilgeous-Alexander (UK) \$ 2018 First (1) Jarred Vanderbilt (UK) 2018 Second (44) Hamidou Diallo (UK) 2019 First (12) Tyler Herro (UK) \$ 2019 First (12) Tyler Herro (UK) \$ 2019 First (29) Tyrese Maxey (UK) 2020 First (21) Immanuel Quickley (UK) 2020 First (22) Brandon Boston Jr. (UK) 2020 Second (44) Isaiah Jackson (UK) 2020 First (22) Brandon Boston Jr. (UK) 2021 First (22) Brandon Boston Jr. (UK) 2021 Second (50) Shaedon Sharpe (UK) \$ 2022 First (29) Cason Wallace (UK) \$ </td <td></td> <td>Ş</td> <td></td> <td></td>		Ş		
De'Aaron Fox (UK) \$ 2017 First (5) Malik Monk (UK) \$ 2017 First (11) Bam Adebayo (UK) \$ 2017 First (11) Bam Adebayo (UK) \$ 2017 First (14) Kevin Knox (UK) \$ 2018 First (17) Jarred Vanderbilt (UK) 2018 Second (44) Hamidou Diallo (UK) \$ 2019 First (12) Tyler Herro (UK) \$ 2019 First (12) Tyler Herro (UK) \$ 2019 First (21) Immanuel Quickley (UK) 2020 First (22) Tyrese Maxey (UK) 2020 First (22) Nick Richards (UK) 2020 First (22) Brandon Boston Jr. (UK) 2021 First (22) Brandon Boston Jr. (UK) 2021 Second (51) Shaedon Sharpe (UK) \$ 2022 First (29) Cason Wallace (UK) \$ 2023 First (10) Chris Livingston (UK) \$ 2024 First (3) Rob Dillingham (UK) <td></td> <td></td> <td></td> <td></td>				
Malik Monk (UK) \$ 2017 First (11) Bam Adebayo (UK) \$ 2017 First (14) Kevin Knox (UK) \$ 2018 First (9) Shai Gilgeous-Alexander (UK) \$ 2018 First (19) Jarred Vanderbilt (UK) 2018 Second (41) Hamidou Diallo (UK) 2019 First (12) Tyler Herro (UK) \$ 2019 First (12) Tyler Herro (UK) \$ 2019 First (12) Keldon Johnson (UK) 2019 First (29) Tyrese Maxey (UK) 2020 First (21) Immanuel Quickley (UK) 2020 First (22) Nick Richards (UK) 2020 Second (42) Isaiah Jackson (UK) 2021 First (22) Brandon Boston Jr. (UK) 2021 Second (51) Shaedon Sharpe (UK) \$ 2022 First (29) Cason Wallace (UK) \$ 2023 First (10) Chris Livingston (UK) \$ 2024 First (3) Rob Dillingham (UK) \$ 2024 First (8) Antonio Reeves (UK) 2024 Second (42)		ć		
Kevin Knox (UK) \$ 2018 First (9) Shai Gilgeous-Alexander (UK) \$ 2018 First (1) Jarred Vanderbilt (UK) 2018 Second (4) Hamidou Diallo (UK) 2018 Second (4) PJ Washington (UK) \$ 2019 First (12) Tyler Herro (UK) \$ 2019 First (12) Tyler Merro (UK) \$ 2019 First (2) Tyrese Maxey (UK) 2020 First (2) Immanuel Quickley (UK) 2020 First (2) Nick Richards (UK) 2020 Second (4) Isaiah Jackson (UK) 2021 First (22) Brandon Boston Jr. (UK) 2021 Second (5) Shaedon Sharpe (UK) \$ 2022 First (2) Cason Wallace (UK) \$ 2023 First (10) Chris Livingston (UK) \$ 2023 Second (5) Reed Sheppard (UK) \$ 2024 First (3) Rob Dillingham (UK) \$ 2024 First (3) Antonio Reeves (UK) <				
Kevin Knox (UK) \$ 2018 First (9) Shai Gilgeous-Alexander (UK) \$ 2018 First (1) Jarred Vanderbilt (UK) 2018 Second (4) Hamidou Diallo (UK) 2018 Second (4) PJ Washington (UK) \$ 2019 First (12) Tyler Herro (UK) \$ 2019 First (12) Tylerse Maxey (UK) 2019 First (29) Tyrese Maxey (UK) 2020 First (21) Immanuel Quickley (UK) 2020 First (22) Nick Richards (UK) 2020 Second (4) Isaiah Jackson (UK) 2021 First (22) Brandon Boston Jr. (UK) 2021 Second (5) Shaedon Sharpe (UK) \$ 2022 First (29) Cason Wallace (UK) \$ 2023 First (10) Chris Livingston (UK) \$ 2023 Second (5) Reed Sheppard (UK) \$ 2024 First (3) Rob Dillingham (UK) \$ 2024 First (3) Rob Dillingham (UK) \$		ŝ		
Shai Gilgeous-Alexander (UK) \$ 2018 First (11) Jarred Vanderbilt (UK) 2018 Second (41) Hamidou Diallo (UK) 2018 Second (41) PJ Washington (UK) \$ 2019 First (12) Tyler Herro (UK) \$ 2019 First (12) Tyler Herro (UK) \$ 2019 First (12) Tyrese Maxey (UK) 2020 First (21) Immanuel Quickley (UK) 2020 First (22) Nick Richards (UK) 2020 Second (42) Isaiah Jackson (UK) 2021 First (22) Brandon Boston Jr. (UK) 2021 Second (51) Shaedon Sharpe (UK) \$ 2022 First (29) Cason Wallace (UK) \$ 2023 First (10) Chris Livingston (UK) \$ 2023 Second (51) Reed Sheppard (UK) \$ 2024 First (3) Rob Dillingham (UK) \$ 2024 First (8) Antonio Reeves (UK) 2024 Second (42)				
Jarred Vanderbilt (UK) 2018 Second (4) Hamidou Diallo (UK) 2018 Second (4) PJ Washington (UK) \$ 2019 First (12) Tyler Herro (UK) \$ 2019 First (13) Keldon Johnson (UK) 2019 First (29) Tyrese Maxey (UK) 2020 First (21) Immanuel Quickley (UK) 2020 First (22) Nick Richards (UK) 2020 Second (4) Isaiah Jackson (UK) 2020 First (22) Brandon Boston Jr. (UK) 2021 First (22) Shaedon Sharpe (UK) \$ 2022 First (27) TyTy Washington Jr. (UK) 2022 First (29) Cason Wallace (UK) \$ 2023 First (10) Chris Livingston (UK) 2023 Second (5) Reed Sheppard (UK) \$ 2024 First (3) Rob Dillingham (UK) \$ 2024 First (3) Antonio Reeves (UK) 2024 Second (4)		\$		
PJ Washington (UK) \$ 2019 First (12) Tyler Herro (UK) \$ 2019 First (13) Keldon Johnson (UK) 2019 First (13) Keldon Johnson (UK) 2019 First (29) Tyrese Maxey (UK) 2020 First (21) Immanuel Quickley (UK) 2020 First (22) Nick Richards (UK) 2020 Second (4) Isaiah Jackson (UK) 2021 First (22) Brandon Boston Jr. (UK) 2021 Second (5) Shaedon Sharpe (UK) \$ 2022 First (29) Cason Wallace (UK) \$ 2023 First (10) Chris Livingston (UK) 2023 Second (5) Reed Sheppard (UK) \$ 2024 First (3) Rob Dillingham (UK) \$ 2024 First (3) Antonio Reeves (UK) 2024 Second (4)				Second (41)
Tyler Herro (UK) \$ 2019 First (13) Keldon Johnson (UK) 2019 First (29) Tyrese Maxey (UK) 2020 First (21) Immanuel Quickley (UK) 2020 First (25) Nick Richards (UK) 2020 Second (42) Isaiah Jackson (UK) 2021 First (22) Brandon Boston Jr. (UK) 2021 Second (50) Shaedon Sharpe (UK) \$ 2022 First (29) Cason Wallace (UK) \$ 2023 First (29) Cason Wallace (UK) \$ 2023 First (10) Chris Livingston (UK) 2023 Second (50) Reed Sheppard (UK) \$ 2024 First (3) Rob Dillingham (UK) \$ 2024 First (3) Antonio Reeves (UK) 2024 Second (44)	Hamidou Diallo (UK)		2018	Second (45)
Keldon Johnson (UK) 2019 First (29) Tyrese Maxey (UK) 2020 First (21) Immanuel Quickley (UK) 2020 First (25) Nick Richards (UK) 2020 Second (41) Isaiah Jackson (UK) 2021 Second (42) Brandon Boston Jr. (UK) 2021 Second (51) Shaedon Sharpe (UK) \$ 2022 First (29) Cason Wallace (UK) \$ 2023 First (10) Chris Livingston (UK) \$ 2023 Second (51) Reed Sheppard (UK) \$ 2023 First (3) Rob Dillingham (UK) \$ 2024 First (3) Antonio Reeves (UK) 2024 Second (44)		\$		
Tyrese Maxey (UK) 2020 First (21) Immanuel Quickley (UK) 2020 First (25) Nick Richards (UK) 2020 Second (4: Isaiah Jackson (UK) 2021 First (22) Brandon Boston Jr. (UK) 2021 Second (5: Shaedon Sharpe (UK) \$ 2022 First (7) TyTy Washington Jr. (UK) 2023 First (29) Cason Wallace (UK) \$ 2023 Second (5: Reed Sheppard (UK) \$ 2024 First (3) Rob Dillingham (UK) \$ 2024 First (8) Antonio Reeves (UK) 2024 Second (4:	,	\$		
Immanuel Quickley (UK) 2020 First (25) Nick Richards (UK) 2020 Second (4: Isaiah Jackson (UK) 2021 First (22) Brandon Boston Jr. (UK) 2021 Second (5: Shaedon Sharpe (UK) \$ 2022 First (7) TyTy Washington Jr. (UK) 2022 First (29) Cason Wallace (UK) \$ 2023 Second (5: Reed Sheppard (UK) \$ 2023 Second (5: Rob Dillingham (UK) \$ 2024 First (3) Antonio Reeves (UK) \$ 2024 First (8)				
Nick Richards (UK)2020Second (4)Isaiah Jackson (UK)2021First (22)Brandon Boston Jr. (UK)2021Second (5)Shaedon Sharpe (UK)\$2022First (7)TyTy Washington Jr. (UK)2022First (29)Cason Wallace (UK)\$2023First (10)Chris Livingston (UK)2023Second (5)Reed Sheppard (UK)\$2024First (3)Rob Dillingham (UK)\$2024First (8)Antonio Reeves (UK)2024Second (4)				
Isaiah Jackson (UK) 2021 First (22) Brandon Boston Jr. (UK) 2021 Second (50 Shaedon Sharpe (UK) \$ 2022 First (7) TyTy Washington Jr. (UK) 2022 First (29) Cason Wallace (UK) \$ 2023 First (10) Chris Livingston (UK) 2023 Second (50 Reed Sheppard (UK) \$ 2024 First (3) Rob Dillingham (UK) \$ 2024 First (8) Antonio Reeves (UK) 2024 Second (44)				
Brandon Boston Jr. (UK) 2021 Second (50 Shaedon Sharpe (UK) \$ 2022 First (7) TyTy Washington Jr. (UK) 2022 First (29) Cason Wallace (UK) \$ 2023 First (10) Chris Livingston (UK) 2023 Second (50 Reed Sheppard (UK) \$ 2023 Second (50 Rob Dillingham (UK) \$ 2024 First (3) Antonio Reeves (UK) \$ 2024 First (8)				
Shaedon Sharpe (UK) \$ 2022 First (7) TyTy Washington Jr. (UK) 2022 First (29) Cason Wallace (UK) \$ 2023 First (10) Chris Livingston (UK) 2023 Second (56) Reed Sheppard (UK) \$ 2024 First (3) Rob Dillingham (UK) \$ 2024 First (8) Antonio Reeves (UK) 2024 Second (47)				
TyTy Washington Jr. (UK) 2022 First (29) Cason Wallace (UK) \$ 2023 First (10) Chris Livingston (UK) 2023 Second (50) Reed Sheppard (UK) \$ 2024 First (3) Rob Dillingham (UK) \$ 2024 First (8) Antonio Reeves (UK) 2024 Second (44)		\$		
Cason Wallace (UK) \$ 2023 First (10) Chris Livingston (UK) 2023 Second (50) Reed Sheppard (UK) \$ 2024 First (3) Rob Dillingham (UK) \$ 2024 First (8) Antonio Reeves (UK) 2024 Second (4)		ç		
Chris Livingston (UK)2023Second (50Reed Sheppard (UK)\$2024First (3)Rob Dillingham (UK)\$2024First (8)Antonio Reeves (UK)2024Second (4)		Ś		
Reed Sheppard (UK)\$ 2024First (3)Rob Dillingham (UK)\$ 2024First (8)Antonio Reeves (UK)2024Second (4)		Ŷ		Second (58)
Rob Dillingham (UK)\$ 2024First (8)Antonio Reeves (UK)2024Second (4)		\$		
Antonio Reeves (UK) 2024 Second (4)				
• KENTUCKV 50 Players 37 ist Rd • 13 2nd				Second (47)
	• KENTUCKY	50 PI	ayers	

1,202

1116

903

902

880

879

877

876

873

863

833

830

825

806

26th vr

32nd yr

33rd yr

37th yr

30th vr

24th vr

30th yr

20th yr

11th yr

11th vr

CALIPARI REACHES 800 CAREER VICTORIES

With Kentucky's overtime win over Mississippi State on Jan. 25, 2022, John Calipar <u>Opponent</u> reached 800 on-court wins. At the time he was one of just 22 coaches, regardless of NCAA level of classification, to reach that barrier. Only 14 coaches have done it with at least 19 seasons at the Division I level. Calipari was the fourth-fastest coach to 800 on-court wins at 1,037 games. Only Adolph

Rupp (972 games), Roy Williams (1.012 games) and Dean Smith (1.029 games) did it faster. Although Calipari is still climbing the charts, he is doing it nearly as fast as anyone else

in NCAA history. When he defeated Mississippi State on Jan. 17, 2024, Calipari became the third-fastest active head coach to 400 wins at a single program, trailing only Bill Self (Kan sas - 484) and Mark Few (Gonzaga - 499). Overall, Calipari needed just 516 games to react 400 wins while at UK to rank the eighth fastest in Division I history.

All-Time Coaching On-Court Wi at the Division I Level (thru 20)		Cal	ipari's Milestone On-Cou	rt Wins
 Mike Krzyzewski 	1,202	1	Southern Connecticut	11/26/88
2. Jim Boeheim	1,116	100	Temple	03/11/93
Roy Williams	903	200	at Houston	01/06/01
4. Bob Knight	899	300	at #9 Louisville	02/09/05
5. Dean Smith	879	400	at Tulane	02/20/08
6. Jim Calhoun	877	500	#13 Florida	02/26/11
7. Adolph Rupp	876	600	vs #5 Kansas	11/148/14
8. Bob Huggins	863	700	Illinois-Chicago	11/26/17
9. JOHN CALIPARI (active)	860	800	Mississippi State	01/25/22
Rick Pitino (active)	860			
11. Cliff Ellis	833			
12. Rick Barnes (active)	813			
Bill Self (active)	813			
14. Eddie Sutton	806			

PRESIDENT CALIPARI

University of Arkansas head coach John Calipari will serve as the President of the NABC Board of Directors for the 2024-25 season. Calipari's term as President will run through the 2025 Men's Final Four.

In his role as NABC President, Calipari will provide strategic leadership for the NABC Board of Directors on its advocacy work and initiatives that support the coaching community and the game of basketball.

"John Calipari is one of basketball's most impactful leaders, and he has a passion for addressing issues that impact the sport and the coaching profession," said NABC Executive Director Craig Robinson, "Coach Calipari has long been a vocal advocate for coaches from all levels, and I'm confident our entire NABC membership will benefit from his service ir this role.

Calipari first joined the NABC Board of Directors in 2013, and served as its First Vice President last season (2-23-24).

FIRST BALLOT HALL OF FAMER

John Calipari joined basketball's fraternity of legends in September of 2015 after being elected to the Naismith Memorial Basketball Hall of Fame on the first ballot. Calipar joined an elite group of basketball players and coaches in the Naismith Hall of Fame, considered to be one of the ultimate honors in the sport.

The Class of 2015 included Calipari, Dick Bevetta, Louie Dampier, Lindsay Gaze, Tom Hein sohn, John Isaacs, Spencer Haywood, Lisa Leslie, Dikembe Mutombo, George Raveling and JoJo White. Calipari was inducted in Springfield, Mass., and nearly 70 of his former players joined him on stage during his acceptance speech.

COACH CAL IMMORTALIZED AT UMASS, CLARION, CONFERENCE USA

John Calipari's Hall of Fame rise began at **UMass**, and the school honored his program's breakthrough in the 1990s by unveiling a statue of Calipari on the Amherst campus in Sep tember 2021. Calipari was one of four icons synonymous with UMass basketball to earn the honor. Calipari's statue was unveiled next to Marcus Camby, Julius Erving and the late Jack Leaman outside the Mullins Center.

At UMass, Calipari led the Minutemen to a 193-71 on-court record in his eight seasons as head coach from 1989-96. His .731 career winning percentage remains the best in schoo history. Calipari led UMass to five straight NCAA Tournament appearances from 1992 to 1996 after UMass had gone to the NCAAs only once in the first 81 years of the program His Minutemen made the Atlantic 10's first and only Final Four appearance during the 1996 season, during which they went 35-2 overall and spent 10 weeks ranked No. 1 in the nation Following the 1996 season, Calipari was named National Coach of the Year by the National Association of Basketball Coaches. The Sporting News and Naismith.

Clarion honored Calipari by having a statue erected and naming the basketball court in his honor. Tippin Gymnasium's floor was officially renamed the John V. Calipari Court in September 2021 and is better known as "Coach Cal Court." Calipari started his college playing career at UNC Wilmington before transferring to Clarion in 1981, helping the Golder Eagles reach their first NCAA Division II Tournament in program history that year

In the summer of 2022, Calipari was enshrined into the Conference USA Hall of Fame Calipari was honored by the league for his impressive tenure as head men's basketbal coach at the University of Memphis, where he coached from the 2000-09. Calipari led the Tigers to the 2008 NCAA title game, including an NCAA, single-seasonn record 38 wins. As a result, he earned his second Naismith National Coach of the Year honor, becoming only the second coach to earn the honor multiple times since its inception in 1987. Calipari, the 2009 Sports Illustrated National Coach of the Year, led the Tigers to nine straight 20-wir campaigns and nine consecutive postseason appearances, the only Memphis coach to do that. He posted 252 on-court wins - 28.0 wins per season - as the Tigers' head coach, mak ing him the winningest coach in school history. From 2006-08, the Tigers won 104 games making Calipari the winningest head coach in NCAA Division I history in a three-year span

A WOODEN AWARD LEGEND OF COACHING

On Oct. 3, 2023, it was announced that John Calipari would receive the John R. Wooden Award "Legends of Coaching" honor. On April 12, 2024, the newly named Razorback head basketball coach was on hand for the trophy presentation at the Los Angeles Athletic Club

The "Legends of Coaching" honor recognizes coaches who exemplify Coach Wooden's high standard of coaching success and personal integrity. The award was adopted by the Wooden Award Steering Committee in 1999. The honorees are selected based on charac ter, success on the court, graduation rate of student-athletes in their basketball program coaching philosophy, and identification with the goals of the John R. Wooden Award. He will be presented the honor along with the 2024 Wooden Award winners on April 12, 2024. Chairman of the Wooden Award Steering Committee Sam Lagana said, "Coach John Cali pari has been a significant part of the Wooden Award experience, dating back to his first

Abilene Christian 20-8 Alabama 0-1 Alabama-Birmingham (UAB) 15-3 Albany 2-0 Arizona 1-1 Arizona State 2-1 16-9 Arkansas Arkansas-Little Rock 4-0 1-0 Arkansas-Pine Bluff 1-0 Arkansas State 4-0 Auburn 15-7 0-1 /93 Austin Peav 6-1 1-3 0-1 Baylor Bellarmine 1-0 2-0 Belmont Boise Stat 1-0 7-1 Boston Boston College 2-0 1-0 Bradlev Bucknell 1-0 3-0 Buffalo BYU 1-0 Cal State-Northridge 1-0 1-0 Canisius **Central Arkansas** 1-0 1-0 Central Connecticut State 2-0 Central Florida (UCF) 5-0 Central Michigan 1-0 Charlotte 2-3 Chattanooga 2-0 Christian Brothers 2-0 Cincinnati 6-7 Cleveland State 4-0 Coastal Carolina 1-0 Colorado 1-1 Colorado State 0-1 1-0 Columbia Connecticu 2-5 Coppin State 1-0 1-0 Cornell Dartmouth 1-0 1-0 Davidson 1-0 Davton DePaul 4-2 Detroit 1-0 Drexel 2-0 Duke 1-4 13-4 Duquesne East Carolina 7-0 East Tennessee State 4-0 Eastern Kentucky 4-0 Eastern Michigan 2-0 Evansville 0-1 1-0 Fairfield Fairleigh Dickinson 1-0 0-1 Florida 25-11 Florida A&M 1-0 Florida State Florida Tech 0-1 5-0 Fordham Fort Wayne 1-0 Furman George Mason 1-0 George Washington 8-9 2-1 Georaetown 23-4 1-0 Georgia Georgia Tech 2-2 Gonzaga 4-2 Grand Canvon 1-0 Hampton 1-0 Hartford 2-0 Harvard 2-0 High Poin Hofstra 1-0 4-1 Holy Cross Houston 17-3 2-0 Howard Illinois 0-1 1-2 Illinois-Chicago (UIC) 1-0 Illinois State Indiana 3-2 0-1 lowa lowa State 2-0 Jackson State Kansas 5-9

Overall

1-0

CALIPARI VS. ALL OPPON <u>Opponen</u>t at ARK Overall at ARK Kansas State 2-2 Keene State 1-0 1-0 Kentucky 3-4 La Salle 3-0 Lafayette (Pa.) 1-0 5-0 Lamar LIU-Brooklyn 1-0 Lipscomb 2-0 1-0 Long Beach State 1-0 Louisiana State (LSU) 16-6 1-1 Louisiana Tech 1-1 Louisville 19-8 Loyola (Md.) 1-0 Manhattan 2-0 Marist 2-0 Marquette 3-1 Marshall 7-0 Marvland Maryland-Eastern Shore 1-0 1-0 Massachusetts 1-0 Massachusetts-Lowell 2-1 Memphis 1-0 Miami (Fla.) 2-1 1-0 Miami (Ohio) Michigan 3-0 1-0 Michigan State 3-2 Middle Tennesse 3-0 Milwaukee 1-0 Mississippi (Ole Miss) 19-6 1-0 Mississippi State 20-1 Mississippi Valley State 1-0 Missouri 13-6 2-0 Monmouth 2-0 Montana State 1-0 Morehead State 3-0 Mount St. Mary's 2-0 Murray State 1-0 Nevada 1-0 New Hampshire 5-0 New Mexico 1-0 New Mexico State New Orleans 1-0 N.IIT 1-0 North Carolina 9-4 UNC-Asheville 2-0 UNC-Greensboro 2-0 UNC-Wilminaton 1-1 North Carolina A&T 1-0 1-0 North Carolina Stat 1-0 North Dakota 1-0 North Florida 2-0 North Texas 1-0 Northeastern 3-1 Northern Kentucky 2-0 Northwestern State 1-0 Notre Dame 2-3 Oakland 2-1 1-0 Ohio 1-0 Ohio State 1-3 Oklahoma 5-2 0-1 Oklahoma State 0-2 Old Dominion Oral Roberts 1-0 Oregon State Pacific 1-0 1-0 4-0 Penn 4-4 Penn State Pepperdine 1-0 2-1 Pittsburah Portland 3-0 Princeton 2-0 Providence 4-1 2-1 Purdue 1-0 Radford Rhode Island 16-2 Rice 4-0 Richmond 1-1 1-0 Rider Robert Morris 2-1 11-4 Rutgers Saint Louis 4-3 Saint Peter's 0-1 Sam Houston State 1-0 3-0 Samford Santa Clara 1-0

E			
Oppo		Overall	at ARK
	annah State	1-0	•
	on Hall	1-1	
Sier		4-0	
	th Carolina	16-7	0-1
	th Carolina State th Florida (USF)	1-0 10-1	
	thern	1-0	
	thern Cal	2-0	
SML		7-0	
Sou	th Connecticut	1-0	•
	theastern Louisiana	3-0	
	thern Illinois	1-0	•
	thern Miss	15-4	•
	thwest Texas St.	1-0	•
	Bonaventure John's	17-1	•
	nt Joseph's	1-0 16-5	
	nt Mary's College	1-0	
	nt Peter's	1-0	
	nford	3-2	
	ohen F. Austin	1-0	-
	nehill	1-0	-
Stor	ny Brook	1-0	-
	acuse	3-2	
TCU		7-1	•
Tem		13-11	
	nessee	22-17 5-0	0-1
	nessee-Martin nessee State	<u>5-0</u> 1-0	
	nessee Tech	1-0	
Tex		4-2	2-0
	as-Arlington	3-0	
	as-El Paso (UTEP)	5-0	•
Texa Texa	as-San Antonio	5-0 1-0	- 1-0
Texa Tex Tex	as-San Antonio as A&M	5-0 1-0 12-6	1-0 0-1
Texa Tex Tex Texa	as-San Antonio as A&M as A&M-Commerce	5-0 1-0 12-6 1-0	
Texa Texa Texa Texa Texa	as-San Antonio as A&M as A&M-Commerce as Tech	5-0 1-0 12-6 1-0 1-0	0-1
Texa Texa Texa Texa Texa Tow	as-San Antonio as A&M as A&M-Commerce as Tech son	5-0 1-0 12-6 1-0 1-0 1-0	0-1 - -
Texa Texa Texa Texa Texa Tow Trov	as-San Antonio as A&M as A&M-Commerce as Tech son y	5-0 1-0 12-6 1-0 1-0 1-0 2-0	0-1
Texa Texa Texa Texa Texa Tow	as-San Antonio as A&M as A&M-Commerce as Tech son y y	5-0 1-0 12-6 1-0 1-0 1-0	0-1 - -
Texa Texa Texa Texa Texa Tow Troy Tula	as-San Antonio as A&M as A&M-Commerce as Tech son y y ane a	5-0 1-0 12-6 1-0 1-0 1-0 2-0 16-0	0-1 - -
Texa Texa Texa Texa Texa Tow Tula Tula UCL Utal	as-San Antonio as A&M as A&M-Commerce as Tech son y y a a A h	5-0 1-0 12-6 1-0 1-0 1-0 2-0 16-0 11-1	0-1 - -
Texa Texa Texa Texa Texa Tow Tula Tuls UCL Utal Utal	as-San Antonio as A&M as A&M-Commerce as Tech son y y a A A h h Valley	5-0 1-0 1-0 1-0 1-0 1-0 1-0 1-0 1	0-1 - -
Texa Texa Texa Texa Texa Texa Tow Tula Tuls UCL Utal Utal Utal	as-San Antonio as A&M as A&M-Commerce as Tech son y y une A A h h h h V Alley baraiso	5-0 1-0 1-0 1-0 1-0 1-0 16-0 11-1 4-5 2-2 2-0 1-0	0-1 - - 1-0 - - - - - -
Texa Texa Texa Texa Texa Tow Tula Tulsa Tulsa UCL Utal Utal Utal Valp	as-San Antonio as A&M as A&M-Commerce as Tech son y y une a A A A h h h h h h h h h h h h h h h h	5-0 1-0 12-6 1-0 1-0 1-0 2-0 16-0 11-1 4-5 2-2 2-0 1-0 28-6	0-1 - - - - - - - - - - - - -
Texa Texa Texa Texa Tow Tulas Tuls UCL Utal Utal Utal Valp Van Vern	as-San Antonio as A&M as A&M-Commerce as Tech Son y y aa A h h Valley baraiso dederbit mont	5.0 1-0 12-6 1.0 1.0 1.0 2-0 16.0 11-1 4.5 2.2 2.0 1.0 10 10 2-0 10 10 2-0 10 2-0 10 2-0 10 10 2-0 10 10 2-0 10 10 10 10 10 10 10 10 10 1	0-1 - - 1-0 - - - - - -
Texa Tex Tex Tex Texa Tow Texa Tow Tula Tuls UCL Utal Utal Utal Valp Van Veri Villa	as-San Antonio as A&M as A&M-Commerce as Tech Son y y nee aa A h h Valley A h Valley varaiso uderbilt mont anova	5.0 1-0 12-6 10 1-0 1-0 1-0 1-0 16	0-1 - - 1-0 - - - - - -
Texa Tex. Tex. Tex. Texa Tow Tula Tuls Tuls UCL Utal Utal Utal Valp Van Vern Villa Virg	as-San Antonio as A&M as A&M-Commerce as Tech y y y A A h h Valley baraiso derbitt mont anova inia	5-0 1-0 12-6 1-0 1-0 1-0 1-0 16-0 11-1 4-5 2-2 2-0 1-0 28-6 3-0 2-0 2-0 0-1	0-1 - - 1-0 - - - - - -
Texa Texa Texa Texa Texa Tow Tro Tula Tuls Tuls UCL Utal Utal Utal Valp Van Vern Villa Virg VMI	as-San Antonio as A&M as A&M-Commerce as Tech son y y A A h A h h Valley baraiso derbit mont anova jinia	5-0 1-0 12-6 1-0 1-0 1-0 1-0 16-0 11-1 4-5 2-2 2-0 1-0 28-6 3-0 2-0 0-1 1-0	0-1 - - 1-0 - - - - - -
Texa Texa Texa Texa Texa Texa Texa Tow Tro Tula Tuls UCL Utal Utal Utal Utal Valp Van Villa Virg VMII Virg	as-San Antonio as A&M as A&M-Commerce as Tech y y y A A h h Valley baraiso derbitt mont anova inia	5-0 1-0 12-6 1-0 1-0 1-0 1-0 16-0 11-1 4-5 2-2 2-0 1-0 28-6 3-0 2-0 2-0 0-1	0-1 - - 1-0 - - - - - -
Texa Texa Texa Texa Texa Texa Tow Tula Tuls UCL Utal Utal Utal Utal Valp Veri Villa Virg VMII Virg Wak	as-San Antonio as A&M as A&M-Commerce as Tech son y y A h h Valley baraiso derbilt mont anova inia jinia Tech ee Forest	5.0 1-0 12-6 10 10 10 10 2-0 16-0 11-1 4-5 2-2 2-0 10-0 28-6 3-0 2-0 0-1 1-0 3-0	0-1 - - 1-0 - - - - - -
Texa Texa Texa Texa Texa Texa Tow Tula Tuls Tuls Utal Utal Utal Utal Utal Valp Van Veri Virg VMII Virg Wak Was	as-San Antonio as A&M as A&M-Commerce as Tech son y y y A A h h h h h h h h h h h h h h h	5.0 1-0 12-6 10 10 10 10 10 10 2-0 16-0 11-1 4-5 2-2 2-0 10-1 28-6 3-0 2-0 0-1 1-0 3-0 2-1	0-1 - - 1-0 - - - - - -
Texa Texa Texa Texa Tow Troa Tula Tuls UCL Utal Utal Utal Utal Valp Van Veri Villa Virg VMI Virg Wak Was Wes	as-San Antonio as A&M as A&M-Commerce as Tech son y y A A A A A A A A A A A A A A A A A	5-0 1-0 12-6 1-0 1-0 1-0 2-0 16-0 11-1 4-5 2-2 2-0 1-0 28-6 3-0 2-0 0-1 1-0 3-0 2-1 1-0 3-0 2-1 1-0 3-0 2-1 3-0 2-1 3-0 2-1 3-0 2-1 3-0 2-1 3-0 2-1 3-0 3-0 3-1 3-0 3-7 3-0 3-7 3-0 3-7 3-0 3-7 3-0 3-7 3-7 3-7 3-7 3-7 3-7 3-7 3-7	0-1 - - 1-0 - - - - - -
Texa Texa Texa Texa Texa Texa Texa Texa	as-San Antonio as A&M as A&M-Commerce as Tech son y y an A h h Valley baraiso dedebilt mont anova dinia inia Tech te Forest hington t Virgina tern Kentucky hita State	5.0 1-0 12-6 1.0 1.0 1.0 1.0 1.0 1.0 2-0 1.11 4-5 2-2 2-0 1.0 28-6 3.0 2-0 0-1 1.0 3.0 2-1 1.0 13-7 3-0 2-0	0-1 - - 1-0 - - - - - -
Texa Texa Texa Texa Texa Texa Tow Tula Tuls Tuls Tuls Tuls Tuls Tuls Tuls Tuls	as-San Antonio as A&M as A&M-Commerce as Tech son y y A A h h Valley A h Valley derbilt mont anova jinia inia Tech te Forest thington t Virginia tern Kentucky thita State throp	5.0 1-0 1-0 1-0 1-0 1-0 1-0 1-0 1-0 1-0 1-0 1-0 1-0 1-0 1-0 1-1 4-5 2-2 2-0 1-0 28-6 3-0 2-1 1-0 13-7 3-0 2-0 3-0	0-1 - - 1-0 - - - - - -
Texa Texa Texa Texa Texa Texa Tow Tro Tula Tuls UCL Utal Utal Utal Utal Valp Valp Valp Valp Valp Valp Valp Va	as-San Antonio as A&M as A&M-Commerce as Tech son y y nne aa A h valley varaiso varaisovavavavavavavavavavavavavavavavavavava	5.0 1-0 12-6 10 10 10 10 10 10 10 10 10 2-0 160 11-1 4-5 2-2 2-0 1-0 28-6 3-0 2-0 1-0 3-0 2-1 1-0 13-7 3-0 2-0 3-0 2-0 1-1	0-1 - - 1-0 - - - - - -
Texa Texa Texa Texa Texa Texa Tow Tula Tula Tuls Utal Utal Utal Utal Utal Val Val Val Val Val Villa Villa Val Villa Villa Val Villa Villa Villa Val Villa Villa Val Villa Vill	as-San Antonio as A&M as A&M-Commerce as Tech son y y A A A A h Valley Aaraiso derbilt mont anova inia inia Tech te Forest hington t Virginia tern Kentucky hita State throp consin ford	5.0 1-0 12-6 1.0 1.0 1.0 1.0 1.0 1.0 2-0 1.0 1.1 2.2 2.0 1.0 28-6 3-0 2-0 0.1 1.0 3-0 2-1 1.0 13-7 3-0 2-0 3-0 2-0	0-1 - - 1-0 - - - - - -
Texa Texa Texa Texa Texa Texa Texa Tow Tula Tula Tula Tula Utal Utal Utal Utal Utal Val Val Val Val Ving Villa Ving Ving Villa Ving Ving Ving Ving Ving Ving Ving Ving	as-San Antonio as A&M as A&M-Commerce as Tech son y y A A A A A A A A A A A A A A A A A	5.0 1-0 1-0 10 10 10 10 10 10 2-0 160 11-1 4-5 2-2 2-0 11-1 4-5 2-2 2-0 0 28-6 3-0 2-0 0-1 1-0 3-0 2-0 3-0 2-0 3-0 2-0 1-1 2-0 1-0	0-1 - - 1-0 - - - - - -
Texa Texa Texa Texa Texa Texa Texa Texa	as-San Antonio as A&M as A&M as A&M commerce as Tech son y y A h h Valley baraiso derbiit mont anova jinia Tech ter Kentucky hita State throp consin ford pht State ier	5.0 1-0 12-6 10 10 10 10 10 10 10 10 10 10 10 10 10 10 11 14-5 2-2 2-0 10 28-6 3-0 2-1 1-0 13-7 3-0 2-1 1-0 13-7 3-0 2-0 3-0 2-1 1-0 13-7 3-0 2-0 3-0 2-0 3-0 2-0 3-0 2-0 3-0 2-0 3-0 2-0 3-0 2-0	0-1 - - 1-0 - - - - - -
Texa Texa Texa Texa Texa Texa Texa Texa	as-San Antonio as A&M as A&M-Commerce as Tech son y y nne aa A h Valley h Valley varaiso uderbilt mont anova inia inia inia inia inia tvirginia tern Kentucky thington tt Virginia tern Kentucky thington tt State throp consin ford ght State ier e	5.0 1-0 1-0 1-0 1-0 1-0 1-0 1-0 1-0 1-0 1-0 1-0 1-0 2-0 10 2-2 2-0 10 28-6 3-0 2-0 1-0 3-0 2-1 1-0 13-7 3-0 2-0 1-0 13-7 3-0 2-0 1-1 2-0 1-1 2-0	0-1 · · · · · · · · · · · · ·
Texa Texa Texa Texa Texa Texa Texa Texa	as-San Antonio as A&M as A&M-Commerce as Tech son y y nne aa A h Valley h Valley varaiso uderbilt mont anova inia inia inia inia inia tvirginia tern Kentucky thington tt Virginia tern Kentucky thington tt State throp consin ford ght State ier e	5.0 1-0 12-6 10 10 10 10 10 10 10 10 10 10 10 10 10 10 11 14-5 2-2 2-0 10 28-6 3-0 2-1 1-0 13-7 3-0 2-1 1-0 13-7 3-0 2-0 3-0 2-1 1-0 13-7 3-0 2-0 3-0 2-0 3-0 2-0 3-0 2-0 3-0 2-0 3-0 2-0 3-0 2-0	0-1 - - 1-0 - - - - - -
Texa Texa Texa Texa Texa Texa Texa Texa	as-San Antonio as A&M as A&M-Commerce as Tech son y y nne aa A h Valley h Valley varaiso uderbilt mont anova inia inia inia inia inia tvirginia tern Kentucky thington tt Virginia tern Kentucky thington tt State throp consin ford ght State ier e	5.0 1-0 1-0 1-0 1-0 1-0 1-0 1-0 1-0 1-0 1-0 1-0 1-0 2-0 10 2-2 2-0 10 28-6 3-0 2-0 1-0 3-0 2-1 1-0 13-7 3-0 2-0 1-0 13-7 3-0 2-0 1-1 2-0 1-1 2-0	0-1 · · · · · · · · · · · · ·
Texa Texa Texa Texa Texa Texa Texa Texa	as-San Antonio as A&M as A&M-Commerce as Tech son y y nne aa A h Valley h Valley varaiso uderbilt mont anova inia inia inia inia inia tvirginia tern Kentucky thington tt Virginia tern Kentucky thington ford ght State ier e	5.0 1-0 1-0 1-0 1-0 1-0 1-0 1-0 1-0 1-0 1-0 1-0 1-0 2-0 10 2-2 2-0 10 28-6 3-0 2-0 1-0 3-0 2-1 1-0 13-7 3-0 2-0 1-0 13-7 3-0 2-0 1-1 2-0 1-1 2-0	0-1 · · · · · · · · · · · · ·

UAL AI	JE	6 H		EN/	D
	TOTAL	MASS	UM	UK	ARK
Coleman Coliseum	5-5	0-0	1-0	4-5	0-0
Bud Walton Arena	8-5	0-0	1-1	7-4	(11-4)
Neville Arena 🔺	4-7	0-0	0-0	4-6	0-1
D'Connell Center	10-5	0-0	0-0	10-5	0-0
Stegman Colilseum	7-4	0-0	0-0	7-4	0-0
Rupp Arena	0-1	0-1	0-0	(234-25)	1-0
Maravich Center	6-5	0-0	0-0	6-4	0-1
Black Pavilion #	3-1	0-0	0-0	3-1	0-0
Humphrey Coliseum	9-0	0-0	0-0	9-0	0-0
Mizzou Arena 🔹	4-3	0-0	0-0	4-2	0-1
Lloyd Noble Center	1-1	1-1	0-0	0-0	0-0
Colonial Life Arena	5-7	0-0	0-0	5-6	0-1
Thompson-Boling Arena	9-10	0-0	1-2	8-7	0-1
Moody Center	1-0	0-0	0-0	0-0	1-0
Reed Arena	6-4	0-0	0-0	6-3	0-1
Memorial Gym	14-2	0-0	0-0	13-2	1-0
As Opposing Coach	92-60	1-2	3-3	86-49	3-6
	TOT	MASS	UM	UK	ARK
* AUB Beard-Eaves-Memorial	1-0	0-0	0-0	1-0	
# OM Tad Smith Coliseum	3-2	0-0	1-1	2-1	
* MIZ Hearnes Center	0-1	0-0	0-0	0-1	

head coaching assignment at UMass. He has supported the Award and stood with his candidates and winners every step of the way. Coach Wooden had an appreciation for Coach Cal that carried through the years and Coach Calipari has demonstrated great reverence for Coach Wooden as both shared a 'players first' mentality, with emphasis on care for the student-athlete and in the value of competitive greatness. John Calipari is a wonderful addition to the fraternity of Wooden Award 'Legends of Coaching' recipients.'

Calipari's on-court success is well publicized and culminted with the highest honor in the sport by being inducted into the Naismith Hall of Fame. Off the court, Coach Calipari's impact has been felt in his community and abroad. In 2012, he founded the John Calipari Foundation which has partnered with many organizations, including: Samaritan's Feet, 4 Paws for Ability, One Parent Scholar House and Team Focus. He has partnered with the American Red Cross to raise millions of dollars to help people affected by disasters such as the 2010 Haitian earthquake, 2012 Superstorm Sandy, and the 2022 flooding in Eastern Kentucky. He helped spearhead the creation of the John McLendon Minority Leadership Initiative, a national coach-driven initiative to provide minorities with a jump-start to their careers.

CALIPARI RECEIVES JEFFERSON AWARD

John Calipari received the Jefferson Award for Outstanding Public Service in Sports by Multiplying Good on Nov. 2, 2022. For more than 50 years, Multiplying Good has honored those who put others first. Those receiving the Jefferson Award are empowered to do more, while their stories of extraordinary public service inspire others to action. It is an award that underscores impact.

Founded over 50 years ago by Jackie Kennedy Onassis, Sen. Bob Taft Jr., and Sam Beard, Multiplying Good is the world's most foremost and highly celebrated organization focused on and honoring public service.

Other recipients of the Jefferson Award include Arthur Ashe, Tom Brokaw, Larry Fitzgerald, Betty Ford, John Glenn, Bob Hope, Steve Jobs, Shaquille O'Neal, General Colin Powell, John D. Rockefeller and Oprah Winfrey. Calipari is the first men's college basketball coach to receive the honor

CALIPARI NAMED SPORTING NEWS' COACH OF THE DECADE

Underscored by more victories than any other coach or program, more Final Four appearances, a record number of NBA Draft picks and the 2012 national championship, John Calipari was named the College Basketball Coach of the Decade by Sporting News in January 2020. In a piece penned by national writer Mike DeCourcy, Sporting News credited Calipari for changing the college basketball landscape. Detailing Calipari's success - what DeCourcy described as a "college basketball revolution" - DeCourcy wrote that "no one defined the 2010s in the same way as Calipari ... nor achieved the same degree of consistent success.'

CALIPARI UNRIVALED IN CONFERENCE

John Calipari has won a combined 16 league regular-season championships in his career (including six Southeastern Conference titles). That is seven more than the next-closest coach in the SEC (Bruce Pearl has nine). Calipari has won a combined 15 conference tournament titles in his career (six in the SEC), 10 more than his closest competitor (Nate Oats with five). Calipari has tallied a 406-131 (75.6%) all-time record within conference play as a head coach and owns a 198-65 (75.3%) record

since joining the SEC. Although he's been publicly outspoken against conference tournaments - only because he doesn't favor playing three or more games on consecutive days to win the tournament - his teams have gotten up for them. Calipari's teams at UMass, Memphis and Kentucky have been to 19 conference championship games in his career, winning a remarkable 15 of them. Calipari is 58-16 (78.4%) all-time in

THERE'S NO PLACE LIKE HOME

John Calipari-coached teams have posted an all-time record of 473-58 (88.7%) record at home.

conference tournaments, including 24-8 (75.0%) in the SEC. Calipari ranks third in SEC Tournament wins all-time.

Calipari's best home winning streak came when he began his career at UK with a 54-game home win streak at Rupp Arena. He additionally had a 42-game home win streak at UK (2014-17).

He has gone undefeated at home 10 times overall - adding seven times with just one loss - while going undefeated at home in league play 14 times.

LIFE AWAY FROM HOME ISN'T SO BAD EITHER

As good as John Calipari's team's have been at home, they're pretty good in hostile environments on the road. His teams are 215-131 (62.1%) overall on the road. However, dating back to the 2005-06 season, Calipari has recorded a 131-65 (66.8%) record on the road. At neutral-site venues, his teams are 167-73 (69.6%) including six seasons with at least 10 neutral-site wins.

CALIPARI IN ELITE COMPANY WITH CONFERENCE CHAMPIONSHIPS

When Kentucky clinched a share of the 2017 Southeastern Conference championship, John Calipari became the first NCAA Division I coach to lead three different programs (UMass, Memphis, Kentucky) to five on-court regular-season league titles three different times.

- [^] UMass won five Atlantic 10 titles (1992, '93, '94, '95 and '96).
 [^] Memphis claimed five Conference USA crowns (2004, '06, '07, '08 and '09).
- ^ Kentucky captured the SEC Championship six times (2010, '12, '15, '16, '17 and '20).

Perhaps more impressive is that Calipari has 31 combined regular-season and tournament championships. That trails only Mark Few of Gonzaga (41 titles) and Kentucky's Adolph Rupp (41) for the most combined championships. Bill Self (Kansas) also has 31 combined titles.

CALIPARI AT No. 1

John Calipari is one of just two coaches (Frank McGuire) to lead three programs to a No. 1 ranking in the Associated Press Top 25. Calipari has led 10 of his teams to a No. 1 AP ranking.

- ^ His teams are 110-13 (89.4%) as when ranked #1 by AP #1, including 69-8 at UK, 32-4 at UMass and 9-1 at Memphis
- ^ His 110 victories are the most among active coaches with victories at No. 1
- ^ Has coached 123 career games as #1, 4th-most in NCAA history, trailing Mike Krzyzewski (255), John Wooden (228) and Adolph Rupp (127) ^ Among coaches who have owned a #1 ranking in at least 119 games, Calipari's winning percentage of 89.4% trails only Wooden (95.2%)
- ^ Calipari is 6-5 all-time when playing an AP #1 team

DREAM MAKER

As someone who prides himself on helping young men reach their dreams, John Calipari has helped 61 players earn selection in the NBA Draft during his college coaching career, more than any other coach.

- ^ Four No. 1 overall picks (Derrick Rose, John Wall, Anthony Davis and Karl-Anthony Towns) from 2008-16. No other coach had more than 3 ^ In 2010, five of his players were selected in the first round for the first time in NBA history
- ^ His six players in both the 2012 and 2015 NBA drafts are the most in the two-round era
- ^ Churned out 43 first-rounders and 29 lottery picks
- ^ While at Kentucky, 58 of his 73 full-time scholarship players (79.5 success rate) who finished their college careers under Calipari (did not transfer or leave the program early) were either drafted or made an NBA roster This does not include the late Terrence Clarke. ^ Only coach to produce the top two picks in the same draft (2012, Anthony Davis and Michael Kidd-Gilchrist)
- ^ Produced 20 top-10 picks including at least one in 12 straight drafts from 2008-19, the only school to do so during that time period ^ He is the only coach in history to have a former player win each of the following NBA awards: Player of the Year, Rookie of the Year,
- Sixth Man of the Year, Most Improved Player of the Year and Clutch Player of the Year ^ Eleven of his former players have combined ot earn 39 NBA All-Star honors, 10 have been tabbed All-NBA (19 times), three were named

NBA Rookie of the Year, and 19 players have made the NBA All-Rookie teams. Rose was named NBA MVP in 2011 and Davis won NBA All-Star MVP honors in 2017.

CHANGING FAMILIES LIVES

John Calipari hasn't just signed the best talent in the country; he's been the best at developing that talent, making those players better prepared than anyone else and getting them ready for all things at the next level. The proof is in the numbers.

Entering the 2024-25 NBA season, Calipari's NBA pros have amassed almost \$4 billion in career NBA contracts, which doesn't include endorsement deals and players on overseas contracts. His former players that were on NBA rosters made nearly \$2.3 billion in their career while players on current NBA rosters are signed to make \$1.9 billion under current contracts. For the 2024-25 NBA season alone Cal's players are set to earn over \$475 million.

#LaFamilia NBA Awards

2017

2018

2019

2021

2022

2024

2014

2017

2019

2021

John Wall (2nd)

Anthony Davis (2nd)

Anthony Davis (1st)

Bam Adebayo (2nd)

Bam Adebavo (2nd)

Bam Adebayo (2nd)

Anthony Davis (1st) Bam Adebayo (1st)

Eric Bledsoe (1st)

2020 Anthony Davis (1st) Eric Bledsoe (2nd)

2023 Bam Adebayo (2nd)

NBA ALL-STAR TEAM

2010 Derrick Rose

2011 Derrick Rose

2012 Derrick Rose

Anthony Davis

Anthony Davis

Anthony Davis

Anthony Davis

Anthony Davis

Anthony Davis

Devin Booker

Anthony Davis Devin Booker

Anthony Davis

Julius Randle

Karl-Anthony Towns

Karl-Anthony Towns

John Wall 2018 DeMarcus Cousins

John Wall

2020 Bam Adebayo

2022 Devin Booker

DeMarcus Cousins

John Wall 2015 DeMarcus Cousins

John Wall

John Wall

2016 DeMarcus Cousins

NBA PLAYER OF THE YEAR Derrick Ros

NBA ROOKIE OF THE YEAR

2009 Derrick Rose 2010 Tyreke Evans

2016 Karl-Anthony Towns

NBA DEFENSIVE PLAYER OF THE YEAR 2007 Marcus Camby

NBA MOST IMPROVED PLAYER 2021 Julius Rand 2024 Tyrese Maxey

NBA SIXTH MAN OF THE YEAR 2022 Tyler Herro

NBA CLUTCH PLAYER OF THE YEAR 2023 De'Aaron Fo

NBA CARES COMMUNITY ASSIST AWARD

2021 Devin Booker 2017 DeMarcus Cousins (offseason)

2016 John Wall NBA SOCIAL JUSTICE CHAMPION

2024 Karl-Anthony Towns

NBA SPORTSMANSHIP AWARD 2024 Tyrese Maxey

NBA CHAMPION

2020 Anthony Davis 2023 Jamal Murray

ALL-NBA TEAM

- Derrick Rose (1st) 2011 Derrick Rose (1st) 2012 2015 Anthony Davis (1st)
- DeMarcus Cousins (2nd) DeMarcus Cousins (2nd) 2016 2017 Anthony Davis (1st)
- John Wall (3rd) 2018 Anthony Davis (1st)
- Karl-Anthony Towns (3rd) 2020 Anthony Davis (1st)
- 2021 Julius Randle (2nd) 2022 Devin Booker (1st)
- Karl-Anthony Towns (3rd) 2023 Shai Gilgeous-Alexander (1st) De'Aaron Fox (3rd)
- Julius Randle (3rd) 2024 Shai Gilgeous-Alexander (1st) Anthony Daivs (2nd) Devin Booker (3rd)

AI I-NRA ROOKIF TFAM

- Marcus Camby (1st) 1997 1997 Tyreke Evans (1st) 2010
- Derrick Rose (1st) 2011 DeMarcus Cousins (1st) John Wall (1st) Eric Bledsoe (2nd)
- Brandon Knight (1st) 2012 2012 Anthony Davis (1st) 2013
- Michael Kidd-Gilchrist (2nd) 2015 Nerlens Noel (1st)
- 2016 Karl-Anthony Towns (1st) Devin Booker (1st) Willie Cauley-Stein (2nd)
- 2017 Jamal Murray (2nd) Shai Gilgeous-Alexander (2nd) 2019
- 2020 Tyler Herro (2nd) PJ Washington (2nd)
- 2021 Immanuel Quickley (2nd) 2024 Cason Wallace (2nd)

ALL-NBA DEFENSIVE TEAM

- 2005 Marcus Camby (2nd) 2006 Marcus Camby (2nd)
- 2007 Marcus Camby (1st)
- 2008 Marcus Camby (1st)
- 2015 Anthony Davis (2nd)



- 2019 Hamidou Diallo **3-POINT CONTEST WINNER**
- 2018 Devin Booker
- 2022 Karl-Anthony Towns

SKILLS CHALLENGE WINNER 2009 Derrick Rose

2016 Karl-Antony Towns 2020 Bam Adebavo

- Karl-Anthony Towns 2023 Bam Adebavo De'Aaron Fox Shai Gilgeous-Alexander Julius Randle 2024 Bam Adebayo Devin Booker
 - Anthony Davis Shai Gilgeous-Alexander Tyrese Maxey Julius Randle
- Karl-Anthony Towns 2025 Anthony Davis
- Shai Gilgeous-Alexander Tyler Herro Karl-Anthony Towns

ALL-STAR GAME MVP

2017 Anthony Davis

RISING STARS CHALLENGE MVP Tyreke Evans

- 2011 John Wall
- 2017 Jamal Murray

SLAM DUNK CONTEST WINNER 2014 John Wall

CALIPARI VS RANKED OPPONENTS (AP RANKING)

TOTALS	Overall:	116-103	Home:	40-18	Awav:	22-40	Neutral:	54-45	TOTALS
- UMass - UM	Overall: Overall:	19-12 20-33	Home: Home:	4-1 10-6	Away: Away:	4-4 3-12	Neutral: Neutral:	11-7 7-15	- UMass - UM
UK • UK	Overall: Overall: Overall:	74-51 3-7	Home: Home:	25-8 1-3	Away: Away: Away:	14-21 1-3	Neutral: Neutral:	35-22 1-1	- UK - ARK
s. #1	Overall: Home:	: 6-1 1-0	UMass	: 3-0 0-0	UM: 0-2 0-0	UK: 3	- 3 Aki -0	(: 0-2 0-0	As #1
	Away: Neutral:	0-3 5-4		0-0 3-0	0-0 0-2)-1 2-2	0-2 0-0	
i. #2	Overall	: 1-6 0-2	UMass	: 0-1 0-0	UM: 0-1	UK: 1	-4 ARI D-1	(: 0-0	As #2
	Home: Away:	0-2		0-0	0-0	()-2	0-0	
. #3	Neutral: Overall	1-2 : 3-4	UMass	0-1 :: 1-1	0-0 UM: 1-0	UK: 1	1-1 -2 AR I	0-0 K: 0-1	As #3
	Home: Away:	1-2 0-0	0111100	0-0 0-0	0-0 0-0		1-1)-0	0-1 0-0	
	Neutral:	2-2		1-1	1-0	(D-1	0-0	
s. #4	Overall: Home:	: 5-6 1-0	UMass	: 1-0 0-0	UM: 1-2 0-0	UK: 3	- 4 ARI -0	(: 0-0	As #4
	Away: Neutral:	3-3 1-3		0-0 1-0	1-1 0-1	ź	2-2	0-0 0-0	
s. #5	Overall	: 7-5	UMass	: 0-0	UM: 2-3	UK: 5	-2 ARI	(: 0-0	As #5
	Home: Away:	2-1 2-0		0-0 0-0	2-0 0-0		0-1 2-0	0-0 0-0	
5. #6	Neutral: Overall	3-4 • 5-6	UMass	0-0 • 0-2	0-3 UM: 2-2	UK: 3	3-1 1 -2 Ad i	0-0 (: 0-0	As #6
. 11 0	Home:	3-1	Umass	0-0	1-1	ź	2-0	0-0	M2 #0
	Away: Neutral:	0-1 2-4		0-0 0-2	0-1 1-0)-0 -2	0-0 0-0	
5. #7	Overall:	: 5-6	UMass	: 0-1 0-0	UM: 1-1 1-0	UK: 4	- 4 ARI)-0	(: 0-0	As #7
	Home: Away:	1-3		0-0	0-0	i	1-3	0-0	
. #8	Neutral: Overall	3-3 : 7-4	UMass	0-1 : 2-0	0-1 UM: 1-0	UK: 4	3-1 -1 AR	0-0 (: 0-3	As #8
	Home: Away:	4-1 1-1	5	1-0 1-0	1-0 0-0	2	2-0)-0	0-1 0-1	
	Neutral:	2-2		0-0	0-0	i	2-1	0-1	
s. #9	Overall: Home:	: 6-9 1-1	UMass	: 0-0 0-0	UM: 2-3 0-0	UK: 4	-6 ARI 1-1	(: 0-0	As #9
	Away: Neutral:	1-2 4-6		0-0 0-0	1-1 1-2	()-1]-4	0-0 0-0	
. #10	Overall	: 4-2	UMass	: 2-0	UM: 1-0	UK: 1	-2 ARI	(: 0-0	As #10
	Home: Away:	3-0 1-2		1-0 1-0	1-0 0-0		-0)-2	0-0 0-0	
. #11	Neutral: Overall	0-0	UMass	0-0	0-0 UM: 1-4	UK: 2)-0	0-0 (: 0-0	As #11
. #11	Home:	2-4	UMB33	0-0	1-2	i	1-2	0-0	N9 111
	Away: Neutral:	0-3 2-1		0-2 1-0	0-1 0-1)-0 -0	0-0 0-0	
. #12	Overall Home:	: 6-0 2-0	UMass	: 1-0	UM: 0-0 0-0	UK: 4	- 0 AR -0	K: 1-0 0-0	As #12
	Away:	1-0		0-0	0-0	(0-0	1-0	
. #13	Neutral: Overall	3-0 : 8-4	UMass	0-0 5 : 1-1	0-0 UM: 0-3	UK: 7	8-0 -0 Ari	0-0 (: 0-0	As #13
	Home: Away:	3-1 1-1		0-1 0-0	0-0 0-1	3	8-0 1-0	0-0 0-0	nj Wij
ш.	Neutral:	4-2	104-	1-0	0-2	3	1-0	0-0	
. #14	Overall: Home:	: 4-6 0-0	UMass	0-0	UM: 0-1 0-0)-0	K: 1-0 <i>0-0</i>	As #14
	Away: Neutral:	1-3 3-3		0-2 1-1	0-1 0-0	1	-0 1-2	0-0 1-0	
. #15	Overall	: 5-4	UMass	: 0-0	UM: 2-2	UK: 2	-2 AR	K: 1-0	As #15
	Home: Away:	2-2 1-1		0-0 0-0	0-1 1-1	(1-1)-0	1-0 0-0	
. #16	Neutral: Overall	2·1 • 5-3	UMass	0-0 • 0-1	1-0 UM: 1-0	UK: 4	1-1 -2 Ari	0-0 (: 0-0	Ac #1/
». πIV	Home:	1-0	0/1033	0-0	0-0	1	-0	0-0	As #16
	Away: Neutral:	2-1 2-2		0-0 0-1	0-0 1-0		2-1 1-1	0-0 0-0	
. #17	Overall Home:	: 4-1 1-0	UMass	: 0-0	UM: 1-0 1-0	UK: 3	1 ARI	(: 0-0	As #17
	Away: Neutral:	1-1 2-0		0-0 0-0 0-0	0-0		1-1	0-0	
s. #18	Overall	: 3-4	UMass		0-0 UM: 0-0	UK: 3		0-0 (: 0-0	As #18
	Home: Away:	1-0 2-3		0-0 0-0	0-0 0-0	1	-0 2-3	0-0 0-0	
#10	Neutral:	0-1	104	0-0	0-0	(D-1	0-0	
s. #19	Overall: Home:	0-1	UMass	0-0	UM: 1-2 0-0		D-1	(: 0-0 0-0	As #19
	Away: Neutral:	1-2 4-1		0-0 1-0	0-1 1-1		1-1 2-0	0-0 0-0	
. #20	Overall	: 2-3	UMass	: 0-0	UM: 1-2	UK: 1	-1 ARI	(: 0-0	As #20
	Home: Away:	0-0 0-1		0-0 0-0	0-0 0-1	(0-0 0-0	0-0 0-0	
. #21	Neutral: Overall	2-2 : 7-3	UMass	0-0 : 3-0	1-1 UM: 0-2	UK: 4	1-1 -1 ARI	0-0 (: 0-0	Ac #91
	Home:	3-0	5111133	0-0	0-0	3	1-0	0-0	As #21
	Away: Neutral:	1-3 3-0		1-0 2-0	0-2 0-0	1	0-1 1-0	0-0 0-0	
s. #22	Overall: Home:	: 6-3 3-1	UMass	: 0-0	UM: 1-2	UK: 5	i-1 ARI 2-0	(: 0-0	As #22
	Away:	1-0		0-0 0-0 0-0	0-0	1	-0 2-1	0-0	
. #23	Neutral: Overall		UMass	: 1-0	0-1 UM: 0-0	UK: 1	-2 AR	0-0 K: 0-1	As #23
	Home: Away:	1-0 1-2		0-0 1-0	0-0 0-0	()-0)-2	0-0 0-0	
. H01	Neutral:	1-1	JIM	0-0	0-0	1	-0	0-1	
5. #24	Overall: Home:	1-0	UMass	0-0	UM: 0-0 0-0		-0	(: 0-0 0-0	As #24
	Away: Neutral:	0-1 1-0		0-0 0-0	0-0 0-0	(0-1 1-0	0-0 0-0	
s. #25	Overall	: 4-1	UMass	: 1-0	UM: 1-1	UK: 2	-0 ARI	(: 0-0	As #25
	Home: Away:	4-0 0-1		1-0 0-0	1-0 0-1	(2-0)-0	0-0 0-0	
		0-0		0-0	0-0		0-0	0-0	

•								
s		110-22	Home: Home:	41-3	Away: Away:	28-11	Neutral: Neutral:	41-8
		148-25 357-94 6-3	Home: Home: Home:	85-4 207-16 6-0	Away: Away: Away:	39-7 75-47 0-1	Neutral: Neutral: Neutral:	24-14 75-31 0-2
	Overall	: 110-13	UMass	32-4	UM: 9-1	UK: 69)-8 AR	K: 0-0
	Home: Away:	50-4 32-4		11-1 12-1	5-1 4-0	16	4-2 5-3	0-0 0-0
	Neutral: Overall		UMass		0-0 UM: 23-1	UK: 34		0-0 K: 0-0
	Home: Away: Neutral:	28-0 12-1 23-3		1-0 1-0 4-0	11-0 6-0 6-1	5	5-0 5-1 3-2	0-0 0-0 0-0
	Overall Home:		UMass		UM: 16-2 8-0	UK: 21		K: 0-0
	Away: Neutral:	6-1 8-3		2-0 0-0 2-0	4-1 4-1	2	-0 -2	0-0 0-0
	Overall Home:		UMass		UM: 15-2	UK: 17		K: 0-0
	Away: Neutral:	6-4 7-4		2-0 2-0	1-0 3-1	3	-4	0-0 0-0
	Overall Home:	: 49-6 24-2	UMass		UM: 18-1 10-0	UK: 21		K: 0-0 0-0
	Away: Neutral:	10-1 15-3		1-1 5-0	5-0 3-1	4	-0 -2	0-0 0-0
	Overall Home:	: 18-8 9-1	UMass	2-0	UM: 2-0	UK: 14	1-7 AR	K: 0-0
	Away: Neutral:	7-5 2-2		0-1 0-0	2-0 0-0		-4 -2	0-0 0-0
	Overall Home:	: 17-5 6-0	UMass	5 -1 1-0	UM: 3-0 2-0	UK: 9 3	-4 AR	K: 0-0 0-0
	Away: Neutral:	5-0 6-5		1-0 3-1	1-0 0-0	3	-0 -4	0-0 0-0
	Overall Home:	21-1	UMass	4-0	UM: 6-0 2-0		5-1	K: 0-0
	Away: Neutral:	10-3 9-2		4-1 3-1	4-0 0-0	6	-2 5-1	0-0 0-0
	Overall Home:	9-0	UMass	1-0	UM: 3-0 2-0		-0	K: 0-0
	Away: Neutral:	5-1 3-2		1-0 3-0	1-0 0-0	0	1-1 1-2	0-0 0-0
	Overall Home:	17-3	UMass	2-0	UM: 0-0 0-0		5-3	K: 0-0
	Away: Neutral:	2-7 1-2		0-1 0-0	0-0 0-0	1	-6 -2	0-0 0-0
	Overall Home:	10-0	UMass	3-0	UM: 5-1 3-0		-0	K: 0-0
	Away: Neutral:	5-3 6-3		1-1 1-1	1-0 1-1		-2 -1	0-0 0-0
	Overall Home:	: 19-7 9-1	UMass	: 0-0	UM: 8-3 5-0	UK: 11	-4 AR	K: 0-0
	Away: Neutral:	7-2 3-4		0-0 0-0	1-0 2-3		-2 -1	0-0 0-0
	Overall Home:	: 16-5 12-0	UMass	: 2-0 1-0	UM: 5-1 3-0	UK: 9 8	- 4 AR -0	K: 0-0
	Away: Neutral:	2-3 2-2		1-0 0-0	0-0 2-1	0	1-3 1-1	0-0 0-0
	Overall Home:	9-1	UMas	0-0	UM: 4-0 2-0		7-1	K: 0-0
	Away: Neutral:	5-2 2-1		0-0 1-1	2-0 0-0	1	-2 -0	0-0 0-0
	Overall Home:	5-0	UMass	0-0	UM: 0-0 0-0		-0	K: 0-0
	Away: Neutral:	4-0 3-0		0-0 0-0	0-0 0-0	3	-0 -0	0-0 0-0
	Overall Home:	13-0	UMass	0-0	UM: 3-2 2-0		0-0	K: 1-1 1-0
	Away: Neutral:	2-4 5-1		0-0 0-0	0-2 1-0	4	-2 -0	0-0 0-1
	Overall Home:	6-2	UMass	0-0	UM: 2-1		-2	K: O-O 0-0 0-0
	Away: Neutral: Overali	3-4 3-2	UMass	0-0 2-1	1-1 0-0	1	-3 -1 LA AD	0-0
	Home: Away:	13-1 6-3	UMdS	0-0 1-0	UM: 6-1 3-0 3-1		14 AK 1-1 1-2	K: 1-0 1-0 0-0
	Neutral:	4-2	UMass	1-1	0-0 UM: 2-2		8-1	0-0 K: 1-1
	Home: Away	10-0 10-0 1-4	OMOS	1-0 1-2	UM: 2-0 2-0 0-1	6	-0 -1	n: 1-1 1-0 0-0
	Neutral:	2-2	UMass	0-0	0-1 UM: 5-1		-0	0-0 0-1 K: 2-0
	Home: Away:	10-0 3-3	0ma33	1-0 0-0	UM. J⁻1 3-0 2-1	4	- 4 AR -0 -2	2-0 2-0 0-0
	Neutral: Overall	1-2	UMass	1-0	0-0 UM: 0-0		-2	0-0 K: 0-0
	Home: Away:	2-0 1-2	0111133	0-0 0-1	0-0 0-0	2	-0 -1	0-0 0-0
	Neutral Overall	1-0	UMass	0-0	0-0 UM: 4-1		-0	0-0 K: 0-0
	Home: Away:	12-1 6-2	011113	4-0 2-1	3-1 1-0	5	-0 1-1	0-0 0-0
	Neutral: Overall	1-0	UMass	1-0	0-0 UM: 2-2		-0	0-0 K: 1-1
	Home: Away:	7-2 2-3		2-0 0-1	2-1 0-0	2	2-1 2-1	1-0 0-1
	Neutral: Overall	2-2	UMass	2-0	0-1 UM: 6-2)-1	0-0 K: 0-0
	Home: Away:	4-1 0-1		0-0 0-0	4-0 0-0	0)-1)-1	0-0 0-0
	Neutral:	2-2		0-0	2-2		-0	0-0
	Overall	: 4-5	UMass	:: 2-1	UM: 1-1	UK: 1	-3 AR	K: 0-0
i		: 4-5 3-1 0-3	UMass	5 : 2-1 1-1 0-0	UM: 1-1 1-0 0-0	1	- 3 AR -0 1-3	0-0 0-0 0-0

ON Ho Aw	ierall: 9 me: ay:	's Tea 2-70 U 32-9 14-24 46-37	Mass: 17-9 4-0 4-2 9-7	Top 25 UM: 12-19 3-3 1-5 8-11	UK: 63-40 25-6 9-16 29-18	h-Ups Ark: 0-2 0-0 0-1 0-1
Cali Ove #1 vs #2 v: #3 v: #4 v: #5 v: #6 v: #7 v: #8 v: #10 v:	pari rall: s Top 10: s Top 10:	'S Tea 26-23 U 10-5 5-3 3-2 1-5 5-3 1-2 0-1 1-0 0-0 0-2	Mass: 5-2 2-2 0-0 2-0 0-0 1-0 0-0 0-0 0-0 0-0 0-0 0	Top 10 UM: 5-5 0-1 3-1 0-1 1-1 1-1 1-1 0-0 0-0 0-0 0-0 0-0	Matc UK: 16-16 8-2 2-2 1-1 0-4 3-2 1-2 0-1 1-0 0-0 0-2	h-Ups ARK: 0-0 0-0 0-0 0-0 0-0 0-0 0-0 0-0 0-0 0-0
Ca AS RAI VS RAI RANK: <u>ARK</u> 16/16 16/16 16/16 16/16 16/16 16/16 16/16 16/16 16/16 16/16 16/16 16/16 16/16 16/16 19/21 1	NKED 1	EAM: EAM: ACH OPPONENT LIPSCOMB vs Baylor (TROY PACIFIC LITTLE ROC MARYLAND vs Illinois (6-3 3-7 Dallas) K EASTERN SH(Kansas City) n (NYC/Jimmy ee y	11/28/	A: 0-1 A: 1-3 24 24 24 24 24 24 24 24 24 24 22 24 22 25 25 25 25 25 25 25 25 25	ARK N: 0-2 N: 1-1 RESULT N 76 60 1 0 1 0 1

Active Coaches Record as AP Top-Ranked Coach Thru 03/01/25

			Thru 03/01/25		
	Coach				Records
1.	John (RK)	110-13		
2.	Mark F	68-8			
3.	Bill Sel	•			60-13
4.			(Ohio State, Butler)		22-3
5.			son (Houston)		17-4
6.			UConn)		16-1
			Baylor)		16-4
8.			chigan State)		15-5
			(Purdue)		15-6
10.	Sean M	liller (Arizona)		12-1
CA	LIPARI	MILE	STONE ON-COURT C	OLLEGIA	TE WINS
	ERALL				
1	11/26/8	38	SOUTHERN CONNECTICUT		84-61
100	03/11/9	93	TEMPLE (A10 Championsh	ip)	69-61
200	01/06/	01	at Houston		86-78
300	02/09/		at #9 Louisville		85-68
400	02/20/		at Tulane		97-71
500	02/26/		#13 FLORIDA		76-68
600			vs #5 Kansas (Indianapoli	is)	72-40
700	11/26/1		ILLINOIS-CHICAGO		107-73
800	01/25/	22	MISSISSIPPI STATE		(OT) 82-74
#1 at	UMass:		HERN CONNECTICUT t UMass • Amherst, Mass.	11/26/88	84-61
#1 at	#1 at UM: vs		ami (OH)	11/23/00	60-59
ш1			t UM • Puerto Rico Shootout	11/10/00	102.02
			IOUSTON t UK • Rupp Arena	11/19/09	102-92
#1 at ARK: LIPSC		LIPSC		11/06/24	76-60
AT	ARKAI				74.40
1	11/06/2	24	LIPSCOMB		76-60

	GALIPARI
	IAL PLAYER OF THE YEAR4
UMASS	1
1996	Marcus Camby AP, UPI, USBWA, Wooden, Naismith, NABC,
KENTUC	Rupp, Basketball Times, Sporting News, CBS
2010	John Wall
2012	Adolph Rupp, Yahoo!, Rivals
2012	Anthony Davis Adolph Rupp, AP, CBS, Basketball Times,
2022	Naismith, Sporting News, USBWA, Wooden Oscar Tshiebwe
LULL	AP, CBS, College Hoops Today, NABC,
	Naismith, Sporting News, The Athletic, Field of 68, USBWA, USA Today, Wooden
MEMPH	VAL FRESHMAN OF THE YEAR2
2009	Tyreke Evans
KENTUC	USBWA , CBS, ESPN, Fox, Sporting News
2024	Reed Sheppard
	USBWA, NABC, CBS, SI
	IERICANS 25
UMASS 1994	Lou Roe
1774	Sporting News (2), Basketball Weekly (2)
1995	NABC (3) Lou Roe
	Wooden (1), Sporting News (1) AP (2), USBWA (2), NABC (2), UPI (2)
	Basketball Times (2)
1996	Marcus Camby AP (1), USBWA (1), Wooden, NABC (1), UPI (1)
	Basketball Times (1), Basketball Weekly (1)
2002	IS 8 Dajuan Wagner
	AP (HM)
2003	Chris Masse Fox (3), CNNSI (HM)
2004	Antonio Burks
2006	AP (HM) Rodney Carney
2007	USBWA (2), ESPN (2) Chris Douglas-Roberts
	AP (HM)
2008	Chris Douglas-Roberts Wooden, USBWA (1), AP (1), NABC (1), ESPN (1)
	Sporting News (1), Basketball Times (2)
	Derrick Rose Wooden, AP (3), NABC (3), Basketball Times (3)
2009	Tyreke Evans CBS (3), SI (3), AP (HM)
KENTUC	
2010	DeMarcus Cousins AP (1), NABC (2), USBWA (2), SN (2)
	John Wall
2012	AP (1), NABC (1), USBWA (1), SN (1) Anthony Davis
LUIL	AP (1), NABC (1), USBWA (1), SN (1)
	Michael Kidd-Gilchrist USBWA (2), SN (2), AP (3), NABC (3)
2014	Julius Randle
2015	AP (3), NABC (3) Willie Cauley-Stein
	AP (1), NABC (1), USBWA (1), SN (1)
	Karl-Anthony Towns AP (2), NABC (2), SN (3)
2016	Jamal Murray AP (3)
	Tyler Ulis
2017	AP (1), SN (1), USBWA (2), NABC (2) Malik Monk
	SN (2), USBWA (2), NABC (2), AP (2)
2019	PJ Washington SN (3), USBWA (3), NABC (3), AP (3)
2022	Oscar Tshiebwe
2023	SN (1) , USBWA (1), NABC (1), AP (1) Oscar Tshiebwe
	SN (3), USBWA (2), NABC (2), AP (2)
2024	Antonio Reeves SN (3)
COCIE	
	A ACADEMIC ALL-AMERICA
-	

CONFERENCE PLAYER OF THE YEAR		
UMASS 1992 Harper Williams	<u>3</u> <u>UMAS</u> 1989)
1995 Lou Roe 1996 Marcus Camby	1990)
MEMPHIS	3 1991	
2004 Antonio Burks 2006 Rodney Carney	1992	,
2006 Rodney Carney 2008 Chris Douglas-Roberts		
KENTUCKY 2010 John Wall Coaches	<u>6</u> 1993 AP	
2012 Anthony Davis Coaches	AP 1004	
2016 Tyler Ulis Coaches 2017 Malik Monk	AP 1994 AP	ł
2020 Immanuel Quickley Coaches 2022 Oscar Tshiebwe Coaches	AP 1995	
)
CONF. FROSH/NEWCOMER OF THE YEAR UMASS	20	
1989 Jim McCoy Fresh 1994 Marcus Camby Freshman & Newco	man 1996	•
MEMPHIS	0	
2002 Dajuan Wagner Fresh 2004 Sean Bankes Fresh		
2005 Darius Washington Fresh		HI
2006 Shawne Williams Fresh		_
2008 Derrick Rose Fresh	man 2002	2
2009 Tyreke Evans Fresh		
KENTUCKÝ (Coaches - Frosh • AP - Newcomer)	12 2003	3
2010 DeMarcus Cousins Coa 2010 John Wall	ches AP 2004	4
2011 Terrence Jones Coaches		
2012 Anthony Davis Coaches		5
2013Nerlens NoelCoaches2014Julius RandleCoaches	/ AP / AP 2006	ć
2014 Julius Randle Coaches 2015 Karl-Anthony Towns Coaches 2017 Malik Monk Coaches	/ AP 2000	0
2017 Malik Monk Coaches	/ AP	
2018 Kevin Knox Coa	ches 2007	7
2019 Tyler Herro 2019 Keldon Johnson Coa	AP ches	
	ches 2008	В
CONFERENCE SIXTH MAN OF THE YEAR	7	
UMASS (A10 Did Not Select a Sixth Man of the Ye MEMPHIS	<u>ar)</u> 2009	9
2007 Jeremy Hunt		
2009 Wesley Witherspoon	5 KENTU	n
KENTUCKY 2012 Darius Miller Coal	5 KENII ches 2010	
	ches	
2015 Devin Booker Coa	ches	
	ches 2011 ches	
	2012	
CONFERENCE DEFENSIVE PLAYER OF THE YEAR UMASS (A10 Did Not Select a Defensive POY)	9	
MEMPHIS	3	
2007 Joey Dorsey	2013	
2008 Joey Dorsey 2009 Antonio Anderson	2014	ŗ
KENTUCKY	6 2015	,
2010 John Wall Coache		
2012 Anthony Davis Coache 2016 Tyler Ulis Coache		
2016 Tyler Ulis Coache 2017 Malik Monk	AP 2016	,
2020 Immanuel Quickley Coa	ches	
2022 Oscar Tshiebwe Coache	s/AP 2017	
	2018	,
	2010)
	2019)
	2020)
	2022	2
	2023	3

							HONORS
DNAL PLAYER OF THE YEAR 4	CONFERENCE PLAYER OF THE UMASS	E YEAR 12 3	ALL-COI Umass	NFERENCE	••••••		CONFERENCE ALL-DEFENSIVE TEAM UMASS (A10 Did Not Select an All-Defensive Te
6 Marcus Camby AP, UPI, USBWA, Wooden, Naismith, NABC,	1992 Harper Williams	`	1989	Jim McCoy		3rd	MEMPHIS (C-USA Started Team in 2007)
Rupp, Basketball Times, Sporting News, CBS	1995 Lou Roe 1996 Marcus Camby			Jim McCoy William Herndon		1st 3rd	2007 Antonio Anderson Joey Dorsey
UCKY 3	MEMPHIS	3	1991	Jim McCoy		1st	2008 Antonio Anderson
O John Wall Adolph Rupp, Yahoo!, Rivals	2004 Antonio Burks			Harper Williams		3rd	Joey Dorsey
2 Anthony Davis	2006 Rodney Carney 2008 Chris Douglas-Roberts	c.		Jim McCoy Harper Williams		1st 1st	2009 Antonio Anderson Robert Dozier
Adolph Rupp, AP, CBS, Basketball Times, Naismith, Sporting News, USBWA, Wooden	KENTUCKY	6		Lou Roe			KENTUCKY
2 Oscar Tshiebwe	2010 John Wall	Coaches AP		Harper Williams		1st	2010 Patrick Patterson
AP, CBS, College Hoops Today, NABC, Naismith, Sporting News, The Athletic,	2012 Anthony Davis 2016 Tyler Ulis	Coaches AP Coaches AP		Tony Barbee Lou Roe		2nd 1st	2011 DeAndre Liggins 2012 Anthony Davis
Field of 68, USBWA, USA Today, Wooden	2017 Malik Monk	AP		Marcus Camby		3rd	Michael Kidd-Gilchrist
NAL FRESHMAN OF THE YEAR2	2020 Immanuel Quickley	Coaches		Mike Williams		3rd	2013 Nerlens Noel
HIS 1	2022 Oscar Tshiebwe	Coaches AP		Marcus Camby Lou Roe		1st 1st	2014 Willie Cauley-Stein 2015 Willie Cauley-Stein
9 Tyreke Evans	CONF. FROSH/NEWCOMER OF	THE YEAR 20		Donta Bright		2nd	2016 Tyler Ulis
USBWA , CBS, ESPN, Fox, Sporting News	UMASS	2		Derek Kellog		2nd	2019 Ashton Hagans
4 Reed Sheppard	1989 Jim McCoy 1994 Marcus Camby F	Freshman Freshman & Newcomer		Marcus Camby Donta Bright		1st 1st	2020 Ashton Hagans Nick Richards
USBWA, NABC, CBS, SI	MEMPHIS	6		Edgar Pailla		2nd	2021 Isaiah Jackson
MERICANS 25	2002 Dajuan Wagner	Freshman		Carmelo Travieso		2nd	2022 Oscar Tshiebwe
S 3	2004 Sean Bankes 2005 Darius Washington	Freshman Freshman	MEMPHI	Dana Dingle S		3rd 22	CONFERENCE ALL-ROOKIE/FRESHMAN TEAM .
Lou Roe Sporting News (2), Basketball Weekly (2)	2006 Shawne Williams	Freshman	2001	Kelly Wise		1st	CONFERENCE ALL-KOURIE/FRESHMAN TEAM . UMASS
Sporting news (2), Basketdall Weekly (2) NABC (3)	2008 Derrick Rose	Freshman	2002	Dajuan Wagner		1st	1990 Tony Barbee
Lou Roe	2009 Tyreke Evans KENTUCKY (Coaches - Frosh	Freshman • AP - Newcomer) 12		Kelly Wise Chris Massie		1st 1st	Harper Williams
Wooden (1), Sporting News (1) AP (2), USBWA (2), NABC (2), UPI (2)	2010 DeMarcus Cousins	Coaches		Antonio Burks		3rd	1992 Lou Roe 1993 Dana Dingle
Basketball Times (2)	2010 John Wall	AP		Sean Banks		1st	1994 Marcus Camby
Marcus Camby AP (1), USBWA (1), Wooden, NABC (1), UPI (1)	2011 Terrence Jones 2012 Anthony Davis	Coaches / AP Coaches / AP		Antonio Burks Rodney Carney		1st 2nd	1995 Derek Kellogg 1996 Gary Lumpkin
Basketball Times (1), Basketball Weekly (1)	2013 Nerlens Noel	Coaches / AP		Darius Washington Jr.			MEMPHIS
HIS 8 2 Dajuan Wagner	2014 Julius Randle	Coaches / AP		Rodney Carney		1st	2001 Scooter McFadgon
AP (HM)	2015 Karl-Anthony Towns 2017 Malik Monk	Coaches / AP Coaches / AP		Darius Washington Jr. Shawne Williams		1st 3rd	2002 Dajuan Wagner
3 Chris Masse Fox (3), CNNSI (HM)	2018 Kevin Knox	Coaches		Joey Dorsey		1st	2003 Rodney Carney 2004 Sean Banks
Antonio Burks	2019 Tyler Herro	AP		Chris Douglas-Roberts		1st	2005 Joey Dorsey
AP (HM)	2019 Keldon Johnson 2024 Reed Sheppard	Coaches Coaches		Jeremy Hunt Chris Douglas-Roberts		2nd 1st	Darius Washington
5 Rodney Carney USBWA (2), ESPN (2)	Lot need slieppard	CUACINES		Derrick Rose		1st	2006 Chris Douglas-Roberts Shawne Williams
Chris Douglas-Roberts	CONFERENCE SIXTH MAN OF			Joey Dorsey		2nd	2008 Derrick Rose
AP (HM) 3 Chris Douglas-Roberts	UMASS (A10 Did Not Select MEMPHIS	a Sixth Man of the Year)		Robert Dozier Tyreke Evans		3rd 1st	2009 Tyreke Evans KENTIICKY
Wooden, USBWA (1), AP (1), NABC (1), ESPN (1)	2007 Jeremy Hunt	2		Antonio Anderson		2nd	2010 Eric Bledsoe
Sporting News (1), Basketball Times (2) Derrick Rose	2009 Wesley Witherspoon			Robert Dozier		2nd	DeMarcus Cousins
Wooden, AP (3), NABC (3), Basketball Times (3)	2012 Darius Millor	<u> </u>	2010	KY DeMarcus Cousins	1st Coaches 1st	36 t AP	John Wall 2011 – Brandon Knight
7 Tyreke Evans	2012 Darius Miller 2013 Kyle Wiltjer	Coaches Coaches		Patrick Patterson	1st Coaches 2nd		2011 Brandon Knight Terrence Jones
ĊBS (3), SI (3), AP (HM) ICKY 14	2015 Devin Booker	Coaches		John Wall	1st Coaches 1st	t AP	Doron Lamb
DeMarcus Cousins	2023 Antonio Reeves	Coaches		Terrence Jones Brandon Knight	1st Coaches 1st 1st Coaches 2nd	t AP 1 AP	2012 Anthony Davis
AP (1), NABC (2), USBWA (2), SN (2) John Wall	2024 Rob Dillingham	Coaches	2012	Anthony Davis	1st Coaches 1st	t AP	Michael Kidd-Gilchrist 2013 Willie Cauley-Stein
AP (1), NABC (1), USBWA (1), SN (1)	CONFERENCE DEFENSIVE PLAY			Michael Kidd-Gilchrist	1st Coaches 1st	t AP	Archie Goodwin
Anthony Davis		ct a Defensive POY)		Terrence Jones Doron Lamb	2nd Coaches 2nd 2nd Coaches	1 AP	Nerlens Noel
AP (1), NABC (1), USBWA (1), SN (1) Michael Kidd-Gilchrist	2007 Joey Dorsey	3		Nerlens Noel		t AP	Alex Poythress 2014 Julius Randle
USBWA (2), SN (2), AP (3), NABC (3)	2008 Joey Dorsey		2014	Julius Randle	1st Coaches 1st	t AP	James Young
Julius Randle AP (3), NABC (3)	2009 Antonio Anderson	,		James Young Willie Cauley-Stein	2nd Coaches 1st Coaches 1st	t AP	2015 Devin Booker
Willie Cauley-Stein	2010 John Wall	Coaches/AP		Karl-Anthony Towns	1st Coaches 1st	t AP	Trey Lyles Karl-Anthony Towns
AP (1), NABC (1), USBWA (1), SN (1) Karl-Anthony Towns	2012 Anthony Davis	Coaches/AP		Aaron Harrison	2nd Coaches 2nd		Tyler Ulis
AP (2), NABC (2), SN (3)	2016 Tyler Ulis	Coaches/AP		Devin Booker Jamal Murray	2nd Coaches 1st Coaches 1st	t AP	2016 Jamal Murray 2017 Ram Adebayo
Jamal Murray	2017 Malik Monk 2020 Immanuel Quickley	AP Coaches		Tyler Ulis		t AP	2017 Bam Adebayo De'Aaron Fox
AP (3) Tyler Ulis	2022 Oscar Tshiebwe	Coaches/AP	2017	De'Aaron Fox	1st Coaches 1st	t AP	Malik Monk
ÁP (1), SN (1), USBWA (2), NABC (2)				Malik Monk Bam Adebayo	1st Coaches 1s 2nd Coaches 2nd	tAP 1 AP	2018 Shai Gilgeous-Alexander
Malik Monk SN (2), USBWA (2), NABC (2), AP (2)				Kevin Knox	1st Coaches		Kevin Knox 2019 Tyler Herro
PJ Washington				Shai Gilgeous-Alexander	2nd Coaches		Keldon Johnson
SN (3), USBWA (3), NABC (3), AP (3) Oscar Tshiebwe				PJ Washington Tyler Herro	1st Coaches 1st 2nd Coaches	t AP	2020 Tyrese Maxey
SN (1) , USBWA (1), NABC (1), AP (1)				Keldon Johnson	2nd Coaches 2nd Coaches		2021 Isaiah Jackson 2022 TyTy Washington Jr.
Oscar Tshiebwe			2020	Nick Richards	1st Coaches 1st	t AP	2023 Chris Livingston
SN (3), USBWA (2), NABC (2), AP (2) Antonio Reeves				Immanuel Quickley Tyrese Maxey	1st Coaches 1st 2nd Coaches	t AP	Cason Wallace
				Oscar Tshiebwe		tAP	2024 Rob Dillingham Reed Sheppard
SN (3)					2nd Coaches		
				TyTy Washington Jr.			D.J. Wagner
A ACADEMIC ALL-AMERICA1				Sahvir Wheeler	2nd Coaches		D.J. wagner
A ACADEMIC ALL-AMERICA1			2023		2nd Coaches 1st Coaches 1st	t AP t AP	u.J. wagner
A ACADEMIC ALL-AMERICA1			2023 2024	Sahvir Wheeler Oscar Tshiebwe	2nd Coaches 1st Coaches 1st	t AP	D.J. wagner

MOST POINTS BY..

		GE TEAMS	(46 gms)	46-0	
PTS		OPPONENT	DATE	RESULT	
118	Kentucky	Marshall	11/24/23	W, 118-82 W, 1147-95	
117	Kentucky	Alabama	02/24/24		
115 112	Kentucky	vs Arizona State (Atlantis) Howard	11/28/16	W, 115-69	
111	Memphis Kentucky	Arkansas	01/03/01 03/02/24	W, 112/42 W, 111-102	
111	Kentucky	Tennessee-Martin	11/25/16	W, 111-76	
111	Memphis	Jackson State	11/16/06	W, 111-69	
111	Memphis	Eastern Kentucky	12/01/01	W, 111-74	
110	Kentucky	Auburn	02/21/15	W, 110-75	
109	Arkansas	Maryland Eastern Shore	11/25/24	W, 109-35	
109	Kentucky	at Vanderbilt	02/06/24	W, 109-77	
109	Memphis	Austin Peay	02/22/01	W, 109-68	
108	Kentucky	Marist	11/11/11	W, 108-58	
108	Memphis	Lamar	01/03/09	W, 108-75	
108	Memphis	Lamar	11/28/05	W, 108-83	
107	Kentucky	Tennessee	01/15/22	W, 107-79	
107	Kentucky	UIC	11/26/17	W, 107-73	
106	Kentucky	South Carolina State	11/17/22	W, 106-63	
106	UMass	vs Rutgers (A-10)	03/08/92	W, 106-94	
105	Kentucky	Georgia Toxas-Arlington	01/20/24	W, 105-96	
105 105	Kentucky	Texas-Arlington	11/19/13	W, 105-76 W, 105-65	
105	Memphis UMass	at Tulane Rutgers	02/18/06 01/28/89	W, 105-65 W, 105-89	
103	Kentucky	Long Island	11/23/12	W, 103-89 W, 104-75	
104	Kentucky	Hartford	12/29/09	W. 104-61	
104	Memphis	Austin Peav	11/27/07	W, 104-82	
104	UMass	vs Arkansas (Tipofff Classic)	11/25/94	W, 104-80	
104	UMass	St. Bonaventure	02/22/92	W, 104-67	
103	Kentucky	vs. North Carolina (Brooklyn)	12/17/16	W, 103-100	
103	Memphis	Tulane	02/12/05	W, 103-71	
103	UMass	at Dugesne	11/25/64	W, 103-53	
102	Kentucky	vs Indiana (NCAA)	03/23/12	W, 102-90	
102	Kentucky	Sam Houston	11/19/09	W, 102-92	
102	Memphis	Siena	01/03/08	W, 102-58	
102	Memphis	Tennessee-Martin	11/05/07	W, 102-71	
102	Memphis	Savannah State	11/11/04	W, 102-40	
102	Memphis	UAB	01/23/02	W, 102-81	
101	Kentucky	Stonehill Clausing State	11/17/23	W, 101-67	
101 101	Kentucky	Clevelnad State	11/23/16	W, 101-70 W, 101-49	
101	Kentucky Kentucky	Lafayette Arkansas	11/16/12 01/23/10	W, 101-49 W, 101-70	
100	Kentucky	Robert Morris	11/12/21	W, 100-60	
100	Kentucky	Texas A&M	01/03/17	W. 100-58	
100	Kentucky	vs ETSU (NCAA)	03/18/10	W, 100-71	
100	Memphis	Marist	12/02/08	W, 100-61	
100	Memphis	at South Florida	02/07/01	W, 100-89	
CAL		GE OPPONENTS	(12 gms)	2-10	
PTS	TEAM	OPPONENT	DATE	RESULT	
118	Kentucky	vs Duke	11/06/18	L, 84-118	
109	UMass	at Penn State	01/05/89	L, 79-109	
105	UMass	at Duquesne	02/18/89	L, 74-105	
104	UMass	at UConn	01/30/89	L, 75-104	
103	Kentucky	Tennessee	02/03/24	L, 92-103	
103	UMass	at Rutgers	02/24/91	L, 96-103	
103	UMass	at George Washington	01/21/89	L, 77-103	
102	Kentukcy	Arkansas	03/02/24	W, 111-102	
102	Memphis	vs Missouri	03/26/09	L, 91-102	
101	UMass	at George Washington	02/15/90	L, 95-101	
100	Kentcuky	vs North Carolina	12/17/16	W, 103-100	
100	UMass	at Rhode Island	02/09/89	L, 76-100	

FEWEST POINTS BY....

CAL'S COLLEGE TEAMS

PTS	TEAM	OPPONENT	DATE	RESULT
44	Memphis	Louisville	02/26/05	L, 44-53
44	UMass	at Temple	01/09/93	L, 44-52
45	Memphis	vs UCLA	03/25/06	L, 45-50
46	Memphis	at UAB	02/08/02	L, 46-64
48	Kentucky	vs Vanderbilt	03/15/13	L, 48-64
50	Kentucky	at Notre Dame	11/29/12	L, 50-64
50	UMass	at Maryland	12/02/95	W, 50-47

CAL'S COLLEGE OPPONENTS

CAL	'S COLL	EGE OPPONENTS		
PTS	TEAM	OPPONENT	DATE	RESULT
28	Kentucky	Montana State	11/23/14	W, 86-28
35	Arkansas	Maryland Eastern Shore	11/25/24	W, 109-35
35	UMass	at Temple	01/01/96	W, 59-35
37	Kentucky	Missouri	01/13/15	W, 86-37
37	Memphis	Tulsa	02/11/09	W, 63-37
38	Kentucky	Providence	11/30/14	W, 58-38
39	Kentucky	vs West Virginia	03/26/15	W, 78-39
39	Memphis	Tulsa	03/14/09	W, 64-39
	•			

ARKANSA	S PLAYER GAME HIGHS • CAL ERA: MOST POINTS:
27	Zvonimir Ivisic vs Alabama 02/08/25
26	Adou Thiero vs UTSA 12/07/24
26	Adou Thiero vs Illinois 11/28/24
25	Zvonimir Ivisic vs LSU 02/12/25
24	Johnell Davis at Texas 02/05/25
24	Boogie Fland vs Oakland 12/30/24
24	Adou Thiero vs Baylor 11/09/24
	17, Boogie Fland vs Lipscomb 11/06/24
SEC Opener:	17, D.J. Wagner at Tennessee 01/04/25
SEC Game:	27, Zvonimir Ivisic vs Alabama 02/08/25
SEC Tourney:	
NCAA Tourney:	
Bud Walton:	27, Zvonimir Ivisic vs Alabama 02/08/25
Road Game:	25, Johnell Davis at Texas 02/05/25
Neutral Site: Ranked Opp:	26, Adou Thiero vs Illinois 11/28/24 27. Zvonimir Ivisic vs #3 Alabama 02/08/25
Freshman:	24, Boogie Fland vs Oakland 12/30/24
Sophomore:	27, Zvonimir Ivisic vs Alabama 02/08/25
Junior:	26 (2x), Adou Thiero vs Illinois and UTSA
Senior:	17, Jonas Aidoo vs NC A&T 12/21/24
	24, Johnell Daviss at Texas 02/05/25
M	OST POINTS IN AN SEC GAME:
27	Zvonimir Ivisic vs Alabama 02/08/25
25	Zvonimir Ivisic vs LSU 02/12/25
24	Johnell Davis at Texas 02/05/25
22	Adou Thiero vs Alabama 02/08/25
21	Johnell Davis at Vanderbilt 03/04/25
21	Adou Thiero at Kentucky 02/01/25
	· · · · ·
	MOST POINTS IN A HALF:
23	Boogie Fland (2nd) vs Oakland 12/30/24
18	Adou Thiero (2nd) vs Illinois 11/28/24
17	D.J. Wagner (2nd) at Kentucky 02/01/25
17	Adou Thiero (2nd) vs UTSA 12/07/24
Μ	OST POINTS OFF THE BENCH:
21	Karter Knox vs UMES 11/25/24
19	Zvonimir Ivisic (2nd) vs Troy 11/13/24
15	Trevon Brazile vs Michigan 12/10/24
	MOST FIELD GOALS MADE:
10 (10-1	
10 (10-1	
10 (10-1	5) Adou Thiero vs Baylor 11/09/24
	ST FIELD GOAL PERCENTAGE:
6-9 FGA	1.000 (6-6) Jonas Aidoo vs UCA 12/14/24
	.833 (5-6) Trevon Brazile vs Texas 02/26/25
	.788 (7-9) Karter Knox at Texas A&M 02/15/25
10 15 501	.778 (7-9) Adou Thiero vs Little Rock 11/22/24
10-15 FGA	.800 (8-10) Adou Thiero vs UTSA 12/07/24
	.769 (10-13) Zvonimir Ivisic vs LSU 02/12/25 .667 (10-15) Adou Thiero vs Bavlor 11/09/24
16-20 EC A	
16-20 FGA	.563 (9-16) Boogie Fland vs Oakland 12/30/24 .556 (10-18) Zvonimir Ivisic vs Alabama 02/08/25
20 PLUS FGA	
	MOST 3-POINTERS MADE:
6 (6-7)	
5 (5-9)	
5 (5-8)	
	BEST 3-POINT PERCENTAGE:
MIN 5 3PTA	.857 (6-7) Zvonimir Ivisic vs Troy 11/13/24
	.625 (5-8) Boogie Fland vs Oakland 12/30/24
	.600 (3-5) Trevon Brazile at Vanderbilt 03/04/25
	.600 (3-5) Zvonimir Ivisic vs LSU 02/12/25
	.600 (3-5) Johnell Davis vs UTSA 12/07/24
	.600 (3-5) Boogie Fland vs Little Rock 11/22/24
	.600 (3-5) Boogie Fland vs Baylor 11/09/24
10 PLUS 3PTA	
	MOST FREE THROWS MADE:
12 (12-2 11 (11-13	
10 (10-13	
10 (101	2,
MO	ST FREE THROWS ATTEMPTED:
WIU	

	MOST	FREE THROWS ATTEMPTED:
21	(12-21)	Adou Thiero vs Illinois 11/28/24
13	(11-13)	Karter Knox vs Georgia 01/23/25
13	(10-13)	Adou Thiero vs UTSA 12/07/24
12	(6-12)	Adou Thiero at Texas 02/05/25
12	(9-12)	Adou Thiero vs Florida 01/11/25

	ST FREE THROW PERCENTAGE:
6-9 FTA	1.000 (7-7) Zvonimir Ivisic vs Missouri 02/22/25 1.000 (6-6) Karter Knox at South Carolina 03/01/25
	1.000 (6-6) D.J. Wagner vs Alabama 02/08/25
	1.000 (6-6) Johnell Davis at Texas 02/05/25
	1.000 (6-6) Karter Knox at Texas 02/05/25
	1.000 (6-6) Boogie Fland vs Michigan 12/10/24 1.000 (6-6) Boogie Fland vs Pacific 11/18/24
10-15 FTA	1.000 (6-6) Boogie Fland vs Pacific 11/18/24 .900 (9-10) Boogie Fland vs Little Rock 11/22/24
	.846 (11-13) Karter Knox vs Georgia 01/23/25
	.833 (10-12) Adou Thiero at Kentucky 02/01/25
16 PLUS FTA	.571 (12-21) Adou Thiero vs Illinois 11/28/24
	MOST REBOUNDS:
14	Trevon Brazile at Vanderbilt 03/04/25
12	Zvonimir Ivisic at Texas 02/05/25
11 11	Adou Thiero vs Georgia 01/23/25 Jonas Aidoo vs NC A&T 12/21/24
10	Jonas Aidoo vs Ne Adr 12/21/24
10	Zvonimir Ivisic at Missouri 01/18/25
10	Jonas Aidoo at LSU 01/15/25
10 10	Adou Thiero at LSU 01/15/25 Adou Thiero vs UTSA 12/07/24
	8, Trevon Brazile vs Lipscomb 11/06/24
SEC Opener:	5, Adou Thiero and Jonas Aidoo at Tennessee 01/04/25
SEC Game: SEC Tourney:	14, Trevon Brazile at Vanderbilt 03/04/25
NCAA Tourney:	
Bud Walton:	11 (2x), LAST Adou Thiero vs Georgia 01/23/25
Road Game:	14, Trevon Brazile at Vanderbilt 03/04/25
Neutral Site: Ranked Opp:	7 (2x), LAST Trevon Brazile vs UCA 12/14/24 9, Jonas Aidoo vs Ole Miss 01/08/25
Freshman:	9, Billy Richmond III vs UMES 11/25/24
Sophomore:	12, Zvonimir Ivisic at Texas 02/05/25
Junior:	14, Trevon Brazile at Vanderbilt 03/04/25
Senior: 5th-Yr SR/Grad:	11, Jonas Aidoo vs NC A&T 12/21/24 6 (2x), LAST: Johnell Davis vs Pacific 11/18/24
Still II Silyoldu.	
N	AOST OFFENSIVE REBOUNDS:
5	Adou Thiero vs Georgia 01/23/25
5	Jonas Aidoo at LSU 01/15/25
	lonae Aidoo ve NC AST 12/21/24
5	Jonas Aidoo vs NC A&T 12/21/24
12	AOST DEFENSIVE REBOUNDS: Zvonimir Ivisic at Texas 02/05/25
12 10	10ST DEFENSIVE REBOUNDS: Zvonimir Ivisic at Texas 02/05/25 Trevon Brazile at Vanderbilt 03/04/25
12 10 7	AOST DEFENSIVE REBOUNDS: Zvonimir Ivisic at Texas 02/05/25 Trevon Brazile at Vanderbilt 03/04/25 Trevon Brazile vs Texas 02/26/25
12 10	10ST DEFENSIVE REBOUNDS: Zvonimir Ivisic at Texas 02/05/25 Trevon Brazile at Vanderbilt 03/04/25
12 10 7 7 7 7	AOST DEFENSIVE REBOUNDS: Zvonimir Ivisic at Texas 02/05/25 Trevon Brazile at Vanderbilt 03/04/25 Trevon Brazile vs Texas 02/26/25 Karter Knox vs LSU 02/12/25 Zvonimir Ivisic at Missouri 01/18/25 Jonas Aidoo vs Florida 01/11/25
12 10 7 7 7 7 7 7	AOST DEFENSIVE REBOUNDS: Zvonimir Ivisic at Texas 02/05/25 Trevon Brazile at Vanderbilt 03/04/25 Trevon Brazile vs Texas 02/26/25 Karter Knox vs LSU 02/12/25 Zvonimir Ivisic at Missouri 01/18/25 Jonas Aidoo vs Florida 01/11/25 Adou Thiero vs UTSA 12/07/24
12 10 7 7 7 7	AOST DEFENSIVE REBOUNDS: Zvonimir Ivisic at Texas 02/05/25 Trevon Brazile at Vanderbilt 03/04/25 Trevon Brazile vs Texas 02/26/25 Karter Knox vs LSU 02/12/25 Zvonimir Ivisic at Missouri 01/18/25 Jonas Aidoo vs Florida 01/11/25 Adou Thiero vs UTSA 12/07/24 Trevon Brazile vs UCA 12/14/24
12 10 7 7 7 7 7 7 7 7	AOST DEFENSIVE REBOUNDS: Zvonimir Ivisic at Texas 02/05/25 Trevon Brazile at Vanderbilt 03/04/25 Trevon Brazile vs Texas 02/26/25 Karter Knox vs LSU 02/12/25 Zvonimir Ivisic at Missouri 01/18/25 Jonas Aidoo vs Florida 01/11/25 Adou Thiero vs UTSA 12/07/24
12 10 7 7 7 7 7 7 7 7 7 7	AOST DEFENSIVE REBOUNDS: Zvonimir Ivisic at Texas 02/05/25 Trevon Brazile at Vanderbilt 03/04/25 Trevon Brazile vs Texas 02/26/25 Karter Knox vs LSU 02/12/25 Zvonimir Ivisic at Missouri 01/18/25 Jonas Aido vs Florida 01/11/25 Adou Thiero vs UTSA 12/07/24 Trevon Brazile vs UCA 12/14/24 Trevon Brazile vs Lipscomb 11/06/24 MOST ASSISTS:
12 10 7 7 7 7 7 7 7 7 7 7 7	AOST DEFENSIVE REBOUNDS: Zvonimir Ivisic at Texas 02/05/25 Trevon Brazile at Vanderbilt 03/04/25 Trevon Brazile vs Texas 02/26/25 Karter Knox vs LSU 02/12/25 Zvonimir Ivisic at Missouri 01/18/25 Jonas Aidoo vs Florida 01/11/25 Adou Thiero vs UTSA 12/07/24 Trevon Brazile vs UCA 12/14/24 Trevon Brazile vs Lipscomb 11/06/24 MOST ASSISTS: Boogie Fland vs NC A&T 12/21/24
12 10 7 7 7 7 7 7 7 7 7 7 7	AOST DEFENSIVE REBOUNDS: Zvonimir Ivisic at Texas 02/05/25 Trevon Brazile at Vanderbilt 03/04/25 Trevon Brazile vs Texas 02/26/25 Karter Knox vs LSU 02/12/25 Zvonimir Ivisic at Missouri 01/18/25 Jonas Aidoo vs Florida 01/11/25 Adou Thiero vs UTSA 12/07/24 Trevon Brazile vs UCA 12/14/24 Trevon Brazile vs Lipscomb 11/06/24 MOST ASSISTS: Boogie Fland vs NC A&T 12/21/24 D.J. Wagner vs Alabama 02/08/25
12 10 7 7 7 7 7 7 7 7 7 7 7	AOST DEFENSIVE REBOUNDS: Zvonimir Ivisic at Texas 02/05/25 Trevon Brazile at Vanderbilt 03/04/25 Trevon Brazile vs Texas 02/26/25 Karter Knox vs LSU 02/12/25 Zvonimir Ivisic at Missouri 01/18/25 Jonas Aidoo vs Florida 01/11/25 Adou Thiero vs UTSA 12/07/24 Trevon Brazile vs UCA 12/14/24 Trevon Brazile vs Lipscomb 11/06/24 MOST ASSISTS: Boogie Fland vs NC A&T 12/21/24 D.J. Wagner vs Alabama 02/08/25 Boogie Fland vs UCA 12/14/24
12 10 7 7 7 7 7 7 7 7 7 7 7 7 7 7 7 7 7 7	AOST DEFENSIVE REBOUNDS: Zvonimir Ivisic at Texas 02/05/25 Trevon Brazile at Vanderbilt 03/04/25 Trevon Brazile vs Texas 02/26/25 Karter Knox vs LSU 02/12/25 Zvonimir Ivisic at Missouri 01/18/25 Jonas Aidoo vs Florida 01/11/25 Adou Thiero vs UTSA 12/07/24 Trevon Brazile vs UCA 12/14/24 Trevon Brazile vs Lipscomb 11/06/24 MOST ASSISTS: Boogie Fland vs NC A&I 12/21/24 D.J. Wagner vs Alabama 02/08/25 Boogie Fland vs UCA 12/14/24 D.J. Wagner at Kentucky 02/01/25 3, Boogie Fland vs Lipscomb 11/06/24
12 10 7 7 7 7 7 7 7 7 7 7 7 7 7 7 7 7 7 7	AOST DEFENSIVE REBOUNDS: Zvonimir Ivisic at Texas 02/05/25 Trevon Brazile at Vanderbilt 03/04/25 Trevon Brazile vs Texas 02/26/25 Karter Knox vs LSU 02/12/25 Zvonimir Ivisic at Missouri 01/18/25 Jonas Aidoo vs Florida 01/11/25 Adou Thiero vs UTSA 12/07/24 Trevon Brazile vs UCA 12/14/24 Trevon Brazile vs Lipscomb 11/06/24 MOST ASSISTS: Boogie Fland vs NC A&T 12/21/24 D.J. Wagner vs Alabama 02/08/25 Boogie Fland vs UCA 12/14/24 D.J. Wagner at Kentucky 02/01/25 3, Boogie Fland vs UCA 12/14/24 J. Wagner, Thiero at Tennessee 01/04/25
12 10 7 7 7 7 7 7 7 7 7 7 7 7 7 7 7 7 7 7	AOST DEFENSIVE REBOUNDS: Zvonimir Ivisic at Texas 02/05/25 Trevon Brazile at Vanderbilt 03/04/25 Trevon Brazile vs Texas 02/26/25 Karter Knox vs LSU 02/12/25 Zvonimir Ivisic at Missouri 01/18/25 Jonas Aidoo vs Florida 01/11/25 Adou Thiero vs UTSA 12/07/24 Trevon Brazile vs UCA 12/14/24 Trevon Brazile vs Lipscomb 11/06/24 MOST ASSISTS: Boogie Fland vs NC A&I 12/21/24 D.J. Wagner vs Alabama 02/08/25 Boogie Fland vs UCA 12/14/24 D.J. Wagner at Kentucky 02/01/25 3, Boogie Fland vs Lipscomb 11/06/24
12 10 7 7 7 7 7 7 7 7 7 7 7 7 7 7 7 7 7 7	AOST DEFENSIVE REBOUNDS: Zvonimir Ivisic at Texas 02/05/25 Trevon Brazile at Vanderbilt 03/04/25 Trevon Brazile vs Texas 02/26/25 Karter Knox vs LSU 02/12/25 Zvonimir Ivisic at Missouri 01/18/25 Jonas Aidoo vs Florida 01/11/25 Adou Thiero vs UTSA 12/07/24 Trevon Brazile vs UCA 12/14/24 Trevon Brazile vs Lipscomb 11/06/24 MOST ASSISTS: Boogie Fland vs NC A&T 12/21/24 D.J. Wagner vs Alabama 02/08/25 Boogie Fland vs UCA 12/14/24 D.J. Wagner at Kentucky 02/01/25 3, Boogie Fland vs UCA 12/14/24 J. Wagner, Thiero at Tennessee 01/04/25
12 10 7 7 7 7 7 7 7 7 7 7 7 7 7 7 7 7 7 7	AOST DEFENSIVE REBOUNDS: Zvonimir Ivisic at Texas 02/05/25 Trevon Brazile at Vanderbilt 03/04/25 Trevon Brazile vs Texas 02/26/25 Karter Knox vs LSU 02/12/25 Zvonimir Ivisic at Missouri 01/18/25 Jonas Aidoo vs Florida 01/11/25 Adou Thiero vs UTSA 12/07/24 Trevon Brazile vs UCA 12/14/24 Trevon Brazile vs Lipscomb 11/06/24 MOST ASSISTS: Boogie Fland vs NC A&T 12/21/24 D.J. Wagner vs Alabama 02/08/25 Boogie Fland vs UCA 12/14/24 D.J. Wagner at Kentucky 02/01/25 3, Boogie Fland vs UCA 12/14/24 D.J. Wagner vs Alabama 02/08/25 9, D.J. Wagner vs Alabama 02/08/25 11, Boogie Fland vs NC A&T 12/21/24
12 10 7 7 7 7 7 7 7 7 7 7 7 7 7 7 7 7 7 7	AOST DEFENSIVE REBOUNDS: Zvonimir Ivisic at Texas 02/05/25 Trevon Brazile at Vanderbilt 03/04/25 Trevon Brazile vs Texas 02/26/25 Karter Knox vs LSU 02/12/25 Zvonimir Ivisic at Missouri 01/18/25 Jonas Aido vs Florida 01/11/25 Adou Thiero vs UTSA 12/07/24 Trevon Brazile vs UCA 12/14/24 Trevon Brazile vs Lipscomb 11/06/24 MOST ASSISTS: Boogie Fland vs NC A&T 12/21/24 D.J. Wagner vs Alabama 02/08/25 Boogie Fland vs Lipscomb 11/06/24 3, Fland, Wagner, Thiero at Tennessee 01/04/25 9, D.J. Wagner vs Alabama 02/08/25 11, Boogie Fland vs NC A&T 12/21/24 8, J.J. Wagner at Kentucky 02/01/25
12 10 7 7 7 7 7 7 7 7 7 7 7 7 7 7 7 7 7 7	AOST DEFENSIVE REBOUNDS: Zvonimir Ivisic at Texas 02/05/25 Trevon Brazile at Vanderbilt 03/04/25 Trevon Brazile vs Texas 02/26/25 Karter Knox vs LSU 02/12/25 Jonas Aidoo vs Florida 01/11/25 Adou Thiero vs UTSA 12/07/24 Trevon Brazile vs UCA 12/14/24 Trevon Brazile vs Lipscomb 11/06/24 MOST ASSISTS: Boogie Fland vs NC A&T 12/21/24 D.J. Wagner vs Alabama 02/08/25 Boogie Fland vs UCA 12/14/24 J. Wagner, Thiero at Tennessee 01/04/25 9, D.J. Wagner at Kentucky 02/01/25 11, Boogie Fland vs NC A&T 12/21/24 8, D.J. Wagner at Kentucky 02/01/25 9, Boogie Fland vs NC A&T 12/21/24 8, D.J. Wagner at Kentucky 02/01/25 9, Boogie Fland vs NC A&T 12/21/24 8, D.J. Wagner at Kentucky 02/01/25 9, Boogie Fland vs NC A&T 12/21/24 8, D.J. Wagner at Kentucky 02/01/25 9, Boogie Fland vs NC A&T 12/21/24
12 10 7 7 7 7 7 7 7 7 7 7 7 7 7 7 7 7 7 7	AOST DEFENSIVE REBOUNDS: Zvonimir Ivisic at Texas 02/05/25 Trevon Brazile at Vanderbilt 03/04/25 Trevon Brazile vs Texas 02/26/25 Karter Knox vs LSU 02/12/25 Zvonimir Ivisic at Missouri 01/18/25 Jonas Aidoo vs Florida 01/11/25 Adou Thiero vs UTSA 12/07/24 Trevon Brazile vs UCA 12/14/24 Trevon Brazile vs UCA 12/14/24 Trevon Brazile vs Lipscomb 11/06/24 MOST ASSISTS: Boogie Fland vs NC A&T 12/21/24 D.J. Wagner vs Alabama 02/08/25 Boogie Fland vs UCA 12/14/24 D.J. Wagner at Kentucky 02/01/25 3. Fland, Wagner, Thiero at Tennessee 01/04/25 9. D.J. Wagner vs Alabama 02/08/25 11. Boogie Fland vs UCA 12/14/24 9. D.J. Wagner vs Habama 02/08/25 11. Boogie Fland vs UCA 12/14/24 9. D.J. Wagner vs Habama 02/08/25 11. Boogie Fland vs UCA 12/14/24 9. D.J. Wagner vs Habama 02/08/25 11. Boogie Fland vs UCA 12/14/24 9. D.J. Wagner vs Ha Jabama 02/08/25 11. Boogie Fland vs UCA 12/14/24 9. D.J. Wagner vs Ha Jabama 02/08/25 11. Boogie Fland vs UCA 12/14/24 12. J. Wagner vs Ha Jabama 02/08/25 13. Boogie Fland vs UCA 12/14/24 14. J. Wagner vs Ha Jabama 02/08/25 15. J. Boogie Fland vs UCA 12/14/24 15. J. Wagner vs Ha Jabama 02/08/25 16. J. J. Wagner vs Ha Jabama 02/08/25 17. J. Boogie Fland vs UCA 12/14/24 17. J. Wagner vs Ha Jabama 02/08/25 18. J. J. Wagner vs Ha Jabama 02/08/25 19. J. J. Wagner vs Ha Jabama 02/08/25 10. J. Boogie Fland vs UCA 12/14/24 10. J.
12 10 7 7 7 7 7 7 7 7 7 7 7 7 7 7 7 7 7 7	AOST DEFENSIVE REBOUNDS: Zvonimir Ivisic at Texas 02/05/25 Trevon Brazile at Vanderbilt 03/04/25 Trevon Brazile vs Texas 02/26/25 Karter Knox vs LSU 02/12/25 Zvonimir Ivisic at Missouri 01/18/25 Jonas Aidoo vs Florida 01/11/25 Adou Thiero vs UTSA 12/07/24 Trevon Brazile vs UCA 12/14/24 Trevon Brazile vs Lipscomb 11/06/24 MOST ASSISTS: Boogie Fland vs NC A&T 12/21/24 D.J. Wagner vs Alabama 02/08/25 Boogie Fland vs UCA 12/14/24 J. Wagner at Kentucky 02/01/25 3, Boogie Fland vs NC A&T 12/21/24 B.J. Wagner vs Alabama 02/08/25 11, Boogie Fland vs NC A&T 12/21/24 8, D.J. Wagner at Kentucky 02/01/25 9, Boogie Fland vs NC A&T 12/21/24 8, D.J. Wagner vs Alabama 02/08/25 11, Boogie Fland vs UCA 12/14/24 9, D.J. Wagner vs Alabama 02/08/25 11, Boogie Fland vs NC A&T 12/21/24 8, D.J. Wagner vs Alabama 02/08/25 11, Boogie Fland vs NC A&T 12/21/24 9, D.J. Wagner vs Alabama 02/08/25 11, Boogie Fland vs NC A&T 12/21/24 9, D.J. Wagner vs Alabama 02/08/25 11, Boogie Fland vs NC A&T 12/21/24 9, D.J. Wagner vs Alabama 02/08/25
12 10 7 7 7 7 7 7 7 7 7 7 7 7 7 7 7 7 7 7	AOST DEFENSIVE REBOUNDS: Zvonimir Ivisic at Texas 02/05/25 Trevon Brazile at Vanderbilt 03/04/25 Trevon Brazile vs Texas 02/26/25 Karter Knox vs LSU 02/12/25 Zvonimir Ivisic at Missouri 01/18/25 Jonas Aidoo vs Florida 01/11/25 Adou Thiero vs UTSA 12/07/24 Trevon Brazile vs UCA 12/14/24 Trevon Brazile vs Lipscomb 11/06/24 MOST ASSISTS: Boogie Fland vs NC A&T 12/21/24 D.J. Wagner vs Alabama 02/08/25 Boogie Fland vs UCA 12/14/24 J. Hand, wagner, Thiero at Tennessee 01/04/25 9, D.J. Wagner at Kentucky 02/01/25 9, Boogie Fland vs NC A&T 12/21/24 8, D.J. Wagner vs Alabama 02/08/25 11, Boogie Fland vs NC A&T 12/21/24 8, D.J. Wagner vs Habama 02/08/25 11, Boogie Fland vs NC A&T 12/21/24 8, D.J. Wagner vs Habama 02/08/25 11, Boogie Fland vs NC A&T 12/21/24 9, D.J. Wagner vs Habama 02/08/25 11, Boogie Fland vs NC A&T 12/21/24 9, D.J. Wagner vs Habama 02/08/25 11, Boogie Fland vs NC A&T 12/21/24 9, D.J. Wagner vs Alabama 02/08/25 11, Boogie Fland vs NC A&T 12/21/24 9, D.J. Wagner vs Alabama 02/08/25 11, Boogie Fland vs NC A&T 12/21/24 9, D.J. Wagner vs Alabama 02/08/25 11, Boogie Fland vs NC A&T 12/21/24 9, D.J. Wagner vs Alabama 02/08/25 11, Boogie Fland vs NC A&T 12/21/24 9, D.J. Wagner vs Alabama 02/08/25 11, Boogie Fland vs NC A&T 12/21/24 9, D.J. Wagner vs Alabama 02/08/25 11, Boogie Fland vs NC A&T 12/21/24 9, D.J. Wagner vs Alabama 02/08/25 11, Boogie Fland vs NC A&T 12/21/24 12, D.J. Wagner vs Alabama 02/08/25 13, Boogie Fland vs NC A&T 12/21/24 14, D.J. Wagner vs Alabama 02/08/25 14, Boogie Fland vs NC A&T 12/21/24 15, D.J. Wagner vs Alabama 02/08/25 16, Adou Thiero vs Oakland 12/30/24
12 10 7 7 7 7 7 7 7 7 7 7 7 7 7 7 7 7 7 7	AOST DEFENSIVE REBOUNDS: Zvonimir Ivisic at Texas 02/05/25 Trevon Brazile at Vanderbilt 03/04/25 Trevon Brazile vs Texas 02/26/25 Karter Knox vs LSU 02/12/25 Zvonimir Ivisic at Missouri 01/18/25 Jonas Aidoo vs Florida 01/11/25 Adou Thiero vs UTSA 12/07/24 Trevon Brazile vs UCA 12/14/24 Trevon Brazile vs Lipscomb 11/06/24 MOST ASSISTS: Boogie Fland vs NC A&T 12/21/24 D.J. Wagner vs Alabama 02/08/25 Boogie Fland vs UCA 12/14/24 J. Wagner at Kentucky 02/01/25 3, Boogie Fland vs NC A&T 12/21/24 B.J. Wagner vs Alabama 02/08/25 11, Boogie Fland vs NC A&T 12/21/24 8, D.J. Wagner at Kentucky 02/01/25 9, Boogie Fland vs NC A&T 12/21/24 8, D.J. Wagner vs Alabama 02/08/25 11, Boogie Fland vs UCA 12/14/24 9, D.J. Wagner vs Alabama 02/08/25 11, Boogie Fland vs NC A&T 12/21/24 8, D.J. Wagner vs Alabama 02/08/25 11, Boogie Fland vs NC A&T 12/21/24 9, D.J. Wagner vs Alabama 02/08/25 11, Boogie Fland vs NC A&T 12/21/24 9, D.J. Wagner vs Alabama 02/08/25 11, Boogie Fland vs NC A&T 12/21/24 9, D.J. Wagner vs Alabama 02/08/25
12 10 7 7 7 7 7 7 7 7 7 7 7 7 7 7 7 7 7 7	AOST DEFENSIVE REBOUNDS: Zvonimir Ivisic at Texas 02/05/25 Trevon Brazile at Vanderbilt 03/04/25 Trevon Brazile vs Texas 02/26/25 Karter Knox vs LSU 02/12/25 Zvonimir Ivisic at Missouri 01/18/25 Jonas Aidoo vs Florida 01/11/25 Adou Thiero vs UTSA 12/07/24 Trevon Brazile vs UCA 12/14/24 Trevon Brazile vs Lipscomb 11/06/24 MOST ASSISTS: Boogie Fland vs NC A&T 12/21/24 D.J. Wagner vs Alabama 02/08/25 Boogie Fland vs UCA 12/14/24 J. Wagner at Kentucky 02/01/25 3, Boogie Fland vs UCA 12/14/24 3, Fland, Wagner, Thiero at Tennessee 01/04/25 9, D.J. Wagner at Kentucky 02/01/25 11, Boogie Fland vs UCA A&T 12/21/24 8, D.J. Wagner vs Alabama 02/08/25 11, Boogie Fland vs UCA A&T 12/21/24 8, D.J. Wagner vs Alabama 02/08/25 11, Boogie Fland vs UCA A&T 12/21/24 8, D.J. Wagner vs Alabama 02/08/25 11, Boogie Fland vs UCA A&T 12/12/4 9, D.J. Wagner vs Alabama 02/08/25 11, Boogie Fland vs UCA A&T 12/12/4 2, J. Wagner vs Alabama 02/08/25 11, Boogie Fland vs UCA 12/14/24 9, D.J. Wagner vs Alabama 02/08/25 12, J. Wagner vs Alabama 02/08/25 13, Boogie Fland vs UCA 12/14/24 14, Boogie Fland vs UCA 12/14/24 15, J. Wagner vs Alabama 02/08/25 16, Adou Thiero vs Oakland 12/30/24 2 (3x), Jonas Aidoo vs Texas 02/26/25 16, (2x), LAST Johnell Davis at Kentucky 02/01/25
12 10 7 7 7 7 7 7 7 7 7 7 7 7 7 7 7 7 7 7	AOST DEFENSIVE REBOUNDS: Zvonimir Ivisic at Texas 02/05/25 Trevon Brazile at Vanderbilt 03/04/25 Trevon Brazile vs Texas 02/26/25 Karter Knox vs LSU 02/12/25 Zvonimir Ivisic at Missouri 01/18/25 Jonas Aidoo vs Florida 01/11/25 Adou Thiero vs UTSA 12/07/24 Trevon Brazile vs UCA 12/14/24 Trevon Brazile vs Lipscomb 11/06/24 MOST ASSISTS: Boogie Fland vs NC A&T 12/21/24 D.J. Wagner vs Alabama 02/08/25 Boogie Fland vs UCA 12/14/24 J. Wagner at Kentucky 02/01/25 3, Boogie Fland vs Lipscomb 11/06/24 3, Fland, Wagner, Thiero at Tennessee 01/04/25 9, D.J. Wagner vs Alabama 02/08/25 11, Boogie Fland vs UCA A&T 12/21/24 8, D.J. Wagner vs Alabama 02/08/25 11, Boogie Fland vs UCA 12/14/24 9, D.J. Wagner vs Alabama 02/08/25 11, Boogie Fland vs UCA 12/14/24 9, D.J. Wagner vs Alabama 02/08/25 11, Boogie Fland vs UCA 12/14/24 9, D.J. Wagner vs Alabama 02/08/25 11, Boogie Fland vs UCA 12/14/24 9, D.J. Wagner vs Alabama 02/08/25 11, Boogie Fland vs UCA 12/14/24 9, D.J. Wagner vs Alabama 02/08/25 11, Boogie Fland vs UCA 12/14/24 9, D.J. Wagner vs Alabama 02/08/25 11, Boogie Fland vs UCA 12/14/24 9, D.J. Wagner vs Alabama 02/08/25 11, Boogie Fland vs UCA 12/14/24 9, D.J. Wagner vs Alabama 02/08/25 11, Boogie Fland vs UCA 12/14/24 9, D.J. Wagner vs Alabama 02/08/25 11, Boogie Fland vs UCA 12/14/24 9, D.J. Wagner vs Alabama 02/08/25 11, Boogie Fland vs UCA 12/14/24 9, D.J. Wagner vs Alabama 02/08/25 12, Boogie Fland vs UCA 12/14/24 13, Jonas Aidoo vs Texas 02/26/25 14, Courtiero vs Oakland 12/30/24 2 (3x), Jonas Aidoo vs Texas 02/26/25 15, CPOINTS-REBOUNDS-ASSISTS:
12 10 7 7 7 7 7 7 7 7 7 7 7 7 7 7 7 7 7 7	AOST DEFENSIVE REBOUNDS: Zvonimir Ivisic at Texas 02/05/25 Trevon Brazile at Vanderbilt 03/04/25 Trevon Brazile vs Texas 02/26/25 Karter Knox vs LSU 02/12/25 Jonas Aidoo vs Florida 01/11/25 Adou Thiero vs UTSA 12/07/24 Trevon Brazile vs UCA 12/14/24 Trevon Brazile vs Lipscomb 11/06/24 MOST ASSISTS: Boogie Fland vs NC A&T 12/21/24 D.J. Wagner vs Alabama 02/08/25 Boogie Fland vs UCA 12/14/24 J. Wagner vs Alabama 02/08/25 Boogie Fland vs UCA 12/14/24 J. Wagner at Kentucky 02/01/25 3, Boogie Fland vs NC A&T 12/21/24 8, D.J. Wagner at Kentucky 02/01/25 9, D.J. Wagner vs Alabama 02/08/25 11, Boogie Fland vs NC A&T 12/21/24 8, D.J. Wagner vs Alabama 02/08/25 11, Boogie Fland vs NC A&T 12/21/24 9, D.J. Wagner vs Alabama 02/08/25 11, Boogie Fland vs NC A&T 12/21/24 9, D.J. Wagner vs Alabama 02/08/25 11, Boogie Fland vs NC A&T 12/21/24 9, D.J. Wagner vs Alabama 02/08/25 11, Boogie Fland vs NC A&T 12/21/24 9, D.J. Wagner vs Alabama 02/08/25 11, Boogie Fland vs NC A&T 12/21/24 9, D.J. Wagner vs Alabama 02/08/25 12, Boogie Fland vs NC A&T 12/21/24 13, Jonas Aidoo vs Texas 02/26/25 14, Cou Thiero vs Oakland 12/30/24 2 (3x), Jonas Aidoo vs Texas 02/26/25 15, POINTS-REBOUNDS-ASSISTS: Adou Thiero vs UTSA 12/07/24
I2 10 7 8 Season Opener: SEC Fourney: NCAA Tourney: NCAA Tourney: Note 30 10: 7 7 8 9 9 9 9 10:	AOST DEFENSIVE REBOUNDS: Zvonimir Ivisic at Texas 02/05/25 Trevon Brazile at Vanderbilt 03/04/25 Trevon Brazile vs Texas 02/26/25 Karter Knox vs LSU 02/12/25 Jonas Aidoo vs Florida 01/11/25 Adou Thiero vs UTSA 12/07/24 Trevon Brazile vs UCA 12/14/24 Trevon Brazile vs Lipscomb 11/06/24 MOST ASSISTS: Boogie Fland vs UCA 12/14/24 D.J. Wagner vs Alabama 02/08/25 Boogie Fland vs UCA 12/14/24 D.J. Wagner vs Alabama 02/08/25 Boogie Fland vs UCA 12/14/24 D.J. Wagner vs Alabama 02/08/25 9, D.J. Wagner, Thiero at Tennessee 01/04/25 9, D.J. Wagner at Kentucky 02/01/25 9, Boogie Fland vs NC A&T 12/21/24 8, D.J. Wagner at Kentucky 02/01/25 9, Boogie Fland vs NC A&T 12/21/24 8, D.J. Wagner vs Alabama 02/08/25 11, Boogie Fland vs NC A&T 12/21/24 9, D.J. Wagner vs Alabama 02/08/25 11, Boogie Fland vs NC A&T 12/21/24 9, D.J. Wagner vs Alabama 02/08/25 11, Boogie Fland vs NC A&T 12/21/24 9, D.J. Wagner vs Alabama 02/08/25 12, Boogie Fland vs NC A&T 12/21/24 13, Jonas Aidoo vs Texas 02/26/25 14, Conthiero vs UTSA 12/07/24 2 (3x), Jonas Aidoo vs Texas 02/26/25 14, Contres vs UTSA 12/07/24 2 vonimir Ivisic vs Alabama 02/08/25
12 10 7 7 7 7 7 7 7 7 7 7 7 7 7 7 7 7 7 7	AOST DEFENSIVE REBOUNDS: Zvonimir Ivisic at Texas 02/05/25 Trevon Brazile at Vanderbilt 03/04/25 Trevon Brazile vs Texas 02/26/25 Karter Knox vs LSU 02/12/25 Zvonimir Ivisic at Missouri 01/18/25 Jonas Aidoo vs Florida 01/11/25 Adou Thiero vs UTSA 12/07/24 Trevon Brazile vs UCA 12/14/24 Trevon Brazile vs Lipscomb 11/06/24 MOST ASSISTS: Boogie Fland vs NC A&T 12/21/24 D.J. Wagner vs Alabama 02/08/25 Boogie Fland vs UCA 12/14/24 J. Wagner at Kentucky 02/01/25 3, Boogie Fland vs UCA 12/14/24 D.J. Wagner at Kentucky 02/01/25 9, D.J. Wagner at Kentucky 02/01/25 9, D.J. Wagner vs Alabama 02/08/25 11, Boogie Fland vs UCA A&T 12/21/24 8, D.J. Wagner vs Alabama 02/08/25 11, Boogie Fland vs UCA A&T 12/21/24 8, D.J. Wagner vs Alabama 02/08/25 11, Boogie Fland vs UCA A&T 12/21/24 8, D.J. Wagner vs Alabama 02/08/25 11, Boogie Fland vs UCA A&T 12/21/24 9, D.J. Wagner vs Alabama 02/08/25 6, Adou Thiero vs Oakland 12/30/24 2 (3x), Jonas Aidoo vs Texas 02/26/25 6 (2x), LAST Johnell Davis at Kentucky 02/01/25 ST POINTS-REBOUNDS-ASSISTS: Adou Thiero vs UISA 12/07/24 Zvonimir Ivisic vs Alabama 02/08/25
I2 10 7 7 7 7 7 7 7 7 7 7 7 8 Season Opener: SEC Opener: SEC Tourney: NCAA Tourney: Bud Walton: Road Game: Neutral Site: Ranked Opp: Freshman: Sophomore: Junior: Senior: 5th-Yr SR/Grad: 30<(2610-3)	AOST DEFENSIVE REBOUNDS: Zvonimir Ivisic at Texas 02/05/25 Trevon Brazile at Vanderbilt 03/04/25 Trevon Brazile vs Texas 02/26/25 Karter Knox vs LSU 02/12/25 Zvonimir Ivisic at Missouri 01/18/25 Jonas Aidoo vs Florida 01/11/25 Adou Thiero vs UTSA 12/07/24 Trevon Brazile vs UCA 12/14/24 Trevon Brazile vs Lipscomb 11/06/24 MOST ASSISTS: Boogie Fland vs NC A&T 12/21/24 D.J. Wagner vs Alabama 02/08/25 Boogie Fland vs UCA 12/14/24 J. Wagner at Kentucky 02/01/25 3, Boogie Fland vs Lipscomb 11/06/24 1, Boogie Fland vs NC A&T 12/21/24 9, D.J. Wagner vs Alabama 02/08/25 11, Boogie Fland vs NC A&T 12/21/24 8, D.J. Wagner vs Alabama 02/08/25 11, Boogie Fland vs NC A&T 12/21/24 8, D.J. Wagner vs Alabama 02/08/25 11, Boogie Fland vs NC A&T 12/21/24 8, D.J. Wagner vs Alabama 02/08/25 11, Boogie Fland vs NC A&T 12/21/24 9, D.J. Wagner vs Alabama 02/08/25 11, Boogie Fland vs NC A&T 12/21/24 9, D.J. Wagner vs Alabama 02/08/25 11, Boogie Fland vs NC A&T 12/21/24 9, D.J. Wagner vs Alabama 02/08/25 11, Boogie Fland vs NC A&T 12/21/24 9, D.J. Wagner vs Alabama 02/08/25 12, Adou Thiero vs Oakland 12/30/24 2 (3x), Jonas Aidoo vs Fexas 02/26/25 5 (2x), LAST Johnell Davis at Kentucky 02/01/25 ST POINTS-REBOUNDS-ASSISTS: Adou Thiero vs UTSA 12/07/24 Zvonimir Ivisic vs Alabama 02/08/25 Adou Thiero vs UTSA 12/07/24 Boogie Fland vs Oakland 12/30/24

	MOST STEALS:
6	Adou Thiero vs Little Rock 11/22/24
5	Boogie Fland vs UCA 12/14/24
4 4	Johnell Davis vs Missouri 02/22/25
4	Johnell Davis at Texas 02/05/25 Johnell Davis vs Oklahoma 01/25/25
4	Adou Thiero vs UMES 11/25/24
4	Adou Thiero vs Pacific 11/18/24
4	Boogie Fland vs Pacific 11/18/24
4	D.J. Wagner vs Troy 11/13/24
Season Opener:	3, Adou Thiero vs Lipscomb 11/06/24 3, Boogie Fland at Tennessee 01/04/25
SEC Opener: SEC Game:	4 (3x), LAST Johnell Davis vs Missouri 02/22/25
SEC Tourney:	
NCAA Tourney:	
Bud Walton:	6, Adou Thiero vs Little Rock 11/22/24
Road Game:	4, Johnell Davis at Texas 02/05/25
Neutral Site: Ranked Opp:	5, Boogie Fland vs UCA 12/14/24 4, Johnell Davis vs Missouri 02/22/25
Freshman:	5, Boogie Fland vs UCA 12/14/24
Sophomore:	4, D.J. Wagner vs Troy 11/13/24
Junior:	6, Adou Thiero vs Little Rock 11/22/24
Senior:	2, Jonas Aidoo vs Texas 02/26/25
5th-Yr SR/Grad:	4 (3x), LAST Johnell Davis vs Missouri 02/22/25
	MOST BLOCKED SHOTS:
6	Trevon Brazile vs Oakland 12/30/24
5	Trevon Brazile vs UCA 12/14/24
5	Zvonimir Ivisic vs Troy 11/13/24
	3, Zvonimir Ivisic vs Lipscomb 11/06/24
SEC Opener:	3, Ivisic and Aidoo at Tennessee 01/04/25
SEC Game: SEC Tourney:	4 (4x), LAST Zvonimir Ivisic at Texas A&M 02/15/25
NCAA Tourney:	
Bud Walton:	6, Trevon Brazile vs Oakland 12/30/24
Road Game:	4 (2x), LAST Zvonimir Ivisic at Texas 02/05/25
Neutral Site:	5, Trevon Brazile vs UCA 12/14/24
Ranked Opp: Freshman:	4, Zvonimir Ivisic at Texas A&M 02/15/25 2, Billy Richmond III vs Troy 11/13/24
Sophomore:	5, Zvonimir Ivisic vs Troy 11/13/24
Junior:	6, Trevon Brazile vs Oakland 12/30/24
Senior:	4, Jonas Aidoo at LSU 01/15/25
5th-Yr SR/Grad:	1, Johnell Davis vs Lipscomb 11/06/24
	MOST MINUTES:
40:34 OT	Karter Knox vs Texas 02/26/25
39:44 OT	Trevon Brazile vs Texas 02/26/25
39:25	Johnell Davis at Texas 02/05/25
39:01 39:00	Boogie Fland vs Baylor 11/09/24 Johnell Davis vs Missouri 02/22/25
38:58	Johnell Davis at Vanderbilt 03/04/25
38:49	D.J. Wagner vs Ole Miss 01/08/25
38:48	D.J. Wagner vs Florida 01/11/25
38:22	D.J. Wagner vs Little Rock 11/22/24
38:15	Johnell Davis at Kentucky 02/01/25
38:14 Season Onener:	Boogie Fland at LSU 01/15/25 36:15, Johnell Davis vs Lipscomb 11/06/24
SEC Opener:	36:27, D.J. Wagner at Tennessee 01/04/25
SEC Game:	40:34 (OT), Karter Knox vs Texas 02/26/25
	39:25, Johnell Davis at Texas 02/05/25
SEC Tourney:	
NCAA Tourney: Bud Walton:	40:34 (OT), Karter Knox vs Texas 02/26/25
Duu walton.	38:49, D.J. Wagner vs Ole Miss 01/08/25
Road Game:	38:15, Johnell Davis at Kentucky 02/01/25
Neutral Site:	39:01, Boogie Fland vs Baylor 11/09/24
Ranked Opp:	39:01, Boogie Fland vs #8 Baylor 11/09/24
Freshman:	40:39 (OT), Karter Knox vs Texas 02/26/25
Sophomore:	39:01, Boogie Fland vs Baylor 11/09/24 38:49, D.J. Wagner vs Ole Miss 01/08/25
	20.44 (OT) Tanana Danaila wa Tawa 00/07/05

39:44 (OT), Trevon Brazile vs Texas 02/26/25

37:41, Adou Thiero at Miami 12/03/24

 Senior:
 26:34, Jonas Aidoo vs UTSA 12/07/24

 5th-Yr SR/Grad:
 39:25, Johnell Davis at Texas 02/05/25

Junior:

ARKAN	SAS TEAM HIGHS/LOWS •	CAL ERA:
	MOST POINTS:	
109	vs UMES 11/25/24	W. 109-35
95	vs NC A&T 12/21/24	W, 95-67
92	vs Missouri 02/22/25	W, 92-85
92	vs 0akland 12/30/24	W, 92-62
91	vs Pacific 11/18/24	W, 91-72
	FEWEST POINTS:	
52	at Tennessee 01/04/25	L, 52-76
53	at South Carolina 03/01/25	L, 53-72
60	at Auburn 02/19/25	L, 60-67
61 62	at Texas A&M 02/15/25 vs Oklahoma 01/25/25	L, 61-69 L, 62-65
02		L, 02 03
	LARGEST MARGIN OF VICT	
74	vs UMES 11/25/24	W, 109-35
30	vs Oakland 12/30/24	W, 92-62
28 25	vs NC A&T 12/21/24 vs UCA 12/14/24	W, 95-67 W, 82-57
20	VS UCA 12/14/24	W, 02-31
S	EC - LARGEST MARGIN OF VI	CTORY:
13	at Vanderbilt 03/04/25	W, 90-77
12	vs LSU 02/12/25	W, 70-58
10	at Kentucky 02/01/25	W, 89-79
8	at Texas 02/05/25	W, 78-70
LA	RGEST MARGIN OF VICTORY	a BWA:
74	vs UMES 11/25/24	W, 109-35
30	vs Oakland 12/30/24	W, 92-62
28	vs NC A&T 12/21/24	W, 95-67
SEC -	LARGEST MARGIN OF VICTO	RV @ RWA.
13	at Vanderbilt 03/04/25	W, 90-77
12	vs LSU 02/12/25	W, 70-58
7	vs Missouri 02/22/25	W, 92-85
5	vs Texas 02/26/25	W, 86-81 (OT)
3	vs Georgia 01/23/25	W, 68-65
	ARGEST MARGIN IN ROAD VI	CTODA.
13	at Vanderbilt 03/04/25	W, 90-77
10	at Kentucky 02/01/25	W, 89-79
8	at Texas 02/05/25	W, 78-70
3	at Miami 12/03/24	W, 76-73
SEC	- LARGEST MARGIN IN ROAD	WICTORY.
13	at Vanderbilt 03/04/25	W. 90-77
10	at Kentucky 02/01/25	W. 89-79
8	at Texas 02/05/25	W, 78-70
LARGE	ST MARGIN IN NEUTRAL SIT vs UCA 12/14/24	
20	VS UCA 12/14/24	W, 82-57
LARGE	ST MARGIN OF VICTORY SE	C TOURNEY:
LARGE	ST MARGIN OF VICTORY NCA	A TOURNEY:
	LARGEST MARGIN OF DEFI	EAT:
24	at Tennessee 01/04/25	L, 52-76
19	at South Carolina 03/01/25	L, 53-72
18 13	at Missouri 01/18/25 vs Illinois 11/28/24	L, 65-83 L, 77-90
15	v3 mmoi3 n/L0/L*	L, 11 70
S	EC - LARGEST MARGIN OF D	EFEAT:
24	at Tennessee 01/04/25	L, 52-76
19	at South Carolina 03/01/25	L, 53-72
18	at Missouri 01/18/25	L, 65-83
8 8	at Texas A&M 02/15/25 vs Florida 01/11/25	L, 61-69 L, 63-71
0	VS HOHIGE OF IT/LS	L, 03 11

	MO	ST FIELD GO	DALS ATTEMPTED:
74	(37-74)	vs NC A&T 12/21	
72	(40-72)	vs UMES 11/25/2	
69	(27-69)	at LSU 01/15/25	
66	(33-66)	vs Michigan 12/	10/24
65	(33-65)	at Vanderbilt 0	
	(00 00)		50 HES
20.40		ST FIELD GO	DAL PERCENTAGE:
30-49			
50-59	FGA	.603 (35-58)	vs Oakland 12/30/24
		.600 (33-55)	vs UCA 12/14/24
<u> </u>	EC A	.596 (31-52)	vs Pacific 11/18/24
60-69	FGA	.540 (34-63)	vs Lipscomb 11/06/24 at Vanderbilt 03/04/25
		.508 (33-65)	vs Michigan 12/10/24
70 DI I	US FGA	.500 (33-66) .556 (40-72)	vs UMES 11/25/24
IUPL	U3 FUA	.500 (37-74)	vs NC A&T 12/21/24
		.300 (31-14)	VS INC ACT 12/21/24
	F	EWEST FIEL	D GOALS MADE:
15	(15-52)	at South Caroli	
18	(18-58)	vs Georgia 01/2	3/25
18	(18-60)	vs Florida 01/11,	
			GOALS ATTEMPTED:
48	(20-48)	at Texas A&M 0	
50	(22-50)	at Texas 02/05/	
52	(15-52)	at South Caroli	
52	(31-52)	vs Pacific 11/18/	24
	WO	סכד בובו ה מ	OAL PERCENTAGE:
.288	(15-52)	at South Caroli	
.200	(13-52)	vs Florida 01/11	
.300	(18-58)	vs Florida 01/17 vs Georgia 01/2	
.370	(20-54)	vs Oklahoma 0	
.510	(20 34)	V3 OKIdilollid O	123/23
		MOST 3-PO	INTERS MADE:
14	(14-34)		4
	(14-34) (13-25)	vs UMES 11/25/2	
14 13 11	(13-25)	vs UMES 11/25/2 at Kentucky 02	/01/25
13		vs UMES 11/25/2	/01/25 24
13 11	(13-25) (11-23)	vs UMES 11/25/2 at Kentucky 02 at Miami 12/03/	/01/25 24
13 11 10	(13-25) (11-23) (10-22) (10-23)	vs UMES 11/25/2 at Kentucky 02, at Miami 12/03/ vs Oakland 12/3 vs Troy 11/13/24	/01/25 24 0/24
13 11 10 10	(13-25) (11-23) (10-22) (10-23)	vs UMES 11/25/2 at Kentucky 02 at Miami 12/03/ vs Oakland 12/3 vs Troy 11/13/24	/01/25 24 0/24 'ERS ATTEMPTED:
13 11 10 10 34	(13-25) (11-23) (10-22) (10-23) M((14-34)	vs UMES 11/25/2 at Kentucky 02 at Miami 12/03/ vs Oakland 12/3 vs Troy 11/13/24 DST 3-POINT vs UMES 11/25/2	/01/25 24 0/24 ERS ATTEMPTED: 4
13 11 10 10 34 27	(13-25) (11-23) (10-22) (10-23) (10-23) (10-23) (14-34) (9-27)	vs UMES 11/25/2 at Kentucky 02 at Miami 12/03/ vs Oakland 12/3 vs Troy 11/13/24 DST 3-POINT vs UMES 11/25/2 vs Oklahoma 0	/01/25 24 0/24 ERS ATTEMPTED: 4 //25/25
13 11 10 10 34 27 25	(13-25) (11-23) (10-22) (10-23) (10-23) (10-23) (10-23) (10-23)	vs UMES 11/25/2 at Kentucky 02 at Miami 12/03/ vs Oakland 12/3 vs Troy 11/13/24 DST 3-POINT vs UMES 11/25/2 vs Oklahoma 0 at Kentucky 02	/01/25 24 0/24 ERS ATTEMPTED: 4 /25/25 01/25
13 11 10 10 34 27 25 24	(13-25) (11-23) (10-22) (10-23) (10-23) (10-23) (10-23) (10-23) (10-23) (14-34) (9-27) (13-25) (8-24)	vs UMES 11/25/2 at Kentucky 02 at Miami 12/03/ vs Oakland 12/3 vs Troy 11/13/24 DST 3-POINT vs UMES 11/25/2 vs Oklahoma 0 at Kentucky 02 at Vanderbilt 0	/01/25 24 0/24 ERS ATTEMPTED: 4 /25/25 01/25 3/04/25
13 11 10 10 34 27 25	(13-25) (11-23) (10-22) (10-23) (10-23) (10-23) (10-23) (10-23)	vs UMES 11/25/2 at Kentucky 02 at Miami 12/03/ vs Oakland 12/3 vs Troy 11/13/24 DST 3-POINT vs UMES 11/25/2 vs Oklahoma 0 at Kentucky 02	/01/25 24 0/24 ERS ATTEMPTED: 4 /25/25 /01/25 /3/04/25 /24
13 11 10 10 34 27 25 24 24	(13-25) (11-23) (10-22) (10-23) (10-23) (14-34) (9-27) (13-25) (8-24) (6-24) (7-24)	vs UMES 11/25/2 at Kentucky 02 at Miami 12/03/ vs Oakland 12/3 vs Troy 11/13/24 DST 3-POINT vs UMES 11/25/2 vs Oklahoma 0 at Kentucky 02 at Vanderbilt 0 vs NC A&T 12/21 vs Little Rock 11	101/25 24 0/24 ERS ATTEMPTED: 4 1/25/25 101/25 3/04/25 1/24 1/22/24
13 11 10 10 34 27 25 24 24 24 24	(13-25) (11-23) (10-22) (10-23) (10-23) (14-34) (9-27) (13-25) (8-24) (6-24) (6-24) (7-24)	vs UMES 11/25/2 at Kentucky 02 at Miami 12/03/ vs Oakland 12/3 vs Troy 11/13/24 DST 3-POINT vs UMES 11/25/2 vs Oklahoma 0 at Kentucky 02 at Vanderbilt 0 vs NC A&T 12/21 vs Little Rock 11 BEST 3-POIN	101/25 24 0/24 ERS ATTEMPTED: 4 4 1/25/25 101/25 3/04/25 24 7 22/24 T PERCENTAGE:
13 11 10 10 34 27 25 24 24 24 24	(13-25) (11-23) (10-22) (10-23) (10-23) (14-34) (9-27) (13-25) (8-24) (6-24) (6-24) (7-24)	vs UMES 11/25/2 at Kentucky 02 at Miami 12/03/ vs Oakland 12/3 vs Troy 11/13/24 DST 3-POINT vs UMES 11/25/2 vs Oklahoma 0 at Kentucky 02 at Vanderbilt 0 vs Nc A&T 12/21 vs Little Rock 11 DEST 3-POIN .529 (9-17)	/01/25 24 0/24 ERS ATTEMPTED: 4 //25/25 01/25 3/04/25 /24 /22/24 T PERCENTAGE: vs Texas 02/26/25
13 11 10 10 34 27 25 24 24 24 24	(13-25) (11-23) (10-22) (10-23) (10-23) (14-34) (9-27) (13-25) (8-24) (6-24) (6-24) (7-24)	vs UMES 11/25/2 at Kentucky 02 at Miami 12/03/ vs Oakland 12/3 vs Troy 11/13/24 Vs UMES 11/25/2 vs Oklahoma 0 at Kentucky 02 at Vanderbit 0 vs NC A&T 12/21/ vs Little Rock 11 SEST 3-POIN S29 (9-17) .429 (9-21)	101/25 24 0/24 ERS ATTEMPTED: 4 (25/25 101/25 101/25 104/25 124 122/24 T PERCENTAGE: vs Texas 02/26/25 vs Pacific 11/18/24
13 11 10 10 10 34 27 25 24 24 24 24 10-19 3	(13-25) (11-23) (10-22) (10-23) (10-23) (10-23) (14-34) (9-27) (13-25) (8-24) (7-24) (6-24) (7-24) E BPTA	vs UMES 11/25/2 at Kentucky 02 vs Oakland 12/3 vs Oakland 12/3 vs Troy 11/13/24 DST 3-POINT vs UMES 11/25/2 vs Oklahoma 0 at Kentucky 02 at Vanderbilt 0 vs NC A&T 12/21 vs Little Rock 11 SEST 3-POIN .529 (9-17) .429 (9-21) .412 (7-17)	/01/25 24 0/24 ERS ATTEMPTED: 4 /25/25 /01/25 /01/25 /01/25 /01/25 /01/25 /01/25 /02/25 /0/
13 11 10 10 10 34 27 25 24 24 24 24 10-19 3	(13-25) (11-23) (10-22) (10-23) (10-23) (10-23) (14-34) (9-27) (13-25) (8-24) (7-24) (6-24) (7-24) E BPTA	vs UMES 11/25/2 at Kentucky 02 at Miami 12/03/ vs Oakland 12/3 vs Oakland 12/3 vs Troy 11/13/24 OST 3-POINT vs UMES 11/25/2 vs Oklahoma 0 at Kentucky 02 at Vanderbilt 0 vs NC A&T 12/21 vs Little Rock 11 SEST 3-POIN .529 (9-17) .429 (9-21) .412 (7-17) .520 (13-25)	/01/25 24 0/24 ERS ATTEMPTED: 4 //25/25 01/25 3/04/25 /24 /22/24 T PERCENTAGE: vs Texas 02/26/25 vs Pacific 11/18/24 at Texas 02/05/25 at Kentucky 02/01/25
13 11 10 10 34 27 25 24 24 24 24 10-19 3	(13-25) (11-23) (10-22) (10-23) (10-23) (10-23) (14-34) (9-27) (13-25) (8-24) (7-24) (6-24) (7-24) E BPTA	vs UMES 11/25/2 at Kentucky 02 at Miami 12/03/ vs Oakland 12/3 vs Oakland 12/3 vs Troy 11/13/24 DST 3-POINT vs UMES 11/25/2 vs Oklahoma 0 at Kentucky 02 at Vanderbilt 0 vs Nc A&T 12/21 vs Little Rock 11 DST 3-POIN .529 (9-17) .429 (9-21) .412 (7-17) .520 (13-25) .478 (11-23)	/01/25 24 0/24 ERS ATTEMPTED: 4 //25/25 01/25 3/04/25 /24 /22/24 T PERCENTAGE: vs Texas 02/26/25 vs Pacific 11/18/24 at Texas 02/05/25 at Kentucky 02/01/25 at Kiami 12/03/24
13 11 10 10 34 27 25 24 24 24 24 10-19 3	(13-25) (11-23) (10-22) (10-23) (10-23) (10-23) (14-34) (9-27) (13-25) (8-24) (7-24) (6-24) (7-24) E BPTA	vs UMES 11/25/2 at Kentucky 02 at Miami 12/03/ vs 0akland 12/3 vs Troy 11/13/24 DST 3-POINT vs UMES 11/25/2 vs 0klahoma 0 at Kentucky 02 at Vanderbilt 0 vs NC A&T 12/21 vs Little Rock 11 SEST 3-POIN S29 (9-17) .429 (9-21) .412 (7-17) .520 (13-25) .478 (11-23) .455 (10-22)	/01/25 24 0/24 ERS ATTEMPTED: 4 (25/25 01/25 30/04/25 (24 (22/24) T PERCENTAGE: vs Texas 02/26/25 vs Pacific 11/18/24 at Texas 02/26/25 at Kentucky 02/01/25 at Kiami 12/03/24 vs Oakland 12/30/24
13 11 10 10 34 27 25 24 24 24	(13-25) (11-23) (10-22) (10-23) (10-23) (10-23) (14-34) (9-27) (13-25) (8-24) (7-24) (6-24) (7-24) E BPTA	vs UMES 11/25/2 at Kentucky 02 vs Oakland 12/3 vs Oakland 12/3 vs Troy 11/13/24 DST 3-POINT vs UMES 11/25/2 vs Oklahoma 0 at Kentucky 02 at Vanderbilt 0 vs Oklahoma 0 at Kentucky 02 at Vanderbilt 0 vs NC A&T 12/21 vs Little Rock 11 SEST 3-POIN 5/29 (9-17) .4/29 (9-21) .4/29 (9-21) .4/25 (11-23) .4/55 (11-23) .4/55 (10-22)	/01/25 24 0/24 ERS ATTEMPTED: 4 //22/25 3/04/25 /24 /22/24 T PERCENTAGE: vs Texas 02/26/25 vs Pacific 11/18/24 at Texas 02/26/25 at Kentucky 02/01/25 at Kentucky 02/01/25 at Miami 12/03/24 vs Oakland 12/30/24 at LSU 01/15/25
13 11 10 10 34 27 25 24 24 24 24 24 24 20-29	(13-25) (11-23) (10-22) (10-23) (10-23) (10-23) (14-34) (9-27) (13-25) (8-24) (7-24) (6-24) (7-24) E BPTA	vs UMES 11/25/2 at Kentucky 02 at Miami 12/03/ vs 0akland 12/3 vs Troy 11/13/24 DST 3-POINT vs UMES 11/25/2 vs 0klahoma 0 at Kentucky 02 at Vanderbilt 0 vs NC A&T 12/21 vs Little Rock 11 SEST 3-POIN S29 (9-17) .429 (9-21) .412 (7-17) .520 (13-25) .478 (11-23) .455 (10-22)	/01/25 24 0/24 ERS ATTEMPTED: 4 (25/25 01/25 30/04/25 (24 (22/24) T PERCENTAGE: vs Texas 02/26/25 vs Pacific 11/18/24 at Texas 02/26/25 at Kentucky 02/01/25 at Kiami 12/03/24 vs Oakland 12/30/24

	LARGEST MARGIN OF DEF	EAT:
24	at Tennessee 01/04/25	L, 52-76
19	at South Carolina 03/01/25	L, 53-72
18	at Missouri 01/18/25	L, 65-83
13	vs Illinois 11/28/24	L, 77-90
	SEC - LARGEST MARGIN OF D	EFEAT:
24	at Tennessee 01/04/25	L, 52-76
19	at South Carolina 03/01/25	L, 53-72
18	at Missouri 01/18/25	L, 65-83
8	at Texas A&M 02/15/25	L, 61-69
8	vs Florida 01/11/25	L, 63-71
L	ARGEST MARGIN OF DEFEAT	@ BWA:
8	vs Florida 01/11/25	L, 63-71
7	vs Ole Miss 01/08/25	L, 66-73
000		

SEC -	LARGEST MARGIN OF DEF	EAT @ BWA:
8	vs Florida 01/11/25	L, 63-71
7	vs Ole Miss 01/08/25	L, 66-73
LARGE	ST MARGIN OF DEFEAT IN	ROAD GAME:
LARGE	ST MARGIN OF DEFEAT IN at Tennessee 01/04/25	ROAD GAME: L, 52-76

19	at South Carolina 03/01/25	L, 53-72
18	at Missouri 01/18/25	L, 65-83
8	at Texas A&M 02/15/25	L, 61-69

SEC - LARGEST MARGIN OF DEFEAT IN ROAD GM: 24 at Tennessee 01/04/25 L, 52-76 24 19

18 8

(40-72) (37-74) 40 37 35 34

(35-58) (34-63) (33-65)

33

at South Carolina 03/01/25 at Missouri 01/18/25	L, 53-72 L, 65-83
at Texas A&M 02/15/25	L, 65-63 L, 61-69

LARGEST MARGIN OF DEFEAT NEUTRAL SITE:

LARGEST MARGIN OF DEFEAT SEC TOURNEY:

LARGEST MARGIN OF DEFEAT NCAA TOURNEY:

MOST FIELD GOALS MADE: vs UMES 11/25/24 vs NC A&T 12/21/24 vs Oakland 12/30/24

vs Lipscomb 11/06/24 at Vanderbilt 03/04/25

FEWEST 3-POINTERS MADE: 3 3 1 FEWEST 3-POINTERS MADE: 3 4 </th <th></th> <th></th> <th></th> <th></th>						
3 3 vs Facif. Midda 3 vs Facif. Midda 4 4.89 vs Facif. Midda 4 4.99 vs Facif. Midda 5 4.99 vs Facif. Midda 7 4.99 vs Facif. Midda 8 4.99 vs Facif. Midda 9 vs Facif. Midda vs Facif. Midda 19 9.9 vs Facif. Midda 19 19 vs Facif. Midda 19 19 19 vs Facif. Midda 19 19 19 19 19 19 19 19 19 19 19 19 19 19 19 19 19 19 19 19 19 19			2	FEWEST OFFENSIVE REBOUNDS:		
3 4 at kere with standard with the standard w						
4 (+2) vs. Edu 02/22/5 4 (+2) vs. Edu 02/22/5 12 (+2) vs. Edu 02/22/5 15 (+2) vs. Edu 02/22/5 16 (+2) vs. Edu 02/25 16 (+2) vs. Edu 02/25 17 (+2) vs. Edu 02/25 18 (+2) vs. Edu 02/25 19 (+2) vs. Edu 02/25 16 (+2) vs. Edu 02/25 17 (+2) vs. Edu 02/25 18 (+2) vs. Edu 02/25 19 (+2) vs. Edu 02/25 10 (+2) vs. Edu 02/25 12 (+2) vs. Edu 02/25	,					
4 (449) is Lipsconth 1056/4 FEWEST 3-POINT PERCENTAGE: 20 is Masoni 020765 10 (11) (11) (11) 0 (11) (11) (11) 0 (11) (11) (11) 0 (11) (11) (11) (11) 0 (11) (11) (11) (11) (11) 0 (11)	,		4	at Kentucky 02/01/25		
FEWEST 3-POINTERS ATTEMPTED: 20 y Wissouri 02/225 12 647 y Wissouri 02/225 13 673 y Wissouri 02/225 14 944 y Wissouri 02/225 15 974 y Wissouri 02/225 16 y Wissouri 02/225 17 y Wissouri 02/225 18 273 y Wissouri 02/225 17 94 y Wissouri 02/225 17 94 y Wissouri 02/225 18 94 y Wissouri 02/225 19 94 y Wissouri 02/225 19 1043 1043 19 1043 1043 19 1043 1043 19 1043 1043 19 1043 1043 19 1043 1044 1044 1044			_	FEWEST DEFENSIVE REBOUNDS:		
12 e12 e1				vs Alabama 02/08/25		
15 6:436 w UISA 120724 16 2:43 w IISA 120724 130 (2:3) x Gerga 017245 131 (2:3) x Gerga 017245 132 (2:3) x Gerga 017245 133 (2:3) x Gerga 017245 134 (2:3) x Gerga 017245 135 (2:3) x Gerga 017245 136 (2:3) x Gerga 017245 137 (2:3) x Honde 011125 138 (2:3) x Secure 01725 139 (2:3) x Honde 011125 130 (2:3) x Honde 011125 130 (2:3) x Honde 011125 14 (4:4) (4:4) (4:4) 19 11 (4:4) (4:4) 19 11 (4:4) (4:4) 19 11 (4:4) (4:4) 19 (4:4) (4:4) (4:4) (4:4) (4:4)						
WORST 3-POINT PERCENTAGE: 130 (22) vs. Georgia (072/25) 136 (22) vs. Georgia (072/25) 138 (24) vs. Georgia (072/25) 139 (24) vs. Georgia (072/25) 139 (24) vs. Georgia (072/25) 139 (24) vs. Georgia (072/25) 130 (27) (27) 130 (27) (27) 130 (27) (27) 130 (27) (27) 130 (27) (27) 130 (27) (27) 130 (27) (27) 130 (27) (27) 130 (27) (27) 140 (27) (27) 150 (27) (27) 161 (27) (27) 170 (27) (27) 181 (27) (27) 193 (27) (27) 193 (27) (27) 193						
WORST 3-POINT PERCENTAGE: 136 622 4 South Caroline (30/0/25) 136 622 4 South Caroline (30/0/25) 138 623 4 South Caroline (30/0/25) 139 623 4 South Caroline (30/0/25) 14 6 South Caroline (30/0/25) 8 South Caroline (30/0/25) 14 6 South Caroline (30/0/25) 9 South Caroline (30/0/25) 15 6 South Caroline (30/0/25) 9 South Caroline (30/0/25) 15 6 South Caroline (30/0/25) 9 South Caroline (30/0/25) 16 9 South Caroline (30/0/25) 9 South Caroline (30/0/25) 17 18 18 18 18 19 19 10 19 10 10 10 10 10 10 10 <t< th=""><td>16 (3-16)</td><td>vs Florida 01/11/25</td><td>_</td><td></td></t<>	16 (3-16)	vs Florida 01/11/25	_			
330 62.30 vs Georgio 0/23/5 336 62.31 vs Georgio 0/23/5 338 (34) vs Georgio 0/23/5 348 (34) vs Georgio 0/23/5 358 (27) vs Georgio 0/23/5 36 (273) vs Georgio 0/23/5 37 (273) vs Georgio 0/23/5 38 (273) vs Georgio 0/23/5 39 (273) vs Georgio 0/23/5 30 (273) vs Georgio 0/23/5 318 (273) vs Georgio 0/23/5 319 (273) vs Georgio 0/23/5 310 (273) vs Georgio 0/23/5 310 (273) vs Georgio 0/23/5 310 (273) vs Macon 0/22/5 311 (274) vs Georgio 0/23/5 312 (274) vs Georgio 0/23/5 313 (273) vs Macon 0/22/5 32 (274) vs Georgio 0/23/5 32 (273) vs Macon 0/22/5 32 (274) vs Georgio 0/23/5 32 (274) vs Georgio 0/23/5 332	W	INRST 3-POINT PERCENTAGE	26			
158 614 At Abdum (20/925) 188 6140 11/25 FEWEST FREE THROWS MADE: 20 62/230 vs Georgia 00/2325 21 vs Galand (2/00/24 FEWEST FREE THROWS ATTEMPTED: 32 62/30 vs Hissaun 02/02/25 32 62/30 vs Hissaun 02/02/25 32 62/30 vs Hissaun 02/02/25 35 62/430 vs Hissaun 02/02/25 35 62/430 vs Hissaun 02/02/25 35 62/430 vs Hissaun 02/02/25 36 64/30 vs Hissaun 02/02/25 36 64/30 vs Hissaun 02/02/25 36 64/30 vs Hissaun 02/02/25 37 62/30 vs Hissaun 02/02/25 38 62/40 vs Hissaun 02/02/25 39 62/40 vs Hissaun 02/02/25 30 71/12/33 11/12/24 30 71/12/33 11/12/24 30 71/12/33 11/12/24 30 71/12/33 11/12/24 30 71/12/33 11/12/24	.130 (3-23)	vs Georgia 01/23/25	23			
188 0-46 vs Florida 0//h/25 FEWEST ASSISTS: FEWEST ASSISTS: Colspan="2">FEWEST ASSISTS: FEWEST ASSISTS: Colspan="2">FEWEST ASSISTS: Colspan="2">FEWEST ASSISTS: Colspan="2">FEWEST ASSISTS: Colspan="2">FEWEST ASSISTS: Colspan="2">FEWEST ASSISTS: Colspan="2">Colspan="2">SCIENTAGE: Colspan="2">Colspan="2"Colspan="2" <th col<="" colspan="2" th=""><td></td><td></td><td></td><td></td></th>	<td></td> <td></td> <td></td> <td></td>					
MOST FREE THROWS MADE: vs Georgia 00/22/5 26 (243) vs Georgia 00/22/5 27 (273) at leas 02/06/25 24 (243) vs Hosion 10/22/25 27 (273) vs Hosion 10/22/25 37 (2837) vs Missoni 02/22/5 38 (2735) vs Hosion 10/22/25 39 (2735) vs Hosion 10/22/25 30 (2735) vs Hosion 10/22/25 31 (2837) vs Biodia 01/22/25 32 (2934) vs Bordia 01/22/26 31 (2837) vs Biodia 01/22/26 32 (2934) vs Bordia 01/22/26 32 (2934) vs Bordia 01/22/26 33 (2934) vs Bordia 01/22/26 34 (417) vs Bordia 01/22/26 35 (2744) vs Bordia 01/22/26 36 (2141) vs Bordia 01/22/26 37 (2837) vs Bordia 01/22/26 36 (2141) vs Bordia 01/22/26 37 (2141) vs Bordia 01/22/26 37 (2141) vs Bordia 01/22/26 38 (2142) vs Bordia 01/22/26 4 (44) at Missouri 01/04/25 5 (59) at Missouri 01/04/25						
2 62-34 vs Georgia 00/2/25 2 62-37 vs Missouri 02/22/25 2 62-37 vs Missouri 02/22/25 2 62-37 vs Missouri 02/22/5 2 62-37 vs Missouri 02/22/5 2 62-37 vs Missouri 02/22/5 3 62-34 vs Missouri 02/22/5 3 62-34 vs Florida 01/1/25 3 62-34 vs Senda 01/22/5 3 74 vs Senda 01/22/5 3 74 vs Senda 01/22/5 3 4 vs Senda 01/22/24 4 vs Sen				FEWEST ASSISTS:		
28 (28:37) vs Missoni 02/22/25 24 (24:35) vs Finds 0/11/25 24 (24:35) vs finds 0/11/25 10 (4) LAST 4t Abum 02/19/25 24 (24:35) vs finds 0/11/25 25 (24:36) vs finds 0/11/25 26 (25:37) vs finds 0/11/25 27 (26:37) vs finds 0/11/25 28 (27:35) vs finds 0/11/25 29 (26:37) vs finds 0/11/25 20:29 FTA 85 (22:7) vs finds 0/11/25 20:29 FTA 85 (22:7) vs finds 0/11/25 20:20 FTA 85 (22:7) vs finds 0/11/25 30:71 (27:39) at Missoni 0/10/25 vs finds 0/11/25 30:71 (27:39) at Kinssoni 0/10/25 vs finds 0/11/25 30:71 (27:39) at Missoni 0/10/25 vs finds 0/11/25 30:71 (27:37) at Missoni 0/10/25 vs finds 0/11/						
24 (24:35) vs Florida 0/11/25 MOST FREE THROWS ATTEMPTED: vs froy 11/3/24 37 (22:37) vs froy 11/3/24 36 (23:37) vs froy 11/3/24 37 (23:37) vs froy 11/3/24 38 (24:38) vs froy 11/3/24 31 (29:37) vs flowing 00/23/25 BEST FREE THROW PERCENTAGE: vs flow inst 0/06/26 32 (29:37) vs flow inst 0/06/26 32 vs flow inst 0/06/26 vs flow inst 0/06/26 32 vs flow inst 0/06/26 vs flow inst 0/06/26 32 vs flow inst 0/06/26 vs flow inst 0/06/26 32 vs flow inst 0/06/26 vs flow inst 0/06/26 32 vs flow inst 0/06/26 vs flow inst 0/06/26 32 vs flow inst 0/06/26						
MOST FREE THROWS ATTEMPTED: 97 REST FREE THROWS ATTEMPTED: 93 C2331 C3331 94 C2331 C3331 95 C2331 C3331 94 C2331 C3331 94 C3311 C3331 95 C1331 C1331 95 C1331 C1331 95 C1331 C1331 95 C1331 C1331 95 C1331 C13311 95 C1331 C13311 95 C1331 C14311 C13311 95 C13311 C14311 C13311 95 C14311 C14311 C14311 95 C14311 C14311 C14311 C14311 95 C14311<			10 (4x)	LAST at Auburn 02/19/25		
MOST FREE THROWS ATTEMPTED: 37 (28.37) vs Hissouri 02/22/25 35 (24.35) vs Florida 01/12/5 34 (29.30) vs Endrig 01/23/25 FEEE THROW PERCENTAGE: 10-99 FTA 857 (02/10) 84 (47) vs UNBS 10/26/26 84 (47) vs UNBS 10/26/26 857 (02/20) vs UNBS 10/26/26 90 (20/25) JT (27-56) 91 (24/2) Vs Electored 10/26/26 91 (24/2) vs Electored 10/26/26 <t< th=""><td>24 (24-35)</td><td>VS FIOFIDA 01/11/25</td><td>_</td><td>MOST STEALS</td></t<>	24 (24-35)	VS FIOFIDA 01/11/25	_	MOST STEALS		
37 (28-37) vs Missouri 02/22/25 35 (27-34) vs Elorida 01/1/25 34 (29-34) vs Elorida 01/1/25 35 (27-34) vs Elorida 01/1/25 35 (27-34) vs Elorida 01/1/25 36 (27-34) vs Elorida 01/1/25 36 (27-34) vs Elorida 01/1/25 37 (28-37) vs Mabanit 02/00/25 5 37 (27-17) vs Mabanit 02/00/25 5 vs USA 12/1/24 36 (27-17) vs Mabanit 02/00/25 5 vs USA 12/1/24 3771(27-35) at Tennessee 01/04/25 vs USA 12/1/24 5 vs USA 12/1/24 1 vs Eloretin 10/06/24 1 vs Eloretin 10/06/24 1 vs Eloretin 10/02/25 1 vs Usecom 10/06/24 1 vs Eloretin 10/02/25 2 at Remice 01/02/25 2 1 vs Eloretin 10/02/24 1 vs Eloretin 10/02/25 2 at Remice 01/02/25	MO	ST FREE THROWS ATTEMPTED:	16			
35 (24-35) vs Florida 0////25 34 (29-30) vs Georgia 0//23/25 It vs Lipscomb 10/06/24 BEST FREE THROW PERCENTAGE: 0.99 FTA 85 (10//14) VS Die Mics 10//08/25 VS Die Mics 10//08/25 <td colsp<="" th=""><td>37 (28-37)</td><td>vs Missouri 02/22/25</td><td>15</td><td>vs Little Rock 11/22/24</td></td>	<td>37 (28-37)</td> <td>vs Missouri 02/22/25</td> <td>15</td> <td>vs Little Rock 11/22/24</td>	37 (28-37)	vs Missouri 02/22/25	15	vs Little Rock 11/22/24	
34 (29:34) vs Georgia 0//23/25 FEWEST STEALS: 2 vs Ole Miss 0/08/25 342 (14/17) vs Georgia 0/23/26 324 (14/17) vs Georgia 0/23/25 324 (14/17) vs Georgia 0/28/25 324 (14/17) vs Georgia 0/28/25 324 (14/17) vs Georgia 0/28/25 324 (14/17) vs Georgia 0/28/25 324 (14/17) vs Georgia 0/28/25 30+PLUS FT 821 vs Seato 0/08/25 30+PLUS FT 821 vs Seato 0/28/25 30+PLUS FT 821 reset refrequences of 0/08/25 30+PLUS FT 821 refreque						
BEST FREE THROW PERCENTAGE: 2 v so Galiand 1/20/24 0F/9 FTA 857 (02/4) vs Galiand 1/20/24 846 (477) vs Galiand 1/20/25 826 (447) vs Galiand 1/20/24 90 (20/25) vs Galiand 1/20/24 90 (20/25) vs Galiand 1/20/24 90 (20/25) vs Galiand 1/20/24 91 (47) vs Galiand 1/20/25 91 (47) vs Galiand 1/20/24 91 (47) vs Galiand 1/20/25 91 (47) vs Galiand 1/20/25 91 (47) vs Galiand 1/20/25 91 (47) vs Galiand 1/20/26 191 (47) vs Galiand 1/20/25 191 (47) vs Galiand 1/20/25 191 (47) vs Galiand 1/20/26 191 (47) vs Galiand 1/20/26 191 (48)						
10-19 FTA 8.87 (27/4) vs GeAind (270/24 8.84 (147) vs LSU (27)225 8.84 (147) vs Balva (110)9/24 20-29 FTA 8.87 (247) vs Balva (110)9/24 8.82 (147) vs Balva (110)9/24 20-29 FTA 8.57 (243) vs Eluber (247) 8.57 (243) vs Eluber (247) 8.57 (243) vs Eluber (247) 9.67 (243) vs Balva (110)/225 7.77 (2735) at Essa (2026)/25 7.77 (2735) at Essa (2026)/25 7.77 (2735) at Essa (2026)/25 8.5 (27-24) vs Balva (110)/22 9.5 (5-3) at Missuri (01/82/5 9.5 (6-13) at Missuri (01/82/5 9.5 (6-13) at Missuri (01/82/5 9.5 (6-13) at Missuri (01/82/5 9.5 (7-13) at Missuri (01/82/5	DE					
846 (113) at LSU 0075/25 5 ys LSU 027/25 824 (147) ys Bulyon 10/09/24 5 ys UCA 12/04/24 820 (22) ys Alabama 02/09/25 5 ys UCA 12/04/24 800 (20) 25) ys Badjan 20/09/25 5 ys UCA 12/04/24 30-PLUS FTA 853 (29-34) ys Georgia 01/23/25 1 ys Toy 11/32/4 30-PLUS FTA 853 (29-34) ys Georgia 01/23/25 1 ys Toy 11/32/4 FEWEST FREE THROWS MADE: 4 (4-6) at Issouri 01/8/25 1 ys Georgia 01/23/25 FEWEST FREE THROWS ATTEMPTED: y SUGA 12/17/24 9 (5-9) at Issouri 01/8/25 2 ys Italia 12/03/24 FEWEST FREE THROWS ATTEMPTED: 7 (4-7) ys UCA 12/14/24 9 ys UCA 12/14/24 9 (5-9) at Issouri 01/8/25 3 ys UCA 12/14/24 9 (5-9) at Issouri 01/8/25 3 ys UCA 12/14/24 9 (5-9) at Issouri 01/8/25 3 ys UCA 12/14/24						
824 (4-17) vs Balydor 10/09/24 20-29 FTA 857 (8-2) 857 (8-2) vs Balydor 10/09/24 30-PLUS FTA 853 (0-22) 30-PLUS FTA 853 (0-22) 71 (27-5) vs Borrigio 10/29/25 77 (27-37) vs Missouri 00/29/25 77 (27-37) vs Missouri 00/22/25 8 at freess 20/06/25 7.7 (28-37) vs Missouri 00/24/25 6 (6-13) at femassee 01/04/25 1 7 (4-7) 9 (7-9) 9 (7-9) 9 (7-9) 9 (7-9) 9 (5-9) 9 (7-9) 9 (7-9) 9 (7-9) 9 (7-9) 9 (5-9) 9 (7-9) 9 (7-9) 9 (7-9) 9 (7-9) 9 (7-9) 9 (7-9) 9 (7-9)		.846 (11-13) at LSU 01/15/25	5	vs LSU 02/12/25		
20-29 FTA 857 (28-27) vs Althama 02/08/25 851 (22-27) vs Little Rock II/25/24 801 (22-37) vs Bergin 01/23/25 .771 (27-55) at Texas 02/05/25 .771 (27-55) at Texas 02/05/25 .771 (27-57) at Texas 02/05/25 .772 (7-74) at Texas 02/05/25 </th <td></td> <td></td> <td></td> <td></td>						
800 (20:25) vs Pacific It/l8/24 30-PLUS FTA 853 (29:34) 310-PLUS FTA 853 (29:34) 4 (4:3) at Teanessee 01/04/25 5 (5:9) at Missouri 01/02/25 6 (6:13) at Tennessee 01/04/25 7 (4:7) vs Ligtomb 10/06/24 8 (4:8) at Missouri 01/02/25 9 (7:9) vs UAS 121/42/4 9 (5:9) at Missouri 01/02/25 9 (7:9) vs UAS 121/42/4 9 (5:9) at Missouri 01/02/25 9 (5:9) at Missouri 01/02/25 9 (5:9) at Missouri 01/02/25 9 (5:9) at Missouri 02/12/25 9 (5:9) at Missouri 01/02/25 9 (5:9) at Missouri 01/02/25 9 (5:9) at Missouri 02/12/25	20-29 FTA					
30-PLUS FTA 853 (29-34) vs. Georgia 0//23/25 771 (27-35) at Eeas 20/06/25 757 (28-37) vs. Missouri 02/22/25 MOST BLOCKED SHOTS: 11 vs. Tory 1//3/24 4 (4-3) at Missouri 02/22/25 FEWEST FREE THROWS MADE: 4 (4-4) at Missouri 00//8/25 5 (5-9) at Miami 12/03/24 5 (5-9) at Miami 12/03/24 FEWEST FREE THROWS ATTEMPTED: 7 (4-7) vs. Ligstom MIO6/24 5 (4-8) at Missouri 01/18/25 9 (vs. Ligstom MIO6/24 42 (4-8) at Missouri 01/18/25 9 (vs. Ligstom MIO6/24 42 (4-7) vs. Ligstom MIO6/24 9 (vs. Ligstom MIO6/24 9 (vs. Ligstom MIO6/24 9 vs. Ligstom MIO6/24 9 vs. Ligstom MIO6/24 4 vs. Ligstom MIO6/24 9 vs. Ligstom MIO6/24 4 vs. Ligstom MIO6/24 500 rtil.Missouri 01/18/25 500 <td></td> <td></td> <td>5</td> <td>vs Baylor 11/09/24</td>			5	vs Baylor 11/09/24		
	30-PLUS FTA			MOST BLOCKED SHOTS.		
Image: Second			11			
FEWEST FREE THROWS MADE: 4 (4-3) at Miassouri 01/8/25 5 (5-9) at Miami 12/03/24 6 (6-13) at Tennessee 01/04/25 FEWEST FREE THROWS ATTEMPTED: 7 (4-7) vs Lipscomb 11/06/24 8 (4-8) at Missouri 01/18/25 9 (7-9) vs Ucto 12/14/24 9 (5-9) at Miami 12/03/24 WORST FREE THROW PERCENTAGE: 4 462 (6-13) at Tennessee 01/04/25 500 (7-14) at Miassouri 01/18/25 500 (7-14) at Vanderbilt 03/04/25 500 (7-14) at Vanderbilt 03/04/25 500 (7-14) vs TreeBounds: 40 vs Georgia 01/23/25 500 (7-14) vs Georgia 01/23/25 17 at LSU 02/12/25 18 vs Georgia 01/23/25 13 vs Alabama 02/08/25		./57 (28-37) VS MISSOURI 02/22/25				
4 (4*8) at Missouri 01/18/25 4 (4*7) vs Lipscomb 11/06/24 5 (5*9) at Miami 12/02/24 6 (6*13) at Tennessee 01/04/25 FEWEST FREE THROWS ATTEMPTED: 7 (4*7) vs Lipscomb 11/06/24 8 (4*8) at Missouri 01/18/25 9 (7*9) vs UCA 12/14/24 9 (5*9) at Miami 12/03/24 MOST FREE THROW PERCENTAGE: 462 (6*13) at Tennessee 01/04/25 500 (4*1) vs Lipscomb 11/06/24 MOST FREE THROW PERCENTAGE: 40 vs UMES 11/22/24 MOST TEBOUNDS: 9 vs UMES 11/22/24 MOST REBOUNDS: 40 vs UMES 11/25/24 41 vs UMES 11/25/24 42 at Vanderbit 03/04/25 40 vs Georgia 01/23/25 13 vs IMES 11/25/24 40 vs Georgia 01/23/25 13 vs IMES 11/25/26 14 vs IMES 11/25/27 15 vs Florida 01/11/25 13 vs LWES 11/25/26 14 vs UMES 11/25/27	F	EWEST FREE THROWS MADE:	10	VS VAKIAND 12/30/24		
5 (5-9) at Miami 12(03/24) 6 (613) at Tennessee 01/04/25 7 (47) vs Lipscomb 10/06/24 8 (48) at Missouri 01/18/25 9 (7-9) vs UCA 12/14/24 9 (5-9) at Miami 12/03/24 MORST FREE THROW PERCENTAGE: 462 (6-13) at Tennessee 01/04/25 500 (4-7) vs Little Rock 11/22/24 10 vs UGA 12/14/24 9 (5-9) at Miami 12/03/24 MORST FREE THROW PERCENTAGE: 462 (6-13) at Tennessee 01/04/25 500 (7-14) vs Itomisouri 01/18/25 500 (7-14) vs Itomisouri 01/23/25 MOST FREEOUNDS: 40 vs Georgia 01/23/25 MOST OFFENSIVE REBOUNDS: 13 vs Italiam 02/08/25 13 vs Italiam 02/08/25 MOST OFFENSIVE RE	4 (4-8)	at Missouri 01/18/25		FEWEST BLOCKED SHOTS:		
6 (6:13) at Tennessee 01/04/25 7 (4'1) vs Lipscomb 11/06/24 8 (4'8) at Missouri 01/18/25 9 (7'9) vs Little Rock 11/22/24 9 (5'9) at Miami 12/03/24 MOST TEREE THROW PERCENTAGE: 4/62 (6'13) at Tennessee 01/04/25 500 (7'4) vs Little Rock 11/22/24 MOST TEREOUNDS: 4/62 (6'13) at Tennessee 01/04/25 500 (7'4) at Missouri 01/18/25 500 (7'4) at Wessee 01/04/25 6 vs Dewiss 01/06/25 8 7 at Kentucky 02/01/25 8 vs LSU 02/12/25 9 vs UMES 11/25/24				vs Georgia 01/23/25		
FEWEST FREE THROWS ATTEMPTED: 2 at Miami 12/03/24 7 (4-7) vs Lipscomb 11/06/24 2 vs Illinois 11/28/24 8 (4-8) at Missouri 01/18/25 9 (5-9) at Miami 12/03/24 9 (5-9) at Miami 12/03/24 MOST TURNOVERS: 9 462 (6-13) at Tennessee 01/04/25 16 vs Missouri 01/18/25 500 (7-14) at Auburn 02/19/25 17 at Texas A&M 02/15/25 500 (7-14) at Auburn 02/19/25 6 vs UMES 11/25/24 500 (7-14) vs Kat Tuznovers: 4 vs UMES 11/25/24 7 at Kentucky 02/01/25 8 vs LSU 02/12/25 8 vs LSU 02/12/25 8 vs Florida 01/11/25 13 vs Georgia 01/23/25 vs Florida 01/11/25 8 vs Florida 01/11/25 13 vs INGENTUCS/26 vs UMES 11/25/24 vs Florida 01/11/25 1 30 vs UMES 11/25/24 vs Florida 01/11/25 1 1 31 vs INOST DEFENSIVE REBOUNDS: <t< th=""><td></td><td></td><td></td><td></td></t<>						
7 (4-7) vs Lipscomb 11/06/24 8 (4-8) at Missouri 01/18/25 9 (7-9) vs Little Rock 11/22/24 9 (5-9) at Miami 12/03/24 WORST FREE THROW PERCENTAGE:		FOT FREE TURAWA ATTEMPTER.	2	at Miami 12/03/24		
8 (4-8) at Missouri 01/18/25 9 (7-9) vs UCA 12/14/24 9 (5-9) at Miami 12/03/24 WORST FREE THROW PERCENTAGE: .462 (6-13) at Tennessee 01/04/25 .500 (7-14) at Auburn 02/19/25 .500 (7-14) at Auburn 02/19/25 .500 (7-14) vs Troy 11/13/24 MOST REBOUNDS: 4 vs UMES 11/25/24 49 vs UMES 11/25/24 47 vs NC A&T 12/21/24 49 vs UMES 11/25/24 47 vs RC A&T 12/21/24 47 vs RC A&T 12/21/24 42 at Mana 02/08/25 40 vs Georgia 01/23/25 8 vs Florida 01/11/25 13 vs Alabama 02/08/25 30 at Vanderbilt 03/04/25 30 at Exus 02/05/25 32 vs LSU 02/12/25 33 at Texas 02/05/25 30 at Udatrolit 03/04/25 30 at Udatrolit 03/04/25 30 at Exus 02/05/25 30 at Texas 02/05/25 30 at Texas 02/05/25 30 at Exus 02/02/25 <td></td> <td></td> <td>2</td> <td>vs Illinois 11/28/24</td>			2	vs Illinois 11/28/24		
9 (7-9) vs UCA12/14/24 9 (5-9) at Miami 12/03/24 WORST FREE THROW PERCENTAGE: .462 (6-13) at Tennessee 0/10/4/25 .500 (7-14) at Auburn 02/19/25 .500 (7-14) at Auburn 02/19/25 .500 (7-14) vs Troy 11/13/24 FEWEST TURNOVERS: 4 vs UMES 11/25/24 47 vs Troy 11/13/24 MOST REBOUNDS: 49 vs UMES 11/25/24 47 vs NC A&T 12/21/24 42 at Vanderbilt 03/04/25 40 vs Georgia 01/23/25 MOST DEFENSIVE REBOUNDS: 18 vs Georgia 01/23/25 MOST DEFENSIVE REBOUNDS: 13 vs Alabama 02/08/25 30 at Vanderbilt 03/04/25 30 at Vanderbilt 03/04/25 30 at Vanderbilt 03/04/25 30 vs Little Rock 11/22/24 FEWEST REBOUNDS: FEWEST REBOUNDS:	8 (4-8)	at Missouri 01/18/25		MOST TURNOVERS:		
WORST FREE THROW PERCENTAGE: 462 (6-13) at Tennessee 01/04/25 500 (7-14) at A tuburn 02/19/25 40 vs UMES 11/25/24 42 at Vanderbilt 03/04/25 40 vs Georgia 01/23/25 17 at LSU 01/15/25 13 vs Alabama 02/08/25 13 vs LUC 2/24 40 vs UORST 11/25/24 41 vs UORST 11/25/25 13 vs Alabama 02/08/25 13 vs LUC 2/25 30 at Vanderbilt 03/04/25 30 vs Little Rock 11/22/24 FEWEST REBOUNDS: FEWEST REBOUNDS:				vs Little Rock 11/22/24		
WORST FREE THROW PERCENTAGE: .462 (6-13) at Tennessee 01/04/25 .500 (7-14) at Auburn 02/19/25 .500 (7-14) at Auburn 02/19/25 .500 (7-14) vs Troy 11/13/24 MOST REBOUNDS: 4 vs UMES 11/25/24 6 vs OLe Miss 01/08/25 6 vs OLe Miss 01/08/25 6 vs NC A&T 12/21/24 7 at Kentucky 02/01/25 8 vs LSU 02/12/25 40 vs Georgia 01/23/25 15 vs Georgia 01/23/25 15 vs Alabama 02/08/25 15 vs Alabama 02/08/25 13 vs Little Resounds: 40 vs UMES 11/25/24 13 vs Alabama 02/08/25 14 vs UMES 11/25/24 13 vs Little Rock 11/22/24 40 vs UMES 11/25/24 33 at Texas 02/05/25 32 vs Little Rock 11/22/24 FEWEST REBOUNDS: 40 vs Little Rock 11/22/24 FEWEST REBOUNDS:						
500 (4-8) at Missouri 01/18/25 500 (7-14) at Auburn 02/19/25 500 (7-14) vs Troy 11/13/24 MOST REBOUNDS: 4 vs UMES 11/25/24 47 vs NC A&T 12/21/24 47 vs CAST 12/21/24 42 at Vanderbit 03/04/25 40 vs Georgia 01/23/25 MOST OFFENSIVE REBOUNDS: 18 vs Georgia 01/23/25 MOST DEFENSIVE REBOUNDS: 13 vs Alabama 02/08/25 MOST DEFENSIVE REBOUNDS: 40 vs UMES 11/25/24 33 at Texas 02/05/25 32 vs LSU 02/12/25 33 at Vanderbit 03/04/25 30 vs Little Rock 11/22/24 FEWEST REBOUNDS:	WOF					
500 (7-14) at Auburn 02/19/25 4 VS 00MCS 11/23/24 500 (7-14) vs Troy 11/13/24 6 vs 01e Niss 01/08/25 6 vs 01e Niss 01/08/25 6 vs 01e Niss 01/08/25 6 vs 01e Niss 01/08/25 6 vs 01e Niss 01/08/25 7 at Kentucky 02/01/25 8 vs LSU 02/12/25 47 vs NC A&T 12/21/24 7 at Kentucky 02/01/25 40 vs Georgia 01/23/25 8 vs Florida 01/11/25 40 vs Georgia 01/23/25 8 vs Florida 01/11/25 18 vs Georgia 01/23/25 17 at LSU 01/15/25 13 vs Alabama 02/08/25 13 vs Suber Ni/25/24 33 at Texas 02/05/25 2 2 30 vs Little Rock 11/22/24 10 FEWEST REBOUNDS:						
500 (7-14) vs Troy 11/13/24 0 vs Not ART 12/21/24 6 vs NC ART 12/21/24 7 at Kentucky 02/01/25 49 vs UMES 11/25/24 7 at Kentucky 02/01/25 47 vs NC ART 12/21/24 7 at Kentucky 02/01/25 42 at Vanderbilt 03/04/25 8 vs ISU 02/12/25 40 vs Georgia 01/23/25 8 vs Florida 01/11/25 18 vs Georgia 01/23/25 15 vs Florida 01/11/25 15 vs Florida 01/11/25 13 vs Alabama 02/08/25 MOST DEFENSIVE REBOUNDS: 40 vs UMES 11/25/25 15 13 vs Alabama 02/08/25 14 MOST DEFENSIVE REBOUNDS: 40 vs UMES 11/25/24 3 33 at Texas 02/05/25 32 30 vs Little Rock 11/22/24 14 FEWEST REBOUNDS: FEWEST REBOUNDS:	.500 (7-14)	at Auburn 02/19/25				
MOST REBOUNDS: 8 vs LSU 02/12/25 49 vs UMES 11/25/24 8 vs Florida 01/11/25 47 vs NC A&T 12/21/24 8 vs Florida 01/11/25 42 at Vanderbilt 03/04/25 8 vs Florida 01/11/25 40 vs Georgia 01/23/25 8 vs Florida 01/11/25 18 vs Georgia 01/23/25 9	.500 (7-14)	vs Troy 11/13/24	6	vs NC A&T 12/21/24		
49 vs UMES 11/25/24 8 vs Florida 01/11/25 47 vs NC A&T 12/21/24 42 at Vanderbitt 03/04/25 40 vs Georgia 01/23/25 9 MOST OFFENSIVE REBOUNDS: 18 vs Georgia 01/23/25 17 at LSU 01/15/25 15 vs Florida 01/11/25 13 vs Alabama 02/08/25 MOST DEFENSIVE REBOUNDS: 40 vs UMES 11/25/24 33 at Texas 02/05/25 32 vs LSU 02/12/25 30 at Vanderbitt 03/04/25 30 vs Little Rock 11/22/24						
42 at Vanderbilt 03/04/25 40 vs Georgia 01/23/25 MOST OFFENSIVE REBOUNDS: 18 vs Georgia 01/23/25 17 at LSU 01/15/25 15 vs Florida 01/11/25 13 vs Alabama 02/08/25 MOST DEFENSIVE REBOUNDS: 40 vs UMES 11/25/24 33 at Texas 02/05/25 32 vs LSU 02/12/25 30 at Vanderbilt 03/04/25 30 vs Little Rock 11/22/24	49	vs UMES 11/25/24				
40 vs Georgia 01/23/25 MOST OFFENSIVE REBOUNDS: 18 vs Georgia 01/23/25 17 at LSU 01/15/25 15 vs Florida 01/11/25 13 vs Alabama 02/08/25 MOST DEFENSIVE REBOUNDS: 40 vs UMES 11/25/24 33 at Texas 02/05/25 32 vs LSU 02/12/25 30 at Vanderbilt 03/04/25 30 vs Little Rock 11/22/24 FEWEST REBOUNDS:						
MOST OFFENSIVE REBOUNDS: 18 vs Georgia 01/23/25 17 at LSU 01/15/25 15 vs Florida 01/11/25 13 vs Alabama 02/08/25 MOST DEFENSIVE REBOUNDS: 40 vs UMES 11/25/24 33 at Texas 02/05/25 32 vs LSU 02/12/25 30 at Vanderbilt 03/04/25 30 vs Little Rock 11/22/24 FEWEST REBOUNDS:						
18 vs Georgia 01/23/25 17 at LSU 01/15/25 15 vs Florida 01/11/25 13 vs Alabama 02/08/25 MOST DEFENSIVE REBOUNDS: 40 vs UMES 11/25/24 33 at Texas 02/05/25 32 vs LSU 02/12/25 30 at Vanderbilt 03/04/25 30 vs Little Rock 11/22/24		· · · · · · · · · · · · · · · · · · ·				
17 at LSU 0/15/25 15 vs Florida 01/11/25 13 vs Alabama 02/08/25 MOST DEFENSIVE REBOUNDS: 40 vs UMES 11/25/24 33 at Texas 02/05/25 32 vs LSU 02/12/25 30 at Vanderbilt 03/04/25 30 vs Little Rock 11/22/24						
15 vs Florida 01/11/25 13 vs Alabama 02/08/25 MOST DEFENSIVE REBOUNDS: 40 vs UMES 11/25/24 33 at Texas 02/05/25 32 vs LSU 02/12/25 30 at Vanderbilt 03/04/25 30 vs Little Rock 11/22/24						
MOST DEFENSIVE REBOUNDS: 40 vs UMES 11/25/24 33 at Texas 02/05/25 32 vs LSU 02/12/25 30 at Vanderbilt 03/04/25 30 vs Little Rock 11/22/24	15	vs Florida 01/11/25				
40 vs UMES 11/25/24 33 at Texas 02/05/25 32 vs LSU 02/12/25 30 at Vanderbilt 03/04/25 30 vs Little Rock 11/22/24	13	vs AidDaMa U2/U8/25				
40 vs UMES 11/25/24 33 at Texas 02/05/25 32 vs LSU 02/12/25 30 at Vanderbilt 03/04/25 30 vs Little Rock 11/22/24	M	AOST DEFENSIVE REBOUNDS:				
32 vs LSU 02/12/25 30 at Vanderbilt 03/04/25 30 vs Little Rock 11/22/24	40	vs UMES 11/25/24				
30 at Vanderbilt 03/04/25 30 vs Little Rock 11/22/24 FEWEST REBOUNDS:						
FEWEST REBOUNDS:	30	at Vanderbilt 03/04/25				
	30	vs Little Rock 11/22/24				
		FFWFST RFROUNDS.				
		vs Missouri 02/22/25				
29 at Auburn 02/19/25 29 vs Oklahoma 01/25/25						
29 at Tennessee 01/04/25						
			-			

OPPONE	NT	PLAYER GAME HIGHS • CAL	ERA:
POINTS	39	Tre Johnson vs Texas 02/26/25	
PUINTS	39 35	Collin Murray-Boyles at South Carolina 03/01,	/25
	29	Chaz Lanier at Tennessee 01/04/25	25
	27	Cam Carter at LSU 01/15/25	
	25	Tre Johnson at Texas 02/05/25	
FG Made	14	Tre Johnson vs Texas 02/26/25	(14-28)
i o mado	12	Collin Murray-Boyles at South Caro 03/01/25	(12-16)
	10	Chaz Lanier at Tennessee 01/04/25	(10-20)
	9	Amari Williams at Kentucky 02/01/25	(9-13)
	9	Tuburu Naivalurua vs Oakland 12/30/214	(9-15)
	9	Nijel Pack at Miami 12/03/24	(9-16)
FG ATT	28	Tre Johnson vs Texas 02/26/25	(14-28)
	28	Ryan Forrest vs NC A&T 12/21/24	(9-28)
	21	Landon Glasper vs NC A&T 12/21/24	(7-21)
	22	Tre Johnson at Texas 02/05/25	(6-22)
	20	Chaz Lanier at Tennessee 01/04/25	(10-20)
3PT Made	7	Tre Johnson vs Texas 02/26/25	(7-11)
	6	Tomislav Ivisic vs Illinois 11/28/24	(6-9)
	5	Chaz Lanier at Tennessee 01/04/25	(5-9)
3PT ATT	11	Tre Johnson vs Texas 02/26/25	(7-11)
	11	Landon Glasper vs NC A&T 12/21/24	(2-11)
	9	Tre Johnson at Texas 02/05/25	(3-9)
	9	Walter Clayton Jr. vs Florida 01/11/25	(2-9)
	9	Chaz Lanier at Tennessee 01/04/25	(5-9)
	9	Marcus Millender vs UTSA 12/07/24	(3-9)
	9	Tomislav Ivisic vs Illinois 11/28/24	(6-9)
	9	Elias Ralph vs Pacific 11/18/24	(1-9)
FT Made	11	Collin Murray-Boyles at South Caro 03/01/25	(11-12)
	10	Tre Johnson at Texas 02/05/25	(10-12)
	10	Cam Carter at LSU 01/15/25	(10-10)
	8	Asa Newell vs Georgia 01/23/25	(8-9)
FT ATT	12	Collin Murray-Boyles at South Carol 03/01/25	(11-12)
	12	Tre Johnson at Texas 02/05/25	(10-12)
	10	Cam Carter at LSU 01/15/25	(10-10)
	10	Ante Beljan vs Little Rock 11/22/24	(6-10)
REBOUNDS	18	Igor Milicic Jr. at Tennessee 01/04/25	
	13	Johni Broom at Auburn 02/19/25	-
	13	Arthur Kaluma Tre Johnson at Texas 02/05/2	5
	12 12	Johnathan Lawson vs Little Rock 11/22/24 Norchad Omier vs Baylor 11/09/24	
		,	
OFF REB	6	Igor Milicic Jr. at Tennessee 01/04/25	
	4 4	Kadin Shedrick at Texas 02/05/25 Asa Newell vs Georgia 01/23/25	
	4	Thomas Haugh vs Florida 01/11/25	
	4	Sam Alexis vs Florida 01/11/25	
	4	Camian Shell vs NC A&T 12/21/24	
	4	Elias Ralph vs Pacific 11/18/24	
	4	Jackson Fields vs Troy 11/13/24	
DEF REB	12	Igor Milicic Jr. at Tennessee 01/04/25	
	10	Arthur Kaluma at Texas 02/05/25	
	10	Daimion Collins at LSU 01/15/25	
	10	Tomislav Ivisic vs Illinois 11/28/24	
ASSISTS	9	Wade Taylor IV at Texas A&M 02/15/25	
	ģ	Danny Wolf vs Michigan 12/10/24	
	7	A.J. Hoggard at Vanderbilt 03/04/25	
	7	Zakai Zeigler at Tennessee 01/04/25	
	6	Jaylen Murray vs Ole Miss 01/08/25	
	6	Nijel Pack at Miami 12/03/24	
	6	Kylan Boswell vs Illinois 11/28/24	
	6	Tayton Conerway vs Troy 11/13/24	
TURNOVERS	7	Lamar Washington vs Pacific 11/18/24	
	7	Marcus Rigsby Jr. vs Troy 11/13/24	
	6	Mark Sears vs Alabama 02/08/25	
	6	Isaiah Lewis vs Little Rock 11/22/24	
	6	Victor Baldes vs Troy 11/13/24	
BLK SHOTS	4	Daimion Collins at LSU 01/15/25	
	4	Mo Njie vs UTSA 12/07/24	
	3	Corey Chest at LSU 01/15/25	
	3	Alex Condon vs Florida 01/11/25	
	3	Tomislav Ivisic vs Illinois 11/28/24	
STEALS	4	Collin Murray-Boyles at South Carolina 03/01	25
	4	Miles Kelly at Auburn 02/19/25	
	4	Zhuric Phelps at Texas A&M 02/15/25	
	4	Caleb Grill at Missouri 01/18/25 LAST Derek Fountain at LSU 01/15/25	
~ /	10x)		

UPPUNE	ENT TEAM HIGHS/LOWS • CA	L LNA. 2	(2-17)	vs Oakland 12/30/214
	MOST POINTS:	3	(3-19)	vs Troy 11/13/24
90 87	vs Illinois 11/28/24 vs Michigan 12/10/24	L, 77-90 4 W, 89-87 4	(4-24) (4-22)	at Auburn 02/19/25 vs NC A&T 12/21/24
85	vs Missouri 02/22/25	W, 92-854	(4-26)	vs UMES 11/25/24
84	vs Alabama 02/08/25	L, 81-85		
83	at Missouri 01/18/25	L, 65-83		WEST 3-POINTERS ATTEMPTED
	FEWEST POINTS:	14	(5-14) (5-14)	at South Carolina 03/01/25 vs Georgia 01/23/25
35	vs UMES 11/25/24	W, 109-35 17	(2-17)	vs Oakland 12/30/214
49	vs Troy 11/13/24	W, 65-49 <u>18</u>	(8-18)	vs Michigan 12/10/24
57 58	vs UCA 12/14/24 vs LSU 02/12/25	W, 82-57 W, 70-58		
50	V3 L30 0L7 L7 L3	.111	(2-17)	VORST 3-POINT PERCENTAGE: vs 0akland 12/30/214
	MOST FIELD GOALS MADE:	.154	(4-26)	vs UMES 11/25/24
34 (34-6		.158	(3-19)	vs Troy 11/13/24
34 (34-5 30 (30-7		.167 .182	(4-24) (4-22)	at Auburn 02/19/25 vs NC A&T 12/21/24
30 (30-6		.102	(4 22)	V3 NC Aut 12/21/24
30 (30-6	2) at Kentucky 02/01/25			MOST FREE THROWS MADE:
30 (30-5	7) vs Illinois 11/28/24	26	(26-28)	at LSU 01/15/25
		20 20	(20-27)	at Texas 02/05/25
75 (27-75	MOST FIELD GOALS ATTEMPTED 5) vs NC A&T 12/21/24	20	(20-29) (21-27)	vs Georgia 01/23/25 at Vanderbilt 03/04/25
71 (30-7		18	(18-28)	vs Ole Miss 01/08/25
68 (30-6	8) vs Missouri 02/22/25			
69 (27-6	9) at Tennessee 01/04/25			ST FREE THROWS ATTEMPTED
			(20-29)	vs Georgia 01/23/25
0-49 FGA	BEST FIELD GOAL PERCENTAGE .435 (20-46) vs Georgia 01/23/25	28 28	(26-28) (18-23)	at LSU 01/15/25 vs Ole Miss 01/08/25
J-49 FGA D-PLUS FGA		20	(21-27)	at Vanderbilt 03/04/25
	.520 (30-57) vs Illinois 11/28/24	27	(20-27)	at Texas 02/05/25
0-PLUS FGA				
	.484 (30-62) at Kentucky 02/01/25 .483 (29-60) at Miami 12/03/24	10.10.5		ST FREE THROW PERCENTAGE:
	.460 (29-63) at Missouri 01/18/25	10-19 F	IA	.923 (12-13) vs Texas 02/26/25 .923 (12-13) vs Pacific 11/18/24
				.800 (12-15) at Tennessee 01/04/25
	FEWEST FIELD GOALS MADE:			.778 (14-18) vs UCA 12/21/24
14 (14-61 18 (18-54		20-29	FIA	.929 (26-28) at LSU 01/15/25 .810 (17-21) at South Carolina 03/01
20 (20-4				.800 (16-20) vs Oklahoma 01/25/25
21 (21-51) vs Oklahoma 01/25/25	<u>30 PLL</u>	JS FTA	
21 (21-55	5) vs Troy 11/13/24		_	
5	EWEST FIELD GOALS ATTEMPTE	D: 3		EWEST FREE THROWS MADE: vs LSU 02/12/25
46 (20-4		D: 3 3	(3-6) (3-8)	vs LSU 02/12/25 vs UMES 11/25/24
50 (23-5		4	(4-7)	vs Troy 11/13/24
51 (21-51		5	(5-5)	vs UTSA 12/07/24
53 (25-5	3) at South Carolina 03/01/25		EEW	EST FREE THROWS ATTEMPTE
V	VORST FIELD GOAL PERCENTAG	5	(5-5)	vs UTSA 12/07/24
230 (14-61		6	(3-6)	vs LSU 02/12/25
333 (18/54	4) vs UCA 12/14/24	7	(4-7)	vs Troy 11/13/24
344 (22-6		8 8	(6-8) (3-8)	at Miami 12/03/24 vs UMES 11/25/24
360 (27-75 379 (22-5		0	(3-0)	VS UMES 11/25/24
517 (EE 5			WO	RST FREE THROW PERCENTAGE
	MOST 3-POINTERS MADE:	.375	(3-8)	vs UMES 11/25/24
15 (15-31) vs Illinois 11/28/24	.500	(3-6)	vs LSU 02/12/25
12 (12-35		.529 .571	(9-17) (4-7)	vs NC A&T 12/21/24 vs Troy 11/13/24
12 (12-36 11 (11-23		.311	(1)	v3 110y 11/13/24
20				MOST REBOUNDS:
	MOST 3-POINTERS ATTEMPTED			at Tennessee 01/04/25
36 (12-36	5) vs Missouri 02/22/25	49		vs Florida 01/11/25
35 (12-35		42 41		at Auburn 02/19/25 at Texas 02/05/25
31 (15-31 29 (9-29		41		vs NC A&T 12/21/24
_, () [)	, at mann 1900/21			
	BEST 3-POINT PERCENTAGE:		N	MOST OFFENSIVE REBOUNDS:
		24		at Tennessee 01/04/25
)-19 3PTA	.444 (8-18) vs Michigan 12/10/24			vs Missouri 02/22/25 vs NC A&T 12/21/24
	.333 (9-27) vs Lipscomb 11/06/24	17 17		
	.333 (9-27) vs Lipscomb 11/06/24 .478 (11-23) at Missouri 01/18/25	17 17 16		vs Florida 01/11/25
	.333 (9-27) vs Lipscomb 11/06/24 .478 (11-23) at Missouri 01/18/25 .435 (10-23) at Kentucky 02/01/25 .400 (10-25) at Vanderbilt 03/04/2	17 16		
	.333 (9-27) vs Lipscomb 11/06/24 .478 (11-23) at Missouri 01/18/25 .435 (10-23) at Kentucky 02/01/25 .400 (10-25) at Vanderbilt 03/04/2 .391 (9-23) vs Ole Miss 01/08/25	17 16	ŀ	vs Florida 01/11/25 MOST DEFENSIVE REBOUNDS:
0-29 3PTA	.333 (9-27) vs Lipscomb 11/06/24 .478 (11-23) at Missouri 01/18/25 .435 (10-23) at Kentucky 02/01/25 .400 (10-25) at Vanderbilt 03/04/2 .391 (9-23) vs Ole Miss 01/08/25 .385 (10-26) at Tennessee 01/04/23	17 16 5 33	N	vs Florida 01/11/25 MOST DEFENSIVE REBOUNDS: vs Florida 01/11/25
0-29 3PTA	.333 (9-27) vs Lipscomb 11/06/24 .478 (11-23) at Missouri 01/18/25 .435 (10-23) at Kentucky 02/01/25 .400 (10-25) at Vanderbilt 03/04/2 .319 (9-23) vs Ole Miss 01/08/25 .365 (10-26) at Tennessee 01/04/2! A .484 (15-31) vs Illinois 11/28/24	17 16 5 33 30	N	vs Florida 01/11/25 MOST DEFENSIVE REBOUNDS: vs Florida 01/11/25 at South Carolina 03/01/25
0-29 3PTA	.333 (9-27) vs Lipscomb 11/06/24 .478 (11-23) at Missouri 01/18/25 .435 (10-23) at Kentucky 02/01/25 .400 (10-25) at Vanderbilt 03/04/2 .391 (9-23) vs Ole Miss 01/08/25 .385 (10-26) at Tennessee 01/04/23	5 5 33 30 30	N	vs Florida 01/11/25 MOST DEFENSIVE REBOUNDS: vs Florida 01/11/25 at South Carolina 03/01/25 vs Ole Miss 01/08/25
0-29 3PTA	.333 (9-27) vs Lipscomb 11/06/24 .478 (11-23) at Missouri 01/18/25 .435 (10-23) at Kentucky 02/01/25 .400 (10-25) at Vanderbilt 03/04/2 .391 (9-23) vs Ole Miss 01/08/25 .385 (10-26) at Tennessee 01/08/25/2 A .484 (15-31) vs Illinois 11/28/24 .343 (12-35) vs Pacific 11/18/24	17 16 5 33 30	N	vs Florida 01/11/25 MOST DEFENSIVE REBOUNDS: vs Florida 01/11/25 at South Carolina 03/01/25
0-29 3PTA	.333 (9-27) vs Lipscomb 11/06/24 .478 (11-23) at Missouri 01/18/25 .435 (10-23) at Kentucky 02/01/25 .400 (10-25) at Vanderbilt 03/04/2 .391 (9-23) vs Ole Miss 01/08/25 .385 (10-26) at Tennessee 01/08/25/2 A .484 (15-31) vs Illinois 11/28/24 .343 (12-35) vs Pacific 11/18/24	17 16 5 33 30 30 29	N	vs Florida 01/11/25 MOST DEFENSIVE REBOUNDS: vs Florida 01/11/25 at South Carolina 03/01/25 vs Ole Miss 01/08/25 vs Texas 02/26/25 at Auburn 02/19/25
)-19 3PTA 0-29 3PTA 0-PLUS 2PT,	.333 (9-27) vs Lipscomb 11/06/24 .478 (11-23) at Missouri 01/18/25 .435 (10-23) at Kentucky 02/01/25 .400 (10-25) at Vanderbilt 03/04/2 .391 (9-23) vs Ole Miss 01/08/25 .385 (10-26) at Tennessee 01/08/25/2 A .484 (15-31) vs Illinois 11/28/24 .343 (12-35) vs Pacific 11/18/24	17 16 5 33 30 30 29 29	ł	vs Florida 01/11/25 MOST DEFENSIVE REBOUNDS: vs Florida 01/11/25 at South Carolina 03/01/25 vs 01e Miss 01/08/25 vs Texas 02/26/25 at Auburn 02/19/25 FEWEST REBOUNDS:
0-29 3PTA	.333 (9-27) vs Lipscomb 11/06/24 .478 (11-23) at Missouri 01/18/25 .435 (10-23) at Kentucky 02/01/25 .400 (10-25) at Vanderbilt 03/04/2 .391 (9-23) vs Ole Miss 01/08/25 .385 (10-26) at Tennessee 01/08/25/2 A .484 (15-31) vs Illinois 11/28/24 .343 (12-35) vs Pacific 11/18/24	17 16 5 33 30 29 29 29 29	Ņ	vs Florida 01/11/25 MOST DEFENSIVE REBOUNDS: vs Florida 01/11/25 at South Carolina 03/01/25 vs Ole Miss 01/08/25 vs Texas 02/26/25 at Auburn 02/19/25 FEWEST REBOUNDS: vs UCA 12/14/24
0-29 3PTA	.333 (9-27) vs Lipscomb 11/06/24 .478 (11-23) at Missouri 01/18/25 .435 (10-23) at Kentucky 02/01/25 .400 (10-25) at Vanderbilt 03/04/2 .391 (9-23) vs Ole Miss 01/08/25 .385 (10-26) at Tennessee 01/08/25/2 A .484 (15-31) vs Illinois 11/28/24 .343 (12-35) vs Pacific 11/18/24	17 16 5 33 30 30 29 29	M	vs Florida 01/11/25 MOST DEFENSIVE REBOUNDS: vs Florida 01/11/25 at South Carolina 03/01/25 vs 01e Miss 01/08/25 vs Texas 02/26/25 at Auburn 02/19/25 FEWEST REBOUNDS:

4 5		vs UTSA 12/07/24 at South Carolina 03/01/25	
э 5		vs Lipscomb 11/06/24	
6		vs Ole Miss 01/08/25	
6 6		vs UCA 12/14/24 vs Illinois 11/28/24	
	F	EWEST DEFENSIVE REB	·INDS·
16		vs UCA 12/14/24	UUND3.
17 18		vs Oakland 12/30/214 vs Missouri 02/22/25	
18		vs WISSOUT 02/22 vs UTSA 12/07/24	
		MOST ASSISTS:	
20		at Missouri 01/18/25	
18 18		at Tennessee 01/04/25 vs Michigan 12/10/24	
17		vs Texas 02/26/25	
17		vs Alabama 02/08/25	
3		FEWEST ASSISTS: vs UMES 11/25/24	
7		vs Georgia 01/23/25	
7 7		vs NC A&T 12/21/24 vs UTSA 12/07/24	
1		VS 013A 12/01/24	
11		MOST STEALS: at Texas A&M 02/15/25	
10		at Vanderbilt 03/04/25	
10		at Missouri 01/18/25	
10 10		at Tennessee 01/04/25 vs Pacific 11/18/24	
		FEWEST STEALS:	
2		at Kentucky 02/01/25	
3 4		at Miami 12/03/24 vs Texas 02/26/25	
4		vs Florida 01/11/25	
4		vs UMES 11/25/24	
11		MOST BLOCKED SHO at LSU 01/15/25	TS:
7		vs Florida 01/11/25	
5		vs Troy 11/13/24	
0		FEWEST BLOCKED SH	OTS:
0 0		at Missouri 01/18/25 vs Pacific 11/18/24	
1	(10x)	LAST at South Carolina 03/01/2	5
		MOST TURNOVERS	•
24 19		vs Troy 11/13/24 vs UMES 11/25/24	
19		vs Little Rock 11/22/24	
19		vs Lipscomb 11/06/24	
F		FEWEST TURNOVER	S:
5 8		vs Ole Miss 01/08/25 vs NC A&T 12/21/24	
8		vs Baylor 11/09/24	
9	(4x)	LAST vs LSU 02/12/25	

JOHNELL DAVIS

6-4, 205, G, Grad. Sr. || Gary, Ind. || 21st Century Charter HS || Florida Atlantic

First Name is Pronounced: john-ELL ... Known as "Nelly" ... Graduated from FAU in the summer of 2024 with a
degree in Business ... Is pursuing a second undergraduate degree in Arts & Sciences at Arkansas ... Son of John and
Lucresia Davis ... Older siblings: Sister Jaunesia ... Brothers Jonathan and Jeffrey.

- 2024 NABC All-District 24 first team || 2024 AAC co-Player of the Year || 2024 All-AAC first team || 2023 NABC All-District 17 first team || 2023 Conference USA Sixth Player of the Year || 2023 All-C-USA first team || 2023 C-USA All-Tournament Team
- · Slowed in the preseason and later missed two games (NC A&T & Oakland) with a wrist injury.
- LAST 12 GAMES ... 28 Steals (2.3 avg) ... LAST 11 GAMES ... 15.0 ppg

2024-25 HIGHLIGHTS

• UMES: Was 4-of-7 from deep for 16 points ... Added five rebounds, four assists and two steals ... • vs ILLINOIS: Dished out a season-high six assists (6 of the team's 12 for the game) ... • at MIAMI: Tied for the team lead with five rebounds and two steals ... Sank 3-of-6 from deep and scored 11 of his 12 points in the second half in the come-from-behind win ... • vs UTSA: Once again had a strong second half to help the Hogs in the come-from-behind win ... Scored 13 points, 10 in the second half ... Was 4-of-5 from the field (2-of-3 3PT) in the period ... • vs MICHIGAN: Only scored six points (2-of-8 FG: 1-of-4 3PT) with four rebounds but made a big defensive play inside the final three seconds to help preserve the win as he tipped away a pass to a player at the basket to force a last-second shot, turn-around jumper at the free throw line ... • OLE MISS: Had 15 points, making three 3-pointers and going 4-of-4 from the line ... • GEORGIA: Had a then season-high three steals, including one with the game tied and 53 seconds left Added nine points and two assists ... • OKLAHOMA: For the first time this season, led the team in scoring (18 points) as had then season-highs in free throws made and attempted (5-of-6) ... Had a season-high four steals ... • at KENTUCKY: Scored 18 points (7-of-14 FG / 3-of-6 3PT) ... Started the game draining a 3-point from the top of the key to set the tone ... Scored 12 of his 18 in the first half ... Tied his season-high with six assists, adding five rebounds and two steals ... • at TEXAS: Led the team with a season-high 24 points (his first 20-point game of the season) ... Tied season highs with field goals made (7), 3-pointers made (4) and steals while making six free throws and playing a season-high 39:25 (played all 20 minutes of the 2nd half) ... Made some key plays in the win ... FIRST to start the seoond half, made two 3-pointers, made two free throws and had an assist as Arkansas opened with a 10-0 and 21-point lead ... SECOND with 4 minutes left and Arkansas leading by eight, Davis drained a 3-pointer ... THIRD with 50 seconds left and Arkansas clinging to a 5-point lead, Davis made two free throws ... FOURTH with 3 seconds left and Arkansas leading by five, Davis got his fourth steal and Arkansas went back up seven after two D.J. Wagner free throws ... • LSU: Played a game-high 36:03 and was a team-best +16 in the 12-point win ... Scored 11 points and tied his SEC-best with three steals ... • MISSOURI: Scored 18 points and led the team in both steals (4) and assists (4) ... His four steals tied his season and SEC highs ... Played all 20 minutes of the second half ... • TEXAS: Had 14 points thanks to season highs in free throws (7) and free throw attempts (8), specifically, he was 4-of-4 at the line in overtime ... • at VANDERBILT: Led the team with 21 points, including 15 in the first half.

				J	DHN	ELL	DAV	IS a	2024	-25	GA	ME S	17.	ſS										
Opponent	Date	GS	Min	FG	FGA	Pct	3FG	3A	Pct	FT	FTA	Pct	0	D	Tot	Avg	PF	FO	A	TO	Blk	Stl	Pts	Avq
LIPSCOMB	11/06/24	*	36	7	12	.583	1	4	.250	0	0	.000	1	5	6	6.Ó	0	0	1	2	1	1	15	15.0
vs Baylor	11/09/24	*	22	2	9	.222	0	5	.000	4	4	1.000	2	1	3	4.5	3	0	1	1	0	0	8	11.5
TROY	11/13/24	*	32	3	9	.333	1	4	.250	0	0	.000	1	4	5	4.7	3	0	0	1	0	0	7	10.0
PACIFIC	11/18/24	*	33	3	5	.600	2	3	.667	0	0	.000	0	6	6	5.0	3	0	1	3	0	0	8	9.5
LITTLE ROCK	11/22/24	*	31	1	5	.200	0	3	.000	0	0	.000	1	2	3	4.6	2	0	2	2	0	2	2	8.0
UMES	11/25/24	*	26	5	8	.625	4	7	.571	2	2	1.000	0	6	6	4.8	0	0	4	1	0	2	16	9.3
vs Illinois	11/28/24	*	32	1	3	.333	1	2	.500	0	0	.000	1	1	2	4.4	2	0	6	1	0	2	3	8.4
at Miami (FL)	12/03/24	*	27	4	7	.571	3	6	.500	1	2	.500	1	4	5	4.5	4	0	0	1	0	2	12	8.9
UTSA	12/07/24	*	34	5	7	.714	3	5	.600	0	0	.000	0	1	1	4.1	1	0	3	4	1	0	13	9.3
vs Michigan	12/10/24	*	31	2	8	.250	1	4	.250	1	1	1.000	0	4	4	4.1	3	0	1	2	0	0	6	9.0
vs Central Arkansas	12/14/24	*	30	4	7	.571	3	6	.500	0	0	.000	0	1	1	3.8	1	0	1	1	0	0	11	9.2
N.C. A&T	12/21/24	DI	VP-Inj																					
OAKLAND	12/30/24	DI	VP-Inj																					
at Tennessee	01/04/25		25	0	4	.000	0	4	.000	0	0	.000	1	1	2	3.7	1	0	0	1	0	0	0	8.4
OLE MISS	01/08/25		30	4	9	.444	3	7	.429	4	4	1.000	0	3	3	3.6	4	0	1	0	0	0	15	8.9
FLORIDA	01/11/25		20	0	8	.000	0	5	.000	0	0	.000	0	3	3	3.6	2	0	0	3	0	0	0	8.3
at LSU	01/14/25		28	4	8	.500	2	3	.667	0	0	.000	3	2	5	3.7	2	0	1	3	0	1	10	8.4
at Missouri	01/18/25		19	2	6	.333	1	3	.333	2	2	1.000	1	1	2	3.6	1	0	1	1	0	0	7	8.3
GEORGIA	01/22/25	*	37	3	14	.214	1	10	.100	2	2	1.000	1	3	4	3.6	3	0	2	3	0	3	9	8.4
OKLAHOMA	01/25/25	*	36	5	16	.313	3	11	.273	5	6	.833	1	2	3	3.6	3	0	0	1	0	4	18	8.9
at Kentucky	02/01/25	*	38	7	14	.500	3	6	.500	1	2	.500	0	5	5	3.6		0	6	1	0	2	18	9.4
at Texas	02/05/25	*	39	7	15	.467	4	8	.500	6	6	1.000	1	4	5	3.7	2	0	2	1	0	4	24	10.1
ALABAMA	02/08/25	*	29	4	13	.308	1	5	.200	4	4	1.000	1	2	3	3.7	4	0	0	1	0	1	13	10.2
LSU	02/12/25	*	36	4	13	.308	0	2	.000	3	5	.600	0	3	3	3.6	1	0	0	0	0	3	11	10.3
at Texas A&M	02/15/25	*	28	3	13	.231	1	7	.143	0	0	.000	0	3	3	3.6	3	0	1	4	0	2	7	10.1
at Auburn	02/19/25	*	37	5	9	.556	0	2	.000	4	5	.800	0	3	3	3.6	1	0	4	0	0	3	14	10.3
MISSOURI	02/22/25	*	39	5	11	.455	3	7	.429	5	6	.833	1	1	2	3.5	1	0	4	3	0	4	18	10.6
TEXAS	02/26/25	*	36	3	9	.333	1	2	.500	7	8	.875	1	3	4	3.5	4	0	1	0	0	0	14	10.7
at South Carolina	03/01/25	*	31	3	9	.333	1	5	.200	0	2	.000	0	2	2	3.5	2	0	0	1	0	2	7	10.6
at Vanderbilt	03/04/25	*	39	7	18	.389	2	5	.400	5	7	.714	0	4	4	3.5	1	0	2	3	1	0	21	11.0
Totals		23	881	103	269	.383	45	141	.319	56	68	.824	18	80	98	3.5	59	0	45	45	3	38	307	11.0



PRESEASON HONORS

John R. Wooden Award Preseason Top 50 List
1 of 20 on NABC Division I Player of the Year List
1 of 50 on Naismith Trophy Player of the Year List
1 of 50 on Lute Olson Player of the Year Watch List
1 of 20 on Jerry West Shooting Guard of the Year List
All-America (3rd Team) - CBS / SI / Fox
All-SEC (2nd Team) - SEC Media & Coaches
#1 overall transfer - On3
#1 "Impact Transfer" by Field of 68



DOUBLE-DOUBLES (6)

JUNIOR (at FAU)	• •	(3)
11/14/22 • at Florida	19 pts	10 reb
12/17/22 • FIU	13 pts	10 reb
03/19/23 • vs Fairleigh-Dickinson	29 pts	12 reb
-		
SENIOR (at FAU)		(3)
<u>SENIOR (at FAU)</u> 11/18/23 • BYRANT	17 pts	<u>(3)</u> 12 reb
	17 pts 24 pts	

DAVIS' PERSONAL BESTS

PUIRI	3	
Season:	24	at Texas (02/05/25)
Career:	35	vs Arizona (12/03/23)
SEC:	24	at Texas (02/05/25)
FG MA	DE	
Season:	7 (3x)	LAST at Texas (02/05/25)
Career:	15	vs Arizona (12/03/23)
SEC:	7 (2x)	LAST at Texas (02/05/25)
	TEMPT	
Season:	16	vs Oklahoma (01/25/25)
	27	
Career:		vs Arizona (12/03/23)
SEC:	16	vs Oklahoma (01/25/25)
	NT FG	
Season:	4 (2x)	LAST at Texas (02/05/25)
Career:	6 (2x)	LAST vs North Texas (01/28/24)
SEC:	4	at Texas (02/05/25)
3-PT I	FG ATT	EMPTS
Season:	11	vs Oklahoma (01/25/25)
Career:	11	vs Oklahoma (01/25/25)
SEC:	11	vs Oklahoma (01/25/25)
FT MA		
Season:	7	vs Texas (02/26/25)
Career:	10	vs UAB (01/05/23)
SEC:	7	vs Texas (02/26/25)
	TEMPT	
Season:	8	vs Texas (02/26/25)
Career:	11	vs UAB (01/05/23)
SEC:	8	vs Texas (02/26/25)
REBO	UNDS	
Season:	6 (2x)	LAST vs Pacific (11/18/24)
Career:	12 (2x)	LAST vs Bryant (11/19/23)
SEC:	5 (3x)	LAST at Texas (02/05/25)
ASSIS		
Season:	6 (2x)	LAST at Kentucky (02/01/25)
Career:	8	vs Tulane (01/11/24)
SEC:	6	at Kentucky (02/01/25)
STEAL		
		Vc Miccouri (02/22/2E)
Season:	4 (4x)	vs Missouri (02/22/25)
Career:	5	vs Fairleigh Dickinson (03/19/23)
SEC:	4 (3x)	vs Missouri (02/22/25)
	(ED SH	
Season:	1 (2x)	LAST vs UTSA (12/07/24)
Career:	2 (2x)	LAST vs La. Tech (02/03/22)
SEC:		
MINUT	TES	
Season:	39:25	at Texas (02/05/25)
Career:	48:32	vs Arizona (12/23/23)
SEC:	39:25	at Texas (02/05/25)
010.	J7.LJ	

								JO	HNEL	L DAV	IS CA	REER	STATI	STICS	5										
Year	GP	GS	Min	Avg	FG	FGA	Pct	3FG	3FGA	Pct	FT	FTA	Pct	Off	Def	Tot	Avg	PF	F0	Ast	T0	Blk	Stl	Pts	Avg
2020-21 (FAU)	23	0	224	9.7	29	61	.475	6	26	.231	10	13	.769	25	39	64	2.8	27	0	24	17	4	13	74	3.2
2021-22 (FAU)	34	3	646	19.0	81	175	.463	23	69	.333	45	56	.804	37	106	143	4.2	70	0	34	44	7	37	230	6.8
2022-23 (FAU)	37	16	962	26.0	176	362	.486	45	126	.357	112	131	.855	43	158	201	5.4	66	1	61	68	5	56	509	13.8
2023-24 (FAU)	34	34	1098	32.3	214	443	.483	58	140	.414	132	154	.857	47	166	213	6.3	96	1	100	97	7	49	618	18.2
2024-25 (ARK)	28	23	881	31.5	103	269	.383	45	141	.319	56	68	.824	18	80	98	3.5	59	0	45	45	3	38	307	11.0
TOTAL	156	76	3811	24.4	603	1310	.460	177	502	.353	355	422	.841	170	549	719	4.6	318	2	264	271	26	193	1738	11.1

BOOGIE FLAND



6-2, 185, G, Fr. || Bronx, N.Y. | Archbishop Stepinac HS
First name is Johnuel (pronounced JOHN-well) but has been called "Boogie" since he was six as he was always dancing ... Major: Arts & Sciences

• Son of Johnuel Fland and Shakima Smith ... • Has three younger siblings, Brother, RJ Archer, and Sisters Aly Fland and Riley Archer.

• HIGH SCHOOL: 2024 McDonald's All-American || • 2024 Jordan Brand Classic || • 2024 USA Basketball Nike Hoop Summit selection || • Voted Mr. New York Basketball ... • TEAM USA: 2024 USA Basketball Men's Junior National Select Team || Played for 2022 USA Basketball U17 National Team and helped team to a gold medal at the 2022 FIBA U17 World Cup

HAD SURGERY ON HIS RIGHT THUMB ON JAN. 22 ... PRIOR TO THE SURGERY:

- Fland led all NCAA freshmen in assists per game, total assists and assist-turnover ratio ... Also led all players in the SEC in assist-turnover ratio ... IN THE SEC / NCAA RANKINGS PRIOR TO THE SURGERY:
- Assists (5.72): 2nd SEC / 29th NCAA
 AST/TO (3.68): 2nd SEC / 8th NCAA
 Minutes (34:07): 1st SEC
 Steals (1.50): 22nd SEC
 Scoring (15.1): 18th SEC

• DID YOU KNOW: Fland has missed the last 12 games but still ranks 11th in the SEC (1st on the team) in total assists (103).

2024-25 HIGHLIGHTS

- LIPSCOMB: In his collegiate debut, led the Hogs in scoring with 17 while adding a team-best three assists.
- vs BAYLOR: Pumped in 17 points, making 3-of-5 from deep and 4-of-4 at the line) with a team-best seven assists ... His five rebounds were
- second best on the team ... Five of his assist and four of his rebounds were in the second half. • **TROY:** Scored 12 points, going 2-of-3 from deep) with **seven assists** and three steals .. Had five second-half assists ... In a decisive 7-0 run, Fland had two assists, a steal and capped the run with a 3-pointer.
- **PACIFIC:** Scored a then season-high 20-points, going 2-of-4 from deep and 6-of-6 at the line ... Added a season-high four steals.
- LITTLE ROCK: For the second game in a row, eclipsed 20 points with 21, scoring 13 in the first half (5-of-5 FG, 2-of-2 3PT) ... For the third time, dished out a season-high seven assists while adding three steals.
- UMES: Led the team with six assists and scored 16 points (second-best on the team) with five rebounds ... Was 5-of-7 from the field (2-od-2 from 3PT) and 4-of-4 at the line.
- at MIAMI: Led Arkansas with 18 points and six assists in the come-from behind win ... Had 10 points and four assists in the second half ... More specifically, he scored five points in a decisive 8-0 run at the end of the game to help secure the win including two free throws with 2:25 left to tie the game at 71 and, after getting a key defensive rebound, sank a 3-pointer with 1:47 left to give the Hogs a lead it wouldn't surrender ... After Miami scored to get within one, Fland drilled a jumper off the left elbow to provide the 76-73 final score.
- SEC FROSH OF THE WEEK: Led Arkansas in both scoring and assists in victories over #14 Michigan and UCA ... Averaged 18.0 points, 8.0 assists and 3.5 steals ... vs MICHIGAN: Returned to his hometown ... Scored 20 points with seven assists, against just one turnover, and two steals ... Scored 16 of his 20 points and dished out five of his seven assists as Arkansas turned a 15-point deficit into an 18-point lead ... vs UCA: Had 16 points, a career-high nine assists, a career-high five steals and five rebounds .. Set the tone early with back-to-back steals and layups to put the Razorbacks up 22-7 ... Finished the first half with 13 points ... In the second half, Fland only took three shots but had six assists.
 NC A&T: Recorded his first career double-double with 12 points and 11 assists.
- OAKLAND: Scored a career-best 24 points while making a career-high five 3-pointers ... Scored 23 of his 24 points in the second half (Note, Oakland only scored 23 in the half) ... Was 9-of-10 from the field in the period including 5-of-5 from 3-point range.
- OLE MISS: Tied his career high with six rebounds, adding 14 points and five assists with zero turnovers.
- at LSU: While dealing with his thumb injury (second-to-last game prior to surgery), had a team-high 19 points, including 15 in the second half ... Scored nine straight to get the Hogs back in the game with 3:29 to play.

				8	000	GIE I	FLAN	D	2024	-25	GA	ME S'	Δ	S										
Opponent	Date	GS	Min	FG	FGA	Pct	3FG	3A	Pct	FT	FTA	Pct	0	D	Tot	Ava	PF	FO	A	TO	Blk	Stl	Pts	Avq
LIPSCOMB	11/06/24	*	36	7	18	.389	1	8	.125	2	2	1.000	0	3	3	3.0	0	0	3	1	0	1	17	17.0
vs Baylor	11/09/24	*	39	5	13	.385	3	5	.600	4	4	1.000	1	4	5	4.0	2	0	7	0	0	1	17	17.0
TROY	11/13/24	*	33	3	7	.429	2	3	.667	4	8	.500	0	0	0	2.7	0	0	7	4	0	3	12	15.3
PACIFIC	11/18/24	*	31	6	10	.600	2	4	.500	6	6	1.000	1	2	3	2.8	3	0	3	2	0	4	20	16.5
LITTLE ROCK	11/22/24	*	38	6	11	.545	3	5	.600	6	7	.857	1	3	4	3.0	3	0	7	4	0	3	21	17.4
UMES	11/25/24	*	27	5	7	.714	2	2	1.000	4	4	1.000	0	5	5	3.3	1	0	6	0	0	1	16	17.2
vs Illinois	11/28/24	*	25	2	12	.167	0	3	.000	4	5	.800	0	4	4	3.4	4	0	1	2	0	0	8	15.9
at Miami (FL)	12/03/24	*	33	6	13	.462	4	9	.444	2	2	1.000	0	4	4	3.5	3		6	2	0	0	18	16.1
UTSA	12/07/24	*	31	3	11	.273	0	3	.000	0	1	.000	1	5	6	3.8	1	0	7	4	0	1	6	15.0
vs Michigan	12/10/24	*	37	6	18	.333	2	7	.286	6	6	1.000	0	1	1	3.5	0	0	7	2	0	2	20	15.5
vs Central Arkansas	12/14/24	*	34	7	11	.636	2	4	.500	0	0	.000	0	5	5	3.6	2	0	9	1	0	5	16	15.5
N.C. A&T	12/21/24	*	36	5	10	.500	1	6	.167	1	1	1.000	0	3	3	3.6	1		11	2	0	1	12	15.3
OAKLAND	12/30/24	*	36	9	16	.563	5	8	.625	1	2	.500	0	2	2	3.5	0		6	0	0	0	24	15.9
at Tennessee	01/04/25	*	35	5	15	.333	2	9	.222	0	0	.000	3	0	3	3.4	2		3	1	0	3	12	15.6
OLE MISS	01/08/25	*	36	5	20	.250	1	8	.125	3	5	.600	1	5	6	3.6	1		5	0	0	0	14	15.5
FLORIDA	01/11/25	*	34	4	13	.308	2	3	.667	5	5	1.000	1	2	3	3.6	3	-	4	1	0	1	15	15.5
at LSU	01/14/25	*	38	6	17	.353	3	5	.600	4	4	1.000	0	1		3.4	3		5	2	0	1	19	15.7
at Missouri	01/18/25	*	33	2	13	.154	0	4	.000	0	0	.000	0	4	4	3.4	3	0	6	0	1	0	4	15.1
GEORGIA	01/22/25	DNP																						
OKLAHOMA	01/25/25	DNP																						
at Kentucky	02/01/25	DNP																						
at Texas	02/05/25	DNP																						
ALABAMA	02/08/25	DNP																						
LSU	02/12/25	DNP																						
at Texas A&M	02/15/25	DNP	'-Inj																					
at Auburn	02/19/25	DNP																						
MISSOURI	02/22/25	DNP	'-Inj																					
TEXAS	02/26/25	DNP	'-Inj																					
at South Carolina	03/01/25	DNP	'-Inj																					
at Vanderbilt	03/04/25	DNP																						
Totals		18	612	92	235	.391	35	96	.365	52	62	.839	9	53	62	3.4	32	0	103	28	1	27	271	15.1





PRESEASON HONORS

1 of 20 on Jerry West Shooting Guard of the Year Watch List

• #8 "Impact Freshman" by Field of 68

DOUBLE-DOUBL	ES (1)	
FRESHMAN		(1)
12/21/24 • vs NC A&T	12 pts	11 asts

	LAND	'S PERSONAL BESTS
POINT	S	
Career:	24	vs Oakland (12/30/24)
SEC:	19	at LSU (01/14/25)
FG M/	DE	
Career:	9	vs Oakland (12/30/24)
SEC:	6	at LSU (01/14/25)
FG AT		
Career:	20	vs Ole Miss (01/08/25)
SEC:	20	vs Ole Miss (01/08/25)
		MADE
Career:		vs Oakland (12/30/24)
SEC:	3	at LSU (01/14/25)
		FEMPTS
Career:	9	at Miami (12/03/24)
SEC:	9	at Tennessee (01/04/25)
FT MA		
Career:	6 (3x)	LAST vs Michigan (12/10/24)
SEC:	5	vs Florida (01/11/25)
FT AT	TEMP	
Career:	8	vs Troy (11/13/24)
SEC:	5 (2x)	LAST vs Florida (01/11/25)
REBO		
Career:		LAST vs Ole Miss (01/08/25)
SEC:	6	vs Ole Miss (01/08/25)
ASSIS		
Career: SEC:	11 6	vs NC A&T (12/21/24) at Missouri (01/18/25)
	<u> </u>	dl MISSOULT (01/10/25)
STEAI Career:	-S	vs UCA (12/14/24)
SEC:	3	at Tennessee (01/04/25)
020.	ہ KED Si	
Career:		at Missouri (01/18/25)
SEC:	1	at Missouri (1/18/25)
MINUT	· ·	ut missoul I (I/10/23)
Career:		vs Baylor (11/09/24)
SEC:	38:14	at LSU (01/14/25)
JLU.	30.14	at 230 (01/14/23)

								BO	OGIE	FLAN	ID CAI	REER	STATIS	STICS										
Year	GP	GS	Min	Avg	FG	FGA	Pct	3FG	3FGA	Pct	FT	FTA	Pct	Off	Def	Tot	Avg	PF FO	Ast	T0	Blk	Stl	Pts	Avg
2024-25	18	18	612	34.0	92	235	.391	35	96	.365	52	62	.839	9	53	62	3.4	32 0	103	28	1	27	271	15.1



6-8, 220, F, Jr. || Pittsburgh, Pa. || Quaker Valley HS || Kentucky

ADOU THIERO

• Name is Pronounced: uh-DEW thEErow (like Hero) ... Major: Communications ... Son of Almamy Thiero and Mariam Sy, both natives of Mali ... Has three sisters, Oumou, Yassa, Nudiya ... Chose No. 3 because it was the same number his father wore ... His father played for Coach Calipari at Memphis (2002-06) ... His mother was a star at NAIA Oklahoma City University before being drafted No. 33 overall in the 2006 WNBA Draft by the Washington Mystics.

 Thiero Is just the 8th Razorback (9th time) to compile 400+ points, 150+ rebounds, 50+ assists, 40+ steals and 20+ blocks in a season. Joins Todd Day (2x); Oliver Miller; Corliss Williamson; Derek Hood; J.D. Notae; Jaylin Williams; Anthony Black

• Suffered a hypertension to his left knee in the second half vs Missouri (Feb. 22). Surgery is not expected. There is no timetable for his return.

2024-25 HIGHLIGHTS

• vs BAYLOR: Had a then career-high 24 points, making career-highs with 10 FG and 3 3PT ... Also led the team with six rebounds while adding two assists and two blocked shots ... Scored six of Arkansas' 11 points in an 11-2 run to start the second half to tie the game at 42 ... • TROY: Tied for the team lead with 19 points and led the team with seven rebounds ... 12 of the points and six of the rebounds came in the second half ... During a decisive 7-0 run, Thiero had an alley-oop dunk, a fast break layup and assist on a Boogie Fland 3-pointer ... • PACIFIC: Led the team with 23 points and tied for the team lead with six rebounds and four steals ... The four steals were then a career high ... Was 8-of-10 from the field with six dunks and going 1-of-2 from 3-point range ... Was 6-of-7 from the line ... • LITTLE ROCK: Led the team with 23 points – going 9-of-10 at the line ... Also led the team with eight rebounds and a career-high six steals ... Was 7-of-9 from the field with four dunks ... Scored 16 of his points in the second half ... • vs ILLINOIS: Scored a career-high 26 points, including 18 in the second half ... Also made a career-high 12 free throws while attempting a career-high 21 free throws ... Also tied for the team lead with six rebounds and added five assists ... • UTSA: Led an impressive second-half charge in the come-from-behind win ... Recorded his first double-double of the season as he tied his career high with 26 points while grabbing 10 rebounds ... Did not miss a shot in the second half (5-of-5 FG and 7-of-7 FT) while scoring 17 of his 26 points ... Added six rebounds and two assists in the second half ... • vs MICHIGAN: Despite battling severe illness, started, played 22 minutes and scored 13 points with four rebounds ... Also had a key steal and deflection in the run to start the second half ... • OAKLAND: Scored 20 points (16 in the first half) ... Had a career-high six assists ... Added six rebounds, three steals and two blocked shots ... • OLE MISS: Scored a then SEC career-best 17 points (7-of-12 FG) with a team-best nine rebounds ... • FLORIDA: Matched his then SEC career-high with 17 points (9-of-12 FT) ... • at LSU: Posted his third career (and second as a Hog) double-double with 13 points and 10 rebounds ... 10 boards tied a then season-high and was a then career-high in SEC games ... Had 11 and 5 in the second half ... Also led team with two steals ... • GEORGIA: Led Arkansas to the win with his third double-double of the season (17 points and 11 rebounds) ... The 17 points tied a then SEC career best and the 11 boards were a both a season high and SEC career high ... Had a five offensive rebounds, including two in the last three seconds to win the game ... Overall, made four game-winning plays inside the final 1:35 .. First, at 1:34 and the game tied, blocked a shot .. Second, with 30 seconds left and game still tied, made a jumper in the lane for a 2-point lead ... Third, with 2 seconds left and the game tied, grabbed an offensive rebound, was fouled and made the first of two free throws ... Fourth, he missed the second free throw but grabbed his own rebound and made the put-back as the buzzer sounded for the 3-point win ... • at KENTUCKY: Led the team in points (21), rebounds (8) and steals (3) ... The three steals were a career best in an SEC game ... Scored the first four points of the second half as Arkansas opened the period on a 12-2 run ... • at TEXAS: Despite an illness (played just 21:46) but scored 14 points ... Was 4-of-5 from the field with four dunks ... Was 6-of-12 at the line, shooting 10 free throws (making five) in the last 2;33 of the first half ... • ALABAMA: Scored an SEC career-best 22 points (as his 8 FG and 14 FGA were SEC career highs too) ... Added six rebounds, two assists and two steals ... Battled foul trouble but was +12 in 23:39 ... • LSU: Had a slow first half, but was a team-best +14 in the second half, playing 18:53 ... Finished with seven rebounds and tied his SEC career-best with three assists (all in the second half) ... • at TEXAS A&M & MISSOURI: Twice in a three-game span, had an SEC career high with four assists ... Versus Mizzou, added two steals and tied for the team lead with five rebounds and was a team-best +19 in the seven-point win.

					ADO	U TI	HIER	0 2	024-	25	GAN	IE ST		S										
Opponent	Date	GS	Min	FG	FGA	Pct	3FG	3A	Pct	FT	FTA	Pct	0	D	Tot	Avq	PF	FO	A	TO	Blk	Stl	Pts	Avg
LIPSCOMB	11/06/24	*	19	4	6	.667	0	1	.000	0	2	.000	1	3	4	4.0	3	0	1	0	0	3	8	8.0
vs Baylor	11/09/24	*	31	10	15	.667	2	4	.500	2	4	.500	2	4	6	5.0	4	0	2	2	2	1	24	16.0
TROY	11/13/24	*	33	8	15	.533	1	4	.250	2	4	.500	2	5	7	5.7	2	0	1	3	1	1	19	17.0
PACIFIC	11/18/24	*	29	8	10	.800	1	2	.500	6	7	.857	1	5	6	5.8	3	0	2	1	0	4	23	18.5
LITTLE ROCK	11/22/24	*	29	7	9	.778	0	1	.000	9	10	.900	2	6	8	6.2	4	0	0	5	2	6	23	19.4
UMES	11/25/24	*	26	4	8	.500	0	2	.000	3	3	1.000	1	3	4	5.8	1	0	5	1	0	4	11	18.0
vs Illinois	11/28/24	*	35	7	13	.538	0	2	.000	12	21	.571	1	5	6	5.9	3	0	1	2	0	1	26	19.1
at Miami (FL)	12/03/24	*	37	3	10	.300	0	2	.000	1	3	.333	1	3	4	5.6	0	0	5	1	0	0	7	17.6
UTSA	12/07/24	*	30	8	10	.800	0	1	.000	10	13	.769	3	7	10	6.1	1	0	3	2	1	0	26	18.6
vs Michigan	12/10/24	*	22	6	9	.667	1	2	.500	0	0	.000	2	2	4	5.9	1	0	0	2	0	1	13	18.0
vs Central Arkansas	12/14/24		IP-illne	ess																				
N.C. A&T	12/21/24	*	19	5	8	.625	1	1	1.000	3	4	.750	2	2	4	5.7	2	0	0	0	1	0	14	17.6
OAKLAND	12/30/24	*	30	7	11	.636	0	1	.000	6	6	1.000	1	5	6	5.8	3	0	6	3	2	3	20	17.8
at Tennessee	01/04/25	*	25	3	7	.429	0	2	.000	0	4	.000	0	5	5	5.7	4	0	3	2	2	2	6	16.9
OLE MISS	01/08/25	*	28	7	12	.583	0	0	.000	3	5	.600	4	5	9	5.9	3	0	2	1	1	2	17	16.9
FLORIDA	01/11/25	*	20	4	10	.400	0	1	.000	9	12	.750	2	1	3	5.7	5	1	0	0	1	1	17	16.9
at LSU	01/14/25	*	33	4	11	.364	0	1	.000	5	6	.833	4	6	10	6.0	1	0	2	1	1	2	13	16.7
at Missouri	01/18/25	*	29	5	11	.455	0	1	.000	2	2	1.000	2	4	6	6.0	2	0	2	4	3	1	12	16.4
GEORGIA	01/22/25	*	34	5	8	.625	0	1	.000	7	9	.778	5	6	11	6.3		0	1	3	1	1	17	16.4
OKLAHOMA	01/25/25	*	30	2	4	.500	1	2	.500	5	6	.833	1	4	5	6.2	2	0	0	2	0	2	10	16.1
at Kentucky	02/01/25	*	35	5	10	.500	1	3	.333	10	12	.833	2	6	8	6.3	3	0	0	2	0	3	21	16.4
at Texas	02/05/25	*	22	4	5	.800	0	0	.000	6	12	.500	0	5	5	6.2	5	1	2	1	1	0	14	16.2
ALABAMA	02/08/25	*	24	8	14	.571	1	1	1.000	5	6	.833	3	3	6	6.2	4	0	2	3	0	2	22	16.5
LSU	02/12/25	*	27	2	8	.250	0	1	.000	2	4	.500	2	5	7	6.3	1	0	3	1	0	0	6	16.0
at Texas A&M	02/15/25	*	32	2	6	.333	1	2	.500	5	6	.833	2	1	3	6.1	5	1	4	3	1	1	10	15.8
at Auburn	02/19/25	*	31	6	13	.462	1	3	.333	3	6	.500	2	2	4	6.0	2	0	0	0	0	1	16	15.8
MISSOURI	02/22/25	*	25	4	9	.444	0	1	.000	3	6	.500	0	5	5	6.0	1	0	4	0	0	2	11	15.6
TEXAS	02/26/25	DN	IP-Inj																					
at South Carolina	03/01/25	DN	IP-Inj																					
at Vanderbilt	03/04/25		IP-Inj																					
Totals		26	735	138	252	.548	11	42	.262	119	173	.688	48	108	156	6.0	69	3	51	45	20	44	406	15.6

								A	DOU 1	HIER	D CAR	EER S	TATE	TICS											
Year	GP	GS	Min	Avg	FG	FGA	Pct	3FG	3FGA	Pct	FT	FTA	Pct	Off	Def	Tot	Avg	PF	F0	Ast	T0	Blk	Stl	Pts	Avg
2022-23 (UK)	20	0	190	9.5	10	29	.345	3	9	.333	23	33	.697	16	21	37	1.9	26	0	8	13	6	9	46	2.3
2023-24 (UK)	25	19	536	21.4	65	132	.492	7	22	.318	44	55	.800	38	86	124	5.0	52	0	28	17	27	17	181	7.2
2024-25 (ARK)	26	26	735	28.3	138	252	.548	11	42	.262	119	173	.688	48	108	156	6.0	69	3	51	45	20	44	406	15.6
TOTAL	71	45	1461	20.6	213	413	.516	21	73	.288	186	261	.713	102	215	317	4.5	147	3	87	75	53	70	633	8.9



DOUBLE-DOUBLES (4)

SOPHOMORE (at Kentucl	(y)		(1)
11/14/23 • vs Kansas		16 pts	13 rebs
JUNIOR (at Arkansas)			(3)
12/07/24 • vs UTSA		26 pts	10 rebs
01/14/25 • at LSU		13 pts	10 rebs
01/22/25 • GEORGIA		17 pts	11 rebs

THIERO'S PERSONAL BESTS

POINT		
Season:	26 (2x)	LAST vs UTSA (12/07/24)
Career:		LAST vs UTSA (12/07/24)
SEC:	22	vs Alabama (02/08/25)
FG MA		D 1 (11/00/04)
Season:	10	vs Baylor (11/09/24)
Career:	10	vs Baylor (11/09/24)
SEC:	8	vs Alabama (02/08/25)
FG AT		
Season:	15 (2x)	LAST vs Troy (11/13/24)
Career:	15 (2x)	LAST vs Troy (11/13/24)
SEC:	14	vs Alabama (02/08/25)
3-POI		
Season:	2	vs Baylor (11/09/24)
Career:	2	vs Baylor (11/09/24)
SEC:	1 (8x)	LAST at Kentucky (02/01/25)
Season:	4 (2x)	LAST vs Troy (11/13/24)
Career:	4 (2x)	LAST at Troy (11/13/24)
SEC:	4	LAST at Miss State (02/27/24)
FT MA		
Season:	12	vs Illinois (11/28/24)
Career:	12	vs Illinois (11/28/24)
SEC:	10	at Kentucky (02/01/25)
FT AT1		
Season:	21	vs Illinois (11/28/24)
Career:	21	vs Illinois (11/28/24)
SEC:	12 (3x)	LAST at Texas (02/05/25)
REBOU		
Season:	11	vs Georgia (01/22/25)
Career:	13	vs Kansas (11/14/23)
SEC:	11	vs Georgia (01/22/25)
ASSIS		
Season:	6	vs Oakland (12/20/24)
Career:	6	vs Oakland (12/20/24)
SEC:	4 (2x)	LAST vs Missouri (02/22/25)
STEAL		
Season:	4	vs Pacific (11/18/24)
Career:	4	vs Pacific (11/18/24)
SEC:	3	at Kentucky (02/01/25)
BLOCK	ED SH	
Season:	3	at Missouri (01/18/25)
Career:	4 (2x)	LAST at LSU (02/21/24)
SEC:	4 (2x)	at LSU (02/21/24)
MINUT		
Season:	37:41	at Miami (12/03/24)
Career:	37:41	at Miami (12/03/24)
SEC:	34:29	at Kentucky (02/01/25)

TREVON BRAZILE

6-10, 230, F, Jr. || Springfield, Mo. || Kickapoo HS || Missouri

Name is Pronounced: Trev-In "Brazil" ... Major: Communications

• The son of Phillip Brazile and Melissa Baldwin

• Siblings: Phillip Brazile II, Brittany Brazile, Reece Winn, Tamia Brazile, Mariah Fuller, Prince Fuller.

 Only played nine games in 2022-23 before suffering a season-ending knee injury to redshirt PARTICIPATED IN THE 2024 NBA DRAFT COMBINE

• Missed two-plus games after rolling his ankle early in the Troy win ... Returned vs UMES. · Last 3 GMS as starter for Thiero, 11-of-18 FG, 5-of-11 3PT, 28 rebs (9.3) and 34.0 min

... Only had 29 in the 12 games prior to entering the starting lineup.

2024-25 HIGHLIGHTS

- LIPSCOMB: Led the team with eight rebounds ... Added two steals
- vs BAYLOR: Only Razorback with a positive plus/minus at 1 in 21:46 played.
- TROY: Got his first start of the season but only played 9:25 before exiting with an ankle injury in the first half .. Still managed to grab five rebounds, get two steals and block two shots.
- at MIAMI: In his second start of the season, tied for the team with five rebounds, adding six points (3-of-4 shooting) and a steal.
- vs MICHIGAN: Had his best overall game of the season ... Had a career-high three steals with a season-high 13 points (6-of-8 FG; 1-3 3PT) ... His highlight-reel dunk was #4 Play of the Day on ESPN ... Came up with a huge blocked shot with 15 seconds left and hit a free throw with 14 ticks left to provide the eventual 89-87 final score.
- vs UCA: Continued his strong play with 11 points, team-best seven rebound and a season-best five blocked shots.
- NC A&T: Just missed a double-double with 11 points (5-of-6 FG) and a season-high nine rebounds ... Tied a career-high with three assists and added three blocked shots.
- OAKLAND: Continued his strong play with a career-high six blocked shots and leading the team with eight rebounds ... Added nine points.
- FLORIDA: Had a solid stat line with seven points, six rebounds and two blocked shots ... Tied his career high with three steals.
- at LSU: Was 2-of-3 from 3-point range, a season-high and marking the first time in his career he made more than one triple in an SEC game. • GEORGIA: Facing the team's largest deficit (15 points with 15:24 left), Brazile sank a 3-poiner and made two free throws to start the second-half comeback.
- at KENTUCKY: Only scored five points, but made a key 3-pointer with 1:15 left in the first half to get the Hogs to within one (44-43).
- TEXAS: With Adou Thiero out with an injury, Brazile stepped into the starting lineup and played one of his best games of the season ... Scored a then SEC career-best 12 points (scoring just 10 points in the previous six games) with eight rebounds ... Was 5-of-6 from the field, including 2-of-3 from 3-point with the two triples ... Was a team-best +13 and he played an SEC career-high as well as season-high 39:44 ... Played a key role in Arkansas leading by 12 at the half with his 10 points and six rebounds.
- at VANDERBILT: Had perhaps his best overall career game, registering his first double-double of the year ... Scored a season and SEC career-high 16 points with a season and SEC career-high 14 rebounds ... Was 6-of-8 from the field (6 makes tying an SEC career high) and was 3-of-5 from 3-point (3 makes is an SEC career high) ... Added two assists, two steals and two blocked shots.

											_													
				TR	EV(IN B	RAZ		202	4-2	5 G.	AME.	STA	E										
Opponent	Date	GS	Min	FG	FGA	Pct	3FG	3A	Pct	FT	FTA	Pct	0	D	Tot	Avg	PF I	0	A	TO	Bik	Stl	Pts	Avg
LIPSCOMB	11/06/24		23	3	5	.600	0	0	.000	0	0	.000	1	7	8	8.0	2	0	1	1	0	2	6	6.0
vs Baylor	11/09/24		22	2	3	.667	0	1	.000	0	1	.000	1	2	3	5.5	3	0	1	1	1	1	4	5.0
TROY	11/13/24	*	9	2	4	.500	0	1	.000	0	0	.000	2	3	5	5.3	0	0	0	0	2	2	4	4.7
PACIFIC	11/18/24	DI	VP-Inj																					
LITTLE ROCK	11/22/24	DI	NP-Inj																					
UMES	11/25/24		12	1	2	.500	0	0	.000	0	0	.000	0	1	1	4.3		0	1	0	1	0	2	4.0
vs Illinois	11/28/24		6	2	2	1.000	1	1	1.000	0	0	.000	1	1	2	3.8		0	1	0	0	0	5	4.2
at Miami (FL)	12/03/24	*	19	3	4	.750	0	0	.000	0	0	.000	1	4	5	4.0	2	0	0	1	0	1	6	4.5
UTSA	12/07/24		15	3	4	.750	0	0	.000	0	0	.000	0	4	4	4.0		0	0	0	1	1	6	4.7
vs Michigan	12/10/24		26	6	8	.750	1	3	.333	2	6	.333	1	5	6	4.3	4	0	1	1	1	3	15	6.0
vs Central Arkansas	12/14/24	*	21	4	6	.667	0	1	.000	3	4	.750	3	4	7	4.6	3	0	1	3	5	0	11	6.6
N.C. A&T	12/21/24		27	5	6	.833	1	2	.500	0	0	.000	3	6	9	5.0	2	0	3	1	3	0	11	7.0
OAKLAND	12/30/24		25	4	7	.571	0	2	.000	1	2	.500	2	6	8	5.3	3		1	3	6	0	9	7.2
at Tennessee	01/04/25		13	0	2	.000	0	2	.000	2	2	1.000	0	2	2	5.0	4	0	0	1	1	0	2	6.8
OLE MISS	01/08/25		21	1	11	1.000	0	0	.000	1	2	.500	2	5	7	5.2		0	2	0	1	0	3	6.5
FLORIDA	01/11/25		27	2	3	.667	0	0	.000	3	6	.500	3	3	6	5.2	3	0	0	1	2	3	7	6.5
at LSU	01/14/25		10	2	3	.667	2	2	1.000	0	0	.000	1	1	2	5.0	2	0	2	1	1	0	6	6.5
at Missouri	01/18/25	*	19	3	4	.750	1	1	1.000	0	2	.000	1	3	4	4.9	1	0	1	3	0	1	7	6.5
GEORGIA	01/22/25		11	2	3	.667	1	2	.500	2	2	1.000	3	0	3	4.8	4	0	0	0	0	0	7	6.5
OKLAHOMA	01/25/25		17	1	2	.500	0	1	.000	1	1	1.000	1	1	2	4.7	2	0	0	1	0	0	3	6.3
at Kentucky	02/01/25		10	2	3	.667	1	2	.500	0	0	.000	0	2	2	4.5	2	0	0	1	1	1	5	6.3
at Texas	02/05/25		17	1	3	.333	0	1	.000	1	2	.500	0	2	2	4.4	2	0	1	0	0	1	3	6.1
ALABAMA	02/08/25		18	1	11	1.000	0	0	.000	0	0	.000	2	4	6	4.5	0	0	0	0	2	0	2	5.9
LSU	02/12/25		14	1	11	1.000	0	0	.000	1	2	.500	0	4	4	4.5	1	0	1	1	1	0	3	5.8
at Texas A&M	02/15/25		14	0	2	.000	0	2	.000	0	0	.000	0	2	2	4.3	0	0	1	0	1	0	0	5.5
at Auburn	02/19/25		8	0	0	.000	0	0	.000	0	0	.000	0	0	0	4.2	2	0	0	1	0	0	0	5.3
MISSOURI	02/22/25		13	1	2	.500	0	1	.000	0	0	.000	0	2	2	4.1	2	0	0	1	0	0	2	5.2
TEXAS	02/26/25	*	40	5	6	.833	2	3	.667	0	1	.000	1	7	8	4.2	3	0	2	1	0	1	12	5.4
at South Carolina	03/01/25	*	26	0	4	.000	0	3	.000	2	2	1.000	1	5	6	4.3	5	1	0	3	1	0	2	5.3
at Vanderbilt	03/04/25	*	36	6	8	.750	3	5	.600	1	2	.500	4	10	14	4.6		0	2	2	2	2	16	5.7
Totals		7	519	63	99	.636	13	36	.361	20	37	.541	34	96	130	4.6	60	1 2	22	28	33	19	159	5.7



BR		'S PERSONAL BESTS
POINT	S	
Season:	16	at Vanderbilt (03/04/25)
Career:	23	vs San Jose State (12/03/22)
SEC:	16	at Vanderbilt (03/04/25)
FG MA	DE	
Season:	6 (2x)	LAST at Vanderbilt (03/04/25)
Career:	8	vs San Jose State (12/03/22)
SEC:	6 (2x)	LAST at Vanderbilt (03/04/25)
FG AT	TEMPT	ED
Season:	8 (2x)	LAST at Vanderbilt (03/04/25)
Career:	14 (2x)	LAST vs San Diego St (11/23/22)
SEC:	12	at Alabama (013/09/24)
3-P011	NT FG	MADE
Season:	3	at Vanderbilt (03/04/25)
Career:	4	vs Duke (11/29/23)
SEC:	3	at Vanderbilt (03/04/25)
3-PT F	-	EMPTS
Season:	5	at Vanderbilt (03/04/25)
Career:	8	vs San Diego State (11/23/22)
SEC:	5 (2x)	LAST at Vanderbilt (03/04/25)
FT MA		
Season:	3	vs UCA (12/14/24)
Career:	6 (3x)	LAST vs Texas A&M (01/16/24)
SEC:	6	vs Texas A&M (01/16/24)
FT AT	TEMPT	
Season:	6	vs Michigan (12/10/24)
Career:	8 (2x)	LAST vs Texas A&M (01/16/24)
SEC:	8	vs Texas A&M (01/16/24)
REBOL	-	
Season:	14	at Vanderbilt (03/04/25)
Career:	17	vs Stanford (11/22/23)
SEC:	14	at Vanderbilt (03/04/25)
ASSIS'		
ASSIS Season:	3	vs NC A&T (12/21/24)
Career:	3 (2x)	LAST vs NC A&T (12/21/24)
SEC:	3	vs Alabama (01/08/22)
STEAL	.s	
Season:	. 3 (2x)	LAST vs Florida (01/11/25)
Career:	3 (2x)	LAST vs Florida (01/11/25)
Career: SEC:	3 (2x) 3 (2x)	LAST vs Florida (01/11/25)
BLOCK		
BLOCK Season:	5	VS UCA (12/14/24)
Season. Career:	5 6	
SEC:	4 (2x)	vs Illinois (12/22/21) LAST vs Georgia (03/05/22)
		LAST VS DEULUID (US/US/22)
		Ve Toxac (02/26/2E)
Season:	39:44	vs Texas (02/26/25)
Career:	45:52	vs Stanford (11/22/23)
SEC:	39:44	vs Texas (02/26/25)
_	_	
F0	Ast	TO Blk Stl Pts Ava

								TRE	VON	BRAZ	ILE CA	REER	STAT	ISTIC	S										
Year	GP	GS	Min	Avg	FG	FGA	Pct	3FG	3FGA	Pct	FT	FTA	Pct	0ff	Def	Tot	Avg	PF	F0	Ast	T0	Blk	Stl	Pts	Avg
2021-22 (MIZZOU)	24	22	507	21.1	57	105	.543	10	31	.323	27	46	.587	28	92	120	5.0	30	0	18	27	46	10	151	6.3
2022-23 (ARK) *	9	0	243	27.0	37	77	.481	11	29	.379	21	31	.677	9	45	54	6.0	23	1	9	20	11	9	106	11.8
2023-24 (ARK)	26	23	665	25.6	79	162	.488	24	68	.353	41	59	.695	44	109	153	5.9	61	3	12	39	32	17	223	8.6
2024-25 (ARK)	28	7	519	18.5	63	99	.636	13	36	.361	20	37	.541	34	96	130	4.6	60	1	22	28	33	19	159	5.7
TOTAL	87	52	1934	22.2	236	443	.533	58	164	.354	109	173	.630	115	342	457	5.3	174	5	61	114	122	46	639	7.3

* - Received a medical redshirt



11/16/22 • SOUTH DAKOTA STATE

03/13/24 • vs Vanderbilt (SEC)

R-SOPHOMORE (at ARK)

11/22/23 • vs Stanford 11/23/23 • vs Memphis

11/29/23 • DUKE

JUNIOR (at ARK)

- back-to-back games

03/04/25 • at Vanderbilt

<u>(2)</u> 12 reb

(4)

17 reb

10 reb

11 reb

12 reb

(1)

14 reb

21 pts

13 pts 10 reb

14 pts

13 pts

19 pts

13 pts

16 pts

9 JONAS AIDOO

6-11, 240, F, Grad Sr. || Durham, N.C. || Liberty Heights Athletic Institute || Tennessee

• Last is pronounced AY-doo

- Graduated from Tennessee in August 2024 (B.S. in Journalism & Electronic Media) ... Is pursuing a second undergraduate degree in Arts & Sciences from Arkansas.
 The son of Regina Parker-Aidoo and Tony Aidoo ... Brother: Billy
- 2024 NABC 2nd Team All-District || 2024 1st Team All-SEC (AP) || 2024 2nd Team All-SEC (Coaches) || 2024 SEC All-Defensive Team
 2022-23 Winter SEC Academic Honor Roll || 2021-22 First-Year SEC Academic Honor Roll
- 2024 Arkansas Athletics Fall Departmental Honor Roll
- HAS 18 REBOUNDS THE LAST TWO GAMES (10 at South Carolina and 8 at Vanderbilt)

2024-25 HIGHLIGHTS

- vs ILLINOIS: Played his first extended minutes of the season, playing 10:54 ... Scored two points off an offensive rebound ... Finished with three rebounds.
- at MIAMI: Extended those minutes to 12:19 and was the first sub off the bench ... Scored four points, both dunks.
- UTSA: Got his first start of the year ... Just missed a double-double with seven points and eight rebounds .. Had two blocked shots, two assists and a steal in 26:34.
- vs MICHIGAN: Got his second start and once again just missed a double-double with 11 points and seven rebounds ... Added two steals and two blocked shots.
- vs UCA: Was 6-of-6 from the field and blocked two shots and his +24 was second-best on the team.
- NC A&T: Lead the team in scoring and rebounds while recording his **first double-double as a Razorback** ... Scored a **season-high 17 points** and grabbed a **season-high 11 rebounds** ... Also tied for the team lead with a **season-high three blocked shots**.
- at TENNESSEE: Tied for the team lead with five rebounds and three blocked shots ... Added two steals.
- FLORIDA: Just missed a double-double with 11 points and nine rebounds while playing a season-high 32:08 ... Added two assists and two blocked shots.
- at LSU: Posted his second double-double of the year (11th career) with 12 points and 10 rebounds ... Had five offensive boards, his 11th career time to get at least five offensive rebounds in a game ... Added a season-high four blocked shots
- at TEXAS A&M: Had a season-high three assists with a steal and a blocked shot.
- MISSOURI: Was 2-of-2 from the field in scoring six points while tying for the team lead with five rebounds.
- TEXAS: Scored eight points six in the second half and two free throws in overtime with seven seconds left to clinch the win ... Added two assists, two steals and a blocked shot ... The two assists tied a season high and his two steals tied his SEC career high.
- at SOUTH CAROLINA: Recorded his third double-double as a Razorback (12th overall) with 10 points and 10 rebounds ... In the 19-point loss, was the only Razorback with a positive plus/minus at +4 in 25:26 played.
- at VANDERBILT: Only played 15:40 due to foul trouble but had seven points ad eight rebounds ... Had five of his boards in the first half and scored all seven of his points in the second.

				•	JON	AS I	AIDO	0 2	<u>024</u>	25	9.	AE S'	LAT	<u>s</u>										
Opponent	Date	GS	Min	FG	FGA	Pct	3FG	3A	Pct	FT	FTA	Pct	0	D	Tot	Avg	PF	FO	A	TO	Blk	Stl	Pts	Avg
LIPSCOMB	11/06/24		7	1	2	.500	0	0	.000	0	0	.000	1	2	3	3.0	0	0	0	2	0	0	2	2.0
vs Baylor	11/09/24		9	0	1	.000	0	0	.000	0	0	.000	0	1	1	2.0	0	0	0	1	0	0	0	1.0
TROY	11/13/24		4	0	0	.000	0	0	.000	0	0	.000	0	0	0	1.3	0	0	0	0	0	0	0	0.7
PACIFIC	11/18/24	DI	VP-Inj																					
LITTLE ROCK	11/22/24	DI	VP-Inj																					
UMES	11/25/24	DI	VP-Inj																					
vs Illinois	11/28/24		11	1	1	1.000	0	0	.000	0	0	.000	1	2	3	1.8	0	0	0	0	0	0	2	1.0
at Miami (FL)	12/03/24		12	2	5	.400	0	0	.000	0	0	.000	0	2	2	1.8	0	0	0	0	0	1	4	1.6
UTSA	12/07/24	*	27	3	9	.333	0	0	.000	2	2	1.000	2	5	7	2.7	0	0	2	0	2	1	8	2.7
vs Michigan	12/10/24	*	26	3	6	.500	0	0	.000	5	8	.625	3	4	7	3.3	3	0	0	2	2	2	11	3.9
vs Central Arkansas	12/14/24	*	25	6	6	1.000	0	0	.000	1	2	.500	0	4	4	3.4	1	0	0	0	2	0	13	5.0
N.C. A&T	12/21/24	*	22	7	13	.538	0	1	.000	3	3	1.000	5	6	11	4.2	0	0	2	1	3	1	17	6.3
OAKLAND	12/30/24	*	16	3	4	.750	0	0	.000	0	0	.000	0	2	2	4.0	1		0	1	1	1	6	6.3
at Tennessee	01/04/25	*	29	2	3	.667	0	1	.000	0	2	.000	0	5	5	4.1	2	0	0	1	3	2	4	6.1
OLE MISS	01/08/25	*	17	0	0	.000	0	0	.000	2	3	.667	1	4	5	4.2		0	0	2	1	0	2	5.8
FLORIDA	01/11/25	*	32	4	5	.800	0	0	.000	3	6	.500	2	7	9	4.5	2	0	2	2	3	0	11	6.2
at LSU	01/14/25	*	30	6	13	.462	0	3	.000	0	1	.000	5	5	10	4.9		0	1	3	4	0	12	6.6
at Missouri	01/18/25	*	10	2	2	1.000	0	0	.000	0	0	.000	2	1	3	4.8	2	0	0	1	0	0	4	6.4
GEORGIA	01/22/25	*	17	2	6	.333	0	0	.000	1	2	.500	2	2	4	4.8	2	0	0	0	0	1	5	6.3
OKLAHOMA	01/25/25	*	9	0	0	.000	0	0	.000	0	0	.000	0	1	1	4.5	1		0	1	0	0	0	5.9
at Kentucky	02/01/25		10	0	0	.000	0	0	.000	0	0	.000	0	0	0	4.3		0	0	1	1	0	0	5.6
at Texas	02/05/25		4	1	2	.500	0	0	.000	0	0	.000	0	0	0	4.1	1	0	1	0	0	0	2	5.4
ALABAMA	02/08/25		8	0	3	.000	0	0	.000	0	0	.000	0	1	1	3.9	1		0	0	1	0	0	5.2
LSU	02/12/25		11	1	2	.500	0	0	.000	0	0	.000	0	5	5	4.0	2	0	2	0	1	0	2	5.0
at Texas A&M	02/15/25		20	1	1	1.000	0	0	.000	2	4	.500	0	3	3	3.9	2	0	3	0	1	1	4	5.0
at Auburn	02/19/25		9	0	0	.000	0	0	.000	0	0	.000	0	2	2	3.8	4	0	0	0	0	1	0	4.7
MISSOURI	02/22/25		15	2	2	1.000	0	0	.000	2	4	.500	2	3	5	3.9		0	1	1	1	0	6	4.8
TEXAS	02/26/25		23	3	5	.600	0	0	.000	2	2	1.000	0	4	4	3.9	2	0	2	1	1	2	8	4.9
at South Carolina	03/01/25		27	3	8	.375	0	1	.000	4	6	.667	4	6	10	4.1	4		1	0	0	2	10	5.1
at Vanderbilt	03/04/25		16	2	3	.667	0	0	.000	3	5	.600	3	5	8	4.3	4	•	0	1	0	0	7	5.2
Totals		12	446	55	102	.539	0	6	.000	30	50	.600	33	82	115	4.3	43	0	17	21	27	15	140	5.2

JONAS AIDOO CAREER STATISTICS Pct GP GS Avg FG FGA 3FG Def Avg 3FG Pct FT FTA Pct 0ff 2021-22 (TENN) 19 0 148 7.8 13 40 .325 0 0 .000 14 17 .824 19 23 42 2.2 19 2022-23 (TENN) 25 9 150 108 4.9 637 18.2 76 .507 18 .278 21 .750 171 178 5.1 5 28 63 69 33 28 ΔΔ 17 2023-24 (TENN) 36 36 895 24.9 173 336 .515 3 15 .20 62 99 .626 100 163 263 7.3 78 4 35 36 66 26 411 11.4 2024-25 (ARK) 27 12 16.5 55 102 539 000 50 600 33 82 115 0 17 15 446 30 43 43 21 140 0 27 57 2126 199 317 628 505 39 127 19/ 215 376 59 55 209 5 62 205 655 88



DOUBLE-DOUBLES (12)

SOPHOMORE (at Tennessee)			(1)
02/15/23 • at Alabama		12 pts	11 reb
JUNIOR (at Tennessee)			(8)
11/20/23 • vs Syracuse		14 pts	11 reb
12/12/23 • GA SOUTHERN		29 pts	11 reb
01/06/24 • OLE MISS		24 pts	10 reb
01/13/24 • at Georgia	#	10 pts	15 reb
01/16/24 • FLORIDA	#	19 pts	10 reb
02/03/24 • at Kentucky		11 pts	11 reb
02/114/24 • at Arkansas		23 pts	12 reb
02/24/24 • TEXAS A&M		18 pts	14 reb
SENIOR (at Arkansas)			(3)
12/21/24 • vs NC A&T		17 pts	11 rebs
01/14/25 • at LSU		12 pts	10 rebs
03/01/25 • at South Carolina		10 pts	10 rebs
# - back-to-back games			

AIDOO'S PERSONAL BESTS

POIN	TS	
Season		vs NC A&T (12/21/24)
Career		vs Georgia Southern (12/12/23)
SEC:	24	vs Ole Miss (01/06/24)
FG M	ADE	
Season		vs NC A&T (12/21/24)
Career	• •	at Arkansas (02/15/24)
SEC:	11	at Arkansas (02/15/24)
	TEMP	
Season		vs NC A&T (12/21/24)
Career		vs Ole Miss (01/06/24)
SEC:	19	vs Ole Miss (01/06/24)
3-P0		MADE
Season		
Career	•	LAST vs George Mason (12/05/23)
SEC:	2	at South Carolina (01/07/23)
3-PT		
Season		at LSU (01/14/25)
Career:		LAST at LSU (01/14/25)
SEC:	3	at LSU (01/14/25)
FT M		
Season		vs Michigan (12/10/24)
Career		vs Georgia Southern (12/12/23)
SEC:	6	at Alabama (03/02/24)
	TEMP	
Season		vs Michigan (12/10/24)
Career:		vs Georgia Southern (12/12/23)
SEC:	9	at Alabama (03/02/24)
-	UNDS	
Season		vs NC A&T (12/21/24)
Career		at Georgia (01/13/24)
SEC:	15	at Georgia (01/13/24)
ASSI		
Season		LAST vs Texas (02/26/25)
Career		LAST vs Georgia Mason (12/05/23)
SEC:	4	vs Mississippi State (01/02/23)
STEA		*3 mi33i33ippi 3tate (01/02/23)
Season		LAST at South Carolina (03/01/25)
Career:		LAST vs Kansas (11/22/23)
SEC:	2 (4x)	LAST at South Carolina (03/01/25)
	KED S	
Season		at LSU (01/14/25)
Career:	• •	LAST vs Kentucky (03/09/24)
SEC:	5 (3x) 5 (2x)	
		LAST vs Kentucky (03/09/24)
MINU		va Elarida (01/11/2E)
Season		vs Florida (01/11/25)
Career: SEC:	34:04	at Georgia (01/13/24)
JEU.	34.04	at Georgia (01/13/24)
F F0	Ast	TO Blk Stl Pts Avg
90	3	5 10 4 40 2.1
ר ר	22	20 44 17 170 51



PRESEASON HONORS

#10 overall transfer - 0n3

1 of 20 on Kareem Abdul-Jabbar Center of the Year List

All-SEC (2nd Team) - SEC Media & Coaches

KARTER KNOX



6-6, 220, F, Fr. || Tampa, Fla. || Overtime Elite - RWE

• Major: Communications ... Son of Kevin and Michell Knox ... Siblings are Kevin and Kobe ... His father, Kevin Sr., played wide receiver at Florid State and later with the Arizona Cardinals ... His older brother, Kevin II, was the ninth pick of the 2018 draft and played for Calipari at Kentucky where he was the 2018 SEC Freshman of the Year ... His older brother, Kobe, plays basketball at South Florida.

• HIGH SCHOOL: 2024 McDonald's All-American

- 5 Star by 247 Composite (#22 national) ... ^ Consensus top 30 player in the 2024 class.
 TFAM USA: Played for 2022 USA Baskethall UI7 National Team and helped team to a glassethall UI7 National Team.
- TEAM USA: Played for 2022 USA Basketball U17 National Team and helped team to a gold medal at the 2022 FIBA U17 World Cup .

• 1st 18 games:	16.9 min	6.3 pts	2.8 reb	39-99 FG (39.4%)	15-54 3PT (27.8%)	6 Stls
• Last 12 games %:	33.7 min	10.3 pts	3.9 reb	39-73 FG (53.4%)	13-29 3PT (44.8%)	13 Stls
% - since Boogie Fland	suraerv					

2024-25 HIGHLIGHTS

- UMES: Led the team in scoring with a career-best 21 points ... Was 8-of-14 from the field including 3-of-8 from 3-point ... Added six rebounds ... Also got his first career blocked shot ... Was +44 in 24:10 played.
- MICHIGAN: Scored six points including s 3-pointer in the first half and a key driving basket in the second ... Added three boards.
- UCA: Scored 14 points (second best on the team) with four rebounds and a then career-high three assists.
- NC A&T: Got his first career start and responded with 11 points.
- OAKLAND: Had his most efficient game shooting, going 6-of-8 from the field, 3-of-5 from 3PT and 2-of-2 at the line ... Finished with 17 points.
 GEORGIA: Had a breakout performance in the win, playing a then career-high 33:56 ... Was a team-best +11, in fact, he was the only Hog better than +5 ... Was just 1-of-5 from the field, but the one basket was critical ... Was a career-best 11-of-13 from the line en route to 13 points ... Tied his then career-high with six rebounds ... Scored 12 of the 13 points in the second half and 10 in the final 35-17 run ... Down four with 7:51 left, Knox grabbed an offensive rebound and converted an old-fashion, 3-point play to get the Hogs to within one ... With 6:36, left, he made two free throws to once again get the Hogs to withing one ... With 4:40 left, made two free throws, the first tying the game for the first time and the second giving Arkansas' its first lead ... With 2:51 left, he made two free throws to tie the game at 61.
- at KENTUCKY: Scored 10 points, 8 in the first half ... Added four rebounds and two steals ... Hit a huge 3-pointer with 32 seconds left before halftime to give Arkansas 46-45 lead at the break ... Had two fast break dunks, one in each half.
- at TEXAS: Scored nine points, going 6-of-6 at the line, and led the team with a +10 while playing a career-high 35:51 ... Added two steals ... Made four key free throws inside the final 1:10 ... First, with Arkansas, sank two free throws for an eight-point cushion ... Then, put the game out of reach with two free throws and 23 seconds left to put the Hogs up nine.
- LSU: Played all 20 minutes of the second half ... Had a career-high eight rebounds ... Was 4-of-5 from the field and scored nine points.
 at TEXAS A&M: Had his most efficient game ... Scored an SEC career-high, and led the team, with 17 points, going 7-of-9 from the field including 3-of-4 from 3-point ... Added five rebounds.
- at AUBURN: Scored 11 points as he was 5-of-6 from the field (1-of-1 3PT) and had two steals.
- **MISSOURI:** Played a career-high 36:13 and scored 14 points (5-of-7 FG; 3-of-4 FT).
- at SOUTH CAROLINA: Led the team with 11 points and a career-high five assists ... Scored nine of his 11 inside the final 6:05 as Arkansas
- out-scored the Gamecocks 22-6 over the span ... Was 6-of-6 at the line and added two steals.
- at VANDERBILT: Led the team with a +17 in 26:53 played ... Had 10 points, five rebounds, two assists and a career-high two blocked shots.

						TER	KNO) (?	024	-25	GA	ME S'	LA I	' <u>S</u>									
Opponent	Date	GS	Min	FG	FGA	Pct	3FG	3A	Pct	FT	FTA	Pct	0	D	Tot	Avg	PF FO	A	TO	Blk	Stl	Pts	Avg
LIPSCOMB	11/06/24		11	2	4	.500	1	3	.333	0	0	.000	1	1	2	2.0	10	0	0	0	1	5	5.0
vs Baylor	11/09/24		10	0	3	.000	0	2	.000	0	0	.000	1	3	4	3.0	20	1	1	0	0	0	2.5
TROY	11/13/24		15	0	5	.000	0	2	.000	0	0	.000	2	0	2	2.7	20	0	1	0	1	0	1.7
PACIFIC	11/18/24		22	0	2	.000	0	2	.000	2	2	1.000	0	3	3	2.8	30	2	0	0	0	2	1.8
LITTLE ROCK	11/22/24		18	2	11	.182	0	6	.000	2	4	.500	0	4	4	3.0	20	1	2	0	0	6	2.6
UMES	11/25/24		24	8	14	.571	3	8	.375	2	2	1.000	1	5	6	3.5	20	1	0	1	0	21	5.7
vs Illinois	11/28/24		7	0	0	.000	0	0	.000	0	0	.000	0	1	1	3.1	10	0	1	0	0	0	4.9
at Miami (FL)	12/03/24		8	1	3	.333	0	0	.000	0	0	.000	1	0	1	2.9	10	0	1	0	0	2	4.5
UTSA	12/07/24		19	2	4	.500	1	3	.333	2	3	.667	0	2	2	2.8	0 0	0	1	0	1	7	4.8
vs Michigan	12/10/24		13	2	2	1.000	1	1	1.000	0	1	.000	0	3	3	2.8	10	0	0	0	0	5	4.8
vs Central Arkansas	12/14/24		22	5	8	.625	1	2	.500	3	3	1.000	1	3	4	2.9	10	3	2	0	0	14	5.6
N.C. A&T	12/21/24	*	23	3	9	.333	1	5	.200	4	4	1.000	0	4	4	3.0	20	2	0	1	0	11	6.1
OAKLAND	12/30/24	*	28	6	8	.750	3	5	.600	2	2	1.000	0	3	3	3.0	10	2	1	0	1	17	6.9
at Tennessee	01/04/25	*	17	2	4	.500	2	4	.500	0	0	.000	0	0	0	2.8	20	0	2	1	0	6	6.9
OLE MISS	01/08/25	*	18	1	2	.500	1	2	.500	1	2	.500	0	1	1	2.7	20	1	1	1	0	4	6.7
FLORIDA	01/11/25	*	18	1	7	.143	0	2	.000	2	2	1.000	2	2	4	2.8	30	1	0	1	0	4	6.5
at LSU	01/14/25	*	11	1	6	.167	0	2	.000	0	0	.000	1	3	4	2.8	0 0	0	1	0	1	2	6.2
at Missouri	01/18/25		20	3	7	.429	1	5	.200	0	0	.000	1	1	2	2.8	20	1	0	0	1	7	6.3
GEORGIA	01/22/25	*	34	1	5	.200	0	3	.000	11	13	.846	2	4	6	2.9	30	0	1	0	1	13	6.6
OKLAHOMA	01/25/25	*	35	3	7	.429	2	4	.500	0	0	.000	0	4	4	3.0	10	1	0	1	0	8	6.7
at Kentucky	02/01/25	*	34	4	7	.571	2	3	.667	0	0	.000	1	3	4	3.0	30	1	0	0	2	10	6.9
at Texas	02/05/25	*	35	1	2	.500	1	1	1.000	6	6	1.000	1	3	4	3.1	40	2	2	1	2	9	7.0
ALABAMA	02/08/25	*	30	0	4	.000	0	0	.000	0	0	.000	2	1	3	3.1	20	1	1	0	0	0	6.7
LSU	02/12/25	*	34	4	5	.800	1	2	.500	0	2	.000	1	7	8	3.3	0 0	0	2	1	1	9	6.8
at Texas A&M	02/15/25	*	35	7	9	.778	3	4	.750	0	0	.000	1	4	5	3.4	20	0	1	1	1	17	7.2
at Auburn	02/19/25	*	29	5	6	.833	1	1	1.000	0	2	.000	0	4	4	3.4	10	0	2	1	2	11	7.3
MISSOURI	02/22/25	*	36	5	7	.714	1	3	.333	3	4	.750	0	2	2	3.3	40	0	2	0	1	14	7.6
TEXAS	02/26/25	*	40	3	6	.500	1	2	.500	5	6	.833	0	2	2	3.3	20	2	1	0	0	12	7.7
at South Carolina	03/01/25	*	35	2	6	.333	1	3	.333	6	6	1.000	0	0	0	3.2	20	5	1	0	2	11	7.8
at Vanderbilt	03/04/25	*	27	4	9	.444	0	3	.000	2	2	1.000	2	3	5	3.2	4 0	2	1	2	1	10	7.9
Totals		18	708	78	172	.453	28	83	.337	53	66	.803	21	76	97	3.2	56 O	29	28	12	19	237	7.9





KNOX'S PERSONAL BESTS POINTS Career: 21 vs UMES (11/25/24) SEC at Texas A&M (02/15/25 FG MADE vs UMES (11/25/24) Career: 9 SEC at Texas A&M (02/15/25) FG ATTEMPTED vs UMES (11/25/24) at Texas A&M (02/15/25) Career: 14 **3-POINT FG MADE** Career: 3 (3x) LAST at Texas A&M (02/15/24) SEC at Texas A&M (02/15/25) **3-PT FG ATTEMPTS** vs UMES (11/25/24) Career: 8 SEC at Missouri (01/18/25) FT MADE vs Georgia (01/22/25) Career: 11 SEC vs Georgia (01/22/25) FT ATTEMP red Career: 13 vs Georgia (01/22/25) SEC 13 vs Georgia (01/22/25) REBOUNDS vs LSU (02/12/25) Career: 8 SEC vs LSU (02/12/25 ASSISTS at South Carolina (03/01/25) Career: 5 at South Carolina (03/01/25 SEC STEALS Career: 2 (3x) LAST at Auburn (02/19/25) SEC LAST at Auburn (02/19/25) 2 (3y) BLOCKED SHOTS Career: 2 at Vanderbilt (03/05/25) at Vanderbilt (03/04/25) MINUTES Career: 36:13 vs Missouri (02/22/25) 36:13 vs Missouri (02/22/25) SEC:

								K	ARTE R	R KNO	X CAR	EER	STATE	TICS										
Year	GP	GS	Min	Avg	FG	FGA	Pct	3FG	3FGA	Pct	FT	FTA	Pct	Off	Def	Tot	Avg	PF FO	Ast	T0	Blk	Stl	Pts	Avg
2024-25	30	18	708	23.6	78	172	.453	28	83	.337	53	66	.803	21	76	97	3.2	56 0	29	28	12	19	237	7.9

D.J. WAGNER



6-4, 195, G, So. || Camden, N.J. || Camden HS || Kentucky

 Major: Communications ... Son of Syreeta Brittingham and Dajuan Wagner ... His father played college basketball at Memphis for John Calipari and was drafted sixth overall by the Cleveland Cavaliers in 2002 ... Grandfather is Milt Wagner who won a national championship at Louisville in 1986 (with Kenny Payne) and was a second round pick by the Dallas Mavericks in 1986 ... Siblings are Dayonni Wagner and current Razorback Kareem Watkins.

- TEAM USA: Played for 2022 USA Basketball U17 National Team and helped team to a gold medal at the 2022 FIBA U17 World Cup
- \cdot 2024 SEC All-Freshman Team || \cdot Three-Time SEC Freshman of the Week in 2023-24

PRESEASON HONORS

1 of 30 "Impact Transfers" - College Hoops Today
#38 player - CBS Sports transfer rankings
#92 - ESPN Top 100 Players for 2024-25

- 2nd in the SEC in minutes (34:06) ... Has played all 20 minutes of a half 7x
- SINCE TAKING OVER AT POINT GUARD (last 11 games), is averaging: 33.6 min 11.6 pts 4.5 assists ^ PRIOR TO MOVING TO THE POINT was averaging: 34.2 min • 10.0 pts • 2.7 assists

2024-25 HIGHLIGHTS

• vs BAYLOR: Played a career-high 37:50 vs Baylor and grabbed four rebounds ... • TROY: Had a career-high four steals while adding five assists and a blocked shot ... • PACIFIC: Posted a season-high in points (14) while tying season-highs in rebounds (4) and assists (5). • LITTLE ROCK: Made two 3's inside the final seven minutes to put the Hogs up 13 and later 17 ... • UMES: Had 13 points, making 5-of-11 from the field (3-of-7 from 3PT) ... Had a career-high six rebounds ... Added two steals ... • at MIAMI: Tied his season high with 14 points while making and attempting season highs in field goals (6) and attempts (12) ... Scored nine of his 14 points in the second half, including a 3-pointer to start the frame, in the come-from-behind win ... Finished with five assists and two steals with four assists and both steals coming in the second half ... • UTSA: Tied his career high with six rebounds ... • vs MICHIGAN: Played a key role in Arkansas' second-half surge, going from down eight at halftime to up 18 midway through the second ... Led the team with a +12 and was the only Hog in double-digits for +/- ... Scored a then season-high 16, including 14 in the second half ... Was 7-of-12 from the field and 2-of-3 from 3PT ... Added five assists ... • vs UCA: Scored 13 points (3-of-4 from 3PT) with six assists ... Had a team-best +31 ... • at TENNESSEE: Led the team with a season-high 17 points and tied for the team lead with three assists ... Scored the team's first seven points as Arkansas took a 12-9 lead ... • OKLAHOMA: Had 13 points and led the team with five assists, both his bests in an SEC game this season ... Added four rebounds, which tied his career SEC high ... • at KENTUCKY: Tied his season high with 17 points, all coming in the second half ... In the second half, was 7-of-8 from the field including 2-of-2 from 3-point range ... During a 13-7 run, with Arkansas up six, Wagner scored seven points to put the Hogs up 12 with 8:43 left ... Scored five of Arkansas' final eight points ... Added a season-high eight assists, six in the first half, with just one turnover ... • at TEXAS: Scored 13 points, including the Hoas' first six points of the game ... Put Arkansas up seven with 30 seconds left by making two free throws ... • ALABAMA: Dished out an SEC career-high nine assists (1 shy of his overall career high) ... 6 FT made is season high and an SEC career high ... • LSU: Scored 10 points and dished out seven assists ... • MISSOURI: Tied a season-high with 17 points, 12 in the second half (7-of-8 FT) ... Overall set career highs for FT made (8) and FT attempts (10) ... • TEXAS: Led the team with five assists and was second on the team with 16 points ... Made a free throw with eight seconds left that forced overtime ... • at VANDERBILT: Scored 14 points, all in the second half by going 5-of-8 from the field and 2-of-3 from 3PT ... Led the team with three assists, all in the second half as well, with zero turnovers.

					D.J.	WA	GNE	R 2	024-	25 (GAN	IE S1	A	5										
Opponent	Date	GS	Min	FG	FGA	Pct	3FG	3A	Pct	FT	FTA	Pct	0	D	Tot	Avq	PF I	0	A	TO I	Blk	Stl	Pts	Avq
IPSCOMB	11/06/24	*	32	3	7	.429	0	1	.000	1	1	1.000	0	2	2	2.Ó	2	0	2	3	0	1	7	7.Ó
vs Baylor	11/09/24	*	38	4	10	.400	0	3	.000	0	0	.000	0	4	4	3.0	3	0	1	3	1	1	8	7.5
TROY	11/13/24	*	37	0	4	.000	0	2	.000	0	0	.000	0	2	2	2.7	0	0	5	1	1	4	0	5.0
PACIFIC	11/18/24	*	35	5	9	.556	2	4	.500	2	3	.667	1	3	4	3.0	0	0	5	1	0	2	14	7.3
LITTLE ROCK	11/22/24	*	39	4	10	.400	3	6	.500	0	0	.000	0	5	5	3.4	1	0	1	3	0	3	11	8.0
UMES	11/25/24	*	25	5	11	.455	3	7	.429	0	0	.000	1	5	6	3.8	0	0	3	0	0	2	13	8.8
vs Illinois	11/28/24	*	30	4	9	.444	0	1	.000	0	0	.000	0	0	0	3.3	2	0	3	2	0	0	8	8.7
at Miami (FL)	12/03/24	*	36	6	12	.500	1	2	.500	1	2	.500	0	2	2	3.1	0	0	5	1	0	2	14	9.4
UTSA	12/07/24	*	33	3	7	.429	1	3	.333	0	0	.000	1	5	6	3.4	2	0	0	3	0	1	7	9.1
vs Michigan	12/10/24	*	35	7	12	.583	2	3	.667	0	0	.000	2	1	3	3.4			5	2	0	0	16	9.8
vs Central Arkansas	12/14/24	*	30	5	9	.556	3	4	.750	0	0	.000	0	1	1	3.2	2	0	6	3	0	0	13	10.1
N.C. A&T	12/21/24	*	36	3	8	.375	2	5	.400	2	2	1.000	0	4	4	3.3	1	0	3	1	0	0	10	10.1
OAKLAND	12/30/24	*	35	3	7	.429	2	5	.400	0	0	.000	1	4	5	3.4	2		2	2	0	2	8	9.9
at Tennessee	01/04/25	*	36	6	12	.500	1	5	.200	4	5	.800	0	2	2	3.3	2	0	3	4	0	0	17	10.4
OLE MISS	01/08/25	*	39	4	13	.308	0	5	.000	3	3	1.000	0	2	2	3.2	2	0	0	1	0	0	11	10.5
FLORIDA	01/11/25	*	39	3	11	.273	1	4	.250	2	4	.500	1	3	4	3.3	2	0	3	0	0	1	9	10.4
at LSU	01/14/25	*	33	3	6	.500	2	3	.667	2	2	1.000	0	2	2	3.2	3	0	0	1	0	0	10	10.4
at Missouri	01/18/25	*	28	3	8	.375	0	4	.000	0	0	.000	0	3	3	3.2		0	1	4	0	0	6	10.1
GEORGIA	01/22/25	*	33	3	14	.214	0	3	.000	2	2	1.000	0	3	3	3.2	3		3	1	0	1	8	10.0
OKLAHOMA	01/25/25	*	37	5	12	.417	1	3	.333	2	3	.667	2	2	4	3.2	2		5	2	0	1	13	10.2
at Kentucky	02/01/25	*	37	7	13	.538	2	4	.500	1	2	.500	0	3	3	3.2	2	0	8	1	0	0	17	10.5
at Texas	02/05/25	*	37	4	13	.308	1	4	.250	4	4	1.000	0	3	3	3.2	1	0	4	3	0	1	13	10.6
ALABAMA	02/08/25	*	35	1	6	.167	0	4	.000	6	6	1.000	0	0	0	3.0			9	2	0	1	8	10.5
LSU	02/12/25	*	28	4	8	.500	0	1	.000	2	2	1.000	1	2	3	3.0	· ·	•	7	3	0	0	10	10.5
at Texas A&M	02/15/25	*	27	2	6	.333	0	2	.000	0	1	.000	0	2	2	3.0	2	0	2	3	0	1	4	10.2
at Auburn	02/19/25	*	37	5	12	.417	1	4	.250	0	1	.000	0	2	2	3.0	1	0	5	3	0	1	11	10.2
MISSOURI	02/22/25	*	33	4	10	.400	1	3	.333	8	10	.800	0	1	1	2.9	0	0	3	3	0	2	17	10.5
TEXAS	02/26/25	*	39	5	14	.357	2	4	.500	4	6	.667	0	2	2	2.9	0	0	5	5	0	2	16	10.7
at South Carolina	03/01/25	*	30	2	10	.200	0	4	.000	4	4	1.000	0	2	2	2.8			0	4	0	1	8	10.6
at Vanderbilt	03/04/25	*	30	5	9	.556	2	4	.500	2	2	1.000	0	2	2	2.8			3	0	0	0	14	10.7
Totals		30	1019	118	292	.404	33	107	.308	52	65	.800	10	74	84	2.8	45	0 10	2	65	2	30	321	10.7



Career: 2 vs Stonehill (11/17/23) SEC: MINUTES Season: 38:51 vs Texas (02/26/25) Career: 38:51 vs Texas (02/26/25) SEC: 38:51 vs Texas (02/26/25) SEC: 38:51 vs Texas (02/26/25)

								D	.J. W	AGNE	R CAR	EER S	TATIS	TICS										
Year	GP	GS	Min	Avg	FG	FGA	Pct	3FG	3FGA	Pct	FT	FTA	Pct	Off	Def	Tot	Avg	PF FO	Ast	T0	Blk	Stl	Pts	Avg
2023-24 (UK)	29	28	748	25.8	105	259	.405	28	96	.292	49	64	.766	5	49	54	1.7	45 1	96	43	5	24	287	9.9
2024-25 (ARK)	30	30	1019	34.0	118	292	.404	33	107	.308	52	65	.800	10	74	84	2.8	45 0	102	65	2	30	321	10.7
TOTAL	59	58	1767	29.9	223	551	.405	61	176	.347	101	129	.783	15	123	138	2.3	90 1	198	108	7	54	608	10.3

24 BILLY RICHMOND III

<u>@BillyRichmondl</u> @@billyyyz

6-5, 205, F, Fr. || Memphis, Tenn. || Camden (N.J.) HS

Major: Communications ... • Son of Billy Richmond Jr. and Kimberly Thomas ... Siblings: Brother, Trevor Richmond ... Sisters: Kristian Richmond and McKenzle Thomas
 His father, Billy Jr., began his career at Vanderbilt before transferring to Memphis and playing for John Calipari with the Tigers (2002-04).

- HIGH SCHOOL: 2024 Jordan Brand Classic National Team || 2024 Iverson Classic
- ^ 5 Star by 247 Composite (#25 national)
- ^ Consensus top 40 player in the 2024 recruiting class.
- Stat sheet doesn't show his impact through his high energy Has moved to back-up point guard in Boogie Fland's absence
- Only played one minute vs Michigan due to illness.

2024-25 HIGHLIGHTS

- TROY: Had three rebounds, two steals, two blocked shots and an assist in 14:47 played.
- PACIFIC: Had a breakout game with 9 points, including an alley-oop dunk.
- LITTLE ROCK: Was 2-of-2 from the field and 2-of-2 at the line ... Grabbed a season-high six rebounds.
- UMES: Led the team with a career-high nine rebounds (had three of the team's nine offensive boards) ... Also scored in double figures for the first time with 14 points (6-of-8 FG and 2-of-4 FT).
- vs ILLINOIS: For the second straight game, scored double figures with 12 on 6-of-9 shooting ... Added four rebounds.
- NC A&T: Scored 10 points with five rebounds while dishing out a then career-high three assists and tying a career-high with two steals.
 OAKLAND: Handed out a career-best four assists.
- at KENTUCKY: Only played 10:21, but made an impact as he was +10 ... Scored four points thanks to a steal and a dunk in the first half.
- at TEXAS: Once again, only played nine minutes, but made a big impact in the win as he was +5 ... With Arkansas up seven and 23 seconds left, blocked a layup that led to a Razorback rebound and two free throws made ... Then, provided the 78-70 final score by making two free throws with eight seconds left.
- ALABAMA: Scored nine points, including a big dunk during the Hog's 12-0 run ... Added SEC bests with four rebounds, two steals and a blocked shot.
- LSU: Coach Calipari said of Billy that his energy and effort in the second half "changed the game" for the Razorbacks ... Had four points, three rebounds and he tied his career-high with four assists (zero turnovers) ... Was second on the team at +11.
- at TEXAS A&M: Had an SEC career-high six rebounds.
- MISSOURI: Tied for the team lead with five rebounds, playing just 11:21 due to foul trouble ... Added three assists.
- at SOUTH CAROLINA: Tied his SEC career-high with nine points.
- at VANDERBILT: Tied his career high with two steals ... Scored eight points by making three field goals, all dunks ... Played a career-high 26:53.

															_									
				8 L.	Y 1	ICH	MON	D	20	24-2	25 (JAME	S 1	A_1	<u>s</u>									
Opponent	Date	GS	Min	FG	FGA	Pct	3FG	3A	Pct	FT	FTA	Pct	0	D	Tot	Avg	PF	FO	A	TO I	Blk	Stl	Pts	Avg
LIPSCOMB	11/06/24		15	2	3	.667	0	0	.000	0	0	.000	0	2	2	2.0	1	0	2	1	1	1	4	4.0
vs Baylor	11/09/24		12	1	1	1.000	0	0	.000	2	2	1.000	0	2	2	2.0	2	0	0	1	1	0	4	4.0
TROY	11/13/24		15	2	4	.500	0	0	.000	0	0	.000	1	2	3	2.3	0	0	1	1	2	2	4	4.0
PACIFIC	11/18/24		23	4	7	.571	0	1	.000	1	3	.333	0	3	3	2.5	0	0	1	1	0	0	9	5.3
LITTLE ROCK	11/22/24		20	2	2	1.000	0	0	.000	2	2	1.000	1	5	6	3.2	4	0	1	0	0	0	6	5.4
UMES	11/25/24		21	6	8	.750	0	0	.000	2	4	.500	3	6	9	4.2	2	0	1	1	0	0	14	6.8
vs Illinois	11/28/24		32	6	9	.667	0	2	.000	0	1	.000	2	2	4	4.1	3	0	0	1	0	2	12	7.6
at Miami (FL)	12/03/24		14	1	3	.333	0	0	.000	0	0	.000	1	1	2	3.9	2	0	0	1	0	1	2	6.9
UTSA	12/07/24		11	1	1	1.000	0	0	.000	0	0	.000	0	0	0	3.4	1	0	0	0	0	0	2	6.3
vs Michigan	12/10/24		1	0	0	.000	0	0	.000	0	0	.000	0	0	0	3.1	0	0	0	0	0	0	0	5.7
vs Central Arkansas	12/14/24		19	2	4	.500	0	0	.000	0	0	.000	3	2	5	3.3	3	0	1	1	0	0	4	5.5
N.C. A&T	12/21/24		19	4	6	.667	0	0	.000	2	5	.400	1	4	5	3.4	3	0	3	1	1	2	10	5.9
OAKLAND	12/30/24		23	3	4	.750	0	0	.000	2	2	1.000	1	3	4	3.5	3	0	4	2	0	1	8	6.1
at Tennessee	01/04/25		10	1	4	.250	0	0	.000	0	0	.000	1	1	2	3.4	1	0	0	1	0	1	2	5.8
OLE MISS	01/08/25		7	0	0	.000	0	0	.000	0	0	.000	0	0	0	3.1	2	0	1	1	0	0	0	5.4
FLORIDA	01/11/25		4	0	1	.000	0	0	.000	0	0	.000	1	0	1	3.0	1	0	0	0	0	0	0	5.1
at LSU	01/14/25		10	1	3	.333	0	0	.000	0	0	.000	0	0	0	2.8		0	1	0	0	1	2	4.9
at Missouri	01/18/25		12	2	3	.667	0	0	.000	0	0	.000	0	2	2	2.8	5	1	0	0	1	0	4	4.8
GEORGIA	01/22/25		12	0	1	.000	0	0	.000	2	2	1.000	0	0	0	2.6	2	0	0	1	0	1	2	4.7
OKLAHOMA	01/25/25		9	0	3	.000	0	0	.000	0	0	.000	0	0	0	2.5	1	0	0	1	0	0	0	4.5
at Kentucky	02/01/25		11	2	3	.667	0	0	.000	0	0	.000	0	2	2	2.5	1	0	1	0	0	1	4	4.4
at Texas	02/05/25		10	0	0	.000	0	0	.000	4	4	1.000	1	1	2	2.5	4	0	0	1	1	0	4	4.4
ALABAMA	02/08/25		25	4	6	.667	0	1	.000	1	1	1.000	2	2	4	2.5	4	0	1	2	1	2	9	4.6
LSU	02/12/25		22	2	4	.500	0	1	.000	0	0	.000	0	3	3	2.5		0	4	0	0	0	4	4.6
at Texas A&M	02/15/25		24	2	6	.333	0	1	.000	2	2	1.000	2	4	6	2.7	2		2	4	0	1	6	4.6
at Auburn	02/19/25		19	4	5	.800	0	0	.000	0	0	.000	0	4	4	2.7	2	0	1	1	1	0	8	4.8
MISSOURI	02/22/25		12	2	4	.500	0	0	.000	0	0	.000	2	3	5	2.8	5	1	3	3	1	0	4	4.7
TEXAS	02/26/25		21	3	7	.429	0	0	.000	0	0	.000	1	2	3	2.8	3		3	1	0	0	6	4.8
at South Carolina	03/01/25		25	3	7	.429	0	1	.000	3	4	.750	2	0	2	2.8	<u> </u>	0	2	1	0	0	9	4.9
at Vanderbilt	03/04/25		27	3	7	.429	0	2	.000	2	3	.667	0	2	2	2.8		0	2	7	1	2	8	5.0
Totals		0	485	63	116	.543	0	9	.000	25	35	.714	25	58	83	2.8	63	2	35	35	11	18	151	5.0



RICHMOND'S PERSONAL BESTS

POINTS Career: 9 (2x) LAST at South Carolina (03/01/25) FG MADE Career: 6 (2x) LAST vs Illinois (11/28/24) SEC: 4 (2x) LAST at Auburn (02/19/25) FG ATTEMPTED Career: 9 vs Illinois (11/28/24) SEC: 7 (2x) LAST at South Carolina (03/01/25) SPOINT FG MADE Career: - SEC: SEC: 1 (4x) LAST at South Carolina (03/01/25) FT MADE Career: 4 at Texas (02/05/25) SEC: - Carer
SEC: 9 (2x) LAST at South Carolina (03/01/25) FG MADE Career: 6 (2x) LAST at South Carolina (03/01/25) FG MADE Career: 4 (2x) LAST at Nuburn (02/19/25) FG ATTEMPTED vs Illinois (11/28/24) SEC: SEC: 7 (2x) LAST at South Carolina (03/01/25) SPOINT FG MADE Career: - SEC: - SEC: SPOINT FG ATTEMPTS Career: - SEC: 1 (4x) LAST at South Carolina (03/01/25) FT MADE career: 4 at Texas (02/05/25)
FG MADE Career: 6 (2x) LAST vs Illinois (11/28/24) SEC: 4 (2x) LAST at Auburn (02/19/25) FG ATTEMPTED Career: 9 vs Illinois (11/28/24) SEC: 7 (2x) LAST at South Carolina (03/01/25) 3-POINT FG MADE Career: - SEC: - 3-PT FG ATTEMPTS Career: 2 vs Illinois (11/28/24) SEC: 1 (4x) LAST at South Carolina (03/01/25) FT MADE Career: 4 Career: 4 x south Carolina (03/01/25)
Career: 6 (2x) LAST vs Illinois (11/28/24) SEC: 4 (2x) LAST at Auburn (02/19/25) FG ATTEMPTED Career: 9 vs SEC: 7 (2x) LAST at South Carolina (03/01/25) 3-POINT FG MADE Career: - - 3-PT FG ATTEMPTS Career: 2 vs SEC: - - SEC: 1(4x) LAST at South Carolina (03/01/25) FT MADE Career: 4 Career: 4 at Texas (02/05/25)
SEC: 4 (2x) LAST at Auburn (02/19/25) FG ATTEMPTED Career: 9 vs Illinois (11/28/24) SEC: 7 (2x) LAST at South Carolina (03/01/25) 3-POINT FG MADE Career:
FG ATTEMPTED Career: 9 vs Illinois (11/28/24) sEC: 7 (2x) LAST at South Carolina (03/01/25) SEC: 7 (2x) LAST at South Carolina (03/01/25) sec:
Career: 9 vs Illinois (11/28/24) SEC: 7 (2x) LAST at South Carolina (03/01/25) 3-POINT FG MADE Career: - SEC: 3-PT FG ATTEMPTS Career: x si llinois (11/28/24) SEC: 1 (4x) LAST at South Carolina (03/01/25) FT MADE Career: 4 Career: 4 at Texas (02/05/25)
SEC: 7 (2x) LAST at South Carolina (03/01/25) 3-POINT FG MADE Career:
3-POINT FG MADE Career: SEC: 3-PT FG ATTEMPTS Career: 2 vs Illinois (11/28/24) SEC: 1 (4x) LAST at South Carolina (03/01/25) FT MADE Career: 4 at Texas (02/05/25)
Career:
SEC: 3-PT FG ATTEMPTS Career: 2 SEC: 1 (4x) LAST at South Carolina (03/01/25) FT MADE Career: 4 At Texas (02/05/25)
3-PT FG ATTEMPTS Career: 2 vs Illinois (11/28/24) SEC: 1 (4x) LAST at South Carolina (03/01/25) FT MADE Career: 4 Career: 4 at Texas (02/05/25)
Career: 2 vs Illinois (11/28/24) SEC: 1 (4x) LAST at South Carolina (03/01/25) FT MADE Career: 4 Career: 4 at Texas (02/05/25)
Career: 2 vs Illinois (11/28/24) SEC: 1 (4x) LAST at South Carolina (03/01/25) FT MADE Career: 4 Career: 4 at Texas (02/05/25)
FT MADE Career: 4 at Texas (02/05/25)
FT MADE Career: 4 at Texas (02/05/25)
FT ATTEMPTED
Career: 5 vs NC A&T (12/21/24)
SEC: 4 at Texas (02/05/25)
REBOUNDS
Career: 9 vs UMES (11/25/24)
SEC: 6 at Texas A&M (02/15/25)
ASSISTS
Career: 4 (2x) LAST vs LSU (02/12/25)
SEC: 4 vs LSU (02/12/25)
STEALS
Career: 2 (5x) LAST at Vanderbilt (03/04/25)
SEC: 2 at Vanderbilt (03/04/25)
BLOCKED SHOTS
Career: 2 vs Trov (11/13/24)
SEC: 1 (3x) LAST at Auburn (02/19/25)
MINUTES
Career: 26:53 at Vanderbilt (03/04/25)
SEC: 26:53 at Vanderbilt (03/04/25)

								BILL	Y RICI	HMON	D III (AREE	R STA	TISTI	CS										
Year	GP	GS	Min	Avg	FG	FGA	Pct	3FG	3FGA	Pct	FT	FTA	Pct	0ff	Def	Tot	Avg	PF	F0	Ast	T0	Blk	Stl	Pts	Avg
2024-25	30	0	485	16.2	63	116	.543	0	9	.000	25	35	.714	25	58	83	2.8	63	2	35	35	11	18	151	5.0

44 ZVONIMIR IVIŠIĆ

7-2, 235, F, So. || Vodice, Croatia || Kentucky

Name is pronounced ZVON-uh-meer EE-Vee-sitch ... Major: Communications ... Son of Mladenko and Marina Ivisic
 Has three siblings, Nikola, Jelena and Tomislav ... His twin (younger by four minutes) brother, Tomislav, plays at Illinois and is his life's greatest influence.

- THE FIRST PLAYER (on record) IN NCAA HISTORY to make six 3-pointers, have five blocked shots and have three steals in a single game (vs Troy) - according to Jonathan Wesserman (@NBADraftWass)
- THE FIRST RAZORBACK to have at least 27 points, 7 rebounds, 3 steals and 3 blocked shots in a game (vs Alabama).
- THE 45/60 CLUB: is THE ONLY PLAYER in the NCAA with at least 45 3-pointers made (47) and 55 blocked shots (61).

His 2.1 blocks per game ranks 2nd in the SEC / 20th in the NCAA ... Last 9 games has 4 gms w/ 4 blks and 2 gms w/ 3
 G/GS MIN / AVG FG FG% 3PT 3PT% FT 0-D = REB AVG A BLK PTS/AVG

Last 13 GMS 13/10 351 / 27.0 63-128 .492 26-70 .371 25-36 14-67 = 81 6.2 14 33 177 / 13.6

SOUTH CAROLINA: Once again tied his SEC career-high with four blocked shots ...

2024-25 HIGHLIGHTS

• LIPSCOMB: Scored 12 points, including a personal 8-0 run that helped turn a four-point lead to an 11-point cushion late in the game ... Specifically, hit a 3-pointer and later converted an old-fashioned 3-point play to start the run ... • TROY: Tied for the team lead with a then career-high 19 points (going a career-high 6-of-7 from 3-point range) while adding career highs in both blocked shots (5) and steals (3) ... Played a key role in the Hogs second half dominance, out-scoring Troy 39-22 to erase a one-point halftime deficit) ... Scored 16 of his 19 points in the second half, going 5-of-6 from the field - all 3-pointers ... Also, four of his blocked shots and two of his steals came in the second half ... • UMES: Had 14 points, making 3-of-6 from deep, with six rebounds, three blocked shots and two assists ... • vs ILLINOIS: Facing his twin brother Tomislav, played a strong game with 13 points, making 3-of-6 from 3-point, with two blocked shots (both against Tomislav) and two steals ... Also tied for the team lead with six rebounds ... • at MIAMI: Scored 11 points off the bench and was 3-of-3 from the field (2-of-2 3PT in the second half ... Made a key 3-pointer with 3:59 left to start an 8-0 run that gave Arkansas its first lead and a lead it would not relinguish ... • at MISSOURI: Recorded his first career double-double with 14 points and a then career-high 10 rebounds ... Led the team in scoring, rebounding and steals (2) ... Plaved a career-high 29:30 ... • OKLAHOMA: Scored 10 points with six rebounds. a career-high four assists and three blocked shots ... • at KENTUCKY: Continued his strong play with 14 points, making an SEC career-high four 3-pointers ... After UK cut its deficit to six with 6:58 to play, hit a 3-pointer and the Hogs stayed in control the rest of the way ... • at TEXAS: Had a career-high 12 rebounds (all defensive) and played a career-high 35:24 ... Tied an SEC career high with four blocked shots ... • ALABAMA: Led the team in points, rebounds, steals and blocked shots ... Had a career-high 27 points (career highs with 10 FG and 18 FGA) while going 5-of-9 from 3-point rage ... The 27 points were the most by a Razorback for the season ... Added seven rebounds, tied a career-high with three steals and had three blocked shots ... • LSU: Backed-up his career game with his second-best career game ... Scored 25 points (his second-best effort and just the second time he scored at least 20 points) ... Tied his career high with 10 FG made (10-of-13) and was 3-of-5 from 3-point in 27:59 minutes ... Blocked four shots, tying his SEC career-high ... • at TEXAS A&M: For the second-straight game and third time in four games, tied his SEC career-high with four blocked shots ... Scored 13 points, making a pair of 3-pointers late and posted season highs free throws (5) and free throw attempts (6) ... • at AUBURN: Despite going 0-of-10 (0-of-9 3PT), still led the team with eight rebounds and he blocked three shots while adding two steals ... • MISSOURI: Led the team with 20 points, tying career highs in FT made (7) and FT attempts (7) ... Was 6-of-8 from the field (5-of-5 inside the arc with three dunks) ... Added two steals and two blocked shots ... • TEXAS: Led the team with 18 points, going 3-of-6 from 3-point and 5-of-8 at the line) ... Scored seven of his 17 in overtime (2-2 FG; 3-4 FT) ... Added seven rebounds ... • at

				Z	/ON	MIR		SIC	2024	-25	G/	AME :	ST A	TS									
Opponent	Date	GS	Min	FG	FGA	Pct	3FG	3A	Pct	FT	FTA	Pct	0	D	Tot	Ava	PF FO	A	TO	Blk	Stl	Pts	Avg
LIPSCOMB	11/06/24	*	21	5	6	.833	1	2	.500	1	2	.500	1	2	3	3.0	20	0	2	3	1	12	12.0
vs Baylor	11/09/24	*	17	0	3	.000	0	0	.000	2	2	1.000	3	2	5	4.0	0 0	0	1	1	1	2	7.0
TROY	11/13/24		22	6	8	.750	6	7	.857	1	2	.500	0	2	2	3.3	40	0	3	5	3	19	11.0
PACIFIC	11/18/24	*	27	5	9	.556	2	5	.400	3	4	.750	0	5	5	3.8	20	3	7	3	0	15	12.0
LITTLE ROCK	11/22/24	*	25	3	5	.600	1	3	.333	3	4	.750	0	3	3	3.6	40	0	3	2	1	10	11.6
UMES	11/25/24	*	27	5	8	.625	3	6	.500	1	2	.500	1	5	6	4.0	20	2	0	3	0	14	12.0
vs Illinois	11/28/24	*	22	5	9	.556	3	6	.500	0	0	.000	2	4	6	4.3	30	0	2	2	2	13	12.1
at Miami (FL)	12/03/24		14	4	5	.800	3	4	.750	0	0	.000	1	1	2	4.0	20	1	2	2	0	11	12.0
UTSA	12/07/24	DI	NP-Inj																				
vs Michigan	12/10/24		9	1	3	.333	1	3	.333	0	0	.000	0	1	1	3.7	20	2	2	0	0	3	11.0
vs Central Arkansas	12/14/24		15	0	4	.000	0	3	.000	0	0	.000	0	6	6	3.9	0 0	2	1	2	0	0	9.9
N.C. A&T	12/21/24		13	4	12	.333	0	4	.000	0	0	.000	2	1	3	3.8	40	1	0	0	0	8	9.7
OAKLAND	12/30/24		7	0	1	.000	0	1	.000	0	0	.000	0	2	2	3.7	20	0		1	0	0	8.9
at Tennessee	01/04/25		10	1	2	.500	1	2	.500	0	0	.000	1	2	3	3.6	10	0	2	3	0	3	8.5
OLE MISS	01/08/25		4	0	2	.000	0	1	.000	0	0	.000	0	1	1	3.4	10	0		0	0	0	7.9
FLORIDA	01/11/25		6	0	2	.000	0	1	.000	0	0	.000	1	2	3	3.4	0 0	0	1	1	0	0	7.3
at LSU	01/14/25		7	0	2	.000	0	1	.000	0	0	.000	0	0	0	3.2	20	0	0	0	0	0	6.9
at Missouri	01/18/25		30	6	9	.667	2	5	.400	0	2	.000	3	7	10	3.6	20	1	0	3	2	14	7.3
GEORGIA	01/22/25		22	2	7	.286	1	4	.250	2	2	1.000	1	3	4	3.6	20	0	1	0	0	7	7.3
OKLAHOMA	01/25/25		27	4	10	.400	2	6	.333	0	0	.000	0	6	6	3.7	20	4	1	3	0	10	7.4
at Kentucky	02/01/25	*	25	5	8	.625	4	7	.571	0	0	.000	0	4	4	3.8	20	1	1	0	1	14	7.8
at Texas	02/05/25	*	36	4	10	.400	1	3	.333	0	1	.000	0	12	12	4.1	40	2	1	4	0	9	7.8
ALABAMA	02/08/25	*	31	10	18	.556	5	9	.556	2	4	.500	2	5	7	4.3	30	2	1	3	3	27	8.7
LSU	02/12/25	*	28	10	13	.769	3	5	.600	2	2	1.000	0	3	3	4.2	10	0	1	4	1	25	9.4
at Texas A&M	02/15/25	*	20	3	5	.600	2	3	.667	5	6	.833	2	4	6	4.3	10	1	1	4	0	13	9.5
at Auburn	02/19/25	*	30	0	10	.000	0	9	.000	0	0	.000	1	7	8	4.4	10	0		3	2	0	9.2
MISSOURI	02/22/25	*	27	6	8	.750	1	3	.333	7	7	1.000	2	2	4	4.4	30	0		2	2	20	9.6
TEXAS	02/26/25	*	26	5	11	.455	3	6	.500	5	8	.625	1	6	7	4.5	30	2		1	1	18	9.9
at South Carolina	03/01/25	*	24	2	8	.250	1	5	.200	1	3	.333	1	4	5	4.5	20	0	2	4	1	6	9.8
at Vanderbilt	03/04/25	*	25	6	11	.545	1	5	.200	1	1	1.000	1	4	5	4.6	30	1	1	2	1	14	9.9
Totals		16	597	102	209	.488	47	119	.395	36	52	.692	26	106	132	4.6	<u>60 0</u>	25	46	61	22	287	9.9



<u>@zvonimir_ivisic</u> @zvonimir_ivisic_



IVISIC'S PERSONAL BESTS

POINT	S	
Season:	27	vs Alabama (02/08/25)
Career:	27	vs Alabama (02/08/25)
SEC:	27	vs Alabama (02/08/25)
FG MA	DE	
Season:	10 (2x)	LAST vs LSU (02/12/25)
Career:	10 (2x)	
SEC:	10 (2x)	
FG AT		
Season:	18	vs Alabama (02/08/25)
Career:	18	vs Alabama (02/08/25)
SEC:	18	vs Alabama (02/08/25)
3-POI		
Season:	6	vs Troy (11/13/24)
Career:	6	vs Troy (11/13/24)
SEC:	5	vs Alabama (02/08/25)
Season:	9 AI I	vs Alabama (02/08/25)
Career:	9	vs Alabama (02/08/25)
SEC:	9	vs Alabama (02/08/25)
		VS Alabalila (02/00/25)
FT MA		···· Nii (02/22/25)
Season:	7	vs Missouri (02/22/25)
Career:	7 (2x)	LAST vs Missouri (02/22/25)
SEC:	7 (2x)	LAST vs Missouri (02/22/254)
FT AT		
Season:	8	vs Texas (02/26/25)
Career:	8	vs Texas (02/25/25)
SEC:	5	vs Texas (02/26/25)
REBOU		
Season:	12	at Texas (02/05/25)
Career:	12	at Texas (02/05/25)
SEC:	12	at Texas (02/05/25)
ASSIS		
Season:	4	vs Oklahoma (01/25/25)
Career:	4	vs Oklahoma (01/25/25)
SEC:	4	vs Oklahoma (01/25/25)
STEAL		
Season:	3 (2x)	LAST vs Alabama (02/08/25)
Career:	3 (2x)	LAST vs Alabama (02/08/25)
SEC:	3	vs Alabama (02/08/25)
BLOCK		
Season:	5	vs Troy (11/13/24)
Career:	5	vs Troy (11/13/24)
SEC:	4 (5x)	LAST at South Carolina (03/01/25)
MINUT		
Season:	35:24	at Texas (02/05/25)
Career:	35:24	at Texas (02/05/25)
SEC:	35:24	at Texas (02/05/25)

								ZV(DNIMI	R IVIS	SIC CA	REER	STAT	STIC	5									
Year	GP	GS	Min	Avg	FG	FGA	Pct	3FG	3FGA	Pct	FT	FTA	Pct	0ff	Def	Tot	Avg	PF FO	Ast	T0	Blk	Stl	Pts	Avg
2023-24 (UK)	15	0	1476	11.7	30	52	.577	6	16	.375	17	22	.723	16	33	49	3.3	23 1	9	15	20	5	83	5.5
2024-25 (ARK)	29	16	597	20.6	102	209	.488	47	119	.395	36	52	.692	26	106	132	4.6	60 0	25	46	61	22	287	9.9
TOTAL	44	16	773	17.6	132	261	.506	53	135	.393	53	74	.716	42	139	181	4.1	83 1	34	61	81	27	370	8.4

JADEN KARULETWA 0

6-5, 185, G, Fr. || Sun Valley, Calif. || Village Christian HS

First Name is Pronounced: Car-RUE-leh-Twah
Son of Arthur and Amy Karuletwa ... His dad played basketball at Master's University in Ventura, Calif.
Has a younger sister, Zuri

• Missed the first 10 games of the season with a wrist injury.

2024-25 HIGHLIGHTS

• at SOUTH CAROLINA: Saw his first SEC action



pponent	Date	GS	Min	FG	FGA	Pct	3FG	3A	Pct	FT	FTA	Pct	0	D	Tot	Ava	PF FO	A	TO	Blk	Stl	Pts	Ava	POINTS	
IPSCOMB	11/06/24	DI	(P-Ini																					Career:	
s Baylor	11/09/24	DI	(P-Inj																					SEC:	
ROY	11/13/24	DI	(P-Inj																					FG MADE	
ACIFIC	11/18/24	DI	(P-Inj																					Career:	
ITTLE ROCK	11/22/24	DI	(P-Inj																					SEC:	
IMES	11/25/24	DI	(P-Inj																					FG ATTEM	PTED
s Illinois	11/28/24	DI	(P-Inj																					Career: 1	vs NC A&T (12/21/24)
t Miami (FL)	12/03/24	DI	(P-Inj																					SEC:	
ITSA	12/07/24	DI	(P-Inj																					3-POINT F	G MADE
s Michigan	12/10/24	DI	(P-Inj																					Career:	
s Central Arkansas	12/14/24		1	0	0	.000	0	0	.000	0	0	.000	0	0	0	0.0	0 0	0	0	0	0	0	0.0	SEC:	
I.C. A&T	12/21/24		2	0	1	.000	0	0	.000	0	0	.000	0	0	0	0.0	10	0	0	0	0	0	0.0	3-PT FG A	TTEMPTS
AKLAND	12/30/24		DNP																					Career:	
t Tennessee	01/04/25		DNP																					SEC:	
LE MISS	01/08/25		DNP																					FT MADE	
LORIDA	01/11/25		DNP																					Career:	
t LSU	01/14/25		DNP																					SEC:	
t Missouri	01/18/25		DNP																					FT ATTEM	PTED
EORGIA	01/22/25		DNP																					Career:	
KLAHOMA	01/25/25		DNP																					SEC:	
t Kentucky	02/01/25		DNP																					REBOUNDS	6
t Texas	02/05/25		DNP																					Career:	•
LABAMA	02/08/25		DNP																					SEC:	
SU	02/12/25		DNP																					ASSISTS	
t Texas A&M	02/15/25		DNP																					Career:	
t Auburn	02/19/25		DNP																					SEC:	
IISSOURI	02/22/25		DNP																					STEALS	
EXAS	02/26/25		DNP																					Career:	
t South Carolina	03/01/25		2	0	0	.000	0	0	.000	0	0	.000	0	0	0	0.0	0 0	0	0	0	0	0	0.0	SEC:	
t Vanderbilt	03/04/25		DNP																					BLOCKED	SHOTS
otals		0	5	0	1	.000	0	0	.000	0	0	.000	0	0	0	0.0	10	0	0	0	0	0	0.0	Career:	

SEC: **MINUTES Career: 1:53** SEC: 1:53 at South Carolina (03/01/25) at South Carolina (03/01/25)

								JAD	EN KA	RULE	TWA (ARE	ER STA	TISTI	CS										
Year	GP	GS	Min	Avg	FG	FGA	Pct	3FG	3FGA	Pct	FT	FTA	Pct	0ff	Def	Tot	Avg	PF	F0	Ast	T0	Blk	Stl	Pts	Avg
2024-25	3	0	5	1.7	0	1	.000	0	0	.000	0	0	.000	0	0	0	0.0	1	0	0	0	0	0	0	0.0

5 CASMIR CHAVIS

<u>
 @casmirchavis11</u>
 @<u>ijiggy.cash11</u>

6-0, 185, G, Fr. || Minneapolis, Minn. || Park Center Senior HS

Name is pronounced CASH-mere CHAY-vis ... Likes to be called "Cash" ... Originally signed with Washington (Fall 2023) but was released from his NLI.
 Major: Recreation and Sport Management ... Son of Tiarra Chavisi • Ssiblings, Chrisette Chambers and Chaing Ring

				C	ASM	IIR C	HA	IS i	2024	-25	GA	ME S	1/	TS										
Opponent	Date	GS	Min	FG	FGA	Pct	3FG	3A	Pct	FT	FTA	Pct	0	D	Tot	Avg	PF	FO	A	TO	Blk	Stl	Pts	Avç
LIPSCOMB	11/06/24		DNP																					
vs Baylor	11/09/24		DNP																					
TROY	11/13/24		DNP																					
PACIFIC	11/18/24		DNP																					
LITTLE ROCK	11/22/24		DNP																					
UMES	11/25/24		6	1	3	.333	0	0	.000	0	0	.000	0	1	1	1.0	0	0	0	1	0	0	2	2.0
vs Illinois	11/28/24		DNP																					
at Miami (FL)	12/03/24		DNP																					
UTSA	12/07/24		DNP																					
vs Michigan	12/10/24		DNP																					
vs Central Arkansas	12/14/24		DNP																					
N.C. A&T	12/21/24		DNP																					
OAKLAND	12/30/24		DNP																					
at Tennessee	01/04/25		DNP																					
OLE MISS	01/08/25		DNP																					
FLORIDA	01/11/25		DNP																					
at LSU	01/14/25		DNP																					
at Missouri	01/18/25		DNP																					
GEORGIA	01/22/25		DNP																					
OKLAHOMA	01/25/25		DNP																					
at Kentucky	02/01/25		DNP																					
at Texas	02/05/25		DNP																					
ALABAMA	02/08/25		DNP																					
LSU	02/12/25		DNP																					
at Texas A&M	02/15/25		DNP																					
at Auburn	02/19/25		DNP																					
MISSOURI	02/22/25		DNP																					
TEXAS	02/26/25		DNP																					
at South Carolina	03/01/25		DNP																					
at Vanderbilt	03/04/25		DNP																					
Totals		0	6	1	3	.333	0	0	.000	0	0	.000	0	1	1	1.0	0	0	0	1	0	0	2	2.0

C	HAVI	S' PERSONAL BESTS
POINT	S	
Career:	2	vs UMES (11/25/24)
FG MA	DE	
Career:	1	vs UMES (11/25/24)
FG AT	TEMP'	TED
Career:	3	vs UMES (11/25/24)
3-P01	NT FG	MADE
Career:		
3-PT I	FG AT	TEMPTS
Career:		
FT MA	DE	
Career:		
FT AT	TEMP	FED
Career:		
REBO	JNDS	
Career:	1	vs UMES (11/25/24)
ASSIS	TS	
Career:		
STEAL	.s	
Career:		
BLOCK	(ED S	HOTS
Career:		
MINUT	ES	
Career:	5:44	vs UMES (11/25/24)

									CA	SMI	2 C	HAV	IS C	ARE	ER S	17.11	ST	CS											
Year GP	GS	Min	Avq		FG	FGA	Pc	t	3FG	3FG/	ł	Pct	F	T F	TA	Pct	0	ff	Def	Tot	Avg	PF	FO A	۱st	T0	Blk	Stl	Pt	s Avq
2024-25 1	0	6	6.0	\mathbf{T}	1	3	.33	3	0	0	.0	00	()	0	.000		0	1	1	1.0	0	0	0	1	0	0	i	2 2.0
				'																							-		
8 M	ELO) S	A	N(C	H	Z										\mathbb{X}^{0}	<u>a</u> Me	loSai	nche	z23		D)UB	LE-	DOU	IBLE	IS (2	<u>?)</u>
6-4	185, G, Jr.	I San D	linan	Cali	;f	Vorit	ac Ac	ndon		lawai	i Da	cific					6	a me	lo				FRESHM/						(1)
0-4, 1	105, 0, JI.	Sali D	riego	, Udii	n.	vento	IS ACC	luell	IY F	dwdi	Ird	CIIIC					~		_	-			07/03/23	 CONC 	ORDIA	\-IRVINE		16 pts	12 rebs
• First Name is Emilio .	Maior: Comn	nunicatio	ns •	Selec	ted fo	r the M	lexican	Natio	nal Tea	m for 2	024-	25 FIB/	a com	petition	n								SOPHOM	ADE 4	4 Manua				41
• Son of Javier and Ma																							02/08/24					16 ntc	(1) 10 rebs
																							02/00/24	- CON	UNDI	H-IN VIN	-	io pis	IO TEDS
				M	ELO	SA	NCH	74	2024	-25	GA	ME S	374	S									SANO	ਗਾਦ	19	0506			878
Opponent	Date	GS		FG	FGA	Pct	3FG	3A	Pct	FT	FTA	Pct	0	D 1	Tot Av	g PF	FO	A T	O Blk	Stl	Pts Av	/g		1114		1110			
LIPSCOMB	11/06/24		DNP																			_	POINTS Career: 3	2	ve Cli	ippery R	lack (1	126/22	1
vs Baylor	11/09/24		DNP																				FG MAD		42 21	ірреі у п	IUCK (II	/20/23	1
TROY	11/13/24		DNP																			_	Career: 1		at Ho	ly Name	ac (01/	26/231	
PACIFIC	11/18/24		DNP																				FG ATTI			ny Name	c3 (01/	20/23/	
LITTLE ROCK UMES	11/22/24 11/25/24		DNP	0	1	.000	0	1	000	0	0	000	0	0	0 0	n n	0	•	0 0	0	0 0	0	Career: 1			vs Poin	t I oma	01/2	5/24)
umes vs Illinois	11/23/24		DNP	0		.000	U		.000	U	U	.000	U	U	0 0.	DO	U	0	00	<u> </u>	00.	.0	3-POINT					. (01/20	4- 4
at Miami (FL)	12/03/24		DNP																			-	Career: 6				nerv Ro	ock (11/	26/23)
UTSA	12/07/24		DNP																				3-PT FG						
vs Michigan	12/10/24		DNP																				Career: 1				d of Ar	t (01/11	/24)
vs Central Arkansas	12/14/24		1	0	0	.000	0	0	.000	0	0	.000	0	0	0 0.	D 0	0	0	0 0	0	0 0.	.0	FT MAD	E					
N.C. A&T	12/21/24		DNP																				Career: 1	0 (3x)	LAST	vs CSU	SB (12	/17/23)	
OAKLAND	12/30/24		DNP																				FT ATTE						
at Tennessee	01/04/25		DNP																				Career: 1		LAST	vs CSU	SB (12	/17/23)	
OLE MISS	01/08/25		DNP																			_	REBOUN						
FLORIDA	01/11/25		DNP																				Career: 1		vs Co	ncordia	-Irvine	(01/03	/23)
at LSU at Missouri	01/14/25 01/18/25		DNP DNP																				ASSIST			_			•
GEORGIA	01/10/25		DNP																				Career: 5		VS AZ	usa Pac	itic (O	1/23/24)
OKLAHOMA	01/25/25		DNP																			_	STEALS		1 4 6 7		CD /12	/17/221	
at Kentucky	02/01/25		DNP																				Career: 4 BLOCKE				3D (12	/11/23)	
at Texas	02/05/25		DNP																				Career: 2				of Art (01/2/	231
ALABAMA	02/08/25		DNP																						at AC	auciny	MIL	01/24/	LJ)
LSU	02/12/25		DNP																						vs l ir	ncoln (C	A) (12)	18/23)	
at Texas A&M	02/15/25		DNP																			_			13 11	iooni (o	A) (16)		
at Auburn	02/19/25		DNP																										
MISSOURI	02/22/25		DNP																			_							
TEXAS	02/26/25		DNP																										
at South Carolina at Vanderbilt	03/01/25 03/04/25		DNP DNP	_																									
at vanderblit Totals	03/04/25	0	2	0	1	.000	0	1	.000	0	0	.000	0	0	0 0.	0 0	0	0	0 0	0	0 0.	0							
101013		U	J	U		.000	U		.000	U	U		U	0	U U.	U	U	v	U		U U.								

								ME	LO S	ANCH	EZ CA	REER	STATI	STICS	5									
Year	GP	GS	Min	Avg	FG	FGA	Pct	3FG	3FGA	Pct	FT	FTA	Pct	Off	Def	Tot	Avg	PF FO	Ast	T0	Blk	Stl	Pts	Avg
2022-23 (HPU)	28	28	1964	34.4	144	293	.491	74	158	.468	42	55	.764	21	90	111	4.0	60 0	40	49	17	29	404	14.4
2023-24 (HPU)	29	29	996	34.3	130	361	.360	73	211	.346	91	114	.798	14	126	140	4.8	60 0	49	46	9	26	424	14.6
2024-25 (ARK)	2	0	3	1.5	0	1	.000	0	1	.000	0	0	.000	0	0	0	0.0	0 0	0	0	0	0	0	0.0
Total	59	57	1963	34.3	274	655	.417	147	370	.396	133	169	.787	35	216	251	4.4	120 0	89	95	26	55	828	14.3

AYDEN KELLEY

3 .333 .000

0 1 0 .000 1 0

0



KELLEY'S PERSONAL BESTS POINTS

Career: 2 vs NC A&T (12/21/24) 5-10, 170, G, Fr. || Mmephis, Tenn. || Northpoint (Miss.) Christian HS SEC: FG MADE Career: 1 • Major: Busineess ... Son of Antonio Burks and Ayena Harris ... Siblings, Adrielle Harris, Antonio Harris, Breanna Burks ... His father, Antonio, played three seasons at Memphis under John Calipari at Memphis from 2001-04 ... Stepfather Tony Harris, a former Tennessee Volunteers star point guard from 1997-01. vs NC A&T (12/21/24) SEC: FG ATTEMPTED Career: 2 vs U **AYDEN KELLEY 2024-25 GAME STATS** vs UMES (11/25/24) GS Min FG FGA Pct 3FG 3A Pct FT FTA Pct 0 D Tot Avg PF FO A TO Blk Sti Pts Avg Opponent LIPSCOMB Date Date 11/06/24 11/09/24 11/13/24 11/18/24 11/22/24 SEC DNP **3-POINT FG MADE** vs Baylor TROY PACIFIC DNP Career: DNP SEC: DNP **3-PT FG ATTEMPTS** LITTLE ROCK DNP vs UMES (11/25/24) Career: 1 0.0 UMES 11/25/24 2 .000 1 .000 0 0 .000 0 1 1.0 0 0 0 0 0 0 0 0 1 0 SEC vs Illinois at Miami (FL) DNP 11/28/24 FT MADE 12/03/24 DNP Career: 12/07/24 12/10/24 12/14/24 UTSA DNP UISA vs Michigan vs Central Arkansas N.C. A&T OAKLAND SEC DNP FT ATTEMPTED DNP 12/14/24 12/21/24 12/30/24 01/04/25 01/08/25 01/11/25 01/14/25 01/18/25 01/22/25 01/22/25 Career: 1 1.000 0 0 .000 0 0 .000 0 0 0 0.5 0 0 0 0 0 0 1.0 2 SEC: DNP REBOUNDS at Tennessee OLE MISS FLORIDA DNP vs UMES (11/25/24) Career: 1 DNP SEC DNP ASSISTS at LSU DNP Career: at Missouri GEORGIA DNP SEC: DNP STEALS OKLAHOMA DNP 01/23/23 02/01/25 02/05/25 02/08/25 02/12/25 02/15/25 Career: at Kentucky DNP SEC: at Texas Alabama DNP **BLOCKED SHOTS** DNP DNP Career: SEC: LSU at Texas A&M DNP 02/19/25 02/22/25 02/26/25 03/01/25 MINUTES at Auburn MISSOURI TEXAS DNP vs UMES (11/25/24) Career: 2 DNP DNP SEC: at South Carolina DNP at Vanderbilt **Totals** 03/04/25 DNP 4

AVDEN VELLEV GADEED STATISTICS

0 0

0

0 0 0

1 1.0

1.0

2

202425 2 0 4 2.0 1 3 .333 0 1.000 0 0.000 1 0 1.057 0 <th></th> <th></th> <th></th> <th></th> <th></th> <th></th> <th></th> <th></th> <th></th> <th>AY</th> <th>D E N</th> <th></th> <th></th> <th>Y CA</th> <th>1144</th> <th>R S</th> <th>AIS</th> <th>TICS</th> <th></th>										AY	D E N			Y CA	1144	R S	AIS	TICS											
202425 2 0 4 2.0 1 3 .333 0 1.000 0 0.000 1 0 1.057 0 <td>Year GP</td> <td>GS</td> <td>Min</td> <td>Avo</td> <td>g 🛛</td> <td>FG</td> <td>FGA</td> <td>Pc</td> <td>t I</td> <td>3FG</td> <td>3FGA</td> <td>P</td> <td>ct 🛛</td> <td>FT</td> <td>FT</td> <td>A</td> <td>Pct</td> <td>0ff</td> <td>Def</td> <td>Tot</td> <td>Avg</td> <td></td> <td>PF FO</td> <td>Ast</td> <td>T0</td> <td>Blk</td> <td>Stl</td> <td>Pts</td> <td>Avg</td>	Year GP	GS	Min	Avo	g 🛛	FG	FGA	Pc	t I	3FG	3FGA	P	ct 🛛	FT	FT	A	Pct	0ff	Def	Tot	Avg		PF FO	Ast	T0	Blk	Stl	Pts	Avg
WATKINS' PERSONAL DEST Control Sr. // Canden, N.J. // Kingsway Regional KS // Kentucky Image: Control Sr. // Canden, N.J. // Kingsway Regional KS // Kentucky Control Sr. // Canden, N.J. // Kingsway Regional KS // Kentucky Control Sr. // Canden, N.J. // Kingsway Regional KS // Kentucky Control Street Britingham and his stepfather is Dajuan Wagner, who played at Memphis for John Calipari Siblings are Dayonal Wagner and current Razorback D.J. Wagner. Control Street Britingham and his stepfather is Dajuan Wagner, who played at Memphis for John Calipari Siblings are Dayonal Wagner and current Razorback D.J. Wagner. Control Street Britingham and his stepfather is Dajuan Wagner, who played at Memphis for John Calipari Siblings are Dayonal Wagner and current Razorback D.J. Wagner. Control Street Britingham and his stepfather is Dajuan Wagner, who played at Memphis for John Calipari Siblings are Dayonal Wagner and current Razorback D.J. Wagner. Control Street Britingham and his stepfather is Dajuan Wagner, who played at Memphis for John Calipari Siblings are Dayonal Wagner and current Razorback D.J. Wagner. Control Street Britingham and his stepfather is Dajuan Wagner, who played at Memphis for John Calipari Siblings are Dayonal Wagner. Control Street Britingham and his stepfather is Dajuan Wagner. Mithing Market Mit Co2/OS/20 Control Street Britingham and his stepfat	2024-25 2	0	4	2.0	ΰĒ	1	3	.33	3	0	1	.00	0	0		0.	000	1	0	1			0 0	0	0	0	0	2	1.0
CARCELEN IVALUNS Seg. 175, 6, Grd. Sr Camden, N.J. Kingsway Regional HS Kentucky * Mother is Syreeta Brittingham and his stepfather is Dajuan Wagner, who played at Memphis for John Calipari Siblings are Dayoani Wagner and current Razorback D.J. Wagner. CARCELAN WAATKINS 2024-22 GAME STATS CARCELAN WAATKINS 2024-22 GAME STATS COMMODE		• 1	•		· I		•		- 1	•	•		• 1	•		• •	1		•			1	• • •	•	•	•	• 1	-	
CARCELEN IVALUNS Seg. 175, 6, Grd. Sr Camden, N.J. Kingsway Regional HS Kentucky * Mother is Syreeta Brittingham and his stepfather is Dajuan Wagner, who played at Memphis for John Calipari Siblings are Dayoani Wagner and current Razorback D.J. Wagner. CARCELAN WAATKINS 2024-22 GAME STATS CARCELAN WAATKINS 2024-22 GAME STATS COMMODE			_				_																			PDC	ONAL	DECT	
5-8, 175, G, Grd. Sr. // Camden, N.J. // Kingsway Regional HS // Kentucky Sc		ΛDΕ		M	W	ΙΛ	Т	ΚI	ΛI	S								a		at					12.	PERO	UNAL	BF9	2
5-8, 175, G, Grd. Sr. // Camden, N.J. // Kingsway Regional HS // Kentucky Sc																	ع	<u>en</u>	ellin	dl									
• Mother is Syreeta Brittingham and his stepfather is Dajuan Wagner, who played at Memphis for John Calipari Siblings are Dayonni Wagner and current Razorback D.J. Wagner. FG MADE (Martielini WATKINIS*2024-225 GAME STATS (Martielini WATKINIS*2024-225 GAME STATS For ATTEMPTED (USCOMB 11\0674 (DP) (Martielini WATKINIS*2024-225 GAME STATS For ATTEMPTED (USCOMB 11\0674 (DP) (DP) (Martielini WATKINIS*2024-225 GAME STATS For ATTEMPTED (USCOMB 11\0674 (DP) (DP) (DP) (DP) (USCOMB 11\0674 (DP) (DP) (DP) (DP) (ITE FC) (D/2/2/4 (DP) (DP) (DP) (ITE FC) (D/2/2/4 (DP) (DP) (Schift A) (DP) (DP) (DP) (DP) (ITE FC) (D/2/2/2 (DP) (DP) (DP)	LLC 0 1		c- 11	C	dan		v:				1 uc 11	Vank																	
* Mother is Syneets Brittingham and his steptather is Dajaan Wagner, who played at Memphis for John Calipari Sublings are Dayonin Wagner and current Hazorback D.J. Wagner	5-8, 1	75, G, Gra.	sr	Cam	aen,	N.J.	II NIN	gsway	/ ке	gionai	H2	кепт	иску																
Larget: ** Concent Date Careet: ** Digoonent Date Careet: ** Digoonent Date Careet: ** Digoonent Date Careet: 1(a) Careet: 1(a) Careet: 1(a) Last at Vanderbilt (02/06/24) Septor 11/09/24 DNP TROY 11/1/3/24 DNP TROY 11/1/3/24 DNP UTICL ROOK 11/26/24 2 0 0.00 0.0 0.00 0 0.00 0.0 0.0 0.0 0.0 0.0 0.0 0.0 0.0 0.0 0.0 0.0 0.0 0.0 0.0 0.0 0.0 0.0 0.0 0.0 </td <td>Mother is Syreeta Brit</td> <td>ttingham and hi</td> <td>is stenfa</td> <td>ther is</td> <td>Daiua</td> <td>n Waar</td> <td>ner, whi</td> <td>o nlaveo</td> <td>l at Mi</td> <td>emnhis</td> <td>for John</td> <td>n Calina</td> <td>ari 9</td> <td>Siblina</td> <td>are Da</td> <td>vonni l</td> <td>Vagner a</td> <td>nd curre</td> <td>nt Razo</td> <td>rback D</td> <td>).J. Waane</td> <td>er.</td> <td></td> <td></td> <td></td> <td></td> <td></td> <td></td> <td></td>	Mother is Syreeta Brit	ttingham and hi	is stenfa	ther is	Daiua	n Waar	ner, whi	o nlaveo	l at Mi	emnhis	for John	n Calina	ari 9	Siblina	are Da	vonni l	Vagner a	nd curre	nt Razo	rback D).J. Waane	er.							
Opponent Date 65 Min F6 F64 Pct 376 3. Pct F F1A Pct 0 D Tot Avg PF A TO Bits Str Pts Avg UPSCUBB 11/06/24 DNP Str FTA Pct 0 D Tot Avg PF A TO Bits Str Pts Avg PF A TO Bits Avg PF A TO Bits Avg PF Avg PF Avg PF Avg Avg PF Avg PF Avg Avg PF Avg PF Avg PF Avg Avg PF Avg Avg PF Avg Avg	mother is syreeta bin		is stepia	uner 15	1	- 1		1.1		1				- 1		yonni i	agner a		ne nazo	Duck D	.o. magin								
Oppositie Deale CS Mill To Tok PCL PT <pia< th=""> PCL D DL A D Disk SU PL Career: 1(4) Career: 1(3) Last at Vanderbilt (02/06/24) SEC Career: 1(3) Last at Vanderbilt (02/06/24) SEC SEC </pia<>					KA	3 = =	MW		NS	202	4-25	G G A	ME	STA	TS														
II/C3Umb II/C3/24 DNP SEC: 1/2X Last at Vanderbilt (02/06/24) TROY 11/32/4 DNP	Dpponent	Date	GS	Min	FG	FGA	Pct	3FG	3A	Pct	FT I	FTA	Pct	0	D To	t Avq	PF FC) A	TO BI	k Stl	Pts	Avg							
B: berynu 11/07/24 DNP TROY 11/13/24 DNP PACIFIC 11/13/24 DNP UTTLE ROCK 11/22/24 DNP UMES 11/25/24 2 0 0.000 0 0.000 0	LÍPSCOMB	11/06/24		DNP																									
Indiant 10/13/21 0 m PACIFIC 11/18/24 0 MP	vs Baylor	11/09/24		DNP																							erdiit (UZ/	06/24)	
TACHTL III/10/24 DWR UITLE ROCK II/22/24 DNP		11/13/24		DNP																					5 MAI	DE			
Lintervola II/22/24 DWP UMES 11/28/24 0	PACIFIC	11/18/24		DNP																				••					
Official 11/23/24 D P Career: 1 (3) Last at Vanderbilt (02/06/24) String 12/07/24 DNP DNP DNP DNP DNP VISING 12/07/24 DNP DNP DNP DNP DNP VISING 12/07/24 DNP DNP DNP DNP DNP DNP VISING 12/10/24 DNP	LITTLE ROCK	11/22/24		DNP																									
10/0017 DN1 11/0013 10/0017 DN1 11/0014 DNP UTSA 12/07/24 DNP vs Gentral Arkansas 12/10/24 DNP vs Central Arkansas 12/10/24 DNP MIAMI (1) 12/20/24 DNP Vs Central Arkansas 12/10/24 DNP ALXAT 12/21/24 1 0 0.000 0 0.000 0 0.00	UMES	11/25/24		2	0	0	.000	0	0	.000	0	0	.000	0	1	1 1.0	0 0	0	0	0 0	0	0.0							
at main (11) 12/07/24 DW UTSA 12/07/24 DWP vs Central Arkansas 12/14/24 2 0 0.000 0 0.000 0 0.00 0.00 0.00 0 0.00 0 0.00 0 0.00 <td>/s Illinois</td> <td>11/28/24</td> <td></td> <td>DNP</td> <td></td> <td>1</td>	/s Illinois	11/28/24		DNP																									1
OTSA 12/01/24 DNP vs Scentral Arkansas 12/10/24 DNP vs Scentral Arkansas 12/11/24 2 0 0.000 0	at Miami (FL)	12/03/24		DNP																					Last	at vand	erdiit (UZ/	06/24)	
VS. Michagan 12/0/24 D M D M VS. Michagan 12/0/24 Z O 0.000 O 0.000 O 0.000 O 0.000 O 0.000 0 0.000	UTSA	12/07/24		DNP																									
VS Central rivinalisas 12/19/24 1 0 <t< td=""><td>/s Michigan</td><td>12/10/24</td><td></td><td>DNP</td><td></td><td></td><td></td><td></td><td></td><td></td><td></td><td></td><td></td><td></td><td></td><td></td><td></td><td></td><td></td><td></td><td></td><td></td><td></td><td></td><td></td><td></td><td></td><td></td><td></td></t<>	/s Michigan	12/10/24		DNP																									
Internet Internet <th< td=""><td>vs Central Arkansas</td><td>12/14/24</td><td></td><td>2</td><td>0</td><td>0</td><td>.000</td><td>0</td><td>0</td><td>.000</td><td>0</td><td>0</td><td>.000</td><td>0</td><td>0 (</td><td>D 0.5</td><td>0 0</td><td>0</td><td>0</td><td>00</td><td>0</td><td>0.0</td><td></td><td></td><td></td><td></td><td></td><td></td><td></td></th<>	vs Central Arkansas	12/14/24		2	0	0	.000	0	0	.000	0	0	.000	0	0 (D 0.5	0 0	0	0	00	0	0.0							
Statuto Information Statuto		12/21/24		1	0	0	.000	0	0	.000	0	0	.000	0	0 (D 0.3	0 0	1	0	0 0	0	0.0			TED				
Al Tellinéssée 01/04/25 DNP FLORIDA 01/11/25 DNP FLORIDA 01/11/25 DNP FLORIDA 01/11/25 DNP GEORGIA 01/22/25 DNP GEARGIA 01/22/25 DNP At Kentucky 02/05/25 DNP at Texas 02/05/25 DNP SU 02/12/25 DNP SU 02/12/25 DNP SU 02/12/25 DNP SU 02/12/25 DNP GEARGIA 02/22/25 DNP GEARDURIN 02	DAKLAND	12/30/24		DNP																									
OLL MIGS Ol/O(25) OHP at LSU 01/11/25 DNP at LSU 01/14/25 DNP at Missouri 01/18/25 DNP at Missouri 01/18/25 DNP GEORGIA 01/22/25 DNP ASSISTS Career: 1(5x) Career: 1(5x) Last vs NC A&T (12.21/23) SEC:		01/04/25																											
Listican 01/14/25 DNP at LSU 01/14/25 DNP at Missouri 01/18/25 DNP at Missouri 01/18/25 DNP GEORGIA 01/25/25 DNP GEORGIA 01/25/25 DNP GEORGIA 01/25/25 DNP SEC: 1 vs Vanderbilt (03/06/24) ASSISTS Career: 1 (5x) GEORGIA 01/25/25 DNP SEC: 02/01/25 DNP at Texas 02/05/25 DNP ALABAMA 02/08/25 DNP SEC: 02/12/25 DNP at Texas A&M 02/15/25 DNP at Texas A&M 02/15/25 DNP at Texas A&M 02/15/25 DNP at Auburn 02/15/25 DNP SEC:				DNP																									
ALSO 01/14/25 DNP GEORGIA 01/22/25 DNP GET REALS Career: 1(2x) Last vs High Point (12/31/21) SEC: SEC: at Texas 02/05/25 DNP ALABAMA 02/05/25 DNP LSU 02/12/25 DNP SU 02/15/25 DNP GE Texas A&M 02/22/25 DNP GE Texas A&M 02/22/25 DNP GE Texas A&M 02/22/25 DNP GE Texas A&MUrrn<	FLORIDA			DNP																				1 (4x))
BLABSAUL Of 1/22/25 DNP OKLAHOMA 01/22/25 DNP OKLAHOMA 01/25/25 DNP SEC: at Kentucky 02/01/25 DNP ALABBAMA 02/05/25 DNP LISU 02/05/25 DNP SU 02/12/25 DNP SU 02/15/25 DNP SU 02/22/25 DNP SU 02/22/25 DNP SU 02/22/25 DNP																								1	VS V	anderbil	t (03/06/2	4)	
OKLAHOMA O1/25/25 DNP SEC. at Kentucky 02/01/25 DNP STEALS STEALS at Texas 02/05/25 DNP Career: 1 (2x) Last vs High Point (12/31/21) LABAMA 02/08/25 DNP SEC. LSU 02/12/25 DNP SEC. at Texas A&M 02/15/25 DNP SEC. at Texas A&M 02/15/25 DNP SEC. BLOCKED SHOTS Career: SEC. at Auburn 02/15/25 DNP SEC. MISSOURI 02/22/25 DNP SEC. EXAS 02/26/25 DNP SEC.																													
OnLANDAR O//2/3/25 D/H STEALS at Kentucky 02/01/25 DNP Career: 1 (2x) Last vs High Point (12/31/21) at Kentucky 02/05/25 DNP SEC.		01/22/25		DNP																			Career:	1 (5x)	Last	vs NC I	A&T (12.2	1/23)	
Career: 1 (2x) Last vs High Point (12/31/21) ALABAMA 02/05/25 DNP SEC: LSU 02/12/25 DNP BLOCKED SHOTS SEC: LSU 02/12/25 DNP Career: SEC: at Texas A&M 02/15/25 DNP Career: SEC: at Auburn 02/19/25 DNP Career: SEC: MISSOURI 02/26/25 DNP Career: SEC: TEXAS 02/26/25 DNP Career: SEC:																													
ALABAM 02/08/25 DNP SEC: LSU 02/12/25 DNP BLOCKED SHOTS at Texas A&M 02/15/25 DNP Career: at Auburn 02/12/25 DNP SEC: MISSOURI 02/22/25 DNP SEC: TEXAS 02/26/25 DNP Career: 2:14																													
Instrumm 02/07/25 DNP BLOCKED SHOTS at Texas A&M 02/15/25 DNP Career: at Auburn 02/19/25 DNP SEC: MISSOURI 02/22/25 DNP MINUTES TEXAS 02/26/25 DNP Career: 2:14 vs North Florida (11/23/22)																								1 (2x)	Last	: vs Higt	n Point (12	2/31/21)	
at Texas A&M 02/15/25 DNP Career:																													
at Auburn 02/19/25 DNP SEC: MISSOURI 02/22/25 DNP MINUTES TEXAS 02/26/25 DNP Career: 2:14 vs North Florida (11/23/22)																									HOT	5			
Bit Minutes Minutes TEXAS 02/26/25 DNP Career: 2:14 vs North Florida (11/23/22)																													
TEXAS 02/26/25 DNP Career: 2:14 vs North Florida (11/23/22)																													
																												3/22)	
at South Carolina 03/01/25 DNP SEC: 2:02 vs Auburn (01/25/23)																							SEC:	2:02	vs A	uburn (C	1/25/23)		
at Vanderbilt 03/04/25 DNP		03/04/25		DNP																									_
Totals 0 5 0 0.000 0 0.000 0 0 .000 0 1 1 0.3 0 0 1 0 0 0 0.0	lotals		0	5	0	0	.000	0	0	.000	0	0.	.000	0	1	1 0.3	0 0	1	0	0 0	0	0.0							

								KAR	EEM	WATK	INS C/	REE	STA	ISTIC	S										
Year	GP	GS	Min	Avg	FG	FGA	Pct	3FG	3FGA	Pct	FT	FTA	Pct	Off	Def	Tot	Avg	PF	F0	Ast	TO	Blk	Stl	Pts	Avg
2020-21 (UK)	1	0	2	2.0	0	0	.000	0	0	.000	0	0	.000	0	0	0	0.0	0	0	0	0	0	0	0	0.0
2021-22 (UK)	9	0	13	1.4	0	1	.000	0	0	.000	0	0	.000	1	2	3	0.3	2	0	2	3	0	2	0	0.0
2022-23 (UK)	4	0	8	2.0	0	1	.000	0	1	.000	0	0	.000	0	0	0	0.0	0	0	1	- 1	0	0	0	0.0
2023-24 (UK)	5	1	5	0.8	0	2	.000	0	2	.000	0	0	.000	0	1	1	0.0	0	0	1	0	0	0	0	0.0
2024-25 (ARK)	3	0	5	1.7	0	0	.000	0	0	.000	0	0	.000	0	1	1	0.3	0	0	1	0	0	0	0	0.0
TOTAL	22	1	33	1.5	0	4	.000	0	3	.000	0	0	.000	1	4	5	0.2	2	0	5	4	0	2	0	0.0

ARKANSAS RAZORBACKS 2024-25 SEASON RESULTS & LEADERS

RECORD:				OVER		AWAY	NEUTRAL							
ALL GAME				18-		4-6	2-2							
CONFEREN				7-1		3-6	0-0							
NON-CONI	ERENCE			11-	2 8-0	1-0	2-2							
DATE	TIME (CT)	R	AN	NK	OPPONENT	TV			RESULT	ATTEND	RECORD	(SEC)	HIGH POINTS	HIGH REBOUNDS
11/06/24	7:00 pm	16,	/16	-/-	LIPSCOMB	SE	C Network Plu	s W	76-60	19200	1-0		(17)Boogie Fland	(8)Trevon Brazile
11/09/24	6:30 pm	^ 16	/16	8/8	vs Baylor	ES	PNU		67-72 L	10207	1-1		(24)Adou Thiero	(6)Adou Thiero
11/13/24	7:00 pm	18,	/21	-/-	TROY	SE	C Network Plu	s W	65-49	19200	2-1		(19)Adou Thiero (19)Zvonimir Ivisic	(7)Adou Thiero
11/18/24	7:00 pm	20,	/24	-/-	PACIFIC	SE	C Network Plu	s W	91-72	19200	3-1		(23)Adou Thiero	(6)Adou Thiero (6)Johnell Davis
11/22/24	8:00 pm	20,	/24	-/-	LITTLE ROCK	SE	C Network	W	79-67	19200	4-1		(23)Adou Thiero	(8)Adou Thiero
11/25/24	7:00 pm	19,	/21	-/-	MD-EASTERN SHORE	SE	C Network Plu	s W	109-35	19200	5-1		(21)Karter Knox	(9)Billy Richmond III
11/28/24	3:00 pm	@ 19	/21	RV/RV	vs Illinois	CB	S		77-90 L	5707	5-2		(26)Adou Thiero	(6)Adou Thiero (6)Zvonimir Ivisic
12/03/24	6:00 pm	% RV /	/RV	-/-	at Miami (Fla.)	ES	PN2	W	76-73	6389	6-2		(18)Boogie Fland	(5)Johnell Davis (5)Trevon Brazile
12/07/24	1:00 pm	RV/	/RV	-/-	UTSA	SE	C Network Plu	s W	75-60	19200	7-2		(26)Adou Thiero	(10)Adou Thiero
12/10/24	8:00 pm	! RV/	/RV	14/14	vs Michigan	ES	PN	W	89-87	14846	8-2		(20)Boogie Fland	(7)Jonas Aidoo
12/14/24	3:00 pm	& RV	/RV	-/-	vs Central Arkansas	SE	C Network Plu	s W	82-57	15535	9-2		(16)Boogie Fland	(7)Trevon Brazile
12/21/24	1:30 pm	RV	/RV	-/-	NORTH CAROLINA A&	T SE	C Network	W	95-67	19200	10-2		(17)Jonas Aidoo	(11)Jonas Aidoo
12/30/24	7:00 pm	TE	3D	-/-	OAKLAND	ES	PN2	W	92-62	19200	11-2		(24)Boogie Fland	(8)Trevon Brazile
01/04/25	Noon	* 23,		1/1	at Tennessee	ES			52-76 L	21678	11-3	0-1	(17)D.J. Wagner	(5)Adou Thiero (5)Jonas Aidoo
01/08/25	6:00 pm	* RV	/RV	22/23	OLE MISS	ES	PN2		66-73 L	19200	11-4	0-2	(17)Adou Thiero	(9)Adou Thiero
01/11/25	3:00 pm	* RV	/RV	8/8	FLORIDA	ES	PN		63-71 L	19200	11-5	0-3	(17)Adou Thiero	(9)Jonas Aidoo
01/14/25	8:00 pm	* -,	/-	-/-	at LSU	SE	C Network		74-78 L	8675	11-6	0-4	(19)Boogie Fland	(10)Jonas Aidoo (10)Adou Thiero
01/18/25	5:00 pm	* -	/-	RV/RV	at Missouri	SE	C Network		65-83 L	15061	11-7	0-5	(14)Zvonimir Ivisic	(10)Zvonimir Ivisic
01/22/25	8:00 pm	* -	/-	RV/RV	GEORGIA	SE	C Network	W	68-65	19200	12-7	1-5	(17)Adou Thiero	(11)Adou Thiero
01/25/25	7:30 pm	* -	/-	-/RV	OKLAHOMA	ES	PN2		62-65 L	19200	12-8	1-6	(18)Johnell Davis	(6)Zvonimir Ivisic
02/01/25	8:30 pm	* -	/-	12/12	at Kentucky	ES	PN	W	89-79	21266	13-8	2-6	(21)Adou Thiero	(8)Adou Thiero
02/05/25	8:00 pm	* -	/-	RV/-	at Texas	ES	PN2	W	78-70	10799	14-8	3-6	(24)Johnell Davis	(12)Zvonimir Ivisic
02/08/25		* -			ALABAMA	ES	PN		81-85 L	19200	14-9	3-7	(27)Zvonimir Ivisic	(7)Zvonimir Ivisic
	8:00 pm	* -		-/-	LSU		PN2	W	70-58	19200	15-9	4-7	(25)Zvonimir Ivisic	(8)Karter Knox
	11:00 am			8/9	at Texas A&M	ES	PN		61-69 L	10752	15-10	4-8	(17)Karter Knox	(6)Zvonimir Ivisic (6)Billy Richmond III
02/19/25	8:00 pm	* -	/-	1/1	at Auburn	ES	PN		60-67 L	9121	15-11	4-9	(16)Adou Thiero	(8)Zvonimir Ivisic
	7:00 pm				MISSOURI	ES		W		19200	16-11	5-9	(20)Zvonimir Ivisic	(5)Jonas Aidoo (5)Adou Thiero (5)Billy Richmond III
02/26/25	8:00 pm	* -	/-	-/-	TEXAS	ES	PN2	(OT) W	86-81	19200	17-11	6-9	(18)Zvonimir Ivisic	(8)Trevon Brazile
03/01/25	Noon		/-	-/-	at South Carolina		C Network		53-72 L	11754	17-12	6-10	(11)Karter Knox	(10)Jonas Aidoo
	9:00 pm				at Vanderbilt		C Network	W	90-77	8829	18-12	7-10	(21)Johnell Davis	(14)Trevon Brazile
-	11:00 am			-	MISSISSIPPI STATE	SE	C Network							
03/12-16/2		^		-	SEC Tournament									

Home Games in CAPS | * - Southeastern Conference game | ^ played in Dallas (American Airlines Center) | @ - played in Kansas City (T-Mobile Center) | % - SEC/ACC Challenge | ! - Jimmy V Classic (New York - Madison Square Gardner) | & - played in North Little Rock (Simmons Bank Arena) | ^ - SEC Tournament (Nashville, Tenn. - Bridgestone Arena) |

ATTENDANCE SUMMARY	GAMES	TOTALS	AVG/GAME
HOME	16	307200	19200
AWAY	10	124324	12432
NEUTRAL	4	46295	11574
TOTAL	30	477819	15927

ARKANSAS RAZORBACKS 2024-25 COMBINED REPORT

RECORD: OVERALL HOME AWAY NEUTRAL																										
		C01	RD:					OVERALL		HOME			AWA	(NE	UTRA	L									
		AL	LG	AMES					18	3-12			12-4			4-6			2-2							
		C0	NF	EREN	CE				7	-10			4-4			3-6			0-0							
		NO)N-(CONF	ERENC	Έ			1	1-2			8-0			1-0			2-2							
									1							• REBOUNDS •										
							OTA				TS •						UNL	15 •								
##	Player	GP	<u>GS</u>	Min	Avg	FG	FGA	Pct	3FG	FGA	Pct	FT	FTA	Pct	Off	Def	Tot	Avg	PF	<u>F0</u>	A	<u>T0</u>	Blk	Stl	Pts	Avg
3	Adou Thiero	26	26	735	28.3	138	252	.548	11	42	.262	119	173	.688	48	108	156	6.0	69	3	51	45	20	44	406	15.6
2	Boogie Fland	18	18	612	34.0	92	235	.391	35	96	.365	52	62	.839	9	53	62	3.4	32	0	103	28	1	27	271	15.1
1	Johnell Davis	28	23	881	31.5	103	269	.383	45	141	.319	56	68	.824	18	80	98	3.5	59	0	45	45	3	38	307	11.0
21	D.J. Wagner	30	30	1019	34.0	118	292	.404	33	107	.308	52	65	.800	10	74	84	2.8	45	0	102	65	2	30	321	10.7
44	Zvonimir Ivisic	29	16	597	20.6	102	209	.488	47	119	.395	36	52	.692	26	106	132	4.6	60	0	25	46	61	22	287	9.9
11	Karter Knox	30	18	708	23.6	78	172	.453	28	83	.337	53	66	.803	21	76	97	3.2	56	0	29	28	12	19	237	7.9
4	Trevon Brazile	28	7	519	18.5	63	99	.636	13	36	.361	20	37	.541	34	96	130	4.6	60	1	22	28	33	19	159	5.7
9	Jonas Aidoo	27	12	446	16.5	55	102	.539	0	6	.000	30	50	.600	33	82	115	4.3	43	0	17	21	27	15	140	5.2
24	Billy Richmond III	30	0	485	16.2	63	116	.543	0	9	.000	25	35	.714	25	58	83	2.8	63	2	35	35	11	18	151	5.0
5	Casmir Chavis	1	0	6	6.0	1	3	.333	0	0	.000	0	0	.000	0	1	1	1.0	0	0	0	1	0	0	2	2.0
14	Ayden Kelley	2	0	4	2.0	1	3	.333	0	1	.000	0	0	.000	1	0	1	0.5	0	0	0	0	0	0	2	1.0
0	Jaden Karuletwa	3	0	5	1.7	0	1	.000	0	0	.000	0	0	.000	0	0	0	0.0	1	0	0	0	0	0	0	0.0
8	Melo Sanchez	2	0	3	1.5	0	1	.000	0	1	.000	0	0	.000	0	0	0	0.0	0	0	0	0	0	0	0	0.0
25	Kareem Watkins	3	0	5	1.7	0	0	.000	0	0	.000	0	0	.000	0	1	1	0.3	0	0	1	0	0	0	0	0.0
	TEAM					ļ									48	44	92	3.1	0			7			0	
	The Hogs	30				814	1754	.464	212	641	.331	443	608	.729	273	779	1052	35.1	488	6	430	349	170	232	2283	76.1
	Opponents	30				751	1796	.418	223	708	.315	380	527	.721	308	734	1042	34.7	513	13	371	385	77	199	2105	70.2
									-										-	_	-					

Team Statistics		ARK		OPP
SCORING		2283		2105
Points per game		76.1		70.2
Scoring margin		+5.9		-
FIELD GOALS-ATT		814-175	i 4	751-1796
Field goal pct		.464		.418
3 POINT FG-ATT		212-64	1	223-708
3-point FG pct		.331		.315
3-pt FG made per game		7.1		7.4
FREE THROWS-ATT		443-60	B	380-527
Free throw pct		.729		.721
F-Throws made per game		14.8		12.7
REBOUNDS		1052		1042
Rebounds per game		35.1		34.7
Rebounding margin		+0.3		-
ASSISTS		430		371
Assists per game		14.3		12.4
TURNOVERS		349		385
Turnovers per game		11.6		12.8
Turnover margin		+1.2		-
Assist/turnover ratio		1.2		1.0
STEALS		232		199
Steals per game		7.7		6.6
BLOCKS		170		77
Blocks per game		5.7		2.6
ATTENDANCE		307200		170619
Home games-Avg/Game		16-1920	0	10-12432
Neutral site-Avg/Game		-		4-11574
SCORE BY PERIODS:	1st	2nd	ОТ	Total
Arkansas	1081	1185	17	
Opponents	1060	1033	12	2105

		Ark.				
	Date	Rank	Opponent	Result	Score	Attend
	11/06/24	16/16	LISPCOMB	W	76-60	19200
۸	11/09/24	16/16	vs 8/8 Baylor	L	67-72	10207
	11/13/24	18/21	TROY	W	65-49	19200
	11/18/24	20/24	PACIFIC	W	91-72	19200
	11/22/24	20/24	LITTLE ROCK	W	79-67	19200
	11/25/24	19/21	UMES	W	109-35	19200
@	11/28/24	19/21	vs Illinois	L	77-90	5707
%	12/03/24	RV/RV	at Miami (FL)	W	76-73	6389
	12/07/24	RV/RV	UTSA	W	75-60	19200
1	12/10/24	RV/RV	vs 14/14 Michigan	W	89-87	14846
&	12/14/24	RV/RV	vs Central Arkansas	W	82-57	15535
	12/21/24	RV/RV	N.C. A&T	W	95-67	19200
	12/30/24	23/RV	OAKLAND	W	92-62	19200
*	01/04/25	23/RV	at 1/1 Tennessee	L	52-76	21678
*	01/08/25	RV/RV	23/22 OLE MISS	L	66-73	19200
*	01/11/25	RV/RV	8/8 FLORIDA	L	63-71	19200
*	01/14/25	-/-	at LSU	L	74-78	8675
*	01/18/25	-/-	RV/RV at Missouri	L	65-83	15061
*	01/22/25	-/-	RV/RV GEORGIA	W	68-65	19200
*	01/25/25	-/-	-/RV OKLAHOMA	L	62-65	19200
*	02/01/25	-/-	12/12 at Kentucky	W	89-79	21266
*	02/05/25	-/-	RV/- at Texas	W	78-70	10799
*	02/08/25	-/-	3/3 ALABAMA	L	81-85	19200
*	02/12/25	-/-	LSU	W	70-58	19200
*	02/15/25	-/-	8/9 at Texas A&M	L	61-69	10752
*	02/19/25	-/-	1/1 at Auburn	L	60-67	9121
*	02/22/25	-/-	15/16 MISSOURI	W	92-85	19200
*	02/26/25	-/-	TEXAS	W (OT)	86-81	19200
*	03/01/25	-/-	at South Carolina	L	53-72	11754
*	03/04/25	-/-	RV/RV at Vanderbilt	W	90-77	8829

* = SEC game || ^ played in Dallas (American Airlines Center) | @ - played in Kansas City (T-Mobile Center) | % - SEC/ACC Challenge | ! - Jimmy V Classic (New York - Madison Square Gardner) | & - played in North Little Rock (Simmons Bank Arena) | ^ - SEC Tournament (Nashville, Tenn. - Bridgestone Arena) |

ARKANSAS RAZORBACKS 2024-25 SEASON STATISTICS • ALL GAMES



RECORD: ALL GAMES	OVERALL 18-12	HOME 12-4	AWAY 4-6	NEUT 2-																				
CONFERENCE	7-10	4-4	3-6	0-																				
NON-CONFERENCE	11-2	8-0	1-0	2-	2																			
									•				_											
				-	OTAI	_		3 - P T	-			_			UND	-								
## Player	GPGS		Avg	FG	FGA	Pct	3FG		Pct		FTA	Pct	Off		Tot	Avg	PF			то	Blk	St	Pts	Avg
3 Adou Thiero	26 26	735	28.3	138	252	.548	11	42	.262	119	173	.688	48	108	156	6.0	69	3	51	45	20	44	406	15.6
2 Boogie Fland	18 18	612	34.0	92	235	.391	35	96	.365	52	62	.839	9	53	62	3.4	32	0	103	28	1	27	271	15.1
1 Johnell Davis	28 23	881	31.5	103	269	.383	45	141	.319	56	68	.824	18	80	98	3.5	59	0	45	45	3	38	307	11.0
21 D.J. Wagner	30 30	1019	34.0	118	292	.404	33	107	.308	52	65	.800	10	74	84	2.8	45	0	102	65	2	30	321	10.7
44 Zvonimir Ivisic	29 16	597	20.6	102	209	.488	47	119	.395	36	52	.692	26	106	132	4.6	60	0	25	46	61	22	287	9.9
11 Karter Knox	30 18	708	23.6	78	172	.453	28	83	.337	53	66	.803	21	76	97	3.2	56	0	29	28	12	19	237	7.9
4 Trevon Brazile	28 7	519	18.5	63	99	.636	13	36	.361	20	37	.541	34	96	130	4.6	60	1	22	28	33	19	159	5.7
9 Jonas Aidoo	27 12	446	16.5	55	102	.539	0	6	.000	30	50	.600	33	82	115	4.3	43	0	17	21	27	15	140	5.2
24 Billy Richmond III	30 0	485	16.2	63	116	.543	0	9	.000	25	35	.714	25	58	83	2.8	63	2	35	35	11	18	151	5.0
5 Casmir Chavis	10	6	6.0	1	3	.333	0	0	.000	0	0	.000	0	1	1	1.0	0	0	0	1	0	0	2	2.0
14 Ayden Kelley	20	4	2.0	1	3	.333	0	1	.000	0	0	.000	1	0	1	0.5	0	0	0	0	0	0	2	1.0
0 Jaden Karuletwa	30	5	1.7	0	1	.000	0	0	.000	0	0	.000	0	0	0	0.0	1	0	0	0	0	0	0	0.0
8 Melo Sanchez	20	3	1.5	0	1	.000	0	1	.000	0	0	.000	0	0	0	0.0	0	0	0	0	0	0	0	0.0
25 Kareem Watkins	30	5	1.7	0	0	.000	0	0	.000	0	0	.000	0	1	1	0.3	0	0	1	0	0	0	0	0.0
TEAM													48	44	92	3.1	0			7			0	
Arkansas	30			814	1754	.464	212	641	.331	443	608	.729	273	779	1052	35.1	488	6	430	349	170	232	2283	76.1
Opponents	30			751	1796	.418	223	708	.315	380	527	.721	308	734	1042	34.7	513	13	371	385	77	199	2105	70.2
SCORE BY PERIODS: Arkansas Opponents	1st 1081 1060	2nd 1185 1033	0T 17 12	Tot 220 210	33																			

Arkansas	1081	1185	17	22
Opponents	1060	1033	12	21
DEADBALL REBOUNDS:	0FF	DEF	TOTAL	
Arkansas	83	24	107	
Opponents	81	14	95	

ARKANSAS RAZORBACKS

2024-25 STATISTICS • SEC GAMES ONLY

RECORD: Conference	OVERALL 7-10	HOME 4-4	AWAY 3-6	,																			L	V
				• 1	OTA	•	• 3	3 - P T	S •				• R	EBO	UND)S •								
## Player	GPGS	Min	Avg	FG	FGA	Pct	3FG	FGA	Pct	FT	FTA	Pct	Off	Def	Tot	Avg	PF	FO	Α	то	Blk	St	Pts	Avg
3 Adou Thiero	14 14	395	28.2	61	128	.477	5	19	.263	65	96	.677	29	58	87	6.2	42	3	25	23	11	20	192	13.7
2 Boogie Fland	55	176	35.2	22	78	.282	8	29	.276	12	14	.857	5	12	17	3.4	12	0	23	4	1	5	64	12.8
1 Johnell Davis	17 12	547	32.2	66	189	.349	26	92	.283	48	59	.814	11	45	56	3.3	37	0	25	26	1	29	206	12.1
21 D.J. Wagner	17 17	578	34.0	66	177	.373	14	61	.230	46	57	.807	4	36	40	2.4	27	0	61	40	0	12	192	11.3
44 Zvonimir Ivisic	17 10	378	22.2	64	136	.471	27	75	.360	25	36	.694	16	72	88	5.2	33	0	14	22	37	14	180	10.6
11 Karter Knox	17 16		28.7	47	99	.475	17	44	.386	36	45	.800	14	44	58	3.4	37	0	17	18	10	15	147	8.6
4 Trevon Brazile	17 4	314	18.5	28	48	.583	10	25	.400	14	24	.583	19	53	72	4.2	36	1	12	17	13	9	80	4.7
9 Jonas Aidoo	17 7		16.9	29	55	.527	0	5	.000	19	35	.543	21	54	75	4.4	38	0	13	14	17	9	77	4.5
24 Billy Richmond II			15.3	29	64	.453	0	6	.000	14	16	.875	12	26	38	2.2	39	2	21	24	6	9	72	
0 Jaden Karuletwa	1 0	2	2.0	0	0	.000	0	0	.000	0	0	.000	0	0	0	0.0	0	0	0	0	0	0	0	0.0
TEAM													28	22	50	2.9	0			4			0	
Razorbacks				412	974	.423	107	356	.301	279		.730	159	422	581	34.2	301			192		122	1210	
Opponents	17			435	1021	.426	130	386	.337	254	344	.738	193	445	638	37.5	316	9	230	201	49	114	1254	73.8
SCORE BY PERIODS: Arkansas Opponents	1st 557 619	2nd 636 623	0T 17 12	Tot 12 12!	10																			
DEADBALL REBOUNDS: Arkansas Opponents	0FF 58 47	DEF 14 3	TOTAL 72 50																					

2024-25 ARKANSAS RAZORBACKS GAME HIGHS AND LEADERS

Opponent	DATE		RESULT	POINTS	REBOUNDS	ASSISTS	STEALS	BLOCKED SHOTS
LIPSCOMB	11/06/24	76-60	W	17-Boogie Fland	8-Trevon Brazile	3-Boogie Fland	3-Adou Thiero	3-Zvonimir Ivisic
vs Baylor	11/09/24	67-72	L	24-Adou Thiero	6-Adou Thiero	7-Boogie Fland	1-Trevon Brazile Adou Thiero Boogie Fland Zvonimir Ivisic D.J. Wagner	2-Adou Thiero
TROY	11/13/24	65-49	W	19-Zvonimir Ivisic Adou Thiero	7-Adou Thiero	7-Boogie Fland	4-D.J. Wagner	5-Zvonimir Ivisic
PACIFIC	11/18/24	91-72	W	23-Adou Thiero	6-Adou Thiero Johnell Davis	5-D.J. Wagner	4-Boogie Fland Adou Thiero	3-Zvonimir Ivisic
LITTLE ROCK	11/22/24	79-67	W	23-Adou Thiero	8-Adou Thiero	7-Boogie Fland	6-Adou Thiero	2-Zvonimir Ivisic Adou Thiero
UMES	11/25/24	109-35	W	21-Karter Knox	9-Billy Richmond III	6-Boogie Fland	4-Adou Thiero	3-Zvonimir Ivisic
vs Illinois	11/28/24	77-90	L	26-Adou Thiero	6-Zvonimir Ivisic Adou Thiero	6-Johnell Davis	2-Billy Richmond III Zvonimir Ivisic Johnell Davis	2-Zvonimir Ivisic
at Miami (FL)	12/03/24	76-73	W	18-Boogie Fland	5-Trevon Brazile Johnell Davis	6-Boogie Fland	2-D.J. Wagner Johnell Davis	2-Zvonimir Ivisic
UTSA	12/07/24	75-60	W	26-Adou Thiero	10-Adou Thiero	7-Boogie Fland	1-Boogie Fland Karter Knox Trevon Brazile D.J. Wagner Jonas Aidoo	2-Jonas Aidoo
vs Michigan	12/10/24	89-87	W	20-Boogie Fland	7-Jonas Aidoo	7-Boogie Fland	3-Trevon Brazile	2-Jonas Aidoo
vs Central Arkansas	12/14/24	82-57	W	16-Boogie Fland	7-Trevon Brazile	9-Boogie Fland	5-Boogie Fland	5-Trevon Brazile
N.C. A&T	12/21/24	95-67	W	17-Jonas Aidoo	11-Jonas Aidoo	11-Boogie Fland	2-Billy Richmond III	3-Jonas Aidoo Trevon Brazile
OAKLAND	12/30/24	92-62	W	24-Boogie Fland	8-Trevon Brazile	6-Adou Thiero Boogie Fland	3-Adou Thiero	6-Trevon Brazile
at Tennessee	01/04/25	52-76	L	17-D.J. Wagner	5-Jonas Aidoo Adou Thiero	3-Adou Thiero Boogie Fland D.J. Wagner	3-Boogie Fland	3-Jonas Aidoo Zvonimir Ivisic
OLE MISS	01/08/25	66-73	L	17-Adou Thiero	9-Adou Thiero	5-Boogie Fland	2-Adou Thiero	1-Trevon Brazile Jonas Aidoo Adou Thiero Karter Knox
FLORIDA	01/11/25	63-71	L	17-Adou Thiero	9-Jonas Aidoo	4-Boogie Fland	3-Trevon Brazile	3-Jonas Aidoo
at LSU	01/14/25	74-78	L	19-Boogie Fland	10-Adou Thiero Jonas Aidoo	5-Boogie Fland	2-Adou Thiero	4-Jonas Aidoo
at Missouri	01/18/25	65-83	L	14-Zvonimir Ivisic	10-Zvonimir Ivisic	6-Boogie Fland	2-Zvonimir Ivisic	3-Adou Thiero Zvonimir Ivisic
GEORGIA	01/22/25	68-65	W	17-Adou Thiero	11-Adou Thiero	3-D.J. Wagner	3-Johnell Davis	1-Adou Thiero
OKLAHOMA	01/25/25		L	18-Johnell Davis	6-Zvonimir Ivisic	5-D.J. Wagner	4-Johnell Davis	3-Zvonimir Ivisic
at Kentucky	02/01/25		W	21-Adou Thiero	8-Adou Thiero	8-D.J. Wagner	3-Adou Thiero	1-Trevon Brazile Jonas Aidoo
at Texas	02/05/25		W	24-Johnell Davis	12-Zvonimir Ivisic	4-D.J. Wagner	4-Johnell Davis	4-Zvonimir Ivisic
ALABAMA	02/08/25		L	27-Zvonimir Ivisic	7-Zvonimir Ivisic	9-D.J. Wagner	3-Zvonimir Ivisic	3-Zvonimir Ivisic
LSU	02/12/25		W	25-Zvonimir Ivisic	8-Karter Knox	7-D.J. Wagner	3-Johnell Davis	4-Zvonimir Ivisic
at Texas A&M	02/15/25		L	17-Karter Knox	6-Billy Richmond III Zvonimir Ivisic	4-Adou Thiero	2-Johnell Davis	4-Zvonimir Ivisic
at Auburn	02/19/25		L	16-Adou Thiero	8-Zvonimir Ivisic	5-D.J. Wagner	3-Johnell Davis	3-Zvonimir Ivisic
MISSOURI	02/22/25	92-85	W	20-Zvonimir Ivisic	5-Billy Richmond III Adou Thiero Jonas Aidoo	4-Johnell Davis Adou Thiero	4-Johnell Davis	2-Zvonimir Ivisic
TEXAS	02/26/25	86-81	WOT	18-Zvonimir Ivisic	8-Trevon Brazile	5-D.J. Wagner	2-D.J. Wagner Jonas Aidoo	1-Zvonimir Ivisic Jonas Aidoo
at South Carolina	03/01/25	53-72	L	11-Karter Knox	10-Jonas Aidoo	5-Karter Knox	2-Karter Knox Johnell Davis Jonas Aidoo	4-Zvonimir Ivisic
at Vanderbilt	03/04/25	90-77	W	21-Johnell Davis	14-Trevon Brazile	3-D.J. Wagner	2-Trevon Brazile Billy Richmond III	2-Trevon Brazile Karter Knox Zvonimir Ivisic

LED TEAM IN (includin Thiero Fland Ivisic Knox Davis Aidoo Wagner		LED TEAM II (including Thiero Ivisic Aidoo Brazile Richmond Davis Knox		IN ASSISTS ing ties) 16 11 4 2 1	LED TEAM I (includir Davis Thiero Fland Wagner Ivisic Brazile Brazile		LED TEAM (includi lvisic Aidoo Thiero Brazile Knox	
Aldoo Wagner	1	Davis Knox	1		Brazile Richmond Aidoo Knox Brazile	4 3 3 2 1		

2024-25 RAZORBACK GAME-BY-GAME STATISTICS

				• T() TAL •		• 3-P	TRS •	•				•	REBC	OUNDS	•							
Opponent	Date	Score		FG	FGA		3FG		Pct	FT	FTA	Pct	Off	Def	Tot	Avg	PF	A	T0	Blk	Stl	Pts	Avg
LIPSCOMB	11/06/24	76-60	W	34	63	.540	4	19	.211	4	7	.571	6	29	35	35.Ŏ	11	10	12	5	11	76	76.Ŏ
vs Baylor	11/09/24	67-72	L	24	58	.414	5	20	.250	14	17	.824	12	25	37	36.0	19	13	11	6	5	67	71.5
TROY	11/13/24	65-49	W	24	56	.429	10	23	.435	7	14	.500	9	21	30	34.0	11	14	14	11	16	65	69.3
PACIFIC	11/18/24	91-72	W	31	52	.596	9	21	.429	20	25	.800	3	27	30	33.0	14	17	15	3	10	91	74.8
LITTLE ROCK	11/22/24	79-67	W	25	53	.472	7	24	.292	22	27	.815	8	30	38	34.0	20	12	19	4	15	79	75.6
UMES	11/25/24	109-35	W	40	72	.556	15		.441	14	17	.824	9	40	49	36.5	10	23	4	5	9	109	81.2
vs Illinois	11/28/24	77-90	L	28	58	.483	5	17	.294	16	27	.593	10	21	31	35.7	20	12	11	2	7	77	80.6
at Miami (FL)	12/03/24	76-73	W	30	62	.484	11	23	.478	5	9	.556	9	24	33	35.4	14	17	11	2	7	76	80.0
UTSA	12/07/24	75-60	W	28	53	.528	5	15	.333	14	19	.737	9	29	38	35.7	7	15	15	5	5	75	79.4
vs Michigan	12/10/24	89-87	W	33	66	.500	9	23	.391	14	22	.636	12	22	34	35.5	17	16	14	3	8	89	80.4
vs Central Arkansas	12/14/24	82-57	W	33	55	.600	9	20	.450	7	9	.778	7	29	36	35.5	13	23	12	9	5	82	80.5
N.C. A&T	12/21/24	95-67	W	37	74	.500	6	24	.250	15	19	.789	14	33	47	36.5	16	26	6	9	4	95	81.8
OAKLAND	12/30/24	92-62	W	35	58	.603	10	22	.455	12	14	.857	6	27	33	36.2	15	21	13	10	8	92	82.5
at Tennessee	01/04/25	52-76	L	20	53	.377	6	29	.207	6	13	.462	9	20	29	35.7	19	9	15	10	8	52	80.4
OLE MISS	01/08/25	66-73	L	22	59	.373	5	23	.217	17	24	.708	8	27	35	35.7	18	12	6	4	2	66	79.4
Florida	01/11/25	63-71	L	18	60	.300	3	16	.188	24	35	.686	15	24	39	35.9	21	10	8	8	6	63	78.4
at LSU	01/14/25	74-78	L	27	69	.391	9	20	.450	11	13	.846	17	20	37	35.9	19	12	12	6	6	74	78.1
at Missouri	01/18/25	65-83	L	28	63	.444	5	23	.217	4	8	.500	10	28	38	36.1	18	13	13	8	5	65	77.4
GEORGIA	01/22/25	68-65	W	18	58	.310	3	23	.130	29	34	.853	18	22	40	36.3	23	6	10	1	8	68	76.9
OKLAHOMA	01/25/25	62-65	L	20	54	.370	9	27	.333	13	16	.813	7	22	29	35.9	14	10	9	4	7	62	76.2
at Kentucky	02/01/25	89-79	W	32	58	.552	13	25	.520	12	16	.750	4	26	30	35.6	18	17	7	2	10	89	76.8
at Texas	02/05/25	78-70	W	22	50	.440	7	17	.412	27	35	.771	3	33	36	35.6	23	14	9	7	8	78	76.8
ALABAMA	02/08/25	81-85	L	28	65	.431	7	20	.350	18	21	.857	13	19	32	35.5	18	15	11	7	9	81	77.0
LSU	02/12/25	70-58	W	28	54	.519	4	12	.333	10	17	.588	7	32	39	35.6	10	17	8	7	5	70	76.7
at Texas A&M	02/15/25	61-69	L	20	48	.417	7	21	.333	14	19	.737	8	24	32	35.5	17	14	17	8	7	61	76.1
at Auburn	02/19/25	60-67	L	25	55	.455	3	19	.158	7	14	.500	4	25	29	35.2	14	10	11	5	10	60	75.5
MISSOURI	02/22/25	92-85	W	29	53	.547	6	18	.333	28	37	.757	8	20	28	35.0	18	15	16	4	11	92	76.1
TEXAS	02/26/25	86-81	Wot	27	58	.466	9	17	.529	23	31	.742	6	28	34	34.9	17	17	12	2	6	86	76.4
at South Carolina	03/01/25	53-72	L	15	52	.288	3	22	.136	20	27	.741	10	22	32	34.8	17	8	13	5	8	53	75.6
at Vanderbilt	03/04/25	90-77	W	33	65	.508	8	24	.333	16	22	.727	12	30	42	35.1	17	12	15	8	6	90	76.1
Arkansas		2283		814	1754	.464	212	641	.331	443	608	.729	273	779	1052	35.1	488	430	349	170	232	2283	76.1
Opponents		2105		751	1796	.418	223	708	.315	380	527	.721	308	734	1042	34.7	513	371	385	77	199	2105	70.2

Games played: 30 Points/game: 76.1 FG Pct: 46.4 3FG Pct: 33.1 FT Pct: 72.9

Rebounds/game: 35.1 Assists/game: 14.3 Turnovers/game: 11.6 Assist/turnover ratio: 1.2 Steals/game: 7.7 Blocks/game: 5.7

2023-24 OPPONENT GAME-BY-GAME STATISTICS

				• T() TAL •		• 3-P	TRS •	•					REBC	DUNDS	•							
Opponent	Date	Score	W/L	FG	FGA	Pct	3FG	FGA	Pct	FT	FTA	Pct	Off	Def	Tot	Avg	PF	A	<u>T0</u>	Blk	Stl	Pts	Avg
LIPSCOMB	11/06/24	76-60	W	22	58	.379	9	27	.333	7	9	.778	5	24	29	29.Ŏ	12	8	19	1	8	60	60.Õ
vs Baylor	11/09/24	67-72	L	27	58	.466	7	24	.292	11	17	.647	9	23	32	30.5	16	12	8	1	6	72	66.0
TROY	11/13/24	65-49	W	21	55	.382	3	19	.158	4	7	.571	13	24	37	32.7	16	12	24	5	8	49	60.3
PACIFIC	11/18/24	91-72	W	24	60	.400	12	35	.343	12	13	.923	8	20	28	31.5	20	14	17	0	10	72	63.2
LITTLE ROCK	11/22/24	79-67	W	22	59	.373	6	22	.273	17	23	.739	13	23	36	32.4	19	13	19	1	7	67	64.0
UMES	11/25/24	109-35	W	14	61	.230	4	26	.154	3	8	.375	7	23	30	32.0	9	3	19	1	4	35	59.2
vs Illinois	11/28/24	77-90	L	30	57	.526	15	31	.484	15	22	.682	6	28	34	32.3	22	16	11	4	7	90	63.6
at Miami (FL)	12/03/24	76-73	W	29	60	.483	9	29	.310	6	8	.750	8	25	33	32.4	12	14	11	4	3	73	64.8
UTSA	12/07/24	75-60	W	24	59	.407	7	24	.292	5	5	1.000	4	18	22	31.2	17	7	9	4	8	60	64.2
vs Michigan	12/10/24	89-87	W	34	59	.576	8	18	.444	11	18	.611	8	24	32	31.3	19	18	17	2	7	87	66.5
vs Central Arkansas	12/14/24	82-57	W	18	54	.333	7	28	.250	14	18	.778	6	16	22	30.5	9	8	9	1	6	57	65.6
N.C. A&T	12/21/24	95-67	W	27	75	.360	4	22	.182	9	17	.529	17	24	41	31.3	13	7	8	1	5	67	65.8
OAKLAND	12/30/24	92-62	W	24	60	.400	2	17	.118	12	18	.667	11	17	28	31.1	13	9	13	3	6	62	65.5
at Tennessee	01/04/25	52-76	L	27	69	.391	10	26	.385	12	15	.800	24	27	51	32.5	16	18	13	1	10	76	66.2
OLE MISS	01/08/25	66-73	L	23	50	.460	9	23	.391	18	28	.643	6	30	36	32.7	21	13	5	2	5	73	66.7
Florida	01/11/25	63-71	L	25	64	.391	8	28	.286	13	20	.650	16	33	49	33.8	23	13	10	7	4	71	66.9
at LSU	01/14/25	74-78	L	22	55	.400	8	22	.364	26	28	.929	12	27	39	34.1	11	10	15	11	8	78	67.6
at Missouri	01/18/25	65-83	L	29	63	.460	11	23	.478	14	19	.737	11	28	39	34.3	14	20	9	0	10	83	68.4
GEORGIA	01/22/25	68-65	W	20	46	.435	5	14	.357	20	29	.690	8	22	30	34.1	26	7	13	3	7	65	68.3
OKLAHOMA	01/25/25	62-65	L	21	51	.412	7	21	.333	16	20	.800	8	27	35	34.2	18	11	13	2	6	65	68.1
at Kentucky	02/01/25	89-79	W	30	62	.484	10	23	.435	9	18	.500	9	24	33	34.1	11	11	13	1	2	79	68.6
at Texas	02/05/25	78-70	W	22	64	.344	6	22	.273	20	27	.741	13	28	41	34.4	24	12	11	3	5	70	68.7
ALABAMA	02/08/25	81-85	L	34	62	.548	5	19	.263	12	18	.667	11	24	35	34.4	16	17	14	3	5	85	69.4
LSU	02/12/25	70-58	W	25	64	.391	5	20	.250	3	6	.500	10	23	33	34.4	19	13	9	2	5	58	68.9
at Texas A&M	02/15/25	61-69	L	24	57	.421	6	20	.300	15	21	.714	12	23	35	34.4	14	14	10	4	11	69	68.9
at Auburn	02/19/25	60-67	L	25	62	.403	4	24	.167	13	17	.765	13	29	42	34.7	13	11	12	2	7	67	68.8
MISSOURI	02/22/25	92-85	W	30	68	.441	12	36	.333	13	17	.765	17	18	35	34.7	26	14	18	1	8	85	69.4
TEXAS	02/26/25	86-81	Wot	30	71	.423	9	26	.346	12	13	.923	10	29	39	34.9	23	17	10	2	4	81	69.9
at South Carolina	03/01/25	53-72	L	25	53	.472	5	14	.357	17	21	.810	5	30	35	34.9	19	16	12	1	7	72	69.9
at Vanderbilt	03/04/25	90-77	W	23	60	.383	10	25	.400	21	27	.778	8	23	31	34.7	22	13	14	4	10	77	70.2
Opponents		2105		751	1796	.418	223	708	.315	380	527	.721	308	734	1042	34.7	513	371	385	77	199	2105	70.2
Arkansas		2283		814	1754	.464	212	641	.331	443	608	.729	273	779	1052	35.1	488	430	349	170	232	2283	76.1

Games played: 30 Points/game: 70.2 FG Pct: 41.8 3FG Pct: 31.5 FT Pct: 72.1

Rebounds/game: 34.7 Assists/game: 12.4 Turnovers/game: 12.8 Assist/turnover ratio: 1.0 Steals/game: 6.6 Blocks/game: 2.6

ARKANSAS RAZORBACKS 2024-25 GAME-BY-GAME POINTS-ASSISTS-REBOUNDS

				0	1	2	3	4	5	8	9	11	14	21	24	25	44	45
Opponent	Date	Score	WL	Karuletwa	Davis	Fland	Thiero	Brazile	Chavis	Sanchez	Aidoo	Knox	Kelley	Wagner	Richmond	Watkins	lvisic	Blake
LIPSCOMB	11/06/24	76-60	W	DNP-Inj	15-6-1	17-3-3	8-4-1	6-8-1	DNP	DNP	2-3-0	5-2-0	DNP	7-2-2	4-2-2	DNP	12-3-0	DNP-Inj
vs Baylor	11/09/24	67-72	L	DNP-Inj	8-3-1	17-5-7	24-6-2	4-3-1	DNP	DNP	0-1-0	0-4-1	DNP	8-4-1	4-2-0	DNP	2-5-0	DNP-Inj
TROY	11/13/24	65-49	W	DNP-Inj	7-5-0	12-0-7	19-7-1	4-5-0	DNP	DP	0-0-0	0-2-0	DNP	0-2-5	4-3-1	DNP	19-2-0	DNP-Inj
PACIFIC	11/18/24	91-72	W	DNP-Inj	8-6-1	20-3-3	23-6-2	DNP-Inj	DNP	DNP	DNP-Inj	2-3-2	DNP	14-4-5	9-3-1	DNP	15-5-3	DNP-Inj
LITTLE ROCK	(11/22/24	79-67	W	DNP-Inj	2-3-2	21-4-7	23-8-0	DNP-Inj	DNP	DNP	DNP-Inj	6-4-1	DNP	11-5-1	6-6-1	DNP	10-3-0	DNP-Inj
UMES	11/25/24	109-35	W	DNP-Inj	16-6-4	16-5-6	11-4-5	2-1-1	2-1-0	0-0-0	DNP-Inj	21-6-1	0-1-0	13-6-3	14-9-1	0-1-0	14-6-2	DNP-Inj
vs Illinois	11/28/24	77-90	L	DNP-Inj	3-2-6	8-4-1	26-6-1	5-2-1	DNP	DNP	2-3-0	0-1-0	DNP	8-0-3	12-4-0	DNP	13-6-0	DNP-Inj
at Miami	12/03/24	76-73	W	DNP-Inj	12-5-0	18-4-6	7-4-5	6-5-0	DNP	DNP	4-2-0	2-1-0	DNP	14-2-5	2-2-0	DNP	11-2-1	DNP-Inj
UTSA	12/07/24	75-60	W	DNP-Inj	13-1-3	6-6-7	26-10-3	6-4-0	DNP	DNP	8-7-2	7-2-0	DNP	7-6-0	2-0-0	DNP	DNP-Inj	DNP-Inj
vs Michigan	12/10/24	89-87	W	DNP-Inj	6-4-1	20-1-7	13-4-0	15-6-1	DNP	DNP	11-7-0	5-3-0	DNP	16-3-5	0-0-0	DNP	3-1-2	DNP-Inj
vs UCA	12/14/24	82-57	W	0-0-0	11-1-1	16-5-9	DNP-III	11-7-1	DNP	0-0-0	13-4-0	14-4-3	DNP	13-1-6	4-5-1	0-0-0	0-6-2	DNP-Inj
NCA&T	12/21/24	95-67	W	0-0-0	DNP-Inj	12-3-11	14-4-0	11-9-3	DNP	DNP	17-11-2	11-4-2	2-0-0	10-4-3	10-5-3	0-0-1	8-3-1	DNP-Inj
OAKLAND	12/30/24	92-62	W	DNP	DNP-Inj	24-2-6	20-6-6	9-8-1	DNP	DNP	6-2-0	17-3-2	DNP	8-5-2	8-4-4	DNP	0-2-0	DNP-Inj
at Tennessee	01/04/25	52-76	L	DNP	0-2-0	12-3-3	6-5-3	2-2-0	DNP	DNP	4-5-0	6-0-0	DNP	17-2-3	2-2-0	DNP	3-3-0	DNP-Inj
OLE MISS	01/08/25	66-73	L	DNP	15-3-1	14-6-5	17-9-2	3-7-2	DNP	DNP	2-5-0	4-1-1	DNP	11-2-0	0-0-1	DNP	0-1-0	DNP-Inj
FLORIDA	01/11/25	63-71	L	DNP	0-3-0	15-3-4	17-3-0	7-6-0	DNP	DNP	11-9-2	4-4-1	DNP	9-4-3	0-1-0	DNP	0-3-0	DNP-Inj
at LSU	01/14/25	74-78	L	DNP	10-5-1	19-1-5	13-10-2	6-2-2	DNP	DNP	12-10-1	2-4-0	DNP	10-2-0	2-0-1	DNP	0-0-0	DNP-Inj
at Missouri	01/18/25	65-83	L	DNP	7-2-1	4-4-6	12-6-2	7-4-1	DNP	DNP	4-3-0	7-2-1	DNP	6-3-1	4-2-0	DNP	14-10-1	DNP-Inj
GEORGIA	01/22/25	68-65	W	DNP	9-4-2	DNP-Inj	17-11-1	7-3-0	DNP	DNP	5-4-0	13-6-0	DNP	8-3-3	2-0-0	DNP	7-4-0	DNP-Inj
OKLAHOMA	01/25/25	62-65	L	DNP	18-3-0	DNP-Inj	10-5-0	3-2-0	DNP	DNP	0-1-0	8-4-1	DNP	13-4-5	0-0-0	DNP	10-6-4	DNP-Inj
at Kentucky	02/01/25	89-79	W	DNP	18-5-6	DNP-Inj	21-8-0	5-2-0	DNP	DNP	0-0-0	10-4-1	DNP	17-3-8	4-2-1	DNP	14-4-1	DNP-Inj
at Texas	02/05/25	78-70	W	DNP	24-5-2	DNP-Inj	14-5-2	3-2-1	DNP	DNP	2-0-1	9-4-2	DNP	13-3-4	4-2-0	DNP	9-12-2	DNP-Inj
ALABAMA	02/08/25	81-85	L	DNP	13-3-0	DNP-Inj	22-6-2	2-6-0	DNP	DNP	0-1-0	0-3-1	DNP	8-0-9	9-4-1	DNP	27-7-2	DNP-Inj
LSU	02/12/25	70-58	W	DNP	11-3-0	DNP-Inj	6-7-3	3-4-1	DNP	DNP	2-5-2	9-8-0	DNP	10-3-7	4-3-4	DNP	25-3-0	DNP-Inj
at Texas A&M	02/15/25	61-69	L	DNP	7-3-1	DNP-Inj	10-3-4	0-2-1	DNP	DNP	4-3-3	17-5-0	DNP	4-2-2	6-6-2	DNP	13-6-1	DNP-Inj
at Auburn	02/19/25	60-67	L	DNP	14-3-4	DNP-Inj	16-4-0	0-0-0	DNP	DNP	0-2-0	11-4-0	DNP	11-2-5	8-4-1	DNP	0-8-0	DNP-Inj
MISSOURI	02/22/25	92-85	W	DNP	18-2-4	DNP-Inj	11-5-4	2-2-0	DNP	DNP	6-5-1	14-2-0	DNP	17-1-3	4-5-3	DNP	20-4-0	DNP-Inj
TEXAS	02/26/25	86-81	WOT	DNP	14-4-1	DNP-Inj	DNP-Inj	12-8-2	DNP	DNP	8-4-2	12-2-2	DNP	16-2-5	6-3-3	DNP	18-7-2	DNP-Inj
at SC	03/01/25	53-72	L	0-0-0	7-2-0	DNP-Inj	DNP-Inj	2-6-0	DNP	DNP	10-10-1	11-0-5	DNP	8-2-0	9-2-2	DNP	6-5-0	DNP-Inj
at Vanderbilt	03/04/25	90-77	W	DNP	21-4-2	DNP-INj	DNP-Inj	16-14-2	DNP	DNP	7-8-0	10-5-2	DNP	14-2-3	8-2-2	DNP	14-5-1	DNP-In

ARKANSAS RAZORBACKS 2024-25 STARTING LINEUPS

Date	Opponent						1st SUB(S)	Outcome	RECORD BY	LINEUPS (9)) .				RECORD BY	STAR	TFR
	Lipscomb	Fland	Wagner	Davis	Thiero	lvisic	Brazile/Aidoo	W, 76-60	Fland	Wagner	Davis	Thiero	lvisic	4-2	Wagner		18-12
	vs Baylor	Fland	Wagner	Davis	Thiero	lvisic	Knox	L, 67-72	Fland	Wagner	Davis	Thiero	Brazile	2-0	Thiero	26	15-11
Nov. 13		Fland	Wagner	Davis	Thiero	Brazile	Knox	W, 65-49	Fland	Wagner	Davis	Thiero	Aidoo	2-0	Davis	24	17-7
Nov. 18	Pacific	Fland	Wagner	Davis	Thiero	lvisic	Richmond/Knox	W, 91-72	Fland	Wagner	Davis	Brazile	Aidoo	1-0	Knox	18	9-9
Nov. 22	Little Rock	Fland	Wagner	Davis	Thiero	lvisic	Knox	W, 79-67	Fland	Wagner	Knox	Thiero	Aidoo	2-4	Fland	18	11-7
Nov. 25	UMES	Fland	Wagner	Davis	Thiero	lvisic	Brazile/Richmond	W, 109-35	Fland	Wagner	Thiero	Brazile	Aidoo	0-1	lvisic	16	10-6
	vs Illinois	Fland	Wagner	Davis	Thiero	lvisic	Richmond	L, 77-90	Wagner	Davis	Knox	Thiero	Aidoo	1-1	Aidoo	12	6-6
	at Miami	Fland	Wagner	Davis	Thiero	Brazile	Aidoo	W, 76-73	Wagner	Davis	Knox	Thiero	lvisic	4-3	Brazile	7	5-2
	UTSA	Fland	Wagner	Davis	Thiero	Aidoo	Knox/Brazile	W, 75-60	Wagner	Davis	Knox	Brazile	lvisic	2-1			
	vs Michigan	Fland	Wagner	Davis	Thiero	Aidoo	Brazile	W, 89-87							RECORD BY	' 1ST S	UB
	vs UCA	Fland	Wagner	Davis	Brazile	Aidoo	Knox/Ivisic	W, 82-57							(includ	ing ties	;)
	NC A&T	Fland	Wagner		Thiero	Aidoo	Brazile/Ivisic	W, 95-67							Brazile	14	10-4
	Oakland	Fland	Wagner	Knox	Thiero	Aidoo	Brazile	W, 92-62							Richmond	10	5-5
	at Tennessee	Fland	Wagner		Thiero	Aidoo	Davis/Richmond	L, 52-76							Aidoo	7	4-3
	Ole Miss	Fland			Thiero	Aidoo	Brazile/Davis	L, 66-73							Knox	6	5-1
	Florida	Fland			Thiero	Aidoo	Brazile/Davis	L, 63-71							Davis	5	0-5
	at LSU	Fland	Wagner	Knox	Thiero	Aidoo	Brazile/Davis/Ivisic	L, 74-78							lvisic	4	3-1
	at Missouri	Fland	Wagner	Thiero	Brazile	Aidoo	Davis	L, 65-83									
	Georgia	Wagner	Davis	Knox	Thiero	Aidoo	lvisic/Brazile	W, 68-65									
	Oklahoma	Wagner	Davis	Knox	Thiero	Aidoo	Richmond	L, 62-65									
Feb. 1	at Kentucky	Wagner	Davis	Knox	Thiero	lvisic	Brazile	W, 89-79									
		Wagner	Davis	Knox	Thiero	lvisic	Brazile	W, 78-70									
	Alabama	Wagner	Davis	Knox	Thiero	lvisic	Richmond	L, 81-85									
Feb. 12		Wagner	Davis	Knox	Thiero	lvisic	Aidoo	W, 70-58									
	at Texas A&M	Wagner	Davis	Knox	Thiero	lvisic	Aidoo	L, 61-69									
	at Auburn		Davis	Knox	Thiero	lvisic	Brazile/Richmond/Aidoo										
	Missouri	Wagner	Davis	Knox	Thiero	lvisic	Brazile/Richmond	W, 92-85									
Feb. 26			Davis	Knox	Brazile	lvisic		W, 86-81 ot									
Mar. 1	at South Caro	Wagner	Davis	Knox	Brazile	lvisic	Aidoo	L, 53-72									
Mar. 4	at Vanderbilt	Wagner	Davis	Knox	Brazile	lvisic	Richmond	W, 90-77									

ARKANSAS RAZORBACKS 2024-25 SPECIALTY STATS (ARKANSAS/OPPONENT)

	Pts Off	Pts in	2nd	Fast		Lead			Best Ark		Best Opp	Ark	Орр	
Opponent	TO	Paint	Chance	Break	Bench	Chng	Ties	Ark Largest Lead	Run	Opp Largest Lead	Run	Led	Led	Gm Tied
LIPSCOMB	25/13	54 22	6 / 18	23 / 5	17 / 11	2	5	17 2:04 2nd	11-0	5 10:01 1st	11-0	30:50	5:25	3:45
vs Baylor	10 / 10	28 / 38	10 / 11	15/13	8/13	0	3		9-0	11 11:18 2nd	6-0		38:07	1:41
TROY	24 / 15	22 / 34	4 / 12	15/8	23 / 11	3	7	17 4:05 2nd	8-0	6 13:58 1st	5-0	16:59	16:47	6:40
PACIFIC	22/9	40 / 20	2/6	20 / 10	11 / 0	0	0	22 0:34 2nd	10-0		11-0	39:02		0:58
LITTLE ROCK	28 / 17	32 / 24	12 / 11	22/9	12 / 11	0	0	22 3:46 2nd	9-0		10-0	37:10		1:07
UMES	31/0	46 / 20	15/8	18 / 5	39 / 18	0	0	74 6:32 2nd	29-0		4-0	39:44	-	0:16
vs Illinois	11/9	42 / 28	18/9	16/9	19 / 19	0	0		6-0	17 1:01 1st	11-0		39:18	0:42
at Miami	11 / 17	36 / 30	11 / 8	9 / 11	19 / 28	1	2	3 1:47 2nd	8-0	11 7:33 1st	8-0	1:47	36:15	1:58
UTSA	18 / 12	40 / 22	13/0	12 / 13	15 / 11	4	6	16 4:59 2nd	11-0	8 0:25 1st	8-0	24:54	6:15	8:57
vs Michigan	21/17	42 / 46	12/9	10 / 4	23 / 24	4	2	18 10:15 2nd	12-0	15 6:27 1st	12-0	21:22	15:18	3:20
vs UCA	11/9	44 / 18	11 / 8	21/0	18/8	0	0	31 10:34 2nd	9-0		5-0	39:38		0:22
NC A&T	12/6	52 / 40	14 / 12	11 / 18	31 / 19	0	0	37 9:14 2nd	9-0		8-0	39:48		0:12
OAKLAND	21 / 11	38 / 42	8/2	28 / 10	17/6	7	7	30 0:26 2nd	11-0	2 19:08 1st	6-0	32:31	1:35	5:44
at Tennessee	6/13	22 / 26	10/16	8/3	7/9	4	3	3 16:13 1st	5-0	27 0:57 2nd	12-0	3:09	34:00	2:51
OLE MISS	6/4	28 / 26	15/7	4/8	18 / 12	1	3	9 16:19 1st	7-0	11 4:54 2nd	7-0	18:05	19:09	2:45
Florida	12/8	22 32	6/ 19	10 / 12	7 / 19	1	2	9 16:46 1st	7-0	11 9:21 2nd	11-0	8:03	30:00	1:57
at LSU	16/15	34 / 26	11 / 8	16 / 13	18 / 31	5	3	12 7:02 1st	12-0	9 6:07 2nd	14-0	22:27	12:45	4:48
at Missouri	4/13	42 / 32	10/13	6/16	32 / 23	1	0	2 19:39 1st	8-0	20 19:00 2nd	18-0	0:59	38:40	0:21
GEORGIA	14 / 18	26 / 26	33 /16	10/3	16 / 14	3	4	3 0:00 2nd	7-0	15 16:40 2nd	8-0	0:29	36:48	2:44
OKLAHOMA	10/10	20 / 28	7/13	4/6	13/16	5	11	6 10:06 2nd	9-0	13 4:05 1st	8-0	11:14	22:28	6:18
at Kentucky	12/13	32 / 28	3/14	18/5	9/10	6	3	14 2:49 2nd	9-0	8 16:06 1st	7-0	26:10	12:57	0:53
at Texas	12/6	26 / 30	4/8	9/15	9/15	1	3	23 14:22 2nd	15-0	2 19:03 1st	12-0	36:05	1:57	1:58
ALABAMA	13/15	36 / 56	12 / 12	12/6	11 / 31	1	1	2 19:23 1st	12-0	18 6:29 2nd	7-0	0:13	38:25	1:22
LSU	7/8	40 / 36	6/16	7/4	9/30	11	6	12 0:40 2nd	6-0	5 18:45 1st	6-0	27:00	10:58	2:02
at Texas A&M	7/ 22	22 / 34	9/7	4 / 10	10 / 25	3	5	8 16:43 1st	8-0	11 2:45 2nd	9-0	8:00	28:44	3:16
at Auburn	10/8	40 / 30	3/16	8/6	8/33	11	5	4 6:43 1st	8-0	9 6:29 2nd	11-0	7:28	29:30	3:02
MISSOURI	30 / 14	44 / 28	0/17	22 / 4	12 / 41	9	6	11 6:07 2nd	6-0	8 2:19 1st	10-0	20:01	17:12	2:47
TEXAS	11 / 10	32 / 38	4/8	7/9	14 / 10	5	4	14 10:15 2nd	10-0	3 19:43 1st	6-0	38:50	5:05	1:05
at South Carolina	14/15	18 / 38	6/4	13/7	19/15	0	0		13-0	35 6:03 2nd	10-0		39:15	0:45
at Vanderbilt	18 / 10	48 / 26	19/2	17 / 5	15 / 24	1	3	17 12:04 2nd	13-0	9 8:53 1st	7-0	22:38	15:07	2:15

BOLD INDICATES SEASON HIGHS BLACKEOX LARGEST UA LEAD IN A LOSS RED BOX INDICATES LARGEST UA DEFICIT

ARKANSAS RAZORBACKS

2024-25 SCORES BY HALF

	1st HALF ARK	2ND HALF ARK	1st HALF ARK	2ND HALF ARK	MOST PTS IN A HALF BY ARK	FEWEST PTS IN A HALF BY ARK
Date Opponent	ARK OPP DIFF	ARK OPP DIFF FINAL	Date Opponent ARK OPP DIFF	ARK OPP DIFF FINAL	60 UMES 1st	14 at South Carolina 1st
Nov. 6 LIPSCOMB	39 28 +11	37 32 +5 W, 76-60	Feb. 9 ALABAMA 34 40 -6	47 45 +2 L, 81-85	54 NC A&T 1st	25 FLORIDA 1st
Nov. 9 vs Baylor	33 42 -11	34 30 +4 L, 67-72	Feb. 12 LSU 34 35 -1	36 23 +13 W, 70-58	51 MISSOURI 2nd	25 at Tennessee 2nd
Nov. 13 TROY	26 27 -1	39 22 +17 W, 65-49	Feb. 15 at Texas A&M 28 33 -5	33 36 -3 L, 61-69	50 OAKLAND 2nd	26 GEORGIA 1st
Nov. 18 PACIFIC	44 37 +7	47 35 +12 W, 91-72	Feb. 19 at Auburn 27 33 -6	33 34 -1 L, 60-67	49 UMES 2nd	26 TROY 1st
Nov. 22 LITTLE ROCK	42 24 +18	37 43 -6 W, 79-67	Feb. 22 MISSOURI 41 48 -7	51 37 +14 W, 92-85	MOST PTS IN A HALF BY OPP	FEWEST PTS IN A HALF BY OPP
Nov. 25 UMES	60 15 +45	49 20 +19 W, 109-35	Feb. 26 TEXAS 42 30 +12	27 39 -12 W, 86-81 ot	52 at Missouri 1st	15 UMES 1st
Nov. 28 vs Illinois	34 49 -15	43 41 +2 L, 77-90	Mar. 1 at South Carolina 14 32 -18	39 40 -1 L, 53-72	49 vs Michigan 1st	20 UMES 2nd
Dec. 3 at Miami (Fla.)	32 40 -8	44 33 +11 W, 76-73	Mar. 4 at Vanderbilt 43 37 +6	47 40 +7 W, 90-77	49 vs Illinois 1st	22 TROY 2nd
Dec. 7 UTSA	27 32 -5	48 28 +20 W, 75-60			48 MISSOURI 1st 46 at Texas 2nd	23 LSU 2nd 23 OAKLAND 2nd
Dec. 10 vs Michigan	45 49 -4	44 38 +6 W, 89-87			46 at Texas 2nd	23 OAKLAND 2nd
Dec. 14 vs UCA	46 28 +18	36 29 +7 W, 82-57			LARGEST HALFTIME LEAD	LARGEST HALFTIME DEFICIT
Dec. 21 NC A&T	54 31 +23	41 36 +5 W, 95-67			+45 UMES W by 65	-18 at South Carolina L, 53-72
Dec. 30 OAKLAND	42 39 +3	50 23 +27 W, 92-62			+23 NC A&T W by 28	-17 at Missouri L, 65-83
Jan. 4 at Tennessee	27 42 -15	25 34 -9 L, 52-76			+18 VS UCA W by 25 +18 LITTLE ROCK W by 12	-15 at Tennessee L, 52-76
Jan. 8 OLE MISS	33 33 0	33 40 -7 L, 66-73			+18 LITTLE ROCK W by 12 +12 TEXAS W by 5 ot	-15 vs Illinois L, 77-90 -11 vs Baylor L, 67-72
Jan. 11 FLORIDA	25 28 -3	38 43 -5 L, 63-71				· · · ·
Jan. 14 at LSU	36 34 +2	38 44 -6 L, 74-78			BEST 2nd HALF DIFFERENTIAL	BEST 2nd HALF COMEBACK IN WIN
Jan. 18 at Missouri	35 52 -17	30 31 -1 L, 65-83			+27 OAKLAND W by 30	-12 GEORGIA W, 68-65
Jan. 22 GEORGIA	26 38 -12	42 27 +15 W, 68-65			+20 UTSA W by 15	-8 at Miami W, 76-73
Jan. 25 OKLAHOMA	31 35 -4	31 30 +1 L, 62-65			+19 UMES W by 65 +17 TROY W by 16	-7 MISSOURI W, 92-85 -5 UTSA W, 75-60
Feb. 1 at Kentucky	46 45 +1	43 34 +9 W, 89-79			+15 GEORGIA W by 9	-3 013A W, 75-80 -4 vs Michigan W, 89-87
Feb. 5 at Texas	35 24 +11	43 46 -3 W, 78-70				-1 LSU W. 70-58
			1			-1 TROY W, 65-49
						,

LAST TIME AN ARKANSAS PLAYER...

SCORING •

Scored 30 Points: 34 Khalif Battle at Kentucky (03/02/24) Scored 40 Points: 42 Khalif Battle vs Missouri (02/24/24) Scored 50 Points: 51 Rotnei Clarke vs. Alcorn State (11/13/09) RECORD: 51 Rotnei Clarke vs. Alcorn State (11/13/09)

• FIELD GOALS MADE •

Made 15 Field Goals: 15 (15-21) Rotnei Clarke vs. Alcorn State (11/13/09) Made 20 Field Goals: 20 (2-30) Dean Tolson vs. Texas A&M (03/02/74) RECORD: 20 (20-30) Dean Tolson vs. Texas A&M (03/02/74)

• FIELD GOALS ATTEMPTED •

Attempted 20 Field Goals: 20 (10-20) Tramon Mark at Kentucky (03/02/24) Attempted 25 Field Goals: 26 (11-26) JD Notae vs Mercer (11/09/21) RECORD: 30 (20-30) Dean Tolson vs. Texas A&M (03/02/74)

FIELD GOAL PERCENTAGE •

Shot 100% FG (Min. 8 att): 100% Moses Kingsley (8-8) at Missouri (01/12/16) RECORD (min 10 att): 100% Daryll Saulsberry (10-10) (01/14/75)

3-POINTERS MADE

Made 7 3-pointers: 8 (8-11) Mason Jones at Texas A&M (03/07/20) Made 10 3-pointers: 10 (10-13) by Isaiah Joe vs. FIU (12/01/18) Made 11-Plus 3-pointers: 13 (13-17) by Rotnei Clarke vs. Alcorn State (11/13/09) RECORD: 13 (13-17) by Rotnei Clarke vs. Alcorn State (11/13/09) (SEC record)

3-POINTERS ATTEMPTED •

Attempted 15 3-Pointers: 15 (6-15) Isaiah Joe at Texas A&M (03/07/20) Attempted 20 3-Pointers: 24 (10-24) Pat Bradley vs. North Texas (12/30/98) RECORD: 24 (10-24) Pat Bradley vs. North Texas (12/30/98) (SEC record)

• FREE THROWS MADE •

Made 10 Free Throws: 111 (11-13) Karter Knox vs Georgia (01/22/25) Made 15 Free Throws: 17 (17-18) Khalif Battle (03/02/24) Made 20 Plus Free Throws: 22 (22-24) Martin Terry vs. Texas A&M (01/22/72) RECORD: 22 (22-24) by Martin Terry vs. Texas A&M (01/22/72)

FREE THROWS ATTEMPTED •

Attempted 15 Free Throws: 18 (17-18) Khalif Battle at Kentucky (03/02/24) Attempted 20 Free Throws: 21 (12-21) Adou Thiero vs Illinois (11/28/24) Attempted 24 Plus Free Throws: 24 (22-24) Martin Terry vs. Texas A&M (01/22/72) RECORD: 24 (22-24) Martin Terry vs. Texas A&M (01/22/72)

FREE THROW PERCENTAGE •

Shot 94% FT (min 15 att): 94.4% (17-18) Khalif Battle at Kentucky (03/02/24) Shot 100% FT (min 10 att): 100% (11-11) Khalif Battle at Alabama (03/09/24) RECORD (min. 11 att): 9x - Best: Tommy Boyer (18-18) in 1963

REBOUNDS •

Grabbed 15-19 Rebounds: 17 Trevon Brazile vs Stanford (11/22/23) Grabbed 20-Plus Rebounds: 23 Nick Davis vs. Jackson State (11/21/97) RECORD: 23 by Nick Davis vs. Jackson State (11/21/97) • Grabbed 10 Offensive Rebounds: 111 Justin Smith vs Oral Roberts (03/27/21) Grabbed 10 Defensive Rebounds: 10 Trevon Brazile at Vanderbilt (03/04/25)

ASSISTS •

Had 10 Assists: 11 by Boogie Fland vs NC A&T (12/21/24) Had 15 Assists: 15 by Dontell Jefferson vs. Portland State (11/18/05) RECORD: 15 by Dontell Jefferson vs. Portland State (11/18/05)

STEALS •

Had 5 Steals: 5 Boogie Fland vs UCA (12/14/24) Had 6-7 Steals: 6 Adou Thiero vs Little Rock (11/22/24) Had 8-9 Steals: 8 JD Notae vs New Mexico State (03/19/22) RECORD: 9 by Robert Shepard at Arizona (12/06/92)

BLOCKED SHOTS •

Had 5 Blocks: 5 Trevon Brazile vs UCA (12/14/24 Had 6-9 Blocks: 7 Makhel Mitchell vs Texas A&M (01/31/23) Had 10 Blocks: 10 Steven Hill vs. Texas State (12/06/05) RECORD: 10 Steven Hill vs. Texas St. (12/06/05) & Oliver Miller vs. Texas (02/04/90)

• TURNOVERS •

Committed 5-9 Turnovers: 7 Zvonimir Ivisic vs Pacific (11/18/24) Committed 10 Plus Turnovers: 10 Courtney Fortson at South Carolina (02/21/09)

MINUTES PLAYED •

40 Minutes (Regulation): 40:00 Khalif Battle vs South Carolina (03/14/24) 40+ Min w/OT: 40:34 Karter Knox vs Texas (02/26/25) 45+ Minutes: 2 vs Stanford (11/22/23) - Brazile (45:52) - Davis (45:14)

MISCELLANEOUS •

2 Players Scored 20+ Pts In Same Game: Boogie Fland (24) and Adou Thiero (20) vs Oakland (12/30/24) 3 Players Scored 20+ Pts in Same Game: at Alabama (02/25/23) Nick Smith Jr. (24), Davonte Davis (21) and Ricky Council IV (20) 2 Players Scored 20+ Pts In Back-To-Back Gms: Nick Smith Jr. (26/24) & Ricky Council IV (22/20) vs Georgia (02/21/23) and at Alabama (02/25/23) vs Georgia (02/21/23) and at Anabana (02/23/23) 2 Players Scored 20+ Pts In 3 Straight: Mason Jones (41/20/21) & Isaiah Joe (20/21/24) vs Tulsa (12/14/19), Valpo (12/21/19) and Indiana (12/29/19) 8 Players Scored in Double Digits: Mississippi Valley State (11/25/20) Connor Vanover (25), Desi Sills (19), Moses Moody (16), Vance Jackson (15) Khalen Robinson (15), Justin Smith (13), JD Notae (13), Jalen Tate 12) Scored 20-Plus in 5+ Consecutive Gens: (7) Khalif Battle 42, 36, 34, 29, 22, 24, 20 (02/24 to 03/14/24) Scored 20 or More Points in 10-Plus Consecutive Games: (11) Todd Day 20, 23, 26, 26, 22, 31, 23, 21, 27, 21, 20 (12/01/90 to 01/12/91) Most Pts 4-Straight: 141 Khalif Battle 2024 - 43 vs MIZ (2/24), 36 vs VU (2/27), 34 at UK (3/2), 29 vs LSU (3/6) Consecutive Free Throws Made: 48 Ricky Medlock (20 gms; 12/21/74 to 03/04/75) Double-Double: Pts/Rebs: Trevon Brazile (16 & 14) at Vanderbilt (03/04/25) Double-Double: Pts/Assists: Boogie Fland (12 & 11) vs NC A&T (12/21/24) Two Players with Double-Double in Same Game: at LSU (01/14/25) Jonas Aidoo (12 pts & 10 rebs) and Adou Thiero (13 pts & 10 rebs) 5 Straight Double-Doubles: (7) Jaylin Williams 13 & 11 vs AUB); 22 & 10 at BAMA; 13 & 11 at MIZ; 13 & 16 vs TENN; 15 & 10 at FLA; 16 & 12 vs UK; 19 & 10 vs LSU 3+ Straight Double-Doubles in SEC: (5) Jaylin Williams (AUB/@Bama/@MIZ/TEN/@FLA/UK/LSU) Most Consecutive Double-Doubles: 9 Dean Tolson (1973-74) and 6 by Derek Hood (1998-99) Three Players with Double-Double in Same Game: vs Alabama (01/16/10) - Marshawn Powell 18 pts, 10 rebs), Mike Washington (17 pts, 13 rebs) and Courtney Fortson (12 pts, 10 assists)
5-Plus Assists in 5-Plus Consecutive Games: (6) Boogie Fland
6, 7, 7, 9, 11, 6 (12/03/24 thru 12/30/24) Had 10 or More Assists in Back-to-Back Games: Jalen Harris 10 vs. FIU (12/01/18) and 12 at Colorado State (12/05/18) Three-Plus Players with 5-Plus Assists in a Game: at Miami (12/03/24) Boogie Fland (6), Adou Thiero (5) and D.J. Wagner (5) Had 5 or More Steals in Back-to-Back Games: Ronnie Brewer 5 vs. Western Illinois (01/01/06) and 5 vs. Mississippi State (01/07/06) LAST TIME AN OPPONENT PLAYER... • SCORING • Scored 30 Points: 35 Collin Murray-Boyles at South Carolina (03/01/25) Scored 40 Points: 41 Wade Taylor IV vs Texas A&M (01/16/24) Scored 50 Points: 56 Oscar Robertson vs. Cincinnati (03/15/58) (most on record) FIELD GOALS MADE • Made 15 Field Goals: 17 (17-24) Jodie Meeks vs. Kentucky (02/14/09) Made 20 Field Goals: 21 Oscar Robertson vs. Cincinnati (03/15/58) (most on record) FIELD GOALS ATTEMPTED • Att 30 Field Goals: 32 (13-32) Wade Taylor IV vs Texas A&M (01/16/24) (record) Attempted 35 Field Goals: 36 Oscar Robertson vs. Cincinnati (03/15/58) (most on record) FIELD GOAL PERCENTAGE Shot 100% FG (Min. 7 att): Adam Wing (8-8) vs. Evansville (12/08/15) 3-POINTERS MADE Made 7 3-pointers: 7 (7-11) Tre Johnson vs Texas (02/26/25) Made 10 3-pointers: 10 (10-19) Lance Weems at Auburn (01/06/96) 3-POINTERS ATTEMPTED • Attempted 15 3-pointers: 15 (7-15) Tyler Hall vs. Montana State (11/21/18) Attempted 20 3-pointers: 22 (5-22) Jeff Fryer vs. Loyola Marymount (03/16/89) FREE THROWS MADE • Made 10 Free Throws: 10 (11-12) Collin Murray-Boyles at South Carolina (03/01/25) Made 15 Free Throws: 15 (15-16) Shawn ast II (02/24/24)

• FREE THROWS ATTEMPTED •

Attempted 15 Free Throws: 15 (9-15) Trazarien White UNCW (12/30/23) Attempted 20 Free Throws: 24 (18-24) Frank Williams vs. Illinois (12/08/01)

FREE THROW PERCENTAGE Shot 100% FT (min 10 att): 10-10 Cam Carter at LSU (01/14/25)

REBOUNDS •

Grabbed 15-19 Rebounds: 18 Igo Milicic Jr. at Tennessee (01/04/25) Grabbed 20 Rebounds: 20 Antonio McDyess vs. Alabama (03/11/95) Grabbed 10 Offensive Rebounds: 11 Tyler Davis at Texas A&M (01/30/18) Grabbed 10 Defensive Rebounds: 12 Igor Milicic Jr. at Tennessee (01/04/25)

ASSISTS •

Had 10 Assists: 11 Tremont Waters vs. LSU (01/12/19) Had 13 Assists: 13 Chuck Evans at Mississippi State (01/27/93) (most on record)

• STEALS •

Had 5 Steals: 6 Alpha Diallo at Providence (03/19/19) Had 8 Steals: 8 Terry Conerway vs. Texas State (12/21/02)

BLOCKED SHOTS •

Had 6-9 Blocks: 6 Johni Broome at Auburn (01/07/23) Had 10 Plus Blocks: 10 P.J. Roberson vs. Grambling State (11/26/11)

TURNOVERS •

Committed 7-9 Turnovers: 7 Lamar Washington vs Pacific (11/18/24) Committed 10 Plus Turnovers: 12 Devin Gibson vs. UTSA (12/12/07)

LAST TIME ARKANSAS HIGHS...

SCORING •

Scored 100-119 Points: 109 vs UMES (11/26/24) Scored 120-Plus Points: 142 vs. Mississippi Valley State (11/25/20) Scored 50 Points in 1st Half: 54 vs NC A&T (12/21/24) Scored 50 Points in 2nd Half: 51 vs Missouri (02/22/25) Scored 60 or More Points in a Half: 60 (1st) vs UMES (11/26/24) Scored 70 or More Points in a Half: 71 (1st) vs. Alcorn (11/13/09) Scored 80 or More Points in a Half: 81 (2nd) vs. Miss Valley State (11/2520) Most Points in a Half: 88 (2nd) vs. U.S. International (12/09/89)

• FIELD GOALS MADE •

Made 40 Field Goals: 40 (40-72) vs UMES (11/26/24) Made 50 Field Goals: 57 (57-99) vs. Troy (12/10/96) RECORD: 68 (68-101) vs. U.S. International (12/09/89)

• FIELD GOALS ATTEMPTED •

Attempted 80 Field Goals: 86 (48-86) vs Miss Valley State (11/25/20) Attempted 90 Field Goals: 99 (57-99) vs. Troy (12/10/96) Attempted 100 Field Goals: 101 (68-101) vs. US International (12/09/89) RECORD: 101 (68-101) vs. U.S. International (12/09/89)

• FIELD GOAL PERCENTAGE •

Shot 60% FG: .603 (35-58) vs Oakland (12/30/24) Shot 70% or Better FG: .727 (32-44) vs. Alabama State (12/21/83) RECORD: .794 (27-34) vs. Texas Tech (1979)

> • 3-POINTERS MADE • 15 (15-34) vs UMES (11/26/24)

Made 15 3-pointers: 15 (15-34) vs UMES (11/26/24) Made 20 3-pointers: 20 (20-40) vs Miss Valley State (11/25/20) RECORD: 21 (21-37) vs. Troy (12/10/96)

• 3-POINTERS ATTEMPTED •

Attempted 30 3-pointers: 34 (15-34) vs UMES (11/26/24) Attempted 40 3-pointers: 40 (20-40) vs Miss Valley State (11/25/20) RECORD: 54 (19-54) vs. North Texas (12/30/98)

• 3-POINT PERCENTAGE •

Shot 50% 3PT FG (min. 15 att): .529 (9-17) vs Texas (02/26/25) Shot 60% or Better 3PT FG (min. 15 att): .611 (11-18) at Vanderbilt (03/06/19) RECORD (min. 15 att): .667 (16-24) vs. Mississippi State (01/09/16)

• FREE THROWS MADE •

Made 30 Free Throws: 31 (31-40) vs Texas A&M (01/16/24) Made 40 Free Throws: 41 (41-49) at Kentucky (01/25/92) **RECORD: 48 (48-53) vs. Ole Miss (01/17/04)**

FREE THROW ATTEMPTS •

Attempted 40 Free Throws: 40 (31-40) vs Texas A&M (01/16/24) Attempted 50 Free Throws: 54 (36-54) vs LSU (03/04/20) Attempted 60 Free Throws: 65 vs. TCU (1955) **RECORD: 65 vs. TCU (1955)**

• FREE THROW PERCENTAGE •

Shot 85% FT (min. 20 att): .889 (24-27) at Alabama (03/09/24) Shot 90% or Better FT (min. 20 att): .964 (27-28) at Kentucky (03/02/24) RECORD (min 10 att): 100 3x - Best 16-16 at Kentucky (02/27/14)

• REBOUNDS •

Grabbed 45 Rebounds: 47 vs NC A&T (12/21/24) Grabbed 50 Rebounds: 52 vs Stanford (11/22/23) Grabbed 55-Plus Rebounds: 58 vs Oral Roberts (12/20/20) RECORD: 77 vs. Jackson State (01/22/02)

• ASSISTS •

Had 25 Assists: 26 vs NC A&T (12/21/24) Had 30 Assists: 32 vs. Jackson State (11/22/96) Had 40 Assists: 40 vs. Troy (12/10/96) RECORD: 47 vs. U.S. International (12/09/89)

• STEALS •

Had 15 Steals: 15 vs Little Rocl (11/22/24) Had 20 Steals: 24 vs. Maryland-Eastern Shore (01/02/01) Had 25 Steals: 26 vs. Louisiana-Monroe (11/25/00) RECORD: 26 vs. Louisiana-Monroe (11/25/00)

• BLOCKED SHOTS •

Had 10 Blocks: 10 at Tennessee (01/04/25) Had 13 Blocks: 13 vs Texas A&M (01/31/23) Had 15 Blocks: 15 vs Gardner-Webb (11/10/23) RECORD: 18 vs. Missouri (12/05/95)

MOST TURNOVERS

Had 25 Turnovers: 25 at South Carolina (02/21/09) Had 30 Turnovers: 32 vs. Providence (11/16/07) **RECORD: 32 vs. Providence (11/16/07)**

• FOULS •

Committed 25 Fouls: 27 at Texas A&M (02/20/24) Committed 30 Fouls: 33 at Missouri (01/18/23) RECORD: 38 vs. Missouri (12/04/61)

LAST TIME ARKANSAS LOWS...

SCORING •

Held to 40-45 Points: 43 at Florida (01/22/11) Held to 46-49 Points: 46 at Mississippi State (02/09/16) **Held to 50-55 Points: 53 at South Carolina (03/01/25)** Held to 56-59 Points: 57 vs Kentucky (01/27/24) **Held to 19 Points or Less in a Half: 14 (1st half) at South Carolina (03/01/25)**

• FIELD GOALS •

Held to Below 20 Field Goals Made: 15 (15-52) At South Carolina (03/01/25)

• FIELD GOAL PERCENTAGE •

Held to 20-29% FG: .288 (15-52) at South Carolina (03/01/25) Held to 30-35% FG: .310 (18-58) vs Georgia (01/22/25)

• 3-POINTERS •

Did not Make a 3-pointer: 0 (0-1) vs South Carolina (01/18/22) Held to 1-2 3-PT FG Made: 2 (2-16) at Auburn (01/07/23) Attempted Single-Digit 3-pointers: 6 (4-6) at Missouri (01/31/24)

• 3-POINT PERCENTAGE •

Shot 10% or Worse 3PT FG: 0.0 (0-11) vs South Carolina (01/18/22) Shot 11-19% 3PT FG: .136 (3-22) at South Carolina (03/01/25)

• FREE THROWS •

Made 5 or Less Free Throws: 5 (5-9) vs Miami (12/03/24) Attempted Single Digit Free Throws: 9 (5-9) vs Miami (12/03/24)

• FREE THROW PERCENTAGE • Shot 40-49% FT: .462 (6-13) at Tennessee (01/04/25)

Shot Below 40% FT: .267 (4-15) at Texas A&M (01/09/13)

REBOUNDING •

Had 19 or Fewer Rebounds: 19 at Missouri (03/05/13) Had 20-25 Rebounds: 25 vs Oklahoma (12/10/22)

ASSISTS • Held to 6 Assists or less: 6 vs Georgia (01/22/25)

• STEALS •

Had 0 Steals: vs Texas Tech (03/21/21) (only time on record) Had 1 Steal: 1 vs Texas A&M (01/16/24) Had 2-3 Steals: 3 at Vanderbilt (01/14/23)

BLOCKED SHOTS

Had No Blocked Shots: 0 vs Missouri (1/23/19)

• FEWEST TURNOVERS •

Had 1-4 Turnovers: 4 vs UMES (11/26/24) Had 5 Turnovers: 5 vs South Carolina 013/20/24)

• FOULS •

Had Single Digit Fouls: 7 vs UTSA (12/07/24)

ARKANSAS IN OVERTIME...

Overall Record	72-60	Cal Era: 1-0
• Single OT	63-57	Cal Era: 1-0
• Double OT	9-2	Cal Era:
• Triple OT	0-1	Cal Era:
LAST TIME: Played in a Single OT game: • <i>Cal Era</i> Played in a 20T game: • <i>Cal Era</i> Played in a 30T game: • <i>Cal Era</i>	02/26/25 vs Texas 02/26/25 vs Texas 11/22/23 vs Stanford 02/09/80 vs Houston	W, 86-81 (OT) W, 86-81 (OT) W, 77-74 (2 OT) L, 90-84 (3 OT)

LAST TIME AN OPPONENT HIGHS...

SCORING •

Scored 100 Points: 106 at Tennessee (01/15/19) Scored 111 Points: 111 at Kentucky (03/02/24) Scored 50 Points in 1st Half: 53 at Kentucky (03/02/24) Scored 50 Points in 2nd Half: 58 at Kentucky (03/02/24) Scored 60 or More Points in a Half: 63 (2nd half) at Vanderbilt (01/14/23)

• FIELD GOALS MADE •

Made 40 Field Goals: 40 (40-68) by Texas (01/05/10) Made 45 Field Goals: 45 (45-80) vs. Pittsburgh (12/29/86)

• FIELD GOALS ATTEMPTED •

Attempted 70 Field Goals: 75 (25-75) vs NC A&T (12/21/24) Attempted 80 Field Goals: 80 (30-80) by Auburn (02/08/22)

• FIELD GOAL PERCENTAGE •

Shot 60% FG: .611 (15-23) vs. Auburn (02/17/16) Shot 65% FG: .677 (4-65) vs. North Carolina (03/23/08) Shot 69% FG: .698 (37-53) at Auburn (01/14/95)

• 3-POINTERS MADE •

Made 15 3-pointers: 15 (15-31) vs Illinois (11/28/24) Made 17 3-pointers: 17 (17-37) vs UNI (11/17/21) - TIES RECORD BY OPP (3x)

• 3-POINTERS ATTEMPTED •

Attempted 30 3-pointers: 31 (15-31) vs Illinois (11/28/24) Attempted 35 3-pointers: 37 (17-7) vs UNI (11/17/21)

• 3-POINT PERCENTAGE •

Shot 50% 3PT FG (min 15 att): .522 (12-23) at LSU (02/03/24) Shot 60% or Better 3PT FG (min 15 att): .667 (12-18) at Tennessee (03/05/22)

FREE THROWS •

Made 30 Free Throws: 34 (34-42) at Kentucky (03/02/24) Made 40 Free Throws: 40 (40-50) vs. UMass (11/25/94)

• FREE THROW ATTEMPTS •

Attempted 35 Free Throws: 39 (25-39) at Texas A&M (02/20/24) Attempted 40 Free Throws: 42 (34-42) at Kentucky (03/02/24) Attempted 50 Free Throws: 50 (39-50) vs. South Carolina (03/11/04)

• FREE THROW PERCENTAGE •

Shot 85% FT (min. 10 att): .875 (21-24) vs Tennessee (02/14/24) Shot 90% or Better FT (min. 10 att): .923 (12-13) vs Texas (02/26/25) Shot 100% (min. 10 att): 1.000 (14-14) vs Florida (02/16/21)

• REBOUNDING •

Grabbed 45 Rebounds: 49 vs Florida (01/11/25) Grabbed 50 Rebounds: 51 at Tennessee (01/04/25) Grabbed 55 Plus Rebounds: 60 vs Auburn (02/08/22) • Grabbed 20 Offensive Rebounds: 24 at Tennessee (01/04/25)

ASSISTS •

Had 25 Assists: 25 vs. Louisville (11/17/09)

Had 30 Assists: 30 at UAB (01/27/90)

• STEALS •

Had 15 Steals: 15 at LSU (02/24/10) Had 18 Steals: 18 vs. Alcorn State (12/02/95)

• BLOCKED SHOTS •

Had 10-12 Blocks: 11 at LSU (01/14/25) Had 13 Blocks: 13 at Kentucky (01/17/12)

• MOST TURNOVERS •

Had 20 Turnovers: 24 vs Troy (11/13/24) Had 25 Turnovers: 27 vs Bradley (12/17/22) Had 30 Turnovers: 30 vs. Fordham (11/11/22) MOST ON RECORD: 42 vs. Grambling (12/31/00) and Bethune-Cookman (12/02/97)

• FOULS •

Committed 30-plus Fouls: 32 vs Alabama (02/24/21) RECORD: 36 vs. Centenary (12/04/82)

LAST TIME AN OPPONENT LOWS

• SCORING •

Held to 30-39 Points: 35 vs UMES (11/26/24) Held to 40-45 Points: 40 vs LSU (01/24/23) Held to 50-55 Points: 50 vs Lipscomb (12/05/20) Held Below 20 Points in 1st Half: 15 vs UMES (11/26/24) Held Below 20 Points in 2nd Half: 18 vs Savannah State (12/12/13) No Opponent Player Scored in Double-Digits: vs UMES (11/26/24)

• FIELD GOAL PERCENTAGE •

Held to 21% or Worse FG: .209 (13-62) vs. Jackson State (11/22/02) Held to 20-29% FG: .230 (14-61) vs UMES (11/26/24) Held to 30-35% FG: .333 (18-54) vs UCA (12/14/24)

• 3-POINTERS •

Did not Make a 3-pointer: 0 (0-10) by Mississippi State (02/07/15) Held to 1 3-PT FG Made: 1 (1-10) vs Texas A&M (03/10/23) Held to 2 3-PT FG Made: 2 (2-17) vs Oakland (12/30/24)

• 3-POINT PERCENTAGE •

Shot 10% or Worse 3PT FG: .100 (1-10) vs Texas A&M (03/10/22) Shot 11-16% 3PT FG: .118 (2-17) vs Oakland (12/30/24) Shot 17-19% 3PT FG: .182 (4-22) vs NCA &T (12/21/24)

• FREE THROWS •

Made Fewer than 5 Free Throws: 3 (3-6) vs LSU 02/12//25) Made 5-9 Free Throws: 5 (5-5) vs UTSA (12/07/24)

FREE THROW ATTEMPTS

Attempted Single Digit Free Throws: 6 (3-6) vs LSU (02/12/25)

• FREE THROW PERCENTAGE •

Shot Below 40% FT: 38.1 (8-21) vs. Texas State (12/22/18) Shot 40-49% FT: 46.2 (5-13) vs Ole Miss (01/21/23)

• **REBOUNDING** •

Had 19 or Fewer Rebounds: 19 vs Auburn (03/09/23) Had 20-25 Rebounds: 22 vs UTSA (12/07/23)

• ASSISTS •

Held 5 Assists or Fewer: 3 vs UMES (11/26/24)

• STEALS •

Had No Steals: 0 vs Vanderbilt (01/15/20) Had 1 Steal: 1 vs South Carolina (01/20/24) Had 2 Steals: 2 vs UNCW (12/30/23)

• BLOCKED SHOTS •

Had No Blocked Shots: O at Missouri (01/18/25)

• FEWEST TURNOVERS •

Had 0-2 Turnovers: 2 vs Texas A&M (01/16/24) Had 3-5 Turnovers: 5 vs Ole Miss (01/08/25)

• FOULS •

Had Single Digit Fouls: 9 vs UMES (11/26/24) Committed 10-14 Fouls: 14 vs UNI (11/17/21)



				1			1								1	
##	Player			FG-FGA	FG-FGA	FT-FTA		Def		PF	TP	Α	TO	Blk	Stl	Min
06	Charlie Williams		f	1-5	1-2	0-0	0	0	0	0	3	2	2	0	0	17
41	Jacob Ognacevic		f	5-12	1-5	5-6	0	6	6	3	16	1	4	0	0	35
02	Will Pruitt		g	4-12	3-6	1-1	1	7	8	2	12	0	2	1	0	32
10	Gyasi Powell		g	5-12	2-6	0-1	0	2	2	1	12	1	1	0	2	32
22	Joe Anderson		g	2-5	2-5	0-0	0	5	5	2	6	3	3	0	3	33
01	Rylan Houck			1-2	0-0	0-0	1	1	2	0	2	0	0	0	0	8
05	Miles White			0-1	0-1	0-0	0	0	0	0	0	0	1	0	0	13
11	Logan Suber			2-3	0-0	1-1	1	0	1	2	5	0	2	0	2	11
35	Grant Asman			2-6	0-2	0-0	1	1	2	2	4	1	3	0	1	19
	Team						1	2	3				1			
	Totals			22-58	9-27	7-9	5	24	29	12	60	8	19	1	8	200
	FG % 1st Half: 10-27	37.0%						22-58		7.9%						Deadba
	3FG % 1st Half: 4-13	30.8%					me:	9-27		3.3% 7.8%					F	Reboun 4
					3-4 75.	.0% Ga	me:	7-9								
	FT % 1st Half: 4-5	80.0%	21	Total	3-Ptr		Re	boun	ds		тр	۵	то	Bik	Sti	Min
##	xansas 76 • 1-0 Player	80.0%		Total FG-FGA	3-Ptr FG-FGA	FT-FTA	Re Off	boun Def	ds Tot	PF	TP	<u>A</u>	TO	Blk	Stl	
## 03	xansas 76 • 1-0 Player Adou Thiero	80.0%	f	Total FG-FGA 4-6	3-Ptr FG-FGA 0-1	FT-FTA 0-2	Re Off 1	bound Def 3	ds Tot 4	PF 3	8	1	0	0	3	19
## 03 44	Ansas 76 • 1-0 Player Adou Thiero Zvonimir Ivisic	80.0%	f	Total FG-FGA 4-6 5-6	3-Ptr FG-FGA 0-1 1-2	FT-FTA 0-2 1-2	Re Off 1	bound Def 3 2	ds Tot 4 3	PF 3 2	8 12	1 0	0	0 3	3 1	Min 19 21
## 03 44 01	kansas 76 • 1-0 Player Adou Thiero Zvonimir Ivisic Johnell Davis	80.0%	f f	Total FG-FGA 4-6 5-6 7-12	3-Ptr FG-FGA 0-1 1-2 1-4	FT-FTA 0-2 1-2 0-0	Re Off 1 1	bound Def 3 2 5	ds Tot 4 3 6	PF 3 2 0	8 12 15	1 0 1	0 2 2	0 3 1	3 1 1	19 21 36
## 03 44 01 02	Adou Thiero Zvonimir Ivisic Johnell Davis Boogie Fland	80.0%	f f g	Total FG-FGA 4-6 5-6 7-12 7-18	3-Ptr FG-FGA 0-1 1-2 1-4 1-8	FT-FTA 0-2 1-2 0-0 2-2	Re Off 1 1 1 0	bound Def 3 2 5 3	ds Tot 4 3 6 3	PF 3 2 0	8 12 15 17	1 0 1 3	0 2 2 1	0 3 1 0	3 1 1 1	19 21 36 36
## 03 44 01 02 21	Adou Thiero Zvonimir Ivisic Johnell Davis Boogie Fland D.J. Wagner	80.0%	f f	Total FG-FGA 4-6 5-6 7-12 7-18 3-7	3-Ptr FG-FGA 0-1 1-2 1-4 1-8 0-1	FT-FTA 0-2 1-2 0-0 2-2 1-1	Re Off 1 1 1 0 0	bound Def 3 2 5 3 2	ds Tot 4 3 6 3 2	PF 3 2 0 0 2	8 12 15 17 7	1 0 1 3 2	0 2 2 1 3	0 3 1 0 0	3 1 1 1 1	19 21 36 36 32
## 03 44 01 02 21 04	kansas 76 • 1-0 Player Adou Thiero Zvonimir Ivisic Johnell Davis Boogie Fland D.J. Wagner Trevon Brazile	80.0%	f f g	Total FG-FGA 4-6 5-6 7-12 7-18 3-7 3-5	3-Ptr FG-FGA 0-1 1-2 1-4 1-8 0-1 0-0	FT-FTA 0-2 1-2 0-0 2-2 1-1 0-0	Re 0ff 1 1 1 0 0	bound Def 3 2 5 3 2 7	ds Tot 4 3 6 3 2 8	PF 3 2 0 0 2 2	8 12 15 17 7 6	1 0 1 3 2 1	0 2 2 1 3 1	0 3 1 0 0 0	3 1 1 1 1 2	19 21 36 36 32 23
## 03 44 01 02 21 04 09	kansas 76 • 1-0 Player Adou Thiero Zvonimir Ivisic Johnell Davis Boogie Fland D.J. Wagner Trevon Brazile Jonas Aidoo	80.0%	f f g	Total FG-FGA 4-6 5-6 7-12 7-18 3-7 3-5 1-2	3-Ptr FG-FGA 0-1 1-2 1-4 1-8 0-1 0-0 0-0	FT-FTA 0-2 1-2 0-0 2-2 1-1 0-0 0-0	Re Off 1 1 1 0 0 1 1	bound Def 3 2 5 3 2 7 2 7 2	ds Tot 4 3 6 3 2 8 3	PF 3 2 0 0 2 2 0	8 12 15 17 7 6 2	1 0 1 3 2 1 0	0 2 2 1 3 1 2	0 3 1 0 0 0 0	3 1 1 1 1 2 0	19 21 36 36 32 23 7
## 03 44 01 02 21 04 09 11	kansas 76 • 1-0 Player Adou Thiero Zvonimir Ivisic Johnell Davis Boogie Fland D.J. Wagner Trevon Brazile Jonas Aidoo Karter Knox	80.0%	f f g	Total FG-FGA 4-6 5-6 7-12 7-18 3-7 3-5 1-2 2-4	3-Ptr FG-FGA 0-1 1-2 1-4 1-8 0-1 0-0 0-0 1-3	FT-FTA 0-2 1-2 0-0 2-2 1-1 0-0 0-0 0-0	Re Off 1 1 1 0 0 1 1 1	bound Def 3 2 5 3 2 7 2 1	ds Tot 4 3 6 3 2 8 3 2 8 3 2	PF 3 2 0 0 2 2 0 1	8 12 15 17 7 6 2 5	1 0 1 3 2 1 0 0	0 2 1 3 1 2 0	0 3 1 0 0 0 0 0 0	3 1 1 1 2 0 1	19 21 36 32 23 7 11
## 03 44 01 02 21 04 09	kansas 76 • 1-0 Player Adou Thiero Zvonimir Ivisic Johnell Davis Boogie Fland D.J. Wagner Trevon Brazile Jonas Aidoo Karter Knox Billy Richmond III	80.0%	f f g	Total FG-FGA 4-6 5-6 7-12 7-18 3-7 3-5 1-2	3-Ptr FG-FGA 0-1 1-2 1-4 1-8 0-1 0-0 0-0	FT-FTA 0-2 1-2 0-0 2-2 1-1 0-0 0-0	Re Off 1 1 1 0 0 1 1 1 1 0	bound Def 3 2 5 3 2 7 2 7 2 1 2	ds <u>Tot</u> 4 3 6 3 2 8 3 2 2 2	PF 3 2 0 0 2 2 0	8 12 15 17 7 6 2	1 0 1 3 2 1 0	0 2 2 1 3 1 2	0 3 1 0 0 0 0	3 1 1 1 1 2 0	19 21 36 32 23 7 11
## 03 44 01 02 21 04 09 11	kansas 76 • 1-0 Player Adou Thiero Zvonimir Ivisic Johnell Davis Boogie Fland D.J. Wagner Trevon Brazile Jonas Aidoo Karter Knox Billy Richmond III Team	80.0%	f f g	Total FG-FGA 4-6 5-6 7-12 7-18 3-7 3-5 1-2 2-4 2-3	3-Ptr FG-FGA 0-1 1-2 1-4 1-8 0-1 0-0 0-0 1-3 0-0	FT-FTA 0-2 1-2 0-0 2-2 1-1 0-0 0-0 0-0 0-0	Re Off 1 1 1 0 0 1 1 1 1 0 0 0	bound Def 3 2 5 3 2 7 2 7 2 1 2 2 2	ds Tot 4 3 6 3 2 8 3 2 2 2 2 2	PF 3 2 0 0 2 2 0 1 1	8 12 15 17 7 6 2 5 4	1 0 1 3 2 1 0 0 2	0 2 1 3 1 2 0 1	0 3 1 0 0 0 0 0 0 1	3 1 1 1 2 0 1 1	19 21 36 32 23 7 11 15
## 03 44 01 02 21 04 09 11	kansas 76 • 1-0 Player Adou Thiero Zvonimir Ivisic Johnell Davis Boogie Fland D.J. Wagner Trevon Brazile Jonas Aidoo Karter Knox Billy Richmond III Team Totals		f g g	Total FG-FGA 4-6 5-6 7-12 7-18 3-7 3-5 1-2 2-4 2-4 2-3 34-63	3-Ptr FG-FGA 0-1 1-2 1-4 1-8 0-1 0-0 0-0 1-3 0-0 1-3 0-0 4-19	FT-FTA 0-2 1-2 0-0 2-2 1-1 0-0 0-0 0-0 0-0 0-0 4-7	Re Off 1 1 1 0 0 1 1 1 0 0 0 0 6	bound Def 3 2 5 3 2 7 2 1 2 2 29	ds Tot 4 3 6 3 2 8 3 2 2 2 35	PF 3 2 0 0 2 2 0 1 1 1	8 12 15 17 7 6 2 5	1 0 1 3 2 1 0 0	0 2 1 3 1 2 0	0 3 1 0 0 0 0 0 0	3 1 1 1 2 0 1 1 1 1	19 21 36 32 23 7 11 15 200
## 03 44 01 02 21 04 09 11	kansas 76 • 1-0 Player Adou Thiero Zvonimir Ivisic Johnell Davis Boogie Fland D.J. Wagner Trevon Brazile Jonas Aidoo Karter Knox Billy Richmond III Team Fo % 1st Half: 17-33	51.5%	f f g g g	Total FG-FGA 4-6 5-6 7-12 7-18 3-7 3-5 1-2 2-4 2-3 34-63 34-63	3-Ptr FG-FGA 0-1 1-2 1-4 1-8 0-1 0-0 0-0 1-3 0-0 4-19 -30 56.	FT-FTA 0-2 1-2 0-0 2-2 1-1 0-0 0-0 0-0 0-0 0-0 4-7 7% Ga	Re Off 1 1 1 1 0 0 1 1 1 0 0 0 6 mme:	boun <u>Def</u> 3 2 5 3 2 7 2 1 2 2 29 34-63	ds Tot 4 3 6 3 2 8 3 2 2 2 35	PF 3 2 0 0 2 2 0 1 1 1 1 4.0%	8 12 15 17 7 6 2 5 4	1 0 1 3 2 1 0 0 2	0 2 1 3 1 2 0 1	0 3 1 0 0 0 0 0 0 1	3 1 1 1 2 0 1 1 1	19 21 36 32 23 7 11 15 200 Deadba
## 03 44 01 02 21 04 09 11	kansas 76 • 1-0 Player Adou Thiero Zvonimir Ivisic Johnell Davis Boogie Fland D.J. Wagner Trevon Brazile Jonas Aidoo Karter Knox Billy Richmond III Team Totals		f f g g g z	Total FG-FGA 4-6 5-6 7-12 7-18 3-7 3-5 1-2 2-4 2-3 3-4-63 34-63 dt half: 17 rd half: 2	3-Ptr FG-FGA 0-1 1-2 1-4 1-4 1-8 0-1 0-0 0-0 1-3 0-0 4-19 	FT-FTA 0-2 1-2 0-0 2-2 1-1 0-0 0-0 0-0 0-0 4-7 7% Ga 0% Ga	Re Off 1 1 1 0 0 1 1 1 0 0 0 0 6	bound Def 3 2 5 3 2 7 2 1 2 2 29	ds Tot 4 3 6 3 2 8 3 2 2 2 2 35	PF 3 2 0 0 2 2 0 1 1 1	8 12 15 17 7 6 2 5 4	1 0 1 3 2 1 0 0 2	0 2 1 3 1 2 0 1	0 3 1 0 0 0 0 0 0 1	3 1 1 1 2 0 1 1 1	19 21 36 32 23 7 11 15 200

Score by periods	1st	2nd	Total		In	Off	2nd	Fast	
Lipscomb	28	32	60	Points LIPS	Paint	T/O 13	Chance	Break	
Arkansas	39	37	76	ARK	54	25	6	23	

Score tied - 5 times. Lead changed - 2 times.

Lipscomb 60 • 1-1

Last FG - LIPS 2nd-00:41, ARK 2nd-00:18. Largest lead - LIPS by 5 1st-10:01, ARK by 17 2nd-02:04. LIPS led for 05:25. ARK led for 30:50. Game was tied for 03:45.

	GAME 3	T	49	Troy #18/21 A	RKANSAS		27 26		2 9	4	9 5	65	5		
	ALL ANTHER T	V	Nov. 13	8, 2024	 Fayette 	evill	e, Ar	'k. •	Bud	Walt	on /	\ren	a S	20	3
Tro	oy 49 • 2-1											_			
			Total	3-Ptr		Re	bound	ds .							
##	Player		FG-FGA	FG-FGA	FT-FTA	Off	Def	Tot	PF	TP	Α	TO	Blk	Stl	Min
01	Thomas Dowd	f	1-4	1-4	0-0	2	5	7	0	3	1	1	0	2	27
04	Myles Rigsby	f	5-15	0-4	2-3	1	3	4	3	12	0	0	1	1	31
15	Jackson Fields	f	6-8	0-1	1-2	4	2	6	1	13	1	2	1	0	30
02	Marcus Rigsby Jr.	g	3-6	2-5	0-0	0	1	1	4	8	0	7	1	1	22
12	Tayton Conerway	g	1-11	0-3	0-0	1	1	2	5	2	6	4	1	3	28
00	Kerrington Kiel		0-0	0-0	0-0	0	2	2	0	0	0	1	0	0	8
03	Cooper Campbell		0-1	0-1	0-0	0	1	1	0	0	2	2	0	0	14
10	Jerrell Bellamy		4-7	0-0	1-2	1	1	2	2	9	0	0	1	0	10
11	Victor Valdes		0-1	0-1	0-0	0	3	3	1	0	2	6	0	1	17
33	Theo Seng		1-2	0-0	0-0	1	3	4	0	2	0	1	0	0	13
	Team					3	2	5							
_	Totals		21-55	3-19	4-7	13	24	37	16	49	12	24	5	8	200
	FG % 1st Half: 11-27 3FG % 1st Half: 3-11)-28 35.)-8 0.			21-55 3-19		8.2% 5.8%						Deadball lebounds
	FT % 1st Half: 2-3			2-4 50.			4-7		7.1%						3,3

Arkansas 65 • 2-1

An	Cansas 65 • 2-1															
				Total	3-Ptr		Re	boun	ds							
##	Player			FG-FGA	FG-FGA	FT-FTA	Off	Def	Tot	PF	ТР	Α	то	Blk	Stl	Min
03	Adou Thiero		f	8-15	1-4	2-4	2	5	7	2	19	1	3	1	1	33
04	Trevon Brazile		f	2-4	0-1	0-0	2	3	5	0	4	0	0	2	2	9
01	Johnell Davis		g	3-9	1-4	0-0	1	4	5	3	7	0	1	0	0	32
02	Boogie Fland		g	3-7	2-3	4-8	0	0	0	0	12	7	4	0	3	33
21	D.J. Wagner		g	0-4	0-2	0-0	0	2	2	0	0	5	1	1	4	37
09	Jonas Aidoo			0-0	0-0	0-0	0	0	0	0	0	0	0	0	0	4
11	Karter Knox			0-5	0-2	0-0	2	0	2	2	0	0	1	0	1	15
24	Billy Richmond III			2-4	0-0	0-0	1	2	3	0	4	1	1	2	2	15
44	Zvonimir Ivisic			6-8	6-7	1-2	0	2	2	4	19	0	3	5	3	22
	Team						1	3	4							
	Totals			24-56	10-23	7-14	9	21	30	11	65	14	14	11	16	200
	FG % 1st Half: 10-34	29.4%	2	nd half: 1	.4-22 63	.6% Ga	me:	24-56	4	2.9%						Deadball
	3FG % 1st Half: 2-11	18.2%	2	nd half:	8-12 66	.7% Ga	me:	10-23	4	3.5%					F	Rebounds
	FT % 1st Half: 4-5	80.0%	2	nd half:	3-9 33	.3% Ga	me:	7-14	5	0.0%						3

Attendance: 19200

22	49
39	65
	_

Last FG - TROY 2nd-02:16, AR 2nd-01:17. Largest lead - TROY by 6 1st-13:58, AR by 17 2nd-04:05. TROY led for 16:21. AR led for 16:59. Game was tied for 06:40.



Arkansas 67 • 1-1

Ark	alisas 07 • 1-1														
			Total	3-Ptr		Re	boun	ds .							
##	Player		FG-FGA	FG-FGA	FT-FTA	Off	Def	Tot	PF	TP	Α	TO	Blk	Stl	Min
03	Adou Thiero	f	10-15	2-4	2-4	2	4	6	4	24	2	2	2	1	31
44	Zvonimir Ivisic	f	0-3	0-0	2-2	3	2	5	0	2	0	1	1	1	17
01	Johnell Davis	g	2-9	0-5	4-4	2	1	3	3	8	1	1	0	0	22
02	Boogie Fland	g	5-13	3-5	4-4	1	4	5	2	17	7	0	0	1	39
21	D.J. Wagner	g	4-10	0-3	0-0	0	4	4	3	8	1	3	1	1	38
04	Trevon Brazile		2-3	0-1	0-1	1	2	3	3	4	1	1	1	1	22
09	Jonas Aidoo		0-1	0-0	0-0	0	1	1	0	0	0	1	0	0	9
11	Karter Knox		0-3	0-2	0-0	1	3	4	2	0	1	1	0	0	10
24	Billy Richmond III		1-1	0-0	2-2	0	2	2	2	4	0	1	1	0	12
	Team					2	2	4							
	Totals		24-58	5-20	14-17	12	25	37	19	67	13	11	6	5	200
	FG % 1st Half: 11-30 36.7	% 2ı	nd half: 13	3-28 46.	.4% Ga	me:	24-58	4	1.4%						Deadball
	3FG % 1st Half: 2-12 16.75	% 2ı	nd half: 3	8-8 37	.5% Ga	me:	5-20	2	5.0%					1	Rebounds
	FT % 1st Half: 9-11 81.8	% 2ı	nd half:	5-6 83.	.3% Ga	me:	14-17	8	2.4%						2
Bay	lor 72 • 1-1														
Day	101 72 • 1-1		Total	3-Ptr			boun								
						i - 1		· ·				-			
##	Player		FG-FGA	FG-FGA	FT-FTA	Off	Def	Tot	PF	TP	A	TO	Blk	Stl	Min
15	Norchad Omier	f	7-10	0-1	1-2	3	9	12	4	15	1	0	0	0	29
17	Josh Ojianwuna	f	2-2	0-0	0-0	0	3	3	2	4	0	2	0	1	20
02	Jayden Nunn	g	6-13	4-7	0-0	2	0	2	1	16	0	1	0	3	35
03	Jeremy Roach	g	5-10	1-4	2-4	0	1	1	2	13	2	2	0	0	30
07	V.J. Edgecombe	g	3-12	1-7	4-6	2	6	8	2	11	5	1	1	1	36
01	Robert Wright		3-4	0-0	4-5	0	1	1	3	10	2	2	0	0	17
05	Jason Asemota		0-1	0-0	0-0	0	0	0	0	0	0	0	0	0	2
32	Jalen Celestine		1-6	1-5	0-0	2	3	5	2	3	2	0	0	1	31
	Team		27.50	7.04		0	0	0			4.0		-		200
	Totals		27-58	7-24	11-17	9	23	32	16	72	12	8	1	6	200
	FG % 1st Half: 16-32 50.09	% 2ı	nd half: 1:	-26 42	.3% Ga	me:	27-58	4	6.6%						Deadball
	3FG % 1st Half: 3-9 33.3					me:	7-24		9.2%					1	Rebounds 3
	FT % 1st Half: 7-9 77.8	% 21	nd half: 4	1-8 50.	.0% Ga	me:	11-17	6	4.7%						5
Offic	ials: Doug Sirmons, Bryon Jarrett, 1	Tony Pac	lilla												
	nical fouls: Arkansas-Billy Richmon	d III. Bay	lor-Jeremy	Roach.											
Atter	ndance: 10207														
Scor	e by periods	1st	2nd T	otal					In	Of	r f	2nd	Fa		
	insas	33		67			Point	s	Paint	T/		Chance			Bench
Bayl		42	-	72			ARK		28	10		10	1		8
Duyi	01	42	50				BAYL	JR	38	10	0	11	1	3	13
Last F	G - ARK 2nd-00:24, BAYLOR 2nd-02:33								Sci	ore tied	d - 3 tir	nes.			
	st lead - ARK None, BAYLOR by 11 1st-								Lei	ad char	nged -	0 time:	5.		
AKKI	ed for 00:00. BAYLOR led for 38:08. Ga	me was i	ied for 01:41										_		
	GAMF 4		77	Pacific			37	3	5	- 7	12	1			
			11	#20/24 M	RKANSA	c	44	4	7		91	7			
6		۶J					_		-						6
	Continued of	_	Nov. 1	3, 2024	 Fayett 	evill	e, A	rk. •	Bud	Walt	on /	\ren	a 👂	000	
_															
Pac	ific 72 • 3-3														
			Total	3-Ptr		Re	boun	ds .							
##	Player		FG-FGA	FG-FGA	FT-FTA	Off	Def	Tot	PF	TP	Α	TO	Blk	Stl	Min
	511 B I I		0.40							4.0				-	

##	Player		FG-FGA	FG-FGA	FT-FTA	Off	Def	Tot	PF	TP	Α	TO	Blk	Stl	Min
02	Elias Ralph	f	3-12	1-9	5-6	4	6	10	3	12	3	5	0	2	37
00	Jefferson Koulibaly	g	4-7	4-6	0-0	0	3	3	4	12	2	2	0	2	36
01	Lamar Washington	g	7-16	2-5	3-3	0	5	5	2	19	5	7	0	1	40
03	Petar Krivokapic	g	2-8	2-5	0-0	1	4	5	5	6	2	0	0	0	20
22	Elijah Fisher	g	8-10	3-4	4-4	0	0	0	3	23	2	1	0	2	40
07	Seth Jones		0-5	0-5	0-0	2	0	2	1	0	0	1	0	2	15
08	Kris Keinys		0-2	0-1	0-0	1	0	1	2	0	0	0	0	1	9
10	Jazz Gardner		0-0	0-0	0-0	0	0	0	0	0	0	0	0	0	3
	Team					0	2	2				1			
	Totals		24-60	12-35	12-13	8	20	28	20	72	14	17	0	10	200
	FG % 1st Half: 14-29	48.3%	2nd half: 10	0-31 32	.3% Ga	me:	24-60	4	40.0%						Deadball
	3FG % 1st Half: 8-18	44.4%	2nd half: 4	-17 23	.5% Ga	me:	12-35	3	4.3%					F	Rebounds
	FT % 1st Half: 1-2	50.0%	2nd half: 1	1-11 100.	.0% Ga	me:	12-13	9	2.3%						1,1

Arkansas 91 • 3-1

			Total	3-Ptr		Re	boun	ds							
##	Player		FG-FGA	FG-FGA	FT-FTA	Off	Def	Tot	PF	TP	Α	TO	Blk	Stl	Min
03	Adou Thiero	f	8-10	1-2	6-7	1	5	6	3	23	2	1	0	4	29
44	Zvonimir Ivisic	f	5-9	2-5	3-4	0	5	5	2	15	3	7	3	0	27
01	Johnell Davis	g	3-5	2-3	0-0	0	6	6	3	8	1	3	0	0	33
02	Boogie Fland	g	6-10	2-4	6-6	1	2	3	3	20	3	2	0	4	31
21	D.J. Wagner	g	5-9	2-4	2-3	1	3	4	0	14	5	1	0	2	35
11	Karter Knox		0-2	0-2	2-2	0	3	3	3	2	2	0	0	0	22
24	Billy Richmond III		4-7	0-1	1-3	0	3	3	0	9	1	1	0	0	23
	Team					0	0	0							
	Totals		31-52	9-21	20-25	3	27	30	14	91	17	15	3	10	200
	FG % 1st Half: 18-29 3FG % 1st Half: 6-12 FT % 1st Half: 2-2	50.0% 2	nd half:	3-9 33.	3% Ga	me:	31-52 9-21 20-25	4	9.6% 2.9% 0.0%						Deadball Rebounds 2,1

Officials: Marques Pettigrew,Courtney Green,Jeb Hartness Technical fouls: Pacific-None. Arkansas-None. Attendance: 19200

e by periods	1st	2nd	Total
:	37	35	72
5	44	47	91

Last FG - UOP 2nd-00:17, AR 2nd-00:34. Largest lead - UOP None, AR by 22 2nd-00:34. UOP led for 00:00. AR led for 39:02. Game was tied for 00:58.

Score tied - 0 times Lead changed - 0 times.



Litt	le Rock 67 • 3-3															
				Total	3-Ptr		Re	boun	ds							
##	Player			FG-FGA	FG-FGA	FT-FTA	Off	Def	Tot	PF	TP	Α	TO	Blk	Stl	Min
05	Mwani Wilkinson		f	5-14	2-8	6-6	3	2	5	5	18	1	2	0	2	37
21	Ante Beljan		f	2-6	0-0	6-10	1	3	4	4	10	2	2	0	1	31
32	Tuongthach Gatkek		f	0-1	0-0	0-0	0	0	0	0	0	0	0	0	0	5
03	Isaiah Lewis		g	5-14	2-5	1-2	1	5	6	4	13	1	6	0	2	29
11	Johnathan Lawson		g	5-14	2-8	3-3	3	9	12	3	15	5	3	1	2	40
00	Christian Hughes			3-5	0-1	0-0	3	2	5	1	6	2	1	0	0	30
10	Caleb Pennyfeather			1-3	0-0	1-2	0	1	1	1	3	2	1	0	0	12
12	Jordan Jefferson			1-2	0-0	0-0	0	1	1	1	2	0	2	0	0	15
13	Kristiyan Popov			0-0	0-0	0-0	0	0	0	0	0	0	0	0	0	1
	Team						2	0	2				2			
	Totals			22-59	6-22	17-23	13	23	36	19	67	13	19	1	7	200
	FG % 1st Half: 8-27	29.6%						22-59		7.3%						Deadball
	3FG % 1st Half: 1-11 FT % 1st Half: 7-8	9.1% 87.5%						6-22 17-23		.7.3% '3.9%					F	lebounds 0,1

Arkansas 79 • 4-1

			Total	3-Ptr		Re	boun	ds							
##	Player		FG-FGA	FG-FGA	FT-FTA	Off	Def	Tot	PF	ΤР	Α	TO	Blk	Stl	Min
03	Adou Thiero	f	7-9	0-1	9-10	2	6	8	4	23	0	5	2	6	29
44	Zvonimir Ivisic	f	3-5	1-3	3-4	0	3	3	4	10	0	3	2	1	25
01	Johnell Davis	g	1-5	0-3	0-0	1	2	3	2	2	2	2	0	2	31
02	Boogie Fland	g	6-11	3-5	6-7	1	3	4	3	21	7	4	0	3	38
21	D.J. Wagner	g	4-10	3-6	0-0	0	5	5	1	11	1	3	0	3	39
11	Karter Knox		2-11	0-6	2-4	0	4	4	2	6	1	2	0	0	18
24	Billy Richmond III		2-2	0-0	2-2	1	5	6	4	6	1	0	0	0	20
	Team					3	2	5							
	Totals		25-53	7-24	22-27	8	30	38	20	79	12	19	4	15	200
	FG % 1st Half: 18-31 3FG % 1st Half: 4-14 FT % 1st Half: 2-2	28.6% 2	nd half: 3	-10 30.	.0% Ga	me:	25-53 7-24 22-27	2	17.2% 29.2% 31.5%						Deadball Rebounds 1

Officials: Jason Deering, William Covington, Mike Nance Technical fouls: Little Rock-None. Arkansas-None. Attendance: 19200

Score by periods	1st	2nd	Total
Little Rock	24	43	67
Arkansas	42	37	79

Last FG - LR 0T2-00:45, AR 0T2-00:19.

CAME 7

Г

Largest lead - LR None, AR by 22 1st-03:46. LR led for 00:00. AR led for 48:53. Game was tied for 01:07.

	UMML I			90	#10/21	RKANSA	c	34		3	1	7	[]			
	CBS	7		Nov		4 • Kans				-	_	-	nter			2
Illi	nois 90 • 6-1			NOV.	20, 202	A Kalls	603 C	11,	wi0.				nuei		80	-
				Total	3-Ptr		Re	boun	ds							
##	Player			FG-FGA	FG-FGA	FT-FTA	Off	Def	Tot	PF	TP	А	то	Blk	Stl	Min
03	Ben Humrichous		f	3-4	3-4	0-0	1	1	2	4	9	1	0	0	1	29
13	Tomislav Ivisic		с	7-14	6-9	1-2	0	10	10	5	21	2	2	3	2	30
04	Kylan Boswell		g	6-10	1-4	5-7	1	4	5	2	18	6	3	1	1	31
22	Tre White		g	0-1	0-1	0-0	0	2	2	2	0	0	0	0	0	11
32	Kasparas Jakucionis		g	7-13	2-5	7-8	2	4	6	3	23	4	5	0	0	34
00	Carey Booth			0-0	0-0	0-0	0	0	0	0	0	0	0	0	0	1
02	Dra Gibbs-Lawhorn			2-3	1-2	0-0	0	1	1	0	5	0	0	0	0	13
07	Will Riley			2-9	1-5	0-1	0	0	0	0	5	2	0	0	1	30
15	Jake Davis			1-1	1-1	0-0	0	0	0	3	3	1	0	0	0	e
21	Morez Johnson Jr.			2-2	0-0	2-4	1	3	4	3	6	0	0	0	2	15
	Team						1	3	4				1			
	Totals			30-57	15-31	15-22	6	28	34	22	90	16	11	4	7	200
	FG % 1st Half: 16-29	55.2%					ime:	30-57		2.6%						Deadba
	3FG % 1st Half: 9-16	56.3%					ime:	15-31		8.4%					F	Reboun
	FT % 1st Half: 8-12	66.7%	21	nd half:	7-10 7	0.0% Ga	ime:	15-22	e	8.2%						5

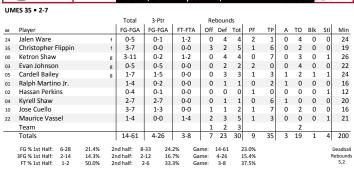
Arkansas 77 • 5-2

3 A 4 Zv 1 Jo	layer dou Thiero vonimir Ivisic			Total FG-FGA	3-Ptr FG-FGA	FT-FTA	Off	boun Def	Tot	PF	ТР	А	то	Blk	Stl	Min
3 A 4 Zv 1 Jo	dou Thiero		,		FG-FGA	FI-FIA		Dei	101	۲г	1 1 1					
a Zv 1 Jo									_					_		
ı Jo	vonimir luicic		f	7-13	0-2	12-21	1	5	6	3	26	1	2	0	1	35
	VUIIIIIIII IVISIC		f	5-9	3-6	0-0	2	4	6	3	13	0	2	2	2	22
	ohnell Davis		g	1-3	1-2	0-0	1	1	2	2	3	6	1	0	2	32
2 B	oogie Fland		g	2-12	0-3	4-5	0	4	4	4	8	1	2	0	0	25
ı D	J. Wagner		g	4-9	0-1	0-0	0	0	0	2	8	3	2	0	0	30
t Ti	revon Brazile			2-2	1-1	0-0	1	1	2	2	5	1	0	0	0	6
ə Jo	onas Aidoo			1-1	0-0	0-0	1	2	3	0	2	0	0	0	0	11
1 K	arter Knox			0-0	0-0	0-0	0	1	1	1	0	0	1	0	0	7
s Bi	illy Richmond III			6-9	0-2	0-1	2	2	4	3	12	0	1	0	2	32
Te	eam						2	1	3							
Т	otals			28-58	5-17	16-27	10	21	31	20	77	12	11	2	7	200
F	G % 1st Half: 12-27	44.4%	21	nd half: 16	5-31 51	.6% Ga	me:	28-58	4	8.3%						Deadball
3Fi	G % 1st Half: 0-7	0.0%	21	nd half: 5	-10 50.	.0% Ga	me:	5-17	2	9.4%					F	Rebounds
F	T % 1st Half: 10-15	66.7%	21	nd half: 6	-12 50.	.0% Ga	me:	16-27	5	9.3%						3,2

Pointe
Points Paint
ILLINI 28
AR 42

Last FG - ILLINI 2nd-01:16, AR 2nd-01:41. Largest lead - ILLINI by 17 1st-01:01, AR None. ILLINI led for 39:18. AR led for 00:00. Game was tied for 00:42.





35

³⁵ 109

- 16

Arkansas 109 • 5-1

dis

##

00

05

			Total	3-Ptr		Re	boun	ds .							
##	Player		FG-FGA	FG-FGA	FT-FTA	Off	Def	Tot	PF	TP	Α	то	Blk	Stl	Min
03	Adou Thiero	f	4-8	0-2	3-3	1	3	4	1	11	5	1	0	4	26
44	Zvonimir Ivisic	f	5-8	3-6	1-2	1	5	6	2	14	2	0	3	0	27
01	Johnell Davis	g	5-8	4-7	2-2	0	6	6	0	16	4	1	0	2	26
02	Boogie Fland	g	5-7	2-2	4-4	0	5	5	1	16	6	0	0	1	27
21	D.J. Wagner	g	5-11	3-7	0-0	1	5	6	0	13	3	0	0	2	25
04	Trevon Brazile		1-2	0-0	0-0	0	1	1	2	2	1	0	1	0	12
05	Casmir Chavis		1-3	0-0	0-0	0	1	1	0	2	0	1	0	0	6
08	Melo Sanchez		0-1	0-1	0-0	0	0	0	0	0	0	0	0	0	2
11	Karter Knox		8-14	3-8	2-2	1	5	6	2	21	1	0	1	0	24
14	Ayden Kelley		0-2	0-1	0-0	1	0	1	0	0	0	0	0	0	2
24	Billy Richmond III		6-8	0-0	2-4	3	6	9	2	14	1	1	0	0	21
25	Kareem Watkins		0-0	0-0	0-0	0	1	1	0	0	0	0	0	0	2
_	Team					1	2	3							
	Totals		40-72	15-34	14-17	9	40	49	10	109	23	4	5	9	200
	FG % 1st Half: 22-33				2% Ga	me:	40-72		5.6%						Deadball
	3FG % 1st Half: 7-13	53.8% 2	nd half: 8	-21 38.	1% Ga	me:	15-34	4	4.1%					F	lebounds
	FT % 1st Half: 9-11	81.8% 2	nd half:	5-6 83.	3% Ga	me:	14-17	8	2.4%						1

Officials: Matt Jarman.Ron Groover.Don Daily Technical fouls: UMES-None. Arkansas-None

Attendance: 19200

Sc

Score tied - 0 times

49 41

Lead changed - 0 times.

90 77 🏊

Score by periods	1st	2nd	Total		In	Off	2nd	Fast	
UMES	15	20	35	Points	Paint	T/O	Chance	Break	Be
Arkansas	60	49	109	UMES AR	28 48	0 31	10 15	5 18	1
Last FG - UMES OT-01:53, AR OT-02:25.					Sco	re tied - 0) times.		
Largest lead - UMES None, AR by 75 OT-03:5					Lea	d change	d - 0 times.		

Last FG - UMES OT-01:53, AR 01-02:25. Largest lead - UMES None, AR by 75 OT-03:58.

UMES led for UU:UU. AR led for 4	4:44. Game was tied	TOP UU:16.					
GAME 8	0	76	rv/rv ARKANSAS Miami	32 4 40 3	14 76 33 73	73	
	5.85 P		Dec. 3, 2024 • Mia	mi, Fla.	• Watsco Center		

Arkansas 76 • 6-2

			Total	3-Ptr		Re	bound	ds .							
##	Player		FG-FGA	FG-FGA	FT-FTA	Off	Def	Tot	PF	TP	Α	TO	Blk	Stl	Min
03	Adou Thiero	f	3-10	0-2	1-3	1	3	4	0	7	4	1	0	0	37
04	Trevon Brazile	f	3-4	0-0	0-0	1	4	5	2	6	0	1	0	1	19
01	Johnell Davis	g	4-7	3-6	1-2	1	4	5	4	12	1	1	0	2	27
02	Boogie Fland	g	6-13	4-9	2-2	0	4	4	3	18	6	2	0	0	33
21	D.J. Wagner	g	6-12	1-2	1-2	0	2	2	0	14	5	1	0	2	36
09	Jonas Aidoo		2-5	0-0	0-0	0	2	2	0	4	0	0	0	1	12
11	Karter Knox		1-3	0-0	0-0	1	0	1	1	2	0	1	0	0	8
24	Billy Richmond III		1-3	0-0	0-0	1	1	2	2	2	0	1	0	1	14
44	Zvonimir Ivisic		4-5	3-4	0-0	1	1	2	2	11	1	2	2	0	14
	Team					3	3	6				1			
	Totals		30-62	11-23	5-9	9	24	33	14	76	17	11	2	7	200
	FG % 1st Half: 13-31 3FG % 1st Half: 3-9 FT % 1st Half: 3-4	33.3% 2	nd half: 8	-14 57.	.1% Ga		30-62 11-23 5-9	4	18.4% 17.8% 55.6%						Deadball lebounds 1

Miami (FL) 73 • 3-5

			Total	3-Ptr		Re	boun	ds							
##	Player		FG-FGA	FG-FGA	FT-FTA	Off	Def	Tot	PF	TP	А	то	Blk	Stl	Min
02	Brandon Johnson	1	2-7	1-5	0-1	1	2	3	1	5	4	1	1	0	34
01	Lynn Kidd		4-7	0-0	0-0	1	1	2	2	8	2	2	1	0	26
11	A.J. Staton-McCray	1	1-5	0-3	0-0	0	1	1	1	2	1	1	0	2	14
23	Austin Swartz	1	2-7	1-6	2-2	0	3	3	2	7	0	0	0	0	21
24	Nijel Pack	1	9-16	3-7	1-2	3	3	6	1	22	6	2	0	0	33
00	Matthew Cleveland		7-9	0-0	1-1	2	8	10	2	15	0	2	1	1	25
03	Jalil Bethea		0-1	0-1	0-0	0	2	2	1	0	1	0	0	0	9
05	Jalen Blackmon		4-7	4-7	0-0	1	2	3	2	12	0	3	0	0	20
10	Paul Djobet		0-1	0-0	2-2	0	1	1	0	2	0	0	1	0	18
	Team					0	2	2							
	Totals		29-60	9-29	6-8	8	25	33	12	73	14	11	4	3	200
	FG % 1st Half: 15-30 3FG % 1st Half: 4-13 FT % 1st Half: 6-7	30.8%	2nd half: 5	-16 31	3% Ga	me: me: me:	29-60 9-29 6-8	3	18.3% 11.0% 75.0%						Deadball ebounds 1,1

Officials: Eric Lewis, Clarence Armstrong, Ron Groover Technical fouls: Arkansas-None. Miami (FL)-None.

attendance. 0505									
Score by periods	1st	2nd	Total		In	Off	2nd	Fast	
Arkansas	32	44	76	Points	Paint	T/O	Chance	Break	B
Miami (FL)	40	33	73	AR UM	36 30	11 17	11 6	9 11	

Last FG - AR 2nd-00:54, UM 2nd-01:22. Largest lead - AR by 3 2nd-01:47, UM by 11 1st-07:33. AR led for 01:47. UM led for 36:15. Game was tied for 01:58.

Score tied - 2 times. Lead changed - 1 time.



			Total	3-Ptr		Re	boun	ds							
##	Player		FG-FGA	FG-FGA	FT-FTA	Off	Def	Tot	PF	ΤР	А	TO	Blk	Stl	Min
05	Raekwon Horton	f	2-4	0-1	2-2	2	3	5	1	6	2	1	0	1	33
06	Mo Njie	c	1-3	0-1	0-0	1	2	3	2	2	0	0	4	0	9
01	Primo Spears	g	8-19	3-6	0-0	0	0	0	3	19	2	3	0	1	37
03	Tai'Reon Joseph	g	2-6	0-2	0-0	0	2	2	1	4	0	1	0	3	21
04	Marcus Millender	g	6-14	3-9	3-3	1	1	2	0	18	2	1	0	1	36
02	Jaquan Scott		2-7	0-2	0-0	0	1	1	4	4	0	1	0	1	17
12	Damari Monsanto		1-2	1-2	0-0	0	4	4	2	3	1	0	0	0	19
15	Jonnivius Smith		2-3	0-0	0-0	0	4	4	4	4	0	1	0	1	22
88	Skylar Wicks		0-1	0-1	0-0	0	1	1	0	0	0	0	0	0	6
	Team					0	0	0				1			
	Totals		24-59	7-24	5-5	4	18	22	17	60	7	9	4	8	200
	FG % 1st Half: 13-31						24-59		0.7%						Deadball
	3FG % 1st Half: 4-12			-12 25			7-24		9.2%					F	ebounds 0.1
	FT % 1st Half: 2-2	100.0% 2	nd half: 3	8-3 100.	.0% Ga	me:	5-5	10	0.0%						0,1

Arkansas 75 • 7-2

UTSA 60 • 3-5

Ar	ansas /5 • /-2														
			Total	3-Ptr		Re	boun	ds .							
##	Player		FG-FGA	FG-FGA	FT-FTA	Off	Def	Tot	PF	ΤР	А	TO	Blk	Stl	Min
03	Adou Thiero	f	8-10	0-1	10-13	3	7	10	1	26	3	2	1	0	30
09	Jonas Aidoo	f	3-9	0-0	2-2	2	5	7	0	8	2	0	2	1	27
01	Johnell Davis	g	5-7	3-5	0-0	0	1	1	1	13	3	4	1	0	34
02	Boogie Fland	g	3-11	0-3	0-1	1	5	6	1	6	7	4	0	1	31
21	D.J. Wagner	g	3-7	1-3	0-0	1	5	6	2	7	0	3	0	1	33
04	Trevon Brazile		3-4	0-0	0-0	0	4	4	1	6	0	0	1	1	15
11	Karter Knox		2-4	1-3	2-3	0	2	2	0	7	0	1	0	1	19
24	Billy Richmond III		1-1	0-0	0-0	0	0	0	1	2	0	0	0	0	11
	Team					2	0	2				1			
	Totals		28-53	5-15	14-19	9	29	38	7	75	15	15	5	5	200
	FG % 1st Half: 10-26 3FG % 1st Half: 3-9 FT % 1st Half: 4-8	33.3%	2nd half:	2-6 33	3% Ga	me:	28-53 5-15 14-19	3	2.8% 3.3% 3.7%						Deadball Rebounds 1,2

Officials: Bharat Ramnanan, Steven Anderson, Doug Shows Technical fouls: UTSA-None. Arkansas-None. Attendance: 19200

core by periods	1st	2nd	Total		In	Off	2nd	Fast	
UTSA	32	28	60	Points UTSA	Paint	T/O	Chance	Break	
Arkansas	27	48	75	AR	22 40	12	13	13	

Score tied - 6 times. Lead changed - 4 times.

Last FG - UTSA 2nd-02:25, AR 2nd-01:17. Largest lead - UTSA by 8 1st-00:25, AR by 16 2nd-04:59. UTSA led for 05:43. AR led for 25:20. Game was tied for 08:57.

	CAME 11	2		UCA			28	2	9	5	7 F			à.,	
	GAME II	Alternation.	57				20	_		J	1	X 7	/	-	
4	die earn in		JI	RV/RV AF	RANSAS		46	3	6	8	2	U/			
	ALL ALLAN T		Dec. 14,	2024 • N	orth Litt	e Ro	ck, A	rk. •	Simn	ions l	Bank	Are	na	20	3
Cen	itral Arkansas 57 • 2	-8													
			Total	3-Ptr		Re	bound	ls							
##	Player		FG-FGA	FG-FGA	FT-FTA	Off	Def	Tot	PF	ΤР	Α	то	Blk	Stl	Min
00	Ubong Abasi Etim	f	0-0	0-0	0-0	0	1	1	0	0	0	0	0	1	16
03	Brayden Fagbemi	g	3-11	2-5	1-2	2	0	2	0	9	2	2	0	3	34
13	Ben Fox	g	2-7	2-6	6-8	0	2	2	2	12	0	0	0	0	30
25	Elias Cato	g	4-11	0-5	7-8	0	2	2	3	15	0	1	1	0	33
32	Layne Taylor	g	5-13	3-8	0-0	0	3	3	1	13	3	2	0	0	36
04	Nehemiah Turner		0-1	0-0	0-0	0	1	1	1	0	1	1	0	0	8
10	Owen Derhmann		0-0	0-0	0-0	0	0	0	0	0	0	0	0	0	1
15	Michael Evbagharu	I	2-6	0-1	0-0	1	4	5	1	4	2	0	0	0	18
17	Ethan Thomas		0-0	0-0	0-0	0	0	0	0	0	0	0	0	0	1
23	Diogo Seixas		0-0	0-0	0-0	0	1	1	0	0	0	1	0	0	6
24	Cole McCormick		2-5	0-3	0-0	0	1	1	1	4	0	1	0	2	17
	Team					3	1	4				1			
	Totals		18-54	7-28	14-18	6	16	22	9	57	8	9	1	6	200
	FG % 1st Half: 9-27 3FG % 1st Half: 3-15 FT % 1st Half: 7-8	20.0% 2	nd half: 4	-27 33. -13 30. -10 70.	8% Gai	me:	18-54 7-28 14-18	2	3.3% 5.0% 7.8%						Deadball ebound: 1

Arkansas 82 • 9-2

					Total	3-Ptr		Re	boun	ds							
*#	Player				FG-FGA	FG-FGA	FT-FTA	Off	Def	Tot	PF	TP	Α	то	Blk	Stl	Min
04	Trevon Brazil	le		f	4-6	0-1	3-4	3	4	7	3	11	1	3	5	0	21
09	Jonas Aidoo			f	6-6	0-0	1-2	0	4	4	1	13	0	0	2	0	25
01	Johnell Davis			g	4-7	3-6	0-0	0	1	1	1	11	1	1	0	0	30
02	Boogie Fland			g	7-11	2-4	0-0	0	5	5	2	16	9	1	0	5	34
21	D.J. Wagner			g	5-9	3-4	0-0	0	1	1	2	13	6	3	0	0	30
00	Jaden Karule	twa			0-0	0-0	0-0	0	0	0	0	0	0	0	0	0	1
08	Melo Sanche	z			0-0	0-0	0-0	0	0	0	0	0	0	0	0	0	1
11	Karter Knox				5-8	1-2	3-3	1	3	4	1	14	3	2	0	0	22
24	Billy Richmor	nd III			2-4	0-0	0-0	3	2	5	3	4	1	1	0	0	19
25	Kareem Wat	kins			0-0	0-0	0-0	0	0	0	0	0	0	0	0	0	2
14	Zvonimir Ivis	ic			0-4	0-3	0-0	0	6	6	0	0	2	1	2	0	15
	Team							0	3	3							
	Totals				33-55	9-20	7-9	7	29	36	13	82	23	12	9	5	200
	FG % 1st Half:	19-28	67.9%	21	nd half: 14	4-27 51	.9% Ga	me:	33-55	6	0.0%						Deadball
	3FG % 1st Half:	5-11	45.5%	21	nd half:	4-9 44	.4% Ga	me:	9-20	4	5.0%					F	Rebound
	FT % 1st Half:	3-3	100.0%	21	nd half: 4	4-6 66	.7% Ga	me:	7-9	7	7.8%						1,4

re by periods	1st	2nd	Total		In	Off	2nd	Fast	
Central Arkansas	28	29	57	Points	Paint	T/O	Chance	Break	
Arkansas	46	36	82	UCA AR	18 44	9 11	8 11	21	

Last FG - UCA 2nd-00:29, AR 2nd-04:44. Largest lead - UCA None, AR by 31 2nd-10:34. UCA led for 00:00. AR led for 39:38. Game was tied for 00:22.



			Total	3-Ptr		Re	boun	ds							
	Player		FG-FGA	FG-FGA	FT-FTA	Off	Def	Tot	PF	TP	А	то	Blk	Stl	Min
01	Danny Wolf	f	6-11	0-2	2-3	2	7	9	3	14	9	3	0	0	33
50	Vladislav Goldin	с	7-9	0-0	3-5	1	8	9	2	17	1	1	2	0	28
03	Tre Donaldson	g	3-7	1-3	2-4	0	2	2	3	9	3	4	0	3	32
04	Nimari Burnett	g	4-8	1-3	1-2	2	1	3	4	10	0	3	0	0	25
11	Roddy Gayle Jr.	g	6-13	0-2	1-2	0	3	3	2	13	2	3	0	2	29
10	Justin Pippen		1-1	1-1	0-0	0	0	0	1	3	0	0	0	0	3
15	Rubin Jones		1-3	0-1	0-0	0	1	1	0	2	3	1	0	2	19
24	Sam Walters		2-2	2-2	0-0	0	0	0	1	6	0	0	0	0	14
42	Will Tschetter		4-5	3-4	2-2	0	0	0	3	13	0	2	0	0	17
	Team					3	2	5							
	Totals		34-59	8-18	11-18	8	24	32	19	87	18	17	2	7	200
	FG % 1st Half: 19-31 3FG % 1st Half: 7-12 FT % 1st Half: 4-5	58.3% 2	nd half: 1	-6 16	7% Ga	me:	34-59 8-18 11-18	4	57.6% 14.4% 51.1%						Deadball Rebounds 2

Arkansas 89 • 8-2

			Total	3-Ptr		Re	boun	ds							
##	Player		FG-FGA	FG-FGA	FT-FTA	Off	Def	Tot	PF	TP	А	TO	Blk	Stl	Min
03	Adou Thiero	f	6-9	1-2	0-0	2	2	4	1	13	0	2	0	1	22
09	Jonas Aidoo	f	3-6	0-0	5-8	3	4	7	3	11	0	2	2	2	26
01	Johnell Davis	g	2-8	1-4	1-1	0	4	4	3	6	1	2	0	0	31
02	Boogie Fland	g	6-18	2-7	6-6	0	1	1	0	20	7	2	0	2	37
21	D.J. Wagner	g	7-12	2-3	0-0	2	1	3	3	16	5	2	0	0	35
04	Trevon Brazile		6-8	1-3	2-6	1	5	6	4	15	1	1	1	3	26
11	Karter Knox		2-2	1-1	0-1	0	3	3	1	5	0	0	0	0	13
24	Billy Richmond III		0-0	0-0	0-0	0	0	0	0	0	0	0	0	0	1
44	Zvonimir Ivisic		1-3	1-3	0-0	0	1	1	2	3	2	2	0	0	9
	Team					4	1	5				1			
	Totals		33-66	9-23	14-22	12	22	34	17	89	16	14	3	8	200
	FG % 1st Half: 17-33 3FG % 1st Half: 4-11 FT % 1st Half: 7-8	36.4%	2nd half: 5	-12 41	.7% Ga	me:	33-66 9-23 14-22	1	0.0% 9.1% 53.6%						Deadball Rebounds 5

Officials: Owen Shortt, Paul Szelc, Keith Kimble Technical fouls: Michigan-Will Tschetter. Arkansas-D.J. Wagner. Attendance: 14846

Score by periods Michigan Arkansas
 1st
 2nd
 Total

 49
 38
 87

 45
 44
 89

Last FG - MICH 2nd-01:28, AR 2nd-03:01. Largest lead - MICH by 15 1st-08:58, AR by 18 2nd-10:15. MICH led for 15:18. AR led for 21:22. Game was tied for 03:20.

GAME 12	66 Dec. 2	North Carolina A&T RV/RV ARKANSAS 1, 2024 • Fayettevill	31 <mark>54</mark> le, Ark	36 <mark>41</mark> . • Bu	67 <mark>95</mark> Id Walton	95 Arena	
N.C. A&T 67 • 3-10							

			Total	3-Ptr		Re	boun	ds							
**	Player		FG-FGA	FG-FGA	FT-FTA	Off	Def	Tot	PF	TP	Α	то	Blk	Stl	Min
16	Nikolaos Chitikoudis	f	2-2	0-0	1-2	3	3	6	1	5	0	1	0	1	12
01	Ryan Forrest	g	8-28	1-5	2-6	3	5	8	2	19	3	1	0	1	35
03	Camian Shell	g	2-4	0-0	0-1	4	1	5	2	4	1	0	0	1	36
05	Jahnathan Lamothe	g	2-11	0-4	0-0	1	5	6	3	4	0	2	0	0	34
07	Landon Glasper	g	7-21	2-11	0-0	0	1	1	0	16	3	2	0	1	34
11	Jordan Martin		0-1	0-0	0-0	0	0	0	0	0	0	0	0	0	2
13	Jason Murphy		3-3	0-0	0-0	3	1	4	1	6	0	1	0	0	11
15	Jalal McKie		2-3	1-2	4-6	0	1	1	0	9	0	0	0	0	16
20	Chanler Montgomery		0-0	0-0	0-0	0	0	0	0	0	0	0	0	0	1
31	Efstratios Kalliontz		1-2	0-0	0-0	2	1	3	4	2	0	1	1	1	18
33	Julius Reese		0-0	0-0	2-2	0	1	1	0	2	0	0	0	0	1
	Team					1	5	6							
	Totals		27-75	4-22	9-17	17	24	41	13	67	7	8	1	5	200
	FG % 1st Half: 11-31 35.5%	21	nd half: 16	5-44 36.	.4% Ga	me:	27-75		6.0%						Deadball
	3FG % 1st Half: 3-11 27.3%					me:	4-22		.8.2%					F	lebounds
	FT % 1st Half: 6-13 46.2%	21	nd half: 3	8-4 75.	.0% Ga	me:	9-17	5	2.9%						6,1

Arkansas 95 • 10-2

			Total	3-Ptr		Re	boun	ds							
**	Player		FG-FGA	FG-FGA	FT-FTA	Off	Def	Tot	PF	TP	Α	то	Blk	Stl	Min
03	Adou Thiero	f	5-8	1-1	3-4	2	2	4	2	14	0	0	1	0	19
09	Jonas Aidoo	f	7-13	0-1	3-3	5	6	11	0	17	2	1	3	1	22
11	Karter Knox	f	3-9	1-5	4-4	0	4	4	2	11	2	0	1	0	23
02	Boogie Fland	g	5-10	1-6	1-1	0	3	3	1	12	11	2	0	1	36
21	D.J. Wagner	g	3-8	2-5	2-2	0	4	4	1	10	3	1	0	0	36
00	Jaden Karuletwa		0-1	0-0	0-0	0	0	0	1	0	0	0	0	0	2
04	Trevon Brazile		5-6	1-2	0-0	3	6	9	2	11	3	1	3	0	27
14	Ayden Kelley		1-1	0-0	0-0	0	0	0	0	2	0	0	0	0	2
24	Billy Richmond III		4-6	0-0	2-5	1	4	5	3	10	3	1	1	2	19
25	Kareem Watkins		0-0	0-0	0-0	0	0	0	0	0	1	0	0	0	1
44	Zvonimir Ivisic		4-12	0-4	0-0	2	1	3	4	8	1	0	0	0	13
	Team					1	3	4							
	Totals		37-74	6-24	15-19	14	33	47	16	95	26	6	9	4	200
	FG % 1st Half: 21-40 3FG % 1st Half: 3-12 FT % 1st Half: 9-10	25.0%	2nd half: 3	3-12 25	.0% Ga	me:	37-74 6-24 15-19	2	0.0% 5.0% 8.9%						Deadball Rebounds 2
	ials: Chris Ford, Mike Nar														

Technical fouls: N.C. A&T-None. Arkansas-None. Attendance: 19200

1st	2nd	Total		In	Off	2nd	Fast	
31	36	67	Points	Paint	T/O	Chance	Break	В
54	41	95	AR	40	12	12	18	
	31	31 36	31 36 67	31 36 67 Points 54 41 95 NCA&T	31 36 67 Points Paint NCA&T 40	31 36 67 Points Paint T/O 54 41 95 NCA&T 40 6	31 36 67 Points Paint T/O Chance 54 41 95 NCA&T 40 6 12	31 36 67 Points Paint T/O Chance Break 54 41 05 NCA&T 40 6 12 18

Last FG - NCA&T 2nd-00:37, AR 2nd-00:53. Largest lead - NCA&T None, AR by 37 2nd-09:14. NCA&T led for 00:00. AR led for 39:48. Game was tied for 00:12.

Lead changed - 0 times.

 Off
 2nd
 Fast

 T/O
 Chance
 Break

 17
 9
 4

 21
 12
 10

Score tied - 2 times. Lead changed - 4 times.

Bench 24 23

In Paint 46 42

Points MICH AR



Oakland 62 • 4-10 Total 3-Ptr Rebounds Player DQ Cole FG-FGA FG-FGA FT-FTA Off Def Tot PF TP A TO Blk Stl Min ## 10 4-7 1-4 0-0 2 1 3 1 9 2 2 1 2 34 12 Tuburu Naivalurua 9-15 0-0 0-0 2 7 9 2 18 0 1 0 0 37 23 Allen David Mukeba 7-13 0-0 3-6 5 6 0 4 17 2 2 5 1 2 0 32 1 Malcolm Christie 1-10 1-8 3-4 0 0 1 6 0 0 30 06 g 1-5 0-1 07 Isaiah Jones 0-3 4-6 2 3 5 0 3 6 0 0 1 1 0 0 0 20 0-0 0 0 0 00 Nassim Mashhour 0-0 0 0 5 Jaylen Jones Jeremiah Bembry 1-4 1-3 2-2 0-0 01 0-0 0 0 0 0 3 0 1 1 0 2 0 18 4 0-0 0 0 0 0 0 02 3 9 Jayson Woodrich 0-1 0-1 0-0 0 0 0 1 0 0 0 0 0 11 13 Warren Marshall IV 0-0 0-0 0-0 0-0 0-0 0 0 0 0 0 0 0 0 0 0 0 0 0 1 0-0 Deng Majak 0 0 22 1 1 0 1 5 25 Cooper Craggs 0-1 0-1 0-0 0 0 0 0 0 0 1 0 6 Team 24-60 2-17 12-18 28 13 62 9 13 3 6 200 Totals 11 17 FG % 1st Half: 16-29 3FG % 1st Half: 1-5 FT % 1st Half: 6-8 55.2% 20.0% 75.0% 2nd half: 8-31 25.8% 2nd half: 1-12 8.3% 2nd half: 6-10 60.0% Game: 24-60 Game: 2-17 Game: 12-18 Deadball Rebound: 3,1 40.0% 40.0% 11.8% 66.7%

39 23

42 50

62 92

92

Score tied - 7 times. Lead changed - 7 times.

Arkansas 92 • 11-2

AII	ansas 52 • 11-2														
			Total	3-Ptr		Re	boun	ds .							
**	Player		FG-FGA	FG-FGA	FT-FTA	Off	Def	Tot	PF	TP	Α	то	Blk	Stl	Min
03	Adou Thiero	f	7-11	0-1	6-6	1	5	6	3	20	6	3	2	3	30
09	Jonas Aidoo	f	3-4	0-0	0-0	0	2	2	1	6	0	1	1	1	16
11	Karter Knox	f	6-8	3-5	2-2	0	3	3	1	17	2	1	0	1	28
02	Boogie Fland	g	9-16	5-8	1-2	0	2	2	0	24	6	0	0	0	36
21	D.J. Wagner	g	3-7	2-5	0-0	1	4	5	2	8	2	2	0	2	35
04	Trevon Brazile		4-7	0-2	1-2	2	6	8	3	9	1	3	6	0	25
24	Billy Richmond III		3-4	0-0	2-2	1	3	4	3	8	4	2	0	1	23
44	Zvonimir Ivisic		0-1	0-1	0-0	0	2	2	2	0	0	1	1	0	7
	Team					1	0	1							
	Totals		35-58	10-22	12-14	6	27	33	15	92	21	13	10	8	200
	FG % 1st Half: 16-28	57.1% 2	nd half: 19	9-30 63.	3% Ga	me:	35-58	e	0.3%						Deadball
	3FG % 1st Half: 3-9						10-22		15.5%					1	Rebounds
	FT % 1st Half: 7-8	87.5% 2	nd half:	5-6 83.	3% Ga	me:	12-14	8	85.7%						1,1

Officials: Josue Nieves, Vladimir Toyard-Tadal, Chuck Jones Technical fouls: Oakland-None, Arkansas-None

Attendance: 19200

re by periods	1st	2nd	Total		In	Off	2nd	Fast
akland	39	23	62	Points	Paint	T/O	Chance	Break
kansas	42	50	92	OAK AR	42 38	11 21	2	10 28

Last FG - OAK 2nd-02:55, AR 2nd-00:26. Largest lead - OAK by 2 1st-19:08, AR by 30 2nd-00:26. OAK led for 01:45. AR led for 32:31. Game was tied for 05:44.

	GAME 15	Ole		73	#23/22 () RV/RV AF	lle Miss R <mark>kansas</mark>		33 33		10 13		73 16	66	j		
_		Tues	4	Jan. 8	, 2025 •	 Fayette 	eville	e, Ar	k. •	Bud	Walt	on A	rena	1	20	3
Ole	e Miss 73 • 13-2,2-0 S	SEC														
				Total	3-Ptr		Re	bound	ds							
##	Player			FG-FGA	FG-FGA	FT-FTA	Off	Def	Tot	PF	ΤР	Α	TO	Blk	Stl	Min
00	Malik Dia		f	7-12	2-4	5-9	1	7	8	4	21	1	0	1	0	28
03	Sean Pedulla		g	4-8	3-4	5-7	1	0	1	4	16	3	0	0	1	35
07	Davon Barnes		g	2-3	1-1	0-0	0	0	0	1	5	0	1	0	0	19
11	Matthew Murrell		g	3-7	2-5	1-2	0	4	4	2	9	0	0	0	1	28
14	Dre Davis		g	2-4	0-2	6-8	2	5	7	3	10	1	1	0	1	19
04	Jaemyn Brakefield			1-4	0-1	1-2	2	4	6	5	3	2	0	0	0	22
05	Jaylen Murray			2-9	0-4	0-0	0	6	6	2	4	6	2	0	2	34
08	Eduardo Klafke			2-3	1-2	0-0	0	2	2	0	5	0	0	0	0	11
10	John Bol			0-0	0-0	0-0	0	0	0	0	0	0	0	1	0	4
	Team						0	2	2				1			
	Totals			23-50	9-23	18-28	6	30	36	21	73	13	5	2	5	200

3FG % 1st Half: 4-12 FT % 1st Half: 7-11 Arkansas 66 • 11-4,0-2 SEC

FG % 1st Half: 11-27

				Total	3-Ptr		Re	boun	ds							
##	Player			FG-FGA	FG-FGA	FT-FTA	Off	Def	Tot	PF	TP	А	TO	Blk	Stl	Min
03	Adou Thiero		f	7-12	0-0	3-5	4	5	9	3	17	2	1	1	2	28
09	Jonas Aidoo		f	0-0	0-0	2-3	1	4	5	2	2	0	2	1	0	17
11	Karter Knox		f	1-2	1-2	1-2	0	1	1	2	4	1	1	1	0	18
02	Boogie Fland		g	5-20	1-8	3-5	1	5	6	1	14	5	0	0	0	36
21	D.J. Wagner		g	4-13	0-5	3-3	0	2	2	2	11	0	1	0	0	39
01	Johnell Davis			4-9	3-7	4-4	0	3	3	4	15	1	0	0	0	30
04	Trevon Brazile			1-1	0-0	1-2	2	5	7	1	3	2	0	1	0	21
24	Billy Richmond III			0-0	0-0	0-0	0	0	0	2	0	1	1	0	0	7
44	Zvonimir Ivisic			0-2	0-1	0-0	0	1	1	1	0	0	0	0	0	4
	Team						0	1	1							
	Totals			22-59	5-23	17-24	8	27	35	18	66	12	6	4	2	200
	FG % 1st Half: 13-30	43.3%	2	nd half: 9	-29 31	0% Ga	me:	22-59	3	7.3%						Deadball
	3FG % 1st Half: 4-12	33.3%	2	nd half: 1	-11 9.	1% Ga	me:	5-23	2	1.7%					F	Rebound
	FT % 1st Half: 3-7	42.9%	2	nd half: 14	-17 82.	4% Ga	me:	17-24	7	0.8%						6

52.2% 45.5%

64.7%

2nd half: 12-23

2nd half:

2nd half:

5-11 11-17

40.7%

33.3%

63.6%

Game: 23-50 Game: 9-23 Game: 18-28

46.0%

39.1% 64.3%

1st	2nd	Total		In	Off	2nd	Fast
33	40	73	Points	Paint	T/O	Chance	Break
33	33	66	OM AR	26 28	4	7 11	8
				22 22 66 OM	22 22 66 OM 26	22 22 66 OM 26 4	22 22 66 OM 26 4 7

Last FG - OM 2nd-01:10, AR 2nd-00:21. Largest lead - OM by 11 2nd-08:31, AR by 9 1st-16:19. OM led for 19:09. AR led for 18:06. Game was tied for 02:45.



Pohounde

Total 2 Dtr

Arkansas 52 • 11-3,0-1 SEC

01

04

24

44

Johnell Davis

Trevon Brazile

Zvonimir Ivisic

Team

Totals

Attendance: 19200

Score by periods Florida

Arkansas

Billy Richmond III

FG % 1st Half: 9-31 3FG % 1st Half: 1-6 FT % 1st Half: 6-8

Officials: Rob Rorke, Chuck Jones, Joe Lindsay Technical fouls: Florida-None. Arkansas-None

Deadball Rebounds 4

				Total	3-Ptr			ouno	ds .							
##	Player			FG-FGA	FG-FGA	FT-FTA		Def	Tot	PF	TP	Α	то	Blk	Stl	Min
03	Adou Thiero		f	3-7	0-2	0-4	0	5	5	4	6	3	2	2	2	25
09	Jonas Aidoo		f	2-3	0-1	0-2	0	5	5	2	4	0	1	3	2	29
11	Karter Knox		f	2-4	2-4	0-0	0	0	0	2	6	0	2	1	0	17
)2	Boogie Fland		g	5-15	2-9	0-0	3	0	3	2	12	3	1	0	3	35
21	D.J. Wagner		g	6-12	1-5 0-4	4-5	0	2	2	2	17	3	4	0	0	36 25
)1	Johnell Davis Trevon Brazile			0-4		0-0	0	2	2	4	0	0	1	0	0	
04				0-2	0-2	2-2 0-0	1	2	2	4	2	0	1	1 0	1	13 10
24 44	Billy Richmond III Zvonimir Ivisic			1-4	1-2	0-0	1	2	2	1	2	0	2	3	0	10
4	Team			1-2	1-2	0-0	3	2	5	1	5	0	2	5	0	10
	Totals			20-53	6-29	6-13	9	20	29	19	52	9	15	10	8	200
	FG % 1st Half: 10-24 3FG % 1st Half: 4-12 FT % 1st Half: 3-8	41.7 33.3 37.5	% 2	nd half: 2	0-29 34. -17 11. 3-5 60.	8% Ga	me:	0-53 6-29 6-13	2	7.7% 0.7% 6.2%						Deadba ebound 4
Ten	nessee 76 • 14-0,1-0	D SEC		Total	3-Ptr		Reb	ound	ds							
811	Player			FG-FGA	FG-FGA	FT-FTA	Off	Def	Tot	PF	TP	Α	то	Blk	Stl	Min
)7	Igor Milicic Jr.		f	4-11	2-5	3-5	6	12	18	3	13	5	4	1	1	36
34	Felix Okpara		с	4-8	0-0	2-2	3	1	4	3	10	0	0	0	0	23
)2	Chaz Lanier		g	10-20	5-9	4-4	0	2	2	2	29	0	1	0	0	36
)5	Zakai Zeigler		g	4-11	2-5	2-2	2	3	5	1	12	7	2	0	3	37
15	Jahmai Mashack		g	1-4	0-0	1-2	0	3	3	3	3	3	0	0	3	22
)3	Bishop Boswell			0-0	0-0	0-0	0	0	0	0	0	0	1	0	0	1
08	Darlinstone Dubar			0-3	0-1	0-0	1	1	2	0	0	1	1	0	0	9
1	Jordan Gainey			3-10	1-6	0-0	3	2	5	1	7	2	3	0	3	25
2	Cade Phillips			1-2	0-0	0-0	4	2	6	3	2	0	0	0	0	11
	Team						5	1	6				1			
	Totals			27-69	10-26	12-15	24	27	51	16	76	18	13	1	10	200
	FG % 1st Half: 15-37	40.5	% 2	nd half: 12	2-32 37	5% Ga	me: 2	7-69	3	9.1%						Deadba
	3FG % 1st Half: 5-14 FT % 1st Half: 7-8	35.7 87.5	%2 %2	nd half: 5 nd half: !	-12 41. 5-7 71.	.7% Ga	me: 1	0-26 2-15		8.5% 0.0%						ebound 1
ech tter	ials: Wil Howard,Courtne nical fouls: Arkansas-Non ndance: 21678				otal					In	0	ff	2nd	Fa	st	
iech itter Scor	nical fouls: Arkansas-Non		1st 27 42	2nd T 25	otal 52 76			Point: AR UT	s	In Paint 22 26	0' T/ 6	0	2nd Chance 10 16	Fa Bre	eak B	Bench 7 9
Fech Atter Arka Arka Tenr ast F arge	nical fouls: Arkansas-Non ndance: 21678 re by periods ansas	e. Tennes	1st 27 42	2nd T 25 34	52			AR	s	Paint 22 26 Sc	т/	0 1 3 d - 3 tir	Chance 10 16 nes.	Bre	eak B	7
Fech Atter Arka Arka Tenr ast F arge	nical fouls: Arkansas-Non ndance: 21678 e by periods ansas nessee ::G - AR 2nd-00:33, UT 2nd-00 st lead - AR by 3 1st-16-13, L	e. Tennes	1st 27 42	2nd T 25 34	52	rida		AR		Paint 22 26 Sc	T/ 6 1: core tiee ead chai	0 1 3 d - 3 tir	Chance 10 16 nes.	Bre	eak B	7
Fech Atter Atter Arka Tenr Last F Large	nical fouls: Arkansas-Non ndance: 21678 'e by periods Insas nessee :G - AR 2nd-00:33, UT 2nd-0 st lead - AR by 3 1st-16:13, L d for 03:09. UT led for 34:00	e. Tennes	1st 27 42	2nd T 25 34	52 76 #8/8 Flo	rida RKANSAS		AR UT	3 4	Paint 22 26 Sc	T/ 6 1: core tiec ead char	0 3 1 - 3 tir nged	Chance 10 16 nes.	Bre	eak B	7
Fech Atter Arka Arka Tenr ast F arge	nical fouls: Arkansas-Non ndance: 21678 'e by periods Insas nessee :G - AR 2nd-00:33, UT 2nd-0 st lead - AR by 3 1st-16:13, L d for 03:09. UT led for 34:00	e. Tennes	1st 27 42	2nd T 25 34 r 02:51.	52 76 #8/8 Flo RV/RV Af	RKANSAS		ar ut 28 35	; 4 ; 3	Paint 22 26 Sc Le	T/ 6 1: core tiee ead chai	0 1 3 d - 3 tir nged 71 3	times.	Bre 8 1 1	eak B	7
ech Atter Arka Fenr ast F arge R lei	nical fouls: Arkansas-Non ndance: 21678 te by periods Instas ressee resse resse resse resse resse resse resse resse resse resse resse resse resse resse resse resse resse resse resse resse resse resse resse resse resse resse resse resse resse resse resse resse resse resse resse resse resse resse resse resse resse resse resse resse resse resse resse resse resse resse resse resse resse resse resse resse resse resse resse resse resse resse resse resse resse resse resse resse resse resse resse resse resse resse resse resse resse resse resse resse resse resse resse resse resse resse resse resse resse resse resse resse resse resse resse resse resse resse resse resse resse resse resse resse resse resse resse resse resse resse resse resse resse resse resse resse resse resse resse resse resse resse resse resse resse resse resse resse resse resse resse resse resse resse resse resse resse resse resse resse resse resse resse resse resse resse resse resse resse resse resse resse resse resse resse resse resse resse resse resse resse resse resse resse resse resse resse resse resse resse resse resse resse resse resse resse resse resse resse resse resse resse resse resse resse resse resse resse resse resse resse resse resse resse resse resse resse resse resse resse resse resse resse resse resse resse resse resse resse resse resse resse resse resse resse resse resse resse resse	D:57. JT by 27 2r. Game wa	1st 27 42	2nd T 25 34 r 02:51.	52 76 #8/8 Flo	RKANSAS		ar ut 28 35	; 4 ; 3	Paint 22 26 Sc Le	T/ 6 1: core tiee ead chai	0 1 3 d - 3 tir nged 71 3	times.	Bre 8 1 1	eak B	7
ech Atter Arka Fenr ast F arge R lei	nical fouls: Arkansas-Non ndance: 21678 'e by periods Insas nessee :G - AR 2nd-00:33, UT 2nd-0 st lead - AR by 3 1st-16:13, L d for 03:09. UT led for 34:00	D:57. JT by 27 2r. Game wa	1st 27 42	2nd T 25 34 r 02:51.	52 76 #8/8 Flo RV/RV AF 3, 2025 (RKANSAS	eville	ar UT 28 35 , Ar	4 3 k. •	Paint 22 26 Sc Le	T/ 6 1: core tiee ead chai	0 1 3 d - 3 tir nged 71 3	times.	Bre 8 1 1	eak B	7
Floi	nical fouls: Arkansas-Non ndance: 21678 'e by periods Insas nessee 'G - AR 2nd 40:33, UT 2nd 40 st lead - AR by 3 15:16:13, U GAME 16 GAME 16 cor 303, UT 16 for 34:00	D:57. JT by 27 2r. Game wa	1st 27 42	2nd T 25 34 r 02:51. Jan. 8 Total	52 76 #8/8 Flo RV/RV Af 3, 2025 (3-Ptr	KANSAS Fayette	eville	28 35 , Ar	3 4 3 1 k. • ds	Paint 22 26 Sc Le 3 8 Bud	T/ 6 1: core tiee ead chain 7 Walt	0 3 d - 3 tir nged - 71 3 on A	Chance 10 16 nes. 4 times		eak 3	7 9
ech ttter Arka Fenn Ast F arge R leo	nical fouls: Arkansas-Non ndance: 21678 *e by periods misas messee *G - AR 2nd-00:33, UT 2nd-0 st lead - AR by 3 1st-16:13, U GANE 16 GANE 16 SSSSC 10 rida 71 • 15-1,2-1 SE Player	D:57. JT by 27 2r. Game wa	1st 27 42 nd-00:57 as tied fo	2nd T 25 34 r02:51. Jan. 8 Total FG-FGA	52 76 #8/8 Flo RV/RV Af 3, 2025 9 3-Ptr FG-FGA	KANSAS Fayett	eville Reb	AR UT 28 35 , Ar Def	4 3 k. •	Paint 22 26 Sc Le 3 8 Bud PF	T/ 6 1: core tied ead char Walt TP	0 1 3 3 3 3 3 71 3 0 0 1 4 3 0 0 1 4 3	Chance 10 16 mes. 4 times rrent	Bree State S	stl	7 9
ech tter Arka enr ast F arge R leo	nical fouls: Arkansas-Non ndance: 21678 e by periods nisas nessee ²⁶ - AR 2nd-00:33, UT 2nd-01 st lead - AR by 3 1st-16:13, 10 GAME 16 GAME 16 CAME 	D:57. JT by 27 2r. Game wa	1st 27 42 42 1st ied fo	2nd T 25 34 r 02:51. Jan. 8 Total FG-FGA 4-7	52 76 #8/8 Flo RV/RV Af 3, 2025 9 3-Ptr FG-FGA 1-1	FT-FTA 3-5	Reb Off 2	28 35 , Ar Def 8	4 3 k. • ds Tot 10	Paint 22 26 Sc Le 3 8 Bud PF 3	T// 6 1: core tiese ead chau 7 7 Walt TP 12	3 3 3 3 3 3 3 3 7 1 3 3 0 0 1 4 4	Chance 10 16 nes. 4 times 16 16 nes. 17 16 16 16 16 16 16 16 16 16 16	Bree State	Stl 0	7 9 Min 26
ech tter icor Arka en ast F arge R ler Flor	nical fouls: Arkansas-Non ndance: 21678 e by periods ansas messee G- AA 2nd-00-33, UT 2nd-00 st lead - AR by 3 1st-1613, 1 d for 03:09. UT led for 34:00 GAME 16 GAME 16 Finda 71 • 15-1,2-1 SE Player Alex Condon Rueben Chinyelu	D:57. JT by 27 2r. Game wa	1st 27 42 nd-00:57 as tied fo	2nd T 25 34 r02:51. Total FG-FGA 4-7 1-2	52 76 #8/8 Flo RV/RV Af 3, 2025 9 3-Ptr FG-FGA 1-1 0-0	FT-FTA 3-5 0-1	eville Reb Off 2 1	28 35 , Ar Def 8 6	4 3 k. • ds Tot 10 7	Paint 22 26 Sc Le 8 Bud PF 3 5	T/, f 6 1: core tiese ead chain Walt TP 12 2	A 4 1	Chance 10 16 nes. 4 times 6 6 6 7 0 0 0	BIK 3 2	Stl 0 0	7 9 <u>Min</u> 26 20
ech ttter Goor Arka en ast F en ge R leo flor # 19	nical fouls: Arkansas-Non ndance: 21678 *e by periods misas messee *G - AR 2nd 400:33, UT 2nd-01 st lead - AR by 3 1st-16:13, U GAME 16 dor 34:00 GAME 16 dor 34:00 rida 71 • 15-1,2-1 SE Player Alex Condon Rueben Chinyelu Walter Clayton Jr.	D:57. JT by 27 2r. Game wa	1st 27 42 42 1st ied fo	2nd T 25 34 r02:51. Total FG-FGA 4-7 1-2 4-15	52 76 #8/8 Flo RV/RV Af 3, 2025 9 3-Ptr FG-FGA 1-1 0-0 2-9	FT-FTA 3-5 0-1 2-2	Reb Off 2 1 1	28 35 , Ar Def 8 6 2	4 3 k. • ds Tot 10 7 3	Paint 22 26 Sc Le 8 Bud PF 3 5 1	T/ 6 1: core tiese ead chain 7 Walt TP 12 2 12	A A 5	Chance 10 16 mes. 4 times 6 6 7 0 0 0 3	Blk 3 0	Stl 0 0 0	7 9 Min 26 20 34
ech tter icor Arka ist Farge R lee farge 1 1 9 11	nical fouls: Arkansas-Non ndance: 21678 e by periods nisas nessee ^{rg} - AR 2nd -00:33, UT 2nd-0 st lead - AR by 3 151-1613, U GANEE 16 GANEE 16 CONTRACT 1 • 15-1,2-1 SE Player Alex Condon Rueben Chinyelu Walter Clayton Jr. Will Richard	D:57. JT by 27 2r. Game wa	1st 27 42 42 1st ied fo	2nd T 25 34 r 02:51. 71 Jan. 8 FG-FGA 4-7 1-2 4-15 4-11	52 76 #8/8 Flo RV/RV Af 3, 2025 C 3-Ptr FG-FGA 1-1 0-0 2-9 1-6	FT-FTA 3-5 0-1 2-2 3-5	Reb Off 2 1 1 1	AR UT 28 35 , Ar Def 8 6 2 7	3 3 k. ● 10 7 3 8	Paint 22 26 3 8 Burd PF 3 5 1 3	T// 6 6 12 12 12 12 12 12 12 12	A A 4 1 5 1	Chance 10 16 nes. 4 times TO 0 0 3 1	Blk 3 0 0	Stl 0 0 0 2	7 9 Min 26 20 34 35
ech tter icor Arka ist Farge R lee farge 1 1 9 11	nical fouls: Arkansas-Non ndance: 21678 e by periods nisas nessee ^{cg} - AR 2nd-00:33, UT 2nd-01 st lead - AR by 3 1st-16:13, 1 d for 03:09, UT led for 34:00 GAME 16 Second Second Sec	D:57. JT by 27 2r. Game wa	f c g g	2nd T 25 34 r02:51. Total FG-FGA 4-7 1-2 4-15 4-11 5-11	52 76 #8/8 Flo RV/RV AF 3, 2025 4 3-Ptr FG-FGA 1-1 0-0 2-9 1-6 4-7	Fayett FT-FTA 3-5 0-1 2-2 3-5 0-0	Reb Off 2 1 1 1 3	AR UT 28 35 , Ar Def 8 6 2 7 1	4 3 k. ● ds Tot 10 7 3 8 4	Paint 22 26 3 8 8 8 8 8 8 8 8 8 8 8 8 8 8 8 8 8 8	T/ 6 2 2 2 7 7 7 7 7 7 7 7 7 7 7 7 7 7 7 7	A A A A A A A A A A A A A A A A A A A	Chance 10 16 nes. 4 times TO 0 0 0 3 1 1	Blk 3 0 0 1	Stl 0 0 0 2 1	7 9 Min 26 20 34 35 27
ech tter Arka enn ast F arge R ler Flor # 1 9 1	nical fouls: Arkansas-Non ndance: 21678 *e by periods misas messee :G - AR 2nd -00:33, UT 2nd -01 st lead - AR by 3 154:16:13, U GAME 16 GAME 16 GAME 16 	D:57. JT by 27 2r. Game wa	f c g g g	2nd T 25 34 r02:51. Total FG-FGA 4-7 1-2 4-15 4-11 5-11 2-5	52 76 #8/8 Flo RV/RV Al 3, 2025 3-Ptr FG-FGA 1-1 0-0 2-9 1-6 4-7 0-0	FT-FTA 3-5 0-1 2-2 3-5 0-0 2-3	Reb Off 2 1 1 1 3 4	28 35 36 7 8 6 2 7 1 3	ds Tot 10 7 3 8 4 7	Paint 22 26 3 8 8 But 9 F 3 5 1 3 5 1 3 5 1	T// 6 1: core tieved chain Walt TP 12 12 12 12 14 6	A A A A A A A A A A A A A A A A A A A	Chance 10 16 mes. 4 times TO 0 0 3 1 1 0	BIK 3 2 0 1 0	Stl 0 0 0 2 1 0	7 9 Min 26 20 34 35 27 13
ech tter urka enn st F rige R lei for ge 1 9 1 5 5 4	nical fouls: Arkansas-Non ndance: 21678 Te by periods misas nessee TG - AR 2nd -00:33, UT 2nd-01 st lead - AR by 3 1st-16:13, U GGANE 16 GGANE 16 GGANE 16 Trida 71 • 15-1,2-1 SE Player Alex Condon Rueben Chinyelu Walter Clayton Jr. Will Richard Alijah Martin Sam Alexis Thomas Haugh	D:57. JT by 27 2r. Game wa	f c g g g	2nd T 25 34 r02:51. Total FG-FGA 4-7 1-2 4-15 4-11 5-11 5-11 2-3-6	52 76 #8/8 Flo RV/RV Af 3, 2025 5 3-Ptr FG-FGA 1-1 0-0 2-9 1-6 4-7 0-0 0-2	Fayett FT-FTA 3-5 0-1 2-2 3-5 0-0	Reb Off 2 1 1 1 3 4	28 35 , Ar bound Def 8 6 2 7 1 3 3	4 3 k. • ds Tot 10 7 3 8 4 7 7	Paint 22 26 Sc Le Burd 9 F 3 5 1 3 5 1 3 5 1 5 1 5 5	T// 6 1: core tieved chain Walt TP 12 12 12 12 14 6 8	A A A A A A A A A A A A A A A A C D O D O O O O O O O O O O O O O O O O	Chance 10 16 mes. 4 times TO 0 0 3 1 1 0 1 1	BIK 3 2 0 0 1 0 1	Stl 0 0 0 2 1 0 1	7 9 Min 26 20 34 35 27 13 21
ech tter urka enn st F rige R leo # 1 9 1 5 5 4 0	nical fouls: Arkansas-Non ndance: 21678 *e by periods misas messee :G - AR 2nd -00:33, UT 2nd -01 st lead - AR by 3 154:16:13, U GAME 16 GAME 16 GAME 16 	D:57. JT by 27 2r. Game wa	f c g g g	2nd T 25 34 r02:51. Total FG-FGA 4-7 1-2 4-15 4-11 5-11 2-5	52 76 #8/8 Flo RV/RV Al 3, 2025 3-Ptr FG-FGA 1-1 0-0 2-9 1-6 4-7 0-0	FT-FTA 3-5 0-1 2-2 3-5 0-0 2-3	Reb Off 2 1 1 1 3 4	28 35 36 7 8 6 2 7 1 3	ds Tot 10 7 3 8 4 7	Paint 22 26 3 8 8 But 9 F 3 5 1 3 5 1 3 5 1	T// 6 1: core tieved chain Walt TP 12 12 12 12 14 6	A A A A A A A A A A A A A A A A A A A	Chance 10 16 mes. 4 times TO 0 0 3 1 1 0	BIK 3 2 0 1 0	Stl 0 0 0 2 1 0	7 9 Min 26 20 34 35 27 13
ech tter urka enn st F rige R leo # 1 9 1 5 5 4 0	nical fouls: Arkansas-Non ndance: 21678 *e by periods misas nessee :G - AR 2nd 00:33, UT 2nd 00 st lead - AR by 3 15:16:13, U GAME 16 GAME 16 Fida 71 • 15-1,2-1 SE Player Alex Condon Rueben Chinyelu Walter Clayton Jr. Will Richard Alijah Martin Sam Alexis Thomas Haugh Denzel Aberdeen Team	D:57. JT by 27 2r. Game wa	f c g g g	2nd T 25 34 r02-51. Total FG-FGA 4-7 1-2 4-15 4-11 5-11 2-5 3-6 2-7	52 76 #8/8 Flo RV/RV Al 3.Ptr FG-FGA 1-1 0-0 2-9 1-6 4-7 0-0 0-2 0-3	FT-FTA 3-5 0-1 2-2 3-5 0-0 2-3 2-2 1-2	Reb Off 2 1 1 3 4 4 0 0	AR UT 28 35 , Ar 00000 8 6 2 7 1 3 3 2 1	4 3 k. • ds Tot 10 7 3 8 4 7 7 2 1	Paint 22 26 3 8 Bud 9 F 3 5 1 3 5 1 3 5 1 3 5 1 3 5 1 3 5 1 3 5 1 3 5 1 3 5 1 3 5 1 2 5 0	T/ 6 1: : : : : : : : : : : : : : : : : :	A A A A A A A A A A A A A A A A A A A	Chance 10 16 mes. 4 times TO 0 0 0 0 1 1 0 1 1 0 1 1 1 1 1 1 1 1 1 1 1 1 1	BIK BIK BIK BIK BIK BIK BIK BIK BIK BIK	Stl 0 0 0 2 1 0 1 0	7 9 Min 26 20 34 35 27 13 21 24
ech tter icor Arka enn ast F arge R leo flor # 19 11 15 5 44 0	nical fouls: Arkansas-Non ndance: 21678 te by periods misas messee TG - AR 2nd-00:33, UT 2nd-01 st lead - AR by 3 151-1613, U GANE 16 GANE 16 Filder 71 • 15-1,2-1 SE Player Alex Condon Rueben Chinyelu Walter Clayton Jr. Will Richard Alijah Martin Sam Alexis Thomas Haugh Denzel Aberdeen	D:57. JT by 27 2r. Game wa	f c g g g g	2nd T 25 34 r02:51. Total FG-FGA 4-7 1-2 4-15 4-11 5-11 5-11 2-3-6	52 76 #8/8 Flo RV/RV Af 3, 2025 5 3-Ptr FG-FGA 1-1 0-0 2-9 1-6 4-7 0-0 0-2	FT-FTA 3-5 0-1 2-2 3-5 0-0 2-3 2-2	Reb Off 2 1 1 1 3 4 4 0	28 35 , Ar bound Def 8 6 2 7 1 3 3 3 2	4 3 k. • ds Tot 10 7 3 8 4 7 7 7 2	Paint 22 26 Sc Le Burd 9 F 3 5 1 3 5 1 3 5 1 5 1 5 5	T// 6 1: core tieved chain Walt TP 12 12 12 12 14 6 8	A A A A A A A A A A A A A A A A C D O D O O O O O O O O O O O O O O O O	Chance 10 16 mes. 4 times TO 0 0 0 0 1 1 0 1 3	BIK 3 2 0 0 1 0 1	Stl 0 0 0 2 1 0 1	7 9 Min 26 20 34 35 27 13 21
Flore Fl	nical fouls: Arkansas-Non ndance: 21678 *e by periods misas nessee :G - AR 2nd 00:33, UT 2nd 00 st lead - AR by 3 15:16:13, U GAME 16 GAME 16 Fida 71 • 15-1,2-1 SE Player Alex Condon Rueben Chinyelu Walter Clayton Jr. Will Richard Alijah Martin Sam Alexis Thomas Haugh Denzel Aberdeen Team	D:57. JT by 27 2r. Game wa	1st 27 42 ad-00:57 s tied fo f f c g g g g g g g g g g g g g g g g g	2nd T 25 34 ro2:51. 71 Jan. 8 Total FG-FGA 4-7 1-2 4-15 4-11 5-11 2-5 3-6 2-7 25-64 nd half: 12	52 76 #8/8 Flo RV/RV AF 3, 2025 3-Ptr FG-FGA 1-1 0-0 2-9 1-6 4-7 0-0 0-2 9 1-6 4-7 0-3 8-28 8-28 8-29 48.	FT-FTA 3-5 0-1 2-2 3-5 0-0 2-3 2-2 3-5 0-0 2-3 2-2 3-5 0-0 2-3 2-2 1-2 1-2 1-3-20 3% Ga 7% Ga	Reb Off 2 1 1 1 3 4 4 0 0 16 me: 2	AR UT 28 35 7 7 1 3 3 2 1 33 25-64 8-28	4 3 k. • ds Tot 10 7 3 8 4 7 7 2 1 49	Paint 22 26 3 8 Bud 9 F 3 5 1 3 5 1 3 5 1 3 5 1 3 5 1 3 5 1 3 5 1 3 5 1 3 5 1 3 5 1 2 5 0	T/ 6 1: : : : : : : : : : : : : : : : : :	A A A A A A A A A A A A A A A A A A A	Chance 10 16 mes. 4 times TO 0 0 0 0 1 1 0 1 1 0 1 1 1 1 1 1 1 1 1 1 1 1 1	BIK BIK BIK BIK BIK BIK BIK BIK BIK BIK	Stl 0 0 1 0 1 0 4	7 9 Min 26 20 34 35 27 13 21 24 200 Deeadbal
ech ttter Goor Arka Fenn Barge R lec Flor ## 21 09 01 05 15 04 10 11	nical fouls: Arkansas-Non ndance: 21678 e by periods misas messee TG - AR 2nd-00:33, UT 2nd-01 st lead - AR by 3 151-1613, L GANE 16 GANE 16 GANE 16 FOR 17 • 15-1,2-1 SE Player Alex Condon Rueben Chinyelu Walter Clayton Jr. Will Richard Alijah Martin Sam Alexis Denzel Aberdeen Team Totals FG % 1st Half: 11-35 SG % 1st Half: 11-35	е. Tennes 2):57. If by 27 2r G Game wa С С 31.4' 18.8' 50.0'	1st 27 42 ad-00:57 s tied fo f f c g g g g g g g g g g g g g g g g g	2nd T 25	52 76 #8/8 Flo RV/RV AF 3. Ptr FG-FGA 1-1 0-0 2-9 1-6 4-7 0-0 0-2 9 1-6 4-7 0-3 8-28 8-28 8-28 4. 29 1-2 41. 1-2 1-2 1-2 1-2 1-2 1-2 1-2 1-2 1-2 1-2	FT-FTA 3-5 0-1 2-2 3-5 0-0 2-3 2-2 3-5 0-0 2-3 2-2 3-5 0-0 2-3 2-2 1-2 1-2 1-3-20 3% Ga 7% Ga	Reb Off 2 1 3 4 0 16 me: 1 me: 1	AR UT 28 35 , AT 000000 00000 00000 00000 00000 8 6 2 7 1 3 3 2 1 3 3 2 1 3 3 2 1 3 3 2 5-64 8-28 8-28 8-28 9 9 9 9 9 9 9 9 9 9 9 9 9 9 9 9 9 9 9	4 3 k. • 10 7 3 8 4 7 7 7 2 1 49 3 2 6 6	Paint 22 26 Sc Le Bud PF 3 5 1 3 5 1 3 5 1 5 0 23 9.1% 8.86%	T/ 6 1: : : : : : : : : : : : : : : : : :	A A A A A A A A A A A A A A A A A A A	Chance 10 16 mes. 4 times TO 0 0 0 0 1 1 0 1 1 0 1 1 1 1 1 1 1 1 1 1 1 1 1	BIK BIK BIK BIK BIK BIK BIK BIK BIK BIK	Stl 0 0 1 0 1 0 4	7 9 Min 26 20 34 35 27 13 21 24 200 Deadbal
ech ttter Goor Arka Fenn Barge R lec Flor ## 21 09 01 05 15 04 10 11	nical fouls: Arkansas-Non ndance: 21678 e by periods misas messee rig - AR 2nd-00:33, UT 2nd-01 st lead - AR by 3 151-1613, U for 03:39. UT led for 34:00 GANE 16 GANE 16 Fida 71 • 15-1,2-1 SE Player Alex Condon Rueben Chinyelu Walter Clayton Jr. Will Richard Alijah Martin Sam Alexis Thomas Haugh Denzel Aberdeen Team Totals FG % 1st Half: 11-35 3FG % 1st Half: 3-6	е. Tennes 2):57. If by 27 2r G Game wa С С 31.4' 18.8' 50.0'	1st 27 42 ad-00:57 s tied fo f f c g g g g g g g g g g g g g g g g g	2nd T 25 34 r02:51. Total FG-FGA 4-7 1-2 4-15 4-11 5-11 5-11 2-5 3-6 2-7 25-64 nd half: 14 nd half: 14	52 76 77 76 77 77 77 77 77 77 77 77 77 77	FT-FTA 3-5 0-1 2-2 1-2-2 3-5 6-3 4-4 6-3	Reb Off 2 1 1 1 3 4 4 0 0 0 16 me: 1 me: 1 Reb	AR UT 28 35 35 00000 00000 8 6 2 7 1 3 3 2 1 33 2 1 33 2 5-64 8-28 3-20 000000	4 3 k. • 10 7 3 8 4 7 7 7 2 1 49 3 2 6 6	Paint 22 26 Sc Le Bud PF 3 5 1 3 5 1 3 5 1 5 0 23 9.1% 8.86%	T/ 6 1: : : : : : : : : : : : : : : : : :	A A A A A A A A A A A A A A A A A A A	Chance 10 16 mes. 4 times TO 0 0 0 0 1 1 0 1 1 0 1 1 1 1 1 1 1 1 1 1 1 1 1	BIK BIK BIK BIK BIK BIK BIK BIK BIK BIK	Stl 0 0 0 1 0 1 0 5 5 5 5 5 5 5 5 5 5 5 5 5	7 9 Min 26 20 34 35 27 13 21 24 200 Deadbal
echtter ico	nical fouls: Arkansas-Non ndance: 21678 e by periods misas messee rig - AR 2nd-00:33, UT 2nd-01 st lead - AR by 3 151-1613, U for 03:39. UT led for 34:00 GANE 16 GANE 16 Fida 71 • 15-1,2-1 SE Player Alex Condon Rueben Chinyelu Walter Clayton Jr. Will Richard Alijah Martin Sam Alexis Thomas Haugh Denzel Aberdeen Team Totals FG % 1st Half: 11-35 3FG % 1st Half: 3-6	е. Tennes 2):57. If by 27 2r G Game wa С С 31.4' 18.8' 50.0'	1st 27 42 ad-00:57 s tied fo f f c g g g g g g g g g g g g g g g g g	2nd T 25	52 76 #8/8 Flo RV/RV AF 3. Ptr FG-FGA 1-1 0-0 2-9 1-6 4-7 0-0 0-2 9 1-6 4-7 0-3 8-28 8-28 8-28 4. 29 1-2 41. 1-2 1-2 1-2 1-2 1-2 1-2 1-2 1-2 1-2 1-2	FT-FTA 3-5 0-1 2-2 3-5 0-0 2-3 2-2 3-5 0-0 2-3 2-2 3-5 0-0 2-3 2-2 1-2 1-2 1-3-20 3% Ga 7% Ga	Reb Off 2 1 3 4 0 16 me: 1 me: 1	AR UT 28 35 35 00000 00000 8 6 2 7 1 3 3 2 1 33 2 1 33 2 5-64 8-28 3-20 000000	4 3 k. • 10 7 3 8 4 7 7 7 2 1 49 3 2 6 6	Paint 22 26 Sc Le Bud PF 3 5 1 3 5 1 3 5 1 5 0 23 9.1% 8.86%	T/ 6 1: : : : : : : : : : : : : : : : : :	A A A A A A A A A A A A A A A A A A A	Chance 10 16 mes. 4 times TO 0 0 0 0 1 1 0 1 1 0 1 1 1 1 1 1 1 1 1 1 1 1 1	BIK BIK BIK BIK BIK BIK BIK BIK BIK BIK	Stl 0 0 1 0 1 0 4	7 9 Min 26 20 34 35 27 13 21 24 200 Deadbala
echtter Sco	nical fouls: Arkansas-Non ndance: 21678 *e by periods misas nessee *G - AR 2nd 00:33, UT 2nd-01 st lead - AR by 3 154:16:13, U for 0:30, UT lead for 34:00 Fider 0:30, UT lead for 34:00 Player Alex Condon Rueben Chinyelu Walter Clayton Jr. Will Richard Alijah Martin Sam Alexis Thomas Haugh Denzel Aberdeen Team Totals FG % 1st Half: 11:33 3FG % 1st Half: 11:35 *G % 1st Half: 11:35 *G % 1st Half: 3:6 *Condon State (1) 150 *Condon Stat	е. Tennes 2):57. If by 27 2r G Game wa С С 31.4' 18.8' 50.0'	1st 27 42 ad-00:57 s tied fo f f c g g g g g g g g g g g g g g g g g	2nd T 25 34 r02:51. Total FG-FGA 4-7 1-2 4-15 4-11 5-11 2-5 3-6 2-7 25-64 nd half: 1 nd half: 5 so nd half: 10 rotal 25-64 rotal 25-64 rotal 25-64 rotal 25-7 rotal 25-64 rotal 25-7 7 7 7 7 7 7 7 7 7 7 7 7 7 7 7 7 7 7	52 76 77 76 77 77 77 77 77 77 77 77 77 77	FT-FTA 3-5 0-1 2-2 1-2-2 3-5 6-3 4-4 6-3	Reb Off 2 1 1 1 3 4 4 0 0 0 16 me: 1 me: 1 Reb	AR UT 28 35 35 00000 00000 8 6 2 7 1 3 3 2 1 33 2 1 33 2 5-64 8-28 3-20 000000	4 3 k. ● ds Tot 10 7 3 8 4 7 7 2 1 1 49 3 2 2 6 6 ds	Paint 22 26 8 Burd 3 8 Burd 3 5 1 3 5 1 3 5 1 3 5 1 3 5 1 3 5 1 3 5 1 3 5 1 3 5 1 3 5 5 1 3 5 5 1 3 5 5 1 3 5 5 1 3 5 5 1 9 8 9 8 9 8 9 8 9 8 9 8 9 8 9 8 9 8 9	T/ 6 12 12 12 12 12 12 12 12 12 12	A A A A A A A A A A A A A A	TO O 0 3 10 16	Bik Bik Bik Bik Bik Bik Bik Bik Bik Bik	Stl 0 0 0 1 0 1 0 5 5 5 5 5 5 5 5 5 5 5 5 5	7 9 Min 26 20 34 35 27 13 21 24 200 Deadbal
echtter scor scor strefen s	nical fouls: Arkansas-Non ndance: 21678 *e by periods ninsas nessee *G - AR 2nd 00:33, UT 2nd-01 st lead - AR by 3 1st - 16:18, 1 GAME 16 or 34:00 GAME 16 or 34:00 GAME 16 or 34:00 Fida 71 • 15-1,2-1 SE Player Alex Condon Rueben Chinyelu Walter Clayton Jr. Will Richard Alijah Martin Sam Alexis Thomas Haugh Denzel Aberdeen Team Totals FG % 1st Half: 31-6 F7 % 1st Half: 3-6 iransas 63 • 11-5,0-3 :	е. Tennes 2):57. If by 27 2r G Game wa С С 31.4' 18.8' 50.0'	1st 27 42 42 ist ided for 6 f c g g g g % 2 % 2	2nd T 25	52 76 77 76 77 77 77 77 77 77 77 77 77 77	FT-FTA 3-5 0-1 2-2 13-20 3% Ga 4% FT-FTA	eville Reb Off 2 1 1 1 3 4 4 0 0 16 me: 1 Reb Off Control (Control (AR UT 28 35 , Ar 0 0 0 0 0 1 3 3 2 1 3 3 2 1 3 3 2 1 3 3 2 1 3 3 2 1 3 3 2 0 0 0 0 0 0 0 0 0 0 0 0 0 0 0 0 0	4 3 k. ● ds Tot 10 7 3 8 4 7 7 2 1 49 3 2 6 6 6 5 5 6 6 5 5 7 0 1 5 6 6 5 5 7 6 6 5 7 7 7 2 1 5 6 6 5 7 7 7 6 7 6 7 7 7 7 6 7 7 7 7 7	Paint 22 26 8 BUTC 3 8 BUTC 3 5 1 3 5 1 3 5 1 3 5 1 3 5 1 3 5 1 3 5 1 3 5 1 3 5 1 3 5 1 2 3 9.1% PF 23 9.1% PF PF PF	т/, е 1 1 1 1 1 1 1 1 1 1 1 2 1 2 1 2 1 2 1	A A A A A A A A A A	Chance 10 16 mes. 4 times TO 0 0 0 1 1 0 1 1 10 16 TO TO TO TO TO	Bik Bik Bik	Stl Stl Stl Stl	7 9 Min 26 20 34 35 27 13 21 24 200 0 eadbal ebound 4 Min
echtter Scor Fenn H Floi H H H H H H H H H H H H H	nical fouls: Arkansas-Non ndance: 21678 e by periods misas nessee G - A8 2nd-00:33, UT 2nd-0 st lead - AR by 3 1st-16:13, d for 03:39. UT led for 34:00 GGANE 16 GGANE 1	е. Tennes 2):57. If by 27 2r G Game wa С С 31.4' 18.8' 50.0'	1st 27 42 42 is tied for 6 f c g g	2nd T 25	52 76 77 76 77 77 77 77 77 77 77 77 77 77	Fayett FT-FTA 3-5 0-1 2-2 3-5 0-0 2-3 2-2 1-2 1-2 1-2 3% 6a 7% 6a 4% 6a FT-FTA 9-12	eville Reb Off 2 1 1 1 3 4 4 0 0 16 me: 1 Reb Off 2 1 1 3 4 4 0 0 0 1 1 3 4 4 0 0 0 1 1 3 4 4 0 0 0 1 1 3 4 4 0 0 0 1 1 3 4 4 0 0 0 1 1 3 4 4 0 0 0 1 1 1 3 4 4 0 0 0 1 1 1 3 4 4 0 0 0 0 1 1 1 1 3 4 4 0 0 0 0 0 1 1 1 1 1 1 1 1 1 1 1 1 1	AR UT 28 35 , Ar 00000 00000 2 7 1 3 3 2 2 1 3 3 2 1 3 3 3 2 2 1 3 3 3 2 2 1 3 3 3 2 2 1 3 3 2 2 1 3 3 2 1 5 5 5 5 5 5 5 5 5 5 5 5 5 5 5 5 5 5	ds Tot 10 7 3 8 4 7 7 2 1 49 3 2 6 6 Tot 3 3	Paint 22 26 8 8 Bud 9 7 3 5 1 3 5 1 3 5 1 3 5 1 2 3 9.1% 8.6% 5.0%	T/ 6 6 7 7 7 7 7 7 7 7 7 7 7 7 7	A 4 - 3 tir 71 3 0 n A 4 1 5 1 1 1 0 0 1 1 3 1 3 0 1 1 3	TO 0 0 0 0 0 0 0 0 0 0 0 0 0 0 0 0 0 0 0	Blk 3 2 0 0 1 0 1 0 7 7 Blk 1	Stl 0 0 1 0 1 0 1 0 1 0 1 0 1 0 1 0 1 0 1	7 9 Min 26 200 34 35 27 13 21 24 200 Deadbal ebound 4 Min 20
echttter Scoor Fenn H H H H H H H H H H H H H	nical fouls: Arkansas-Non ndance: 21678 *e by periods misas nessee *G - AR 2nd 00:33, UT 2nd 00 st lead - AR by 3 15-16:13, U GAME 16 GAME 16 GAME 16 FOR 200, UT 2nd 00 Rueben Chinyelu Walter Clayton Jr. Will Richard Alijah Martin Sam Alexis Thomas Haugh Denzel Aberdeen Team Totals FG % 1st Half: 11-35 376 % 1st Half: 3-6 tansas 63 • 11-5,0-3 : Player Adou Thiero Jonas Aidoo Karter Knox	е. Tennes 2):57. If by 27 2r G Game wa С С 31.4' 18.8' 50.0'	1st 27 42 42 10-00:57 15 tied for f f c g g g g g g g g g g g g g	2nd T 25	52 76 77 76 77 77 77 77 77 77 77 77 77 77	FT-FTA 3-5 0-1 2-2 3-5 0-23 2-3 13-20 3% Ga 7% Ga 64% 63 FT-FTA 9-12 3% 63 62 2-2	eville Reb Off 2 1 1 1 3 4 4 4 0 0 16 me: 1 Reb Off 2 2 2 2 2	AR UT 28 35 , Ar Def 8 6 2 7 1 3 3 2 1 3 3 2 1 3 3 2 5-64 8-28 3-20 Def 1 7 2 00000 0 Def 7 2 3 2 2 1 3 3 2 2 1 3 3 5 5 7 7 7 7 7 8 8 8 9 7 7 7 7 8 8 8 8 9 7 7 7 8 8 8 8	4 3 7 10 7 3 8 4 4 7 7 7 2 1 49 3 2 6 6 5 7 0 5 6 5 7 0 7 4 9 4	Paint 22 26 3 8 Bud 5 1 3 5 1 3 5 1 3 5 1 3 5 1 3 5 1 3 5 1 3 5 1 3 5 1 3 5 1 3 5 1 3 5 1 3 5 1 2 3 8 9.00 9.00 9.00 9.00 9.00 9.00 9.00 9.	TP 12 2 12 12 12 12 12 12 12 12 12 12 12 1	A A A A A A A A A A A C C C A A A C C C A A C C C C C C C C C C C C C	TO 0 10 16 nes. 4 times 66. 10 Trent 10 0 0 3 1 10 10 TO 0 2 10	Blk 3 2 0 0 1 0 1 0 7 7 Blk 1 3	Stl 0 0 0 1 0 0 1 0 0 1 0 0 1 0 0 1 0 0 1 0 0 0 1 0	7 9 Min 26 20 35 27 13 21 24 200 Deeadbal 4 Min 200 32
Floi	nical fouls: Arkansas-Non ndance: 21678 *e by periods misas nessee *G - AR 2nd 00:33, UT 2nd 00 st lead - AR by 3 15:16:13, 1 for 0:39, UT 12nd for 34:00 GAME 16 ************************************	е. Tennes 2):57. If by 27 2r G Game wa С С 31.4' 18.8' 50.0'	1st 27 42 42 is the for 6 f c g g g g % 2 % 2 % 2 f f f f	2nd T 25	52 76 76 77 76 76 76 76 76 76 76 76 76 76	KANSAS FT-FTA 3-5 0-1 2-2 3-5 0-0 2-3 2-2 13-20 3% 6a 4% 6a FT-FTA	eville Reb 0ff 2 1 1 3 4 4 4 0 0 16 me: 1 Reb 0ff 2 2 2 2 2 2 2 2 2 2 2 2 2	AR UT 28 35 , AT 00000 0 00000 2 7 1 3 3 2 1 3 3 2 1 3 3 3 2 2 1 3 3 5 -64 8-28 3-20 00000 0 00000 0 0 0 0 0 0 0 0 0 0 0	4 3 k. • ds Tot 10 7 3 8 4 7 7 2 1 1 49 3 2 6 6 5 Tot 3 9	Paint 22 26 8 Bud PF 3 5 1 3 5 1 3 5 1 3 5 1 3 5 1 3 5 1 2 3 8 8 8 8 8 8 8 8 8 8 8 8 8 8 8 8 8 8	T/ E T E T T T T T T T T T T T T T	A A A A A A A A A A A A C C C C C C C C C C C C C	TO 0 16 16 16 16 16 16 16 16 16 16	Blk Blk Blk 1 3 1	Stl 0 0 0 1 0 1 0 1 0 0 0 0 0 0 0 0 1 0 0 0 1 0	7 9 Min 26 20 34 35 27 13 321 24 200 Deadball ebound 4 Min 20 32 18

3

1

2

Game: 18-60

Game: Game:

3-16 24-35 18.8% 68.6%

0-0 0 3

3-6

0-0

0-0 1 2

24-35 15

31.0%

20.0% 66.7%

0-8

2-3

0-1

0-2

2nd half: 9-29 2nd half: 2-10 2nd half: 18-27

 1st
 2nd
 Total

 28
 43
 71

63

25 38

29.0%

16.7% 75.0%

18-60 3-16

0-5

0-0

0-0

0-1

24 39 21

3

0

30.0%

Last FG - UF 2nd-01:23, AR 2nd-00:04.	
Largest lead - UF by 12 2nd-01:23, AR by 9 1st-16:46.	

UF led for 30:00. AR led for 08:03. Game was tied for 01:57.

Off 2nd Fast Points UF AR Paint 32 22 T/O 8 Chance 19 6 Break 12 10 Bench 19 7 12 Score tied - 2 times. Lead changed - 1 time.

0 7 0 0 3 0 0 20 27

0 0 0

0 0 1 1 0 6

63 10

1 2

8 8

0

3 0

4

6 200

Deadball Rebounds 5,2



Arkansas 74 • 11-6.0-4 SEC

			Total	3-Ptr		Re	boun	ds							
##	Player		FG-FGA	FG-FGA	FT-FTA	Off	Def	Tot	PF	ΤР	А	TO	Blk	Stl	Min
03	Adou Thiero	f	4-11	0-1	5-6	4	6	10	1	13	2	1	1	2	33
09	Jonas Aidoo	f	6-13	0-3	0-1	5	5	10	2	12	1	3	4	0	30
11	Karter Knox	f	1-6	0-2	0-0	1	3	4	0	2	0	1	0	1	11
02	Boogie Fland	g	6-17	3-5	4-4	0	1	1	3	19	5	2	0	1	38
21	D.J. Wagner	g	3-6	2-3	2-2	0	2	2	3	10	0	1	0	0	33
01	Johnell Davis		4-8	2-3	0-0	3	2	5	2	10	1	3	0	1	28
04	Trevon Brazile		2-3	2-2	0-0	1	1	2	2	6	2	1	1	0	10
24	Billy Richmond III		1-3	0-0	0-0	0	0	0	4	2	1	0	0	1	10
44	Zvonimir Ivisic		0-2	0-1	0-0	0	0	0	2	0	0	0	0	0	7
	Team					3	0	3							
	Totals		27-69	9-20	11-13	17	20	37	19	74	12	12	6	6	200
	FG % 1st Half: 14-32 3FG % 1st Half: 4-8 FT % 1st Half: 4-5	50.0% 2	nd half: 5	1-37 35. -12 41. 7-8 87.	7% Ga	me:	27-69 9-20 11-13	4	9.1% 5.0% 4.6%						Deadball tebounds 0

LSU 78 • 12-5.1-3 SEC

				Total	3-Ptr		Re	boun	ds							
411	Player			FG-FGA	FG-FGA	FT-FTA	Off	Def	Tot	PF	ТР	Α	TO	Blk	Stl	Min
10	Daimion Collins		f	2-2	0-0	3-4	3	7	10	0	7	1	1	4	1	30
11	Corey Chest		f	1-5	0-0	0-0	2	4	6	1	2	0	1	3	0	14
03	Curtis Givens III		g	1-4	1-3	0-0	0	1	1	2	3	0	1	0	0	15
04	Dji Bailey		g	4-7	0-1	0-0	3	6	9	1	8	0	0	1	0	24
05	Cam Carter		g	7-15	3-6	10-10	0	4	4	3	27	2	3	1	1	36
01	Jordan Sears			5-13	3-8	4-4	0	0	0	1	17	3	1	0	2	28
02	Mike Williams III			2-2	1-1	3-4	1	1	2	0	8	2	2	1	1	17
06	Robert Miller III			0-0	0-0	0-0	1	0	1	2	0	0	1	1	0	10
20	Derek Fountain			0-7	0-3	6-6	1	4	5	1	6	2	2	0	3	26
	Team						1	0	1				3			
	Totals			22-55	8-22	26-28	12	27	39	11	78	10	15	11	8	200
	FG % 1st Half: 10-29	34.5%	2	nd half: 12	2-26 46	.2% Ga	me:	22-55	4	0.0%						Deadbal
	3FG % 1st Half: 4-12	33.3%					me:	8-22		6.4%					1	Rebound
	FT % 1st Half: 10-10	100.0%	2	nd half: 16	5-18 88	.9% Ga	me:	26-28	9	2.9%						3

Officials: A.J. Desai, Olandis Poole, Jeb Hartness Technical fouls: Arkansas-None. LSU-None.

Attendance: 8675

ore by periods	1st	2nd	Total		In	Off	2nd	Fast	
Arkansas	36	38	74	Points	Paint	T/0	Chance	Break	
LSU	34	44	78	AR LS	34 26	18 16	11 8	16 13	

Score tied - 3 times. Lead changed - 5 times.

Score tied - 4 times. Lead changed - 3 times.

Last FG - AR 2nd-00:37, LS 2nd-02:34. Largest lead - AR by 12 1st-07:02, LS by 9 2nd-06:07. AR led for 22:27. LS led for 12:45. Game was tied for 04:48.

	GAME 19	G	\geq	65	RV/RV Ge ARKANS	AS		38 26	4	2	6	•	68			1
.			_	Jan. 27	2, 2025	 Fayett 	evill	e, A	rk. •	Bud	Walt	on /	Aren	a 👂	20	
Geo	orgia 65 • 14-5,2-4 S	EC		Total	3-Ptr		Re	boun	ds							
##	Player			FG-FGA	FG-FGA	FT-FTA	Off	Def	Tot	PF	TP	А	то	Blk	Stl	Min
10	RJ Godfrey		f	4-6	0-0	3-5	0	3	3	4	11	0	3	0	0	21
14	Asa Newell		f	5-8	0-2	8-9	4	4	8	5	18	0	1	0	1	28
00	Blue Cain		g	3-6	2-3	0-0	1	2	3	5	8	1	1	0	0	21
05	Silas Demary Jr.		g	3-8	2-4	1-1	0	2	2	1	9	0	4	0	2	35
07	Tyrin Lawrence		g	2-5	1-2	0-0	0	2	2	0	5	4	2	0	0	22
01	Dakota Leffew			1-6	0-3	0-0	0	2	2	3	2	1	0	0	1	22
02	De'Shayne Montgo	omery		1-5	0-0	3-7	1	2	3	2	5	1	1	0	2	20
06	Somto Cyril			0-0	0-0	5-6	1	3	4	1	5	0	1	2	1	18
13	Dylan James			1-2	0-0	0-1	0	0	0	4	2	0	0	0	0	9
25	Justin Abson			0-0	0-0	0-0	0	0	0	1	0	0	0	1	0	4
	Team						1	2	3							
	Totals			20-46	5-14	20-29	8	22	30	26	65	7	13	3	7	200

FG % 1st Half: 12-29 41.4% 2nd half: 8-17 47.1% Game: 20-46 Game: 5-14 43.5% 35.7% Deadball Rebounds 3FG % 1st Half: 5-9 55.6% 2nd half: 0-5 0.0% FT % 1st Half: 9-13 69.2% 2nd half: 11-16 68.8% Game: 20-29 69.0%

Arkansas 68 • 12-7,1-5 SEC

			Total	3-Ptr		Re	boun	ds							
##	Player		FG-FGA	FG-FGA	FT-FTA	Off	Def	Tot	PF	TP	А	то	Blk	Stl	Min
03	Adou Thiero	f	5-8	0-1	7-9	5	6	11	4	17	1	3	1	1	34
09	Jonas Aidoo	f	2-6	0-0	1-2	2	2	4	2	5	0	0	0	1	17
11	Karter Knox	f	1-5	0-3	11-13	2	4	6	3	13	0	1	0	1	34
01	Johnell Davis	g	3-14	1-10	2-2	1	3	4	3	9	2	3	0	3	37
21	D.J. Wagner	g	3-14	0-3	2-2	0	3	3	3	8	3	1	0	1	33
04	Trevon Brazile		2-3	1-2	2-2	3	0	3	4	7	0	0	0	0	11
24	Billy Richmond III		0-1	0-0	2-2	0	0	0	2	2	0	1	0	1	12
44	Zvonimir Ivisic		2-7	1-4	2-2	1	3	4	2	7	0	1	0	0	22
	Team					4	1	5							
	Totals		18-58	3-23	29-34	18	22	40	23	68	6	10	1	8	200
Tech	3FG % 1st Half: 1-11 9	.1% 2 .8% 2 en,K.B. Bur	nd half: 2 nd half: 2 dett Jr.	-12 16	7% Ga	me:	18-58 3-23 29-34	1	1.0% 13.0% 85.3%						Deadball Rebounds 5,1
Scor	re by periods	1st	2nd T	otal					In	Of		2nd	Fa		
Geo	orgia	38	27	65			Point UG	S	Paint 26	T/C 18		Chance 14	Bre		Bench 14
Arka	ansas	26	42	68			AR		26	18		27	1		14

 38
 27
 65

 26
 42
 68
 Arkansas Last FG - UG 2nd-02:09, AR 2nd-00:00. Largest lead - UG by 15 1st-01:10, AR by 3 2nd-00:00. UG led for 36:48. AR led for 00:28. Game was tied for 02:44.



			Total	3-Ptr		Re	boun	ds							
**	Player		FG-FGA	FG-FGA	FT-FTA	Off	Def	Tot	PF	TP	Α	то	Blk	Stl	Min
03	Adou Thiero	f	5-11	0-1	2-2	2	4	6	2	12	2	4	3	1	29
04	Trevon Brazile	f	3-4	1-1	0-2	1	3	4	1	7	1	3	0	1	19
09	Jonas Aidoo	f	2-2	0-0	0-0	2	1	3	2	4	0	1	0	0	10
02	Boogie Fland	g	2-13	0-4	0-0	0	4	4	3	4	6	0	1	0	33
21	D.J. Wagner	g	3-8	0-4	0-0	0	3	3	0	6	1	4	0	0	28
01	Johnell Davis		2-6	1-3	2-2	1	1	2	1	7	1	1	0	0	19
11	Karter Knox		3-7	1-5	0-0	1	1	2	2	7	1	0	0	1	20
24	Billy Richmond III		2-3	0-0	0-0	0	2	2	5	4	0	0	1	0	12
44	Zvonimir Ivisic		6-9	2-5	0-2	3	7	10	2	14	1	0	3	2	30
	Team					0	2	2							
	Totals		28-63	5-23	4-8	10	28	38	18	65	13	13	8	5	200
	FG % 1st Half: 16-38 3FG % 1st Half: 3-14	21.4% 2	nd half: 2	2-9 22	2% Ga	me:	28-63 5-23	2	4.4% 1.7%						Deadball tebounds
	FT % 1st Half: 0-0	0.0% 2	nd half: 4	I-8 50.	.0% Ga	me:	4-8	5	60.0%						1

Missouri 83 • 15-3,4-1 SEC

			Total	3-Ptr		Re	bound	ds							
##	Player		FG-FGA	FG-FGA	FT-FTA	Off	Def	Tot	PF	TP	Α	то	Blk	Stl	Min
11	Trent Pierce	f	4-4	2-2	0-0	0	5	5	4	10	4	1	0	0	19
25	Mark Mitchell	f	6-15	1-2	4-7	0	5	5	1	17	4	2	0	2	36
00	Anthony Robinson II	g	1-7	1-3	4-4	3	3	6	3	7	4	2	0	1	31
02	Tamar Bates	g	6-12	3-6	0-0	2	2	4	1	15	0	2	0	1	22
12	Tony Perkins	g	3-6	1-3	4-6	0	1	1	1	11	3	1	0	1	20
01	Marques Warrick		0-0	0-0	0-0	0	0	0	0	0	0	0	0	0	2
04	Marcus Allen		0-2	0-0	2-2	3	2	5	0	2	1	0	0	1	17
05	T.O. Barrett		0-0	0-0	0-0	0	0	0	0	0	0	0	0	0	1
06	Annor Boateng		0-0	0-0	0-0	0	0	0	0	0	0	0	0	0	1
21	Peyton Marshall		0-1	0-0	0-0	0	0	0	0	0	0	0	0	0	6
31	Caleb Grill		7-10	3-5	0-0	0	5	5	2	17	3	1	0	4	29
33	Josh Gray		0-0	0-0	0-0	0	0	0	1	0	1	0	0	0	4
35	Jacob Crews		2-6	0-2	0-0	1	2	3	1	4	0	0	0	0	12
	Team					2	3	5							
	Totals		29-63	11-23	14-19	11	28	39	14	83	20	9	0	10	200
	FG % 1st Half: 19-34						29-63		6.0%						Deadball
	3FG % 1st Half: 9-17						11-23		7.8%					F	Rebounds
	FT % 1st Half: 5-7	71.4% 2	nd half: 9	-12 75.	.0% Ga	me:	14-19	7	3.7%						0

Officials: Lucas Santos, Keith Kimble, Doug Shows Technical fouls: Arkansas-None. Missouri-None. Attendance: 15061

Score by periods

 1st
 2nd
 Total

 35
 30
 65

 52
 31
 83
 rkansas Missouri

Last FG - AR 2nd-03:43, MO 2nd-01:13. Largest lead - AR by 2 1st-19:39, MO by 20 2nd-19:00. AR led for 00:59. MO led for 38:40. Game was tied for 00:21.



2nd Chance 10 11 Off T/O 4 13

Score tied - 0 times. Lead changed - 1 time.

In Paint 42 32

Points AR MO

Fast Break 6 16

Bench 32 23

Oklahoma 65 • 15-4.2-4 SEC

			Total	3-Ptr		Re	bound	ds .							
##	Player		FG-FGA	FG-FGA	FT-FTA	Off	Def	Tot	PF	TP	А	TO	Blk	Stl	Min
10	Sam Godwin	f	2-5	0-0	1-4	2	0	2	1	5	0	0	1	0	17
14	Jalon Moore	f	6-14	0-3	1-2	1	5	6	2	13	1	3	1	1	37
00	Jeremiah Fears	g	4-8	1-1	7-7	1	4	5	2	16	3	2	0	0	31
02	Brycen Goodine	g	3-6	3-6	0-0	0	3	3	4	9	0	2	0	1	20
15	Duke Miles	g	2-5	0-1	2-2	2	5	7	0	6	3	2	0	1	31
01	Kobe Elvis		0-1	0-1	0-0	0	2	2	1	0	1	1	0	0	14
05	Mohamed Wague		0-1	0-0	2-2	0	0	0	4	2	0	2	0	2	11
07	Dayton Forsythe		0-0	0-0	0-0	0	0	0	0	0	1	1	0	1	3
35	Glenn Taylor Jr.		3-7	2-5	0-0	0	6	6	2	8	2	0	0	0	23
45	Luke Northweather		1-4	1-4	3-3	0	1	1	2	6	0	0	0	0	13
	Team					2	1	3							
	Totals		21-51	7-21	16-20	8	27	35	18	65	11	13	2	6	200
	FG % 1st Half: 13-31						21-51		1.2%						Deadball
	3FG % 1st Half: 7-16					me:	7-21		3.3%					F	tebounds 3
	FT % 1st Half: 2-4	50.0% 2	nd half: 14	-16 87	5% Ga	me:	16-20	8	0.0%						5

Arkansas 62 • 12-8,1-6 SEC

			Total	3-Ptr		Re	boun	ds							
##	Player		FG-FGA	FG-FGA	FT-FTA	Off	Def	Tot	PF	TP	А	то	Blk	Stl	Min
03	Adou Thiero	f	2-4	1-2	5-6	1	4	5	2	10	0	2	0	2	30
09	Jonas Aidoo	f	0-0	0-0	0-0	0	1	1	1	0	0	1	0	0	9
11	Karter Knox	f	3-7	2-4	0-0	0	4	4	1	8	1	0	1	0	35
01	Johnell Davis	g	5-16	3-11	5-6	1	2	3	3	18	0	1	0	4	36
21	D.J. Wagner	g	5-12	1-3	2-3	2	2	4	2	13	5	2	0	1	37
04	Trevon Brazile		1-2	0-1	1-1	1	1	2	2	3	0	1	0	0	17
24	Billy Richmond III		0-3	0-0	0-0	0	0	0	1	0	0	1	0	0	9
44	Zvonimir Ivisic		4-10	2-6	0-0	0	6	6	2	10	4	1	3	0	27
	Team					2	2	4							
	Totals		20-54	9-27	13-16	7	22	29	14	62	10	9	4	7	200
	FG % 1st Half: 11-27	40.7% 2	nd half: 9	-27 33	3% Ga	me:	20-54	1	37.0%						Deadball
	3FG % 1st Half: 5-13	38.5% 2	nd half: 4	-14 28	6% Ga	me:	9-27	3	33.3%					F	Rebounds
	FT % 1st Half: 4-5	80.0% 2	nd half: 9	-11 81	8% Ga	me:	13-16	8	31.3%						3,1
Offic	tials: Jason Baker.Todd Au	stin.loe Lindsav													
		,,													

Technical fouls: Oklahoma-None. Arkansas-None.

Attendance: 19200

Score by periods	1st	2nd	Total
Oklahoma	35	30	65
Arkansas	31	31	62
st FG - OK 2nd-00:00, AR 2nd-0 rgest lead - OK by 13 1st-04:05		ò.	

Last FG - OK 2nd-00:00, AR 2nd-02:13. Largest lead - OK by 13 1st-04:05, AR by 6 2nd-10:06. OK led for 22:28. AR led for 11:14. Game was tied for 06:18.



Arl	kansas 89 • 13-8,2-6 SE	с														
				Total	3-Ptr		Re	boun	ds							
==	Player			FG-FGA	FG-FGA	FT-FTA	Off	Def	Tot	PF	ΤР	Α	то	Blk	Stl	Min
03	Adou Thiero		f	5-10	1-3	10-12	2	6	8	3	21	0	2	0	3	35
11	Karter Knox		f	4-7	2-3	0-0	1	3	4	3	10	1	0	0	2	34
44	Zvonimir Ivisic		f	5-8	4-7	0-0	0	4	4	2	14	1	1	0	1	25
01	Johnell Davis		g	7-14	3-6	1-2	0	5	5	2	18	6	1	0	2	38
21	D.J. Wagner		g	7-13	2-4	1-2	0	3	3	2	17	8	1	0	0	37
04	Trevon Brazile			2-3	1-2	0-0	0	2	2	2	5	0	1	1	1	10
09	Jonas Aidoo			0-0	0-0	0-0	0	0	0	3	0	0	1	1	0	10
24	Billy Richmond III			2-3	0-0	0-0	0	2	2	1	4	1	0	0	1	11
	Team						1	1	2							
	Totals			32-58	13-25	12-16	4	26	30	18	89	17	7	2	10	200
	FG % 1st Half: 16-33	48.5%	21	nd half: 16	5-25 64	.0% Ga	me:	32-58	5	5.2%						Deadball
	3FG % 1st Half: 9-18	50.0%						13-25		2.0%					8	Rebounds 2.1
	FT % 1st Half: 5-6	83.3%	21	nd half: 7	-10 70	.0% Ga	me:	12-16	7	5.0%						2,1

<mark>89</mark> 79

79

2nd Fast Chance Break 3 18 12 5

Bench 9 10

Off T/O 12 13

뇫

Kentucky 79 • 15-6,4-4 SEC

			Total	3-Ptr		Re	bound	ds							
==	Player		FG-FGA	FG-FGA	FT-FTA	Off	Def	Tot	PF	TP	А	TO	Blk	Stl	Min
15	Ansley Almonor	f	4-6	3-5	1-1	2	1	3	2	12	2	0	0	0	25
22	Amari Williams	f	9-13	0-0	4-7	3	8	11	3	22	3	3	0	1	26
00	Otega Oweh	g	5-13	0-1	0-1	1	1	2	0	10	0	1	0	0	31
02	Jaxson Robinson	g	6-9	4-6	4-8	0	3	3	0	20	2	2	0	0	34
04	Koby Brea	g	2-8	1-6	0-0	0	4	4	1	5	1	2	0	0	30
05	Collin Chandler		1-3	0-1	0-1	0	0	0	1	2	0	1	0	0	17
07	Andrew Carr		1-4	1-2	0-0	0	4	4	3	3	1	1	1	0	15
10	Brandon Garrison		1-4	0-1	0-0	2	1	3	1	2	2	1	0	1	14
11	Travis Perry		1-2	1-1	0-0	0	1	1	0	3	0	2	0	0	8
	Team					1	1	2							
_	Totals		30-62	10-23	9-18	9	24	33	11	79	11	13	1	2	200
	FG % 1st Half: 17-29 3FG % 1st Half: 7-10 FT % 1st Half: 4-8	70.0% 2	nd half: 3	-13 23.	1% Ga		30-62 10-23 9-18	4	8.4% 3.5% 0.0%						Deadball Rebounds 5

Officials: Vladimir Voyard-Tadal, Don Daily, Terry Oglesby Technical fouls: Arkansas-Johnell Davis; Billy Richmond III. Kentucky-Amari

Williams.

Attendance: 21266

In Paint 32 38
 1st
 2nd
 Total

 46
 43
 89

 45
 34
 79
 Score by periods Points AR UK Arkansas Kentucky Score tied - 3 times. Lead changed - 6 times.

Last FG - AR 2nd-00:29, UK 2nd-00:18. Largest lead - AR by 14 2nd-02:49, UK by 6 1st-16:06. AR led for 26:09. UK led for 12:58. Game was tied for 00:53.

GAME 23	A	ŌJ	#3/3 Alabama ARKANSAS 3, 2025 • Fayetteville,	40 <mark>34</mark> Ark.	45 <mark>47</mark> • Bud W	85 <mark>81</mark> alton	81 Arena	
Alabama 85 • 20-3,9-1	SEC							

			Total	3-Ptr		Re	bound	ds .							
==	Player		FG-FGA	FG-FGA	FT-FTA	Off	Def	Tot	PF	TP	Α	TO	Blk	Stl	Min
04	Grant Nelson	f	5-7	0-1	5-6	1	3	4	3	15	3	0	2	0	27
15	Jarin Stevenson	f	1-2	0-1	2-3	1	4	5	2	4	1	0	1	1	22
11	Clifford Omoruyi	с	4-6	0-0	1-2	2	1	3	3	9	0	1	0	0	22
01	Mark Sears	g	5-12	1-4	0-0	0	3	3	1	11	3	6	0	1	34
08	Chris Youngblood	g	5-9	2-6	3-5	1	2	3	1	15	1	2	0	0	31
00	Labaron Philon		1-6	0-3	0-0	0	1	1	1	2	3	0	0	1	18
02	Aden Holloway		3-7	2-4	0-0	0	5	5	1	8	4	0	0	1	23
10	Mouhamed Dioubate		7-9	0-0	0-0	2	2	4	4	14	2	4	0	1	15
22	Aiden Sherrell		3-4	0-0	1-2	2	1	3	0	7	0	1	0	0	8
	Team					2	2	4							
	Totals		34-62	5-19	12-18	11	24	35	16	85	17	14	3	5	200
	FG % 1st Half: 16-27 59.3% 3FG % 1st Half: 3-9 33.3% FT % 1st Half: 5-6 83.3%	2	nd half: 2	-10 20.	0% Ga	me:	34-62 5-19 12-18	2	i4.8% 16.3% i6.7%						Deadball Rebounds 1,1

Arkansas 81 • 14-9.3-7 SEC

				Total	3-Ptr		Re	boun	ds .							
##	Player			FG-FGA	FG-FGA	FT-FTA	Off	Def	Tot	PF	ΤР	Α	TO	Blk	Stl	Min
03	Adou Thiero		f	8-14	1-1	5-6	3	3	6	4	22	2	3	0	2	24
11	Karter Knox		f	0-4	0-0	0-0	2	1	3	2	0	1	1	0	0	30
44	Zvonimir Ivisic		f	10-18	5-9	2-4	2	5	7	3	27	2	1	3	3	31
01	Johnell Davis		g	4-13	1-5	4-4	1	2	3	4	13	0	1	0	1	29
21	D.J. Wagner		g	1-6	0-4	6-6	0	0	0	0	8	9	2	0	1	35
04	Trevon Brazile			1-1	0-0	0-0	2	4	6	0	2	0	0	2	0	18
09	Jonas Aidoo			0-3	0-0	0-0	0	1	1	1	0	0	0	1	0	8
24	Billy Richmond III			4-6	0-1	1-1	2	2	4	4	9	1	2	1	2	25
	Team						1	1	2				1			
	Totals			28-65	7-20	18-21	13	19	32	18	81	15	11	7	9	200
	FG % 1st Half: 13-37	35.1%	21	nd half: 15	5-28 53.	.6% Ga	me:	28-65	4	3.1%						Deadball
	3FG % 1st Half: 4-9	44.4%	21	nd half: 3	-11 27.	3% Ga	me:	7-20	3	5.0%					F	Rebound
	FT % 1st Half: 4-4	100.0%	21	nd half: 14	-17 82	.4% Ga	me:	18-21	8	5.7%						2,3

Officials: Lucas Santos,Courtney Green,Doug Shows Technical fouls: Alabama-Chris Youngblood. Arkansas-Zvonimir Ivisic.

Attendance: 19200

1st	2nd	Total		In	Off	2nd	
40	45	85	Points	Paint		Chance	
34	47	81	AR	56 36	15	12	
	40	40 45	40 45 85	40 45 85 Points UA	40 45 85 Points Paint 24 47 91 UA 56	40 45 85 Points Paint T/O UA 56 15	40 45 85 Points Paint T/O Chance UA 56 15 12

Last FG - UA 2nd-00:57, AR 2nd-00:38. Largest lead - UA by 18 2nd-12:17, AR by 2 1st-19:23. UA led for 38:06. AR led for 00:13. Game was tied for 01:22.



		5.00	3	ł	eb. 5, 2()25 • Au	stin,	Теха	as •	Mood	y Ce	nter				
Ark	ansas 78 • 14-8,3-6	SEC														
	-,			Total	3-Ptr		Re	boun	ds							
==	Player			FG-FGA	FG-FGA	FT-FTA	Off	Def	Tot	PF	TP	Α	то	Blk	Stl	Min
03	Adou Thiero		f	4-5	0-0	6-12	0	5	5	5	14	2	1	1	0	22
11	Karter Knox		f	1-2	1-1	6-6	1	3	4	4	9	2	2	1	2	35
44	Zvonimir Ivisic		f	4-10	1-3	0-1	0	12	12	4	9	2	1	4	0	36
01	Johnell Davis		g	7-15	4-8	6-6	1	4	5	2	24	2	1	0	4	39
21	D.J. Wagner		g	4-13	1-4	4-4	0	3	3	1	13	4	3	0	1	37
04	Trevon Brazile			1-3	0-1	1-2	0	2	2	2	3	1	0	0	1	17
09	Jonas Aidoo			1-2	0-0	0-0	0	0	0	1	2	1	0	0	0	4
24	Billy Richmond III			0-0	0-0	4-4	1	1	2	4	4	0	1	1	0	10
	Team						0	3	3							
	Totals			22-50	7-17	27-35	3	33	36	23	78	14	9	7	8	200
	FG % 1st Half: 10-22	45.59	6 21	nd half: 12	2-28 42.	.9% Ga	me:	22-50	4	14.0%						Deadball
	3FG % 1st Half: 2-8	25.09					me:	7-17		11.2%					F	Rebounds
	FT % 1st Half: 13-18	72.29	6 2ı	nd half: 14	I-17 82.	.4% Ga	me:	27-35	7	77.1%						5
Tov	as 70 • 15-8,4-6 SEC															
Tex	as 70 • 15-6,4-0 SEC	-		Total	3-Ptr		Ro	boun	de							
	2			1	1		1								اس	
##	Player			FG-FGA	FG-FGA	FT-FTA	Off	Def	Tot	PF	TP	A	TO	Blk	Stl	Min
05	Kadin Shedrick		f	3-5	0-0	4-8	4	4	8	2	10	1	1	2	1	19
06	Arthur Kaluma		f	3-11	0-3 2-5	6-6	3	10	13	4	12	0	3	1	1	33
00	Jordan Pope		g	3-6		0-0	0	0	0		8	1	1	0	0	25
12	Tramon Mark		g	0-2	0-1	0-0	0	4	4	4	0 25	1	0	0	0	21
20	Tre Johnson		g	6-22	3-9	10-12	0	5	5			4	1	0	2	37
01	Julian Larry			5-9	1-3	0-1	0	0	0	3	11	3	3	0	1	28
10	Nic Codie			0-0	0-0	0-0	1	1	2	0	0	0	0	0	0	3
21	Ze'rik Onyema			0-4 1-1	0-0 0-0	0-0	2	2	4	2	0	1	0	0	0	15 9
22 25	Devon Pryor Jayson Kent			1-1	0-0	0-0	0	1	1	0	2	0	0	0	0	10
25	Team			1-4	0-1	0-0	3	0	3	0	2	0	1	0	0	10
	Totals			22-64	6-22	20-27	13	28	41	24	70	12	11	3	5	200
	10(0)5			22 04	0 22	2027	1 15	20	71	24	101	12		5	5	200
	FG % 1st Half: 10-28	35.79						22-64		34.4%						Deadball
	3FG % 1st Half: 2-10 FT % 1st Half: 2-3	20.09 66.79					me: me:	6-22 20-27		27.3% 74.1%						Rebounds 3
	ials: Jeb Hartness, Steven			nox												
	nical fouls: Arkansas-Nor Idance: 10799	ie. Texas-r	ione.													
Auci	idance. 10755															
Scor	e by periods		1st	2nd T	otal					In	0		2nd		ist	
Arka	insas		35		78			Point AR	s	Paint 26	T/ 1		Chance 4	e Bro		Bench 9
Теха	IS		24	46	70			тх		30	8		8	1		15
	· · · · · · · · · · · · · · · · · · ·	0.40								<i>c</i> -						
	G - AR 2nd-02:14, TX 2nd-0 st lead - AR by 23 2nd-14:22		t-19:03.								ore tied ad chai					
AR lea	d for 36:05. TX led for 01:57	. Game wa	s tied for	01:58.												
	GAME 24			EO	LSU			35	5	23	ļ	58 F	7(~	
	UAML 24	1 5		58		242		34		36	-	70	/			
l ē	3CT 2	_			ARKAN			-	_			I U				62
				Feb. 12	2, 2025	 Fayett 	evill	e, A	rk. •	• Bud	Wali	ton /	Aren	la 💧	20	
LSU	58 • 12-12,1-10 SE	с														
	,			Total	3-Ptr		Re	boun	ds							
##	Player			FG-FGA	FG-FGA	FT-FTA	Off	Def	Tot	PF	ΤР	A	то	Blk	Stl	Min
10	Daimion Collins		f	2-7	0-1	0-1	2	4	6	3	4	1	2	0	0	11
11	Corey Chest		f	3-6	0-0	1-2	2	3	5	1	7	1	0	1	0	24
01	Jordan Sears		g	1-5	0-0	0-0	0	3	3	4	2	3	1	0	0	24
04	Dji Bailey		g	1-3	0-1	0-0	2	3	5	3	2	2	1	1	2	29
05	Cam Carter		g	4-15	3-7	2-2	0	3	3	2	13	4	2	0	0	33
00	Vyctorius Miller		ь	4-5	1-2	0-0	0	2	2	0	9	0	1	0	0	14
02	Mike Williams III			0-3	0-3	0-0	0	1	1	2	0	0	0	0	1	6
03	Curtis Givens III			0-4	0-1	0-0	0	0	0	1	0	2	0	0	0	13
06	Robert Miller III			8-13	0-0	0-1	2	2	4	2	16	0	2	0	1	29

			Total	3-Ptr		Re	boun	ds							
==	Player		FG-FGA	FG-FGA	FT-FTA	Off	Def	Tot	PF	ΤР	Α	то	Blk	Stl	Min
10	Daimion Collins	f	2-7	0-1	0-1	2	4	6	3	4	1	2	0	0	11
11	Corey Chest	f	3-6	0-0	1-2	2	3	5	1	7	1	0	1	0	24
01	Jordan Sears	g	1-5	0-4	0-0	0	3	3	4	2	3	1	0	0	27
04	Dji Bailey	g	1-3	0-1	0-0	2	3	5	3	2	2	1	1	2	29
05	Cam Carter	g	4-15	3-7	2-2	0	3	3	2	13	4	2	0	0	33
00	Vyctorius Miller		4-5	1-2	0-0	0	2	2	0	9	0	1	0	0	14
02	Mike Williams III		0-3	0-3	0-0	0	1	1	2	0	0	0	0	1	6
03	Curtis Givens III		0-4	0-1	0-0	0	0	0	1	0	2	0	0	0	13
06	Robert Miller III		8-13	0-0	0-1	2	2	4	2	16	0	2	0	1	29
08	Trey'Dez Green		0-0	0-0	0-0	0	1	1	0	0	0	0	0	0	3
20	Derek Fountain		2-3	1-1	0-0	1	1	2	1	5	0	0	0	1	11
	Team					1	0	1							
	Totals		25-64	5-20	3-6	10	23	33	19	58	13	9	2	5	200
	FG % 1st Half: 15-36 41.3 3FG % 1st Half: 4-14 28.0					me: me:	25-64 5-20		9.1% 5.0%						Deadball ebounds
	FT % 1st Half: 1-4 25.0	0% 2r	nd half: 2	2-2 100	0% Ga	me:	3-6	5	0.0%						0,1

Arkansas 70 • 15-9,4-7 SEC

				Total	3-Ptr		Re	boun	ds							
##	Player			FG-FGA	FG-FGA	FT-FTA	Off	Def	Tot	PF	TP	Α	то	Blk	Stl	Min
03	Adou Thiero		f	2-8	0-1	2-4	2	5	7	1	6	3	1	0	0	27
11	Karter Knox		f	4-5	1-2	0-2	1	7	8	0	9	0	2	1	1	34
44	Zvonimir Ivisic		f	10-13	3-5	2-2	0	3	3	1	25	0	1	4	1	28
01	Johnell Davis		g	4-13	0-2	3-5	0	3	3	1	11	0	0	0	3	36
21	D.J. Wagner		g	4-8	0-1	2-2	1	2	3	3	10	7	3	0	0	28
04	Trevon Brazile			1-1	0-0	1-2	0	4	4	1	3	1	1	1	0	14
09	Jonas Aidoo			1-2	0-0	0-0	0	5	5	2	2	2	0	1	0	11
24	Billy Richmond III			2-4	0-1	0-0	0	3	3	1	4	4	0	0	0	22
	Team						3	0	3							
	Totals		Т	28-54	4-12	10-17	7	32	39	10	70	17	8	7	5	200
	FG % 1st Half: 13-29 3FG % 1st Half: 2-7 FT % 1st Half: 6-9	44.8% 28.6% 66.7%	2ni	d half: 2	-5 40	.0% Ga	me:	28-54 4-12 10-17	3	51.9% 33.3% 58.8%						Deadball Rebounds 2

Officials: Tony Chiazza, Kipp Kissinger, Joe Lindsay Technical fouls: LSU-None. Arkansas-None. Attendance: 19200

Bench 31 11

re by periods	1st	2nd	Total		In	Off	2nd	Fast	
U	35	23	58	Points	Paint	T/O	Chance	Break	
rkansas	34	36	70	LS	36 40	8	16	4	

Last FG - LS 2nd-02:39, AR 2nd-01:06. Largest lead - LS by 5 1st-18:45, AR by 12 2nd-00:40. LS led for 10:58. AR led for 26:48. Game was tied for 02:02.

Score tied - 6 times. Lead changed - 11 times.



Arkansas 61 • 15-10,4-8 SEC

			Total	3-Ptr		Re	boun	ds .							
##	Player		FG-FGA	FG-FGA	FT-FTA	Off	Def	Tot	PF	ΤР	А	TO	Blk	Stl	Min
03	Adou Thiero	f	2-6	1-2	5-6	2	1	3	5	10	4	3	1	1	32
11	Karter Knox	f	7-9	3-4	0-0	1	4	5	2	17	0	1	1	1	35
44	Zvonimir Ivisic	f	3-5	2-3	5-6	2	4	6	1	13	1	1	4	0	20
01	Johnell Davis	g	3-13	1-7	0-0	0	3	3	3	7	1	4	0	2	28
21	D.J. Wagner	g	2-6	0-2	0-1	0	2	2	2	4	2	3	0	1	27
04	Trevon Brazile		0-2	0-2	0-0	0	2	2	0	0	1	0	1	0	14
09	Jonas Aidoo		1-1	0-0	2-4	0	3	3	2	4	3	0	1	1	20
24	Billy Richmond III		2-6	0-1	2-2	2	4	6	2	6	2	4	0	1	24
	Team					1	1	2				1			
	Totals		20-48	7-21	14-19	8	24	32	17	61	14	17	8	7	200
	FG % 1st Half: 8-21 3FG % 1st Half: 3-9 FT % 1st Half: 9-12	33.3% 2	nd half: 4	2-27 44. -12 33. 5-7 71.	3% Ga	me:	20-48 7-21 14-19	3	1.7% 3.3% 3.7%						Deadball ebounds 2

Texas A&M 69 • 20-5,9-3 SEC

			Total	3-Ptr		Re	boun	ds							
##	Player		FG-FGA	FG-FGA	FT-FTA	Off	Def	Tot	PF	ΤР	Α	TO	Blk	Stl	Min
21	Pharrel Payne	f	3-5	0-0	0-2	2	2	4	4	6	0	0	1	0	21
23	Henry Coleman III	f	3-7	0-0	0-0	1	2	3	3	6	0	0	0	0	23
01	Zhuric Phelps	g	4-10	1-4	3-4	0	9	9	0	12	1	2	0	4	29
04	Wade Taylor IV	g	4-13	3-9	7-8	0	1	1	0	18	9	5	0	3	35
35	Manny Obaseki	g	1-3	0-0	0-0	0	0	0	2	2	1	1	1	0	14
00	Jace Carter		1-1	0-0	0-0	0	1	1	1	2	0	0	0	1	9
02	Hayden Hefner		0-1	0-1	2-2	0	1	1	2	2	0	0	0	0	10
09	Solomon Washington		2-5	0-1	0-0	1	3	4	1	4	0	0	2	1	27
10	C.J. Wilcher		2-4	2-4	0-0	0	0	0	1	6	0	0	0	0	7
11	Andersson Garcia		4-8	0-1	3-5	4	1	5	0	11	3	1	0	2	25
	Team					4	3	7				1			
	Totals		24-57	6-20	15-21	12	23	35	14	69	14	10	4	11	200
	FG % 1st Half: 10-27 37.0 3FG % 1st Half: 4-12 33.3 FT % 1st Half: 9-12 75.0	% 21	nd half: 2	2-8 25	.0% Ga	me:	24-57 6-20 15-21	3	2.1% 0.0% 1.4%						Deadball Rebounds 3

Officials: Garrick Shannon, Jeb Hartness, Don Daily Technical fouls: Arkansas-None. Texas A&M-None.

Attendance: 10752

Score by periods	1st	2nd	Total		In	Off	2nd	Fast	
Arkansas	28	33	61	Points	Paint	T/O	Chance	Break	Ber
Texas A&M	33	36	69	AR AM	22 34	20	7	4 10	1

Score tied - 5 times. Lead changed - 3 times.

Last FG - AR 2nd-00:15, AM 2nd-02:01. Largest lead - AR by 8 1st-16:43, AM by 11 2nd-02:45. AR led for 08:20. AM led for 28:24. Game was tied for 03:16.

	GAME 27		85	#15/16 M			48		7	-	5	97			
		\mathcal{I}	UJ	ARKANS	SAS		41		i1	9	Z				1
_			Feb. 27	2, 2025	 Fayett 	evill	e, A	rk. •	Bud	Walt	on /	Aren	a 🎽	30	3
Mis	souri 85 • 20-7,9-5 SEC														
			Total	3-Ptr		Re	bound	ds							
##	Player		FG-FGA	FG-FGA	FT-FTA	Off	Def	Tot	PF	TP	Α	то	Blk	Stl	Min
11	Trent Pierce	f	2-6	1-3	0-0	3	3	6	4	5	1	0	1	0	16
25	Mark Mitchell	f	5-10	0-2	7-9	2	5	7	3	17	3	6	0	0	31
00	Anthony Robinson II	g	0-2	0-1	3-5	0	1	1	2	3	5	1	0	4	20
02	Tamar Bates	g	3-6	3-4	0-0	3	1	4	3	9	1	1	0	1	22
12	Tony Perkins	g	5-11	0-3	0-0	3	1	4	0	10	3	4	0	0	28
01	Marques Warrick		6-11	4-6	0-0	1	1	2	1	16	0	0	0	1	19
04	Marcus Allen		0-0	0-0	0-0	1	1	2	1	0	0	1	0	0	7
21	Peyton Marshall		0-0	0-0	0-0	1	1	2	4	0	0	1	0	0	4
23	Aidan Shaw		1-1	0-0	0-0	2	1	3	3	2	0	2	0	0	8
31	Caleb Grill		4-14	2-12	3-3	1	1	2	2	13	0	1	0	2	30
35	Jacob Crews		4-7	2-5	0-0	0	0	0	3	10	1	1	0	0	15
	Team					0	2	2							
	Totals		30-68	12-36	13-17	17	18	35	26	85	14	18	1	8	200
	FG % 1st Half: 18-35 51.4% 3FG % 1st Half: 8-19 42.1% FT % 1st Half: 4-5 80.0%	21	nd half: 4	-33 36. -17 23. -12 75.	5% Ga	me:	30-68 12-36 13-17	3	4.1% 3.3% 6.5%						Deadball Rebounds 3,1

Arkansas 92 • 16-11.5-9 SEC

			Tota	3-Ptr		Re	boun	ds							
##	Player		FG-FG	A FG-FGA	FT-FTA	Off	Def	Tot	PF	TP	А	то	Blk	Stl	Min
03	Adou Thiero		f 4-9	0-1	3-6	0	5	5	1	11	4	0	0	2	25
11	Karter Knox		f 5-7	1-3	3-4	0	2	2	4	14	0	2	0	1	36
44	Zvonimir Ivisic		f 6-8	1-3	7-7	2	2	4	3	20	0	3	2	2	27
01	Johnell Davis		g 5-11	3-7	5-6	1	1	2	1	18	4	3	0	4	39
21	D.J. Wagner		g 4-10	1-3	8-10	0	1	1	0	17	3	3	0	2	33
04	Trevon Brazile		1-2	0-1	0-0	0	2	2	2	2	0	1	0	0	13
09	Jonas Aidoo		2-2	0-0	2-4	2	3	5	2	6	1	1	1	0	15
24	Billy Richmond III		2-4	0-0	0-0	2	3	5	5	4	3	3	1	0	12
	Team					1	1	2							
	Totals		29-5	3 6-18	28-37	8	20	28	18	92	15	16	4	11	200
	FG % 1st Half: 15-28	53.6%	2nd half:	14-25 56	.0% Ga	me:	29-53	5	4.7%						Deadball
	3FG % 1st Half: 1-10	10.0%	2nd half:	5-8 62	.5% Ga	me:	6-18	3	3.3%					F	Rebounds
	FT % 1st Half: 10-13	76.9%	2nd half:	18-24 75	.0% Ga	me:	28-37	7	5.7%						6,2
Offic	ials: Josue Nieves, Wil How	ard,Courtney	Green												
Tech	nical fouls: Missouri-None.	Arkansas-No	ne.												
Atte	ndance: 19200														
Sco															

Score by periods	1st	2nd	Total		In	Off	2nd	Fast	
Missouri	48	37	85	Points MO	Paint 28	T/O	Chance	Break	Bench
Arkansas	41	51	92	AR	28 44	14 30	17 9	4 22	41 12
Last FG - MO 2nd-00:40, AR 2nd-00: Largest lead - MO by 8 1st-02:19, AF		7.				re tied - 6 d change	5 times. d - 9 times.		

Last FG - MO 2nd-00:40, AR 2nd-00:53. Largest lead - MO by 8 1st-02:19, AR by 11 2nd-06:07. MO led for 17:12. AR led for 20:01. Game was tied for 02:47.



Arkansas 60 • 15-11,4-9 SEC

				Total	3-Ptr		Re	boun	ds							
##	Player			FG-FGA	FG-FGA	FT-FTA	Off	Def	Tot	PF	ΤР	А	TO	Blk	Stl	Min
03	Adou Thiero		f	6-13	1-3	3-6	2	2	4	2	16	0	0	0	1	31
11	Karter Knox		f	5-6	1-1	0-2	0	4	4	1	11	0	2	1	2	29
44	Zvonimir Ivisic		f	0-10	0-9	0-0	1	7	8	1	0	0	3	3	2	30
01	Johnell Davis		g	5-9	0-2	4-5	0	3	3	1	14	4	0	0	3	37
21	D.J. Wagner		g	5-12	1-4	0-1	0	2	2	1	11	5	3	0	1	37
04	Trevon Brazile			0-0	0-0	0-0	0	0	0	2	0	0	1	0	0	8
09	Jonas Aidoo			0-0	0-0	0-0	0	2	2	4	0	0	0	0	1	9
24	Billy Richmond III			4-5	0-0	0-0	0	4	4	2	8	1	1	1	0	19
	Team						1	1	2				1			
	Totals			25-55	3-19	7-14	4	25	29	14	60	10	11	5	10	200
	FG % 1st Half: 12-28	42.9%	2r	nd half: 13	-27 48.	1% Ga	me:	25-55	4	15.5%						Deadball
	3FG % 1st Half: 1-9	11.1%	2r	nd half: 2-	10 20.	0% Ga	me:	3-19	1	5.8%					F	lebounds
	FT % 1st Half: 2-6	33.3%	2r	nd half: 5	-8 62.	5% Ga	me:	7-14	5	60.0%						4
Aul	ourn 67 • 24-2,12-1 SE	с														
				Total	3-Ptr		Re	boun	ds							
##	Player			FG-FGA	FG-FGA	FT-FTA	Off	Def	Tot	PF	TP	А	то	Blk	Stl	Min
05	Chris Moore		f	1-2	0-1	0-0	0	1	1	0	2	0	1	0	1	13

##	Player		FG-FGA	FG-FGA	FT-FTA	Off	Def	Tot	PF	TP	А	TO	Blk	Stl	Min
05	Chris Moore	f	1-2	0-1	0-0	0	1	1	0	2	0	1	0	1	13
04	Johni Broome	с	7-15	0-3	2-2	4	9	13	2	16	3	2	0	0	33
44	Dylan Cardwell	с	0-1	0-0	0-2	3	0	3	0	0	1	2	1	0	19
02	Denver Jones	g	3-9	1-3	2-2	1	2	3	0	9	1	1	0	0	30
13	Miles Kelly	g	3-10	1-6	0-0	1	7	8	1	7	1	2	0	4	35
00	Tahaad Pettiford		1-4	1-4	1-2	0	2	2	4	4	4	1	0	0	17
10	Chad Baker-Mazara		4-8	1-5	6-6	0	3	3	2	15	0	3	0	0	25
31	Chaney Johnson		6-13	0-2	2-3	2	4	6	4	14	1	0	1	2	28
	Team					2	1	3							
	Totals		25-62	4-24	13-17	13	29	42	13	67	11	12	2	7	200
	3FG % 1st Half: 4-14 2	8.6% 21	nd half: 0-	-31 41. -10 0. -9 88.	0% Ga	me:	25-62 4-24 13-17	1	0.3% 6.7% 6.5%						Deadball Lebounds 3

Officials: Steven Anderson, K.B. Burdett Jr., Doug Shows Technical fouls: Arkansas-Zvonimir Ivisic. Auburn-Chad Baker-Mazara. Attendance: 9121

 1st
 2nd
 Total

 27
 33
 60

 33
 34
 67
 Score by periods Arkansas

Auburn

Last FG - AR 2nd-03:06, AU 2nd-01:53. Largest lead - AR by 4 1st-06:43, AU by 9 2nd-06:29. AR led for 07:20. AU led for 29:38. Game was tied for 03:02.

GAME 28	\checkmark		Texas ARKANSAS					86	
ESFILE	-	Feb. 2	6, 2025 • Fayettevil	le, Ark	. • B	ud W	alton	Arena	250

Texas 81 • 16-12,5-10 SEC

		Total	3-Ptr		Re	boun	ds							
Player		FG-FGA	FG-FGA	FT-FTA	Off	Def	Tot	PF	ΤР	Α	TO	Blk	Stl	Min
Kadin Shedrick	f	4-6	1-1	3-4	3	5	8	5	12	3	2	1	0	29
Arthur Kaluma	f	4-14	0-4	5-5	3	8	11	4	13	3	1	0	0	37
Jordan Pope	g	2-7	1-5	0-0	0	0	0	5	5	5	0	0	2	35
Tramon Mark	g	1-8	0-3	0-0	1	5	6	0	2	1	0	0	0	18
Tre Johnson	g	14-28	7-11	4-4	0	1	1	3	39	4	3	0	2	39
Julian Larry		0-0	0-0	0-0	0	2	2	1	0	0	1	0	0	10
Ze'rik Onyema		1-2	0-0	0-0	0	1	1	0	2	0	1	0	0	10
Devon Pryor		3-4	0-1	0-0	1	2	3	3	6	0	1	1	0	34
Jayson Kent		1-2	0-1	0-0	2	3	5	2	2	1	1	0	0	13
Team					0	2	2							
Totals		30-71	9-26	12-13	10	29	39	23	81	17	10	2	4	225
FG % 1st Half: 13-34 3FG % 1st Half: 2-11 FT % 1st Half: 2-2	18.2%	nd half: 5	5-10 50	.0% OT:	2-5		40.09	6	Game: Game: Game:	9-2	6	34.6%	5 F	Deadball Rebounds 1
	Kadin Shedrick Arthur Kaluma Jordan Pope Tramon Mark Tre Johnson Julian Larry Ze'rik Onyema Devon Pryor Jayson Kent Team Totals F6% 1st Half: 13-34 366 % 1st Half: 2-11	Kadin Shedrick f Arthur Kaluma f Jordan Pope g Tramon Mark g Tre Johnson g Julian Larry g Ze'rik Onyema pevon Pryor Jayson Kent Team Totals F6 % 1st Half: 13-34 38.2% 2 F6 % 1st Half: 2-11 18.2% 2 2	Player FG-FGA Kadin Shedrick f 4-6 Arthur Kaluma f 4-14 Jordan Pope g 2-7 Tramon Mark g 1-8 Tre Johnson g 14-28 Julian Larry 0-0 2e'rik Onyema 1-2 Devon Pryor 3-4 Jayson Kent 1-2 Team - - - Totals 30-71 38.2% 2ndhalf: 1 F6% 1st Half: 13-34 38.2% 2ndhalf: 2 -	Player FG-FGA FG-FGA FG-FGA Kadin Shedrick f 4-6 1-1 Arthur Kaluma f 4-14 0-4 Jordan Pope g 2-7 1-5 Tramon Mark g 1-8 0-3 Tre Johnson g 1-8 0-3 Julian Larry 0-0 0-0 2e'rik Onyema 1-2 0-0 Devon Pryor 3-4 0-1 1-2 0-1 1 Team 1-2 0-1 1 1 1 1 1 Jayson Kent 1-2 0-1 1	Player FG-FGA FG-FGA FG-FGA FT-FTA Kadin Shedrick f 4-6 1-1 3-4 Arthur Kaluma f 4-14 0-4 5-5 Jordan Pope g 2-7 1-5 0-0 Tramon Mark g 1-8 0-3 0-0 Tre Johnson g 14-28 7-11 4-4 Julian Larry 0-0 0-0 0-0 2e'rik Onyema 1-2 0-0 0-0 Devon Pryor 3-4 0-1 0-0 1-2 0-0 0-0 1-2 Totals 38.2% 2nd half: 12-27 44.4% 07: 350% 07:	Player FG-FGA FG-FGA FG-FGA FT-FA Off Kadin Shedrick f 4-6 1-1 3-4 3 Arthur Kaluma f 4-14 0-4 5-5 3 Jordan Pope g 2-7 1-5 0-0 0 Tramon Mark g 1-8 0-3 0-0 1 Tre Johnson g 14-28 7-11 4-4 0 Julian Larry 0-0 0-0 0-0 0 0 0 Devon Pryor 3-4 0-1 0-0 1 0 2 Team 1-2 0-1 0-0 2 1 0 2 Team 1-2 0-1 0-0 2 1 0 1 1 1 Jayson Kent 1-2 0-1 0-0 2 1 0 1 1 1 F6% Ist Half: 12-34 38.2% 2nd half: 12-27 44.4% 0T: 5-10 50.0% <td>Player FG-FGA FG-FGA FT-FTA Off Def Kadin Shedrick f 4-6 1-1 3-4 3 5 Arthur Kaluma f 4-14 0-4 5-5 3 8 Jordan Pope g 2-7 1-5 0-0 0 0 Tramon Mark g 14-28 7-11 4-4 0 1 Julian Larry 0-0 0-0 0-0 0 0 2 Ze'rik Onyema 1-2 0-0 0-0 0 1 2 Devon Pryor 3-4 0-71 0-0 2 3 Team 1-2 0-1 0-0 2 3 Totals 38.2% 2ndhaff: 12-27 44.4% 0 1 FG % Ist Half: 12-31 18.2% 2ndhaff: 5-10 500% 07: 2: 5</td> <td>Player FG-FGA FG-FGA FT-FTA Off Def Tot Kadin Shedrick f 4-6 1-1 3-4 3 5 8 Arthur Kaluma f 4-14 0-4 5-5 3 8 11 Jordan Pope g 2-7 1-5 0-0 0 0 0 Tramon Mark g 1-8 0-3 0-0 1 5 6 Tre Johnson g 14-28 7-11 4-4 0 1 1 Julian Larry 0-0 0-0 0-0 0 0 1 1 Devon Pryor 3-4 0-1 0-0 1 2 3 5 Team ream ream ream 0 2 3 5 Team 1-2 0-1 0-0 1 2 3 5 Team 1-2 0-1 0-0 2 3 5 7</td> <td>Player FG-FGA FG-FGA FT-FTA Off Def TOP Kadin Shedrick f 4-6 1-1 3-4 3 5 8 5 Arthur Kaluma f 4-6 1-1 3-4 3 5 8 5 Arthur Kaluma f 4-14 0-4 5-5 3 8 11 4 Jordan Pope g 2-7 1-5 0-0 0 0 0 5 Tramon Mark g 1-8 0-3 0-0 1 5 6 0 Tre Johnson g 14-28 7-11 4-4 0 1 1 3 Julian Larry 0-0 0-0 0-0 0 1 1 0 Devon Pryor 3-4 0-1 0-0 1 2 3 5 2 Team - 0-2 12 3 5 2 1 Devon Pryor <</td> <td>Player FG-FGA FG-FGA FT-FTA Off Def Tot PF TP Kadin Shedrick f 4-6 1-1 3-4 3 5 8 5 12 Arthur Kaluma f 4-14 0-4 5-5 3 8 11 4 13 Jordan Pope g 2-7 1-5 0-0 0 0 0 0 0 0 2 15 Tramon Mark g 14-28 7-11 4-4 0 1 1 3 39 Julian Larry 0-0 0-0 0-0 0 1 1 1 0 2 2 1 0 Devon Pryor 3-4 0-1 0-0 1 1 1 0 2 2 2 2 Devon Pryor 3-4 0-1 0-0 1 2 3 5 2 2 2 Team 1-2 0</td> <td>Player FG-FGA FG-FGA FT-FTA Off Def Tot PF TP A Kadin Shedrick f 4-6 1-1 3-4 3 5 8 5 12 3 Arthur Kaluma f 4-14 0-4 5-5 3 8 11 4 13 3 Jordan Pope g 2-7 1-5 0-0 0 0 0 5 5 5 Tramon Mark g 1-8 0-3 0-0 1 5 6 0 2 1 1 3 39 4 Julian Larry 0-0 0-0 0-0 0 0 1 1 1 3 39 4 Julian Larry 0-0 0-0 0-0 0 1 1 1 0 0 2 0 0 0 2 0 0 0 1 1 1 0 2 0 0<td>Player FG-FGA FG-FGA FT-FTA Off Def Tot PF TP A TO Kadin Shedrick f 4-6 1-1 3-4 3 5 8 5 12 3 2 Arthur Kaluma f 4-14 0-4 5-5 3 8 11 4 13 3 1 Jordan Pope g 2-7 1-5 0-0 0 0 0 5 5 0 0 15 6 0 2 1 0 0 1 1 3 39 4 3 3 3 3 3 3 1 1 0 0 0 0 0 0 0 0 0 1 1 3 39 4 3 3 3 1 1 0 0 1 1 0 0 1 1 1 0 0 1 1</td><td>Player FG-FGA FG-FGA FT-FTA Off Def Tot PF TP A TO Blk Kadin Shedrick f 4-6 1-1 3-4 3 5 8 5 12 3 2 1 Arthur Kaluma f 4-14 0-4 5-5 3 8 11 4 13 3 1 0 Jordan Pope g 2-7 1-5 0-0 0 0 5 5 2 1 0 Tramon Mark g 14-28 7-11 4-4 0 1 1 3 39 4 3 0 Julian Larry 0-0 0-0 0-0 0 1 1 3 39 4 3 0 Devon Pryor 3-4 0-1 0-0 0 1 1 2 3 5 2 2 1 1 0 Devon Pryor 3-4</td><td>Player FG-FGA FG-FGA FT-FTA Off Def Tot PF TP A TO Blk Stit Kadin Shedrick f 4-6 1-1 3-4 3 5 8 5 12 3 2 1 0 Arthur Kaluma f 4-14 0-4 5-5 3 8 11 4 13 3 0</td></td>	Player FG-FGA FG-FGA FT-FTA Off Def Kadin Shedrick f 4-6 1-1 3-4 3 5 Arthur Kaluma f 4-14 0-4 5-5 3 8 Jordan Pope g 2-7 1-5 0-0 0 0 Tramon Mark g 14-28 7-11 4-4 0 1 Julian Larry 0-0 0-0 0-0 0 0 2 Ze'rik Onyema 1-2 0-0 0-0 0 1 2 Devon Pryor 3-4 0-71 0-0 2 3 Team 1-2 0-1 0-0 2 3 Totals 38.2% 2ndhaff: 12-27 44.4% 0 1 FG % Ist Half: 12-31 18.2% 2ndhaff: 5-10 500% 07: 2: 5	Player FG-FGA FG-FGA FT-FTA Off Def Tot Kadin Shedrick f 4-6 1-1 3-4 3 5 8 Arthur Kaluma f 4-14 0-4 5-5 3 8 11 Jordan Pope g 2-7 1-5 0-0 0 0 0 Tramon Mark g 1-8 0-3 0-0 1 5 6 Tre Johnson g 14-28 7-11 4-4 0 1 1 Julian Larry 0-0 0-0 0-0 0 0 1 1 Devon Pryor 3-4 0-1 0-0 1 2 3 5 Team ream ream ream 0 2 3 5 Team 1-2 0-1 0-0 1 2 3 5 Team 1-2 0-1 0-0 2 3 5 7	Player FG-FGA FG-FGA FT-FTA Off Def TOP Kadin Shedrick f 4-6 1-1 3-4 3 5 8 5 Arthur Kaluma f 4-6 1-1 3-4 3 5 8 5 Arthur Kaluma f 4-14 0-4 5-5 3 8 11 4 Jordan Pope g 2-7 1-5 0-0 0 0 0 5 Tramon Mark g 1-8 0-3 0-0 1 5 6 0 Tre Johnson g 14-28 7-11 4-4 0 1 1 3 Julian Larry 0-0 0-0 0-0 0 1 1 0 Devon Pryor 3-4 0-1 0-0 1 2 3 5 2 Team - 0-2 12 3 5 2 1 Devon Pryor <	Player FG-FGA FG-FGA FT-FTA Off Def Tot PF TP Kadin Shedrick f 4-6 1-1 3-4 3 5 8 5 12 Arthur Kaluma f 4-14 0-4 5-5 3 8 11 4 13 Jordan Pope g 2-7 1-5 0-0 0 0 0 0 0 0 2 15 Tramon Mark g 14-28 7-11 4-4 0 1 1 3 39 Julian Larry 0-0 0-0 0-0 0 1 1 1 0 2 2 1 0 Devon Pryor 3-4 0-1 0-0 1 1 1 0 2 2 2 2 Devon Pryor 3-4 0-1 0-0 1 2 3 5 2 2 2 Team 1-2 0	Player FG-FGA FG-FGA FT-FTA Off Def Tot PF TP A Kadin Shedrick f 4-6 1-1 3-4 3 5 8 5 12 3 Arthur Kaluma f 4-14 0-4 5-5 3 8 11 4 13 3 Jordan Pope g 2-7 1-5 0-0 0 0 0 5 5 5 Tramon Mark g 1-8 0-3 0-0 1 5 6 0 2 1 1 3 39 4 Julian Larry 0-0 0-0 0-0 0 0 1 1 1 3 39 4 Julian Larry 0-0 0-0 0-0 0 1 1 1 0 0 2 0 0 0 2 0 0 0 1 1 1 0 2 0 0 <td>Player FG-FGA FG-FGA FT-FTA Off Def Tot PF TP A TO Kadin Shedrick f 4-6 1-1 3-4 3 5 8 5 12 3 2 Arthur Kaluma f 4-14 0-4 5-5 3 8 11 4 13 3 1 Jordan Pope g 2-7 1-5 0-0 0 0 0 5 5 0 0 15 6 0 2 1 0 0 1 1 3 39 4 3 3 3 3 3 3 1 1 0 0 0 0 0 0 0 0 0 1 1 3 39 4 3 3 3 1 1 0 0 1 1 0 0 1 1 1 0 0 1 1</td> <td>Player FG-FGA FG-FGA FT-FTA Off Def Tot PF TP A TO Blk Kadin Shedrick f 4-6 1-1 3-4 3 5 8 5 12 3 2 1 Arthur Kaluma f 4-14 0-4 5-5 3 8 11 4 13 3 1 0 Jordan Pope g 2-7 1-5 0-0 0 0 5 5 2 1 0 Tramon Mark g 14-28 7-11 4-4 0 1 1 3 39 4 3 0 Julian Larry 0-0 0-0 0-0 0 1 1 3 39 4 3 0 Devon Pryor 3-4 0-1 0-0 0 1 1 2 3 5 2 2 1 1 0 Devon Pryor 3-4</td> <td>Player FG-FGA FG-FGA FT-FTA Off Def Tot PF TP A TO Blk Stit Kadin Shedrick f 4-6 1-1 3-4 3 5 8 5 12 3 2 1 0 Arthur Kaluma f 4-14 0-4 5-5 3 8 11 4 13 3 0</td>	Player FG-FGA FG-FGA FT-FTA Off Def Tot PF TP A TO Kadin Shedrick f 4-6 1-1 3-4 3 5 8 5 12 3 2 Arthur Kaluma f 4-14 0-4 5-5 3 8 11 4 13 3 1 Jordan Pope g 2-7 1-5 0-0 0 0 0 5 5 0 0 15 6 0 2 1 0 0 1 1 3 39 4 3 3 3 3 3 3 1 1 0 0 0 0 0 0 0 0 0 1 1 3 39 4 3 3 3 1 1 0 0 1 1 0 0 1 1 1 0 0 1 1	Player FG-FGA FG-FGA FT-FTA Off Def Tot PF TP A TO Blk Kadin Shedrick f 4-6 1-1 3-4 3 5 8 5 12 3 2 1 Arthur Kaluma f 4-14 0-4 5-5 3 8 11 4 13 3 1 0 Jordan Pope g 2-7 1-5 0-0 0 0 5 5 2 1 0 Tramon Mark g 14-28 7-11 4-4 0 1 1 3 39 4 3 0 Julian Larry 0-0 0-0 0-0 0 1 1 3 39 4 3 0 Devon Pryor 3-4 0-1 0-0 0 1 1 2 3 5 2 2 1 1 0 Devon Pryor 3-4	Player FG-FGA FG-FGA FT-FTA Off Def Tot PF TP A TO Blk Stit Kadin Shedrick f 4-6 1-1 3-4 3 5 8 5 12 3 2 1 0 Arthur Kaluma f 4-14 0-4 5-5 3 8 11 4 13 3 0

Arkansas 86 • 17-11,6-9 SEC

			Total	3-Ptr		Re	boun	ds .							
## P	Player		FG-FGA	FG-FGA	FT-FTA	Off	Def	Tot	PF	TP	Α	TO	Blk	Stl	Min
04 T	revon Brazile	f	5-6	2-3	0-1	1	7	8	3	12	2	1	0	1	40
11 K	Carter Knox	f	3-6	1-2	5-6	0	2	2	2	12	2	1	0	0	40
44 Z	vonimir Ivisic	f	5-11	3-6	5-8	1	6	7	3	18	2	3	1	1	26
01 J	ohnell Davis	g	3-9	1-2	7-8	1	3	4	4	14	1	0	0	0	36
21 D	D.J. Wagner	g	5-14	2-4	4-6	0	2	2	0	16	5	5	0	2	39
09 Jo	onas Aidoo		3-5	0-0	2-2	0	4	4	2	8	2	1	1	2	23
24 B	Billy Richmond III		3-7	0-0	0-0	1	2	3	3	6	3	1	0	0	21
Т	Team					2	2	4							
Т	otals		27-58	9-17	23-31	6	28	34	17	86	17	12	2	6	225
3F	FG % 1st Half: 12-26 FG % 1st Half: 7-12	58.3% 2	nd half: 2	2-5 40.	3% OT: .0% OT:	4-4 0-0		100.09 0.09	6	Game: Game:	27-5 9-1	7	46.6% 52.9%	F	Deadball Rebounds
F	FT % 1st Half: 11-14	78.6% 2	nd half: 3	8-6 50.	.0% OT:	9-13	L	81.89	6	Game:	23-3	81	74.2%		4,3

Officials: James Breeding, Chuck Jones, Owen Shortt Technical fouls: Texas-TEAM. Arkansas-None.

Attendance: 19200

Score by periods	1st	2nd	OT	Total		In	Off	2nd	Fast	
Texas	30	39	12	81	Points	Paint	T/O	Chance	Break	Be
Arkansas	42	27	17	86	TX AR	38 32	10 12	8	7	-

Last FG - TX OT-00:07, AR OT-01:04. Largest lead - TX by 3 1st-19:43, AR by 14 2nd-10:15. TX led for 05:05. AR led for 38:50. Game was tied for 01:05.

Score tied - 4 times.	
Lead changed - 5 times.	

Bench

8 33

Off T/O 10 8

Score tied - 5 times. Lead changed - 11 times.

In Paint 40 30

Points AR AU

2nd Fast Chance Break 2 8 16 6



Arkansas 53 • 17-12,6-10 SEC

			Total	3-Ptr		Re	bound	ds							
	Player		FG-FGA	FG-FGA	FT-FTA	Off	Def	Tot	PF	TP	А	то	Blk	Stl	Min
04	Trevon Brazile	f	0-4	0-3	2-2	1	5	6	5	2	0	3	1	0	26
11	Karter Knox	f	2-6	1-3	6-6	0	0	0	2	11	5	1	0	2	35
44	Zvonimir Ivisic	f	2-8	1-5	1-3	1	4	5	2	6	0	2	4	1	24
01	Johnell Davis	g	3-9	1-5	0-2	0	2	2	2	7	0	1	0	2	31
21	D.J. Wagner	g	2-10	0-4	4-4	0	2	2	1	8	0	4	0	1	30
00	Jaden Karuletwa		0-0	0-0	0-0	0	0	0	0	0	0	0	0	0	2
09	Jonas Aidoo		3-8	0-1	4-6	4	6	10	4	10	1	0	0	2	27
24	Billy Richmond III		3-7	0-1	3-4	2	0	2	1	9	2	1	0	0	25
	Team					2	3	5				1			
	Totals		15-52	3-22	20-27	10	22	32	17	53	8	13	5	8	200
	FG % 1st Half: 3-24 3FG % 1st Half: 0-8					me: me:	15-52 3-22		8.8% 3.6%						Deadball Rebounds
	FT % 1st Half: 8-12						20-27		4.1%						4,1

South Carolina 72 • 12-17,2-14 SEC

		Total	3-Ptr		Re	bound	ds							
Player		FG-FGA	FG-FGA	FT-FTA	Off	Def	Tot	PF	ΤР	А	TO	Blk	Stl	Min
Nick Pringle	f	7-11	0-0	4-5	0	9	9	2	18	0	1	0	2	23
Collin Murray-Boyles	f	12-16	0-1	11-12	1	6	7	2	35	2	2	0	4	32
Jacobi Wright	g	0-2	0-1	0-0	0	0	0	2	0	4	0	0	1	33
Zachary Davis	g	0-4	0-1	1-2	2	8	10	1	1	5	4	0	0	30
Jamarii Thomas	g	1-8	1-4	0-0	0	1	1	3	3	1	2	0	0	23
Jordan Butler		3-5	2-4	1-2	0	1	1	4	9	0	0	1	0	18
Austin Herro		0-0	0-0	0-0	0	0	0	0	0	0	0	0	0	1
Morris Ugusuk		2-3	2-3	0-0	0	1	1	2	6	3	0	0	0	23
Arden Conyers		0-2	0-0	0-0	0	2	2	0	0	0	0	0	0	9
Cam Scott		0-0	0-0	0-0	0	0	0	1	0	0	2	0	0	2
Benjamin Bosmans-Ver		0-2	0-0	0-0	1	0	1	2	0	1	0	0	0	6
Team					1	2	3				1			
Totals		25-53	5-14	17-21	5	30	35	19	72	16	12	1	7	200
FG % 1st Half: 13-31 41.9% 3FG % 1st Half: 3-10 30.0% FT % 1st Half: 3-6 50.0%	21	nd half: 2	-4 50	.0% Ga	me:	5-14	3	5.7%						Deadball Rebounds 4
	Nick Pringle Collin Murray-Boyles Jacobi Wright Zachary Davis Jamarii Thomas Jordan Butler Austin Herro Morris Ugusuk Arden Conyers Cam Scott Benjamin Bosmans-Ver Team Totals FG % 1st Half: 13-31 41.9% 3FG % 1st Half: 3-10 30.0%	Nick Pringle f Collin Murray-Boyles f Jacobi Wright g Zachary Davis g Jamarii Thomas g Jordan Butler Austin Herro Morris Ugusuk Arden Conyers Cam Scott Benjamin Bosmans-Ver Team Totals FG % 1st Half: 13-31 41.9% 22 FG % 1st Half: 3-10 30.0% 2	Player FG-FGA Nick Pringle f 7.11 Collin Murray-Boyles f 12-16 Jacobi Wright g 0-2 Zachary Davis g 0-4 Jamarii Thomas g 1-8 Jordan Butler 3-5 3-5 Austin Herro 0-0 0 Morris Ugusuk 2-3 Arden Conyers Cam Scott 0-0 0 Benjamin Bosmans-Ver 0-2 2 Totals 25-53 7 FG % 1st Half: 13-31 41.9% 2nd half: 12 JG % 1st Half: 3-10 30.0% 2nd half: 12	Player FG-FGA FG-FGA FG-FGA Nick Pringle f 7-11 0-0 Collin Murray-Boyles f 12-16 0-1 Jacobi Wright g 0-4 0-1 Jacobi Wright g 0-4 0-1 Jachary Davis g 0-4 0-1 Jamarii Thomas g 1-8 1-4 Jordan Butler 3-5 2-4 Austin Herro 0-0 0-0 Morris Ugusuk 2-3 2-3 Arden Conyers 0-2 0-0 Cam Scott 0-0 0-0 Team - - Totals 25-53 5-14 FG % Ist Half: 13-31 41.9% 2nd half: 12-22 54	Player FG-FGA FG-FGA FG-FGA FT-FTA Nick Pringle f 7-11 0-0 4-5 Collin Murray-Boyles f 12-16 0-1 11-12 Jacobi Winght g 0-2 0-1 0-0 Zachary Davis g 0-4 0-0 0-0 Zachary Davis g 0-4 0-1 11-12 Jamari Thomas g 0-4 0-1 1-2 Jamari Thomas g 1-8 1-4 0-0 Jordan Butler 3-5 2-4 1-2 Austin Herro 0-0 0-0 0-0 Arden Conyers 0-2 0-0 0-0 Cam Scott 0-0 0-0 0-0 Team - - - Totals 25-53 5-14 17-21 FG % 1st Half: 13-31 41.9% 2n dhalf: 12-22 50.5%	Player FG-FGA FG-FGA FG-FGA FT-TA Off Nick Pringle f 7.11 0-0 4.5 0 Collin Murray-Boyles f 12.16 0-0 11.12 1 Jacobi Wight g 0-2 0-1 11.22 1 Jacobi Wight g 0-2 0-1 1.22 2 Jamari Thomas g 1.48 1.44 0-0 0 Jordan Butler -0.0 0.0 0.0 0.0 0.0 0.0 Morris Ugusuk 2.3 2.3 0.0 0 0 0 Cam Scott 0.0 0.0 0.0 0.0 0 0 0 Benjamin Bosmans-Ver 0.2 0-0 0.0 1 1 1 Totals 25-53 51.4 17.21 5 5 5 5 5 5 5 5 5 5 5 5 5 5 5 5	Player FG-FGA FG-FGA FT-FA Off Def Nick Pringle f 7.11 0-0 4.5 0 9 Collin Murray-Boyles f 12.16 0-1 11.12 1 6 Jacobi Winght g 0.2 0-1 11.22 2 8 Jachary Davis g 0.4 0-1 1.22 2 8 Jamari Thomas g 1.8 1.4 0-0 0 1 Jordan Butler 0.00 0.0 0.0 0 0 0 0 Morris Ugusuk 2.3 2.3 0-0 0 0 0 Arden Conyers 0.2 0-0 0-0 0 <t< td=""><td>Player FG-FGA FG-FGA FT-FA Off Def Tot Nick Pringle f 7.11 0-0 4.5 0 9 9 Collin Murray-Boyles f 12.16 0-1 11.12 1 6 7 Jacobi Wright g 0-2 0-1 11.12 2 8 10 Jachary Davis g 0-4 0-1 1.22 2 8 10 Jamari Thomas g 1.8 1.4 0-0 0 1 1 Jordan Butler 3-5 2.4 1.2 0 1 1 Austin Herro 0-0 0-0 <</td><td>Player FG-FGA FG-FGA FT-FTA Off Def Tot PF Nick Pringle f 7-11 0-0 4-5 0 9 9 2 Collin Murray-Boyles f 12-16 0-1 11-12 1 6 7 2 Jacobi Wright g 0-2 0-1 10-0 0 0 0 2 Zachary Davis g 0-4 0-1 1-22 2 8 10 1 Jamarii Thomas g 1-8 1-4 0-0 0 1 1 3 Jordan Butler 0-0 0</td><td>Player FG-FGA FG-FGA FT-FTA Off Def TN PF TP Nick Pringle f 7.11 0.0 4.5 0 9 9 2 18 Colin Murray-Boyles f 12-16 0-1 11-12 1 6 0 0 0 2 32 Jacobi Wright g 0-2 0-1 10-0 0 0 0 2 3 Jachary Davis g 0-2 0-1 1-2 2 8 10 1 1 Jamarii Thomas g 1-8 1-4 0-0 0 1 1 3 3 Jordan Butler 0-0 0-0 0</td><td>Player FG-FGA FG-FGA FT-FTA Off Def TO PF TP A Nick Pringle f 7.11 0.0 4.5 0 9 9 2 18 0 Collin Murray-Boyles f 7.21 0.0 4.5 0 9 9 2 18 0 Jacobi Wright g 0.2 0.1 10.0 0 0 0 2 0 4 Jachary Davis g 0.4 0.1 1.22 2 8 10 1 1 5 Jamarii Thomas g 1.8 1.4 0.0 0 1 1 3 3 1 Jordan Butler 0 <td< td=""><td>Player FG-FGA FG-FGA FT-FTA Off Def TO PF TP A TO Nick Pringle f 7-11 0-0 4-5 0 9 9 2 18 0 1 Colin Murray-Boyles f 7-11 0-0 4-5 0 9 9 2 18 0 1 Jacobi Wright g 0-2 0-1 10-0 0 0 0 2 0 4 0 Zachary Davis g 0-4 0-1 1-2 2 8 10 1 1 5 4 Jamarii Thomas g 1-8 1-4 0-0 0 1 1 4 9 0</td><td>Player FG-FGA FG-FGA FT-FTA Off Def TO PF T P T D N TO B/K Nick Pringle f 7-11 0-0 4.5 0 9 9 2 18 0 1 0 Colin Murray-Boyles f 7-11 0-0 4.5 0 9 9 2 18 0 1 0 0 2 2 0 2 0 2 0 4 0 0 0 0 2 0 4 0 0 0 0 1 1 5 4 0 Jamarii Thomas g 1-8 1-4 0-0 0 1 1 4 9 0 0 1 4 0 0 1 4 0 0 1 4 0 0 1 4 0 0 0 0 0 0 0</td><td>Player FG-FGA FG-FGA FT-FTA Off Def Tot PF TP A TO Blk Stit Nick Pringle f 7-11 0-0 4-5 0 9 9 2 18 0 1 0 2 Colin Murray-Boyles f 12-16 0-1 11-12 1 6 7 2 35 2 0 4 0 0 1 2 0 0 1 1 5 4 0 0 1 1 1 5 4 0 0 1 1 1 5 4 0 0 1 1 3 3 1 2 0<!--</td--></td></td<></td></t<>	Player FG-FGA FG-FGA FT-FA Off Def Tot Nick Pringle f 7.11 0-0 4.5 0 9 9 Collin Murray-Boyles f 12.16 0-1 11.12 1 6 7 Jacobi Wright g 0-2 0-1 11.12 2 8 10 Jachary Davis g 0-4 0-1 1.22 2 8 10 Jamari Thomas g 1.8 1.4 0-0 0 1 1 Jordan Butler 3-5 2.4 1.2 0 1 1 Austin Herro 0-0 0-0 <	Player FG-FGA FG-FGA FT-FTA Off Def Tot PF Nick Pringle f 7-11 0-0 4-5 0 9 9 2 Collin Murray-Boyles f 12-16 0-1 11-12 1 6 7 2 Jacobi Wright g 0-2 0-1 10-0 0 0 0 2 Zachary Davis g 0-4 0-1 1-22 2 8 10 1 Jamarii Thomas g 1-8 1-4 0-0 0 1 1 3 Jordan Butler 0-0 0	Player FG-FGA FG-FGA FT-FTA Off Def TN PF TP Nick Pringle f 7.11 0.0 4.5 0 9 9 2 18 Colin Murray-Boyles f 12-16 0-1 11-12 1 6 0 0 0 2 32 Jacobi Wright g 0-2 0-1 10-0 0 0 0 2 3 Jachary Davis g 0-2 0-1 1-2 2 8 10 1 1 Jamarii Thomas g 1-8 1-4 0-0 0 1 1 3 3 Jordan Butler 0-0 0-0 0	Player FG-FGA FG-FGA FT-FTA Off Def TO PF TP A Nick Pringle f 7.11 0.0 4.5 0 9 9 2 18 0 Collin Murray-Boyles f 7.21 0.0 4.5 0 9 9 2 18 0 Jacobi Wright g 0.2 0.1 10.0 0 0 0 2 0 4 Jachary Davis g 0.4 0.1 1.22 2 8 10 1 1 5 Jamarii Thomas g 1.8 1.4 0.0 0 1 1 3 3 1 Jordan Butler 0 <td< td=""><td>Player FG-FGA FG-FGA FT-FTA Off Def TO PF TP A TO Nick Pringle f 7-11 0-0 4-5 0 9 9 2 18 0 1 Colin Murray-Boyles f 7-11 0-0 4-5 0 9 9 2 18 0 1 Jacobi Wright g 0-2 0-1 10-0 0 0 0 2 0 4 0 Zachary Davis g 0-4 0-1 1-2 2 8 10 1 1 5 4 Jamarii Thomas g 1-8 1-4 0-0 0 1 1 4 9 0</td><td>Player FG-FGA FG-FGA FT-FTA Off Def TO PF T P T D N TO B/K Nick Pringle f 7-11 0-0 4.5 0 9 9 2 18 0 1 0 Colin Murray-Boyles f 7-11 0-0 4.5 0 9 9 2 18 0 1 0 0 2 2 0 2 0 2 0 4 0 0 0 0 2 0 4 0 0 0 0 1 1 5 4 0 Jamarii Thomas g 1-8 1-4 0-0 0 1 1 4 9 0 0 1 4 0 0 1 4 0 0 1 4 0 0 1 4 0 0 0 0 0 0 0</td><td>Player FG-FGA FG-FGA FT-FTA Off Def Tot PF TP A TO Blk Stit Nick Pringle f 7-11 0-0 4-5 0 9 9 2 18 0 1 0 2 Colin Murray-Boyles f 12-16 0-1 11-12 1 6 7 2 35 2 0 4 0 0 1 2 0 0 1 1 5 4 0 0 1 1 1 5 4 0 0 1 1 1 5 4 0 0 1 1 3 3 1 2 0<!--</td--></td></td<>	Player FG-FGA FG-FGA FT-FTA Off Def TO PF TP A TO Nick Pringle f 7-11 0-0 4-5 0 9 9 2 18 0 1 Colin Murray-Boyles f 7-11 0-0 4-5 0 9 9 2 18 0 1 Jacobi Wright g 0-2 0-1 10-0 0 0 0 2 0 4 0 Zachary Davis g 0-4 0-1 1-2 2 8 10 1 1 5 4 Jamarii Thomas g 1-8 1-4 0-0 0 1 1 4 9 0	Player FG-FGA FG-FGA FT-FTA Off Def TO PF T P T D N TO B/K Nick Pringle f 7-11 0-0 4.5 0 9 9 2 18 0 1 0 Colin Murray-Boyles f 7-11 0-0 4.5 0 9 9 2 18 0 1 0 0 2 2 0 2 0 2 0 4 0 0 0 0 2 0 4 0 0 0 0 1 1 5 4 0 Jamarii Thomas g 1-8 1-4 0-0 0 1 1 4 9 0 0 1 4 0 0 1 4 0 0 1 4 0 0 1 4 0 0 0 0 0 0 0	Player FG-FGA FG-FGA FT-FTA Off Def Tot PF TP A TO Blk Stit Nick Pringle f 7-11 0-0 4-5 0 9 9 2 18 0 1 0 2 Colin Murray-Boyles f 12-16 0-1 11-12 1 6 7 2 35 2 0 4 0 0 1 2 0 0 1 1 5 4 0 0 1 1 1 5 4 0 0 1 1 1 5 4 0 0 1 1 3 3 1 2 0 </td

Officials: Bharat Ramnanan, Vladimir Voyard-Tadal, Jeb Hartness Technical fouls: Arkansas-None. South Carolina-None. Attendance: 11754

Score by periods 1st 2nd Total		In	In Off	In Off 2nd	In Off 2nd Fast
Arkansas 14 39 53	Points				
South Carolina 32 40 72	AR SC				

Last FG - AR 2nd-00:09, SC 2nd-01:18. Largest lead - AR None, SC by 35 2nd-07:02. AR led for 00:00. SC led for 39:15. Game was tied for 00:45.

Score tied - 0 times. Lead changed - 0 times.



Arkansas 90 • 18-12,7-10 SEC

			Total	3-Ptr		Re	boun	ds							
##	Player		FG-FGA	FG-FGA	FT-FTA	Off	Def	Tot	PF	TP	Α	то	Blk	Stl	Min
04	Trevon Brazile		f 6-8	3-5	1-2	4	10	14	2	16	2	2	2	2	36
11	Karter Knox		f 4-9	0-3	2-2	2	3	5	4	10	2	1	2	1	27
44	Zvonimir Ivisic		f 6-11	1-5	1-1	1	4	5	3	14	1	1	2	1	25
01	Johnell Davis		7-18	2-5	5-7	0	4	4	1	21	2	3	1	0	39
21	D.J. Wagner	1	5-9	2-4	2-2	0	2	2	3	14	3	0	0	0	30
09	Jonas Aidoo		2-3	0-0	3-5	3	5	8	4	7	0	1	0	0	16
24	Billy Richmond III		3-7	0-2	2-3	0	2	2	0	8	2	7	1	2	27
	Team					2	0	2							
	Totals		33-65	8-24	16-22	12	30	42	17	90	12	15	8	6	200
	FG % 1st Half: 17-33 3FG % 1st Half: 3-10 FT % 1st Half: 6-8	30.0%	2nd half: 5	5-14 35	7% Ga	me:	33-65 8-24 16-22	1	50.8% 33.3% 72.7%						Deadball Rebounds 3

Vanderbilt 77 • 20-10,8-9 SEC

				Total	3-Ptr		Re	boun	ds							
##	Player			FG-FGA	FG-FGA	FT-FTA	Off	Def	Tot	PF	TP	Α	TO	Blk	Stl	Min
05	Tyler Nickel		f	5-8	4-7	2-2	1	2	3	2	16	0	1	0	2	30
99	Devin McGlockton		f	5-9	2-4	0-0	2	1	3	5	12	1	1	1	1	19
01	Jason Edwards		g	0-12	0-4	2-2	0	1	1	1	2	0	2	0	2	23
11	A.J. Hoggard		g	4-9	1-4	5-5	0	5	5	4	14	7	5	1	1	34
30	Chris Manon		g	2-4	0-0	5-6	0	3	3	4	9	1	1	1	3	18
02	MJ Collins			2-7	2-4	4-6	0	2	2	1	10	0	0	0	0	22
03	Tyler Tanner			3-5	1-1	0-0	1	3	4	2	7	3	3	0	1	19
22	Jaylen Carey			2-6	0-1	3-6	2	4	6	2	7	1	1	1	0	28
24	JaQualon "JQ" Robert			0-0	0-0	0-0	0	0	0	1	0	0	0	0	0	7
	Team						2	2	4							
	Totals			23-60	10-25	21-27	8	23	31	22	77	13	14	4	10	200
	FG % 1st Half: 10-35	28.6%	21	nd half: 13	-25 52	.0% Ga	me:	23-60	3	8.3%						Deadball
	3FG % 1st Half: 5-14	35.7%	21	nd half: 5	-11 45.	.5% Ga	me:	10-25	4	40.0%					1	Rebounds
	FT % 1st Half: 12-14	85.7%	21	nd half: 9	-13 69	2% Ga	me:	21-27	7	7.8%						5
066	iole: Todd Austin Courtney C		0.4	lochu												

Officials: Todd Austin,Courtney Green,Terry Oglesby Technical fouls: Arkansas-TEAM. Vanderbilt-None. Attendance: 8829

Attendance: 0025			
Score by periods	1st	2nd	Total
Arkansas	43	47	90
Vanderbilt	37	40	77

In Paint 48 26 Points AR VU

Last FG - AR 2nd-00:21, VU 2nd-00:47. Largest lead - AR by 17 2nd-12:04, VU by 9 1st-08:53. AR led for 22:38. VU led for 15:07. Game was tied for 02:15.

Score tied - 3 times. Lead changed - 1 time.

 Off
 2nd
 Fast

 T/O
 Chance
 Break
 Bench

 18
 19
 17
 15

 10
 10
 5
 24