2024-25 MEN'S BASKETBALL GAME NOTES

Thursday, March 13 | 12 p.m. CT | Bridgestone Arena (20,000)

	2024-25 SCI	HEDULE	
DATE	OPPONENT	TV TIME	(CT)/RESULT
Oct. 27	#24 Illinois (Ex.)	SEC Network	W, 91-74
Nov. 4	LONG ISLAND	SECN+	W, 90-60
Nov. 8	GRAMBLING ST.	SEC Network	W, 66-64
Nov. 12	SOUTH ALABAMA @	SECN+	W, 64-54
Nov. 16	vs. Colorado St. #	SECN+	W, 84-69
Nov. 21	ORAL ROBERTS	SECN+	W, 100-68
Nov. 28	vs. BYU %	FS1 W	, 96-85 (OT)
Nov. 29	vs. #12 Purdue %	FOX	L, 78-80
Dec. 3	at Louisville ^	ACC Network	W, 86-63
Dec. 7	LINDENWOOD	SECN+	W, 86-53
Dec. 14	vs. Southern Miss \sim	SECN+	W, 77-46
Dec. 17	SOUTHERN	SECN+	W, 74-61
Dec. 21	QUEENS	SECN+	W, 80-62
Dec. 28	at Memphis	ESPN2	L, 70-87
Jan. 4	GEORGIA *	SEC Network	W, 63-51
Jan. 8	at Arkansas *	ESPN2	W, 73-66
Jan. 11	LSU *	SEC Network	W, 77-65
Jan. 14	at #4 Alabama *	ESPNU	W, 74-64
Jan. 18	at #15 Mississippi St. *	ESPN2 L	, 81-84 (OT)
Jan. 22	#13 TEXAS A&M *	ESPN2	L, 62-63
Jan. 25	at #22 Missouri *	SEC Network	L, 75-83
Jan. 29	TEXAS *	ESPN2	W, 72-69
Feb. 1	#1 AUBURN *	ESPN	L, 82-92
Feb. 4	#14 KENTUCKY *	ESPN	W, 98-84
Feb. 8	at LSU *	SEC Network	W, 72-70
Feb. 12	at South Carolina *	SEC Network	W, 72-68
Feb. 15	#22 MISSISSIPPI ST. *	ESPN2	L, 71-81
Feb. 22	at Vanderbilt *	SEC Network	L, 72-77
Feb. 26	at #1 Auburn *	ESPN2	L, 76-106
Mar. 1	OKLAHOMA *	ESPN2	W, 87-84
Mar. 5	#4 TENNESSEE *	ESPN2	W, 78-76
<u>Mar. 8</u>	at #5 Florida *	SEC Network	L, 71-90
Mar. 13	vs. Arkansas (9) ^	SEC Network	12 p.m.

ALL TIMES CENTRAL

Home games in all caps | Rankings are highest of AP or Coaches * SEC contest

@ Throwback Game in the Tad Pad

in Southaven, Miss.

% Rady Children's Invitational (San Diego, Calif.)

- ^ SEC/ACC Challenge
- ~ in Biloxi, Miss.
- ^ SEC Tournament (Nashville, Tenn.)



OLE MISS REBELS (8)

Record: 21-10 (10-8 SEC) Head Coach: Chris Beard Career: 278-120 (13th Year) at Ole Miss: 41-22 (2nd Year)

VS.

ARKANSAS RAZORBACKS (9)

Record: 20-12 (8-10 SEC) Head Coach: John Calipari **Career:** 832-273 (33rd Year) at Arkansas: 20-12 (1st Year)

ON THE AIR



SEC NETWORK Play-By-Play: Dan Shulman Analyst: Jay Bilas

Reporter: Jess Sims





Online: OleMissSports.com

Play-by-Play: David Kellum Analyst: Marc Dukes

((SiriusXM))

SIRIUSXM

SiriusXM 106 or 190 SiriusXM App 960

STARTING FIVE

- Ole Miss and Arkansas have played multiple games in neutral-site locations, but have just matched up in the SEC Tournament once before in 2017, where the Razorbacks won in the second round.
- The Rebels are third in the nation in turnonvers per game by committing just 8.8 with a turnover margin of +5.5, fourth-best in the NCAA. They also force 14.3 per game, 38th-most in the nation.
- Ole Miss has seven players who have hit 1,000 points in their college careers: Murrell (1,738), Pedulla (1,699), Brakefield (1,451), Davis (1,446), Murray (1,317), Brown-Jones (1,129), and Barnes (1,079).
- Chris Beard holds one of the highest career winning percentages in college basketball, ranking 15th among active head coaches with 10 or more years of experience and 23rd overall at 69.8%.
- Guard Matthew Murrell continues to climb the career points leaderboard in the Ole Miss record book. Currently with 1,738 points, he ranks eighth in program history just behind Justin Reed at 1,785.



MALIK DIA

Forward • 6-9 • 250 • Junior Murfreesboro, Tenn. • Ensworth • Belmont

FD 214K1FK2



Guard • 6-1 • 195 • Senior

PTS	REB	AST	STL	FG%	FT%
10.4	5.6	0.8	0.5	.457	.649





Edmond, Olka. • Edmond Memorial • Virginia Tech

PTS	REB	AST	STL	FG%	FT%
15.1	3.6	3.7	1.8	.437	.820





IAYI FN MIIRRAY

U	JAILLIN MUNIKAI
ard • 5-11 •	165 • Senior

Putnam Science Academy • St. Peter's	
MATTHEW MURRELL	

10.4	2.2	3.5

3.5	1.4	.410	.811	





Memphis, Tenn. . IMG Academy

PTS	REB	AST	STL	FG%	FT%
10.9	3.5	2.0	1.8	.432	.800





DRE DAVIS

4.5

.691

QUICK FACTS

Name Ole Miss (The	e University of Mississippi)
Nickname	
Location	Oxford, Mississippi
Founded	November 6, 1848
Enrollment	24,710
School Colors Cardinal Red (PMS 1	86) & Navy Blue (PMS 2767)
Chancellor	Dr. Glenn Boyce
Faculty Representative	Dr. Ron Rychlak
Athletics Director	Keith Carter
Conference	
Stadium	The Pavilion at Ole Miss
Capacity	9,500
Head Coach	
Record at Ole Miss	41-22 (2nd season)
Career Record	278-120 (13th season)
2022-23 Record	20-12
SEC Record/Finish	7-11/10th
Postseason	
Letterwinners Returning/Lost	6/7
Starters Returning/Lost	
All-Time Record	1409-1406 (.501)

MEDIA SERVICES

CREDENTIALS

Please contact the Athletics Communications office for game credentials. Requests for credentials should be emailed to mgswartz@olemiss.edu, and will be limited to working members of the media. Please email Mike Swartz no less than 24 hours before tip-off for all requests. Credentials will be held at will call located at the media entrance on the Hill Drive side of The Pavilion at Ole Miss at parking level 1 (southwest corrner of The SIB Pavilion in the parking garage elevator lobby). Will call will open two hours before tipoff. Seating priority will be given to the media that cover Ole Miss basketball on a regular basis. Credentials are non-transferable and unauthorized use is strictly prohibited.

INTERVIEW POLICY

All interview requests - coaches and players - MUST be coordinated through Mike Swartz in the Athletics Communications office. During the week, head coach Chris Beard and Rebel student-athletes can be made available for interview before or after practice unless arranged otherwise. There will be no gameday player interviews until after the game.

POSTGAME INTERVIEWS

Chris Beard and select student-athletes will be brought into the media room approximately 10 minutes after the game. Visiting coach and player interviews will be coordinated through the visiting team's media relations contact.

MEDIA TIMEOUTS

Media timeouts (3:00) will occur in the following manner:

- The first deadball AT or UNDER 16:00, 12:00, 8:00 and 4:00 of each half; OR, if a timeout or officials' review is called within 30 seconds of those times
- First called timeout of the second half becomes a media timeout
 If there is a free throw situation, shots will be taken following the timeout
- per NCAA regulations

 Each team will have one full timeout (60 seconds) and three 30-second

Each team will have one full timeout (60 seconds) and three 30-second timeouts to call. The first called timeout of the SECOND HALF will be a media (full; 3:00) timeout. Three timeouts can be carried over to the second half, and each team receives one 30-second timeout for each extra period, in addition to any unused second half timeouts.

WORKING PRESS AREA

Credentialed media have a reserved seat in the media seating area, which is located in the southwest corner of SJB Pavilion on the concourse level.

The media workroom offers media a place to gather materials provided by the Ole Miss Athletics Communications staff, write and submit stories, transmit photographs and participate in postgame press conferences. The workroom is located in the southwest corner of the floor level through the vicinity team tunnel.

PARKING

Media parking for men's basketball is located in the garage or at the Ole Miss Track Complex. Visit OleMissGameday.com for a map and more information. Media members should request parking in advance. Media members that attend practices, press conferences and other on-campus events during the week should make arrangements with campus parking by visiting olemiss. edu/parking/media.html. Home game parking can be requested by emailing Mike Swartz (mgswartz@olemiss.edu) and should be sent no less than 24 hours prior to tipoff.

OLE MISS STYLE GUIDE

NAME
Ole Miss (preferred)
University of Mississippi
Mississippi









NUMERICAL ROSTER

#	NAME	POS.	HT./WT.	YREXP.	HOMETOWN / PREVIOUS SCHOOL
0	Malik Dia	F	6-9/250	JrTR	Murfreesboro, Tenn. / Ensworth / Belmont
1	Mikeal Brown-Jones	F	6-8/225	SrTR	North Philadelphia, Pa. / IMG Academy / UNC Greensboro
3	Sean Pedulla	G	6-1/195	SrTR	Edmond, Okla. / Edmond Memorial / Virginia Tech
4	Jaemyn Brakefield	F	6-8/225	Sr3L	Jackson, Miss. / Huntington Prep / Duke
5	Jaylen Murray	G	5-11/165	Sr1L	Bronx, N.Y. / Putnam Science Academy / Saint Peter's
6	Robert Cowherd	G	6-4/210	So1L	Grayson, Ga. / Southern California Academy
7	Davon Barnes	G	6-4/205	SrTR	Memphis, Tenn. / Collierville / Sam Houston
8	Eduardo Klafke	G	6-5/195	FrHS	Franca SP, Brazil / NBA Academy Latin America
10	John Bol	F	7-2/210	FrHS	Boma, South Sudan / Overtime Elite
11	Matthew Murrell	G	6-4/205	Sr4L	Memphis, Tenn. / IMG Academy
14	Dre Davis	G	6-6/215	SrTR	Indianapolis, Ind. / Lawrence Central / Seton Hall
21	Ja'Von Benson	F	6-7/220	SrTR	Columbia, S.C. / Ridge View / Hampton
22	Max Smith	G	6-1/175	SrHS	Austin, Texas / Anderson
31	Zach Day	G	6-5/185	FrHS	Midland, Texas / Midland Christian
55	Cam Brent	G	5-4/125	Sr1L	Jackson, Miss. / Jackson Prep

ALPHABETICAL ROSTER

#	NAME	POS.	HT.	YREXP.	HOMETOWN / PREVIOUS SCHOOL
7	Barnes, Davon	G	6-4/205	SrTR	Memphis, Tenn. / Collierville / Sam Houston
21	Benson, Ja'Von	F	6-7/220	SrTR	Columbia, S.C. / Ridge View / Hampton
10	Bol, John	F	7-2/210	FrHS	Boma, South Sudan / Overtime Elite
4	Brakefield, Jaemyn	F	6-8/225	Sr3L	Jackson, Miss. / Huntington Prep / Duke
55	Brent, Cam	G	5-4/125	Sr1L	Jackson, Miss. / Jackson Prep
1	Brown-Jones, Mikeal	F	6-8/225	SrTR	North Philadelphia, Pa. / IMG Academy / UNC Greensboro
6	Cowherd, Robert	G	6-4/210	So1L	Grayson, Ga. / Southern California Academy
14	Davis, Dre	G	6-6/215	SrTR	Indianapolis, Ind. / Lawrence Central / Seton Hall
31	Day, Zach	G	6-5/185	FrHS	Midland, Texas / Midland Christian
0	Dia, Malik	F	6-9/250	JrTR	Murfreesboro, Tenn. / Ensworth / Belmont
8	Klafke, Eduardo	G	6-5/195	FrHS	Franca SP, Brazil / NBA Academy Latin America
5	Murray, Jaylen	G	5-11/165	Sr1L	Bronx, N.Y. / Putnam Science Academy / Saint Peter's
11	Murrell, Matthew	G	6-4/205	Sr4L	Memphis, Tenn. / IMG Academy
3	Pedulla, Sean	G	6-1/195	SrTR	Edmond, Okla. / Edmond Memorial / Virginia Tech
22	Smith, Max	G	6-1/175	SrHS	Austin, Texas / Anderson

HEAD COACH

Chris Beard - Second Year (Texas, 1995) Record at Ole Miss: 41-22 (Second Year) Career Record: 278-120 (13th Year)

ASSISTANT COACHES

Wes Flanigan - Second Year (Auburn, 1997)
Al Pinkins - Second Year (NC State, 1998)
Reh Denouveld In Second Year (Western Michigan

Bob Donewald Jr. - Second Year (Western Michigan, 1993) Mark Adams - First Year (Texas Tech, 1979) Brian Burg - Second Year (Mount Mercy, 2003)

PRONUNCIATION GUIDE

DAVON Barnes	DAY-vin
JA'VON Benson	JA-von
John BOL	bohl
JAEMYN Brakefield	JAY-min
MIKEAL Brown-Jones	mi-KALE
Robert COWHERD	COW-herd
MALIK DIA	ma-LEEK DEE-uh
Eduardo KLAFKE	CLAF-key
Matthew MURRELL	murr-ELĹ
Sean PEDULLA	pe-D00-la

NICKNAMES

Jaylen Murray - Juju Murray

SUPPORT STAFF

Win Case - Special Assistant to the Head Coach John Reilly - Strength and Conditioning Coach Matthew Winsberg - Director of Video Operations Parker Eidson - Director of Basketball Operations John Raybon - Athletic Trainer

BY HOME STATE

DI HONE SIMIL	
Tennessee (3)	Barnes, Dia, Murrell
International (2)	Bol (South Sudan), Klafke (Brazil)
Mississippi (2)	Brakefield, Brent
Texas (2)	Day, Smith
Georgià (1)	Cowherd
Indiana (1)	Davis
New York (1)	Murray
Oklahoma (1)	Pedulla
Pennsylvania (1)	Brown-Jones
South Carolina (1)	Benson

BY CLASS

Seniors (10): Barnes, Benson, Brakefield, Brent, Brown-Jones, Davis, Murray, Murrell, Pedulla, Smith Juniors (1): Dia Sophomores (1): Cowherd Freshmen (3): Bol, Day, Klafke

RY HEIGHT

BY HEIGHT	
7-2 (1)	Во
6-9 (1)	Dia
6-8 (2)	Brakefield, Brown-Jones
6-7 (1)	Bensor
6-6 (1)	Davis
6-5 (2)	Day, Klafke
6-4 (3)	Barnes, Cowherd, Murrel
6-1 (2)	Pedulla, Smith
5-11 (1)	Murray
5-4 (1)	Bren



@olemissmbb





Ole Miss Men's Basketball



OleMissTix.com



0		MALIK DIA
F		6-9 250 PTS
1		10.4 Mikeal Br
	18	6-8 225 PTS
F		4.1 SEAN PEDI
3		6-1 195 PTS
G	- 10 m	15.1 Jaemyn Bi
4	(e)	6-8 225
F		PTS 11.2
5		JAYLEN MU 5-11 165
G		PTS 10.4
6		ROBERT CO 6-4 210
G		PTS 0.0
7		DAVON BA 6-4 205
G		PTS 5.0
8		EDUARDO I 6-5 195
G		PTS
10		JOHN BOL
F	清	7-2 210 PTS
11		1.1 MATTHEW
		6-4 205 PTS
G 14		10.9 DRE DAVIS
14	100	6-6 215 PTS
G		10.4 Ja'von Bei
21	120	6-7 220 PTS
F		1.2 MAX SMIT
22	2	6-1 175
G		PTS 0.0
31	90	ZACH DAY 6-5 185
F		PTS 0.0
55		CAM BREN 5-4 125
G		PTS 0.7
-		5.7

MALIK DIA			Pronunc	ciation: ma-LEI	EK DEE-u
		rfreesboro. Te		vorth Belmo	
PTS	REB	AST	\$	FG%	FT%
10.4	5.6	0.8	0.5	.457	.649
MIKEAL BE	NWN-INN	FS		Pronunciation	n: mi-KAL
			enn I IMG A	cademy UNC (Greenshord
PTS	REB	AST	S	FG%	FT%
4.1	1.6	0.4	0.3	.479	.759
SEAN PEDI		011		Pronunciation:	
		lmond. Okla.		Memorial Vir	
PTS	REB	AST	S	FG%	FT%
15.1	3.6	3.7	1.8	.437	.820
JAEMYN BI			1.0	Pronunciation	
			Huntington	n Prep Duke	۵
PTS	REB	AST	S	FG%	FT%
11.2	4.5	1.9	0.7	.506	.728
JAYLEN MU		113	0.7		kname: Juj
,,,,,		ronx N.Y.I.Pi	ıtnam Scien	ce Academy	,
PTS	REB	AST	S	FG%	FT%
10.4	2.2	3.5	1.4	.410	.811
ROBERT CO		5.5	1.7	Pronunciation:	
		raycon Ga I	Southern C	California Acad	
PTS	REB	AST	S	FG%	FT%
0.0	0.2	0.2	0.2	.000	.000
DAVON BA	0.2	0.2	0.2	Pronunciation	
		amphic Tenn	I Colliervill	le Sam Hous	
PTS	REB	AST	S	FG%	FT%
5.0	3.2	0.9	0.8	.369	.723
EDUARDO I		0.5	0.0	Pronunciation	
		anca CD Drazi	II NDA Ac	ademy Latin A	
PTS	REB	AST	S	FG%	FT%
1.5	1.0	0.5	0.5	.455	.545
JOHN BOL	1.0	0.5	0.5		iation: bol
	Er Do	ma, South Su	dan I Ovor		ation. Do
PTS	REB	AST	S	FG%	FT%
1.1	0.9	0.0	0.0	.667	.500
MATTHEW		0.0	0.0	Pronunciation	
		emphis, Tenn.	I IMG Acad		· mair EE
		AST	S IMG Acad	•	FT%
PTS 10.9	REB			FG%	
DRF DAVIS	3.5	2.0	1.8	.432	.800
J. 1. 2. 1. 1. 1. 1. 1. 1. 1. 1. 1. 1. 1. 1. 1.		diananalia Ind	ا ا ا مستمت	sa Cantral I C	Catan Hal
6-6 215		dianapolis, Ind			Seton Hal
PTS	REB	AST	\$	FG%	FT%
10.4	4.5	1.3	1.1	.458 Pronunciat	.691
JA'VON BEI		l	D: \ \		ion. JA-VO
		lumbia, S.C.			FT0/
PTS	REB	AST	\$	FG%	FT%
1.2	1.0	0.0	0.2	.500	.667
MAX SMIT					
		stin, Texas	Andercon		

REB

0.0

RFR

0.0

REB

0.5

AST

0.0

AST

0.0

AST

0.0

| Sr. | Jackson, Miss. | Jackson Prep

| Fr. | Midland, Texas | Midland Christian

0.0

0.0

0.0

LAST GAME: 9 pts., 8 reb., 17 min.

NOTES: Career-high 19 reb. vs #4 Ala. 1/14 ... Transfer from Belmont; 33 GP, 16.9 PPG, 5.8 RPG, 26 blk., 48.8 FG% ... All-MVC 3rd Team and All-MVC Newcomer Team ... Scored in double figures in 29/33 games at Belmont in 23-24 ... Spent freshman season at Vanderbilt.

LAST GAME: 2 pts., 2 reb., 13 min.

NOTES: Transfer from UNC Greensboro ... 23-24: 28 GP/GS, 18.9 PPG (2nd in SoCon), 7.5 RPG (6th in SoCon), 24 blk., All-SoCon First Team ... 22-23: 31 GP, 10.1 PPG, 4.4 RPG ... First two seasons at VCU; 21-22: 29 GP, 4.0 PPG, 2.6 RPG ... 20-21: 25 GP, 2.3 PPG.

LAST GAME: 22 pts., 7-13 FG, 3 reb., 1 ast., 1 stl., 29 min.

NOTES: Season-high 29 pts. vs #1 Aub. 2/1 ... Career-high 7 3PFGM vs. S. Ala. 11/12 ... Transfer from Va. Tech, 102 GP in 3 yrs. ... All-ACC 3rd Team 23-24 ... 16.4 PPG, 17.3 PPG in conference (8th in ACC), 148 ast. (3rd in ACC) ... Starting PG in 22-23 ... 2x All-ACC Academic.

LAST GAME: 9 pts., 3 reb., 1 stl., 18 min.

NOTES: Fourth year at Ole Miss ... 43rd member of 1K-pts. OM club end of last season, currently 21st (1,364) ... Career-best 28 pts. vs Florida last year ... Started all 32 games in 23-24: 12.9 PPG, 4.9 RPG, 2.4 APG ... SEC Comunity Service Team in '23 and '24.

LAST GAME: 12 pts., 1 reb., 4 ast., 4 stl., 31 min.

NOTES: Career-high 28 pts. vs BYU 11/28 ... Last year: 32 GS, 13.8 PPG, 4.0 APG (9th in SEC), 2.35 ast.-TO ratio (5th in SEC) ... 2+ 3PM in 21 gms last year ... Career-high 11 ast. vs MSU (t-10th most in OM history) ... Two seasons at Saint Peter's: 62 GP, 19.9 MPG, 8.9 PPG, 1.9 APG.

LAST GAME: 1 stl., 7 min.

NOTES: 10 GP last year before injury ended season ... Redshirted freshman year ... 4-star SG ... No. 29 SG nationally, No. 24 player from Calif. ... GA Region 4-AAAAAAA 1st-Team All-Region ... 2nd-Team All-State in GA ... 2022 McDonald's All-America nominee (West Region).

LAST GAME: 2 pts., 4 reb., 1 stl., 14 min.

NOTES: Tranfer from Sam Houston; 33 GS, 13.5 PPG, 3.5 RPG, 54 ast., 22 stl. ... All-CUSA 2nd Team ... S.H.'s leading scorer in Tad Pad game at Ole Miss last year ... First two seasons at Texas Southern ... 22-23: 33 GP, 31 GS, team-best 13.5 PPG, 44.1 FG%, 4.4 RPG.

LAST GAME: 2 pts., 1 reb., 1 ast., 1 stl., 14 min.

NOTES: Spent last spring with Ole Miss as early enrolee ... No. 120 player in nation and No. 7 combo guard (On3) ... Played U19 for Brazil National Team at age 17 ... Father, Rogerio Klfake, member of Brazil Olympic Team in 1996 and FIBA World Cup in 1994, 98, 2002.

LAST GAME: 1 pts., 4 reb., 9 min.

NOTES: 2024 McDonald's All-American ... Ranked 2nd-highest recruit in Ole Miss history (247Sports) ... Consensus four-star recruit (0n3, 247Sports, Rivals, ESPN) ... No. 54 nationally (0n3 & ESPN) ... 10.6 PPG, 9.9 RPG, 1.8 BPG as senior with Overtime Elite.

LAST GAME: 7 pts., 5 reb., 1 ast., 1 stl., 26 min.

NOTES: 5th year at 0M ... 1,731 career pts. (8th in 0M history) ... 4th in 0M history w/ 253 3PM ... All-time leader in 0M history in GP & MP ... All-SEC 2nd Tm. & NABC All-District 2nd Tm. in 23-24 ... 0M record and t-SEC record w/ 10 stls. 12/19/23 ... 11 career gms 5+ 3PM, 18 w/4+, 34 w/3+, 69 w/2+.

LAST GAME: 5 pts., 1 reb., 1 ast., 22 min.

NOTES: Transfer from Seton Hall ... 23-24: 37 GP, 36 GS, 15.0 PPG, 5.9 RPG, 1.3 BPG (5th in Big East) ... 4th in Big East FG% in conference games (51.5%) ... 2024 NIT All-Tourny Team ... 22-23: 9.6 PPG, 3.3 RPG ... 1st two years at Louisville, 50 GP, 7.4 PPG.

LAST GAME: DNP

NOTES: Transfer from Hampton ... 23-24: 32 GP, 15 GS, 15.2 MPG, 7.1 PPG, 5.3 RPG, 1.4 BPG (third in conference) ... Career-high seven blocks against Howard last year ... Previous three seasons with South Carolina: 15 GP ... No. 4 recruit out of S.C.

LAST GAME: DNF

 ${\bf NOTES:}$ Walk-on who graduated from Ole Miss last year ... At Anderson High School in Texas, averaged 24 points per game

LAST GAME: DNF

NOTES: Averaged 24 points, 7.5 rebounds, and 2.1 assists per game during senior season at Midland Christian in Texas ... Helped lead his team to a state championship.

LAST GAME: DNP

NOTES: First career FG made against LIU ... Saw action in 6 games last season, scoring first collegiate points in season finale ... Shortest men's basketball player in NCAA ... A member of the 2022-23 Ole Miss men's basketball team as a practice squad player.

OleMissSports.com 3

FT%

.000

FT%

.000

FG%

.000

FG%

.000

FG%

.250

HEAD COACH CHRIS BEARD

CAREER RECORD AS HEAD COACH (NCAA ALL DIVISIONS): 278-120 (.698 pct. / 13 seasons)

CAREER RECORD AS HEAD COACH (NCAA DIVISION I): 212-95 (.691 pct. / 10 seasons)

CAREER RECORD AS COLLEGIATE HEAD COACH (ALL NCAA DIVISIONS, NICAA):

322-138 (.700 pct. / 15 seasons)

COACHING HONORS

- 2015 Lone Star Conference Coach of the Year
- 2016 Sun Belt Conference Coach of the Year
- 2016 Sun Belt Conference Champion (regular season and tournament)
- 2018 Big 12 Coach of the Year
- 2019 AP National Coach of the Year
- 2019 Big 12 Coach of the Year
- 2019 Big 12 Regular Season Co-Champion
- 2019 NCAA Tournament Runner-Up

COACHING CAREER

Season	School	Position	Record/Postseason	
1995-96 Incarnate Word		Graduate Assistant	20-9	
1996-97	Abilene Christian	Assistant Coach	15-12	
1997-98	North Texas	Assistant Coach	5-21	
1998-99	North Texas	Assistant Coach	4-12	
1999-2000	Fort Scott CC	Head Coach	19-12/NJCAA Regional	
2000-01	Seminole State College	Head Coach	25-6	
2001-02	Texas Tech	Assistant Coach	23-9/NCAA Round of 64	
2002-03	Texas Tech	Assistant Coach	22-13/NIT Third Place	
2003-04	Texas Tech	Assistant Coach	23-11/NCAA Round of 32	
2004-05	Texas Tech	Assistant Coach	22-11/NCAA Sweet 16	
2005-06	Texas Tech	Assistant Coach	15-17	
2006-07	Texas Tech	Assistant Coach	21-13/NCAA Round of 64	
2007-08	Texas Tech	Assistant Coach	16-15	
2008-09	Texas Tech	Associate Head Coach	14-19	
2009-10	Texas Tech	Associate Head Coach	19-16/NIT Quarterfinals	
2010-11	Texas Tech	Associate Head Coach	13-19	
2011-12	S.C. Warriors (ABA)	Head Coach	29-2	
2012-13	McMurry	Head Coach	19-10/NCAA Central Regional	
2013-14	Angelo State	Head Coach	19-9	
2014-15	Angelo State	Head Coach	28-6/NCAA DII Sweet 16	
2015-16	Little Rock	Head Coach	30-5/NCAA Round of 32	
2016-17	Texas Tech	Head Coach	18-14	
2017-18	Texas Tech	Head Coach	27-10/NCAA Elite Eight	
2018-19	Texas Tech	Head Coach	31-7/NCAA Runner-Up	
2019-20	Texas Tech	Head Coach	18-13/no postseason(COVID)	
2020-21	Texas Tech	Head Coach	18-11/NCAA Round of 32	
2021-22	Texas	Head Coach	22-12/NCAA Round of 32	
2022-23	Texas	Head Coach	7-1	
2023-24	Ole Miss	Head Coach	20-12	
2024-25	Ole Miss	Head Coach	21-10	

EDUCATION: Bachelor's (1995) - University of Texas

FASTBREAK FACTS ON CHRIS BEARD

- Named the 23rd head men's basketball coach at Ole Miss on March 13, 2023
- Guided Ole Miss to 20 wins in first year, tying the program record with a 13-game win streak.
- Has led three different programs to the NCAA Tournament since 2016
- 2019 AP National Coach of the Year
- Guided Texas Tech to the 2019 National Championship Game
- Owns a 69.8% win-percentage as a head coach in the NCAA
- Has an all-time record of 11-5 at the NCAA Tournament, including a 5-0 record in opening round games
- A four-time conference coach of the year award winner
- 2018-19 Big 12 Regular Season Co-Champions
- Top-10 nationally ranked recruiting classes in 2022 (No. 8, Texas), 2020 (No. 7, Texas Tech), and 2018 (No. 8, Texas Tech), according to Rivals.com
- 2015-16 Sun Belt Regular Season and Tournament Champions at Little Rock
- Upset No. 5 seed Purdue in first round of the 2016 NCAA Tournament in double overtime with Little Rock
- Spent seven seasons as an assistant under Hall of Fame coach Bob Knight at Texas Tech
- · Has three daughters: Avery, Ella, and Margo

*Coach Beard's full bio can be found on OleMissSports.com







OLE MISS AT THE SEC TOURNAMENT

SEC TOURNA	AMENT, TEAM-	BY-TEAM (33-60)
Opponent	Record	Last Meeting
Alabama	2-6	2019 (2nd Rd, L)
Arkansas	0-1	2017 (2nd Rd, L)
Auburn	2-1	2012 (1st Rd, W)
Florida	3-4	2013 (Finals, W)
Georgia	2-9	2020 (1st Rd, L)
Georgia Tech	1-1	1939 (1st Rd, W)
Kentucky	0-15	2011 (2nd Rd, L)
LSU	3-6	2021 (2nd Rd, L)
Mississippi State	1-1	2014 (1st Rd, W)
Missouri	2-1	2022 (1st Rd, L)
Oklahoma	0-0	
South Carolina	6-5	2023 (1st Rd, W)
Tennessee	7-6	2023 (2nd Rd, L)
Texas	0-0	
Texas A&M	0-1	2024 (2nd Rd, L)
Vanderbilt	4-3	2013 (Semis, W)

SEC TOURNAMENT NOTES, ALL-TIME
Overall: 33-60 (62 tournaments since 1933) Titles: 2 (1981, 2013)
First Round: 12-24 Last Win: March 8, 2023, vs. South Carolina, 67-61
Second Round: 13-24 Last Win: March 11, 2021, vs. South Carolina, 76-59
Quarterfinals: 1-3 Last Win: March 15, 2013, vs. Missouri, 64-62
Semifinals: 5-6 Last Win: March 16, 2013, vs. Vanderbilt, 61-51
Championship Game: 2-3 Last Win: March 17, 2013, vs. Florida, 66-63

SERIES HISTORY VS. ARKANSAS

LAST 10 GAMES				
Date	Result	Location		
01-08-2025	W, 73-66	Fayetteville, Ark.		
01-24-24	W, 77-51	Oxford, Miss.		
01-21-23	L, 57-69	Fayetville, Ark.		
01-26-22	L, 54-64	Oxford, Miss.		
01-27-21	L, 59-74	Fayetville, Ark.		
01-11-20	L, 72-76	Oxford, Miss.		
03-02-19	L, 73-74	Fayetville, Ark.		
01-19-19	W, 84-67	Oxford, Miss.		
02-13-18	L, 64-75	Oxford, Miss.		
01-20-18	L, 93-97	Fayetville, Ark.		

SERIES NOTES

All-Time: Arkansas leads, 52-35 In Fayetteville: Arkansas leads, 23-12 In Oxford: Ole Miss leads, 21-9 Neutral Site: Arkansas leads, 20-2 Last 10: Arkansas leads, 7-3 In OT: Ole Miss leads, 2-1

rebounds, two assists, one block, two steals.

SERIES HISTORY VS. ARKANSAS

The Rebels and Razorbacks have met 87 times before on the court, with the Hogs owning the all-time series lead 52-35. They have played multiple games in neutral-site locations, as Arkansas leads that series 20-2, but have just matched up in the SEC Tournament once before in 2017, where the Razorbacks won in the second round. While trailing 7-3 over the past 10 matchups, Ole Miss came out on top of their two games under second-year head coach Chris Beard.

LAST MEETING: JANUARY 8, 2025 (W, 73-66, FAYETTEVILLE, ARK.)

- Trailing early on, Ole Miss was able to tie the game at 33 by the buzzer for halftime. They would jump out in front in the second half by scoring 40 to win by seven in Arkansas.
- Malik Dia (Ole Miss): 21 points, eight rebounds, one assist, one block.
- Adou Thiero (Arkansas): 17 points, nine

SCOUTING THE RAZORBACKS

Arkansas holds a record of 20-12 overall, having gone 8-10 during SEC play in the regular season to earn the ninth seed at the SEC Tournament. They recently defeated South Carolina in the first game of the first round, 72-68 on Wednesday. The Razorbacks picked up their eight SEC victories during the regular season over Georgia, No. 12 Kentucky, Texas twice, LSU, No. 15 Missouri, Vanderbilt, and No. 25 Mississippi State. They currently hold a NET Ranking of No. 39, and are projected to earn a bid to the 2025 NCAA Tournament as an 11 seed.

The team is led offensively by Kentucky transfer Adou Thiero, who averages a team-best 15.6 points and 6.0 rebounds per contest while shooting 54.8% from the floor, second-best percentage in the SEC. Their defensive efforts come by way of the block, as Zvonimir lvisic ranks second in the SEC in blocks with 63 and No. 21 in the NCAA with an average of 2.1 blocks per game.

As a team, the Razorbacks rank fifth in the country with an average of 5.7 blocks per game, helping lead to a field goal percentage defense of 41.9, 73rd in the NCAA.

The active leader in career wins, ninth in active career win-percentage, and 21st all-time in NCAA coaching victories, John Calipari is in his first season at the helm of Arkansas. The 33-year veteran began his coaching career by turning Massachusetts into a national powerhouse, including five straight NCAA Tournament berths, highlighted by an Elite Eight appearance in 1995 and a Final Four appearance in his final year in 1996. He then took over the job at Memphis in 2000 after a brief stint in the NBA, earning 30 or more wins in his final four seasons. He then moved on to Kentucky in 2009 where he reached the Final Four or better in four seasons, including an NCAA National Championship in 2012. Following 15 seasons in Lexington where he accumulated over 400 wins, Calipari took the job at Arkansas last April.

LUNARDI SAYS "DANCE"

The latest bracketology from ESPN's Joe Lunardi has Ole Miss as a seven seed in the West Region. They are projected to face 10-seed Utah State in Wichita, Kan., paired with two-seeded Texas Tech vs. 15th-seeded Omaha. Lunardi's latest projections has 13 teams from the SEC earning a ticket to the 2025 NCAA Tournament, a number that would be the most for a single conference all time.

BIG GAME HUNTING

On January 14, Ole Miss took down No. 4 Alabama on the road for their first-ever road win over an AP top-five team, and second win over the fourth-ranked AP team ever. Ole Miss followed that up later in the season, recently defending their home court on senior day with a win over No. 4 Tennessee on March 5. This marked the first time in program history that an Ole Miss team earned two top-five wins in the same season.

BY THE NUMBERS

• Overall. 21-10 • SEC Games 10-8 • Streak L1 • Overtime 1-1 • Home Overall (SEC). 13-3 (6-3) • Road Overall (SEC) 5-6 (4-5) • Neutral Games. 3-1 • vs. Ranked Opponents. 3-8
 Day Games
• Monday Games 1-0 • Tuesday Games 5-0 • Wednesday Games 4-2 • Thursday Games 2-0 • Friday Games 1-1 • Saturday Games 8-7 • Sunday Games 0-0
 Red Jerseys. Navy Jerseys. White Jerseys. White Throwback Jerseys. Powder Blue Jerseys. 3-3

REBELS RECORD WHEN..

 Leading at the half Tied at the half Behind at the half 7-9
• Scores 90 points or more
Out-rebounds opponent
• Shoots 50 percent or better 6-0 • Shoots between 40-49 percent 10-6 • Shoots under 40 percent 5-4
 Shoots 40 percent or better from 3-pt 7-1 Shoots between 30-39 percent from 3-pt 8-7 Shoots under 30 percent from 3-pt 6-2
 Shoots 70 percent or better from FT line 16-8 Shoots 60-69 percent from FT line 5-1 Shoots under 60 percent from FT line 0-1
 Opp. shoots 50 percent or better
 Opp. shoots 40 percent or better from 3-pt 3-4 Opp. shoots between 30-39% from 3-pt 8-4 Opp. shoots under 30 percent from 3-pt 10-2
Commits 15 turnovers or more 1-0 Commits less than 15 turnovers 20-10
• Forces 15 turnovers or more
Has less (or same) turnovers than opp 21-9 Has more turnovers than opponent 0-1

() Notes Para

BY THE NUMBERS (UNDER BEARD)

• Overall. 41-22 • SEC Games 17-19 • Streak L • Overtime 1- • Home Overall (SEC) 27-6 (11-7 • Road Overall (SEC) 9-12 (6-12 • Neutral Games 5-2 • vs. Ranked Opponents 3-19
 Day Games
 Monday Games Tuesday Games Wednesday Games Thursday Games Friday Games Saturday Games Sunday Games 2- Fiday Games Saturday Games 2-
 Red Jerseys Navy Jerseys White Jerseys White Throwback Jerseys Powder Blue Jerseys 4-5

REBELS' RECORD WHEN (UNDER BEARD)
 Leading at the half Tied at the half Behind at the half 10-18
• Scores 90 points or more
 Out-rebounds opponent
• Shoots 50 percent or better
 Shoots 40 percent or better from 3-pt19-3 Shoots between 30-39 percent from 3-pt13-10 Shoots under 30 percent from 3-pt9-9
Shoots 70 percent or better from FT line . 32-16 Shoots 60-69 percent from FT line 8-2 Shoots under 60 percent from FT line 1-4
 Opp. shoots 50 percent or better 4-8 Opp. shoots 40-49 percent
 Opp. shoots 40 percent or better from 3-pt8-11 Opp. shoots between 30-39% from 3-pt15-7 Opp. shoots under 30 percent from 3-pt18-4
• Commits 15 turnovers or more
• Forces 15 turnovers or more 17-6 • Forces less than 15 turnovers 24-16

• Has less (or same) turnovers than opp. . 33-16

• Has more turnovers than opponent 7-6

BATTLE TESTED

The regular season schedule for Ole Miss was one of the most difficult in the nation. As of March 12, their cumulative opposition's win percentage of 63.7 ranks as the fourth-highest in the nation, behind only Alabama, Auburn, and Kentucky. The Rebels have faced 11 ranked opponents this season and five top-five teams, both of which are the most in a single season in school history.

MAGIC NUMBER

With their win over Oklahoma on March 1, Ole Miss posted a 20-win campaign for the second year in a row, a feat last accomplished in the 2015-16 and 2016-17 seasons. While just the 19th 20-win season in program history, it's the 14th since the year 2000. This is the sixth time head coach **Chris Beard** has guided his team to 20 wins as a Division I head coach, and the seventh time as an NCAA head coach.

COMPARING THE TEAMS						
Statistic	Ole Miss	Arkansas				
Scoring Offense	77.6	76.5				
Scoring Defense	71.8	70.8				
Scoring Margin	+5.9	+5.7				
Field Goal Pct.	.443	.466				
Opp. Field Goal Pct.	.431	.418				
3-Point Pct.	.347	.333				
Opp. 3-Point Pct.	.329	.318				
Free Throw Pct.	.737	.737				
Rebounds Per Game	33.3	35.2				
Opp. Rebounds Per Game	37.7	34.6				
Rebound Margin	-4.5	+0.6				
Assists Per Game	14.6	14.5				
Turnovers Per Game	8.8	11.6				
Opp. Turnovers Per Game	14.3	12.4				
Turnover Margin	+5.5	+0.9				
Steals Per Game	8.6	7.6				
Blocks Per Game	4.0	5.7				

Now at 21 wins on the season, this is the 10th time the Ole Miss program has hit that mark, and the 13th time the Rebels have accumulated 10 conference victories.

AP FLOUR, SUGAR, SALT, BUTTER, AND WATER

Ole Miss has dominated the turnover battle this year, ranking fourth in the nation with a turnover margin of +5.5 while ranking third in college basketball in turnovers per game at 8.8. The Rebels are forcing an average of 14.3 turnovers per contest which ranks 38th in the NCAA. They lead the SEC in all three turnover metrics.

Ole Miss' assist-to-turnover ratio of 1.66 also ranks among the nation's best at seventh, led by **Jaylen Murray** with a season ratio of 2.79 (best in SEC, 19th in NCAA). They've been a force on the defensive end with an average of 8.6 steals per game (32nd in NCAA), paced by **Sean Pedulla**, who ranks among the best in the country in steals with 57.

The Rebels have efficiently turned their opponent's turnovers into offense, besting their foes in points-off-turnovers in 23 games, with a season total of 503 (16.2 per game) compared to their opposition's 303 (9.8 per game).

The team's turnovers per game average of 8.8 and assist-to-turnover ratio of 1.66 are both the best figures in a single season in school history.

PROGRAM BUILDER

With Ole Miss currently projected to reach the 2025 NCAA Tournament, head coach **Chris Beard** is set to guide his fourth program to the big dance during his career. He would join an elite group of active head coaches who have brought four or more schools to an NCAA Tournament: Steve Alford, Rick Barnes, Fran McCaffery, Rick Pitino, and Kelvin Sampson.

LET'S PLAY DEFENSE

A staple of success for head coach **Chris Beard** has always been his team's defensive play, and it's been evident on this year's Ole Miss roster to start the season. With a turnover margin of +5.5, the Rebels own the fourth-best average in all of college basketball, forcing 14.3 per game (No. 38 in the NCAA) while committing just 8.8 to rank third in the NCAA.

Ole Miss ranks among the top teams in the nation in steals per game at 8.6, the 32nd-best clip in college basketball, and blocks per game at 4.0 to rank 79th.

GIANT KILLE

Ole Miss is one of just four schools in the country that has taken down a top-10 opponent in football, men's basketball, and women's basketball, joined by Ohio State, Penn State, and Tennessee. On the gridiron, the Rebels took down No. 3 Georgia in a historic 28-10 win in early November in Oxford. Women's hoops picked up victories over No. 8 Kentucky 66-57 on February 10 and No. 7 LSU on March 2, while the men's basketball program toppled No. 4 Alabama in Tuscaloosa 74-64 in January and No. 4 Tennessee on March 5.



GΔ	ш	_	-	n	-	M	n

POINTS	20-PT GAMES
Pedulla - 12	Pedulla - 6
Dia - 6	Dia - 3
Murray - 5	Davis - 2
Brakefield - 4	Murray - 2
Davis - 3	Brakefield - 1
Murrell - 3	Murrell - 1
REBOUNDS	DOUBLE-DIGITS PTS
REBOUNDS Dia - 13	DOUBLE-DIGITS PTS Pedulla - 23
Dia - 13	Pedulla - 23
Dia - 13 Davis - 8	Pedulla - 23 Brakefield - 22
Dia - 13 Davis - 8 Brakefield - 6	Pedulla - 23 Brakefield - 22 Murray - 18
Dia - 13 Davis - 8 Brakefield - 6 Pedulla - 4	Pedulla - 23 Brakefield - 22 Murray - 18 Davis - 17

ASSISTS Murray - 14 Pedulla - 14

Brown-Jones - 2

Brakefield - 3 Murrell - 3 Barnes - 1 Davis - 1

DOUBLE-DOUBLES Brakefield - 1 Davis - 1

Dia - 1

DOUBLE-DIGIT REBS
Dia - 2
Barnes - 1

Brakefield - 1 Davis - 1

Barnes - 3 Brown-Jones - 3

DOUBLE-DIGIT ASTS Murray - 1

TEAM RANKINGS (NCAA TOP-100)

	NCAA	SEC	Category
Ole Miss	3	1	TO/Game (8.8)
Ole Miss	4	1	TO Margin (+5.5)
Ole Miss	7	2	AstTO Ratio (1.66)
Ole Miss	32	4	Steals/Game (8.6)
Ole Miss	38	1	TO Forced/Game (14.3)
Ole Miss	51	8	FT Made/Game (15.9)
Ole Miss	58	8	FT Att./Game (21.6)
Ole Miss	79	11	Blocks/Game (4.0)
Ole Miss	85	10	Scoring Offense (77.6)
Ole Miss	94	10	Scoring Margin (+6.0)

INDIVIDUAL RANKINGS (NCAA TOP-100)

	NCAA	SEC	Category
Murray	19	1	AstTO Ratio (2.79)
Pedulla	69	4	Steals (57)
Pedulla	71	4	Steals/Game (1.84)
Murrell	82	5	Steals/Game (1.78)

INDIVIDUAL RANKINGS (SEC TOP-10)

	Rank	Category
Murray	1	AstTO Ratio (2.79)
Pedulla	4	Steals/Game (1.84)
Murrell	5	Steals/Game (1.78)
Pedulla	5	Minutes/Game (33:02)
Pedulla	7	Ast./Game (3.74)
Pedulla	8	AstTO Ratio (2.00)
Pedulla	9	FG% (43.7)
Murray	9	Ast./Game (3.52)
Pedulla	9	3PFG Made/Game (2.48)

GAME-BY-GAME SPECIALTY STATS (OLE MISS/OPPONENT)								
Opponent	Date	Result	Paint	Off TO	2nd Chance	FB	Bench	
Long Island	11/4	W, 90-60	34/24	12/10	18/11	9/7	32/14	
Grambling State	11/8	W, 66-64	30/18	26/11	4/11	13/2	15/13	
South Alabama	11/12	W, 64-54	14/20	18/13	14/7	7/10	15/20	
Colorado State	11/16	W, 84-69	30/24	22/8	10/8	7/0	27/17	
Oral Roberts	11/21	W, 100-68	44/16	37/4	17/4	18/3	37/28	
BYU	11/28	W, 96-85 OT	40/26	23/13	12/17	12/7	14/34	
#12 Purdue	11/29	L, 78-80	20/28	11/14	12/8	4/10	32/2	
Louisville	12/3	W, 86-63	48/26	15/7	5/12	10/0	25/12	
Lindenwood	12/7	W, 86-53	38/18	12/10	13/16	6/2	33/24	
Southern Miss	12/14	W, 77-46	22/20	24/7	13/3	18/4	21/15	
Southern	12/17	W, 74-61	22/26	22/16	10/7	19/6	20/28	
Queens	12/21	W, 80-62	42/24	24/6	14/5	15/9	23/23	
Memphis	12/28	L, 70-87	30/38	8/12	10/13	11/21	25/17	
Georgia	1/4	W, 63-51	16/24	15/16	12/16	1/2	18/14	
Arkansas	1/8	W, 73-66	26/28	4/6	7/15	8/4	12/18	
LSU	1/11	W, 77-65	34/28	23/11	5/17	20/9	26/27	
#4 Alabama	1/14	W, 74-64	36/30	19/10	12/4	16/8	26/31	
#15 Mississippi St.		L, 81-84 OT	24/40	14/3	6/19	10/10	33/44	
#13 Texas A&M	1/22	L, 62-63	18/26	14/6	4/13	3/14	13/33	
#22 Missouri	1/25	L, 75-83	36/18	18/13	3/8	9/17	9/31	
Texas	1/29	W, 72-69	24/28	13/4	10/11	7/2	24/10	
#1 Auburn	2/1	L, 82-92	34/28	17/16	14/17	10/9	19/13	
#14 Kentucky	2/4	W, 98-84	30/38	9/0	2/6	8/13	18/20	
LSU	2/8	W, 72-70	28/30	9/4	13/15	8/7	13/14	
South Carolina	2/12	W, 72-68	32/32	5/6	8/7	13/5	19/9	
#22 Mississippi St.	2/15	L, 71-81	34/38	14/15	12/16	13/12	23/24	
Vanderbilt	2/22	L, 72-77	28/32	21/13	15/13	10/6	8/21	
#1 Auburn	2/26	L, 76-106	30/44	10/18	7/14	2/5	25/30	
Oklahoma	3/1	W, 87-84	36/32	16/16	9/8	13/12	23/34	
#4 Tennessee	3/5	W, 78-76	46/20	17/10	13/9	15/2	24/24	
#5 Florida	3/8	L, 71-90	22/32	11/5	11/19	16/9	16/20	
Totals		21-10	948/856	503/303	315/349	331/227	668/664	

GAME-BY-GAME LEAD/DEFICIT							
Opponent	Date	Result	Largest Lead	Largest Deficit	Time Led	Time Trailed	Time Tied
Long Island	11/4	W, 90-60	32 (2nd, 1:18)	3 (1st, 13:11)	33:12	1:11	5:37
Grambling State	11/8	W, 66-64	11 (2nd, 6:39)	12 (2nd, 17:25)	17:07	20:52	2:41
South Alabama	11/12	W, 64-54	14 (1st, 0:54)	2 (1st, 18:10)	35:49	1:19	3:32
Colorado State	11/16	W, 84-69	24 (1st, 2:28)		39:31	0:00	0:29
Oral Roberts	11/21	W, 100-68	37 (2nd, 5:03)	4 (1st, 18:31)	37:26	1:30	1:44
BYU	11/28	W, 96-85 OT	11 (OT, 0:28)	10 (1st, 6:11)	20:27	17:46	6:48
#12 Purdue	11/29	L, 78-80	7 (2nd, 5:19)	17 (1st, 5:59)	9:07	30:25	0:28
Louisville	12/3	W, 86-63	27 (2nd, 2:16)	2 (1st, 18:47)	38:29	0:18	1:13
Lindenwood	12/7	W, 86-53	35 (2nd, 0:42)	4 (1st, 7:38)	31:34	4:56	4:30
Southern Miss	12/14	W, 77-46	33 (2nd, 1:08)		39:27	0:00	0:33
Southern	12/17	W, 74-61	19 (2nd, 4:55)		39:41	0:00	0:19
Queens	12/21	W, 80-62	20 (2nd, 2:24)	2 (1st, 12:27)	35:48	2:25	1:47
Memphis	12/28	L, 70-87		19 (2nd, 1:30)	0:00	39:47	0:13
Georgia	1/4	W, 63-51	14 (2nd, 0:11)	4 (1st, 3:30)	31:04	5:35	3:21
Arkansas	1/8	W, 73-66	11 (2nd, 8:31)	9 (1st, 16:19)	19:09	18:05	2:46
LSU	1/11	W, 77-65	21 (2nd, 2:42)	8 (1st, 10:43)	25:16	9:20	5:30
#4 Alabama	1/14	W, 74-64	12 (2nd, 2:33)	5 (1st, 11:48)	18:28	17:58	3:34
#15 Mississippi		L, 81-84 OT	2 (1st OT, 3:52)	14 (1st, 13:14)	1:05	40:08	3:47
#13 Texas A&M	1/22	L, 62-63	11 (1st, 9:25)	1 (2nd, 0:13)	38:01	00:13	1:46
#22 Missouri	1/25	L, 75-83	8 (1st, 18:12)	12 (2nd, 5:24)	3:54	31:52	4:14
Texas	1/29	W, 72-69	5 (2nd, 5:02)	13 (1st, 5:43)	11:54	20:41	7:25
#1 Auburn	2/1	L, 82-92	4 (1st, 16:27)	10 (2nd, 0:08)	4:04	33:57	1:59
#14 Kentucky	2/4	W, 98-84	27 (2nd, 19:04)		39:44	0:00	0:16
LSU	2/8	W, 72-70	5 (1st, 13:48)	11 (2nd, 3:57)	4:43	30:11	5:06
South Carolina	2/12	W, 72-68	13 (1st, 5:30)	4 (2nd, 19:16)	34:22	3:04	2:34
#22 Mississippi St	. 2/15	L, 71-81	8 (1st, 14:40)	19 (2nd, 8:55)	14:58	24:02	2:00
Vanderbilt	2/22	L, 72-77	2 (2nd, 7:36)	19 (1st, 5:46)	3:30	35:37	0:53
#1 Auburn	2/26	L, 76-106		33 (2nd, 1:17)	0:00	39:10	0:50
Oklahoma	3/1	W, 87-84	11 (1st, 8:52)	2 (2nd, 1:12)	32:09	2:59	4:52
#4 Tennessee	3/5	W, 78-76	4 (2nd, 2:36)	9 (1st, 6:28)	5:05	28:05	6:50
#5 Florida	3/8	L, 71-90	2 (1st, 17:29)	22 (2nd, 3:07)	0:47	36:13	3:00

	AP TOP-25 • MARCH 10								
Rk	Team (1st)	Record	Pts	Prev					
1	Duke (52)	28-3	1516						
2	Houston (5)	27-4	1427	2 3 1 5 7					
2 3 4	Auburn (4)	27-4	1407	1					
4	Florida	27-4	1350	5					
5	Alabama	24-7	1211						
6	St. John's	27-4		6					
7	Michigan State	26-5		8					
8	Tennessee	25-6		4					
9	Texas Tech	24-7	1012	9					
10	Clemson	26-5		11					
11	Maryland	24-7	836	13					
12	Iowa State	23-8	792	10					
13	Louisville	25-6		14					
14	Texas A&M	22-9	647	22					
15	Kentucky	21-10	629	19					
16	Memphis	26-5	602	16					
17	BYU	23-8		23					
18	Wisconsin	23-8	575	12					
19	Saint Mary's	27-4	477	21					
20	Purdue	21-10		18					
21	Missouri	21-10		15					
22		22-9	171	17					
23	Oregon	23-8		NR					
24	Illinois	20-11		NR					
25	Marquette	22-9	127	20					

Others receiving votes: Drake 103, Arizona 82, UCLA 52, UC San Diego 39, UConn 38, Gonzaga 28, New Mexico 20, Creighton 18, Ole Miss 17, VCU 6, High Point 4, Kansas 3, Akron 2, McNeese St. 1, Xavier 1

USA TODAY COACHES TOP-25 • MARCH 10

Rk	Team, Record	Pts	1st	Prev
1	Duke, 28-3	770	26	2
2	Houston, 27-4	729	2	3
3	Auburn, 27-4	704	2	1
4	Florida, 27-4	688	1	5
5	St. John's, 27-4	618	0	6
6	Tennessee, 25-6	603	0	3 1 5 6 4 7
6	Michigan State, 26-5	603	0	7
8	Alabama, 24-7	588	0	8
9	Texas Tech, 24-7	539	0	9
10	Clemson, 26-5	466	0	11
11	Maryland, 24-7	424	0	14
12	Iowa State, 23-8	415	0	10
13	Louisville, 25-6	414	0	13
14	Wisconsin, 23-8	309	0	12
15	Saint Mary's, 27-4	286	0	17
16	Texas A&M, 22-9	281	0	21
17	Memphis, 26-5	278	0	16
18	BYU, 23-8	266	0	22
19	Kentucky, 21-10	205	0	24
20	Purdue, 21-10	195	0	18
21	Michigan, 22-9	114	0	15
22	Missouri, 21-10	95	0	19
23	Marquette, 22-9	80	0	20
24	Arizona, 20-11	73	0	23
25	Illinois, 20-11	55	0	NR

Others receiving votes: Oregon 48; New Mexico 41; Drake 39; Creighton 38; UC San Diego 32; UCLA 19; Gonzaga 18; VCU 13; UConn 9; Ole Miss 9; Kansas 6; Mississippi State 4; High Point 1;

I'LL TAKE THAT, PLEASE

Sean Pedulla has had a big impact for the Rebels on defense, forcing 57 steals for an average of 1.84 per game. The senior guard has collected a steal in 27 of 31 games during the 2024-25 season, grabbing multiple swipes in 16 games this year with a season-best of five against Oral Roberts. He currently ranks 71st in the NCAA in steals per game and 69th in total steals. The senior guard has also entered the top-10 for most in a single season in program history, currently tied for seventh with Stefan Moody.

Ole Miss - Single Season Steals

- 89, Gerald Glass (30 games, 1988-89)
 80, Myles Burns (33 games, 2022-23)
 73, Jason Smith (33 games, 1998-99)
 70, Gerald Glass (30 games, 1989-90)
 58, Murphy Holloway (36 games, 2012-13)
 Rod Barnes (29 games, 1987-88)
 57, Sean Pedulla (29 games, 2024-25)
 57, Stefan Moody (34 games, 2014-15)
- 9. 56, Devontae Shuler (33 games, 2018-19) 10. 55, Rahim Lockhart (33 games, 1999-2000)
 - 55, Ervin Garnes (27 games, 1993-94) 55, Eric Laird (28 games, 1983-84)

2024-25	OLE MISS POLL HIS	TORY
Date	AP	Coaches
Preseason	#24	#25
November 11	#25	RV
November 18	RV	RV
November 25	#23	#24
December 2	#23	#20
December 9	#19	#15
December 16	#17	#16
December 23	#16	#16
December 30	#24	#23
January 6	#23	#22
January 13	#21	#21
January 20	#16	#16
January 27	#23	#23
February 3	#25	RV
February 10	#19	#23
February 17	#24	RV
February 24	RV	RV
March 3	RV	RV
March 10	RV	RV

BEARD BALL - A TEAM FOR THE AGES

Currently playing the 115th season of Ole Miss basketball, this year's team has been setting numerous records, achieving countless firsts, and cementing themselves as one of the better teams in the long and storied history of the program. The 2024-25 team's 21 overall wins and 10 SEC victories are each tied for the eighth-most in school history.

Statistically, the Rebels defense has collected 268 steals this year, the fifth-most in a single season in school history. They've also connected on 260 three point shots, tied for the fifth-most made in a single season by an Ole Miss team. Their current assist-to-turnover ratio of 1.66 is by the far the best margin by an Ole Miss team all time, and their 8.8 turnovers per game is the lowest clip in program history.

Ole Miss has picked up two of the program's three all-time wins over an AP No. 4 team, with wins at No. 4 Alabama and vs. No. 4 Tennessee this season.

AWARD SEASON

As the 2024-25 campaign nears its finish, Ole Miss has begun to earn recognition across the country with award watchlists and finalists rolling in. Head Coach **Chris Beard** has recently been named a finalist for the Jim Phelan award (top head coach in Division I), and Skip Prosser Man of the Year award by CollegeInsider.com.

Senior guard **Sean Pedulla** was announced as a finalist for the 2025 Howell Trophy, given to the top men's college basketball player in the state of Mississippi, and was named a finalist by CollegeInsider.com for the Riley Wallace Transfer of the Year award. The senior guard was also recently named to the All-SEC Third Team by the conference.

SEC STANDINGS (THROUGH REGUL	AR SEASON)
School	SEC	Overall
#3/3 Auburn	15-3	27-4
#4/4 Florida	14-4	27-4
#5/8 Alabama	13-5	24-7
#8/6 Tennessee	12-6	25-6
#14/16 Texas A&M	11-7	22-9
#15/19 Kentucky	10-8	21-10
#21/22 Missouri	10-8	21-10
Ole Miss	10-8	21-10
Arkansas	8-10	19-12
Mississippi St.	8-10	20-11
Georgia	8-10	20-11
Vanderbilt	8-10	20-11
Texas	6-12	17-14
Oklahoma	6-12	19-12
LSU	3-15	14-17
South Carolina	2-16	12-19



I GOT ALL NUMBERS

The 2024-25 Ole Miss basketball roster boasts some serious career statistics. Seven players have scored over 1,000 points in their collegiate career, including **Matthew Murrell** (1,738), **Sean Pedulla** (1,699), **Jaemyn Brakefield** (1,451), **Dre Davis** (1,446), **Jaylen Murray** (1,317), **Mikeal Brown-Jones** (1,129), and **Davon Barnes** (1,079). The Rebels roster is one of five in the nation to feature seven players with over 1,000 career points (also Kansas, Kentucky, Minnesota, and Oklahoma State), and one of 32 programs to have two players with over 1,500 points. Entering the season, the team possessed 8,735 career points, 3,062 rebounds, 1,346 assists, 596 steals, and 327 blocks.

SPECIAL WEAPON OFF THE BENCH

A consistent starter over the past three seasons at Ole Miss, **Jaemyn Brakefield** has embraced a role off the bench this season and still been one of the best players on the court. With a season average of 11.2 points per game, Brakefield is tied for first in the conference with 21 double-digit-point games when coming off the bench.

WILDCAT-NIPPED

On Tuesday, February 4, the Rebels hosted No. 14 Kentucky on ESPN and showed out in primetime in front of the nation, picking up a program-building win over the Wildcats 98-84. The Rebels jumped out to a hot start, scoring 54 points in the first half, the most in the first 20 minutes of action since November of 2013. The team finished with 98 points, the most Ole Miss has ever scored against Kentucky since first playing them in 1925, led by a season-best 24 points from **Matthew Murrell** who made six shots makes from three.

The facilitators for the Rebels offense, points guards **Jaylen Murray** and **Sean Pedulla** combined for 18 assists, with Murray posting a double-double on 15 points and 10 dimes, while Pedulla's eight helpers were a season-high. As a team, Ole Miss posted 24 assists and just one turnover, the highest assist-to-turnover ratio in a single game by any team all year, and the highest in the NCAA since 2019. It was the fewest turnovers in an SEC game in the past 25 seasons, and was the first team over those 25 seasons to dish out more than 20 assists and turn the ball over fewer than two times against a ranked opponent. It was the second game head coach **Chris Beard** has coached where his team had just one turnover, after a game at Little Rock on March 1, 2016 where the Trojans had 20 assists and one turnover in an 89-80 win over Arkansas State.

"HIGH TIDE GUYS, HIGH TIDE"

On January 14, No. 21 Ole Miss traveled to Tuscaloosa to face No. 4 Alabama in Coleman Coliseum, coming out of a battle with a 74-64 victory. Holding the Tide to under 70 points for the first time in 54 games, the Rebels defense forced 21 turnovers with 14 steals. The win marked the first victory in 10 seasons in Tuscaloosa for Ole Miss, their fourth win ever over an AP top four team (no with five since defeating No. 4 Tennessee on March 5), and the first-ever road win over an AP top five team in school history.

DIA DE LOS MUERTOS

Junior forward **Malik Dia** was dead-on to begin SEC play for Ole Miss, scoring 19 or more in three of the first four conference games with an average of 9.0 rebounds per game during that stretch. Against No. 4 Alabama on January 14, he scored 23 points and grabbed 19 rebounds, becoming the first Rebel to score 20+ with 10+ rebounds since Sebastian Saiz in 2017, the first with 20+ points and 15+ rebounds against an AP-ranked team since Keith Carter against Temple in 1997, and was one board shy of being the first Rebel to score 20 with 20 rebounds since Walter Actwood in 1972.

"HURRY UP AND GET YOUR MUSCLE UP, WE OUT THE PLYOMETRIC"

Ole Miss jumped out to a hot start in conference action. In game one, the Rebels faced a Georgia team that entered their matchup 12th in the nation in field goal percentage at 50.7 and 12th in the country in rebound margin at +10.4. Ole Miss responded by holding the Bulldogs to just 29.3 percent from the floor, and out-rebounding Georgia, just the second time UGA had lost a battle on the boards this season. In game two at Arkansas, the Rebels faced another top team in shooting efficiency, as the Razorbacks entered with the ninth-best field goal percentage in the nation at 50.7. The Ole Miss defense held Arkansas to just 37.3 percent shooting, and once again out-rebounded a team entering with a positive rebound margin.

SUPERLATIVES

BIGGEST OLE MISS LEAD: 37, vs. Oral Roberts (11-21-24)

BIGGEST OLE MISS DEFICIT: 33, at No. 1 Auburn (2-26-25)

BIGGEST OLE MISS LEAD IN A LOSS: 11, vs. No. 13 Texas A&M (1-22-25)

BIGGEST OLE MISS DEFICIT IN A WIN: 12, vs. Grambling State (11-8-24)

BIGGEST OLE MISS HALFTIME LEAD: 23, vs. No. 14 Kentucky (2-4-25)

BIGGEST OLE MISS HALFTIME DEFICIT: 10, at No. 1 Auburn (2-26-25)

BEST OLE MISS 1ST HALF FG%: 65.2%, at South Carolina (2-12-25)

WORST OLE MISS 1ST HALF FG%: 30.8%, at No. 5 Florida (3-8-25)

BEST OLE MISS 2ND HALF FG%: 63.3%, at Louisville (12-3-24)

WORST OLE MISS 2ND HALF FG%: 26.7%, vs. South Alabama (11-12-24)

MOST POINTS BY OLE MISS IN 1ST HALF: 54, vs. No. 14 Kentucky (2-4-25)

FEWEST POINTS BY OLE MISS IN 1ST HALF: 25, vs. Grambling State (11-8-24)

MOST POINTS BY OPPONENT IN 1ST HALF: 50, at No. 1 Auburn (2-26-25)

FEWEST POINTS BY OPPONENT IN 1ST HALF: 26, 4x, MR: vs. No. 13 Texas A&M (1-22-25)

MOST POINTS BY OLE MISS IN 2ND HALF: 50, vs. Oral Roberts (11-21-24)

FEWEST POINTS BY OLE MISS IN 2ND HALF: 26, vs. South Alabama (11-12-24)

MOST POINTS BY OPPONENT IN 2ND HALF: 56, No. 1 Auburn (2-26-25)

FEWEST POINTS BY OPPONENT IN 2ND HALF: 18, Southern Miss (12-14-24)

BIGGEST HALFTIME LEAD BLOWN: 7, vs. No. 13 Texas A&M (01-22-25)

BIGGEST HALFTIME DEFICIT ERASED: 8, vs. Grambling State (11-8-24)

BIGGEST MARGIN OF VICTORY: 33, Lindenwood (12-7-24)

BIGGEST MARGIN OF DEFEAT: 30, at No. 1 Auburn (2-26-25)

The Rebels then held LSU to just 40.7 percent from the field and 22.6 percent from deep. Their defense forced 17 turnovers with 12 steals, as five players recorded two swipes. On the road again at No. 4 Alabama, Ole Miss faced the No. 1 scoring offense in the country at 91.1 points per game and the eighth-ranked offensive rebounding team. The Rebels' defense held the Tide to just 64 points, snapping a 53-game streak of 70+ for Alabama, contained them to just 4 offensive rebounds, and forced 21 turnovers in the road win.

During SEC action, Ole Miss leads all teams in turnover margin at +4.1 and rank second in assist-to-turnover ratio at 1.54.

MILESTONE AND RECORD WATCH

Jaemyn Brakefield

Ole Miss Career FT Made 299

Dre Davis

Career 3PFG Made 97 Career FT Made 297

Malik Dia

Career Rebounds 397

Jaylen Murray

Career 3PFG Made 193

OLE MISS CAREER RECORD BOOK

Points 1,738, Murrell (8th) 1,373, Brakefield (21st) FG Attempted 1,420, Murrell (8th) 254, Murrell (4th) Three-Point FG Made Three-Point FG Attempts 726, Murrell (3rd) Assist Average 3.75, Murray (7th) 3.74, Pedulla (8th) Career Steals 169, Murrell (6th) Career Games Played 148, Murrell (1st) 128, Brakefield (t10th) Career Minutes Played 4,290, Murrell (1st)

OLE MISS SINGLE SEASON RECORD BOOK

Individual

Steals 57, Pedulla (t7th)

Team

 Wins
 21 (t8th)

 SEC Wins
 10 (t8th)

 Single Season 3PFG Made
 260 (t5th)

 Single Season Steals
 268 (5th)

EYEING THE RECORD BOOK

Individual

Single Season 3PFG Made Pedulla, 77 (10th is 78)

Team

Single Season 3PFG Att. 750 (5th is 760)

SEASONED VETERANS

Featuring 10 seniors on the roster, Ole Miss returned the fourth-highest minutes-per-game figure among all "power-five" programs in the nation at 284.3, and the most in the SEC. In total, Ole Miss players have played in well over 1,000 career collegiate games with over 600 starts. The Rebels are one of 18 programs in the nation that feature five or more players in at least their fifth year of college basketball.

EASY TO HANDLE - A DIME BY THE DOZEN

Recording an assist-to-turnover ratio of 2.35 in his first season with Ole Miss, senior **Jaylen Murray** has taken his point guard play to an even higher level this year with 109 assists to just 39 turnovers. His season assist-to-turnover ratio of 2.79 leads the SEC and ranks 19th in the nation. During his time at Ole Miss, Murray is averaging 3.75 assists per game, the seventh-best career average in program history. Fellow guard **Sean Pedulla** has also been an elite facilitator for the Rebels, with his average of 3.74 assists per game ranking eighth for a career at Ole Miss.

Career Assists Average

1. 7.09, Sean Tuohy (830 assists, 117 games, 1979-82)

2. 4.89, Bob Mahoney (329 assists, 74 games, 1973-75)

3. 4.43, Rod Barnes (456 assists, 103 games, 1985-88)

4. 4.36, Dave Shepherd (218 assists, 50 games, 1974-75)

5. 3.96, Jarvis Summers (530 assists, 134 games, 2012-15) 6. 3.93, Chris Warren (452 assists, 115 games, 2008-11)

7. 3.75, Jaylen Murray (236 assists, 63 games, 2023-pres.)

8. 3.74, Sean Pedulla (116 assists, 31 games, 2024-pres.)

9. 3.60, Henry Jackson (378 assists, 105 games, 1976-79)

10. 3.53, Todd Abernethy (431 assists, 122 games, 2004-07)

"HE A FREE THROW"

Entering the game with Purdue on November 29, **Jaylen Murray** had not missed a shot from the charity stripe, and was one of six players in all of college basketball to remain perfect to begin the 2024-25 season. The Bronx native also connected on his first two free throws during the Purdue game to extend his consecutive made shots at 32 dating back to the 2023-24 season, tying Murray with Stefan Moody for the second-longest streak in school history, trailing only David Rhodes' 37 during 1972.

SETTLED IN

Success in year two under **Chris Beard** has been evident throughout his coaching career. At Angelo State, he jumped from 19 wins in year one (2013-14) to 28 in year two (2014-15) and reached the round of 16 at the NCAA Division II Tournament. He then increased his win total by nine in year two at Texas Tech (18 wins in 2016-17, 27 wins in 2017-18), leading the Red Raiders to the 2018 Elite Eight. Following his first campaign at Texas, Beard began the next season with convincing victories over No. 2 Gonzaga and No. 7 Creighton, earning a national ranking as high as No. 2 in the nation.

PROGRAM POINT PRESIDENTS

Seniors **Matthew Murrell** and **Jaemyn Brakefield** have each surpassed the 1,000-point mark during their careers here in Oxford, and continue to climb the program leaderboard. Here's a snapshot of where they lie among the career points list at Ole Miss:

6. Breein Tyree - 1,797 7. Justin Reed - 1,785

8. Matthew Murrell - 1,738

9. Keith Carter - 1,682

...

19. Jack Waters - 1,384 20. Tim Jumper - 1,375

21. Jaemyn Brakefield - 1,373

22. Devontae Shuler - 1,319

CHALLENGE ACCEPTED

Following an even seven-to-seven split in year one, this year's SEC/ACC Challenge was dominated by the Southeastern Conference 14-2, with Ole Miss playing it's part. Led by senior Dre Davis' season-high 20 points, the Rebels picked up a 23-point win at Louisville on Tuesday, December 3, 86-63. Ole Miss is 2-0 in two seasons of the event, winning each of their games handily following a 20-point win over NC State a year ago.

OLE MIS	SS IN WINS	/S. LOSSES	
Category	Wins	Losses	Diff.
Scoring	79.5	73.8	5.7
Scoring Defense	65.8	84.3	18.5
Scoring Margin	+13.7	-10.5	24.2
FG%	.457	.414	.043
3PT%	.357	.327	.030
FT%	.737	.738	.001
Opp. FG%	.409	.474	.065
Opp. 3PT%	.300	.384	.084
Rebounds	34.8	30.0	4.8
Reb. Margin	-0.5	-12.7	12.2
Assists	15.7	12.4	3.3
Steals	8.8	8.4	0.4
Blocks	4.3	3.4	0.9
Turnovers	8.0	10.4	2.4
Turnovers Forced	14.6	13.6	1.0



HOOP IN THE 'SIP

On November's signing day, Chris Beard and staff added two top recruits to Athletic Financial Aid Agreements in Tylis Jordan and Patton Pinkins. The pair gave Ole Miss a consensus top-25 recruiting class for 2025 on signing day, ranked No. 12 in the nation by Rivals, No. 16 by On3, and No. 25 by 247Sports. They were each recently named McDonald's All-American nominees on January 15, Jordan in the East and Pinkins in the West.

Tylis Jordan, PF, 6-9, 210, Wheeler, Louisville, Ga.

Jordan is a consensus top-100 recruit for the class of 2025, owning a national ranking as high as No. 28 in the country by On3 and Rivals. Listed as a power forward, the 6'9" Louisville, Ga. native is an incredibly skilled big man who can easily play with the ball in his hands. He has the ability to stretch the floor with his shooting and is able to knock down threes. One of the top-ranked players in his class in the always-talented state of Georgia, Jordan averaged a double-double last season at Shiloh as a junior with 21.3 points and 10.3 rebounds per game, and is currently playing his senior season at Wheeler.

Patton Pinkins, SG, 6-5, 170, Frenship, Wolfforth, Texas

Another top-100 recruit, Pinkins is ranked as high as No. 78 in his class nationally by Rivals. A 6'5" shooting guard from Wolfforth, Texas, he currently plays at Frenship High School, where he's described as an efficient player with a shooting percentage of over 60 percent from the field and over 40 percent from three. Pinkins, the son of current Ole Miss assistant coach Al Pinkins, possess a high basketball IQ with strong passing ability. His ability as an on-ball defender pairs well with his prowess at scoring the basketball at all three levels.

NETWORKING

The 2024-25 NET Rankings made their debut on Monday, December 2 and Ole Miss has since climbed their way to No. 27 in the nation. Since the ranking's first iteration at the conclusion of the 2018-19 season, their ranking of 13th on January 20 is the highest-ever NET Ranking for the Ole Miss program.

As of March 9, the entire SEC is ranked among the top 100, with 14 of the 16 programs sitting inside the top 50, seven in the top 25, and four in the top 10.

"I'M LIKE MAYONNAISE 'CAUSE I'M SMOOTH AND DANGEROUS TO LEAVE OPEN"

This year's roster possesses a mountain of shooting talent, notably from beyond the three-point arc. With well over 1,000 career three-pointers made among the 2024-25 roster, the Rebels look to light it up from deep on offense this season. Among the current members of the Ole Miss roster, they made a total of 410 shots from three during the 2023-24 season, a total that would have ranked third in all of college basketball last year.

2023-24 Made Three Pointers (30+)

Matthew Murrell: 78 Jaylen Murray: 72

Davon Barnes: 59 (at Sam Houston) Sean Pedulla: 53 (at Virginia Tech)

Malik Dia: 44 (at Belmont) Jaemyn Brakefield: 38 Dre Davis: 35 (at Seton Hall)

(PPONENT NET RATINGS	
Opponent	NET	Result
Long Island	282	W, 90-60
Grambling	326	W, 66-64
South Alabama	124	W, 64-54
Colorado St.	54	W, 84-69
Oral Roberts	333	W, 100-68
BYU	26	W, 96-85 OT
Purdue	14	L, 78-80
Louisville	23	W, 86-63
Lindenwood	314	W, 86-53
Southern Miss	299	W, 77-46
Southern	220	W, 74-61
Queens	202	W, 80-62
Memphis	49	L, 70-87
Georgia	31	W, 63-51
Arkansas	39	W, 73-66
LSU	86	W, 77-65
Alabama	6	W, 74-64
Mississippi St.	34	L, 81-84 OT
Texas A&M	17	L, 62-63
Missouri	20	L, 75-83
Texas	42	W, 72-69
Auburn	2	L, 82-92
Kentucky	12	W, 98-84
LSU	86	W, 72-70
South Carolina	88	W, 72-68
Mississippi St.	34	L, 81-71
Vanderbilt	43	L, 72-77
Auburn	2	L, 76-106
Oklahoma	47	W, 87-84
Tennessee	5	W, 78-76
Florida	4	L, 71-90

	OLE MISS NET RATING	
	NET	Record
Ole Miss	27	21-10

VALUED LEADERSHIP

The Ole Miss men's basketball coaching staff is one of the more experienced around the country, and is one of three staffs in the nation with five former Division-I or US professional head coaches. In his 14th year as a collegiate head coach, **Chris Beard** is joined on the court by former head coaches **Mark Adams** (25 years as head coach), **Win Case** (16 years as head coach), **Brian Burg** (three years as head coach), and **Wes Flanigan** (two years as head coach). Assistant coach **Bob Donewald Jr.** has 16 years of head coaching experience at the professional and national level, while assistant **AI Pinkins** has been an associate or assistant coach at six different NCAA Division-I programs, including four within the SEC. The Ole Miss coaching staff has experience at six other SEC programs: Auburn, Florida, LSU, Mississippi State, Tennessee, and Texas.

20-MINUTE LOCKDOWN

In the second half against Southern Miss on December 14, the Ole Miss defense held the Golden Eagles to just 18 points. It was the lowest point total for an opponent in any half since the Rebels held UNC Wilmington to 18 in the first half on December 12 during the 2020-21 season, and the fewest points surrendered in a game at 46 since holding Vanderbilt to the same amount on March 6, 2021.

IT STILL MEANS MORE

The gauntlet of the SEC got even tougher this season with the addition of Oklahoma and Texas to the conference for the 2024-25 academic year. With seven teams currently owning a spot in the national top-25 polls, the schedule for the Rebels has been littered with big games, especially at home in the SJB Pavilion. Between January 22 and February 4, Ole Miss hosted No. 10 Texas A&M, No. 1 Auburn, Texas, and No. 14 Kentucky. They closed out their home slate with No. 4 Tennessee on March 5.



MATTHEW MURRELL IN THE RECORD BOOKS

1. 2,328, John Stroud (110 games, 1977-80)

2. 2,078, Joe Harvell (114 games, 1990-93)

3. 2,021, Chris Warren (115 games, 2008-11) 4. 1,822, Carlos Clark (118 games, 1980-83)

5. 1,805, Elston Turner (113 games, 1978-81) 6. 1,797, Breein Tyree (130 games, 2017-20)

1,785, Justin Reed (122 games, 2001-04)

8. 1,738, Matthew Murrell (148 games, 2020-pres.) 9. 1,682, Keith Carter (117 games, 1996-99)

10. 1,629, Jarvis Summers (134 games, 2012-15)

Career Field Goals Attempted

1. 1,708, Joe Harvell (114 games, 1990-93)

1,695, John Stroud (110 games, 1977-80)

3. 1,563, Chris Warren (115 games, 2008-11

4. 1,495, Elston Turner (113 games, 1978-81)

5. 1,452, Joe Gibbon (86 games, 1954-57) 6. 1,434, Breein Tyree (130 games, 2017-20)

7. 1,425, Justin Reed (122 games, 2001-04)

8. 1,420, Matthew Murrell (148 games, 2020-pres.) 9. 1,411, Don Kessinger (70 games, 1962-64) 10. 1,321, Jack Waters (71 games, 1959-61)

Career Three-Point Field Goals Made

1. 334, Chris Warren (115 games, 2008-11)

2. 278, Aaron Harper (123 games, 2001-04) 3. 267, Marshall Henderson (66 games, 2013-14) 4. 254, Matthew Murrell (148 games, 2020-pres.)

5. 249, Keith Carter (117 games, 1996-99) 6. 214, Joe Harvell (114 games, 1990-93)

7. 207, Breein Tyree (130 games, 2017-20)

8. 181, Stefan Moody (65 games, 2014-16) 9. 178, Devontae Shuler (124 games, 2018-21)

10. 176, Terence Davis (121 games (2016-19)

Career Three-Point Field Goals Attempted

1. 900, Chris Warren (115 games, 2008-11

2. 771, Marshall Henderson (66 games, 2013-2014)

3. 726, Matthew Murrell (148 games, 2020-pres.)

4. 720, Aaron Harper (123 games, 2001-04)

5. 686, Keith Carter (117 games, 1996-99) 6. 581, Breein Tyree (130 games, 2017-20)

7. 528, Joe Harvell (114 games, 1990-93)

8. 523, Devontae Shuler (124 games, 2018-21)

9. 519, Terence Davis (121 games, 2016-19

10. 494, Stefan Moody (65 games, 2015-16)

Career Steals

1. 211, Jason Smith (118 games, 1995-99)

1. 21, Jason Harrison (132 games, 2009-13)
2. 194, Murphy Holloway (132 games, 2009-13)
3. 185, Devontae Shuler (124 games, 2018-21)
4. 179, Eric Laird (110 games, 1982-85)
5. 172, Jason Harrison (132 games, 1999-2002)
6. 169, Matthew Murrell (148 games, 2020-pres.)
7. 159, Gerald Gloss (60 games, 1989-90)

8. 163, Hatthew Huttlet (148 games, 20.7) 7. 159, Gerald Glass (60 games, 1989-90) 8. 157, Joe Ayers (112 games, 1984-87) 9. 155, Elston Turner (113 games, 1979-81) 10. 154, Rod Barnes (103 games, 1985-88)

Career Games Played 1. 148, Matthew Murrell (2020-pres.)

2. 135, Zach Graham (2008-1

134, Jarvis Summers (2012-15)

4. 132, Reginald Buckner (2010-13)

132, Murphy Holloway (2009-13) 132, Terrance Henry (2009-12)

132, Jason Harrison (1999-2002)

8. 130, Breein Tyree (2017-20)

129, Sebastian Saiz (2014-17 10. 128, Jaemyn Brakefield (2021-pres.)

128, Emmanuel Wade (2000-03)

Career Minutes Played

1. 4,290, Matthew Murrell (148 games, 2020-pres.)

4,109, Elston Turner (113 games, 1978-81)

3. 4,039, Sean Tuohy (117 games, 1979-82)

4. 4,028, Carlos Clark (118 games, 1980-83) 5. 3,955, John Stroud (110 games, 1977-90)

6. 3,832, Eric Laird (110 games, 1982-85)

7. 3,812, Chris Warren (115 games, 2008-11)

8. 3,719, Keith Carter (117 games, 1996-99)

9. 3,674, Murphy Holloway (132 games, 2009-13)

3,674, Joe Harvell (114 games, 1990-93)

THE BOYS ARE BACK IN TOWN

The Ole Miss roster features five returners from last season, including three starters. Last year's leading scorer Matthew Murrell (16.2 PPG, 78 3PM) is joined by fellow starters from 2023-24 in Jaemyn Brakefield (12.9 PPG, 4.9 RPG) and Jaylen Murray (13.8 PPG, 72 3PM). Guards Robert **Cowherd** (10 GP), and **Cam Brent** (6 GP) round out the group of returners.

TRANSFER TO THE 'SIP

This year's team features six players who transferred in from other college programs: **Davon Barnes**, Sam Houston (2023-24: 13.5 PPG, 3.5 RPG, 59 3PFGM, 54 ast.) **Ja'Von Benson**, Hampton (2023-24: 32 GP, 15 MPG, 46 blk., 7.2 PPG, 5.3 RPG) Mikeal Brown-Jones, UNC Greensboro (2023-24: 18.9 PPG, 7.5 RPG, 24 blk.)

Dre Davis, Seton Hall (2023-24: 15.0 PPG, 6.0 RPG, 60 ast., 34 stl., 49 blk.)

Malik Dia, Belmont (2023-24: 16.9 PPG, 5.9 RPG, 44 3PFGM, 27 stl., 26 blk.) Sean Pedulla, Virginia Tech (2023-24: 16.4 PPG, 4.3 RPG, 4.6 APG, 53 3PFGM, 37 stl.)

I AM AN OLE MISS REBEL

The Ole Miss roster has four first-year college players, in freshmen John Bol, Zach Day and Eduardo Klafke, as well as senior Max Smith. Bol, a 7'2" forward from Overtime Elite in Atlanta, was ranked as the second-highest recruit in program history according to 247Sports. The South Sudan native was a consensus four-star recruit, and was ranked as high as No. 38 in the nation by 247Sports and No. 40 by ESPN. Klafke is a 6'5" quard with great shooting and play-making ability. He trained with the prestigious NBA Academy Latin America, and spent all of last spring as an early-enrollee training with Ole Miss. Day joins the program from Midland, Texas where he averaged 24 points, 7.5 rebounds and 2.1 assists as a senior at Midland Christian. Smith joined the team as a senior Ole Miss student, previously playing at Anderson High School in Austin, Texas where he averaged 24 points per game.

RECORD BOOK WRECKER

Senior quard **Matthew Murrell** is in his fifth season with Ole Miss and continues to put his name up and down the program record book. The Memphis native currently ranks eighth in school history in career points with 1,738, fourth in three-point shots made (254), and third in three-point attempts (726). He also ranks eighth in field goal attempts at 1,420, and is sixth in career steals with 169.

I AM IRON MAN

A consistent member of the lineup for each of the past five seasons, Matthew Murrell recently became the program's all-time leader in games and minutes played. On January 22, Murrell passed Zach Graham at 135 games played for Ole Miss, and has since pushed his number to 148. At South Carolina on February 12, he surpassed Elston Turner for the most minutes played in a Rebel uniform, now with 4,290 minutes on the court for Ole Miss. Fellow long-time Rebel Jaemyn Brakefield has also entered the top-10 for career games played at Ole Miss, currently with 128 which ties him for 10th all-time with Emmanuel Wade.

THE BEARD ERA: YEAR ONE

The first season of Ole Miss Basketball under head coach Chris Beard was a good one, as the Rebels got off to one of the best starts in all of college basketball. Winning their first 13 games to begin the 2023-24 schedule, Ole Miss was one of three teams to remain undefeated through 13 competitions, and tied the program record for longest win streak. The team also broke the SJB Pavilion record for consecutive wins with 12, and broke the program record for total home-game attendance by over 11,000. The Rebels finished the campaign with a 20-win season for the 18th time in school history and the first since 2018-19. The team was led by returning guard **Matthew** Murrell in scoring at 16.2 points per game, and quard Allen Flanigan in rebounding at 6.1 per contest. Ole Miss finished the season with 184 blocked shots, the second-most in a single season in program history, just behind 185 set during the

2012-13 team.

DAVID AND GOLIATH

Measuring in at five feet and four inches tall, Ole Miss senior quard **Cam Brent** is currently the shortest student-athlete on any men's college basketball roster. Standing at seven feet two inches, freshman forward John Bol is tied for the 10th-tallest in all of college hoops. Brent and Bol's height differential of 10 inches is the largest in the NCAA.

REBELS IN	NCAA CAREER /	ACTIVE LE	ADERS (T	OP-100)
Name	Categ.	Value	D-I	All Div
Murrell	3P FGA	726	41	
Murrell	3P FGM	254	49	98
Murrell	FGA	1,420	49	
Pedulla	AstTO Ratio	1.67	49	
Murrell	Points	1,738	55	113
Pedulla	Assists	441	57	93
Pedulla	Points	1,699	63	135
Murrell	Steals	169	76	159
Pedulla	3P FGM	231	75	156
Brakefield	Games Played	150	92	100



	GAME-BY-GAME STARTING LINEUPS								
Opponent	Date	Result	G	G	G	G/F	F/C	Lineup	Record
Long Island	11-04	W, 90-60	Murray	Pedulla	Murrell	Davis	Dia	#1	1-0
Grambling State	11-08	W, 66-64	Murray	Pedulla	Murrell	Davis	Dia	#1	2-0
South Alabama	11-12	W, 64-54	Murray	Pedulla	Barnes	Davis	Dia	#2	1-0
Colorado State	11-16	W, 84-69	Murray	Pedulla	Murrell	Davis	Dia	#1	3-0
Oral Roberts	11-21	W, 100-68	Murray	Pedulla	Murrell	Brown-Jones	Dia	#3	1-0
BYU	11-28	W, 96-85 OT	Murray	Pedulla	Murrell	Davis	Dia	#1	4-0
No. 12 Purdue	11-29	L, 78-80	Murray	Pedulla	Murrell	Davis	Dia	#1	4-1
Louisville	12-03	W, 86-63	Murray	Pedulla	Murrell	Davis	Dia	#1	5-1
Lindenwood	12-07	W, 86-53	Murray	Pedulla	Barnes	Davis	Dia	#2	2-0
Southern Miss	12-14	W, 77-46	Murray	Pedulla	Barnes	Davis	Dia	#2	3-0
Southern	12-17	W, 74-61	Murray	Pedulla	Barnes	Davis	Dia	#2	4-0
Queens	12-21	W, 80-62	Murray	Pedulla	Barnes	Davis	Dia	#2	5-0
Memphis	12-38	L, 70-87	Murray	Pedulla	Murrell	Davis	Dia	#1	5-2
Georgia	1-4	W, 63-51	Pedulla	Murrell	Barnes	Davis	Dia	#4	1-0
Arkansas	1-8	W, 73-66	Pedulla	Murrell	Barnes	Davis	Dia	#4	2-0
LSU	1/11	W, 77-65	Pedulla	Murrell	Barnes	Davis	Dia	#4	3-0
No. 4 Alabama	1/14	W, 74-64	Pedulla	Murrell	Barnes	Davis	Dia	#4	4-0
No. 15 Mississippi St.	1/18	L, 81-84 OT	Pedulla	Murrell	Barnes	Davis	Dia	#4	4-1
No. 13 Texas A&M	1/22	L, 62-63	Murray	Pedulla	Murrell	Davis	Dia	#1	5-3
No. 22 Missouri	1/25	L, 75-83	Murray	Pedulla	Murrell	Brakefield	Dia	#5	0-1
Texas	1/29	W, 72-69	Murray	Pedulla	Murrell	Davis	Dia	#1	6-3
No. 1 Auburn	2/1	L, 82-92	Murray	Pedulla	Murrell	Davis	Dia	#1	6-4
No. 14 Kentucky	2/4	W, 98-84	Murray	Pedulla	Murrell	Davis	Dia	#1	7-4
LSU	2/8	W, 72-70	Murray	Pedulla	Murrell	Davis	Dia	#1	8-4
South Carolina	2/12	W, 72-68	Murray	Pedulla	Murrell	Davis	Dia	#1	9-4
No. 22 Mississippi Stat	e 2/15	L, 71-81	Murray	Pedulla	Murrell	Davis	Dia	#1	9-5
Vanderbilt	2/22	L, 72-77	Murray	Pedulla	Murrell	Davis	Dia	#1	9-6
No. 1 Auburn	2/26	L, 76-106	Murray	Pedulla	Murrell	Davis	Dia	#1	9-7
Oklahoma	3/1	W, 87-84	Murray	Pedulla	Murrell	Davis	Dia	#1	10-7
No. 4 Tennessee	3/5	W, 78-76	Murray	Pedulla	Murrell	Davis	Dia	#1	11-7
No. 5 Florida	3/8	L, 71-90	Murray	Pedulla	Murrell	Davis	Dia	#1	11-8

	F	REBEL STARTING/GA	MES PLAYED HISTORY		
	<u>Career Starts</u>			CAREER GAMES PLAYED	
Name	Season	Career	Name	Season	Career
Davon Barnes	10	75	Davon Barnes	31	114
Ja'Von Benson	0	15	Ja'Von Benson	9	56
John Bol	0	0	John Bol	17	17
Jaemyn Brakefield	1	91	Jaemyn Brakefield	31	150
Cam Brent	0	0	Cam Brent	7	13
Mikeal Brown-Jones	1	34	Mikeal Brown-Jones	28	141
Robert Cowherd	0	0	Robert Cowherd	10	20
Zach Day	0	0	Zach Day	0	0
Dre Davis	29	106	Dre Davis	29	139
Malik Dia	31	55	Malik Dia	31	84
Eduardo Klafke	0	0	Eduardo Klafke	31	31
Jaylen Murray	26	72	Jaylen Murray	31	125
Matthew Murrell	26	114	Matthew Murrell	27	148
Sean Pedulla	31	97	Sean Pedulla	31	133
Max Smith	0	0	Max Smith	0	0



OVERALL STATS

Game Records

Record	Overall	Home	Away	Neutral
ALL GAMES	21-10	13-3	5-6	3-1
CONFERENCE	10-8	6-3	4-5	0-0
NON-CONFERENCE	11-2	7-0	1-1	3-1

Score by Periods

Team	1st	2nd	ОТ	тот
Ole Miss	1129	1252	26	2407
Opponents	1085	1122	18	2225

Team Box Score

	III BOX SCOTE				Tota		3-Poi	nt	F-Thr	ow		Reb	ounds									
No.	Player	GP-GS	MIN	AVG	FG-FGA		3FG-3FGA	,	FT-FTA	FT%	OFF	DEF	TOT	AVG	PF	DQ	Α	то	BLK	STL	PTS	AVG
3	PEDULLA, Sean	31-31	1023:57	33.0	155-355	.437	77-189	.407	82-100	.820	15	96	111	3.6	82	0	116	58	6	57	469	15.1
4	BRAKEFIELD, Jaemyn	31-1	711:57	23.0	118-233	.506	21-65	.323	91-125	.728	45	93	138	4.5	63	2	58	36	9	22	348	11.2
11	MURRELL, Matthew	27-26	806:36	29.9	101-234	.432	36-112	.321	56-70	.800	17	77	94	3.5	48	0	53	18	5	48	294	10.9
14	DAVIS, Dre	29-29	752:06	25.9	108-236	.458	21-65	.323	65-94	.691	48	83	131	4.5	84	4	37	34	30	31	302	10.4
5	MURRAY, Jaylen	31-26	947:29	30.6	112-273	.410	55-144	.382	43-53	.811	2	65	67	2.2	54	0	109	39	7	42	322	10.4
0	DIA, Malik	31-31	617:35	19.9	117-256	.457	24-74	.324	63-97	.649	41	132	173	5.6	67	0	24	23	29	17	321	10.4
7	BARNES, Davon	31-10	628:13	20.3	55-149	.369	11-61	.180	34-47	.723	26	72	98	3.2	56	0	28	16	9	24	155	5.0
1	BROWN-JONES, Mikeal	28-1	281:44	10.1	34-71	.479	2-11	.182	44-58	.759	17	29	46	1.6	53	1	11	17	15	9	114	4.1
8	KLAFKE, Eduardo	31-0	330:04	10.6	15-33	.455	12-24	.500	6-11	.545	8	24	32	1.0	33	0	15	11	7	14	48	1.5
21	BENSON, Ja'Von	9-0	28:52	3.2	3-6	.500	1-1	1.000	4-6	.667	2	7	9	1.0	6	0	0	3	2	2	11	1.2
10	BOL, John	17-0	69:20	4.1	8-12	.667	0-0	.000	3-6	.500	7	9	16	0.9	10	0	0	5	5	0	19	1.1
55	BRENT, Cam	7-0	10:34	1.5	1-4	.250	0-1	.000	2-2	1.000	0	3	3	0.4	0	0	0	0	0	0	4	0.6
6	COWHERD, Robert	10-0	41:33	4.2	0-4	.000	0-3	.000	0-0	.000	1	1	2	0.2	6	0	2	1	1	2	0	0.0
Tea	nm										60	51	111					12				
Tot	tal	31	6250		827-1866	.443	260-750	.347	493-669	.737	289	742	1031	33.3	562	7	453	273	125	268	2407	77.6
Op	ponents	31	6250		745-1728	.431	251-764	.329	480-678	.708	328	841	1169	37.7	557	4	436	443	126	177	2225	71.8

Team Statistics

	UM	OPI
Scoring	2407	2225
Points per game	77.6	71.8
Scoring margin	+5.9	-
Field goals-att	827-1866	745-1728
Field goal pct	.443	.431
3 point fg-att	260-750	251-764
3-point FG pct	.347	.329
3-pt FG made per game	8.4	8.1
Free throws-att	493-669	480-678
Free throw pct	.737	.708
F-Throws made per game	15.9	15.5
Rebounds	1031	1169
Rebounds per game	33.3	37.7
Rebounding margin	-4.5	
Assists	453	436
Assists per game	14.6	14.1
Turnovers	273	443
Turnovers per game	8.8	14.3
Turnover margin	+5.5	
Assist/turnover ratio	1.7	1.0
Steals	268	177
Steals per game	8.6	5.7
Blocks	125	126
Blocks per game	4.0	4.1
Winning streak	0	
Home win streak	2	
Attendance	130491	134315
Home games-Avg/Game	16-8156	11-12210
Neutral site-Avg/Game	-	4-3234

Team Results

Date	Opponent		Score	Att.
11/04/2024	LIU	W	90-60	7982
11/08/2024	Grambling	W	66-64	7314
11/12/2024	South Alabama	W	64-54	4033
11/16/2024	vs Colorado St.	W	84-69	2008
11/21/2024	Oral Roberts	W	100-68	6873
11/28/2024	vs BYU	Wot	96-85	4000
11/29/2024	vs Purdue	L	78-80	4000
12/03/2024	at Louisville	W	86-63	12729
12/07/2024	Lindenwood	W	86-53	7106
12/14/2024	vs Southern Miss.	W	77-46	2928
12/17/2024	Southern U.	W	74-61	6796
12/21/2024	Queens (NC)	W	80-62	7841
12/28/2024	at Memphis	L	70-87	15643
01/04/2025	Georgia	W	63-51	8746
01/08/2025	at Arkansas	W	73-66	19200
01/11/2025	LSU	W	77-65	9406
01/14/2025	at Alabama	W	74-64	13474
01/18/2025	at Mississippi St.	Lot	81-84	9448
01/22/2025	Texas A&M	L	62-63	10008
01/25/2025	at Missouri	L	75-83	15061
01/29/2025	Texas	W	72-69	8480
02/01/2025	Auburn	L	82-92	9974
02/04/2025	Kentucky	W	98-84	9128
02/08/2025	at LSU	W	72-70	6980
02/12/2025	at South Carolina	W	72-68	10974
02/15/2025	Mississippi St.	L	71-81	9759
02/22/2025	at Vanderbilt	L	72-77	10494
02/26/2025	at Auburn	L	76-106	9121
03/01/2025	Oklahoma	W	87-84	8007
03/05/2025	Tennessee	W	78-76	9038
03/08/2025	at Florida	L	71-90	11191



CONFERENCE

Game Records

Record	Overall	Home	Away	Neutral
ALL GAMES	10-8	6-3	4-5	0-0
CONFERENCE	10-8	6-3	4-5	0-0
NON-CONFERENCE	0-0	0-0	0-0	0-0

Team Box Score

NI a	Diaman				Tota	I	3-Poi	nt	F-Thre	ow		Rebo	ounds	;								
NO.	Player	GP-GS	MIN	AVG	FG-FGA	FG%	3FG-3FGA	3FG%	FT-FTA	FT%	OFF	DEF	TOT	AVG	PF	DQ	Α	то	BLK	STL	PTS	AVG
3	PEDULLA, Sean	18-18	607:18	33.7	93-219	.425	46-113	.407	46-58	.793	10	53	63	3.5	54	0	67	35	0	25	278	15.4
4	BRAKEFIELD, Jaemyn	18-1	438:37	24.4	78-143	.545	12-36	.333	63-84	.750	27	47	74	4.1	43	2	31	24	4	12	231	12.8
0	DIA, Malik	18-18	402:24	22.4	83-175	.474	18-47	.383	45-69	.652	25	78	103	5.7	40	0	11	16	21	8	229	12.7
11	MURRELL, Matthew	18-18	536:31	29.8	62-144	.431	24-73	.329	41-49	.837	10	58	68	3.8	26	0	36	12	2	26	189	10.5
14	DAVIS, Dre	17-17	439:19	25.8	62-134	.463	12-36	.333	35-49	.714	24	47	71	4.2	55	4	20	19	17	19	171	10.1
5	MURRAY, Jaylen	18-13	526:26	29.2	55-151	.364	23-72	.319	17-24	.708	1	34	35	1.9	35	0	54	22	2	22	150	8.3
7	BARNES, Davon	18-5	356:03	19.8	21-66	.318	3-22	.136	22-29	.759	9	42	51	2.8	31	0	9	9	3	12	67	3.7
1	BROWN-JONES, Mikeal	15-0	113:36	7.6	7-21	.333	0-3	.000	14-19	.737	4	12	16	1.1	24	0	6	4	7	2	28	1.9
8	KLAFKE, Eduardo	18-0	157:36	8.8	3-14	.214	2-8	.250	2-6	.333	5	12	17	0.9	21	0	6	6	2	8	10	0.6
10	BOL, John	9-0	25:60	2.9	1-1	1.000	0-0	.000	1-2	.500	3	5	8	0.9	4	0	0	2	2	0	3	0.3
6	COWHERD, Robert	4-0	20:28	5.1	0-1	.000	0-1	.000	0-0	.000	0	0	0	0.0	3	0	0	0	0	1	0	0.0
55	BRENT, Cam	1-0	00:42	0.7	0-0	.000	0-0	.000	0-0	.000	0	0	0	0.0	0	0	0	0	0	0	0	0.0
Tea	im										33	34	67					7				
Tot	:al	18	3625		465-1069	.435	140-411	.341	286-389	.735	151	422	573	31.8	336	6	240	156	60	135	1356	75.3
Op	ponents	18	3625		458-1030	.445	150-443	.339	305-418	.730	199	503	702	39.0	322	1	267	230	72	107	1373	76.3

NON-CONFERENCE

Game Records

Record	Overall	Home	Away	Neutral
ALL GAMES	11-2	7-0	1-1	3-1
CONFERENCE	0-0	0-0	0-0	0-0
NON-CONFERENCE	11-2	7-0	1-1	3-1

Team Box Score

NI -	DI				Tota	ıl	3-Poi	nt	F-Thr	ow		Rebo	unds	;								
NO.	Player	GP-GS	MIN	AVG	FG-FGA	FG%	3FG-3FGA	3FG%	FT-FTA	FT%	OFF	DEF	TOT	AVG	PF	DQ	Α	то	BLK	STL	PTS	AVG
3	PEDULLA, Sean	13-13	416:39	32.0	62-136	.456	31-76	.408	36-42	.857	5	43	48	3.7	28	0	49	23	6	32	191	14.7
5	MURRAY, Jaylen	13-13	421:03	32.4	57-122	.467	32-72	.444	26-29	.897	1	31	32	2.5	19	0	55	17	5	20	172	13.2
11	MURRELL, Matthew	9-8	270:05	30.0	39-90	.433	12-39	.308	15-21	.714	7	19	26	2.9	22	0	17	6	3	22	105	11.7
14	DAVIS, Dre	12-12	312:48	26.1	46-102	.451	9-29	.310	30-45	.667	24	36	60	5.0	29	0	17	15	13	12	131	10.9
4	BRAKEFIELD, Jaemyn	13-0	273:20	21.0	40-90	.444	9-29	.310	28-41	.683	18	46	64	4.9	20	0	27	12	5	10	117	9.0
0	DIA, Malik	13-13	215:11	16.6	34-81	.420	6-27	.222	18-28	.643	16	54	70	5.4	27	0	13	7	8	9	92	7.1
7	BARNES, Davon	13-5	272:10	20.9	34-83	.410	8-39	.205	12-18	.667	17	30	47	3.6	25	0	19	7	6	12	88	6.8
1	BROWN-JONES, Mikeal	13-1	168:08	12.9	27-50	.540	2-8	.250	30-39	.769	13	17	30	2.3	29	1	5	13	8	7	86	6.6
8	KLAFKE, Eduardo	13-0	172:27	13.3	12-19	.632	10-16	.625	4-5	.800	3	12	15	1.2	12	0	9	5	5	6	38	2.9
10	BOL, John	8-0	43:20	5.4	7-11	.636	0-0	.000	2-4	.500	4	4	8	1.0	6	0	0	3	3	0	16	2.0
21	BENSON, Ja'Von	9-0	28:52	3.2	3-6	.500	1-1	1.000	4-6	.667	2	7	9	1.0	6	0	0	3	2	2	11	1.2
55	BRENT, Cam	6-0	09:52	1.6	1-4	.250	0-1	.000	2-2	1.000	0	3	3	0.5	0	0	0	0	0	0	4	0.7
6	COWHERD, Robert	6-0	21:05	3.5	0-3	.000	0-2	.000	0-0	.000	1	1	2	0.3	3	0	2	1	1	1	0	0.0
Tea	m										27	17	44					5				
Tot	al	13	2625		362-797	.454	120-339	.354	207-280	.739	138	320	458	35.2	226	1	213	117	65	133	1051	80.8
Op	ponents	13	2625		287-698	.411	101-321	.315	175-260	.673	129	338	467	35.9	235	3	169	213	54	70	852	65.5



HOME STATS

Game Records

Record	Overall	Home	Away	Neutral
ALL GAMES	13-3	13-3	0-0	0-0
CONFERENCE	6-3	6-3	0-0	0-0
NON-CONFERENCE	7-0	7-0	0-0	0-0

Team Box Score

N.	Diamen				Tota	ıl	3-Poi	nt	F-Thr	ow		Rebo	unds	i								
NO.	Player	GP-GS	MIN	AVG	FG-FGA	FG%	3FG-3FGA	3FG%	FT-FTA	FT%	OFF	DEF	TOT	AVG	PF	DQ	Α	то	BLK	STL	PTS	AVG
3	PEDULLA, Sean	16-16	523:09	32.7	83-194	.428	40-109	.367	46-52	.885	8	52	60	3.8	39	0	61	28	4	34	252	15.8
4	BRAKEFIELD, Jaemyn	16-0	382:32	23.9	70-137	.511	12-36	.333	50-71	.704	24	45	69	4.3	23	0	37	20	5	12	202	12.6
11	MURRELL, Matthew	13-12	387:21	29.8	51-116	.440	17-57	.298	30-39	.769	11	39	50	3.8	23	0	41	10	2	26	149	11.5
14	DAVIS, Dre	15-15	400:01	26.7	58-115	.504	13-36	.361	30-42	.714	23	45	68	4.5	42	2	19	20	21	13	159	10.6
5	MURRAY, Jaylen	16-14	465:15	29.1	54-128	.422	29-70	.414	18-23	.783	0	31	31	1.9	24	0	57	21	5	21	155	9.7
0	DIA, Malik	16-16	313:27	19.6	51-120	.425	13-38	.342	29-48	.604	21	67	88	5.5	30	0	13	12	21	7	144	9.0
7	BARNES, Davon	16-6	371:40	23.2	33-88	.375	6-37	.162	24-33	.727	19	47	66	4.1	34	0	22	9	8	15	96	6.0
1	BROWN-JONES, Mikeal	15-1	130:18	8.7	20-40	.500	0-5	.000	17-24	.708	6	11	17	1.1	22	0	7	10	7	4	57	3.8
21	BENSON, Ja'Von	6-0	21:00	3.5	3-5	.600	1-1	1.000	4-4	1.000	2	7	9	1.5	3	0	0	2	1	2	11	1.8
10	BOL, John	8-0	29:52	3.7	4-5	.800	0-0	.000	0-0	.000	1	5	6	0.8	3	0	0	2	3	0	8	1.0
8	KLAFKE, Eduardo	16-0	145:47	9.1	3-9	.333	3-7	.429	4-9	.444	6	10	16	1.0	11	0	10	8	3	6	13	0.8
55	BRENT, Cam	6-0	08:24	1.4	1-4	.250	0-1	.000	2-2	1.000	0	2	2	0.3	0	0	0	0	0	0	4	0.7
6	COWHERD, Robert	4-0	21:13	5.3	0-4	.000	0-3	.000	0-0	.000	1	0	1	0.3	2	0	2	1	1	1	0	0.0
Tea	m										34	34	68					4				
Tot	al	16	3200		431-965	.447	134-400	.335	254-347	.732	156	395	551	34.4	256	2	269	147	81	141	1250	78.1
Op	ponents	16	3200		376-901	.417	129-391	.330	204-282	.723	164	428	592	37.0	282	2	224	246	62	103	1087	67.9

AWAY STATS

Game Records

Record	Overall	Home	Away	Neutral
ALL GAMES	5-6	0-0	5-6	0-0
CONFERENCE	4-5	0-0	4-5	0-0
NON-CONFERENCE	1-1	0-0	1-1	0-0

Team Box Score

					Tota	ı	3-Poi	nt	F-Thr	ow		Rebo	ounds	3								
No.	Player	GP-GS	MIN	AVG	FG-FGA	FG%	3FG-3FGA	3FG%	FT-FTA	FT%	OFF	DEF	тот	AVG	PF	DQ	Α	то	BLK	STL	PTS	AVG
3	PEDULLA, Sean	11-11	370:13	33.7	57-131	.435	26-60	.433	31-40	.775	6	30	36	3.3	33	0	43	24	0	17	171	15.5
0	DIA, Malik	11-11	238:42	21.7	54-109	.495	10-26	.385	30-43	.698	19	52	71	6.5	30	0	8	10	7	6	148	13.5
14	DAVIS, Dre	10-10	242:28	24.2	38-85	.447	6-20	.300	17-26	.654	14	26	40	4.0	34	2	11	11	7	13	99	9.9
4	BRAKEFIELD, Jaemyn	11-1	245:21	22.3	35-67	.522	5-18	.278	33-44	.750	16	34	50	4.5	32	2	15	13	3	5	108	9.8
11	MURRELL, Matthew	11-11	319:13	29.0	36-87	.414	13-39	.333	18-23	.783	5	33	38	3.5	18	0	11	5	3	18	103	9.4
5	MURRAY, Jaylen	11-8	339:51	30.9	36-106	.340	14-53	.264	10-14	.714	1	25	26	2.4	25	0	28	13	2	14	96	8.7
7	BARNES, Davon	11-3	182:37	16.6	15-44	.341	4-16	.250	7-10	.700	3	16	19	1.7	18	0	2	4	1	7	41	3.7
1	BROWN-JONES, Mikeal	9-0	96:14	10.7	3-13	.231	0-3	.000	19-23	.826	4	14	18	2.0	19	0	3	4	6	2	25	2.8
8	KLAFKE, Eduardo	11-0	138:07	12.6	8-17	.471	6-11	.545	2-2	1.000	2	9	11	1.0	17	0	4	3	4	6	24	2.2
10	BOL, John	8-0	32:35	4.1	3-4	.750	0-0	.000	1-2	.500	5	4	9	1.1	6	0	0	2	2	0	7	0.9
21	BENSON, Ja'Von	2-0	03:30	1.8	0-0	.000	0-0	.000	0-0	.000	0	0	0	0.0	1	0	0	1	1	0	0	0.0
6	COWHERD, Robert	4-0	16:09	4.0	0-0	.000	0-0	.000	0-0	.000	0	1	1	0.3	3	0	0	0	0	1	0	0.0
Tea	am										16	12	28					7				
To	tal	11	2225		285-663	.430	84-246	.341	168-227	.740	91	256	347	31.5	236	4	125	97	36	89	822	74.7
Op	ponents	11	2225		277-616	.450	87-264	.330	217-318	.682	126	314	440	40.0	196	2	147	136	50	62	858	78.0



IN WINS

Game Records

Record	Overall	Home	Away	Neutral
ALL GAMES	21-0	13-0	5-0	3-0
CONFERENCE	10-0	6-0	4-0	0-0
NON-CONFERENCE	11-0	7-0	1-0	3-0

Team Box Score

NI.	Diever				Tota	l	3-Poi	nt	F-Thr	ow		Rebo	unds									
NO.	Player	GP-GS	MIN	AVG	FG-FGA	FG%	3FG-3FGA	3FG%	FT-FTA	FT%	OFF	DEF	TOT	AVG	PF	DQ	Α	то	BLK	STL	PTS	AVG
3	PEDULLA, Sean	21-21	691:57	32.9	98-235	.417	50-121	.413	56-65	.862	11	63	74	3.5	47	0	83	31	6	41	302	14.4
14	DAVIS, Dre	20-20	534:06	26.7	86-169	.509	16-44	.364	57-81	.704	39	64	103	5.2	57	2	24	23	21	24	245	12.3
11	MURRELL, Matthew	17-16	529:50	31.2	68-151	.450	21-67	.313	40-49	.816	12	52	64	3.8	29	0	37	14	3	29	197	11.6
4	BRAKEFIELD, Jaemyn	21-0	477:33	22.7	76-149	.510	15-44	.341	65-89	.730	28	66	94	4.5	42	1	50	25	8	14	232	11.0
5	MURRAY, Jaylen	21-17	638:25	30.4	79-179	.441	39-94	.415	29-35	.829	1	50	51	2.4	34	0	77	25	7	27	226	10.8
0	DIA, Malik	21-21	403:04	19.2	78-175	.446	17-51	.333	36-63	.571	26	97	123	5.9	43	0	14	11	20	10	209	10.0
7	BARNES, Davon	21-9	462:30	22.0	46-109	.422	9-45	.200	22-30	.733	21	52	73	3.5	41	0	23	12	7	18	123	5.9
1	BROWN-JONES, Mikeal	18-1	189:47	10.5	26-52	.500	0-7	.000	27-36	.750	12	18	30	1.7	33	1	9	12	10	8	79	4.4
8	KLAFKE, Eduardo	21-0	201:01	9.6	9-17	.529	7-13	.538	4-7	.571	6	15	21	1.0	20	0	10	5	3	10	29	1.4
21	BENSON, Ja'Von	8-0	27:13	3.4	3-6	.500	1-1	1.000	4-6	.667	2	7	9	1.1	6	0	0	3	1	2	11	1.4
10	BOL, John	12-0	41:36	3.5	5-8	.625	0-0	.000	2-4	.500	2	4	6	0.5	4	0	0	3	4	0	12	1.0
55	BRENT, Cam	7-0	10:34	1.5	1-4	.250	0-1	.000	2-2	1.000	0	3	3	0.4	0	0	0	0	0	0	4	0.6
6	COWHERD, Robert	5-0	17:24	3.5	0-3	.000	0-2	.000	0-0	.000	1	1	2	0.4	2	0	2	1	1	1	0	0.0
Tea	am										41	37	78					4				
To	tal	21	4225		575-1257	.457	175-490	.357	344-467	.737	202	529	731	34.8	358	4	329	169	91	184	1669	79.5
Ор	ponents	21	4225		468-1144	.409	152-506	.300	290-412	.704	196	546	742	35.3	378	2	273	307	75	107	1382	65.8

IN LOSSES

Game Records

Record	Overall	Home	Away	Neutral
ALL GAMES	0-10	0-3	0-6	0-1
CONFERENCE	0-8	0-3	0-5	0-0
NON-CONFERENCE	0-2	0-0	0-1	0-1

Team Box Score

No	Player				Tota	ı	3-Poir	nt	F-Thre	ow		Rebo	ounds	;								
NO.	Player	GP-GS	MIN	AVG	FG-FGA	FG%	3FG-3FGA	3FG%	FT-FTA	FT%	OFF	DEF	TOT	AVG	PF	DQ	Α	то	BLK	STL	PTS	AVG
3	PEDULLA, Sean	10-10	332:00	33.2	57-120	.475	27-68	.397	26-35	.743	4	33	37	3.7	35	0	33	27	0	16	167	16.7
4	BRAKEFIELD, Jaemyn	10-1	234:24	23.4	42-84	.500	6-21	.286	26-36	.722	17	27	44	4.4	21	1	8	11	1	8	116	11.6
0	DIA, Malik	10-10	214:31	21.5	39-81	.481	7-23	.304	27-34	.794	15	35	50	5.0	24	0	10	12	9	7	112	11.2
11	MURRELL, Matthew	10-10	276:45	27.7	33-83	.398	15-45	.333	16-21	.762	5	25	30	3.0	19	0	16	4	2	19	97	9.7
5	MURRAY, Jaylen	10-9	309:04	30.9	33-94	.351	16-50	.320	14-18	.778	1	15	16	1.6	20	0	32	14	0	15	96	9.6
14	DAVIS, Dre	9-9	218:01	24.2	22-67	.328	5-21	.238	8-13	.615	9	19	28	3.1	27	2	13	11	9	7	57	6.3
1	BROWN-JONES, Mikeal	10-0	91:58	9.2	8-19	.421	2-4	.500	17-22	.773	5	11	16	1.6	20	0	2	5	5	1	35	3.5
7	BARNES, Davon	10-1	165:43	16.6	9-40	.225	2-16	.125	12-17	.706	5	20	25	2.5	15	0	5	4	2	6	32	3.2
8	KLAFKE, Eduardo	10-0	129:03	12.9	6-16	.375	5-11	.455	2-4	.500	2	9	11	1.1	13	0	5	6	4	4	19	1.9
10	BOL, John	5-0	27:44	5.5	3-4	.750	0-0	.000	1-2	.500	5	5	10	2.0	6	0	0	2	1	0	7	1.4
21	BENSON, Ja'Von	1-0	01:39	1.7	0-0	.000	0-0	.000	0-0	.000	0	0	0	0.0	0	0	0	0	1	0	0	0.0
6	COWHERD, Robert	5-0	24:09	4.8	0-1	.000	0-1	.000	0-0	.000	0	0	0	0.0	4	0	0	0	0	1	0	0.0
Tea	ım										19	14	33					8				
Tot	:al	10	2025		252-609	.414	85-260	.327	149-202	.738	87	213	300	30.0	204	3	124	104	34	84	738	73.8
Op	ponents	10	2025		277-584	.474	99-258	.384	190-266	.714	132	295	427	42.7	179	2	163	136	51	70	843	84.3



TEAM GAME-BY-GAME

				Total		3-Pointe	ers	Free th	rows		Reb	ounds								
Opponent	Date	Score		FG-FGA	PCT	3FG-3FGA	PCT	FT-FTA	PCT	OFF	DEF	TOT	AVG	PF	Α	то	BLK	STL	PTS	AVG
LIU	11/04/2024	90-60	W	28-57	.491	9-22	.409	25-32	.781	13	29	42	42.0	18	12	14	13	10	90	90.0
Grambling	11/08/2024	66-64	W	23-65	.354	6-26	.231	14-18	.778	10	23	33	37.5	20	13	6	5	14	66	78.0
South Alabama	11/12/2024	64-54	W	21-64	.328	13-38	.342	9-14	.643	14	28	42	39.0	11	18	9	2	7	64	73.3
vs Colorado St.	11/16/2024	84-69	W	28-55	.509	9-19	.474	19-26	.731	9	19	28	36.3	15	15	4	1	9	84	76.0
Oral Roberts	11/21/2024	100-68	W	37-69	.536	10-26	.385	16-22	.727	14	23	37	36.4	20	26	8	3	13	100	80.8
vs BYU	11/28/2024	96-85	Wot	31-64	.484	5-17	.294	29-36	.806	10	29	39	36.8	21	11	9	1	10	96	83.3
vs Purdue	11/29/2024	78-80	L	26-61	.426	15-36	.417	11-13	.846	10	16	26	35.3	20	16	7	1	7	78	82.6
at Louisville	12/03/2024	86-63	W	34-60	.567	8-20	.400	10-13	.769	6	25	31	34.8	21	14	8	5	10	86	83.0
Lindenwood	12/07/2024	86-53	W	31-60	.517	8-23	.348	16-22	.727	9	28	37	35.0	16	19	7	8	8	86	83.3
vs Southern Miss.	12/14/2024	77-46	W	26-58	.448	13-32	.406	12-20	.600	13	27	40	35.5	14	17	9	5	12	77	82.7
Southern U.	12/17/2024	74-61	W	22-53	.415	10-25	.400	20-29	.690	11	25	36	35.5	16	18	17	10	14	74	81.9
Queens (NC)	12/21/2024	80-62	W	31-65	.477	7-27	.259	11-14	.786	8	25	33	35.3	12	21	8	5	11	80	81.8
at Memphis	12/28/2024	70-87	L	24-66	.364	7-28	.250	15-21	.714	11	23	34	35.2	22	13	11	6	8	70	80.8
Georgia	01/04/2025	63-51	W	21-51	.412	6-16	.375	15-21	.714	11	24	35	35.2	16	11	13	10	10	63	79.6
at Arkansas	01/08/2025	73-66	W	23-50	.460	9-23	.391	18-28	.643	6	30	36	35.3	21	13	5	2	5	73	79.1
LSU	01/11/2025	77-65	W	27-55	.491	9-25	.360	14-19	.737	8	24	32	35.1	12	19	13	3	12	77	79.0
at Alabama	01/14/2025	74-64	W	27-70	.386	6-21	.286	14-16	.875	9	28	37	35.2	21	13	7	3	14	74	78.7
at Mississippi St.	01/18/2025	81-84	Lot	30-66	.455	13-35	.371	8-14	.571	8	21	29	34.8	21	14	10	1	9	81	78.8
Texas A&M	01/22/2025	62-63	L	24-65	.369	11-35	.314	3-4	.750	6	25	31	34.6	11	19	13	6	9	62	77.9
at Missouri	01/25/2025	75-83	L	28-58	.483	6-20	.300	13-18	.722	5	23	28	34.3	24	11	13	2	10	75	77.8
Texas	01/29/2025	72-69	W	23-58	.397	7-21	.333	19-25	.760	8	25	33	34.2	16	14	4	4	5	72	77.5
Auburn	02/01/2025	82-92	L	26-56	.464	6-19	.316	24-35	.686	11	19	30	34.0	18	11	9	5	9	82	77.7
Kentucky	02/04/2025	98-84	W	35-64	.547	13-30	.433	15-21	.714	3	26	29	33.8	14	24	1	2	3	98	78.6
at LSU	02/08/2025	72-70	W	23-61	.377	6-23	.261	20-29	.690	11	28	39	34.0	19	11	5	3	4	72	78.3
at South Carolina	02/12/2025	72-68	W	25-55	.455	8-13	.615	14-17	.824	6	21	27	33.8	21	10	8	5	5	72	78.1
Mississippi St.	02/15/2025	71-81	L	23-60	.383	6-24	.250	19-26	.731	7	29	36	33.8	22	14	11	4	8	71	77.8
at Vanderbilt	02/22/2025	72-77	L	25-60	.417	9-28	.321	13-15	.867	10	20	30	33.7	21	11	11	6	8	72	77.6
at Auburn	02/26/2025	76-106	L	24-51	.471	5-14	.357	23-31	.742	4	16	20	33.2	25	7	10	3	6	76	77.5
Oklahoma	03/01/2025	87-84	W	28-55	.509	8-24	.333	23-31	.742	8	20	28	33.0	18	15	9	1	5	87	77.9
Tennessee	03/05/2025	78-76	W	31-68	.456	5-19	.263	11-14	.786	15	22	37	33.2	16	15	5	0	3	78	77.9
at Florida	03/08/2025	71-90	L	22-66	.333	7-21	.333	20-25	.800	15	21	36	33.3	20	8	9	0	10	71	77.6
Total		2407		827-1866	.443	260-750	.347	493-669	.737	289	742	1031	33.3	562	453	273	125	268	2407	77.6
Opponents		2225		745-1728	.431	251-764	.329	480-678	.708	328	841	1169	37.7	557	436	443	126	177	2225	71.8

Ole Miss Averages

Games Played	Points/ game	FG Pct	3FG Pct	FT Pct	Rebounds/ game	Assists/ game	Turnovers/ game	Assist/Turnover ratio	Steals/ game	Blocks/ game
31	77.6	44.3	34.7	73.7	33.3	14.6	8.8	1.7	8.6	4.0



THE LAST TIME ...

AN	OLE	MISS	TEAM
----	-----	------	------

Scored 100+ points at home	
Made 10+ three-point field goals 13 vs. #14 Kentucky (Feb. 4, 2025) Made 12+ three-point field goals 13 vs. #14 Kentucky (Feb. 4, 2025) Made 15+ three-point field goals 15 vs. #12 Purdue (Nov. 29, 2024) Allowed 10+ three-point field goals 14 at #5 Florida (March 8, 2025) Had 15+ rebound margin 15 vs. Arkansas (Ian. 24, 2024) Had 20+ rebound margin 21 vs. Rider (Nov. 30, 2021) Had 25+ rebound margin 24 vs. UT Martin (Dec. 22, 2020) Had 50+ rebounds 52 vs. Alabama State (Nov. 6, 2023) Had 60+ rebounds 64 vs. Troy (Nov. 27, 2007) Had two players with 10+ rebounds vs. Rider (Nov. 30, 2021) Nysier Brooks (15), Tye Fagan (10)	
Had three players with 10+ rebounds	
Had two players with 20+ points	
Attempted 30+ free throws	
Had 20+ assists 24 vs. #14 Kentucky (Feb. 4, 2025) Had 20+ assists in two straight vs. Mississippi State (22) and Auburn (21), 2023-24 Had 25+ assists 26 vs. Oral Roberts (Nov. 21, 2024) Had 30+ assists 32 vs. Centenary (Dec. 19, 2009)	
Had 20+ turnovers 27 at #18 Tennessee (Jan. 5, 2022) Had 25+ turnovers 27 at #18 Tennessee (Jan. 5, 2022) Forced 20+ turnovers 20 vs. #13 Texas A&M (Jan. 22, 2025) Forced 25+ turnovers 25 vs. Troy (Dec. 19, 2023) Forced 30+ turnovers 31 vs. Louisiana-Monroe (Nov. 24, 2007)	
Had 10+ steals 10 at #5 Florida (March 8, 2025) Had 15+ steals 16 vs. Troy (Dec. 19, 2023) Had 20+ steals 20 vs. Lipscomb (Nov. 23, 2012)	
Blocked 5+ shots 6 at Vanderbilt (Feb. 22, 2025) Blocked 10+ shots 10 vs. Georgia (Jan. 4, 2025) Blocked 12+ shots 13 vs. Long Island (Nov. 4, 2024)	
Beat a ranked team 78-76 vs. #4 Tennessee (March 5, 2025) Beat a ranked team at home 78-76 vs. #4 Tennessee (March 5, 2025) Beat a ranked team on the road 74-64 at #4 Alabama (Jan. 14, 2025) Beat a ranked team on a neutral floor 75-68 vs. #23 Creighton (Nov. 28, 2014)	
Kept every opposing player out of double figuresvs. UT Martin (Dec. 22, 2020) Had all five starters score in double figuresat Missouri (March 4, 2023) Had five players score in double figuresvs. Oklahoma (March 1, 2025) Had six players score in double figuresvs. Valparaiso (Dec. 10, 2022) Had no players score in double figuresvs. Oklahoma State (Nov. 29, 2019)	
Overcame a 5-point+ halftime deficit to win	
Went on a 20-0 run	

AN OLE MISS PLAYER...

Scored 20+ points
Scored 20+ points in 5 straight games
Made 5+ 3-pointers 5, Sean Pedulla vs. Oklahoma (March 1, 2025) Made 7+ 3-pointers 7, Sean Pedulla vs. South Alabama (Nov. 12, 2024) Made 8+ 3-pointers 8, Matthew Murrell vs. #24 Texas A&M (Feb. 28, 2023) Made 9+ 3-pointers 9, Deandre Burnett vs. Oral Roberts (Nov. 18, 2016) Made 10+ 3-pointers 10, Marshall Henderson vs. Oregon (Dec. 8, 2013) Attempted 10+ 3-pointers 10, Sean Pedulla vs. #22 Mississippi State (Feb. 15, 2025) Attempted 15+ 3-pointers 16, Sean Pedulla vs. South Alabama (Nov. 12, 2024)
Had a double-double
Had 20+ points and 15+ rebounds. Malik Dia, 23 pts/19 rebs
Had 20+ points and 10+ assists Jaylen Murray (21 pts., 11 ast.) vs. Miss. St. (Jan. 30, 2024)
Had 20+ points and 10+ assists Jaylen Murray (21 pts., 11 ast.) vs. Miss. St. (Jan. 30, 2024) Had 15+ rebounds
Had 15+ rebounds
Had 15+ rebounds
Had 15+ rebounds
Had 15+ rebounds
Had 15+ rebounds
Had 15+ rebounds
Had 15+ rebounds



SEASON GAME HIGHS/LOWS

OLE MISS SEASON HIGHS

Category	Stat	Game
Points	100	vs. Oral Roberts (11-21-24)
Field Goals Made	37	vs. Oral Roberts (11-21-24)
Field Goal Attempts	70	at #4 Alabama (01-14-25)
Field Goal Percentage	.567 (34-60)	at Louisville (12-3-24)
3 Pt Field Goals Made	15	vs. #12 Purdue (11-29-24)
3 Pt Fg Attempts	38	vs. South Alabama (11-12-24)
3 Pt Fg Percentage	.615 (8-13)	at South Carolina (02-12-25)
Free Throws Made	29	vs. BYU (11-28-24)
Free Throw Attempts	36	vs. BYU (11-28-24)
Free Throw Percentage	.875 (14-16)	at #4 Alabama (01-14-25)
Rebounds	42	2x, MR: vs. South Alabama (11-12-24)
Assists	26	vs. Oral Roberts (11-21-24)
Steals	14	3x, MR: at #4 Alabama (01-14-25)
Blocked Shots	13	vs. Long Island (11-4-24)
Turnovers		vs. Southern (12-17-24)
Fouls	25	at #1 Auburn (02-26-25)

OLE MISS SEASON LOWS

Category	Stat	Game
Points	62	vs. #13 Texas A&M (01-22-25)
Field Goals Made	21	2x, MR: vs. Georgia (01-04-25)
Field Goal Attempts	50	at Arkansas (01-08-25)
Field Goal Percentage	.328	vs. South Alabama (11-12-24)
3 Pt Field Goals Made	5	3x, MR: vs. #4 Tennessee (03-05-25)
3 Pt Fg Attempts	14	at #1 Auburn (02-26-25)
3 Pt Fg Percentage	.231	vs. Grambling (11-08-24)
Free Throws Made	3	vs. #13 Texas A&M (01-22-25)
Free Throw Attempts	4	vs. #13 Texas A&M (01-22-25)
Free Throw Percentage	.571	at #15 Mississippi State (01-18-25)
Rebounds	20	at #1 Auburn (02-26-25)
Assists	7	at #1 Auburn (02-26-25)
Steals	3	vs. #4 Tennessee (03-05-25)
Blocked Shots	0	2x, MR: at #5 Florida (03-08-25)
Turnovers	1	vs. #14 Kentucky (02-04-25)
Fouls	11	2x, MR: vs. #13 Texas A&M (01-22-25)

OPPONENT SEASON HIGHS

Category	Stat	Game
Points	106	#1 Auburn (02-26-25)
Field Goals Made	34	#1 Auburn (02-26-25)
Field Goal Attempts	65	2x, MR: #22 Mississippi State (02-15-25)
Field Goal Percentage	.596 (34-57)	#1 Auburn (02-26-25)
3 Pt Field Goals Made	14	2x, MR: #5 Florida (03-08-25)
3 Pt Fg Attempts	38	2x, MR: #5 Florida (03-08-25)
3 Pt Fg Percentage	.524 (11-21)	#1 Auburn (02-26-25)
Free Throws Made	28	#22 Missouri (01-25-25)
Free Throw Attempts	39	#22 Missouri (01-25-25)
Free Throw Percentage	1.000 (10-10)	LSU (11-11-25)
Rebounds	51	#15 Mississippi State (01-18-25)
Assists	23	#4 Tennessee (03-05-25)
Steals	14	Southern (12-17-24)
Blocked Shots		Memphis (12-28-24)
Turnovers	22	Grambling State (11-8-24)
Fouls	29	BYU (11-28-24)

OPPONENT SEASON LOWS

Category	Stat	Game
Points	46	Southern Miss (12-14-24)
Field Goals Made	16	Southern Miss (12-14-24)
Field Goal Attempts	45	Grambling State (11-8-24)
Field Goal Percentage	.293 (17-58)	Georgia (01-04-25)
3 Pt Field Goals Made	2	Georgia (01-04-25)
3 Pt Fg Attempts	14	South Carolina (02-12-25)
3 Pt Fg Percentage		Georgia (01-04-25)
Free Throws Made	5	Queens (12-21-24)
Free Throw Attempts	9	#13 Texas A&M (01-22-25)
Free Throw Percentage	.455 (5-11)	Queens (12-21-24)
Rebounds	29	2x, MR: Oklahoma (03-01-25)
Assists	5	Georgia (01-04-25)
Steals	0	Colorado State (11-16-24)
Blocked Shots	0	2x, MR: Louisville (12-3-24)
Turnovers	6	Arkansas (01-08-25)
Fouls	11	2x, MR: #13 Texas A&M (01-22-25)

OLE MISS INDIVIDUAL HIGHS

Category	Stat	Gan	ne
Points	29	Sean Pedulla vs. #1 Auburn (02-01-2	5)
Field Goals Made	11	Malik Dia at #4 Alabama (01-14-2	5)
Field Goal Att.	21	Malik Dia at #4 Alabama (01-14-2	5)
Fg Pct (Min 5 Made)	1.000 (5-5)Jae	emyn Brakefield vs. S. Alabama (11-12-2	4)
3-Point Fg Made	7Se	ean Pedulla vs. South Alabama (11-12-2	4)
3-Point Fg Att.	16Se	ean Pedulla vs. South Alabama (11-12-2	4)
3-Pt Fg Pct (Min 2 Made)	1.000 (2-2) 3x, MF	R: Jaylen Murray vs. #22 Mississippi State (02-15-2	25)
Free Throws Made	10	Dre Davis vs. BYU (11-28-2	4)
Free Throw Att.	14	Dre Davis vs. BYU (11-28-2	4)
Rebounds	19	Malik Dia at #4 Alabama (01-14-2	5)
Assists	10Ja	aylen Murray vs. #14 Kentucky (02-04-2	5)
Steals	7 Matt	thew Murrell vs. Grambling State (11-8-2	4)
Blocked Shots	5	Dre Davis vs. Georgia (01-04-2	5)
Turnovers	5	at Vanderbilt (02-22-2	5)
Minutes	39:35Sean	Pedulla at #15 Mississippi St. (01-18-2	5)

OPPONENT INDIVIDUAL HIGHS

Category	Stat	Game
Points	28	Colby Rogers, Memphis (12-28-24)
Field Goals Made	10	Colby Rogers, Memphis (12-28-24)
Field Goal Att.	20	Boogie Fland, Arkansas (01-08-25)
Fg Pct (Min 5 Made)	.833 (5-6)	. 3x, MR: Chaney Johnson, #1 Auburn (02-26-25)
3-Point Fg Made	6	2x, MR: Caleb Grill, #22 Missouri (01-25-25)
3-Point Fg Att.	11	Judah Brown, South Alabama (11-12-24)
3-Pt Fg Pct (Min 2 Made)	1.000 (2-2)	5x, MR: Jahki Howard, #1 Auburn (02-26-25)
Free Throws Made	10	Johni Broome, #1 Auburn (02-26-25)
Free Throw Att.	15	Trey Kaufman-Renn, #12 Purdue (11-29-24)
Rebounds	15	Alex Condon, #5 Florida (03-08-25)
Assists	15	Zakai Zeigler, #4 Tennessee (03-05-25)
Steals	4	3x, MR: Chris Manon, Vanderbilt (02-22-25)
Blocked Shots	4	Ernest Ross, Grambling State (11-8-24)
Turnovers	7	Mikale Stevenson, Grambling State (11-8-24)

GAME 1 • vs. Long Island • Nov. 4

NC44

Official Basketball Box Score - Final LIU at Ole Miss 11/04/24 The Sandy and John Black Pavilion at Ole Miss, Oxford, Miss. 2024-25 Meri's Basketball

Officials: Owen Shortt, Chuck Jones, Shaun Seales

IU -	60		Re	cord: 0-	-		_			_		_			_			
				FG	3P	FT	Re	bou	ınds	Fo	uls	тв	AS	то	ет	Blo	cks	+/
NO.	Name		Min	M-A	M-A	M-A	OR	DR	TOT	PF	FD		~3		٥.	BS	BA	Τ,
9	Jalen Lee	F	15:49	0-6	0-1	0-2	0	1	1	2	3	0	0	3	0	0	2	-1
22	Shadrak Lasu	F	24:44	2-6	0-0	0-0	2	5	7	2	0	4	0	0	1	2	1	-2
0	Malachi Davis	G	31:20	7-15	2-3	3-4	1	2	3	4	3	19	2	2	1	0	2	-1
11	Terell Strickland	G	27:29	1-4	0-1	2-2	0	3	3	3	3	4	2	2	2	0	2	-2
12	Brent Davis	G	32:36	5-12	2-7	7-9	1	0	1	4	5	19	1	1	2	1	2	-2
2	Blake Lander		20:25	2-5	1-2	2-2	1	3	4	3	1	7	0	3	1	0	0	-2
8	Jason Steele		12:31	0-1	0-0	0-2	1	2	3	2	1	0	0	2	0	0	1	-2
33	Jamal Fuller		23:01	2-7	0-1	1-3	2	2	4	0	2	5	1	2	1	0	2	-2
34	Xinyi Li		06:11	1-1	0-0	0-0	0	0	0	0	0	2	0	0	0	1	0	-7
4	Tre'shawn Sheppard		03:54	0-1	0-0	0-0	0	0	0	2	0	0	0	0	0	1	1	0
24	Gavin Pendergast		02:01	0-0	0-0	0-0	0	0	0	0	0	0	0	0	1	0	0	-1
Tear	n						3	4	7			0		1				
Tota	ls			20-58	5-15	15-24	11	22	33	22	18	60	6	16	9	5	13	-3
													Te	echn	ical	Fou	ls::N	10

Shootii	ng By Pe	riod
1 st FG%	10-26	38.5%
3PT%	4-9	44.4%
FT%	3-5	60%
2 nd FG%	10-32	31.3%
3PT%	1-6	16.7%
FT%	12-19	63.2%
GM FG%	20-58	34.5%
3PT%	5-15	33.3%
FT%	15-24	62.5%

FT%	3-5	60%
2 nd FG%	10-32	31.3%
3PT%	1-6	16.7%
FT%	12-19	63.2%
GM FG%	20-58	34.5%
3PT%	5-15	33.3%
FT%	15-24	62.5%
Dead	Rall Rebr	nunds:6.0

16	9	5	13	-30
		F	Laure N.	ONIE

				FG	3P	FT	Re	hou	nds	Fo	uls					Blo	rke	
NO.	Name		Min	M-A	M-A	M-A			тот	PF		TP	AS	то	ST	BS	BA	+
0	Malik Dia	F	11:16	2-5	0-1	3-5	1	4	5	2	3	7	0	1	1	3	1	-
3	Sean Pedulla	G	27:14	2-7	1-4	0-0	0	3	3	2	0	5	5	2	1	0	0	2
5	Jaylen Murray	G	30:41	7-10	5-8	5-5	0	3	3	0	4	24	2	2	0	1	0	3
11	Matthew Murrell	G	30:14	3-8	1-4	4-4	1	2	3	1	2	11	3	1	2	1	0	2
14	Dre Davis	G	23:05	5-9	0-0	1-2	2	3	5	4	1	11	0	2	1	2	1	2
4	Jaemyn Brakefield		22:13	3-7	1-2	5-7	2	5	7	2	6	12	1	1	1	0	1	1
7	Davon Barnes		17:20	3-4	1-2	0-0	1	1	2	4	0	7	0	2	0	3	0	1
1	Mikeal Brown-Jones		10:24	1-2	0-0	3-5	1	1	2	0	4	5	0	1	3	0	0	1
8	Eduardo Klafke		09:38	0-1	0-0	2-2	0	1	1	1	1	2	1	0	0	1	1	
10	John Bol		07:27	1-1	0-0	0-0	1	3	4	1	0	2	0	0	0	2	0	
21	Ja'Von Benson		04:22	0-0	0-0	2-2	0	1	1	0	1	2	0	1	1	0	0	
6	Robert Cowherd		03:54	0-1	0-1	0-0	0	0	0	1	0	0	0	1	0	0	0	1
55	Cam Brent		02:12	1-2	0-0	0-0	0	0	0	0	0	2	0	0	0	0	1	-
Fear	n			•	•		4	2	6			0		0				Ī
Γota	ls			28-57	9-22	25-32	13	29	42	18	22	90	12	14	10	13	5	3

+/-		Shootii	ng By Pe	riod
	151	FG%	11-25	44.0%
-2	í I	3PT%	5-11	45.5%
26		FT%	17-20	85%
31	2 ⁿ	FG%	17-32	53.1%
29		3PT%	4-11	36.4%
22		FT%	8-12	66.7%
18	GM	IFG%	28-57	49.1%
14		3PT%	9-22	40.9%
12		FT%	25-32	78.1%
-1		Dead	Ball Rebo	unds: 1, 1
-2				

	LIU	OM							
	_		Points from	LIU	OM	Perior	d by F	eriod 9	Scoring
Biggest lead	3 (1 st 13:11)	32 (2 nd 1:18)	Turnovers	10	12		1st	2nd	TOT
Best Scoring Run	6(1st 13:11)	13(1 st 8:33)	Paint	24	34				
Lead Changes		3	Second Chance	11	18	LIU	27	33	60
Times Tied		3	Fast Breaks	7	9	ОМ	44	46	90
Time with Lead	01:11	33:12	Bench	14	32	OW	44	46	90

GAME 2 • vs. GRAMBLING STATE • NOV. 8



Official Basketball Box Score - Final Grambling at Ole Miss

Gram	bling - 64	Re	cord: 1-	1																	
			FG	3P	FT	Re	bou	ınds	Fo	uls	ΤP	40	то	ст	Blo	cks	+/-		Shootin	ng By Pe	riod
NO.	Name	Min	M-A	M-A	M-A	OR	DR	TOT	PF	FD	115	АЗ	10	31	BS	BA	+/-	1 st	FG%	12-21	57.1%
10	P.J. Eason F	20:06	0-2	0-0	1-2	1	1	2	2	2	1	1	0	1	3	1	2		3РТ%	5-10	50.0%
55	Ernest Ross F	32:39	4-6	1-2	5-6	0	8	8	4	5	14	1	2	0	4	0	16		FT%	4-6	66.7%
00	Kintavious Dozier G	34:56	6-12	2-5	1-3	0	4	4	3	2	15	0	5	2	0	2	6	2 nd	FG%	9-24	37.5%
2	Mikale Stevenson	30:12	5-11	1-4	5-5	1	4	5	4	6	16	4	7	1	0	1	-7		зрт%	4-9	44.4%
11	Antwan Burnett G	37:14	2-4	1-1	0-0	2	7	9	2	2	5	2	4	1	0	1	4		FT%	9-14	64.3%
30	James Flippin	19:17	4-5	4-4	0-2	0	0	0	2	2	12	0	1	0	0	0	-4	GM	FG%	21-45	46.7%
22	Emeka Nnaji	02:24	0-1	0-1	0-0	0	0	0	0	0	0	0	0	0	0	0	-8		3PT%	9-19	47.4%
5	Chilaydrien Newton	07:16	0-2	0-2	0-0	0	2	2	0	0	0	2	0	0	0	0	-12		FT%	13-20	65.0%
4	PJ Edwards	15:56	0-2	0-0	1-2	0	1	1	1	1	1	0	2	0	0	0	-7		Dead I	Ball Rebo	unds: 3, 1
Tear	n					1	7	8			0		1								
Tota	ls		21-45	9-19	13-20	5	34	39	18	20	64	10	22	5	7	5	-2				

												16	CIIII	ICai	rou	15IV	OIVE				
liss - 66		Re	cord: 2-	0																	
			FG	3P	FT	Re	bou	nds	Fo	uls	TD	40	то	от	Blo	cks	. /		Shootin	ng By Pe	riod
Name		Min	M-A	M-A	M-A	OR	DR	TOT	PF	FD	11	АЗ	10	31	BS	BA	+/-	1 st	FG%	11-35	31.4%
Malik Dia	F	12:24	2-6	2-3	2-2	0	3	3	2	1	8	1	0	0	0	1	14		3РТ%	3-15	20.0%
Sean Pedulla	G	34:35	4-12	1-6	3-3	0	1	1	0	4	12	4	2	3	0	2	-6		FT%	0-0	0%
Jaylen Murray	G	34:31	3-7	0-3	4-4	0	2	2	0	3	10	1	0	2	2	0	6	2 nd	FG%	12-30	40.0%
Matthew Murrell	G	33:25	4-11	0-3	0-3	3	1	4	4	3	8	4	1	7	0	1	-11		3РТ%	3-11	27.3%
Dre Davis	G	25:51	4-7	2-3	3-4	0	4	4	3	4	13	1	1	0	0	0	16		FT%	14-18	77.8%
Mikeal Brown-Jones		05:11	0-3	0-1	0-0	0	0	0	2	0	0	0	1	0	1	2	-5	GM	FG%	23-65	35.4%
Jaemyn Brakefield		26:60	4-12	1-5	2-2	5	6	11	3	2	11	2	1	0	2	0	-4		3PT%	6-26	23.1%
Davon Barnes		18:07	2-5	0-1	0-0	1	2	3	4	1	4	0	0	2	0	1	7		FT%	14-18	77.8%
Ja'Von Benson		02:48	0-1	0-0	0-0	0	1	1	1	0	0	0	0	0	0	0	-7	_	Dead I	Ball Rebo	unds: 1, 0
Eduardo Klafke		06:08	0-1	0-1	0-0	0	0	0	1	0	0	0	0	0	0	0	0				
n						1	3	4			0		0								
ıls			23-65	6-26	14-18	10	23	33	20	18	66	13	6	14	5	7	2				
	Name Malik Dia Sean Pedulia Jaylen Murray Matthew Murrell Dre Davis Mikeal Brown-Jones Jaemyn Brakefield Davon Barnes Ja'Von Benson Eduardo Klafke n	Name Malik Dia F Sean Pedulia G Jaylen Murray G Matthew Murrell G Dre Davis G Mikeal Brown-Jones Jaemyn Brakefield Davon Barnes Ja'Von Benson Eduardo Klafke	Name Mn Malk Dia F 1224 Sean Pedula G 3435 Jaylen Murray G 3421 Matthrew Murral G 3225 Dro Davis G 3255 Mikeal Brown-Jones 05:11 32mn Jaerny Brakefeld 2800 20 Davon Barnes 1837 34Von Benson 62:48 Eduardo Klatke 06:38 7	Name Min M <td>Name Min F G 3P Malik Dia F 1224 2-6 2-3 Saan Pedulia G 3433 4-12 1-6 Jaylen Murray G 3431 3-7 0-8 Matthew Murrell G 3255 4-11 0-3 Dre Davis G 255 4-7 2-3 Mikeal Brown-Jones 0511 0-3 0-1 Jaernyn Brakefield 260 4-12 1-5 Davon Barnes 18:07 2-5 0-1 JaYon Benson 02-48 0-1 0-1 Eduardo Klafke 06:08 0-1 0-1</td> <td>Name Mn FG 3P MT Malik Dis F 1224 2-6 2-3 2-2 Ssan Pedulta G 3435 4-12 1-8 3-2 2-3 Jaylen Murray G 3431 3-7 0-3 4-4 Matthew Murrell G 3525 4-17 0-3 3-4 Mikeal Brown-Jones G551 1-7 2-3 3-4 Jaernyn Brakefield 2660 4-12 1-5 2-2 Davon Barnes 1807 2-5 0-1 0-0 Eduardo Klafke 0508 0-1 0-1 0-0</td> <td> Name</td> <td>Name Min KG 3P FT Rebox Malk Dia F 1224 2-6 2-3 2-2 0 3 3 0 1 3435 4-12 1-6 3 0 1 3 0 1 3 0 1 3 0 1 0 0 4 0 2 0 3 0 1 0 0 0 0 0 0 0 0 0 0 0 0 0 0 0 0 0 4 0 4 0 4 0 4 0 4 0 4 0 4 0</td> <td>Name Min FG 3P FT Rebounds Malik Dia F 124 2.6 2.3 2.2 0.3 3 Sasan Pedulia G 3435 4.12 1.6 3.3 0 1 1.1 Jaylen Murray G 34.31 3.7 3.4 0 2 2 Mathrew Murrell G 35.25 4.11 0.3 0.3 3.4 4 0 2 2 Mikeal Brown-Jones G 255.1 4.7 2.3 3.4 0 4 0 0 0 0 Jaerny Brakefield 25.60 4.12 1.5 2.2 5 6 1 0 0 0 0 0 Jay Von Bernson 12.48 0.1 0.0 0 0 1 2 3 0 1 0 0 0 0 1 2 3 4 0 0 0 0 <td< td=""><td> Name</td><td> Name Min HA MaA MA MA MA MA MA MA </td><td> Name Min Min Ma Ma Ma Ma Ma Ma Ma M</td><td> Name Name </td><td> Name Name </td><td> Name Fig. 24 September Four Fig. 24 September Fig. 2</td><td> Name Name </td><td> Name</td><td> Name</td><td> Name</td><td> Name Min FG 3P FT Rebounds Fouls Fouls</td><td> Name Name </td></td<></td>	Name Min F G 3P Malik Dia F 1224 2-6 2-3 Saan Pedulia G 3433 4-12 1-6 Jaylen Murray G 3431 3-7 0-8 Matthew Murrell G 3255 4-11 0-3 Dre Davis G 255 4-7 2-3 Mikeal Brown-Jones 0511 0-3 0-1 Jaernyn Brakefield 260 4-12 1-5 Davon Barnes 18:07 2-5 0-1 JaYon Benson 02-48 0-1 0-1 Eduardo Klafke 06:08 0-1 0-1	Name Mn FG 3P MT Malik Dis F 1224 2-6 2-3 2-2 Ssan Pedulta G 3435 4-12 1-8 3-2 2-3 Jaylen Murray G 3431 3-7 0-3 4-4 Matthew Murrell G 3525 4-17 0-3 3-4 Mikeal Brown-Jones G551 1-7 2-3 3-4 Jaernyn Brakefield 2660 4-12 1-5 2-2 Davon Barnes 1807 2-5 0-1 0-0 Eduardo Klafke 0508 0-1 0-1 0-0	Name	Name Min KG 3P FT Rebox Malk Dia F 1224 2-6 2-3 2-2 0 3 3 0 1 3435 4-12 1-6 3 0 1 3 0 1 3 0 1 3 0 1 0 0 4 0 2 0 3 0 1 0 0 0 0 0 0 0 0 0 0 0 0 0 0 0 0 0 4 0 4 0 4 0 4 0 4 0 4 0 4 0	Name Min FG 3P FT Rebounds Malik Dia F 124 2.6 2.3 2.2 0.3 3 Sasan Pedulia G 3435 4.12 1.6 3.3 0 1 1.1 Jaylen Murray G 34.31 3.7 3.4 0 2 2 Mathrew Murrell G 35.25 4.11 0.3 0.3 3.4 4 0 2 2 Mikeal Brown-Jones G 255.1 4.7 2.3 3.4 0 4 0 0 0 0 Jaerny Brakefield 25.60 4.12 1.5 2.2 5 6 1 0 0 0 0 0 Jay Von Bernson 12.48 0.1 0.0 0 0 1 2 3 0 1 0 0 0 0 1 2 3 4 0 0 0 0 <td< td=""><td> Name</td><td> Name Min HA MaA MA MA MA MA MA MA </td><td> Name Min Min Ma Ma Ma Ma Ma Ma Ma M</td><td> Name Name </td><td> Name Name </td><td> Name Fig. 24 September Four Fig. 24 September Fig. 2</td><td> Name Name </td><td> Name</td><td> Name</td><td> Name</td><td> Name Min FG 3P FT Rebounds Fouls Fouls</td><td> Name Name </td></td<>	Name	Name Min HA MaA MA MA MA MA MA MA	Name Min Min Ma Ma Ma Ma Ma Ma Ma M	Name Name	Name Name	Name Fig. 24 September Four Fig. 24 September Fig. 2	Name Name	Name	Name	Name	Name Min FG 3P FT Rebounds Fouls Fouls	Name Name

							Tech	inical F	Fouls::N	ONE
	GS	OM	Points from	GS	ОМ	Dorio	d by D	loried !	Scoring	
Biggest lead	12 (2 nd 17:25)	11 (2 nd 6:39)	Turnovers	11	26	reno	1st	2nd	TOT	
Best Scoring Run	13(1st 4:27)	20(2 nd 11:11)	Paint	18	30	GS	33	31		
Lead Changes	4	4	Second Chance	11	4	us	33	31	64	
Times Tied		3	Fast Breaks	2	13	ОМ	25	41	66	
Time with Lead	20:52	17:07	Bench	13	15	OM	25	41	99	

GAME 3 • vs. South Alabama • Nov. 12

NC44

Official Basketball Box Score - Final South Alabama at Ole Miss 12/24 C.M. "Tad" Smith Coliseum, Oxford, N 2024-25 Men's Basketball

			FG	3P	FT	Re	bou	nds	Fo	uls	TD	AS	то	ст	Blo	cks	+/-	Shooti	ing By Pe	eriod
NO.	Name	Min	M-A	M-A	M-A	OR	DR	TOT	PF	FD	11-	AS	10	31	BS	BA	+/-	1 st FG%	8-24	33.3%
2	Dylan Fasoyiro	G 24:01	3-11	2-5	0-0	2	2	4	2	0	8	0	2	1	3	1	-12	3PT%	4-16	25.0%
14	John Broom	35:24	2-7	0-3	0-0	1	7	8	1	2	4	0	1	1	0	1	-9	FT%	6-9	66.7%
20	Myles Corey	37:34	6-10	0-1	2-3	0	1	1	2	3	14	5	6	1	1	0	-8	2 nd FG%	12-28	42.9%
22	Barry Dunning Jr.	3 27:23	2-7	0-3	1-1	1	6	7	2	1	5	2	0	0	0	0	-2	3PT%	3-9	33.3%
34	Randy Brady	3 26:06	1-2	1-1	0-0	0	6	6	3	1	3	4	3	2	1	0	-6	FT%	1-2	50%
3	Elijah Ormiston	10:50	0-1	0-1	2-2	0	1	1	3	2	2	2	0	1	0	0	-7	GM FG%	20-52	38.5%
25	Judah Brown	33:12	6-14	4-11	0-3	1	5	6	3	1	16	1	0	0	1	0	-7	3PT%	7-25	28.0%
0	Cantia Rahming	03:04	0-0	0-0	0-0	0	1	1	0	0	0	1	1	0	0	0	3	FT%	7-11	63.6%
6	JJ Wheat	02:26	0-0	0-0	2-2	0	0	0	0	1	2	0	0	0	0	0	-2	Dead	Ball Rebo	unds: 2, 0
Tea	m					1	4	5			0		1							
Tota	als		20-52	7-25	7-11	6	33	39	16	11	54	15	14	6	6	2	-10			
												Т	echr	ical	Fou	ls::N	ONE			

				FG	3P	FT	Re	hou	nds	Fο	uls					Blo	cks	
NO.	Name		Min	M-A	M-A	M-A			тот		FD	TP	AS	то	ST	BS	BA	+/-
0	Malik Dia	F	25:04	2-8	1-3	0-0	3	10	13	1	1	5	2	1	0	1	0	2
3	Sean Pedulla	G	35:39	8-19	7-16	4-4	0	4	4	2	5	27	2	1	4	0	1	15
5	Jaylen Murray	G	32:38	2-11	2-7	0-0	0	2	2	1	1	6	5	0	1	0	2	5
7	Davon Barnes	G	33:49	3-10	1-6	0-0	4	4	8	1	1	7	3	0	1	0	1	7
14	Dre Davis	G	21:44	1-7	0-3	2-4	4	1	5	2	2	4	0	0	0	0	0	-11
4	Jaemyn Brakefield		30:06	5-5	2-2	2-4	0	5	5	2	5	14	4	3	0	0	0	15
8	Eduardo Klafke		08:11	0-0	0-0	0-0	0	0	0	1	0	0	2	2	1	0	0	11
1	Mikeal Brown-Jones		12:49	0-4	0-1	1-2	0	1	1	1	1	1	0	2	0	1	2	6
Tear	n						3	1	4			0		0				
Tota	ls			21-64	13-38	9-14	14	28	42	11	16	64	18	9	7	2	6	10

							Te	echnic	al Fouls	::N
	USA	OM	Points from	USA	OM	Period	hu D	orlad C	ooring.	
Biggest lead	2 (1st 18:10)	14 (1 st 0:54)	Turnovers	13	18	renou	1st	2nd	TOT	
Best Scoring Run	10(1 st 8:14)	14(1 st 0:54)	Paint	20	14					
Lead Changes		5	Second Chance	7	14	USA	26	28	54	
Times Tied		1	Fast Breaks	10	7	ОМ	38	26	64	
Time with Lead	01:10	25:40	Rench	20	15	OW	38	20	04	

GAME 4 • vs. COLORADO STATE • NOV. 16

NC44

Official Basketball Box Score - Final **Colorado St. at Ole Miss** 11/16/24 Landers Center, Southaven, Miss 2024-25 Men's Basketball

																		Ome		AL PROBETTO, Y	*** FOWER G	, utasuri Dan
Color	ado St 69		Re	cord: 3-	1																	
				FG	3P	FT	Re	bou	nds	Fo	uls	TD	40	то	от	Blo	cks	+/-		Shootii	ng By Pe	riod
NO.	Name		Min	M-A	M-A	M-A	OR	DR	TOT	PF	FD	11	AS	10	31	BS	BA	+/-	151	FG%	11-27	40.7%
35	Kyle Jorgensen	F	15:52	1-2	0-0	4-4	0	3	3	3	3	6	1	1	0	0	0	-8		3PT%	3-13	23.1%
0	Kyan Evans	G	28:28	2-8	1-6	0-0	1	1	2	4	1	5	3	3	0	0	0	-14		FT%	1-1	100%
10	Nique Clifford	G	37:59	8-12	1-4	1-2	1	6	7	3	3	18	5	2	0	1	0	-10	2 ⁿ	d FG%	14-24	58.3%
15	Jalen Lake	G	33:42	8-14	5-7	0-0	0	3	3	1	3	21	2	0	0	0	1	-17		3PT%	6-13	46.2%
25	Ethan Morton	G	33:45	0-3	0-2	0-0	0	3	3	4	1	0	4	2	0	0	0	-14		FT%	9-10	90%
8	Jaylen Crocker-Johnson		22:24	3-5	0-1	5-5	2	2	4	3	4	11	1	3	0	0	0	-9	GP	M FG%	25-51	49.0%
13	Bowen Born		14:59	2-6	2-6	0-0	0	0	0	3	0	6	2	1	0	0	0	-8		3PT%	9-26	34.6%
11	Keshawn Williams		11:07	0-0	0-0	0-0	1	1	2	0	0	0	1	2	0	0	0	3		FT%	10-11	90.9%
23	Nikola Djapa		01:44	0-0	0-0	0-0	0	1	1	1	0	0	0	0	0	0	0	2		Dead	Ball Rebo	unds: 1, 0
Tear	n						2	2	4			2		1								
Tota	ils			25-51	9-26	10-11	7	22	29	22	15	69	19	15	0	1	1	-15				
													Te	echn	ical	Fou	ls::N	ONE				

Ole M	liss - 84		Re	cord: 4-	0														
NO.	Name		Min	FG M-A	3P M-A	FT M-A		bou DR	nds TOT	Fo PF		ΤP	AS	то	ST	Blo	cks BA	+/-	S 1 st F
0	Malik Dia	F	18:26	5-7	1-2	0-0	1	4	5	2	0	11	2	0	1	0	0	7	3
3	Sean Pedulla	G	36:01	4-7	1-2	0-2	0	4	4	2	3	9	2	2	2	0	0	12	F
5	Jaylen Murray	G	32:58	4-6	2-3	6-6	0	2	2	1	6	16	6	0	2	0	0	11	2 nd F
11	Matthew Murrell	G	31:55	3-9	2-3	2-2	1	2	3	2	1	10	1	1	0	0	0	11	3
14	Dre Davis	G	23:01	4-10	1-4	2-3	3	1	4	2	3	11	1	1	2	1	0	8	F
4	Jaemyn Brakefield		19:55	2-7	1-2	1-2	0	4	4	1	2	6	2	0	0	0	1	11	GM F
7	Davon Barnes		20:34	2-4	1-2	2-2	0	1	1	1	1	7	1	0	0	0	0	8	3
1	Mikeal Brown-Jones		12:08	4-5	0-1	6-9	1	0	1	2	6	14	0	0	2	0	0	0	F
8	Eduardo Klafke		04:32	0-0	0-0	0-0	0	0	0	2	0	0	0	0	0	0	0	8	_
6	Robert Cowherd		00:30	0-0	0-0	0-0	0	0	0	0	0	0	0	0	0	0	0	-1	
Tear	n						3	1	4			0		0					
Tota	ls			28-55	9-19	19-26	9	19	28	15	22	84	15	4	9	1	1	15	1
													-						

	SI	nooti	ng By P	eriod
•	1 st FC	3%	18-35	51.4%
	3F	РТ%	6-12	50.0%
2	FI	1%	3-4	75%
ı	2 nd F0	3%	10-20	50.0%
ı	3F	PT%	3-7	42.9%
ı	FI	1%	16-22	72.7%
	GM F	3%	28-55	50.9%
ı	3F	PT%	9-19	47.4%
ı	FI	1%	19-26	73.1%
ı		Dead	Ball Reb	ounds: 3, 0

							16	cunica	ii rouis	::1
	CSU	OM	Points from	CSU	ОМ					
Biggest lead	0 (1 st 20:00)	24 (1 st 2:28)	Turnovers	8	22	Period	, ,	2nd	TOT	
Best Scoring Run	6(2 nd 8:24)	8(1 st 13:06)		24	30		1st			1
Lead Changes)	Second Chance	8	10	CSU	26	43	69	ı
Times Tied)	Fast Breaks	0	7	ОМ	45	39	84	
Time with Lead	00:00	39:31	Bench	17	27	OW	45	39	04	



GAME 5 • vs. ORAL ROBERTS • NOV. 21

NC44

Official Basketball Box Score - Fina Oral Roberts at Ole Miss

Game Time: 7:00 PM Game Duration: 1:56 Attendance: 6.873

Oral	Roberts - 68		Re	cord: 2-	4																	
				FG	3P	FT	Re	bou	nds	Fo	uls	Ŧ	• •	то	ОТ.	Blo	cks	,		Shooti	ng By Pe	riod
NO.	Name		Min	M-A	M-A	M-A	OR	DR	TOT	PF	FD	IP	AS	10	51	BS	BA	+/-	1 st	FG%	16-31	51.6%
13	Carlos Rosario	F	21:02	0-2	0-2	3-5	0	1	1	2	5	3	1	4	1	0	0	-25		3PT%	6-15	40.0%
64	Sam Alajiki	F	28:17	4-8	3-7	3-3	0	3	3	1	3	14	0	4	2	0	0	-19		FT%	2-2	100%
22	Josh Jones	С	26:02	2-5	0-0	0-0	2	3	5	4	1	4	0	3	1	0	1	-33	2 ^{nc}	FG%	7-23	30.4%
10	Issac McBride	G	33:04	4-13	1-8	4-5	0	1	1	0	4	13	4	5	1	0	0	-35		3PT%	3-14	21.4%
12	Jalen Miller	G	20:27	3-4	0-0	0-1	0	2	2	2	2	6	1	1	0	0	0	-20		FT%	11-16	68.8%
5	Darius Robinson Jr.		31:15	8-14	3-7	0-0	0	2	2	3	3	19	2	3	1	0	0	-19	GN	1FG%	23-54	42.6%
4	Jackson Skipper		14:43	1-3	1-3	3-4	0	1	1	1	2	6	0	0	0	0	0	-8		3PT%	9-29	31.0%
11	Mathok Majok		05:56	0-0	0-0	0-0	1	1	2	1	0	0	0	1	0	0	0	2		FT%	13-18	72.2%
7	Pablo Navarro		10:20	1-2	1-1	0-0	1	0	1	0	0	3	0	0	0	0	1	-12	_	Dead	Ball Rebo	unds: 2. 1
1	Braeden Moore		04:53	0-2	0-1	0-0	0	0	0	0	0	0	0	0	0	0	0	4				
25	Luke Gray		04:01	0-1	0-0	0-0	0	0	0	0	0	0	0	0	0	0	1	5				
Tear	n						6	5	11			0		0								
Tota	ıls			23-54	9-29	13-18	10	19	29	14	20	68	8	21	6	0	3	-32				
_													т.	aaba	lool	East	lau:N	ONE				

Ole N	liss - 100		Re	ecord: 5	-0															
				FG	3P	FT	Re	bοι	ınds	Fo	uls	TP	AS	τ0	ОТ.	Blo	cks	+/-	Sho	oting By Pe
NO.	Name		Min	M-A	M-A	M-A	OR	DR	TOT	PF	FD	IP	AS	10	51	BS	BA	+/-	1st FG%	18-35
0	Malik Dia	F	24:35	3-6	1-2	1-2	2	6	8	3	1	8	1	1	0	0	0	24	3PT	% 4-13
1	Mikeal Brown-Jones	F	15:46	6-9	0-1	0-0	3	0	3	3	0	12	1	2	0	1	0	15	FT%	10-15
3	Sean Pedulla	G	28:12	6-10	3-5	4-4	2	5	7	3	3	19	3	1	5	0	0	28	2nd FG%	19-34
5	Jaylen Murray	G	21:07	2-6	1-3	0-0	0	0	0	3	0	5	6	0	2	0	0	17	3PT	% 6-13
11	Matthew Murrell	G	27:45	7-14	2-6	3-4	0	0	0	2	3	19	4	1	3	0	0	32	FT%	6-7
4	Jaemyn Brakefield		17:37	5-8	1-2	2-3	0	3	3	0	3	13	5	1	1	0	0	22	GM FG%	37-69
7	Davon Barnes		22:56	4-7	1-3	4-6	4	2	6	3	3	13	4	0	1	0	0	33	3PT	% 10-26
8	Eduardo Klafke		17:19	1-2	1-2	2-3	1	1	2	1	1	5	1	0	0	0	0	6	FT%	16-22
10	John Bol		08:13	2-3	0-0	0-0	0	1	1	1	0	4	0	2	0	1	0	-11	Des	ad Ball Rebo
21	Ja'Von Benson		07:52	1-2	0-0	0-0	1	2	3	1	0	2	0	0	0	0	0	-2		
6	Robert Cowherd		06:37	0-1	0-1	0-0	1	0	1	0	0	0	1	0	1	1	0	-2		
55	Cam Brent		02:01	0-1	0-1	0-0	0	1	1	0	0	0	0	0	0	0	0	-2		
Tear	n						0	2	2			0		0						
Tota	ıls			37-69	10-26	16-22	14	23	37	20	14	100	26	8	13	3	0	32		
_				-			_	_	_	_	_	_	_	_	_	_	_	_		

								_
	ORU	OM	Points from	ORU	OM			_
Biggest lead	4 (48] 40.04)	37 (2 nd 5:03)		UNU		Period	by P	8
	4 (1** 18:31)	37 (2 5:03)	Turnovers	4	37		1st	
Best Scoring Run	9(1st 6:39)	14(1st 15:13)	Paint	16	44	T	 	t
Lead Changes		2	Second Chance	4	17	ORU	40	
Times Tied		2	Fast Breaks	3	18	ОМ	50	İ
Time with Lead	01:30	37:26	Bench	28	37	OW	50	ı

28 68

50 100

51.4% 30.8% 66.7% 55.9% 46.2% 85.7% 53.6% 38.5% 72.7%

GAME 6 • vs. BYU • NOV. 28

Official Basketball Box Score - Final BYU at Ole Miss 11/28/24 LionTree Arena, La Jolla 2024-25 Men's Basketball

Game Time: 2:30 PM Game Duration: 2:53 Attendance: 4 000

Specified to the control of the cont

lame anon Catchings F beba Keita C gor Demin G		FG M-A 6-14 0-0	3P M-A 5-10	FT M-A 0-1			nds TOT	PF	FD	TP	AS	то	ST	Blo BS	cks BA	+/-
anon Catchings F leba Keita C Igor Demin G	32:14 18:22	6-14	5-10					• •			2		31	BS	BA	7/-
leba Keita C gor Demin G	18:22			0-1	2	^										
gor Demin G		0-0				2	4	4	2	17	0	3	0	0	0	-8
	20.24		0-0	0-0	1	6	7	3	1	0	3	0	0	0	0	-5
	30.34	5-13	2-9	4-7	0	3	3	2	4	16	4	5	1	1	0	-14
lichie Saunders G	33:14	4-13	1-7	7-8	2	3	5	4	4	16	0	2	2	0	1	-13
allin Hall G	29:03	1-3	0-2	0-0	1	0	1	3	0	2	4	0	1	0	0	-9
ousseyni Traore	23:51	5-8	0-0	6-6	2	4	6	3	5	16	3	3	1	1	0	-5
revin Knell	20:16	2-6	2-5	2-2	1	1	2	4	2	8	1	0	0	0	0	-6
fihailo Boskovic	17:13	3-5	2-4	2-2	0	1	1	1	2	10	0	1	0	0	0	9
lawson Baker	09:47	0-2	0-1	0-0	1	3	4	4	0	0	0	1	0	0	0	2
fawot Mag	00:52	0-0	0-0	0-0	0	1	1	1	0	0	0	0	0	0	0	-2
rey Stewart	00:39	0-0	0-0	0-0	0	0	0	0	0	0	0	0	0	0	0	-1
lijah Crawford	02:55	0-0	0-0	0-0	0	0	0	0	0	0	0	0	0	0	0	-3
					1	2	3			0		2				
1		26-64	12-38	21-26	11	26	37	29	20	85	15	17	5	2	1	-11
1000	chie Saunders G allin Hall G ousseyni Traore vevin Knell ihailo Boskovic awson Baker awot Mag ey Stewart	hie Saunders G 33:14 allin Hall G 29:03 ousseyni Traore 23:51 evin Knell 20:16 ihalio Boskovic 17:13 awson Baker 09:47 awsot Mag 00:52 ey Stewart 00:39	chie Saunders Gl 33:14 4-13 allin Hall G 29:03 1-3 susseyni Traore 25:1 5-8 evin Knell 20:16 2-6 haliol Boskovic 17:13 2-6 swson Baker 09:47 0-2 swson Baker 00:52 0-0 vey Stewart 00:39 0-0 jah Crawford 02:55 0-0	Chie Saunders G 33:14 4:13 1.7 Jalin Hall 29:03 1:3 0.0 Jusseyni Traore 23:51 5:8 0.0 evin Knell 20:16 2:6 2:5 Jahalio Boskovic 17:13 3:5 2:4 awson Baker 09:47 0:2 0:1 waton Mag 00:52 0:0 0.0 rey Stewart 00:39 0:0 0.0 jah Crawford (2:55) 0:0 0:0	Chie Saunders G 33:14 4:13 1-7 7-8.8 allin Hall G 2903 1-3 0-2 0-0 0-0 0-0 0-0 0-0 0-0 0-0 0-0 0-0	chie Saunders G 33:14 4-13 1-7 7-8 2 allin Hall G 29:03 1-3 0-2 0-0 1 usseyni Traore 25:51 5-8 0-0 6-6 2 ewh Knell 20:16 2-6 2-5 2-2 1 hallo Boskowic 17:13 3-5 2-2 2-2 0 awson Baker 09:47 0-2 0-1 0-0 1 awot Meg 00:52 0-0 0-0 0-0 0-0 0-0 oy Stewart 00:39 0-0 0-0 0-0 0-0 0-0	Chie Saunders G 33:14 4:13 1.7 7.8 2 3 3 1 4:13 1.7 7.8 2 3 3 1 4:13 1.7 7.8 2 3 3 1 5 1 5 8 1 5	Chie Saunders G 33.14 4.13 1.7 7-8 2 3 5 5 1 1 1 1 1 1 1 1 1 2 3 1 5 1 1 1 1 1 1 1 1 1 1 1 1 1 1 1 1 1	Chie Saunders G 33:14 4-13 1-7 7-8 2 3 5 4 4 2 4 1 1 1 1 1 1 1 1 1 7 7 8 2 3 5 4 4 1 1 1 1 1 1 1 1 1 1 1 1 1 1 1 1 1	Chie Saunders G 33:14 4-13 1-7 7-8 2 3 5 4 4 4 1 1 1 1 1 1 1 1 1 1 1 1 1 1 1 1	Chie Saunders G 3314 4413 17, 7-8 2 3 5 5 4 4 16 allin Hall G 32903 1-3 0-2 0-0 1 0 3 0 2 0 allin Hall G 32903 1-3 0-2 0-0 1 0 3 0 2 asseyni Traore 2351 5-8 0-0 6-6 2 4 6 3 5 16 evin Knell 2016 2-6 2-5 2-2 1 1 2 2 4 2 8 hallo Boskovic 17:73 3 5 2-4 2-2 0 1 1 2 4 2 8 hallo Boskovic 17:73 3 5 2-4 2-2 0 1 1 2 4 2 0 awson Bater 09-47 0-2 0-1 0-0 1 3 4 4 0 0 awson Bater 09-47 0-2 0-1 0-0 1 3 4 4 0 0 awson Bater 09-47 0-2 0-1 0-0 0 1 3 1 4 0 0 ey Stewart 00:39 0-0 0-0 0-0 0 0 0 0 0 0 0 ey Stewart 00:39 0-0 0-0 0-0 0 0 0 0 0 0 0 ey Stewart 00:39 0-0 0-0 0-0 0 0 0 0 0 0 0 ey Stewart 00:39 0-0 0-0 0-1 0 1 2 3 0 ey Stewart 00:39 0-0 0-0 0-1 0 1 2 3 0 ey Stewart 00:39 0-0 0-0 0-1 0 1 2 3 0 ey Stewart 00:39 0-0 0-0 0-1 0 1 2 3 0 ey Stewart 00:39 0-0 0-0 0-1 0 1 2 3 0 ey Stewart 00:39 0-0 0-0 0-1 0 1 2 3 0 ey Stewart 00:39 0-0 0-0 0-1 0 1 2 3 0 ey Stewart 00:39 0-0 0-0 0-0 0 0 0 0 0 0 0 0 ey Stewart 00:39 0-0 0-0 0-0 0 0 0 0 0 0 0 0 ey Stewart 00:39 0-0 0-0 0-0 0 0 0 0 0 0 0 0 0 ey Stewart 00:39 0-0 0-0 0-0 0 0 0 0 0 0 0 0 0 ey Stewart 00:39 0-0 0-0 0-0 0 0 0 0 0 0 0 0 0 ey Stewart 00:39 0-0 0-0 0-0 0 0 0 0 0 0 0 0 0 0 ey Stewart 00:39 0-0 0-0 0-0 0 0 0 0 0 0 0 0 0 0 ey Stewart 00:39 0-0 0-0 0-0 0 0 0 0 0 0 0 0 0 0 ey Stewart 00:39 0-0 0-0 0-0 0 0 0 0 0 0 0 0 0 0 0 0 0	Chie Saunders G 33:14 4-13 1-7 7-8 2 3 5 5 4 4 16 0 2 1 1 1 1 1 1 1 1 1 1 1 1 1 1 1 1 1 1	Chie Saunders G 33:14 4-13 1-7 7-8 2 3 5 5 4 4 16 0 2 2 18 11 Hall G 29203 1-3 0 2 0-0 1 1 3 3 0 2 4 5 0 1 1 1 1 1 1 1 1 1 1 1 1 1 1 1 1 1 1	Chie Saunders G 33:14 4-13 1-7 7-8 2 3 5 4 4 16 0 2 2 2 2 18 11 Hall 2 2 2 2 3 1 5 4 4 16 0 2 2 2 2 18 11 Hall 2 2 2 2 3 1 5 1 3 3 1 2 2 2 3 1 1 Hall 2 2 2 3 1 1 1 Hall 2 2 3 1 1 1 1 1 1 1 1 1 1 1 1 1 1 1 1 1	Chie Saunders G 33:14 4:13 1-7; 7-8 2 3 5 5 4 4 1 56 0 2 2 2 0 1 1 1 1 1 1 1 1 1 1 1 1 1 1 1	Chie Saunders G 33:14 4-13 1-7 7-8 2 3 5 5 4 4 16 0 2 2 0 1 0 1 0 1 1 1 1 1 1 1 1 1 1 1 1

										eci	IIIIC	ai FC	ui5.	005	KUVIL		1.01	
Ole N	liss - 96	Re	ecord: 6	-0														
			FG	3P	FT	Re	bou	nds	Fo	uls	-	•	то	~=	Blo	cks	+/-	
NO.	Name	Min	M-A	M-A	M-A	OR	DR	TOT	PF	FD	IP	AS	10	51	BS	BA	+/-	1 St
0	Malik Dia !	16:10	2-6	0-2	1-2	0	5	5	2	5	5	0	0	0	0	0	-11	
3	Sean Pedulla (38:01	3-7	2-3	5-6	1	4	5	3	4	13	3	2	2	0	0	3	
5	Jaylen Murray (39:08	10-14	3-4	5-5	1	4	5	1	3	28	5	2	1	0	0	19	2 ^{nc}
11	Matthew Murrell (35:24	6-11	0-3	6-6	0	3	3	2	3	18	0	1	2	0	0	12	
14	Dre Davis	32:48	4-9	0-1	10-14	1	5	6	4	9	18	1	1	3	0	0	16	
4	Jaemyn Brakefield	21:07	1-7	0-1	2-3	2	4	6	2	2	4	2	1	0	0	2	12	ОТ
1	Mikeal Brown-Jones	16:24	4-6	0-0	0-0	2	2	4	5	1	8	0	0	0	1	0	4	
7	Davon Barnes	18:03	1-4	0-3	0-0	0	0	0	1	1	2	0	2	1	0	0	-2	GN
8	Eduardo Klafke	07:55	0-0	0-0	0-0	0	1	1	1	0	0	0	0	1	0	0	2	Giv
Tear	n					3	1	4			0		0					
Tota	ıls		31-64	5-17	29-36	10	29	39	21	28	96	11	9	10	1	2	11	_

		ny by re	
1 st	FG%	17-34	50.0%
	3PT%	3-11	27.3%
	FT%	2-4	50%
2 nd	FG%	11-26	42.3%
	3PT%	2-6	33.3%
	FT%	14-19	73.7%
OT	FG%	3-4	75.0%
	3PT%	0-0	0.0%
	FT%	13-13	100%
GM	FG%	31-64	48.4%
	3PT%	5-17	29.4%
	FT%	29-36	80.6%
	Dead	Ball Rebo	unds: 3, 0
	2 nd OT	1st FG% 3PT% FT% 2nd FG% 3PT% FT% OT FG% 3PT% FT% GM FG% 3PT% FT%	1st FG% 17-34 3PT% 3-11 FT% 2-4 2nd FG% 11-26 3PT% 2-6 FT% 14-19 OT FG% 3-4 3PT% 0-0 FT% 13-13 GM FG% 31-64 3PT% 5-17

	BYU	MISS	Poin
Biggest lead	10 (1 st 8:01)	11 (1 st OT 0:42)	Turr
Best Scoring Run	8 (1 st 16:37)	8 (1 st OT 0:42)	Pain
Lead Changes		6	Sec
Times Tied		9	Fast
Time with Lead	17:45	20:27	Ben

nts from	BYU	MISS	Ī	Perio	d by	Peri	od Sc	oring
novers	13	23	İ		1st	2nd	OT1	TOT
nt	26	40	Ì	BYU				85
ond Chance	17	12		BYU	42	35	8	85
t Breaks	7	12	Ì	MISS	20	20	19	96
nch	34	14		MISS	39	36	19	90

GAME 7 • vs. PURDUE • NOV. 29

icial Basketball Box Score - Final Ole Miss at Purdue 11/29/24 LionTree Arena, La Jola 2024-25 Mer/s Basketball

Shooting By Pe
1st FG% 14-24
3PT% 7-14
FT% 7-9
2nd FG% 12-24
3PT% 3-8
FT% 11-17
GM FG% 26-48
3PT% 10-22
FT% Dead Ball Rebo

58.3% 50.0% 77.8% 50.0% 37.5% 64.7% 54.2% 45.5% 69.2%

Ole I	Niss - 78		R	ecord: (5-1														_		
				FG	3P	FT	Re	bou	ınds	Fo	uls	ΤD	46	то	СТ	Blo	cks	+/-	Shooti	ng By Pe	riod
NO.	Name		Min	M-A	M-A	M-A	OR	DR	TOT	PF	FD	IP	AS	10	31	BS	BA	+/-	1st FG%	12-31	38.7%
0	Malik Dia	F	10:04	2-5	0-1	0-0	0	2	2	2	0	4	1	0	0	0	0	-3	3PT%	8-20	40.0%
3	Sean Pedulla	G	25:36	2-6	2-5	0-0	0	4	4	4	0	6	3	1	1	0	0	-5	FT%	2-3	66.7%
5	Jaylen Murray	G	38:02	3-10	3-6	4-5	0	0	0	2	3	13	9	2	2	0	2	0	2 nd FG%	14-30	46.7%
11	Matthew Murrell	G	32:43	5-11	4-10	0-0	0	0	0	3	1	14	0	1	2	0	0	-1	3PT%	7-16	43.8%
14	Dre Davis	G	31:29	2-11	1-4	4-5	3	3	6	2	3	9	3	0	0	0	1	-8	FT%	9-10	90%
4	Jaemyn Brakefield		23:48	7-11	1-5	3-3	2	3	5	3	3	18	0	0	1	1	0	-6	GM FG%	26-61	42.6%
1	Mikeal Brown-Jones		10:07	2-3	2-2	0-0	1	1	2	2	2	6	0	2	0	0	0	1	3PT%	15-36	41.7%
7	Davon Barnes		08:52	0-0	0-0	0-0	1	0	1	1	0	0	0	0	1	0	0	-2	FT%	11-13	84.6%
6	Robert Cowherd		03:41	0-0	0-0	0-0	0	0	0	1	0	0	0	0	0	0	0	1	Dead	Ball Rebo	ounds: 0, 0
8	Eduardo Klafke		15:38	3-4	2-3	0-0	0	2	2	0	0	8	0	0	0	0	0	13			
Tea	n						3	1	4			0		1							
Tota	als			26-61	15-36	11-13	10	16	26	20	12	78	16	7	7	1	3	-2			
													T	achr	ical	Fou	le: N	ONE			

Purdu	ue - 80		R	ecord:	7-1													
				FG	3P	FT	Re	bοι	ınds	Fo	uls	тр	۸C	то	ет	Blo	cks	+
NO.	Name		Min	M-A	M-A	M-A	OR	DR	TOT	PF	FD	11	~3	10	31	BS	BA	Τ/
4	Trey Kaufman-Renn	F	35:47	8-12	0-0	9-15	3	10	13	1	10	25	3	1	0	0	0	7
23	Camden Heide	F	32:38	0-2	0-2	2-2	2	3	5	3	2	2	1	1	0	1	0	-2
2	Fletcher Loyer	G	35:28	4-7	3-5	2-3	0	3	3	0	2	13	2	2	0	0	0	2
3	Braden Smith	G	40:00	6-11	4-6	2-2	1	5	6	3	2	18	11	2	0	0	0	2
5	Myles Colvin	G	24:52	8-11	3-5	1-2	1	3	4	2	2	20	0	3	2	1	0	6
1	Caleb Furst		11:35	0-1	0-0	2-2	2	2	4	2	2	2	2	1	0	1	1	-1
24	Gicarri Harris		14:53	0-4	0-4	0-0	0	0	0	1	0	0	0	0	0	0	0	-6
0	C.J. Cox		04:47	0-0	0-0	0-0	0	0	0	0	0	0	0	0	0	0	0	5
Tear	n						2	0	2			0		2				
Tota	ıls			26-48	10-22	18-26	11	26	37	12	20	80	19	12	2	3	1	2
													Te	echr	ical	Foul	s: N	ON

	MISS	Purdue
Biggest lead	7 (2 nd 9:14)	17 (1 st 9:45)
Best Scoring Run	8 (2 nd 10:48)	11 (1 st 12:11)
Lead Changes		2
Times Tied		2
Time with Lead	00-07	30-25

oints from	MISS	Purdue	Period by	Per	iod S	coring
urnovers	11	14		1st	2nd	TOT
Paint	20	28	MISS	34	44	70
econd Chance	12	8	MISS	34	44	78
ast Breaks	4	10	Purdue	42	38	80
Bench	32	2	Puraue	42	36	80

GAME 8 • vs. LOUISVILLE • DEC. 3

NC44

micial Basketball Box Score - Fina Ole Miss at Louisville 12/03/24 KFC Yuml Center, Louisville 2024-25 Men's Basketball

Die N	liss - 86		Re	cord: 7-	1																
				FG	3P	FT	Re	bou	nds	Fo	uls	ΤP	AS	Τ0	ОТ.	Blo	cks	,	Shooti	ng By Pe	eriod
NO.	Name		Min	M-A	M-A	M-A	OR	DR	тот	PF	FD	IP	AS	10	51	BS	BA	+/-	1st FG%	15-30	50.0%
0	Malik Dia	F	15:48	3-6	0-0	1-2	1	5	6	3	2	7	2	1	2	0	0	12	3PT%	3-11	27.3%
3	Sean Pedulla	G	27:00	6-11	1-2	3-3	0	2	2	2	4	16	7	2	3	0	0	15	FT%	7-8	87.5%
5	Jaylen Murray	G	32:44	4-10	2-5	0-0	0	2	2	2	1	10	2	0	0	1	0	22	2 nd FG%	19-30	63.3%
11	Matthew Murrell	G	26:14	4-7	0-2	0-0	0	5	5	1	0	8	0	0	1	1	0	9	3PT%	5-9	55.6%
14	Dre Davis	G	22:20	9-12	2-3	0-0	1	3	4	3	1	20	2	0	0	1	0	18	FT%	3-5	60%
4	Jaemyn Brakefield		19:04	0-1	0-1	1-2	1	4	5	3	2	1	1	2	1	1	0	15	GM FG%	34-60	56.7%
7	Davon Barnes		18:00	5-8	1-3	0-0	0	1	1	3	0	11	0	0	1	0	0	17	3PT%	8-20	40.0%
1	Mikeal Brown-Jones		14:44	0-2	0-2	5-6	0	2	2	2	4	5	0	1	1	1	0	4	FT%	10-13	76.9%
8	Eduardo Klafke		18:07	3-3	2-2	0-0	1	0	1	1	0	8	0	0	1	0	0	14	Dead	Ball Rebo	unds: 2,
10	John Bol		02:17	0-0	0-0	0-0	0	0	0	0	0	0	0	0	0	0	0	-3			
6	Robert Cowherd		01:51	0-0	0-0	0-0	0	1	1	0	0	0	0	0	0	0	0	-4			
21	Ja'Von Benson		01:51	0-0	0-0	0-0	0	0	0	1	0	0	0	1	0	0	0	-4			
Tear	n						2	0	2			0		1							
Tota	ls			34-60	8-20	10-13	6	25	31	21	14	86	14	8	10	5	0	23			

3PT	% 3-11	27.3%
FT%	7-8	87.5%
2 nd FG%	19-30	63.3%
3PT	% 5-9	55.6%
FT%	3-5	60%
GM FG%	34-60	56.7%
3PT	% 8-20	40.0%
FT%	10-13	76.9%
De	ad Ball Rebo	ounds: 2, 0

Louis	sville - 63		Re	cord: 5-	3														
				FG	3P	FT	Re	bou	nds	Fo	uls	ΤP	24	то	ет	Blo	cks	+/-	ıΓ
NO.	Name		Min	M-A	M-A	M-A	OR	DR	TOT	PF	FD		73		٥.	BS	BA	T /-	H
93	Noah Waterman	F	26:13	1-6	1-4	1-2	5	4	9	3	2	4	1	1	0	0	2	-11	и
1	J'Vonne Hadley	G	34:32	5-8	0-1	2-4	4	5	9	0	3	12	2	3	0	0	0	-22	и
5	Terrence Edwards Jr.	G	26:13	2-13	0-5	4-8	2	0	2	4	5	8	1	1	0	0	0	-10	H
6	Reyne Smith	G	30:27	3-10	2-8	0-0	0	2	2	1	0	8	0	0	0	0	1	-21	П
24	Chucky Hepburn	G	35:39	5-10	2-6	7-9	0	2	2	3	5	19	4	4	0	0	1	-26	и
0	James Scott		21:57	1-1	0-0	4-5	3	6	9	2	3	6	0	1	0	0	0	-7	ı
9	Khani Rooths		22:42	2-9	0-6	2-2	1	2	3	1	3	6	0	2	2	0	1	-14	и
13	Frank Anselem-Ibe		02:17	0-0	0-0	0-0	0	0	0	0	0	0	0	0	0	0	0	-4	и
Tear	n						2	0	2			0		0					ľ
Tota	ils			19-57	5-30	20-30	17	21	38	14	21	8	8	12	2	0	5	-23	ı

SHOOL	ng by Pe	riou
1 st FG%	10-28	35.7%
3PT%	1-13	7.7%
FT%	10-13	76.9%
2 nd FG%	9-29	31.0%
3PT%	4-17	23.5%
FT%	10-17	58.8%
GM FG%	19-57	33.3%
3PT%	5-30	16.7%
FT%	20-30	66.7%
Dead	Ball Rebo	unds: 6, 0

	MIS	LOU	Points from	MIS	LOU				
Biggest lead	27 (2 nd 2:16)	2 (1 St 18·47)	Turnovers	15	2	Period			
	,	,	Turriovers	_	/		1st	2nd	TOT
Best Scoring Run	8(2 nd 6:44)	4(1 st 5:16)	Paint	48	26	MIS	40	46	86
ead Changes	1	1	Second Chance	5	12	MIS	40	46	86
Times Tied	()	Fast Breaks	10	0	LOU	31	32	63
Time with Lead	38:29	00:18	Bench	25	12	LOU	31	32	63

GAME 9 • vs. LINDENWOOD • DEC. 7

NC44

NC44

inde	nwood - 53		Re	cord: 3-	6														
				FG	3P	FT	Re	bou	nds	Fo	uls	ΤP	AS	то	ст	Blo	cks	+/-	
NO.	Name		Min	M-A	M-A	M-A	OR	DR	TOT	PF	FD	11	AS	10	31	BS	BA	+/-	1 st F
5	Jaylon McDaniel	F	17:45	1-3	0-0	0-0	2	1	3	1	1	2	1	1	0	0	2	-22	3
3	Markeith Browning II	G	29:32	2-12	1-5	2-4	3	5	8	2	3	7	3	5	1	0	2	-21	
10	Jadis Jones	G	32:22	4-9	0-2	1-3	1	4	5	2	2	9	0	4	0	1	2	-25	2 nd F
12	Anias Futrell	G	02:45	1-2	1-2	0-0	0	1	1	0	0	3	0	0	0	0	0	1	3
34	Clayton Jackson	G	24:02	3-6	1-3	1-2	0	0	0	1	1	8	2	1	2	0	0	-12	F
2	Reggie Bass		33:43	3-8	2-5	2-2	1	5	6	1	4	10	2	3	1	0	1	-30	GM F
4	Jordan Wildy		16:52	0-1	0-0	2-2	1	1	2	3	1	2	0	0	0	1	0	-6	3
15	Nathan Johnson Jr.		16:25	2-5	1-3	2-2	0	1	1	5	1	7	0	0	0	0	0	-15	
1	Colin Ruffin		09:42	0-1	0-0	1-3	0	2	2	2	1	1	1	0	1	0	1	-9	
11	Jalen Bouknight		07:37	1-3	0-1	0-0	0	0	0	1	0	2	0	0	0	0	0	-14	
13	Aly Tounkara		05:23	0-0	0-0	0-1	0	1	1	0	2	0	0	0	0	0	0	-5	
0	RJ Horry		01:56	1-1	0-0	0-0	0	0	0	1	0	2	0	0	0	0	0	-4	
21	Alex Nokes		01:56	0-0	0-0	0-0	0	0	0	0	0	0	0	0	0	0	0	-3	
Tear	n					-	3	3	6			0		1					
Tota	ls			18-51	6-21	11-19	11	24	35	19	16	53	9	15	5	2	8	-33	

	Shooti	ng By Pe	eriod
1 st	FG%	10-26	38.5%
	3PT%	5-13	38.5%
	FT%	8-10	80%
2 nd	FG%	8-25	32.0%
	3PT%	1-8	12.5%
	FT%	3-9	33.3%
GM	FG%	18-51	35.3%
	3PT%	6-21	28.6%
	FT%	11-19	57.9%
	Dead	Ball Rebo	unds: 2, 0

<i>,</i> ,,,,,,,,,,,,,,,,,,,,,,,,,,,,,,,,,,,	liss - 86	_	ne	cord: 8-					-	-	_	_	_			-		
				FG	3P	FT	Re	bou	ınds	Fo	uls	ΤP	ΔS	то	ST	Blo	cks	+/
NO.	Name		Min	M-A	M-A	M-A	OR	DR	TOT	PF	FD		~~		٠.	BS	BA	
0	Malik Dia	T	14:21	2-6	1-2	0-0	2	2	4	2	1	5	1	0	0	1	0	6
3	Sean Pedulla	G	29:37	5-12	4-7	5-5	1	5	6	2	4	19	3	0	0	1	0	2
5	Jaylen Murray	G	31:01	3-6	0-3	0-0	0	4	4	3	0	6	7	3	3	1	0	1
7	Davon Barnes	G	22:12	5-12	1-6	0-0	0	2	2	1	1	11	0	0	3	0	0	1
14	Dre Davis	G	28:59	4-8	0-2	4-6	2	4	6	1	3	12	2	3	1	3	0	2
1	Mikeal Brown-Jones		16:47	6-7	0-0	2-3	1	1	2	3	5	14	0	0	0	1	1	2
4	Jaemyn Brakefield		22:34	3-5	0-1	1-4	1	4	5	2	3	7	4	1	1	0	1	2
8	Eduardo Klafke		18:45	1-1	1-1	0-0	0	2	2	0	0	3	1	0	0	0	0	2
10	John Bol		05:23	0-0	0-0	0-0	0	0	0	1	0	0	0	0	0	0	0	1
6	Robert Cowherd		04:32	0-1	0-0	0-0	0	0	0	1	0	0	1	0	0	0	0	;
21	Ja'Von Benson		04:09	2-2	1-1	2-2	1	3	4	0	1	7	0	0	0	1	0	1
55	Cam Brent		01:40	0-0	0-0	2-2	0	1	1	0	1	2	0	0	0	0	0	2
Tear	n						1	0	1			0		0				
Tota	ls			31-60	8-23	16-22	9	28	37	16	19	86	19	7	8	8	2	3

	Shooti	ng By Pe	eriod
1 st	FG%	16-34	47.1%
	3PT%	6-16	37.5%
	FT%	1-2	50%
2nd	FG%	15-26	57.7%
	3PT%	2-7	28.6%
	FT%	15-20	75%
GM	FG%	31-60	51.7%
	3PT%	8-23	34.8%
	FT%	16-22	72.7%

Totals			31-00	0-23	10-22	5	20	5	10	13	00	2	,	O	٥	_
												Te	chni	cal	Foul	s:
	LIN	OM	□ i	Points	s from		LIN	ON	П	D		b P	eriod			
Biggest lead	4 (1st 7:38)):42)	Turno			10	12	_	Per		1st	2nd		TOT	9
Best Scoring Run	6(1st 14:02)	12(2 nd 10	0:54)	Paint			18	38	1	-	_	_		+		-
Lead Changes		8		Secor	nd Char	nce	16	13	1	LII	N	33	20	1	53	
Times Tied		7		Fast E	Breaks		2	6	7	01		39	47	Т	86	Т
Time with Lead	04:56	31:34	4	Bench	1		24	33	7	Oi	w	39	47	1	86	
							_		_	_		_	_		_	-

Official Basketball Box Score - Final Southern Miss. at Ole Miss

GAME 10 • vs. SOUTHERN MISS • DEC. 14

South	nern Miss 46	Re	cord: 4-	6													
			FG	3P	FT	Re	bοι	ınds	Fo	uls	TP	•	то	ОТ.	Blo	cks	+/
NO.	Name	Min	M-A	M-A	M-A	OR	DR	TOT	PF	FD	IP	AS	10	51	BS	BA	+/
1	DeAntoni Gordon I	16:41	1-3	0-2	0-0	0	0	0	2	0	2	0	1	0	3	0	-2
13	Denijay Harris I	33:31	6-12	1-1	3-7	1	6	7	1	7	16	2	2	0	3	3	-2
7	Christian Watson	29:59	1-7	0-3	2-2	0	5	5	1	2	4	3	3	1	1	0	-2
10	Cobie Montgomery C	29:36	3-8	3-7	0-0	1	2	3	0	0	9	1	2	1	0	0	-2
20	Jeffery Armstrong C	19:46	0-4	0-2	0-0	0	2	2	2	0	0	3	2	1	0	0	-2
15	Christian Reid	20:20	1-3	0-0	0-0	2	4	6	4	0	2	1	0	0	0	1	-
23	Jose Benitez	17:15	3-3	0-0	0-0	1	0	1	1	2	6	1	3	1	0	0	-4
2	Brewer Carruth	13:19	0-3	0-3	0-0	0	0	0	1	0	0	0	0	1	0	1	-1
0	Alfred Worrell Jr.	07:29	0-4	0-4	0-0	0	2	2	1	0	0	0	2	0	0	0	-4
5	Jett Montgomery	06:55	0-1	0-1	0-0	0	0	0	2	0	0	0	1	0	0	0	-7
30	Lieb Yat	02:59	1-1	0-0	5-6	1	2	3	1	3	7	0	0	0	1	0	-2
14	Trey Alfonso	02:10	0-0	0-0	0-0	1	0	1	0	0	0	1	0	0	0	0	-1
Tear	n					2	2	4			0		1				
Tota	ls		16-49	4-23	10-15	9	25	34	16	14	46	12	17	5	8	5	-3

le M	liss - 77		Re	cord: 9-	1													
				FG	3P	FT	Re	bou	ınds	Fo	uls	TP	AS	то	СТ	Blo	cks	+/-
NO.	Name		Min	M-A	M-A	M-A	OR	DR	TOT	PF	FD	11-	AS	10	31	BS	BA	+/-
0	Malik Dia	F	20:46	3-9	0-5	3-4	0	2	2	1	3	9	0	1	3	1	0	11
3	Sean Pedulla	G	30:57	6-10	6-10	0-0	0	2	2	1	2	18	4	1	1	2	0	26
5	Jaylen Murray	G	32:15	5-9	4-8	0-0	0	3	3	1	0	14	4	1	2	0	0	18
7	Davon Barnes	G	26:26	4-9	0-3	1-2	3	8	11	1	2	9	3	1	0	0	2	27
14	Dre Davis	G	22:19	2-6	0-0	2-4	4	3	7	0	2	6	2	1	0	1	3	19
4	Jaemyn Brakefield		19:14	3-4	2-3	2-2	1	3	4	2	1	10	2	2	4	0	0	23
1	Mikeal Brown-Jones		16:34	1-4	0-0	2-2	3	1	4	3	2	4	1	1	1	1	2	10
8	Eduardo Klafke		18:04	1-3	1-3	0-0	0	2	2	2	0	3	1	0	1	0	0	12
21	Ja'Von Benson		04:22	0-1	0-0	0-2	0	0	0	2	1	0	0	0	0	0	1	0
10	John Bol		06:53	1-3	0-0	2-4	1	0	1	1	3	4	0	1	0	0	0	8
55	Cam Brent		02:10	0-0	0-0	0-0	0	1	1	0	0	0	0	0	0	0	0	1
Tear	n						1	2	3			0		0				
Tota	ıls			26-58	13-32	12-20	13	27	40	14	16	77	17	9	12	5	8	31

	Shootii	ng By Pe	eriod
•	1st FG%	12-28	42.9%
_	3PT%	9-17	52.9%
6	FT%	5-8	62.5%
3	2 nd FG%	14-30	46.7%
7	3PT%	4-15	26.7%
9	FT%	7-12	58.3%
3	GM FG%	26-58	44.8%
)	3PT%	13-32	40.6%
2	FT%	12-20	60.0%
	Dead	Ball Rebo	unds: 2, 0

							Tec	hnica	Fouls:	::NON
	USM	OLE	Points from	IISM	OLE	Dealers	b D.	-11 0		1
Biggest lead	0 (1st 20:00)	33 (2 nd 1:08)	Turnovers	7	24	Period	1st	2nd	TOT	
Best Scoring Run	7(1 st 11:40)	12(1 st 13:13)	Paint	20	22					
Lead Changes		0	Second Chance	3	13	USM	28	18	46	
Times Tied		0	Fast Breaks	4	18	OLE	38	39	77	
Time with Lead	00:00	39:27	Bench	15	21	OLE	30	3	//	

GAME 11 • vs. SOUTHERN • DEC. 17

NC44

Official Basketball Box Score - Fins Southern U. at Ole Miss andy and John Black Pavilion at Ole Mis 2024-25 Men's Basketball

				FG	3P	FT	Re	bou	nds	Fo	uls	1				Blo	cks		Shoot	ing By Pe	eriod
NO.	Name		Min	M-A	M-A	M-A	OR	DR	тот	PF	FD	TP	AS	10	SI	BS	BA	+/-	1 st FG%	13-31	41.99
0	Brentay Noel	F	21:15	2-5	0-2	2-8	1	4	5	2	6	6	0	3	3	3	1	8	3PT%	4-10	40.09
2	Joe Manning	G	18:53	1-4	1-3	0-0	0	2	2	2	0	3	2	2	1	0	1	2	FT%	3-6	509
4	Derrick Tezeno	G	28:45	5-6	1-1	0-0	2	5	7	3	1	11	0	1	2	0	0	1	2 nd FG%	9-27	33.39
11	Jordan Johnson	G	25:22	3-8	3-6	0-0	0	1	1	2	0	9	0	2	1	0	1	0	3PT%	3-13	23.19
22	Tidjiane Dioumassi	G	23:08	2-6	0-2	0-0	1	2	3	1	1	4	9	0	0	1	0	-2	FT%	7-12	58.35
1	DaMariee Jones		10:21	1-3	0-0	0-0	1	2	3	3	0	2	2	1	0	1	0	-12	GM FG%	22-58	37.99
3	Cam Amboree		08:09	1-3	1-3	0-0	0	0	0	0	0	3	0	4	1	0	0	-12	3PT%	7-23	30.49
8	Dionjahe Thomas		13:29	2-6	0-0	2-3	2	1	3	5	3	6	0	0	0	0	2	-15	FT%	10-18	55.69
10	Michael Jacobs		19:05	3-10	0-1	5-6	1	2	3	2	3	11	1	4	2	0	4	-12	Dead	Ball Rebo	ounds: 6
12	AJ Barnes		12:39	1-3	0-1	1-1	1	2	3	3	2	3	0	1	1	0	1	-16			
24	PJ Dobuol		04:46	0-1	0-1	0-0	0	0	0	0	0	0	0	0	0	1	0	-6			
9	Andre Nunley		12:58	1-3	1-3	0-0	1	1	2	1	0	3	0	0	2	0	0	-3			
5	Jayce Depron		01:10	0-0	0-0	0-0	0	0	0	0	0	0	0	0	1	0	0	2			
Tean	n						2	4	6			0		0							
Tota	ls			22-58	7-23	10-18	12	26	38	24	16	61	14	18	14	6	10	-13			

													·····	· ·	ou.	5 • O	٠	1.00	
Ole N	liss - 74		Re	cord: 10)-1														
				FG	3P	FT	Re	bou	ınds	Fo	uls	TP	40	то	СТ	Blo	cks	+/-	П
NO.	Name		Min	M-A	M-A	M-A	OR	DR	TOT	PF	FD	115	АЗ	10	31	BS	BA	+/-	15
0	Malik Dia	F	16:24	2-3	0-0	2-6	3	3	6	1	4	6	1	2	1	2	1	-9	ıl
3	Sean Pedulla	G:	35:51	2-11	1-7	4-4	1	4	5	3	4	9	7	3	4	3	0	10	ıl
5	Jaylen Murray	G:	35:42	6-9	6-7	0-0	0	3	3	2	0	18	5	4	0	0	1	16	2 ⁿ
7	Davon Barnes	G :	25:41	2-9	1-5	2-4	2	5	7	4	2	7	0	2	2	2	3	11	ı
14	Dre Davis	G:	31:08	6-11	2-4	0-0	0	3	3	1	1	14	1	2	3	2	0	13	ı
4	Jaemyn Brakefield	1	25:06	4-9	0-2	7-9	1	2	3	0	5	15	1	0	1	0	1	16	G
8	Eduardo Klafke	- 1	15:09	0-0	0-0	0-0	0	1	1	1	2	0	2	0	2	0	0	11	ı II
1	Mikeal Brown-Jones	- 1	11:29	0-0	0-0	5-6	0	2	2	3	5	5	1	3	0	1	0	3	ıl
10	John Bol	-	01:10	0-0	0-0	0-0	0	0	0	0	0	0	0	0	0	0	0	-2	_
21	Ja'Von Benson	-	01:10	0-0	0-0	0-0	0	0	0	1	0	0	0	1	1	0	0	-2	
55	Cam Brent	-	01:10	0-1	0-0	0-0	0	0	0	0	0	0	0	0	0	0	0	-2	
Tear	n						4	2	6			0		0					
Tota	ils			22-53	10-25	20-29	11	25	36	16	23	74	18	17	14	10	6	13	

							Te	echnica	al Fouls:
	SU	OM	Points from	SU	ОМ	Deale	d book	N	Scoring
Biggest lead	0 (1 st 20:00)	19 (2 nd 4:55)	Turnovers	16	22	Perio	1st	2nd	TOT
Best Scoring Run	9(1 st 11:20)	9(2 nd 15:17)	Paint	26	22				
Lead Changes		0	Second Chance	7	10	SU	33	28	61
Times Tied		0	Fast Breaks	6	19	ОМ	42	32	74
Time with Lead	00:00	39:41	Bench	28	20	OM	42	32	74
Game Notes:1st Half 4:56	S - Official Review	- Personal foul up	graded to a Technical Fou	Flag 1	•				

Shooting By Period

st FG% 14-31 45.21

3PT% 5-13 38.55

FT% 9-13 36.51

9-13 68-22 36.44

3PT% 5-12 41.77

FT% 11-16 68.83

MFG% 22-3 41.57

50 40.07

FT% 20-29 64.00

FT% 20-29 64.00 45.2% 38.5% 69.2% 36.4% 41.7% 68.8% 41.5% 40.0% 69.0%

	GAME 12 •	VS.	QUE	ENS	• DE	C. 21
_						



Official Basketball Box Score - Fina Queens (NC) at Ole Miss Sandy and John Black Pavilion at Ole Mis 2024-25 Men's Basketball

Game Time: 4:00 PM Game Duration: 1:48

NO. Name

23 Lec Colimerio
32 Malcolm Wise
33 Malcolm Wise
10 Bryce Cash
11 Chris Ashty
9 Maban Jabriel
22 Jaxon Pollard
24 Yoav Berman
2 DJ Shine
20 Asjon Anderson
Team \$\text{shooting By Pt}\$

1st FG% 13-25
3P7% 6-14
FT% 1-3
2nd FG% 10-26
3P7% 5-17
FT% 4-8
GM FG% 23-51
3P7% 11-31
FT% 5-11
Dead Ball Rebe 52.0% 42.9% 33.3% 38.5% 29.4% 50% 45.1% 35.5% 23-51 11-31 5-11 7 27 34 11 12 62 19 21 5 4

													Τe	chn	ical	Foul	s::N	ONE	
Ole M	liss - 80		Re	cord: 11	-1														
				FG	3P	FT	Re	bou	ınds	Fo	uls	TD	AS	Τ0	ОТ.	Blo	cks	+/-	Sho
NO.	Name		Min	M-A	M-A	M-A	OR	DR	TOT	PF	FD	IP	AS	10	51	BS	BA	+/-	1 st FG
0	Malik Dia	F	15:21	2-7	0-4	2-2	1	4	5	2	1	6	1	0	1	0	0	12	3P
3	Sean Pedulla	G	32:39	9-14	1-4	6-7	0	3	3	1	4	25	2	3	4	0	0	17	FT9
5	Jaylen Murray	G	30:45	4-12	2-8	0-0	0	3	3	1	0	10	2	1	4	0	1	15	2 nd FG
7	Davon Barnes	G	20:00	2-5	0-1	1-2	1	3	4	0	1	5	6	0	0	0	0	0	3P1
14	Dre Davis	G	30:30	4-7	1-3	2-3	2	4	6	4	4	11	2	2	1	2	0	16	FT9
4	Jaemyn Brakefield		13:54	2-7	0-1	0-0	1	1	2	0	0	4	3	0	0	1	3	-1	GM FG
8	Eduardo Klafke		16:32	1-2	1-2	0-0	1	1	2	0	0	3	0	1	0	2	0	3	3P1
11	Matthew Murrell		22:33	4-8	2-4	0-0	2	4	6	3	0	10	3	0	1	0	0	17	FT9
1	Mikeal Brown-Jones		13:36	2-2	0-0	0-0	0	1	1	1	1	4	2	0	0	0	0	8	D
10	John Bol		02:52	1-1	0-0	0-0	0	0	0	0	0	2	0	0	0	0	0	3	
21	Ja'Von Benson		00:39	0-0	0-0	0-0	0	0	0	0	0	0	0	0	0	0	0	0	
55	Cam Brent		00:39	0-0	0-0	0-0	0	0	0	0	0	0	0	0	0	0	0	0	
Tear	n						0	1	1			0		1					
Tota	ls			31-65	7-27	11-14	8	25	33	12	11	80	21	8	11	5	4	18	
							•			_			Te	chn	ical	Foul	s::N	ONE	

							Te	echnica	I Fouls:
	QU	OM	Points from	QU	ОМ	Dorio	d by E	Pariod 9	Scoring
Biggest lead	2 (1 st 12:27)	20 (2 nd 2:24)	Turnovers	6	24		1st	2nd	TOT
Best Scoring Run	6(2 nd 7:27)	9(1st 9:40)	Paint	24	42				
Lead Changes		8	Second Chance	5	14	QU	33	29	62
Times Tied		2	Fast Breaks	9	15	ОМ	38	42	80
Time with Lead	02:25	35:48	Bench	23	23	OW	30	42	80

Shooti	ng By Pe	riod
st FG%	16-36	44.4%
3PT%	3-13	23.1%
FT%	3-4	75%
nd FG%	15-29	51.7%
3PT%	4-14	28.6%
FT%	8-10	80%
SM FG%	31-65	47.7%
3PT%	7-27	25.9%
FT%	11-14	78.6%
Dood	Dall Daha	undo: 1 0

GAME 32 • VS. ARKANSAS (SEC TOURNAMENT) • THURSDAY, MARCH 13



GAME 13 • at MEMPHIS • DEC. 28

NC44

NO. Name

Malik Dia
 Sean Pedulla

3 Sean Pedulla
5 Jaylen Murray
11 Matthew Murrell
14 Dre Davis
1 Mikeail Brown-Jones
7 Davon Barnes
4 Jaemyn Brakefield
8 Eduardo Klafke
10 John Bol
1 Ja'Von Benson

21 Ja'Von Benson

	Re	cord: 11	-2												٠.	monung.		aurio, rui	y Ogeacy	, Owen Sh
		FG	3P	FT	Re	bοι	ınds	Fo	uls	TD	AS	то	от	Blo	cks	+/-		Shooti	ng By Pe	eriod
	Min	M-A	M-A	M-A	OR	DR	TOT	PF	FD	115	AS	10	31	BS	BA	+/-	1 st	FG%	13-32	40.6%
F	14:32	4-7	0-2	3-3	2	4	6	4	3	11	1	0	0	0	0	-19		3PT%	5-12	41.7%
G	35:17	5-10	1-5	2-4	0	2	2	3	3	13	4	3	2	0	0	-21		FT%	5-8	62.5%
G	29:31	4-12	2-7	2-4	0	3	3	2	2	12	1	2	1	0	0	-13	2 ^{nc}	FG%	11-34	32.4%
G	29:52	3-11	1-4	0-2	0	2	2	4	1	7	2	0	4	1	3	-25		3PT%	2-16	12.5%
G	19:34	1-5	0-2	0-0	2	2	4	3	0	2	2	2	1	1	1	-13		FT%	10-13	76.9%
	12:09	1-3	0-0	6-6	1	5	6	2	7	8	0	0	0	1	1	0	GN	IFG%	24-66	36.4%
	20:09	1-6	1-4	2-2	0	1	1	1	1	5	2	0	0	0	1	3		3PT%	7-28	25.0%
	11:43	1-7	0-2	0-0	2	2	4	0	0	2	0	0	0	0	2	-13		FT%	15-21	71.4%
	16:29	2-2	2-2	0-0	0	1	1	1	1	6	1	2	0	2	0	3		Dead	Ball Rebo	unds: 3, 2
	09:05	2-3	0-0	0-0	2	0	2	2	0	4	0	0	0	0	1	12				
	01:39	0-0	0-0	0-0	0	0	0	0	0	0	0	0	0	1	0	1				
					2	1	3			0		2								
		24-66	7-28	15-21	11	23	34	22	18	70	13	11	8	6	9	-17				
								Tec	hnic	al F	ouls	Brov	vnl	ones	2 nd	15:26				

Shooting By Period

at FG% 14-35 40.0%

3PT% 3-10 30.0%

FT% 7-10 70%

nd FG% 15-26 57.7%

3PT% 4-9 44.4%

FT% 15-21 71.4%

MFG% 29-61 47.5%

MFG% 29-61 47.5%

MFG% 29-61 71.9%

Daga Ball Behaveriet 4.1%

Fachnic	al E	sule:	Brow	vn- I	onne	and-	15:26	

Memphis - 87 Record: 10-3																		
				FG	3P	FT	Re	bou	ınds	Fo	uls	TP	40	то	СТ	Blo	cks	+/-
NO.	Name		Min	M-A	M-A	M-A	OR	DR	TOT	PF	FD	IF	АЗ	10	31	BS	BA	+/-
2	Nicholas Jourdain	H	31:30	2-4	0-2	4-4	1	7	8	1	3	8	6	1	0	3	1	20
32	Moussa Cisse	С	20:05	4-9	0-0	5-8	7	4	11	2	5	13	0	1	1	3	1	16
3	Colby Rogers	G	34:38	10-16	6-9	2-2	1	3	4	5	2	28	0	0	0	1	1	16
4	PJ Haggerty	G	37:02	5-13	1-2	6-8	2	5	7	1	4	17	6	4	1	0	0	22
11	Tyrese Hunter	G	35:22	2-9	0-5	0-0	0	5	5	2	1	4	3	2	3	0	1	20
42	Dain Dainja		18:25	6-7	0-0	4-7	0	3	3	4	4	16	0	3	1	2	1	2
6	Baraka Okojie		06:51	0-1	0-0	0-0	0	1	1	1	0	0	0	2	0	0	1	1
5	Dante Harris		07:10	0-1	0-0	1-2	0	1	1	2	2	1	0	0	0	0	0	-5
7	PJ Carter		05:48	0-0	0-0	0-0	0	2	2	0	0	0	0	0	0	0	0	-5
1	Jared Harris		01:39	0-0	0-0	0-0	0	1	1	0	0	0	0	0	0	0	0	-1
0	Demarien Yates		01:30	0-1	0-1	0-0	0	0	0	0	0	0	0	0	0	0	0	-1
Team 1 1 2 0 0																		
Tota	ls			29-61	7-19	22-31	12	33	45	18	21	87	15	13	6	9	6	17
													Te	chn	leai	Eoul	e··N/	ON

15	13	6	9	6	17

	UoM	MEM				
Biggest lead	0 (1 st 20:00)	19 (2 nd 1:30)				
Best Scoring Run	7(1st 5:27)	8(1st 12:52)				
Lead Changes		8(1 st 12:52)				
Times Tied		0				
Time with Lead	00:00	39:47				

Points from	UoM	MEM	Period	by Pe	riod S	coring
Turnovers	8	12		1st	2nd	TOT
Paint	30	38				
Second Chance	10	13	UoM	36	34	70
Fast Breaks	11	21	мем	38	49	87
Bench	25	17	MEM	38	49	87

GAME 14 • vs. GEORGIA • JAN. 4



Official Basketball Box Score - Final Georgia at Ole Miss

34.5% 11.1% 77.8% 24.1% 11.1% 100% 29.3% 11.1% 88.2%

Shooting By Pi
st FG% 10-29
3PT% 1-9
FT% 7-9
9rd FG% 7-29
3PT% 1-9
FT% 8-8
3M FG% 17-58
3PT% 2-18
FT% Dead Rall Rebi

Shooting By Period

st F6% 9-27 33.3

3PT% 3-9 33.3

FFW 5-6 83.7

12-24 50.0

3PT% 3-7 42.9

FFW 10-15 66.7

3PT% 6-16 37.5

FFW 15-21 71.4

Georg	ia - 51		Re	cord: 12	2-2 (0-1)												
				FG	3P	FT	Re	bou	ınds	Fo	uls	TP		то	ОТ	Blo	cks	+/-
NO.	Name		Min	M-A	M-A	M-A	OR	DR	TOT	PF	FD	IP	AS	10	51	BS	BA	+/
10	RJ Godfrey	F	20:30	2-4	0-1	0-0	0	2	2	3	0	4	0	2	0	0	1	-Ş
14	Asa Newell	F	30:45	5-9	0-0	3-3	10	3	13	3	4	13	1	1	2	2	2	-2
0	Blue Cain	G	26:19	1-7	0-3	4-4	1	4	5	1	2	6	0	1	2	0	1	-7
5	Silas Demary Jr.	G	29:47	2-7	0-3	2-2	0	0	0	2	5	6	0	2	0	0	2	-18
7	Tyrin Lawrence	G	26:28	3-8	1-2	1-2	1	1	2	2	1	8	2	2	3	0	3	-3
1	Dakota Leffew		23:53	2-10	1-5	0-0	0	2	2	1	0	5	0	0	0	1	0	-5
2	De'Shayne Montgomery		16:00	2-11	0-4	2-2	0	1	1	2	2	6	0	3	1	0	1	-6
6	Somto Cyril		11:33	0-2	0-0	1-2	1	3	4	0	1	1	0	2	0	1	0	-3
13	Dylan James		07:57	0-0	0-0	0-0	0	1	1	0	0	0	0	0	0	0	0	2
25	Justin Abson		06:48	0-0	0-0	2-2	1	1	2	0	1	2	2	0	1	0	0	5
Tean	1						1	1	2			0		2				
Tota	ls			17-58	2-18	15-17	15	19	34	14	16	51	5	15	9	4	10	-1
													Te	echn	ical	Fou	ls::N	10

le M	iss - 63		Re	cord: 12	2-2 (1-0)												
				FG	3P	FT	Re	bou	nds	Fo	uls	TD	AS	то	СТ	Blo	cks	+/-
NO.	Name		Min	M-A	M-A	M-A	OR	DR	TOT	PF	FD	11	AS	10	31	BS	BA	+/-
0	Malik Dia	F	19:10	3-9	1-3	0-0	3	4	7	1	1	7	0	2	0	3	0	1
3	Sean Pedulla	G	25:08	3-10	1-3	0-0	0	1	1	4	1	7	2	1	2	0	1	8
7	Davon Barnes	G	33:45	2-6	0-2	3-4	1	5	6	2	2	7	2	0	1	0	1	10
11	Matthew Murrell	G	33:48	5-8	0-2	5-6	1	5	6	1	3	15	3	1	1	0	0	13
14	Dre Davis	G	30:25	2-4	1-2	4-7	1	3	4	3	5	9	2	5	2	5	0	10
4	Jaemyn Brakefield		22:56	5-7	3-3	2-2	3	1	4	2	1	15	1	3	0	1	1	13
1	Mikeal Brown-Jones		04:05	0-0	0-0	0-0	0	1	1	0	0	0	0	0	0	1	0	-1
5	Jaylen Murray		22:05	1-7	0-1	1-2	0	0	0	2	1	3	1	1	3	0	1	-1
8	Eduardo Klafke		06:00	0-0	0-0	0-0	0	0	0	1	0	0	0	0	1	0	0	5
10	John Bol		02:38	0-0	0-0	0-0	0	0	0	0	0	0	0	0	0	0	0	2
Tean	n						2	4	6			0		0				
Tota	ls			21-51	6-16	15-21	11	24	35	16	14	63	11	13	10	10	4	12
					•								Te	chn	ical	Foul	eNi	01

	UGA	OM	D						
Biggest lead		14 (2 nd 0:11)		UGA	OM	Period	by Pe	eriod S	coring
	(,		Turnovers	16	15		1st	2nd	TOT
Best Scoring Run	9(2 nd 7:30)	8(2 nd 14:52)	Paint	24	16				
Lead Changes	4		Second Chance	16	12	UGA	28	23	51
Times Tied		6	Fast Breaks	2	1	ОМ	26	37	-00
Time with Lead	05:35	31:04	Bench 14		18	OM	26	3/	63

GAME 15 • at ARKANSAS • JAN. 8



dlicial Basketball Box Score - Final Ole Miss at Arkansas 8/25 Bud Walton Arena, Fayetteville, Ark. 2024-25 Men's Basketball

	133 - 10	,																		
			FG	3P	FT	Re	bou	ınds	Fo	uls	тп	AS	то.	ОТ	Blo	cks	+/-	Shooti	ng By Pe	riod
NO.	Name	Min	M-A	M-A	M-A	OR	DR	TOT	PF	FD	ir.	АЗ	10	31	BS	BA	+/-	1st FG%	11-27	40.7%
0	Malik Dia	F 28:25	7-12	2-4	5-9	1	7	8	4	6	21	1	0	0	1	0	11	3PT%	4-12	33.3%
3	Sean Pedulla	34:58	4-8	3-4	5-7	1	0	1	4	4	16	3	0	1	0	1	-5	FT%	7-11	63.6%
7	Davon Barnes	3 18:56	2-3	1-1	0-0	0	0	0	1	1	5	0	1	0	0	0	-3	2 nd FG%	12-23	52.2%
11	Matthew Murrell	3 27:35	3-7	2-5	1-2	0	4	4	2	1	9	0	0	1	0	2	3	3PT%	5-11	45.5%
14	Dre Davis	3 19:3	2-4	0-2	6-8	2	5	7	3	5	10	1	1	1	0	0	7	FT%	11-17	64.7%
4	Jaemyn Brakefield	22:0	1-4	0-1	1-2	2	4	6	5	1	3	2	0	0	0	0	3	GM FG%	23-50	46.0%
5	Jaylen Murray	33:27	2-9	0-4	0-0	0	6	6	2	0	4	6	2	2	0	1	7	3PT%	9-23	39.1%
10	John Bol	03:5	0-0	0-0	0-0	0	0	0	0	0	0	0	0	0	1	0	4	FT%	18-28	64.3%
8	Eduardo Klafke	11:05	2-3	1-2	0-0	0	2	2	0	0	5	0	0	0	0	0	8	Dead	Ball Rebo	unds: 4, 0
Tear	n	-	0	2	2			0		1		•								
Tota	otals 23-50 9-23 18-					6	30	36	21	18	73	13	5	5	2	4	7			

Arkar	ısas - 66		Re	cord: 11	1-4 (0-2)												
NO.	Name		Min	FG M-A	3P M-A	FT M-A			Inds TOT		uls FD	ΤP	AS	то	ST	Blo	cks BA	+/-
3	Adou Thiero	F	28:01	7-12	0-0	3-5	4	5	9	3	4	17	2	1	2	1	1	2
9	Jonas Aidoo	F	17:07	0-0	0-0	2-3	1	4	5	2	2	2	0	2	0	1	0	1
11	Karter Knox	F	17:47	1-2	1-2	1-2	0	1	1	2	1	4	1	1	0	1	0	-3
2	Boogie Fland	G	36:41	5-20	1-8	3-5	1	5	6	1	5	14	5	0	0	0	1	-8
21	D.J. Wagner	G	38:49	4-13	0-5	3-3	0	2	2	2	3	11	0	1	0	0	0	-8
1	Johnell Davis		29:38	4-9	3-7	4-4	0	3	3	4	3	15	1	0	0	0	0	-6
4	Trevon Brazile		20:43	1-1	0-0	1-2	2	5	7	1	2	3	2	0	0	1	0	-11
24	Billy Richmond III		07:12	0-0	0-0	0-0	0	0	0	2	0	0	1	1	0	0	0	0
44	Zvonimir Ivisic		04:02	0-2	0-1	0-0	0	1	1	1	1	0	0	0	0	0	0	-2
Tear	n			•	•		0	1	1			0		0				
Tota	ls			22-59	5-23	17-24	8	27	35	18	21	66	12	6	2	4	2	-7
													Te	achn	leal	Fou	le··N	ONE

Technical Fouls	::NON

	OM	ADV							
	OM	ARK	Points from	OM	ARK	Period	b D.		
Biggest lead	11 (2 nd 8:31)	9 (1st 16:19)				Period			
	, ,	. ,	Turriovers	4	6		1st	2nd	TOT
Best Scoring Run	7(2 nd 14:23)	7(1 st 16:19)	Paint	26	28				70
Lead Changes	1	l	Second Chance	7	15	OM	33	40	73
Times Tied	3	3	Fast Breaks	8	4	ARK	33	33	00
Time with Lead	19:09	18:05	Bench	12	18	AHK	33	3	66

GAME 16 • vs. LSU • JAN. 11



Official Basketball Box Score - Final **LSU at Ole Miss**01/11/25 The Sandy and John Black Pavilion at Ole Miss, Oxford, Miss
2024-25 Men's Basketball

LSU -	65	Re	cord: 11	-5 (0-3)															
			FG	3P	FT	Re	bou	nds	Fo	uls	TD	AS	то	от	Blo	cks	+/-	Shooti	ng By P	eriod
NO.	Name	Min	M-A	M-A	M-A	OR	DR	TOT	PF	FD	11	AS	10	31	BS	BA	+/-	1 st FG%	10-28	35.7%
10	Daimion Collins F	32:13	6-8	0-1	2-2	4	0	4	2	3	14	0	0	1	0	0	-23	3PT%	3-18	16.7%
11	Corey Chest F	10:07	0-0	0-0	0-0	0	1	1	0	0	0	1	2	0	1	0	-11	FT%	3-3	100%
3	Curtis Givens III G	21:36	2-8	2-7	0-0	1	3	4	1	1	6	2	3	0	0	1	-14	2 nd FG%	14-31	45.2%
4	Dji Bailey G	29:14	1-5	0-2	0-0	2	6	8	1	3	2	3	3	2	0	1	-15	3PT%	4-13	30.8%
5	Cam Carter G	35:01	7-18	2-9	0-0	0	4	4	2	1	16	2	3	2	1	1	-13	FT%	7-7	100%
0	Vyctorius Miller	17:29	0-2	0-2	2-2	0	3	3	3	1	2	0	1	0	0	0	1	GM FG%	24-59	40.7%
1	Jordan Sears	35:07	3-12	2-8	2-2	1	2	3	1	1	10	6	4	3	0	0	-2	3PT%	7-31	22.6%
6	Robert Miller III	07:47	2-2	0-0	2-2	2	0	2	4	1	6	1	0	1	0	0	11	FT%	10-10	100.0%
20	Derek Fountain	08:01	1-1	0-0	0-0	0	0	0	0	0	2	0	0	0	0	0	1	Dead	Ball Reb	ounds: 0, 0
2	Mike Williams III	03:25	2-3	1-2	2-2	0	1	1	0	1	7	0	0	1	0	0	5			
Tear	n					1	2	3			0		1							
Tota	ls		24-59	7-31	10-10	11	22	33	14	12	65	15	17	10	2	3	-12			
												T/	ochn	leoi	Eou	le··N	ONE			

													Τe	chn	ical	Foul	s::N	ONE				
Ole M	liss - 77		Re	cord: 14	1-2 (3-0)																
				FG	3P	FT	Re	bou	ınds	Fo	uls	TD	AS	Τ0	ОТ.	Blo	cks	,		Shooti	ng By Pe	eriod
NO.	Name		Min	M-A	M-A	M-A	OR	DR	TOT	PF	FD	IP	AS	10	51	BS	BA	+/-	151	FG%	10-27	37.
0	Malik Dia	F	25:35	8-14	2-4	1-2	0	7	7	1	2	19	1	0	0	2	0	14		3PT%	5-14	35.
3	Sean Pedulla	G	32:54	3-9	1-7	4-4	0	2	2	1	3	11	4	2	2	0	0	13		FT%	3-6	5
7	Davon Barnes	G	18:58	1-2	0-0	0-0	0	2	2	4	0	2	0	1	2	0	1	3	2 ⁿ	FG%	17-28	60.
11	Matthew Murrell	G	30:56	3-10	2-6	1-2	1	3	4	0	2	9	6	3	1	0	0	9		3PT%	4-11	36.
14	Dre Davis	G	32:06	3-4	2-2	2-2	2	4	6	3	1	10	1	1	1	0	0	14		FT%	11-13	84.
4	Jaemyn Brakefield		21:37	5-8	0-1	6-7	1	4	5	1	5	16	2	3	2	0	1	0	GI	ΛFG%	27-55	49.
5	Jaylen Murray		29:45	4-8	2-5	0-0	0	1	1	1	0	10	3	3	2	1	0	8		3PT%	9-25	36.
8	Eduardo Klafke		06:45	0-0	0-0	0-2	1	1	2	1	1	0	2	0	2	0	0	8		FT%	14-19	73.
10	John Bol		00:42	0-0	0-0	0-0	0	0	0	0	0	0	0	0	0	0	0	-4	_	Dead	Ball Rebo	ounds
55	Cam Brent		00:42	0-0	0-0	0-0	0	0	0	0	0	0	0	0	0	0	0	-5				
Tear	n						3	0	3			0		0								
Ŧ-4-	-			07.55	0.05	44.40	0	04	00	40	4.4	77	40	40	40	^	^	40				

							160	iiiicai	rouis
	LSU	OM	Points from	LSU	OM	Destad	b D	l d (l
Biggest lead	8 (1 st 10:43)	21 (2 nd 2:42)	Turnovers	11	23	Period	1st	2nd	TOT
Best Scoring Run	15(1 st 10:43)	11(2 nd 18:44)	Paint	28	34				
Lead Changes		2	Second Chance	17	5	LSU	26	39	65
Times Tied		4	Fast Breaks	9	20	ОМ	28	49	77
Time with Lead	09:20	25:16	Bench	27	26	OM	28	49	//

GAME 17 • at ALABAMA • JAN. 14

NC44

Official Basketball Box Score - Final Ole Miss at Alabama 01/14/25 Coleman Colseum, Tuscaloosa 20/24-25 Men's Basketball

11-22 50.0% 6 4-11 36.4% 10-13 76.9% 9-25 36.0% 6 1-9 11.1% 9-13 69.2% 20-47 42.6% 6 5-20 25.0% 19-26 73.1%

FG% 3PT% FT% d FG% 3PT% FT% M FG% 3PT% FT%

Ole N	liss - 74	Re	cord: 15	-2 (4-0)															
			FG	3P	FT	Re	bou	nds	Fo	uls	TP	40	то	ст	Blo	cks	+/-	Shooti	ng By Pe	riod
NO.	Name	Min	M-A	M-A	M-A	OR	DR	TOT	PF	FD	115	АЗ	10	31	BS	BA	+/-	1st FG%	14-40	35.0%
0	Malik Dia F	31:12	11-21	0-3	1-1	4	15	19	2	3	23	0	0	0	2	1	14	3PT%	2-11	18.2%
3	Sean Pedulla G	30:24	5-15	2-6	0-0	0	5	5	3	2	12	4	1	3	0	2	-3	FT%	2-3	66.7%
7	Davon Barnes G	22:06	0-0	0-0	0-0	0	0	0	2	0	0	1	0	3	0	0	5	2 nd FG%	13-30	43.3%
11	Matthew Murrell G	33:55	3-9	2-6	3-4	0	1	1	1	3	11	0	1	3	0	1	10	3PT%	4-10	40.0%
14	Dre Davis G	24:43	1-5	0-0	0-0	2	1	3	5	0	2	1	1	3	1	0	12	FT%	12-13	92.3%
4	Jaemyn Brakefield	20:54	3-7	0-2	7-7	2	2	4	3	6	13	1	3	0	0	0	-3	GM FG%	27-70	38.6%
5	Jaylen Murray	31:06	4-13	2-4	3-4	0	3	3	2	2	13	5	1	1	0	1	15	3PT%	6-21	28.6%
8	Eduardo Klafke	05:30	0-0	0-0	0-0	0	1	1	3	0	0	0	0	1	0	0	2	FT%	14-16	87.5%
10	John Bol	00:10	0-0	0-0	0-0	0	0	0	0	0	0	0	0	0	0	0	-2	Dead	Ball Rebo	unds: 1, 0
Tear	m					1	0	1			0		0							
Tota	ıls		27-70	6,21	14-16	q	28	37	21	16	74	12	7	14	3	5	10			

				FG	3P	FT	Re	bou	ınds	Fo	uls					Blo	cks	
NO.	Name		Min	M-A	M-A	M-A	OR	DR	тот	PF	FD	TP	AS	то	51	BS	BA	+/-
4	Grant Nelson	F	27:08	3-4	0-0	3-7	1	7	8	4	5	9	1	5	1	1	1	-3
15	Jarin Stevenson	F	25:36	3-6	1-3	2-2	1	6	7	3	2	9	0	3	0	2	0	-9
11	Clifford Omoruyi	С	13:01	1-1	0-0	1-2	1	1	2	2	0	3	0	2	0	0	0	0
0	Labaron Philon	G	14:55	0-8	0-3	1-2	0	2	2	2	2	1	1	3	0	0	1	-4
1	Mark Sears	G	38:43	2-8	1-4	6-6	0	4	4	2	5	11	5	1	1	1	0	-12
8	Chris Youngblood		34:39	3-10	2-8	0-0	1	2	3	0	1	8	1	2	0	1	1	-7
10	Mouhamed Dioubate		13:12	1-2	0-0	2-2	0	4	4	2	1	4	0	3	1	0	0	-10
2	Aden Holloway		28:57	5-6	1-2	4-4	0	6	6	1	3	15	3	2	0	0	0	-5
22	Aiden Sherrell		03:49	2-2	0-0	0-1	0	1	1	0	1	4	0	0	0	0	0	0
Tean	n						0	2	2			0		0				
Tota	ls			20-47	5-20	19-26	4	35	39	16	20	64	11	21	3	5	3	-10

								0	
	OM	ALA	Points from	OM	ALA				
Biggest lead	12 (2 nd 2:33)	5 (1 st 11:48)	Turnovers	19	10	Period	by P	eriod S	TOT
Best Scoring Run	7(2 nd 14:21)	9(1st 11:48)	Paint	36	30				
Lead Changes	4		Second Chance	12	4	OM	32	42	74
Times Tied	5	5	Fast Breaks	16	8	ALA	36	28	64
Time with Lead	18:28	17:58	Bench	26	31	ALA	30	20	04

GAME 18 • at MISSISSIPPI STATE • JAN. 18



Official Basketball Box Score - Final Ole Miss at Mississippi St.

44.4% 28.6% 100% 51.6% 52.9% 50% 25.0% 0.0% 45.5% 37.1% 57.1%

Ole M	iss - 81		Re	cord: 15	-3 (4-1)															
				FG	3P	FT	Re	ebou	nds	Fo	uls	TD	AS	τ0	ОТ.	Blo	cks	+/-	Shoot	ing By Pe
NO.	Name		Min	M-A	M-A	M-A	OR	DR	TOT	PF	FD	IP	AS	10	51	BS	ВА	+/-	1 st FG%	12-27
0	Malik Dia	F	18:23	3-5	2-3	0-0	1	1	2	1	1	8	2	4	1	0	0	-5	3PT%	4-14
3	Sean Pedulla	G	39:35	7-18	3-12	1-4	0	4	4	4	3	18	4	3	3	0	0	-5	FT%	1-1
7	Davon Barnes	G	12:51	1-1	0-0	0-0	0	1	1	2	0	2	0	0	0	0	0	-8	2 nd FG%	16-31
11	Matthew Murrell	G	28:43	5-10	2-4	3-4	2	2	4	2	2	15	1	0	1	0	2	-3	3PT%	9-17
14	Dre Davis	G	28:34	2-7	1-4	0-0	1	2	3	5	0	5	2	3	3	1	0	2	FT%	4-8
1	Mikeal Brown-Jones		09:03	0-0	0-0	0-1	1	3	4	2	2	0	1	0	0	0	0	-7	:OT FG%	2-8
4	Jaemyn Brakefield		34:24	7-12	3-5	3-4	3	4	7	3	4	20	2	0	1	0	0	1	3PT%	0-4
5	Jaylen Murray		36:26	4-11	1-5	1-1	0	1	1	1	1	10	1	0	0	0	0	3	FT%	3-5
8	Eduardo Klafke		15:34	1-2	1-2	0-0	0	3	3	1	0	3	1	0	0	0	0	6	GM FG%	30-66
6	Robert Cowherd		01:28	0-0	0-0	0-0	0	0	0	0	0	0	0	0	0	0	0	1	3PT%	13-35
Tear	n						0	0	0			0		0		•			FT%	8-14
Tota	ls			30-66	13-35	8-14	8	21	29	21	13	81	14	10	9	1	2	-3	Dead	Ball Rebo
													_		ical	Foul	s::N	ONE	ji	

issi	ssippi St 84		Re	cord: 15																	
				FG	3P	FT	Re	bou	nds	Fo	uls	тп	AS	то.	от	Blo	cks	+/-	Shootii	ng By Pe	eriod
NO.	Name		Min	M-A	M-A	M-A	OR	DR	TOT	PF	FD	11	АЗ	10	31	BS	BA	+/-	1 st FG%	13-30	43.3
4	Cameron Matthews	F	41:01	5-6	0-0	0-4	3	8	11	3	5	10	3	4	4	0	0	3	3PT%	4-14	28.6
22	RJ Melendez	F	35:09	4-12	2-8	2-4	3	5	8	1	5	12	2	2	1	1	0	10	FT%	7-11	63.6
23	Michael Nwoko	С	10:55	1-2	0-0	1-1	4	4	8	1	1	3	1	0	0	0	0	5	2nd FG%	13-27	48.19
0	Claudell Harris Jr.	G	18:32	2-7	1-5	0-0	0	3	3	1	0	5	1	0	0	0	0	2	3PT%	4-9	44.4
12	Josh Hubbard	G	38:40	2-13	1-4	5-7	1	3	4	0	3	10	2	3	1	0	1	10	FT%	7-13	53.8
2	Riley Kugel		30:04	6-11	4-8	5-5	1	2	3	2	3	21	2	0	2	1	0	-6	:OT FG%	3-8	37.5
3	KeShawn Murphy		31:33	8-12	0-0	2-5	4	7	11	3	3	18	3	2	0	0	0	-3	3PT%	1-4	25.0
5	Shawn Jones Jr.		19:06	1-2	1-2	2-2	1	0	1	2	1	5	1	2	1	0	0	-6	FT%	3-4	759
ear	n						2	0	2			0		2					GM FG%	29-65	44.6
ota	ls			29-65	9-27	17-28	19	32	51	13	21	84	15	15	9	2	1	3	3PT%	9-27	33.3
							_						Te	chn	ical	Foul	s::No	ONE	FT%	17-28	60.79
														Cilli	cai	· oui	W	OIVE	Dead	Ball Rebo	ounds: 6

	OM	State								
			Points from	OM	State	Perio	d by	Dori	nd Sn	orina
		14 (1 st 13:14)	Turnovers	14	3	Ferro			OT1	
Best Scoring Run	10(2 nd 17:55)	11(1st 16:22)	Paint	24	40			_	-	_
Lead Changes	2	2	Second Chance	6	19	ОМ	29	45	/	81
Times Tied	4	4	Fast Breaks	10	10	State	27	37	10	84
Time with Lead	01:05	40:08	Bench	33	44	state	3/	3/	10	04

GAME 19 • vs. TEXAS A&M • JAN. 22



Official Basketball Box Score - Final

Texas A&M at Ole Miss
andy and John Black Pavilion at Ole Miss, Oxford, Miss.
2024-25 Men's Basketbal

Shooting By Pe

at FG% 13-35
3PT% 7-21
FT% 0-0

and FG% 11-30
3PT% 4-14
FT% 3-4

iM FG% 24-65
3PT% 11-35
FT% 3-4

Dead Ball Rebo

37.1% 33.3% 0% 36.7% 28.6% 75% 36.9% 31.4% 75.0%

	A&M - 63		1100	ord: 15			-		-	-		_						_			
				FG	3P	FT	Re	bou	nds	Fo	uls	TP	AS	то	ет	Blo	cks	+/-	Shoo	ting By Pe	eriod
NO.	Name		Min	M-A	M-A	M-A	OR	DR	TOT	PF	FD		73	.0	31	BS	BA	- /-	1st FG%	10-30	33.3%
9	Solomon Washington	F	25:27	1-3	0-2	0-0	1	6	7	3	1	2	1	1	1	2	0	-1	3PT%	5-15	33.3%
15	Henry Coleman III	F	14:52	0-1	0-0	1-2	0	4	4	0	2	1	0	0	1	0	1	-4	FT%	1-2	50%
1	Zhuric Phelps	G	25:49	6-19	0-5	2-2	1	5	6	1	1	14	2	3	0	0	2	0	2 nd FG%	14-32	43.8%
2	Hayden Hefner	G	29:01	3-7	3-7	0-0	0	2	2	0	0	9	0	1	1	0	0	0	3PT%	3-13	23.19
4	Wade Taylor IV	G	28:60	2-12	0-6	0-0	1	2	3	2	2	4	5	5	2	0	2	0	FT%	6-7	85.7%
0	Jace Carter		13:04	2-2	1-1	0-1	1	3	4	2	1	5	0	0	0	1	0	1	GM FG%	24-62	38.79
11	Andersson Garcia		20:51	0-1	0-0	0-0	2	3	5	2	0	0	1	2	2	2	0	9	3PT%	8-28	28.69
21	Pharrel Payne		18:43	4-6	0-0	2-2	3	3	6	1	2	10	1	3	0	1	1	-2	FT%	7-9	77.8%
35	Manny Obaseki		17:38	4-7	2-3	2-2	1	2	3	0	2	12	1	4	0	1	0	5	Dea	d Ball Rebo	ounds: 1.
10	C.J. Wilcher		05:36	2-4	2-4	0-0	0	0	0	0	0	6	0	1	0	0	0	-3			
Tear	n						4	4	8			0		0							
Γota	ls			24-62	8-28	7-9	14	34	48	11	11	63	11	20	7	7	6	1			

Ole M	iss - 62		Red	cord: 15	-4 (4-2)													
				FG	3P	FT	Re	bou	nds	Fo	uls	TP	40	то	от	Blo	cks	+/-
NO.	Name		Min	M-A	M-A	M-A	OR	DR	TOT	PF	FD	11-	AS	10	31	BS	BA	+/-
0	Malik Dia	F	29:16	6-9	0-2	0-0	0	3	3	3	0	12	1	2	0	2	0	5
3	Sean Pedulla	G	34:14	6-12	4-9	0-0	0	3	3	3	4	16	1	1	2	0	1	2
5	Jaylen Murray	G	33:50	4-9	4-7	0-0	0	3	3	1	1	12	6	1	2	0	1	3
11	Matthew Murrell	G	21:33	1-9	1-6	2-2	0	3	3	0	1	5	4	1	3	1	0	-1
14	Dre Davis	G	21:08	2-5	0-1	0-0	0	2	2	2	0	4	1	1	0	1	2	-2
4	Jaemyn Brakefield		24:10	4-12	1-4	1-1	3	5	8	0	2	10	2	2	1	0	3	-5
7	Davon Barnes		24:55	1-7	1-5	0-1	1	2	3	1	2	3	3	1	1	1	0	-2
8	Eduardo Klafke		05:11	0-1	0-1	0-0	1	1	2	0	0	0	0	1	0	0	0	-3
1	Mikeal Brown-Jones		05:43	0-1	0-0	0-0	0	1	1	1	1	0	1	0	0	1	0	-2
Tean	n						1	2	3			0		თ				
Tota	ls			24-65	11-35	3-4	6	25	31	11	11	62	19	13	9	6	7	-1

								····ou		•
	TAMU	OM	Points from	TAMU	ОМ		_			
Biggest lead	4 (and n.43)	11 (1 st 9:25)		-	-	Period b	y Pei	ioa S	coring	
55	(/	(,	Turnovers	6	14		1st	2nd	TOT	
Best Scoring Run	6(2 nd 14:25)	8(1 st 12:04)	Paint	26	18					
Lead Changes		1	Second Chance	13	4	TAMU	26	37	63	
Times Tied	2	2	Fast Breaks	14	3	ОМ	33	29	62	
Time with Lead	00:13	38:01	Bench	33	13	OW	33	29	02	

tes:8:00 1st Half - Official Review - Offensive foul TAMU #9 stands ◆

GAME 20 • at MISSOURI • JAN. 25



																Officia	als: Bar	t Lenc	x, Olandis	Poole, Ga	rrick Shann
Ole Miss - 75		Re	cord: 15			_												_			
			FG	3P	FT	Re	bοι	ınds	Fo	uls	тп		то	ОТ	Blo	cks	+/-		Shootii	ng By Pe	eriod
NO. Name		Min	M-A	M-A	M-A	OR	DR	TOT	PF	FD	11	АЗ	10	31	BS	BA	+/-	15	FG%	12-25	48.0%
Malik Dia	F	26:13	6-13	0-3	5-6	1	7	8	4	4	17	1	1	2	1	0	0		3PT%	3-9	33.3%
4 Jaemyn Brakefield	F	28:28	5-8	0-0	4-7	0	2	2	5	6	14	1	2	1	0	0	-12		FT%	4-6	66.7%
3 Sean Pedulla	G	36:42	6-11	2-4	1-2	0	2	2	2	4	15	6	4	1	0	0	-9	2 ⁿ	d FG%	16-33	48.5%
5 Jaylen Murray	G	31:00	3-7	2-5	0-0	0	2	2	4	0	8	1	2	1	0	0	-4		3PT%	3-11	27.3%
11 Matthew Murrell	G	37:13	5-13	2-5	0-0	2	4	6	3	1	12	2	1	3	0	2	-5		FT%	9-12	75%
 Mikeal Brown-Jone 	es	10:37	2-2	0-0	2-2	0	0	0	3	2	6	0	2	0	0	0	-6	GI	ΛFG%	28-58	48.3%
7 Davon Barnes		13:14	1-2	0-1	1-1	0	4	4	1	2	3	0	1	1	0	0	-1		3PT%	6-20	30.0%
8 Eduardo Klafke		13:16	0-2	0-2	0-0	0	0	0	2	0	0	0	0	1	0	0	-3		FT%	13-18	72.2%
10 John Bol		03:17	0-0	0-0	0-0	0	1	1	0	0	0	0	0	0	1	0	0		Dead	Ball Rebo	ounds: 2, 0
Team						2	1	3			0		0								
Totals			28-58	6-20	13-18	5	23	28	24	19	75	11	13	10	2	2	-8				
			•									_			_		ONE				

													Te	chni	cal I	Foul	s::N	ONE				
lisso	ouri - 83		Re	cord: 16	-4 (5-2)																	
				FG	3P	FT	Re	bou	nds	Fo	uls	TD	AS	то	ст	Blo	cks	+/-		Shootii	ng By Pe	riod
NO.	Name		Min	M-A	M-A	M-A	OR	DR	TOT	PF	FD	115	AS	10	31	BS	BA	+/-	1 st	FG%	13-30	43.3%
11	Trent Pierce	F	32:54	2-8	0-4	3-6	2	4	6	3	4	7	2	4	1	0	0	9		3PT%	6-15	40.0%
25	Mark Mitchell	F	26:30	1-3	0-0	4-6	1	1	2	3	4	6	3	1	2	2	0	13		FT%	6-8	75%
0	Anthony Robinson II	G	24:34	1-1	1-1	4-4	0	7	7	5	2	7	0	4	2	0	0	13	2 ^{ne}	FG%	9-19	47.4%
2	Tamar Bates	G	28:14	8-13	4-6	6-6	0	5	5	1	3	26	0	1	0	0	0	1		3PT%	5-10	50.0%
12	Tony Perkins	G	27:35	1-4	0-1	4-6	2	3	5	2	3	6	2	3	3	0	1	-2		FT%	22-31	71%
31	Caleb Grill		29:36	7-13	6-10	5-5	2	3	5	1	3	25	0	2	3	0	0	8	GM	IFG%	22-49	44.9%
33	Josh Gray		13:51	1-2	0-0	2-6	2	1	3	2	4	4	1	0	1	0	0	-3		3PT%	11-25	44.0%
35	Jacob Crews		12:19	1-4	0-3	0-0	1	1	2	2	1	2	2	0	0	0	0	4		FT%	28-39	71.8%
21	Peyton Marshall		01:14	0-0	0-0	0-0	1	1	2	0	0	0	0	1	0	0	0	2		Dead	Ball Rebo	unds: 4, 0
23	Aidan Shaw		03:13	0-1	0-0	0-0	0	0	0	0	0	0	0	0	0	0	1	-5				
Гear	n						0	2	2			0		0								
Γota	ls			22-49	11-25	28-39	11	28	39	19	24	83	10	16	12	2	2	8				

						16	cnnı	cal F	ouis::N	OI
	Miss	Mizzou	Points from	Miss	Mizzou	Period by	Dor	od S	corina	
Biggest lead	8 (1 st 18:12)	12 (2 nd 5:24)	Turnovers	18	13	r en lou b			TOT	
Best Scoring Run	8(1 st 18:12)	12(1st 15:33)	Paint	36	18					
Lead Changes		3	Second Chance	3	8	Miss	31	44	75	
Times Tied		4	Fast Breaks	9	17	Mizzou	38	45	83	
Time with Lead	03:54	31:52	Bench	9	31	WIIZZOU	30	40	00	



GAME 21 • vs. TEXAS • JAN. 29

NC44

Official Basketball Box Score - Final Texas at Ole Miss 01/29/25 The Sandy and John Black Pavilion at Ole Miss, Oxfo 2024-25 Men's Basketball

Game Time: 8:00 PM Game Duration: 2:21 Attendance: 8.480

Texas	s - 69		Re	cord: 14	1-7 (3-5)													
				FG	3P	FT	Re	bou	ınds	Fo	uls	TP	••	то	ОТ.	Blo	cks	,	łГ
NO.	Name		Min	M-A	M-A	M-A	OR	DR	TOT	PF	FD	IP	AS	10	51	BS	BA	+/-	1
5	Kadin Shedrick	F	25:41	4-4	0-0	1-2	4	2	6	4	3	9	1	0	0	1	0	3	Н
6	Arthur Kaluma	F	35:52	5-12	1-3	1-2	0	7	7	0	3	12	4	2	0	0	1	2	Н
0	Jordan Pope	G	22:15	3-14	2-7	0-0	1	1	2	2	0	8	2	2	0	0	1	-6	2
12	Tramon Mark	G	25:44	2-7	0-2	2-2	1	3	4	4	1	6	2	0	1	0	1	1	Н
20	Tre Johnson	G	32:43	6-16	2-8	8-8	0	2	2	1	7	22	3	1	1	0	0	2	Н
22	Devon Pryor		15:56	3-4	0-0	0-0	2	3	5	0	1	6	0	0	0	1	0	-9	G
21	Ze'rik Onyema		11:42	2-2	0-0	0-0	1	3	4	4	1	4	0	3	0	1	0	-2	Н
1	Julian Larry		23:22	0-2	0-2	0-0	0	2	2	0	0	0	3	2	0	0	0	3	Н
25	Jayson Kent		03:47	0-1	0-0	0-0	3	0	3	2	0	0	0	1	0	0	1	-6	-
10	Nic Codie		02:58	0-1	0-0	0-0	1	0	1	0	0	0	0	0	0	0	0	-3	
Tear	n						1	5	6			2		0					
Tota	ile			26,64	5,22	12-14	14	28	42	17	16	69	15	11	2	3	4	-3	l

Shooti	ng By Pe	eriod
1st FG%	15-34	44.1%
3PT%	3-12	25.0%
FT%	5-6	83.3%
2 nd FG%	11-30	36.7%
3PT%	2-10	20.0%
FT%	7-8	87.5%
GM FG%	26-64	40.6%
3PT%	5-22	22.7%
FT%	12-14	85.7%

													Te	chn	cal	Foul	s::N	ONE
Ole N	liss - 72		Re	cord: 16	-5 (5-3)												
				FG	3P	FT	Re	bou	ınds	Fo	uls	ΤP	40	то	ст	Blo	cks	+/-
NO.	Name		Min	M-A	M-A	M-A	OR	DR	TOT	PF	FD	11-	АЗ	10	31	BS	BA	+/-
0	Malik Dia	F	16:19	1-6	0-1	2-4	0	2	2	2	2	4	0	0	0	1	1	1
3	Sean Pedulla	G	35:35	7-14	4-7	1-2	0	4	4	4	4	19	5	0	1	0	0	11
5	Jaylen Murray	G	29:26	2-5	1-2	0-0	0	1	1	0	0	5	0	1	0	0	0	-9
11	Matthew Murrell	G	25:53	1-4	0-2	1-2	1	2	3	3	1	3	4	0	2	0	1	17
14	Dre Davis	G	32:41	6-11	2-4	3-4	1	6	7	2	3	17	0	0	1	2	0	15
4	Jaemyn Brakefield		30:33	6-14	0-3	6-7	2	3	5	1	4	18	3	0	1	1	1	-1
7	Davon Barnes		20:04	0-3	0-2	6-6	0	5	5	3	3	6	2	1	0	0	0	-8
8	Eduardo Klafke		07:45	0-0	0-0	0-0	1	0	1	0	0	0	0	2	0	0	0	-8
1	Mikeal Brown-Jones		01:44	0-1	0-0	0-0	0	0	0	1	0	0	0	0	0	0	0	-3
Tear	n						3	2	5			0		0				
Tota	ls			23-58	7-21	19-25	8	25	33	16	17	72	14	4	5	4	3	3

Shootii	ng By Pe	eriod
1st FG%	10-29	34.5%
3PT%	5-13	38.5%
FT%	9-12	75%
2 nd FG%	13-29	44.8%
3PT%	2-8	25.0%
FT%	10-13	76.9%
GM FG%	23-58	39.7%
3PT%	7-21	33.3%
FT%	19-25	76.0%
Dead	Ball Rebo	ounds: 5, 0

		23-58	7-21	19-25
TEX	OM	10	lainta	from
13 (1 st 5:43)	5 (2 nd 5:			
9(1st 8:04)	9(1 st 0:4	(6) P	aint	
1	4	S	econ	d Chan
1	1	F	ast B	reaks
20:41	11:54	E	ench	
	13 (1 st 5:43) 9(1 st 8:04) 1	TEX OM 13 (1st 5:43) 5 (2nd 5: 9(1st 8:04) 9(1st 0:4 14 11	TEX OM P P P P P P P P P	13 (1 st 5:43) 5 (2 nd 5:02) 9(1 st 8:04) 9(1 st 0:46) Paint Second 11 Fast Bi

ts from	TEX	OM	l	Period	by P	eriod S	Scoring
iovers	4	13			1st	2nd	TOT
t	28	24		TEX	38	31	69
ond Chance	11	10		IEX	38	31	69
Breaks	2	7		ОМ	34	38	72
ch	10	24	1	Oivi	34	30	12

GAME 22 • vs. AUBURN • FEB. 1



Official Basketball Box Score - Final **Auburn at Ole Miss** 02/01/25 The Sandy and John Black Pavilion at Ole Miss, Oxford, Miss 2024-25 Men's Basketball

Game Time: 1:00 PM Game Duration: 2:25 Attendance: 9,974

AUDL	lm - 92		ne	cora: 20	J-1 (O-U)																
				FG	3P	FT	Re	bou	nds	Fo	uls	ΤD	40	то	ет	Blo	cks	+/-	Shooti	ng By Pe	eri
NO.	. Name	- 1	Min	M-A	M-A	M-A	OR	DR	TOT	PF	FD	11	АЗ	10	31	BS	BA	+/-	1st FG%	15-30	
10	Chad Baker-Mazara	F 2	29:33	6-10	4-6	2-3	0	2	2	4	3	18	3	2	1	0	1	3	3PT%	8-15	
4	Johni Broome	C 3	31:36	7-14	2-2	4-7	6	6	12	3	6	20	4	3	0	2	1	4	FT%	3-4	
44	Dylan Cardwell	C 2	25:22	3-6	0-1	4-5	3	10	13	3	3	10	4	0	2	1	1	8	2 nd FG%	15-32	
2	Denver Jones	G 3	35:01	5-11	4-7	2-2	0	1	1	2	2	16	4	4	1	0	2	8	3PT%	6-13	
13	Miles Kelly	G 2	22:44	4-8	3-6	4-4	0	1	1	4	2	15	1	0	1	0	0	2	FT%	15-19	
0	Tahaad Pettiford	2	24:04	3-7	1-3	2-2	0	1	1	2	1	9	5	3	1	0	0	17	GM FG%	30-62	
31	Chaney Johnson	1	14:30	1-3	0-1	0-0	2	1	3	3	0	2	1	0	0	0	0	7	3PT%	14-28	
5	Chris Moore	1	10:43	0-1	0-1	0-0	0	1	1	2	1	0	0	0	0	0	0	4	FT%	18-23	
8	Ja'Heim Hudson	0	06:27	1-2	0-1	0-0	0	1	1	1	0	2	0	0	0	0	0	-3	Dead	Ball Rebo	our
Tea	m	•					4	2	6			0		0							
Tota	als			30-62	14-28	18-23	15	26	41	24	18	92	22	12	6	3	5	10			
Technical Federal OME																					

				40		-		-	-								
											TP	AS	то	ST		cks	+/
Name		Min	M-A	M-A	M-A	OR	DR	TOT	PF	FD					BS	BA	
Malik Dia	F	32:02	3-9	0-2	3-4	2	2	4	2	3	9	3	1	1	3	0	-11
Sean Pedulla	G	35:09	10-16	3-6	6-8	1	4	5	4	4	29	2	2	3	0	0	-1
Jaylen Murray	G	28:31	0-6	0-3	3-4	0	0	0	2	5	3	4	1	1	0	2	5
Matthew Murrell	G	31:03	4-6	2-4	7-9	0	4	4	1	4	17	1	0	1	0	0	-1
Dre Davis	G	14:39	2-4	0-1	1-2	1	1	2	5	1	5	0	0	0	1	0	7
Jaemyn Brakefield		30:07	5-10	1-1	1-4	3	2	5	1	4	12	1	4	1	0	1	-
Davon Barnes		19:35	1-3	0-2	2-2	0	5	5	2	1	4	0	0	1	1	0	-1
Mikeal Brown-Jones		05:26	1-2	0-0	1-2	1	0	1	1	2	3	0	0	1	0	0	-
Eduardo Klafke		03:28	0-0	0-0	0-0	0	0	0	0	0	0	0	1	0	0	0	-
1						3	1	4			0		0				
s			26-56	6-19	24-35	11	19	30	18	24	82	11	9	9	5	3	-1
	Sean Pedulla Jaylen Murray Matthew Murrell Dre Davis Jaemyn Brakefield Davon Barnes Mikeal Brown-Jones Eduardo Klafke	Malik Dia F Sean Pedulla G Jaylen Murray G Matthew Murrell G Dre Davis G Jaemyn Brakefleld Davon Barnes Mikeal Brown-Jones Eduardo Klafke	Malik Dia F 32:02 Sean Pedulla G 35:09 Jaylen Murray G 28:31 Matthew Murrell G 31:03 Dro Davis G 14:33 Jaemyn Brakefield 30:07 19:25 Davon Barnes 19:25 Mikeal Brown-Jones 65:26 Eduardo Klafke 03:28 19:25	Malik Dia F 32:02 3-9 Sean Pedulla G 35:09 10-16 Jaylen Murray G 28:31 10-16 Matthew Murrell G 31:03 4-6 Dro Davis G 14:39 2-4 Jaemyn Brakefleid 30:07 5-10 200 Davon Barnes 19:35 3.07 5-10 Mikeal Brown-Jones 05:26 1:2 2 Eduardo Klatike 03:28 0-0	Name Min IAA IAA Milk Dia F 3202 39 0.2 Sean Paclula G 3509 10.16 3.6 Jaylen Murrael G 28.31 0.6 0.3 Matthew Murrell G 3103 4.6 2.4 Dre Davis G 14.33 2.4 0.1 Davon Barnes 1935 1.3 0.2 Davon Barnes 0526 1.2 0.0 Eduardo Klatike 0328 0.0 0.0	Name Min Ms. Ms. Ms. Malik Dia F 202 3 0 12 3 0 2 3 0 2 3 0 0 23 6 68 88 10 6 68 3 6 68 24 79 78 <td>Name Min Ms. Ms. Ms. oc. oc. Milk Dia F 3202 39 02 34 02 34 02 35 02 13 68 8 1 1 1 1 68 8 1 1 1 46 8 1 1 2 4 73 0 0 1 1 1 3 3 4 0 1 1 1 1 2 1 3 3 1 0 2 2 2 3 1 3 2 2 2 2 3 3 4 1</td> <td>Name Min MA MA MA Mo OR DR Milk Diu F 320 39 0.2 32 0.2 2 2 2 2 2 2 2 2 4 2.2 3 0.6 0.3 6.8 1.4 0 0 0.3 0.6 0.3 0.0 4 0 0 0.4 0.0 0 0.0 0.0 0 0.0 0.0 0.0 0 0.0 0.0 0 0.0 0 0.0 0 0 0.0 0 0 0 0.0 0</td> <td>Name Min Ms A Ms A Ms A 0 Ro vot v</td> <td>Name Min Ma LsA des A 0.8 c pt. vor. per De Image Malik Dia F 20.2 g 9 0.2 d a.6 6.8 c pt. 1.5 d a.6 5.0 d pt. 7.0 d pt. 5.0 d pt. 5.0 d pt. 7.0 d pt. 5.0 d pt. 7.0 d pt. 5.0 d pt. 7.0 d pt.</td> <td>Name Min tex. tex.</td> <td>Name Min MA MA MA Ma or core nor rer po po po po no no</td> <td>Name Min Ma Ma Ma occupant occupant</td> <td>Name Min IAA IAA OR DR * TO* FF* F0* F0* F0* F0* F0* F0* F0* F0* F0* F0* F0* F0* F0* F0*</td> <td>Name Min ts.A ts.A ost or vote vs. pr p 1 20 AS IO 3 3 1 2 3 4 2 2 4 2 3 9 5 3 3 1 1 1 Sana Pachdla 6 3 509 10-16 36 8 8 1 4 2 2 4 2 4 4 5 3 9 2 2 2 2 3 3 3 1 1 1 Sana Pachdla 6 3 509 10-16 36 8 8 1 4 5 7 9 0 4 4 4 1 4 17 7 10 1 1 7 0 1 10 1 1 7 0 1 10 1 1 1 2 5 7 1 3 7 0 0 0 1 2 4 1 1 4 17 7 1 0 1 10 1 1 1 0 1 10 1 1 1 0 1 10 1 1 1 1 2 1 1 1 2 5 1 1 4 17 7 1 0 1 1 1 1 1 2 1 1 1 2 5 1 1 4 17 7 1 0 1 1 1 1 1 1 2 1 1 1 2 5 1 1 4 1 1 7 1 1 0 1 1 1 1 1 4 1 1 7 1 1 0 1 1 1 1 1 1 1 1 1 1 1 1 1 1 1 1 1 1 1 1 1</td> <td>Name Min Ms. A Ms. A Ms. A 0.8 L 0.8 C 0.</td> <td>Name Min Ma. Ms. Ms. Ms. Ms. No. Port Total Fig. Port T</td>	Name Min Ms. Ms. Ms. oc. oc. Milk Dia F 3202 39 02 34 02 34 02 35 02 13 68 8 1 1 1 1 68 8 1 1 1 46 8 1 1 2 4 73 0 0 1 1 1 3 3 4 0 1 1 1 1 2 1 3 3 1 0 2 2 2 3 1 3 2 2 2 2 3 3 4 1	Name Min MA MA MA Mo OR DR Milk Diu F 320 39 0.2 32 0.2 2 2 2 2 2 2 2 2 4 2.2 3 0.6 0.3 6.8 1.4 0 0 0.3 0.6 0.3 0.0 4 0 0 0.4 0.0 0 0.0 0.0 0 0.0 0.0 0.0 0 0.0 0.0 0 0.0 0 0.0 0 0 0.0 0 0 0 0.0 0	Name Min Ms A Ms A Ms A 0 Ro vot v	Name Min Ma LsA des A 0.8 c pt. vor. per De Image Malik Dia F 20.2 g 9 0.2 d a.6 6.8 c pt. 1.5 d a.6 5.0 d pt. 7.0 d pt. 5.0 d pt. 5.0 d pt. 7.0 d pt. 5.0 d pt. 7.0 d pt. 5.0 d pt. 7.0 d pt.	Name Min tex. tex.	Name Min MA MA MA Ma or core nor rer po po po po no no	Name Min Ma Ma Ma occupant occupant	Name Min IAA IAA OR DR * TO* FF* F0* F0* F0* F0* F0* F0* F0* F0* F0* F0* F0* F0* F0* F0*	Name Min ts.A ts.A ost or vote vs. pr p 1 20 AS IO 3 3 1 2 3 4 2 2 4 2 3 9 5 3 3 1 1 1 Sana Pachdla 6 3 509 10-16 36 8 8 1 4 2 2 4 2 4 4 5 3 9 2 2 2 2 3 3 3 1 1 1 Sana Pachdla 6 3 509 10-16 36 8 8 1 4 5 7 9 0 4 4 4 1 4 17 7 10 1 1 7 0 1 10 1 1 7 0 1 10 1 1 1 2 5 7 1 3 7 0 0 0 1 2 4 1 1 4 17 7 1 0 1 10 1 1 1 0 1 10 1 1 1 0 1 10 1 1 1 1 2 1 1 1 2 5 1 1 4 17 7 1 0 1 1 1 1 1 2 1 1 1 2 5 1 1 4 17 7 1 0 1 1 1 1 1 1 2 1 1 1 2 5 1 1 4 1 1 7 1 1 0 1 1 1 1 1 4 1 1 7 1 1 0 1 1 1 1 1 1 1 1 1 1 1 1 1 1 1 1 1 1 1 1 1	Name Min Ms. A Ms. A Ms. A 0.8 L 0.8 C 0.	Name Min Ma. Ms. Ms. Ms. Ms. No. Port Total Fig. Port T

Snootii	ng By Pe	rioa
1 st FG%	13-28	46.4%
3PT%	4-10	40.0%
FT%	4-10	40%
2 nd FG%	13-28	46.4%
3PT%	2-9	22.2%
FT%	20-25	80%
GM FG%	26-56	46.4%
3PT%	6-19	31.6%
FT%	24-35	68.6%
Dead	Ball Rebo	unds: 4, 0

						rec	nnica	rouis	s: ream a
	AUB	OM	Points from	AUB	ОМ	-			
Biggest lead	10 (2 nd 0:08)	4 (1 st 16:27)	Turnovers	16	17	Period	,		
Best Scoring Run		9(1 st 16:27)		28	34		1st	2nd	TOT
Lead Changes	0(1 0.40)	0(1 10.27)	Second Chance		14	AUB	41	51	92
Times Tied	1		Fast Breaks	9	10				
Time with Lead	33:57	04:04	Bench	13	19	OM	34	48	82

GAME 23 • vs. KENTUCKY • FEB. 4



Official Basketball Box Score - Final **Kentucky at Ole Miss** andy and John Black Pavilion at Ole Miss, Ox 2024-25 Men's Basketball

nari Williams ega Oweh (Min F 15:29 F 25:49 G 32:57 G 30:12	8-17	3P M-A 0-0 0-0 2-4	FT M-A 0-0 2-4			0	PF 0		TP	AS 0	TO	ST 0	Blo BS 0	BA 0	+/- -20	Shoot 1st FG% 3PT%	12-31 5-10	38.7% 50.0%
sley Almonor nari Williams ega Oweh	F 15:29 F 25:49 G 32:57	0-0 5-7 8-17	0-0 0-0	0-0 2-4	0	0	0	0		0				_					
nari Williams ega Oweh (F 25:49 32:57	5-7 8-17	0-0	2-4	-	0	-	-	0	0	0	0	0	0	0	-20	anne.	5-10	50.0%
ega Oweh (32:57	8-17			0	44											3P1%		
			2-4			- 11	11	3	3	12	10	3	0	0	1	-18	FT%	2-4	50%
cson Robinson (30:12			6-6	1	5	6	4	3	24	1	0	0	0	0	-15	2nd FG%	17-27	63.0%
		6-13	5-10	1-1	0	2	2	4	1	18	2	1	1	0	0	-15	3PT%	5-11	45.5%
by Brea (29:01	4-10	2-6	0-0	0	2	2	0	0	10	0	0	0	0	1	-13	FT%	14-18	77.8%
ent Noah	12:51	0-0	0-0	0-0	0	0	0	0	0	0	0	0	0	0	0	-2	GM FG%	29-58	50.0%
vis Perry	14:20	1-2	1-1	2-3	0	2	2	2	1	5	2	1	0	1	0	3	3PT%	10-21	47.6%
drew Carr	22:39	3-3	0-0	4-6	1	3	4	2	5	10	3	0	0	0	0	7	FT%	16-22	72.7%
andon Garrison	14:11	2-5	0-0	1-2	1	4	5	1	1	5	3	0	0	0	0	4	Dead	Ball Rebo	unds: 3.
llin Chandler	02:31	0-1	0-0	0-0	0	0	0	0	0	0	0	0	0	0	0	-1			
					3	2	5			0		3							
		29-58	10-21	16-22	6	31	37	16	14	84	21	8	1	1	2	-14			
er ev d	nt Noah ris Perry rew Carr ndon Garrison	t Noah 12:51 ris Perry 14:20 rew Carr 22:39 ndon Garrison 14:11	t Noah 12:51 0-0 1:5 Perry 14:20 1-2 rew Carr 22:39 3-3 ndon Garrison 14:11 2-5 n Chandler 02:31 0-1	it Noah 12:51 0-0 0-0 is Perry 14:20 1-2 1-1 rew Carr 22:39 3-3 0-0 ndon Garrison 14:11 2-5 0-0 n Chandler 02:31 0-1 0-0	kt Noah 12.51 0-0 0-0 0-0 is Perry 1420 1-2 1-1 2-3 rew Carr 2239 3-3 3-0 4-6 ndon Garrison 14:11 2-5 0-0 1-2 n Chandler 02:31 0-1 0-0 0-0	1 Noah 12:51 0-0 0-0 0-0 0 0 0 0 0 0 0 0 0 0 0 0 0	it Noah 12:51 0-0 0-0 0-0 0 0 0 is Perry 14:20 1-2 1-1 1-3 0 4-6 1 3 vecw Carr 22:39 33 0-0 4-6 1 3 a 4-6 1 2 1	It Noah 12.51 0.0 0	It Noah 12:51 0.0 0	Noah 12:51 0-0 0-0 0-0 0 0 0 0 0	1 Noah 12.51 0.0 0.0 0.0 0 0 0 0 0	Moah	Moah	Moah	Moah	Moah	Modeh	Modah	Noah 1251 0-0 0-

													Te	chn	ical	Foul	s::N	ONE			
Ole N	Miss - 98		Re	cord: 1	7-6 (6-4)																
				FG	3P	FT	Re	bou	nds	Fo	uls	Ŧ	AS	τ0	ОТ.	Blo	cks	,	Shooti	ng By Pe	eriod
NO.	Name		Min	M-A	M-A	M-A	OR	DR	тот	PF	FD	IP	AS	10	51	BS	BA	+/-	1st FG%	20-33	60.6%
0	Malik Dia	Т	23:47	6-13	2-4	2-5	0	4	4	1	5	16	0	0	1	2	0	11	3PT%	9-17	52.9%
3	Sean Pedulla	G	35:04	3-7	0-4	2-2	0	3	3	2	2	8	8	1	0	0	0	5	FT%	5-8	62.5%
5	Jaylen Murray	G	28:44	5-7	2-4	3-5	0	3	3	2	3	15	10	0	0	0	0	12	2 nd FG%	15-31	48.4%
11	Matthew Murrell	G	35:30	8-13	6-11	2-2	1	4	5	1	1	24	3	0	1	0	0	19	3PT%	4-13	30.8%
14	Dre Davis	G	26:06	7-10	1-2	2-2	1	2	3	3	1	17	0	0	0	0	0	12	FT%	10-13	76.9%
4	Jaemyn Brakefield		22:03	3-7	2-3	2-3	0	2	2	1	3	10	2	0	0	0	0	-2	GM FG%	35-64	54.7%
7	Davon Barnes		19:09	2-4	0-1	2-2	0	2	2	1	1	6	1	0	1	0	0	4	3PT%	13-30	43.3%
8	Eduardo Klafke		03:32	0-1	0-0	0-0	0	0	0	1	0	0	0	0	0	0	1	2	FT%	15-21	71.4%
1	Mikeal Brown-Jones		06:05	1-2	0-1	0-0	0	2	2	2	0	2	0	0	0	0	0	7	Dead	Ball Rebo	ounds: 1, 0
Tea	m				•		1	4	5			0		0							
Tota	als			35-64	13-30	15-21	3	26	29	14	16	98	24	1	3	2	1	14			
Technical Fouls::NONE																					

									Tec	hnical	Fouls::
	UK	OM	Point	s from	UK	ОМ	-				
Biggest lead	a (48t anion)	27 (2 nd 19:04)			_		P	erio	ı by F	erioa	Scoring
Diggest lead	0 (1** 20:00)	27 (2*** 19:04)	Turno	overs	0	9	ΙТ		1st	2nd	TOT
Best Scoring Run	8(2 nd 10:53)	11(2 nd 19:37)	Paint		38	30	l t				
Lead Changes		0	Seco	nd Chance	6	2	11	JK	31	53	84
Times Tied	es Tied 0	0	Fast I	Breaks	13	8	Ι.	OM	54	44	98
ime with Lead	00:00	39:44	Benc	h	20	18	П,	JM	54	44	98

GAME 24 • at LSU • FEB. 8



Official Basketball Box Score - Final
Ole Miss at LSU
02/08/25 Maravich Assembly Center, Baton Rouge
2024-25 Men's Basketball

Officials: K.B. Bure													lurdett Jr, Jasi	n Baker, Ga	rrick Shanno						
Ole N	liss - 72		Re	cord: 18	-6 (7-4	1)															
				FG	3P	FT	Re	bou	ınds	Fo	uls	f	AS	Τ0		Blo	cks	,	Shoo	ting By Pe	eriod
NO.	Name		Min	M-A	M-A	M-A	OR	DR	TOT	PF	FD	IP	AS	10	51	BS	BA	+/-	1st FG%	13-28	46.4%
0	Malik Dia	F	16:24	0-6	0-1	1-3	0	2	2	2	3	1	0	0	0	0	2	-10	3PT9	4-10	40.0%
3	Sean Pedulla	G	37:01	5-14	4-7	3-3	2	2	4	1	5	17	3	0	0	0	1	3	FT%	3-5	60%
5	Jaylen Murray	G	32:44	3-8	1-6	2-3	0	2	2	4	1	9	2	1	2	1	0	5	2 nd FG%	10-33	30.3%
11	Matthew Murrell	G	35:35	2-7	0-3	6-6	1	8	9	1	4	10	1	2	1	1	1	4	3PT9	2-13	15.4%
14	Dre Davis	G	33:21	8-16	0-2	6-10	4	3	7	2	5	22	0	0	1	0	1	5	FT%	17-24	70.8%
4	Jaemyn Brakefield		24:09	4-6	1-2	2-4	3	5	8	4	4	11	4	1	0	1	0	13	GM FG%	23-61	37.7%
7	Davon Barnes		08:44	1-4	0-2	0-0	0	3	3	3	0	2	0	1	0	0	0	0	3PT9	6-23	26.1%
1	Mikeal Brown-Jones		06:06	0-0	0-0	0-0	0	0	0	0	0	0	1	0	0	0	0	-4	FT%	20-29	69.0%
8	Eduardo Klafke		05:56	0-0	0-0	0-0	0	0	0	2	0	0	0	0	0	0	0	-6	Dea	d Ball Rebo	ounds: 4, 1
Tear	n						1	3	4			0		0							
Tota	ls			23-61	6-23	20-29	11	28	39	19	22	72	11	5	4	3	5	2			
													_			-		0115			

												Τe	echn	ical	Foul	s::N	ONE				
U-	70	Re	cord: 12	-11 (1-	9)																
			FG	3P	FT	Re	bou	ınds	Fo	uls	TD	40	то	ст	Blo	cks	+/-	Sho	otin	ng By Pe	riod
Ю.	Name	Min	M-A	M-A	M-A	OR	DR	TOT	PF	FD	11	АЗ	10	31	BS	BA	+/-	1 st FG9	6	15-33	45.5%
10	Daimion Collins F	22:33	5-8	0-1	5-6	3	2	5	4	3	15	0	0	0	0	0	-2	3РТ	%	4-15	26.7%
11	Corey Chest F	30:15	2-5	0-0	1-6	2	10	12	4	5	5	1	1	0	2	0	8	FT%	ь	5-12	41.7%
1	Jordan Sears G	28:43	3-8	2-5	5-6	0	2	2	2	3	13	3	1	3	0	1	1	2 nd FG9	6	10-23	43.5%
4	Dji Bailey G	29:01	3-7	1-4	0-0	1	3	4	3	0	7	0	2	0	0	0	6	3РТ	%	4-9	44.4%
5	Cam Carter G	33:52	6-14	4-7	0-1	1	3	4	2	2	16	4	3	1	1	1	-4	FT%	ь	7-13	53.8%
0	Vyctorius Miller	10:59	1-5	0-3	0-0	0	1	1	2	1	2	0	0	0	0	0	-8	GM FG9	6	25-56	44.6%
6	Robert Miller III	17:27	1-1	0-0	0-4	1	3	4	4	3	2	0	1	0	2	0	0	3РТ	%	8-24	33.3%
20	Derek Fountain	02:46	0-0	0-0	0-0	0	0	0	0	0	0	0	0	0	0	0	-4	FT%	ь	12-25	48.0%
3	Curtis Givens III	11:17	2-3	0-1	0-0	0	2	2	1	0	4	2	1	0	0	0	-3	De	ad F	Ball Rebo	unds: 6, 1
2	Mike Williams III	06:08	1-2	1-2	0-0	0	1	1	0	1	3	1	0	0	0	0	2				
8	Trey'Dez Green	06:59	1-3	0-1	1-2	0	2	2	1	1	თ	0	0	0	0	1	-6				
ear	n					1	2	3			0		1								
-			05.50		10.05	-	-0.1	- 10	00	4.0	70		4.0	-		-					

25-56 8-24 12-25 9 31 40 23 19 70 11 10 4 5 3 -2

| Technical Fouls: Chest 2nd 4:59

	MIS	LSU							
Discontinued			Points from	MIS	LSU	Period	by P	eriod S	Scoring
		11 (2 nd 3:57)	Turnovers	9	4		1st	2nd	TOT
Best Scoring Run	13(2 nd 0:00)	7(1st 11:28)	Paint	28	30				700
Lead Changes		5	Second Chance	13	15	MIS	33	39	72
Times Tied		6	Fast Breaks	8	7	LSU	39	31	70
Time with Lead	04:43	30:11	Bench	13	14	LSU	39	31	70
Time with Lead	04:43	30:11	Bench	13	14		00	Ů.	7.0

GAME 25 • at SOUTH CAROLINA • FEB. 12

#19/23 Ole Miss at South Carolina NC44

Game Time: 7:00 PM Game Duration: 2:16 Attendance: 10,974

| Shooting By Period | 15-23 | 65.2% | 3PT% | 6-9 | 66.7% | FT% | 6-7 | 85.7% | PG | 66.7% | 67.2% | 67.2% | 67.2% | 67.2% | 67.2% | 67.2% | 67.2% | 67.2% | 67.2% | 67.2% | 67.2% | 67.2% | 67.2% | 67.2% | 67.2% | 67.2% | 67.2% | 67.2% | 67.2% | 67.2% | 67.2% | 67.2% | 67.2% | 67.2% | 67.2% | 67.2% | 67.2% | 67.2% | 67.2% | 67.2% | 67.2% | 67.2% | 67.2% | 67.2% | 67.2% | 67.2% | 67.2% | 67.2% | 67.2% | 67.2% | 67.2% | 67.2% | 67.2% | 67.2% | 67.2% | 67.2% | 67.2% | 67.2% | 67.2% | 67.2% | 67.2% | 67.2% | 67.2% | 67.2% | 67.2% | 67.2% | 67.2% | 67.2% | 67.2% | 67.2% | 67.2% | 67.2% | 67.2% | 67.2% | 67.2% | 67.2% | 67.2% | 67.2% | 67.2% | 67.2% | 67.2% | 67.2% | 67.2% | 67.2% | 67.2% | 67.2% | 67.2% | 67.2% | 67.2% | 67.2% | 67.2% | 67.2% | 67.2% | 67.2% | 67.2% | 67.2% | 67.2% | 67.2% | 67.2% | 67.2% | 67.2% | 67.2% | 67.2% | 67.2% | 67.2% | 67.2% | 67.2% | 67.2% | 67.2% | 67.2% | 67.2% | 67.2% | 67.2% | 67.2% | 67.2% | 67.2% | 67.2% | 67.2% | 67.2% | 67.2% | 67.2% | 67.2% | 67.2% | 67.2% | 67.2% | 67.2% | 67.2% | 67.2% | 67.2% | 67.2% | 67.2% | 67.2% | 67.2% | 67.2% | 67.2% | 67.2% | 67.2% | 67.2% | 67.2% | 67.2% | 67.2% | 67.2% | 67.2% | 67.2% | 67.2% | 67.2% | 67.2% | 67.2% | 67.2% | 67.2% | 67.2% | 67.2% | 67.2% | 67.2% | 67.2% | 67.2% | 67.2% | 67.2% | 67.2% | 67.2% | 67.2% | 67.2% | 67.2% | 67.2% | 67.2% | 67.2% | 67.2% | 67.2% | 67.2% | 67.2% | 67.2% | 67.2% | 67.2% | 67.2% | 67.2% | 67.2% | 67.2% | 67.2% | 67.2% | 67.2% | 67.2% | 67.2% | 67.2% | 67.2% | 67.2% | 67.2% | 67.2% | 67.2% | 67.2% | 67.2% | 67.2% | 67.2% | 67.2% | 67.2% | 67.2% | 67.2% | 67.2% | 67.2% | 67.2% | 67.2% | 67.2% | 67.2% | 67.2% | 67.2% | 67.2% | 67.2% | 67.2% | 67.2% | 67.2% | 67.2% | 67.2% | 67.2% | 67.2% | 67.2% | 67.2% | 67.2% | 67.2% | 67.2% | 67.2% | 67.2% | 67.2% | 67.2% | 67.2% | 67.2% | 67.2% | 67.2% | 67.2% | 67.2% | 67.2% | 67.2% | 67.2% | 67.2% | 67.2% | 67.2% | 67.2% | 67.2% | 67.2% | 67.2% | 67.2% | 67.2% | 67.2% | 67.2% | 67.2% | 67.2% | 67.2% | 67.2% | 67.2% | 67.2% | 67.2% | 67.2% | 67.2% | 67.2% | 67.2% | 67.2% | 6

FG% 3PT% FT% d FG% 3PT% FT% M FG% 3PT% FT%

F19/2	3 Ole Miss - 72		не	cora: 15	1-6 (8-4)													
				FG	3P	FT	Re	bou	ınds	Fo	uls	TD	AS	то.	ОТ	Blo	cks	,	ı
NO.	Name		Min	M-A	M-A	M-A	OR	DR	TOT	PF	FD	IP	AS	10	51	BS	BA	+/-	ı
0	Malik Dia	F	21:07	7-12	2-3	2-4	1	2	3	4	4	18	0	1	0	1	0	2	l
3	Sean Pedulla	G	36:20	2-11	1-3	2-2	0	3	3	3	1	7	3	2	1	0	0	4	l
5	Jaylen Murray	G	26:03	2-5	2-2	0-0	0	2	2	2	0	6	1	1	0	0	0	4	ı
11	Matthew Murrell	G	32:08	3-6	1-1	3-3	0	2	2	1	3	10	2	0	1	0	1	6	l
14	Dre Davis	G	17:08	5-9	0-0	2-2	2	2	4	4	1	12	0	1	1	0	3	6	l
4	Jaemyn Brakefield		24:17	4-6	1-2	5-6	0	3	3	3	3	14	3	2	1	1	0	6	l
7	Davon Barnes		24:41	2-4	1-2	0-0	0	3	3	1	1	5	0	0	0	1	0	-3	l
1	Mikeal Brown-Jones		15:32	0-2	0-0	0-0	1	3	4	3	3	0	1	0	1	2	0	-4	ı
8	Eduardo Klafke		02:45	0-0	0-0	0-0	0	0	0	0	0	0	0	0	0	0	0	-1	l
Tear	n						2	1	3			0		1					ĺ
T-4-	1-			05.55	0.40	44 47	^	04	07	04	40	70	40	0	-	r	-	4	ı

Technic	al Fo	uls:	Brown	n-Jone	s 1 st 9:06

South	Carolina - 68		Re	cord: 10	-14 (0-	11)												
				FG	3P	FT	Re	bou	nds	Fo	uls	TD	AS	то	ст	Blo	cks	+/-
NO.	Name		Min	M-A	M-A	M-A	OR	DR	TOT	PF	FD	11-	АЗ	10	31	BS	BA	+/-
5	Nick Pringle	F	21:53	4-6	0-0	4-9	1	3	4	4	7	12	0	0	0	0	2	0
30	Collin Murray-Boyles	F	34:51	7-14	1-1	5-7	0	6	6	3	4	20	3	3	1	3	2	-9
1	Jacobi Wright	G	28:25	3-4	0-1	3-4	0	1	1	2	2	9	0	1	0	0	0	-3
2	Zachary Davis	G	35:20	3-8	1-4	0-0	1	9	10	2	0	7	2	3	3	0	0	-3
6	Jamarii Thomas	G	26:08	3-13	2-5	3-4	3	1	4	3	3	11	1	0	1	0	1	-11
0	Jordan Butler		02:16	0-0	0-0	0-0	0	0	0	0	0	0	0	0	0	0	0	-1
15	Morris Ugusuk		26:24	0-3	0-3	2-2	0	2	2	0	1	2	1	0	0	0	0	8
31	Benjamin Bosmans- Verdonk		19:29	2-2	0-0	3-6	2	1	3	2	3	7	1	1	0	1	0	5
23	Cam Scott		02:48	0-0	0-0	0-0	0	0	0	1	0	0	0	0	0	0	0	-7
21	Arden Conyers		02:26	0-0	0-0	0-0	0	0	0	0	0	0	0	0	0	0	0	1
Tear	n						3	2	5			0		0				
Tota	ls			22-50	4-14	20-32	10	25	35	17	20	68	8	8	5	4	5	-4

Tec	chnic	al F	ouls	:Dav	is 15	st9:0

	OLE	USC	Points from	01.5	USC				
Biggest lead	12 (18 5:20)	4 (48140:46)	Turnovers	OLE	USC	Period	by P	eriod S	
				5	5		1st	2nd	TOT
Best Scoring Run	7(1 st 16:15)	6(1 st 11:54)	Paint	32	32	OLE	42	30	72
Lead Changes	7	7	Second Chance	8	7	OLE	42	30	12
Times Tied	3	3	Fast Breaks	13	5	USC	32	36	68
Time with Lead	34:22	03:04		19	9	USC	32	30	66

GAME 26 • vs. MISSISSIPPI STATE • FEB. 15



Official Basketball Box Score - Final Mississippi St. at Ole Miss

51.7% 35.7% 83.3% 36.1% 15.4% 61.9% 43.1% 25.9% 66.7%

			FG	3P	FT	Re	bou	nds	Fo	uls	TD	AS	то	от	Blo	cks	+/-
NO.	Name	Min	M-A	M-A	M-A	OR	DR	TOT	PF	FD	ir.	АЗ	10	31	BS	BA	+/-
4	Cameron Matthews F	34:26	1-6	0-1	4-8	2	6	8	3	5	6	4	4	2	1	2	9
22	RJ Melendez F	25:19	7-11	2-5	1-2	3	2	5	4	3	17	0	1	1	0	0	-2
23	Michael Nwoko C	13:57	3-4	0-1	1-2	1	2	3	4	2	7	0	1	1	1	0	-3
2	Riley Kugel G	28:15	4-10	1-6	2-2	1	2	3	2	0	11	3	2	4	0	0	11
12	Josh Hubbard G	34:41	3-13	2-8	6-6	1	4	5	2	5	14	4	2	0	1	0	5
0	Claudell Harris Jr.	18:32	3-7	2-2	2-2	0	2	2	1	1	10	0	0	0	0	0	5
3	KeShawn Murphy	18:03	5-9	0-1	0-1	2	6	8	4	3	10	2	2	0	2	2	-2
5	Shawn Jones Jr.	21:28	1-4	0-3	2-4	2	2	4	3	2	4	0	0	1	2	0	22
6	Dellquan Warren	05:19	0-0	0-0	0-0	0	2	2	1	0	0	1	0	0	0	0	5
Tean	n	•				2	6	8			2		1				
Tota	ls		28-65	7-27	18-27	14	34	48	24	21	81	14	13	9	7	4	10

Record: 18-7 (6-6)

71		Re	cord: 19	-7 (8-5)														
			FG M-A	3P	FT	Re	bou	ınds	Fo	uls	TD	40	то	от	Blo	cks	. /	Γ	
ie		Min	M-A	M-A	M-A	OR	DR	TOT	PF	FD	11-	АЗ	10	31	BS	BA	+/-	ŀ	ı
k Dia	F	17:23	2-6	1-3	4-6	1	7	8	2	ω	9	0	1	2	1	1	-6	1	

NO.	Name	Min	M-A	M-A	M-A	OR	DR	TOT	PF	FD					BS	BA	
0	Malik Dia F	17:23	2-6	1-3	4-6	1	7	8	2	3	9	0	1	2	1	1	-6
3	Sean Pedulla G	32:31	4-14	3-10	2-2	0	4	4	4	4	13	4	4	1	0	1	-4
5	Jaylen Murray G	24:54	5-8	2-2	2-2	0	2	2	2	1	14	1	2	1	0	1	-5
11	Matthew Murrell G	27:40	2-6	0-3	2-2	1	5	6	3	2	6	3	0	2	0	1	-2
14	Dre Davis G	25:25	3-8	0-2	0-0	2	1	3	1	1	6	4	2	0	2	1	-6
4	Jaemyn Brakefield	21:29	3-8	0-1	4-5	1	1	2	3	5	10	1	0	2	0	1	-1
7	Davon Barnes	22:10	2-5	0-1	3-4	0	4	4	3	4	7	0	1	0	0	1	-1
1	Mikeal Brown-Jones	10:50	2-4	0-1	2-3	0	0	0	2	3	6	0	0	0	1	0	4
8	Eduardo Klafke	10:01	0-0	0-0	0-2	0	0	0	2	1	0	1	1	0	0	0	-4
10	John Bol	01:27	0-0	0-0	0-0	0	1	1	0	0	0	0	0	0	0	0	0
6	Robert Cowherd	06:10	0-1	0-1	0-0	0	0	0	0	0	0	0	0	0	0	0	0
Tear	n					2	4	6			0		0				
Tota	ls		23-60	6-24	19-26	7	29	36	22	24	71	14	11	8	4	7	-1

39.3% 40.0% 63.6% 37.5%
63.6% 37.5%
37.5%
14.3%
80%
38.3%
25.0%
73.1%

Shooting By Pe at FG% 15-29 3PT% 5-14 FT% 5-6 and FG% 13-36 3PT% 2-13 FT% 13-21 IM FG% 28-65 3PT% 7-27 FT% 18-27

Technical Fouls:Brakefield 2nd10:50

	IVIOU	OW	Points from	MSU	OM				
Biggest lead	19 (2 nd 8:55)	0 (48) 44.40)			_	Period	by Pe	rioa S	coring
33	. ,		Turnovers	15	14		1st	2nd	TOT
Best Scoring Run	8(1 st 2:15)	7(1 st 17:14)	Paint	38	34				
Lead Changes	2	2	Second Chance	16	12	MSU	40	41	81
Times Tied	2	2	Fast Breaks	12	13	ОМ	33	38	74
Time with Lead	24:02	14:58	Bench	24	23	OM	33	38	71

GAME 27 • at VANDERBILT • FEB. 22

NC44

Official Basketball Box Score - Fin.

Ole Miss at Vanderbilt
Idemorial Gymnasium (Vanderbilt), Nas

Vanderbilt vs. No. 24 Ole Miss

NO. Name 0 Malik Dia 3 Sean Pedulla 5 Jaylen Murray 11 Matthew Murrell 14 Dre Davis 1 Mikeal Brown-Jones 4 Jaemyn Brakefield	(Min 30:12 37:07 32:41 6 11:36 6 25:58	FG M-A 8-12 7-14 4-13 1-5 2-7	3P M-A 2-4 3-8 2-8 0-2 2-3	FT M-A 4-5 4-4 0-0 0-0 3-4		5 4 2 0	7 6 3 0		3 4 2	22 21 10	1 4	1 5 1	1 1 2	2 0 0	0 1	+/- 5 -6 4	Shooti 1 st FG% 3PT% FT% 2 nd FG%	13-33 3-13 4-5 12-27	39.4% 23.1% 80% 44.4%
0 Malik Dia 3 Sean Pedulla 5 Jaylen Murray 11 Matthew Murrell 14 Dre Davis 1 Mikeal Brown-Jones 4 Jaemyn Brakefield	(30:12 37:07 32:41 11:36 25:58	8-12 7-14 4-13 1-5	2-4 3-8 2-8 0-2	4-5 4-4 0-0 0-0	2 2 1 0	5 4 2 0	7	3	3 4 2	22 21	1 4	1	1 1 2	0	0 1 1	5 -6 4	3PT% FT%	3-13 4-5	23.1% 80%
3 Sean Pedulla 5 Jaylen Murray 11 Matthew Murrell 14 Dre Davis 1 Mikeal Brown-Jones 4 Jaemyn Brakefield	(37:07 32:41 11:36 25:58	7-14 4-13 1-5	3-8 2-8 0-2	4-4 0-0 0-0	2 1 0	2	-	4	4	21	1 4 5	5	_	0	1	-6 4	FT%	4-5	80%
5 Jaylen Murray 11 Matthew Murrell 14 Dre Davis 1 Mikeal Brown-Jones 4 Jaemyn Brakefield	(32:41 11:36 25:58	4-13 1-5	2-8 0-2	0-0	1 0	2	-		2		5	5	_	0	1	4			
11 Matthew Murrell 14 Dre Davis 1 Mikeal Brown-Jones 4 Jaemyn Brakefield	(11:36 25:58	1-5	0-2	0-0	0	0	0	2		10	5	1	_	0	1		2nd FG%	12-27	44.4%
14 Dre Davis 1 Mikeal Brown-Jones 4 Jaemyn Brakefield	(25:58				0	-	0	1	Ω	2									
Mikeal Brown-Jones Jaemyn Brakefield			2-7	2.3	2.4						~	U	1	0	0	0	-15	3PT%	6-15	40.0%
4 Jaemyn Brakefield					3-4	0	3	3	3	2	9	0	1	2	1	2	-4	FT%	9-10	90%
		05:09	0-0	0-0	0-0	0	0	0	1	0	0	0	0	0	1	0	-5	GM FG%	25-60	41.7%
		25:30	3-6	0-2	2-2	2	4	6	3	3	8	0	1	0	0	1	-12	3PT%	9-28	32.1%
7 Davon Barnes		09:50	0-2	0-1	0-0	1	1	2	1	0	0	0	1	0	0	0	-12	FT%	13-15	86.7%
8 Eduardo Klafke		21:57	0-1	0-0	0-0	0	0	0	3	0	0	1	0	2	2	1	20	Dead	Ball Rebo	unds: 1, 0
Team						2	1	3			0		0							
Totals			25-60	9-28	13-15	10	20	30	21	14	72	11	11	8	6	6	-5			

Vand	erbilt - 77	Re	cord: 18	3-9 (6-8	9												
			FG	3P	FT	Re	bοι	ınds	Fo	uls	TD	AS	то	ст	Blo	cks	+/-
NO.	Name	Min	M-A	M-A	M-A	OR	DR	TOT	PF	FD	11	AS	10	31	BS	BA	+/-
5	Tyler Nickel F	25:58	4-7	3-6	2-2	1	2	3	2	1	13	2	0	0	1	0	2
99	Devin McGlockton F	33:58	3-7	0-2	4-6	3	5	8	1	4	10	2	0	1	0	1	11
1	Jason Edwards G	27:09	4-13	2-8	5-6	0	2	2	1	3	15	1	1	0	0	2	14
11	A.J. Hoggard G	24:34	1-6	0-1	0-0	0	3	3	1	0	2	5	4	0	1	1	6
30	Chris Manon G	21:17	4-5	2-2	6-8	1	6	7	3	5	16	1	3	4	3	0	3
4	Grant Huffman	13:53	0-1	0-0	1-2	1	1	2	1	3	1	2	0	2	0	1	9
22	Jaylen Carey	16:08	3-4	0-0	1-2	2	2	4	1	1	7	0	3	1	1	0	-12
2	MJ Collins	19:08	2-5	1-3	2-2	0	0	0	0	1	7	0	1	0	0	1	-6
3	Tyler Tanner	17:56	3-4	0-1	0-1	0	4	4	4	3	6	0	1	1	0	0	-2
Tear	n	•	•	•	•	3	1	4			0		0				•
Tota	ls		24-52	8-23	21-29	11	26	37	14	21	77	13	13	9	6	6	5

Ole Vandy 2 (2nd 7:36) 19 (1st 5:46)

40	то	ст	Blo	cks	. /		Shooti	ng By Pe	eriod
45	10	51	BS	BA	+/-	1 st	FG%	13-30	43.3%
2	0	0	1	0	2		3PT%	6-16	37.5%
2	0	1	0	1	11		FT%	9-11	81.8%
1	1	0	0	2	14	2 ^{no}	FG%	11-22	50.0%
5	4	0	1	1	6		3PT%	2-7	28.6%
1	3	4	3	0	3		FT%	12-18	66.7%
2	0	2	0	1	9	GN	FG%	24-52	46.2%
0	3	1	1	0	-12		3PT%	8-23	34.8%
0	1	0	0	1	-6		FT%	21-29	72.4%
0	1	1	0	0	-2		Dead	Ball Rebo	unds: 5, 0
	0								
13	13	9	6	6	5				
T	ochn	ical	Fou	le··N	ONE				

				160	iiiiicai	i ouis.
Points from	Ole	Vandy	Period b	y Pe	riod S	coring
Turnovers	21	13		1st	2nd	TOT
Paint	28	32				
Second Chance	15	13	Ole	33	39	72
Fast Breaks	10	6	Vandy		36	77
_	•	,	vandy	41	36	//

GAME 28 • at AUBURN • FEB. 26



																Off	icials:	Terry	Oglesby, E	Bart Lenox,	Byron Jarret
le N	liss - 76	Re	cord: 1	9-9 (8-7	י																
			FG	3P	FT	Re	bou	nds	Fo	uls	Τ0	AS	τ0	ОТ.	Blo	cks	+/-		Shooti	ng By Pe	eriod
NO.	Name	Min	M-A	M-A	M-A	OR	DR	TOT	PF	FD	IP	AS	10	51	BS	BA	+/-	151	FG%	12-25	48.0%
0	Malik Dia F	19:01	3-7	1-1	4-4	1	1	2	2	2	11	0	1	0	0	2	-7		3PT%	5-10	50.0%
3	Sean Pedulla G	27:06	3-6	2-3	6-7	0	4	4	3	4	14	4	2	1	0	0	-16		FT%	11-12	91.7%
5	Jaylen Murray G	22:57	1-6	0-3	0-0	0	1	1	0	0	2	0	3	1	0	1	-18	2 ⁿ	d FG%	12-26	46.2%
11	Matthew Murrell G	30:32	4-6	2-3	2-2	0	0	0	0	2	12	2	0	2	0	1	-8		3PT%	0-4	0.0%
14	Dre Davis G	28:52	6-11	0-3	0-2	0	4	4	4	2	12	0	1	1	2	1	-25		FT%	12-19	63.2%
4	Jaemyn Brakefield	17:18	4-4	0-0	5-7	1	1	2	3	5	13	1	1	0	0	0	-15	GN	I FG%	24-51	47.1%
7	Davon Barnes	20:07	2-7	0-1	2-5	0	0	0	3	5	6	0	0	1	0	3	-23		3PT%	5-14	35.7%
1	Mikeal Brown-Jones	10:09	0-2	0-0	4-4	0	0	0	4	2	4	0	0	0	1	0	-6		FT%	23-31	74.2%
8	Eduardo Klafke	13:12	0-1	0-0	0-0	0	2	2	3	0	0	0	0	0	0	0	-15		Dead	Ball Rebo	unds: 7, 0
10	John Bol	05:01	1-1	0-0	0-0	1	1	2	1	0	2	0	0	0	0	0	-7				
6	Robert Cowherd	05:45	0-0	0-0	0-0	0	0	0	2	0	0	0	0	0	0	0	-10				
Гear	n					1	2	3			0		2								
Γota	ls		24-51	5-14	23-31	4	16	20	25	22	76	7	10	6	3	8	-30				

													Te	chni	cal	Foul	s::N	ONE			
Aubu	ırn - 106		Re	cord: 2	6-2 (14-	1)															
				FG	3P	FT	Re	bou	nds	Fo	uls	TP	40	то	ст	Blo	cks	+/-	Shooti	ng By Pe	eriod
NO.	Name		Min	M-A	M-A	M-A	OR	DR	TOT	PF	FD	115	AS	10	31	BS	BA	+/-	1st FG%	17-28	60.7%
10	Chad Baker-Mazara	F	29:13	8-12	4-5	2-4	0	3	3	3	5	22	1	1	1	2	1	28	3PT%	6-8	75.0%
4	Johni Broome	С	31:10	7-12	0-1	10-12	3	6	9	1	9	24	4	1	0	2	-1	10	FT%	10-11	90.9%
44	Dylan Cardwell	С	14:17	2-2	0-0	0-0	0	0	0	4	0	4	1	0	0	2	0	18	2 nd FG%	17-29	58.6%
2	Denver Jones	G	29:28	3-8	2-5	5-5	0	0	0	2	3	13	3	0	0	0	0	31	3PT%	5-13	38.5%
13	Miles Kelly	G	28:56	4-7	3-5	2-2	0	3	3	1	1	13	1	2	1	1	0	16	FT%	17-22	77.3%
0	Tahaad Pettiford		18:16	2-5	0-2	0-1	0	4	4	2	2	4	6	1	1	0	0	15	GM FG%	34-57	59.6%
31	Chaney Johnson		22:02	5-6	0-0	3-3	2	4	6	4	2	13	2	3	1	1	0	22	3PT%	11-21	52.4%
5	Chris Moore		08:08	0-0	0-0	1-2	0	1	1	1	1	1	1	0	0	0	0	9	FT%	27-33	81.8%
8	Ja'Heim Hudson		09:30	1-2	0-1	2-2	2	0	2	3	1	4	1	0	0	0	0	6	Dead	Ball Rebo	unds: 3, 1
3	Jahki Howard		05:40	2-3	2-2	0-0	0	1	1	1	0	6	0	0	0	0	1	-3			
1	JP Pegues		01:40	0-0	0-0	0-0	0	0	0	0	0	0	0	0	0	0	0	-1			
21	Blake Muschalek		01:40	0-0	0-0	2-2	1	0	1	0	1	2	0	0	0	0	0	-1			
Tea	m						2	1	3			0		0				T			
Tota	als			34-57	11-21	27-33	10	23	33	22	25	106	20	8	4	8	3	30			
•					_	•	_			_			_		-	_		2115			

									rec	nnica	rouis	::IVI
	OLE	AUB]	Points from	OLE	ALIR	1	Period	b D.	olad C		1
Biggest lead	0 (1 st 20:00)	33 (2 nd 1:17)		Turnovers	10	18		Perioa	1st	2nd	TOT	
Best Scoring Run	9(1st 3:31)	12(1st 15:24)		Paint	30	44			100			
Lead Changes		0	1	Second Chance	7	14		OLE	40	36	76	
Times Tied		1]	Fast Breaks	2	5		AUB	50	56	106	
Time with Lead	00:00	39:10	1	Bench	25	30		AUB	30	30	100	



GAME 29 • vs. OKLAHOMA • MARCH 1

Official Basketball Box Score - Final
Oklahoma at Ole Miss
On the cond John Ribok Pavilion at Ole Miss, O:

Game Time: 1:00 PM Game Duration: 2:28 Attendance: 8,007

JKIBI	10111a - 64		ne	cora: 1	r-12 (4-1	2)													
				FG	3P	FT	Re	bou	nds	Fo	uls	ΤP	AS	то	ст	Blo	cks	+/-	łГ
NO.	Name		Min	M-A	M-A	M-A	OR	DR	TOT	PF	FD	11	AS	10	31	BS	BA	+/-	1
10	Sam Godwin	F	29:23	5-5	0-0	2-3	2	1	3	4	2	12	0	1	0	0	0	9	Н
14	Jalon Moore	F	25:52	0-2	0-2	2-2	0	4	4	2	2	2	0	1	0	0	0	-3	Н
0	Jeremiah Fears	G	34:58	4-14	0-3	5-5	1	4	5	3	4	13	7	3	1	0	1	1	2
2	Brycen Goodine	G	20:26	3-6	2-5	0-0	0	5	5	4	0	8	1	2	0	1	0	1	Н
15	Duke Miles	G	24:44	5-8	2-3	3-4	0	4	4	0	2	15	5	2	0	0	0	4	Н
1	Kobe Elvis		25:42	3-6	2-4	1-1	0	1	1	2	3	9	1	2	1	0	0	-9	l
7	Dayton Forsythe		29:31	7-9	4-5	7-7	0	2	2	3	4	25	3	1	0	0	0	-1	Н
5	Mohamed Wague		07:32	0-1	0-0	0-0	0	1	1	4	1	0	0	0	3	0	0	5	Н
35	Glenn Taylor Jr.		01:52	0-0	0-0	0-0	0	0	0	0	0	0	0	0	0	0	0	-4	-
Tear	n						2	2	4			0		3					
Tota	ıls			27-51	10-22	20-22	5	24	29	22	18	84	17	15	5	1	1	-3	
													τ.	-1				ONIE	

Shooting By Period

1st FG% 11-23 47.8%
3PT% 6-13 46.2%
FT% 10-11 90.9%
2nd FG% 16-28 57.1%
3PT% 4-9 44.4%
FT% 10-11 90.9%
GM FG% 27-51 52.9%
3PT% 10-22 45.5%
FT% 20-22 90.9%
Deat Fill Rebrunds 1.0

								Τe	chn	ical	Fouls::N	ON
Ole Miss - 87	Re	cord: 20	-9 (9-7)								
		FG	3P	FT	Rebounds	Fouls	TD	40	то.	ОТ.	Blocks	,
NO Name	Min		** *		OR DR TOT	DE ED	IP	AS	10	51	DC DA	+/•

NO.	Name	Min	M-A	M-A	M-A	OR	DR	TOT	PF	FD	IP	AS	10	SI	BS	ВА	+/-
0	Malik Dia F	14:03	2-6	1-3	5-6	2	2	4	2	3	10	1	1	0	0	0	1
3	Sean Pedulla G	32:48	8-16	5-9	5-7	1	4	5	4	6	26	3	3	2	0	1	7
5	Jaylen Murray G	26:04	2-7	1-4	0-0	0	2	2	2	0	5	2	1	0	0	0	0
11	Matthew Murrell G	33:53	4-7	0-1	2-2	0	2	2	3	1	10	2	1	1	0	0	1
14	Dre Davis G	26:54	4-7	1-3	4-4	0	2	2	3	2	13	2	0	1	1	0	4
4	Jaemyn Brakefield	27:27	5-9	0-4	6-10	0	0	0	2	8	16	3	1	1	0	0	2
7	Davon Barnes	29:22	3-3	0-0	1-2	2	2	4	1	2	7	1	1	0	0	0	2
1	Mikeal Brown-Jones	02:11	0-0	0-0	0-0	0	0	0	0	0	0	1	1	0	0	0	0
8	Eduardo Klafke	07:18	0-0	0-0	0-0	1	2	3	1	0	0	0	0	0	0	0	-2
Tear	n		-			2	4	6			0		0				
Tota	ls		28-55	8-24	23-31	8	20	28	18	22	87	15	9	5	1	1	3

+/-	Shoot	ing By Pe	eriod
+/-	1st FG%	14-31	45.2%
1	3PT%	5-15	33.3%
7	FT%	6-9	66.7%
0	2 nd FG%	14-24	58.3%
1	3PT%	3-9	33.3%
4	FT%	17-22	77.3%
2	GM FG%	28-55	50.9%
2	3PT%	8-24	33.3%
0	FT%	23-31	74.2%
-2	Dead	Ball Rebo	unds: 3, 0

	OU	OM
Biggest lead	2 (2 nd 1:12)	11 (1 st 8:52)
Best Scoring Run	9(2 nd 2:53)	6(1st 8:52)
Lead Changes	1	2
Times Tied		6
Time with Lead	02:59	32:09

ints from	OU	OM	Period	by P	eriod S	Scorin
rnovers	16	16		1st	2nd	TOT
int	32	36	ου	38	46	84
cond Chance	8	9	00	38	46	84
st Breaks	12	13	ОМ	39	48	87
ench	34	23	OM	39	40	01

ne Notes:After review, 2-pt FG by Dre Davis at 4:11 ♦

NC44

GAME 30 • vs. TENNESSEE • MARCH 5



Official Basketball Box Score - Final **Tennessee at Ole Miss** Sandy and John Black Pavilion at Ole Miss 2024-25 Men's Basketball

Tenn	essee - 76		Re	cord: 24	I-6 (11-6)															
				FG	3P	FT	Re	bou	nds	Fo	uls	T	AS	Τ0	ОТ.	Blo	cks	,	Shooti	ng By Pe	riod
NO.	Name		Min	M-A	M-A	M-A	OR	DR	TOT	PF	FD	IP	AS	10	51	BS	BA	+/-	1 st FG%	14-29	48.3%
7	Igor Milicic Jr.	F	22:52	3-8	2-4	1-1	0	3	3	2	1	9	2	1	0	1	0	-1	3PT%	8-17	47.1%
34	Felix Okpara	C	29:32	6-10	0-0	1-1	3	4	7	3	1	13	0	1	0	2	0	-4	FT%	5-6	83.3%
2	Chaz Lanier	G:	33:42	6-12	3-8	0-0	0	4	4	3	1	15	0	0	0	1	0	0	2 nd FG%	11-25	44.0%
5	Zakai Zeigler	G:	36:39	2-9	1-6	3-4	1	3	4	2	6	8	15	2	3	0	0	-2	3PT%	4-14	28.6%
15	Jahmai Mashack	G:	28:33	2-3	1-2	2-2	0	4	4	2	1	7	2	2	0	0	0	-9	FT%	9-11	81.8%
8	Darlinstone Dubar	- 1	11:08	2-3	1-2	2-2	1	1	2	1	1	7	2	0	0	0	0	6	GM FG%	25-54	46.3%
11	Jordan Gainey	- 1	28:11	4-9	4-9	5-7	0	3	3	1	4	17	1	1	1	0	0	2	3PT%	12-31	38.7%
12	Cade Phillips	-	06:03	0-0	0-0	0-0	1	1	2	2	1	0	0	0	0	0	0	-2	FT%	14-17	82.4%
3	Bishop Boswell		03:21	0-0	0-0	0-0	0	2	2	0	0	0	1	0	0	0	0	0	Dead	Ball Rebo	unds: 2, 0
Tear	n						2	0	2			0		1							
Tota	ıls			25-54	12-31	14-17	8	25	33	16	16	76	23	8	4	4	0	-2			

													Te	echn	ical	Fou	s::N	ONE	
Ole M	liss - 78		Re	cord: 21	-9 (10-	7)													
				FG	3P	FT	Re	bou	nds	Fo	uls	TD	AS	τ0	ОТ.	Blo	cks	+/-	Sh
NO.	Name		Min	M-A	M-A	M-A	OR	DR	TOT	PF	FD	IP	AS	10	51	BS	ВА	+/-	1 st FG
0	Malik Dia	F	16:27	5-7	1-1	2-4	1	4	5	3	2	13	0	0	0	0	1	-4	3P
3	Sean Pedulla	G	35:59	3-11	1-5	0-0	2	2	4	0	2	7	6	2	0	0	1	-3	FT
5	Jaylen Murray	G	25:30	4-10	1-3	0-1	0	2	2	2	1	9	2	1	0	0	0	6	2 nd FG
11	Matthew Murrell	G	33:08	5-12	1-5	1-1	0	4	4	1	1	12	1	1	1	0	0	1	3P
14	Dre Davis	G	29:20	5-13	1-4	2-2	5	5	10	5	3	13	3	1	2	0	2	6	FT
4	Jaemyn Brakefield		23:42	8-9	0-1	3-3	1	1	2	3	3	19	2	0	0	0	0	8	GM FG
7	Davon Barnes		23:38	0-3	0-0	0-0	2	1	3	0	1	0	0	0	0	0	0	1	3P
1	Mikeal Brown-Jones		08:11	1-3	0-0	3-3	0	1	1	2	3	5	1	0	0	0	0	-6	FT
8	Eduardo Klafke		04:05	0-0	0-0	0-0	0	0	0	0	0	0	0	0	0	0	0	1	D
Tear	n						4	2	6			0		0					l
Tota	ls			31-68	5-19	11-14	15	22	37	16	16	78	15	5	3	0	4	2	

1	Shooti	ng By Pe	riod
L	1st FG%	13-29	44.8%
1	3PT%	5-11	45.5%
L	FT%	5-7	71.4%
ı	2 nd FG%	18-39	46.2%
ı	3PT%	0-8	0.0%
ı	FT%	6-7	85.7%
ı	GM FG%	31-68	45.6%
ı	3PT%	5-19	26.3%
ı	FT%	11-14	78.6%
l	Dead	Ball Rebo	unds: 0, 0

							ecillic	ai roui
TN	OM	Points from	TN	OM	Dorlo	d by F	lariad (Paarina
9 (1st 6:28)	4 (2 nd 2:36)	Turnovers	10	17	Perio			TOT
6(2 nd 18:32)	9(1 st 4:38)	Paint	20	46				
10	2	Second Chance	9	13	IN	41	35	76
13	3	Fast Breaks	2	15	014	00	46	78
28:05	05:05	Bench	24	24	OW	36	42	78
	9 (1 st 6:28) 6(2 nd 18:32) 1:	9 (1st 6:28) 4 (2nd 2:36) 6(2nd 18:32) 9(1st 4:38) 12 13	9 (1st 6:28) 4 (2nd 2:36) 6(2nd 18:32) 9(1st 4:38) 12 Second Chance 13 Fast Breaks	9 (1st 6:28) 4 (2nd 2:36) Furnovers 10 6(2nd 18:32) 9 (1st 4:38) Paint 13 Fast Breaks 2	9 (1st 6:28) 4 (2 nd 2:36) Turnovers 10 17 (6(2 nd 18:32) 9(1st 4:38) 12 Second Chance 9 13 13 Fast Breaks 2 15	9 (1% 6.28) 4 (2% 2.36) Points from TN OM Perior 10 (2% 18.32) 9 (1% 4.38) Paint 20 48 12 Paint 20 48 13 Fast Breaks 2 1 15 OM 14 Paint 20 48 15 Past Breaks 2 1 15 16 Points from TN OM 17 Perior TN OM 18 Perior TN OM 19 Perior TN OM 10 Perior TN OM 11 Perior TN OM 12 Perior TN OM 13 Perior TN OM 14 Perior TN OM 15 Perior TN OM 16 Perior TN OM 17 Perior TN OM 18 Perior TN OM 19 Perior TN OM 19 Perior TN OM 10 Perior TN OM 11 Perior TN OM 12 Perior TN OM 13 Perior TN OM 14 Perior TN OM 15 Perior TN OM 16 Perior TN OM 17 Perior TN OM 18 Perior TN OM 19 Perior TN OM 19 Perior TN OM 19 Perior TN OM 19 Perior TN OM 10 Perior TN OM 11 Perior TN OM 11 Perior TN OM 12 Perior TN OM 12 Perior TN OM 13 Perior TN OM 14 Perior TN OM 15 Perior TN OM 16 Perior TN OM 17 Perior TN OM 18 Perior TN OM 19 Perior TN OM 19 Perior TN OM 19 Perior TN OM 10 Perior TN OM 10 Perior TN OM 10 Perior TN OM 10 Perior TN OM 11 Perior TN OM 12 Perior TN OM 13 Perior TN OM 14 Perior TN OM 15 Perior TN OM 16 Perior TN OM 17 Perior TN OM 18 Perior TN OM 19 Peri	TN OM Points from TN OM Points from 17 OM Points from TN OM Points from Turnovers 10 17 OM 18 OM Points from Turnovers 10 17 OM 18 OM OM OM OM OM OM OM O	9 (1 ¹⁶ -628) 4 (2 rd 2-36) Points from TN OM Period Dy Period College Period C

GAME 31 • at FLORIDA • MARCH 8

																	Offic	iais: St	even Andersol	L Todd Austi	n, Mike Nan
Ole N	liss - 71		Re	cord: 21	-10 (10	0-8)															
				FG	3P	FT	Re	bοι	ınds	Fo	uls	TO	AS	τ0	ОТ.	Blo	cks	,	Shoo	ting By Pe	eriod
NO.	Name		Min	M-A	M-A	M-A	OR	DR	тот	PF	FD	IP	AS	10	51	BS	BA	+/-	1 st FG%	12-39	30.8%
0	Malik Dia	F	17:25	2-8	1-2	4-6	5	3	8	1	4	9	0	1	0	0	0	3	3PT9	4-11	36.4%
3	Sean Pedulla	G	28:43	7-13	4-6	4-4	1	2	3	4	3	22	1	2	1	0	1	-11	FT%	3-3	100%
5	Jaylen Murray	G	31:12	5-12	0-4	2-2	0	1	1	4	2	12	4	0	4	0	0	-19	2nd FG%	10-27	37.0%
11	Matthew Murrell	G	25:51	3-6	1-4	0-0	0	5	5	2	0	7	1	0	1	0	0	-13	3PT9	3-10	30.0%
14	Dre Davis	G	22:21	2-9	1-1	0-0	0	1	1	2	0	5	1	1	0	0	0	-7	FT%	17-22	77.3%
4	Jaemyn Brakefield		17:28	3-6	0-1	3-3	0	3	3	0	8	9	0	1	1	0	0	-21	GM FG%	22-66	33.3%
7	Davon Barnes		14:00	0-7	0-1	2-2	2	2	4	0	1	2	0	0	1	0	1	-7	3PT9	7-21	33.3%
1	Mikeal Brown-Jones		12:45	0-2	0-1	2-4	1	1	2	2	2	2	0	1	0	0	1	-9	FT%	20-25	80.0%
8	Eduardo Klafke		14:16	0-3	0-1	2-2	1	0	1	1	1	2	1	1	1	0	1	-7	Dea	d Ball Rebo	ounds: 1. 1

													т.	achn	leal	Eou	leN	ONE		
Tot	nls			22-66	7-21	20-25	15	21	36	20	22	71	8	9	10	0	4	-19		
Tea	m						3	1	4			0		0						
6	Robert Cowherd		07:05	0-0	0-0	0-0	0	0	0	1	0	0	0	0	1	0	0	-3		
10	John Bol		08:54	0-0	0-0	1-2	2	2	4	3	1	1	0	2	0	0	0	-1		
8	Eduardo Klafke		14:16	0-3	0-1	2-2	1	0	1	1	1	2	1	1	1	0	1	-7	Dead	Ball Reb
1	Mikeal Brown-Jones		12:45	0-2	0-1	2-4	1	1	2	2	2	2	0	1	0	0	1	-9	FT%	20-25
7	Davon Barnes		14:00	0-7	0-1	2-2	2	2	4	0	1	2	0	0	1	0	1	-7	3PT%	7-21
4	Jaemyn Brakefield		17:28	3-6	0-1	3-3	0	3	3	0	8	9	0	1	1	0	0	-21	GM FG%	22-66
14	Dre Davis	G	22:21	2-9	1-1	0-0	0	1	1	2	0	5	1	1	0	0	0	-7	FT%	17-22
11	Matthew Murrell	G	25:51	3-6	1-4	0-0	0	5	5	2	0	7	1	0	1	0	0	-13	3PT%	3-10
5	Jaylen Murray	G	31:12	5-12	0-4	2-2	0	1	1	4	2	12	4	0	4	0	0	-19	2 nd FG%	10-27
3	Sean Pedulla	G	28:43	7-13	4-6	4-4	1	2	3	4	3	22	1	2	1	0	1	-11	FT%	3-3

												16	cnni	cai	roui	SIN	JINE			
Florid	la - 90	Re	cord: 2	7-4 (14-4)															
			FG	3P	FT	Re	bοι	nds	Fo	uls	TD	••	то	ОТ.	Blo	cks	+/-	Shooti	ng By Pe	riod
NO.	Name	Min	M-A	M-A	M-A	OR	DR	TOT	PF	FD	IP	AS	10	51	BS	BA	+/-	1 st FG%	15-30	50.0%
21	Alex Condon F	23:02	6-7	2-3	3-7	5	10	15	4	4	17	3	3	1	0	0	15	3PT%	7-19	36.8%
9	Rueben Chinyelu C	19:37	2-4	0-0	3-4	3	5	8	3	2	7	1	2	1	1	0	9	FT%	1-2	50%
1	Walter Clayton Jr. G	32:27	9-17	5-11	0-0	1	4	5	2	4	23	8	2	0	1	0	23	2 nd FG%	16-33	48.5%
5	Will Richard G	27:32	3-12	2-10	2-2	1	2	3	2	2	10	0	0	0	0	0	17	3PT%	7-19	36.8%
15	Alijah Martin G	30:44	4-9	2-6	3-4	1	4	5	0	4	13	1	1	3	1	0	12	FT%	13-19	68.4%
10	Thomas Haugh	25:14	3-5	1-3	0-0	2	3	5	1	0	7	6	2	0	0	0	14	GM FG%	31-63	49.2%
3	Micah Handlogten	12:37	1-1	0-0	0-0	2	2	4	4	2	2	0	1	0	1	0	2	3PT%	14-38	36.8%
11	Denzel Aberdeen	14:59	1-2	1-2	0-0	0	1	1	3	0	3	0	3	1	0	0	3	FT%	14-21	66.7%
7	Urban Klavzar	11:09	1-4	1-3	3-4	0	0	0	2	2	6	0	0	0	0	0	1	Dead	Ball Rebo	unds: 2, 0
20	Isaiah Brown	01:50	1-1	0-0	0-0	0	0	0	0	0	2	0	0	0	0	0	0			
22	Bennett Andersen	00:49	0-1	0-0	0-0	0	0	0	1	0	0	0	0	0	0	0	-1			
Tear	n					0	2	2			0		0							
Tota	ls		31-63	14-38	14-21	15	33	48	22	20	90	19	14	6	4	0	19			

	15 1076	15-30	30.0%
15	3PT%	7-19	36.8%
9	FT%	1-2	50%
23	2 nd FG%	16-33	48.5%
17	3PT%	7-19	36.8%
12	FT%	13-19	68.4%
14	GM FG%	31-63	49.2%
2	3PT%	14-38	36.8%
3	FT%	14-21	66.7%
1	Dead I	Ball Rebi	ounds: 2, 0
0			
-1			

Technical Fouls::NONE

			1	Points from	MIS	FLA	D 1 1	L D		corina
Biggest lead	a (18) (= aa)	22 (2 nd 3:07)	П				Period	Dy P	erioa s	coring
Diggest lead	2 (1**17:29)	22 (2 3:07)	1	Turnovers	11	5		1st	2nd	TOT
Best Scoring Run	6(1st 1:55)	14(2 nd 15:45)	ı	Paint	22	32				
Lead Changes		2	Ī	Second Chance	11	19	MIS	31	40	/1
Times Tied		2	Ī	Fast Breaks	16	9	FLA	38	52	90
Time with Lead	00:47	36:13	Ī	Bench	16	20	FLA	30	32	90

GAME 32 • SEC TOURNAMENT • VS. ARKANSAS • MARCH 13



CAREER HIGHS

MALIK DIA | Jr. • F • 6-9 • 250

Points: 32, vs. Drake (1/7/24) **Rebounds:** 19, at #4 Alabama (1/14/25)

Assists: 5, vs. Indiana St. (1/31/24)

Steals: 3, 3x, MR: vs. Southern Miss (12/14/24) Blocks: 3, 4x, MR: vs. #1 Auburn (2/1/25) Field Goals: 11, at #4 Alabama (1/14/25) Free Throws: 8, at Valparaiso (2/10/24)

Three Pointers: 5, vs. Drake (1/7/24)

JAEMYN BRAKEFIELD | Sr. • F • 6-8 • 225

Points: 28, vs. Florida (1/10/24)

Rebounds: 13, vs. Mount St. Mary's (12/5/23) Assists: 6, 2x, MR: vs. Mississippi St. (1/30/24) Steals: 4, 2x, MR: vs. Southern Miss (12/14/24) Blocks: 4, 2x, MR: vs. Memphis (12/2/23) Field Goals: 11, 2x, MR: Florida (1/10/24) Free Throws: 10, 2x, MR: at Missouri (3/2/24) Three Pointers: 5, vs. California (12/16/23)

7 DAVON BARNES | Sr. • G • 6-4 • 205

Points: 30, at Samford (11/20/22) Rebounds: 11, vs. Southern Miss (12/14/24) Assists: 8, vs. Jackson St. (1/16/23) Steals: 3, 3x, MR: at #4 Alabama (1/14/25) Blocks: 3, 2x, MR: vs. Long Island (11/4/24) Field Goals: 10, at Samford (11/20/22) Free Throws: 10, at Ark.-Pine Bluff (1/7/23) Three Pointers: 5, vs. Middle Tenn. St. (3/2/24)

Points: 31, vs. Mississippi St. (1/08/22) Rebounds: 9, 4x, MR: at LSU (2/8/25) Assists: 7, vs. FAU (11/11/22)

Steals: 10, vs. Troy (12/19/23)

Blocks: 2, 3x, MR: vs. Arkansas (1/24/24) Field Goals: 10, vs. Mississippi St. (1/08/22) Free Throws: 9, 2x, MR: at Auburn (2/22/23) Three Pointers: 8, vs. Texas A&M (2/28/23)

22 MAX SMITH | Sr. • G • 6-1 • 175

Points: -Rebounds: -Assists: -Steals: -Blocks: -Field Goals: -Free Throws: --

Three Pointers: --

MIKEAL BROWN-JONES | Sr. • F • 6-8 • 225

Points: 39, 2x, MR: at Western Caro. (1/24/24) Rebounds: 16, vs. Mercer (1/27/24) Assists: 3, vs. Eastern Ky. (12/7/23) Steals: 3, 2x, MR: vs. Long Island (11/4/24) Blocks: 4, 2x, MR: vs. ETSU (3/9/24) Field Goals: 14, vs. The Citadel (1/17/24) Free Throws: 13, at Western Caro. (1/24/24) Three Pointers: 4, 2x, MR: vs. Chattanooga (2/10/24)

5 JAYLEN MURRAY | Sr. • G • 5-11 • 165

Points: 28, vs. BYU (11/28/24)
Rebounds: 8, at Tennessee (1/6/24)
Assists: 11, vs. Mississippi State (1/30/24)
Steals: 4, 3x, MR: at #5 Florida (3/8/25)
Blocks: 2, 3x, MR: vs. Grambling State (11/8/24)
Field Goals: 10, vs. BYU (11/28/24)
Free Throws: 7, Mount St. Mary's (12/5/23)
Three Pointers: 6, vs. Southern (12/17/24)

8 EDUARDO KLAFKE | Fr. • G • 6-5 • 195

Points: 8, vs. #12 Purdue (11/29/24)
Rebounds: 3, 2x, MR: vs. Oklahoma (3/1/25)
Assists: 2, 3x, MR: vs. LSU (1/11/25)
Steals: 2, 3x, MR: at Vanderbilt (2/22/25)
Blocks: 2, 3x, MR: at Vanderbilt (2/22/25)
Field Goals: 3, 2x, MR: at Louisville (12/3/24)
Free Throws: 2, 3x, MR: at #5 Florida (3/8/25)
Three Pointers: 2, 3x, MR: at Memphis (12/28/24)

14 DRE DAVIS | Sr. • G • 6-6 • 215

Points: 28, vs. DePaul (3/9/24) **Rebounds:** 12, at DePaul (1/30/24)

Assists: 4, 5x, MR: vs. #22 Mississippi State (2/15/25) **Steals:** 3, 7x, MR: at #15 Mississippi State (1/18/25)

Blocks: 5, vs. Georgia (1/4/25)

Field Goals: 11, vs. Georgetown (2/7/24) Free Throws: 10, vs. BYU (11/28/24)

Three Pointers: 4, 2x, MR: vs. DePaul (3/9/24)

31 ZACH DAY | Fr. • G • 6-5 • 185

Points: -Rebounds: -Assists: -Steals: -Blocks: -Field Goals: -Free Throws: -Three Pointers: --

SEAN PEDULLA | Sr. • G • 6-1 • 195

Points: 33, vs. Miami (1/13/24) Rebounds: 10, vs. Miami (1/13/24) Assists: 10, vs. Coppin St. (11/6/23)

Steals: 5, 2x, MR: vs. Oral Roberts (11/21/24)

Blocks: 3, vs. Southern (12/17/24) **Field Goals:** 13, vs. Miami (1/13/24)

Free Throws: 14, vs. Florida State (2/13/24) Three Pointers: 7, vs. South Alabama (11/12/24)

6 ROBERT COWHERD | So. • G • 6-4 • 210

Points: 4, vs. Sam Houston (11/17/23) Rebounds: 2, vs. Alabama State (11/6/23) Assists: 2, 2x, MR: at Tennessee (1/6/24) Steals: 3, vs. Eastern Washington (11/10/23) Blocks: 1, 4x, MR: vs. Oral Roberts (11/21/24) Field Goals: 2, vs. Sam Houston (11/17/23) Free Throws: --

Three Pointers: 1, 2x, MR: at Temple (11/22/23)

10 JOHN BOL | Fr. • F • 7-2 • 210

Points: 4, 3x, MR: at Memphis (12/28/24) **Rebounds:** 4, 2x, MR: at #5 Florida (3/8/25)

Assists: --Steals: --

Blocks: 2, vs. Long Island (11/4/24)

Field Goals: 2, 2x, MR: at Memphis (12/28/24) Free Throws: 2, vs. Southern Miss (12/14/24)

Three Pointers: --

21 JA'VON BENSON | Sr. • F • 6-7 • 220

Points: 19, at William & Mary (3/2/24) Rebounds: 14, at Campbell (2/22/24) Assists: 3, at Northeastern (2/24/24)

Steals: 2, 2x, MR: at Eastern Mich. (12/21/23)

Blocks: 7, vs. Howard (2/3/24)

Field Goals: 8, at William & Mary (3/2/24)
Free Throws: 6, 2x, MR: at Northeastern (2/24/24)
Three Pointers: 1, 7x, MR: vs. Lindenwood (12/7/24)

55 CAM BRENT | Sr. • G • 5-4 • 125

Points: 2, 2x, MR: vs. Lindenwood (12/7/24) **Rebounds**: 1, 3x, MR: vs. Southern Miss (12/14/24)

Assists: 1, vs. Texas A&M (3/9/24) **Steals**: 1, vs. Texas A&M (3/9/24)

Blocks: --

Field Goals: 1, vs. Long Island (11/4/24) Free Throws: 2, vs. Lindenwood (12/7/24)

Three Pointers: --



SEASON HIGHS

MALIK DIA | Jr. • F • 6-9 • 250

Points: 23, at #4 Alabama (1/14/25) Rebounds: 19, at #4 Alabama (1/14/25) Assists: 3, vs. #1 Auburn (2/1/25)

Steals: 3, 3x, vs. Southern Miss (12/14/24) Blocks: 3, 3x, MR: vs. #1 Auburn (2/1/25) Field Goals: 11, at #4 Alabama (1/14/25) Free Throws: 5, 3x, MR: vs. Oklahoma (3/1/25) Three Pointers: 2, 7x, MR: at Vanderbilt (2/22/25)

JAEMYN BRAKEFIELD | Sr. • F • 6-8 • 225

Points: 20, at #15 Mississippi State (1/18/25) Rebounds: 11, vs. Grambling State (11/8/24) Assists: 5, vs. Oral Roberts (11/21/24) Steals: 4, vs. Southern Miss (12/14/24) Blocks: 2, vs. Grambling State (11/8/24) Field Goals: 8, vs. #4 Tennessee (3/5/25) Free Throws: 7, 2x, MR: at #4 Alabama (1/14/25) Three Pointers: 3, 2x, MR: at #15 Mississippi State (1/18/25)

DAVON BARNES | Sr. • G • 6-4 • 205

Points: 13, vs. Oral Roberts (11/21/24) **Rebounds:** 11, vs. Southern Miss (12/14/24)

Assists: 6, vs. Queens (12/21/24) **Steals:** 3, 2x, MR: at #4 Alabama (1/14/25)

Blocks: 3, vs. Long Island (11/4/24)

Field Goals: 5, 2x, MR: vs. Lindenwood (12/7/24)

Free Throws: 6, vs. Texas (1/29/25)

Three Pointers: 1, 9x, MR: at South Carolina (2/12/25)

11 MATTHEW MURRELL | Sr. • G • 6-4 • 205

Points: 24, vs. #14 Kentucky (2/4/25) Rebounds: 9, at LSU (2/8/25) Assists: 6, vs. LSU (1/11/25)

Steals: 7, vs. Grambling State (11/8/24) Blocks: 1, 5x, MR: at LSU (2/8/25) Field Goals: 8, vs. #14 Kentucky (2/4/25) Free Throws: 7, vs. #1 Auburn (2/1/25) Three Pointers: 6, vs. #14 Kentucky (2/4/25)

22 MAX SMITH | Sr. • G • 6-1 • 175

Points: --Rebounds: --Assists: --Steals: --Blocks: --Field Goals: --

Free Throws: --

Three Pointers: --

MIKEAL BROWN-JONES | Sr. • F • 6-8 • 225

Points: 14, 2x, MR: vs. Lindenwood (12/7/24) Rebounds: 6, at Memphis (12/28/24) Assists: 2, vs. Queens (12/21/24) Steals: 3, vs. Long Island (11/4/24) Blocks: 2, at South Carolina (2/12/25) Field Goals: 6, 2x, MR: vs. Lindenwood (12/7/24)

Free Throws: 6, 2x, MR: at Memphis (12/7/24) Three Pointers: 2, vs. #12 Purdue (11/29/24)

5 JAYLEN MURRAY | Sr. • G • 5-11 • 165

Points: 28, vs. BYU (11/28/24) Rebounds: 6, at Arkansas (1/8/25) Assists: 10, vs. #14 Kentucky (2/4/25) Steals: 4, 2x, MR: at #5 Florida (3/8/25) Blocks: 2, vs. Grambling State (11/8/24) Field Goals: 10, vs. BYU (11/28/24)

Free Throws: 6, vs. Colorado State (11/16/24) Three Pointers: 6, vs. Southern (12/17/24)

8 EDUARDO KLAFKE | Fr. • G • 6-5 • 195

Points: 8, vs. #12 Purdue (11/29/24) Rebounds: 3, 2x, MR: vs. Oklahoma (3/1/25) Assists: 2, 3x, MR: vs. LSU (1/11/25) Steals: 2, 3x, MR: at Vanderbilt (2/22/25) Blocks: 2, 3x, MR: at Vanderbilt (2/22/25) Field Goals: 3, 2x, MR: at Louisville (12/3/24) Free Throws: 2, 3x, MR: at #5 Florida (3/8/25) Three Pointers: 2, 3x, MR: at Memphis (12/28/24)

14 DRE DAVIS | Sr. • G • 6-6 • 215

Points: 22, at LSU (2/8/25) Rebounds: 10, vs. #4 Tennessee (3/5/25) Assists: 4, vs. #22 Mississippi State (2/15/25)

Steals: 3, 4x, MR: at #15 Mississippi State (1/18/25) Blocks: 5, vs. Georgia (1/4/25) Field Goals: 9, at Louisville (12/3/24) Free Throws: 10, vs. BYU (11/28/24) Three Pointers: 2, 6x, MR: vs. Texas (1/29/25)

31 ZACH DAY | Fr. • G • 6-5 • 185

Points: -Rebounds: -Assists: -Steals: -Blocks: -Field Goals: -Free Throws: -Three Pointers: --

SEAN PEDULLA | Sr. • G • 6-1 • 195

Points: 29, vs. #1 Auburn (2/1/25)
Rebounds: 7, vs. Oral Roberts (11/21/24)
Assists: 8, vs. #14 Kentucky (2/4/25)
Steals: 5, vs. Oral Roberts (11/21/24)
Blocks: 3, vs. Southern (12/17/24)
Field Goals: 10, vs. #1 Auburn (2/1/25)
Free Throws: 6, 3x, MR: at #1 Auburn (2//25)
Three Pointers: 7, vs. South Alabama (11/12/24)

6 ROBERT COWHERD | So. • G • 6-4 • 210

Points: --

Rebounds: 1, 2x, MR: at Louisville (12/3/24) Assists: 1, 2x, MR: vs. Lindenwood (12/7/24) Steals: 1, 2x, MR: at #5 Florida (3/8/25) Blocks: 1, vs. Oral Roberts (11/21/24)

Field Goals: --Free Throws: --Three Pointers: --

JOHN BOL | Fr. • F • 7-2 • 210

Points: 4, 3x, MR: at Memphis (12/28/24) **Rebounds:** 4, 2x, MR: at #5 Florida (3/8/25)

Assists: --Steals: --

Blocks: 2, vs. Long Island (11/4/24)

Field Goals: 2, 2x, MR: at Memphis (12/28/24) Free Throws: 2, vs. Southern Miss (12/14/24)

Three Pointers: --

Points: 7, vs. Lindenwood (12/7/24) Rebounds: 4, vs. Lindenwood (12/7/24)

Assists: --

Steals: 1, 2x, MR: vs. Southern (12/17/24)
Blocks: 1, 2x, MR: at Memphis (12/28/24)
Field Goals: 2, vs. Lindenwood (12/7/24)
Free Throws: 2, 2x, MR: vs. Lindenwood (12/7/24)
Three Pointers: 1, vs. Lindenwood (12/7/24)

55 CAM BRENT | Sr. • G • 5-4 • 125

Points: 2, 2x, MR: vs. Lindenwood (12/7/24) **Rebounds:** 1, 3x, MR: vs. Southern Miss (12/14/24)

Assists: --Steals: --Blocks: --

Field Goals: 1, vs. Long Island (11/4/24) Free Throws: 2, vs. Lindenwood (12/7/24)

Three Pointers: --





AT BELMONT - 2023-24 (SOPHOMORE): Played in 33 games with Belmont ... Named to the All-MVC Third Team ... An MVC All-Newcomer Team honoree ... Finished second on the team in scoring with an average of 16.9 per game ... Led the team with 193 rebounds and finished second with an average of 5.8 per contest ... Tied for the team lead in blocks with 26 while collecting 27 steals ... Shot 48.8 percent from the field ... Scored in double figures 29 times, including 12 games with 20 or more ... Recorded three double-doubles ... Scored a career-high 32 points on January 7 against Drake, connecting on a career-best five makes from three.

AT VANDERBILT 2022-23 (FRESHMAN): Spent his freshman season at Vanderbilt ... Played in 20 games for the Commodores, averaging just over eight minutes per game ... Finished with an average of 2.6 points and

1.6 rebounds per contest ... Pulled in a season-best 10 rebounds against Southeastern Louisiana on December 30 ... Scored a season-best 14 points in 21 minutes of action against Kentucky on January 24

HIGH SCHOOL: Ranked the No. 5 recruit in Tennessee and the nation's No. 28 power forward by Rivals ... A four-star recruit and the country's No. 31 power forward according to ESPN ... Named to the 2021 All-State First Team in Tennessee ... Averaged 22.7 points and 9.9 rebounds per game as a senior ... League MVP and league scorer in senior season ... Named to the All-Midstate First Team in 2022 by The Tennessean.

PERSONAL: Son of Sarah and Malik Dia ... Has three siblings, Khalif, Pape, and Aziz ... Born on February 4, 2004.

	THE DIA FILE
BIRTHDAY	FEBRUARY 4, 2004
MAJOR	MULTI-DISCIPLINARY STUDIES

CAREER HIGHS

Points: 32, vs. Drake (1/7/24)

Rebounds: 19, at #4 Alabama (1/14/25) **Assists**: 5, vs. Indiana St. (1/31/24)

Steals: 3, 3x, MR: vs. Southern Miss (12/14/24) Blocks: 3, 4x, MR: vs. #1 Auburn (2/1/25) Field Goals: 11, at #4 Alabama (1/14/25) Free Throws: 8, at Valparaiso (2/10/24) Three Pointers: 5, vs. Drake (1/7/24)

SEASON HIGHS

Points: 23, at #4 Alabama (1/14/25) Rebounds: 19, at #4 Alabama (1/14/25)

Assists: 3, vs. #1 Auburn (2/1/25)

Steals: 3, 3x, vs. Southern Miss (12/14/24) Blocks: 3, 3x, MR: vs. #1 Auburn (2/1/25) Field Goals: 11, at #4 Alabama (1/14/25) Free Throws: 5, 3x, MR: vs. Oklahoma (3/1/25) Three Pointers: 2, 7x, MR: at Vanderbilt (2/22/25)

SEASON SUPERLATIVES

Double-Figure Points: 13x **Double-Figure Rebounds:** 2x

Double-Doubles: 1x 5+ Rebounds: 18x 5+Assists: --

Led Team in Points: 6x Led Team in Rebounds: 13x Led Team in Assists: --

SEASON GAME-BY-GAME

				Tota	ı	3-Point	ers	Free t	hrows		Rebo	unds								
Opponent	Date	GS	MIN	FG-FGA	PCT	3FG-3FGA	PCT	FT-FTA	PCT	OFF	DEF	TOT	AVG	PF	Α	то	BLK	STL	PTS	AVG
LIU	11/04/2024	*	11:16	2-5	.400	0-1	.000	3-5	.600	1	4	5	5.0	2	0	1	3	1	7	7.0
Grambling	11/08/2024	*	12:24	2-6	.333	2-3	.667	2-2	1.000	0	3	3	4.0	2	1	0	0	0	8	7.5
South Alabama	11/12/2024	*	25:04	2-8	.250	1-3	.333	0-0	.000	3	10	13	7.0	1	2	1	1	0	5	6.7
vs Colorado St.	11/16/2024	*	18:26	5-7	.714	1-2	.500	0-0	.000	1	4	5	6.5	2	2	0	0	1	11	7.8
Oral Roberts	11/21/2024	*	24:35	3-6	.500	1-2	.500	1-2	.500	2	6	8	6.8	3	1	1	0	0	8	7.8
vs BYU	11/28/2024	*	16:10	2-6	.333	0-2	.000	1-2	.500	0	5	5	6.5	2	0	0	0	0	5	7.3
vs Purdue	11/29/2024	*	10:04	2-5	.400	0-1	.000	0-0	.000	0	2	2	5.9	2	1	0	0	0	4	6.9
at Louisville	12/03/2024	*	15:48	3-6	.500	0-0	.000	1-2	.500	1	5	6	5.9	3	2	1	0	2	7	6.9
Lindenwood	12/07/2024	*	14:21	2-6	.333	1-2	.500	0-0	.000	2	2	4	5.7	2	1	0	1	0	5	6.7
vs Southern Miss.	12/14/2024	*	20:46	3-9	.333	0-5	.000	3-4	.750	0	2	2	5.3	1	0	1	1	3	9	6.9
Southern U.	12/17/2024	*	16:24	2-3	.667	0-0	.000	2-6	.333	3	3	6	5.4	1	1	2	2	1	6	6.8
Queens (NC)	12/21/2024	*	15:21	2-7	.286	0-4	.000	2-2	1.000	1	4	5	5.3	2	1	0	0	1	6	6.8
at Memphis	12/28/2024	*	14:32	4-7	.571	0-2	.000	3-3	1.000	2	4	6	5.4	4	1	0	0	0	11	7.1
Georgia	01/04/2025	*	19:10	3-9	.333	1-3	.333	0-0	.000	3	4	7	5.5	1	0	2	3	0	7	7.1
at Arkansas	01/08/2025	*	28:25	7-12	.583	2-4	.500	5-9	.556	1	7	8	5.7	4	1	0	1	0	21	8.0
LSU	01/11/2025	*	25:35	8-14	.571	2-4	.500	1-2	.500	0	7	7	5.8	1	1	0	2	0	19	8.7
at Alabama	01/14/2025	*	31:12	11-21	.524	0-3	.000	1-1	1.000	4	15	19	6.5	2	0	0	2	0	23	9.5
at Mississippi St.	01/18/2025	*	18:23	3-5	.600	2-3	.667	0-0	.000	1	1	2	6.3	1	2	4	0	1	8	9.4
Texas A&M	01/22/2025	*	29:16	6-9	.667	0-2	.000	0-0	.000	0	3	3	6.1	3	1	2	2	0	12	9.6
at Missouri	01/25/2025	*	26:13	6-13	.462	0-3	.000	5-6	.833	1	7	8	6.2	4	1	1	1	2	17	10.0
Texas	01/29/2025	*	16:19	1-6	.167	0-1	.000	2-4	.500	0	2	2	6.0	2	0	0	1	0	4	9.7
Auburn	02/01/2025	*	32:02	3-9	.333	0-2	.000	3-4	.750	2	2	4	5.9	2	3	1	3	1	9	9.6
Kentucky	02/04/2025	*	23:47	6-13	.462	2-4	.500	2-5	.400	0	4	4	5.8	1	0	0	2	1	16	9.9
at LSU	02/08/2025	*	16:24	0-6	.000	0-1	.000	1-3	.333	0	2	2	5.7	2	0	0	0	0	1	9.5
at South Carolina	02/12/2025	*	21:07	7-12	.583	2-3	.667	2-4	.500	1	2	3	5.6	4	0	1	1	0	18	9.9
Mississippi St.	02/15/2025	*	17:23	2-6	.333	1-3	.333	4-6	.667	1	7	8	5.7	2	0	1	1	2	9	9.8
at Vanderbilt	02/22/2025	*	30:12	8-12	.667	2-4	.500	4-5	.800	2	5	7	5.7	3	1	1	2	1	22	10.3
at Auburn	02/26/2025	*	19:01	3-7	.429	1-1	1.000	4-4	1.000	1	1	2	5.6	2	0	1	0	0	11	10.3
Oklahoma	03/01/2025	*	14:03	2-6	.333	1-3	.333	5-6	.833	2	2	4	5.5	2	1	1	0	0	10	10.3
Tennessee	03/05/2025	*	16:27	5-7	.714	1-1	1.000	2-4	.500	1	4	5	5.5	3	0	0	0	0	13	10.4
at Florida	03/08/2025	*	17:25	2-8	.250	1-2	.500	4-6	.667	5	3	8	5.6	1	0	1	0	0	9	10.4
Totals		31	617:35	117-256	.457	24-74	.324	63-97	.649	41	132	173	5.6	67	24	23	29	17	321	10.4

Player Averages

Games Played	Minutes/ game	Points/ game	FG Pct	3FG Pct	FT Pct	Rebounds/ game	Assists/ game	Turnovers/ game	Assist/Turnover ratio	Steals/ game	Blocks/ game	
31	19.9	10.4	45.7	32.4	64.9	5.6	0.8	0.7	1.0	0.5	0.9	

							CAREE	R STATS	1											
				Field G	oals	3-Poi	nt	F-Thro	ws		Rebo	unds							Sco	ring
SEASON	N TEAN	1 GP-GS	MIN/AVG	FG-FGA	FG%	3FG-3FGA	3FG%	FT-FTA	FT%	OFF	DEF	тот	AVG	PF-FO	Α	то	BLK	STL	PTS	AVG
2022-23	3 VU	20-0	170/8.5	19-63	.302	12-34	.353	1-2	.500	9	22	31	1.6	24-0	4	10	8	5	51	2.6
2023-24	1 BEL	33-24	763/23.1	210-430	.488	44-129	.341	95-149	.638	47	146	193	5.8	78-0	39	89	26	27	559	16.9
2024-25	5 UM	31-31	618/19.9	117-256	.457	24-74	.324	63-97	.649	41	132	173	5.6	67-0	24	23	29	17	321	10.4
TOTAL	FOR UN	1 31-31	618/19.9	117-256	.457	24-74	.324	63-97	.649	41	132	173	5.6	67-0	24	23	29	17	321	10.4
TO	TAL	84-55	1551/18.5	346-749	.462	80-237	.338	159-248	.641	97	300	397	4.7	169-0	67	122	63	49	931	11.1





AT - UNC GREENSBORO 2023-24 (SENIOR*) AND 2022-23 (JUNIOR): In two seasons with UNCG, played in 59 games and scored 842 points .. Averaged 5.8 rebounds per game and totaled 40 blocks and 28 steals on the defensive end ... A 2024 First Team All-SoCon selection ... Started all 28 games he played in last year... Led the team and ranked second in the conference in scoring with an average of 18.9 per game in 2023-24 \dots Finished as the team leader in rebounding with an average of 7.5 per contest, ranking sixth in the conference in 2023-24 ... Paced UNCG in blocks with 24 ... Posted six double-doubles on the season ... Scored a career-high 39 points twice, first against The Citadel on January 17 and again on January 24 at Western Carolina ... Pulled in a season-high 16 rebounds on January 27 against Mercer while scoring 19 points ... Saw action in 31 games, making two starts as junior ... Averaged 10.1 points and 4.4 rebounds per game ... Scored a season-best 20 points against Elon on December 3 ... Pulled in a season-high 11 rebounds on December 31 against Wofford.

AT VCU - 2021-22 (SOPHOMORE) AND 2020-21 (FRESHMAN): Spent two seasons at VCU where he saw action in 54 games, scoring 173 points and grabbing 128 boards ... Played in 29 games and made two starts as sophomore ... Saw action in 25 games as a freshman.

HIGH SCHOOL: Ranked as the No. 5 player coming out of the state of Pennsylvania in high school by On3 and ESPN ... Averaged 17.9 points and 7.1 rebounds while shooting 61 percent from the field and 39 percent from three as a senior at IMG Academy ... Helped lead IMG Academy to a 50-8 record over two seasons, earning a victory in the Geico High School National Championship in 2018-19 ... As a sophomore at Girard College in Philadelphia, helped lead the team to the PIAA Class A State Championship game, averaging 22.0 points, 8.8 rebounds, and 2.3 blocks per game.

PERSONAL: Son of Johnathan Stewart and Adrienne Jones ... Born on February 22, 2001 ... Has four siblings ... Currently pursuing a master's degree in intercollegiate athletic administration.

SEASON GAME-BY-GAME

				Tot	al	3-Point	ers	Free t	hrows		Rebo	unds	5							
Opponent	Date	GS	MIN	FG-FGA	PCT	3FG-3FGA	PCT	FT-FTA	PCT	OFF	DEF	тот	AVG	PF	Α	то	BLK	STL	PTS	AV
LIU	11/04/2024		10:24	1-2	.500	0-0	.000	3-5	.600	1	1	2	2.0	0	0	1	0	3	5	5.0
Grambling	11/08/2024		05:11	0-3	.000	0-1	.000	0-0	.000	0	0	0	1.0	2	0	1	1	0	0	2.5
South Alabama	11/12/2024		12:49	0-4	.000	0-1	.000	1-2	.500	0	1	1	1.0	1	0	2	1	0	1	2.0
vs Colorado St.	11/16/2024		12:08	4-5	.800	0-1	.000	6-9	.667	1	0	1	1.0	2	0	0	0	2	14	5.0
Oral Roberts	11/21/2024	*	15:46	6-9	.667	0-1	.000	0-0	.000	3	0	3	1.4	3	1	2	0	0	12	6.4
vs BYU	11/28/2024		16:24	4-6	.667	0-0	.000	0-0	.000	2	2	4	1.8	5	0	0	1	0	8	6.
vs Purdue	11/29/2024		10:07	2-3	.667	2-2	1.000	0-0	.000	1	1	2	1.9	2	0	2	0	0	6	6.
at Louisville	12/03/2024		14:44	0-2	.000	0-2	.000	5-6	.833	0	2	2	1.9	2	0	1	1	1	5	6.
Lindenwood	12/07/2024		16:47	6-7	.857	0-0	.000	2-3	.667	1	1	2	1.9	3	0	0	1	0	14	7.
vs Southern Miss.	12/14/2024		16:34	1-4	.250	0-0	.000	2-2	1.000	3	1	4	2.1	3	1	1	1	1	4	6.
Southern U.	12/17/2024		11:29	0-0	.000	0-0	.000	5-6	.833	0	2	2	2.1	3	1	3	1	0	5	6.
Queens (NC)	12/21/2024		13:36	2-2	1.000	0-0	.000	0-0	.000	0	1	1	2.0	1	2	0	0	0	4	6.
at Memphis	12/28/2024		12:09	1-3	.333	0-0	.000	6-6	1.000	1	5	6	2.3	2	0	0	1	0	8	6.
Georgia	01/04/2025		04:05	0-0	.000	0-0	.000	0-0	.000	0	1	1	2.2	0	0	0	1	0	0	6.
at Mississippi St.	01/18/2025		09:03	0-0	.000	0-0	.000	0-1	.000	1	3	4	2.3	2	1	0	0	0	0	5.
Texas A&M	01/22/2025		05:43	0-1	.000	0-0	.000	0-0	.000	0	1	1	2.3	1	1	0	1	0	0	5.
at Missouri	01/25/2025		10:37	2-2	1.000	0-0	.000	2-2	1.000	0	0	0	2.1	3	0	2	0	0	6	5.
Texas	01/29/2025		01:44	0-1	.000	0-0	.000	0-0	.000	0	0	0	2.0	1	0	0	0	0	0	5.
Auburn	02/01/2025		05:26	1-2	.500	0-0	.000	1-2	.500	1	0	1	1.9	1	0	0	0	1	3	5.
Kentucky	02/04/2025		06:05	1-2	.500	0-1	.000	0-0	.000	0	2	2	2.0	2	0	0	0	0	2	4.
at LSU	02/08/2025		06:06	0-0	.000	0-0	.000	0-0	.000	0	0	0	1.9	0	1		0	0	0	4.
at South Carolina	02/12/2025		15:32	0-2	.000	0-0	.000	0-0	.000	1	3	4	2.0	3	1	0	2	1	0	4.
Mississippi St.	02/15/2025		10:50	2-4	.500	0-1	.000	2-3	.667	0	0	0	1.9	2	0	0	1	0	6	4.
at Vanderbilt	02/22/2025		05:09	0-0	.000	0-0	.000	0-0	.000	0	0	0	1.8	1	0	0	1	0	0	4.
at Auburn	02/26/2025		10:09	0-2	.000	0-0	.000	4-4	1.000	0	0	0	1.7	4	0	0	1	0	4	4.
Oklahoma	03/01/2025		02:11	0-0	.000	0-0	.000	0-0	.000	0	0	0	1.7	0	1	1	0	0	0	4.
Tennessee	03/05/2025		08:11	1-3	.333	0-0	.000	3-3	1.000	0	1	1	1.6	2	1	0	0	0	5	4.
at Florida	03/08/2025		12:45	0-2	.000	0-1	.000	2-4	.500	1	1	2	1.6	2	0	1	0	0	2	4.
Totals		1	281:44	34-71	.479	2-11	.182	44-58	.759	17	29	46	1.6	53	11	17	15	9	114	4.

Player Averages

Games Played	Minutes/ game	Points/ game	FG Pct	3FG Pct	FT Pct	Rebounds/ game	Assists/ game	Turnovers/ game	Assist/Turnover ratio	Steals/ game	Blocks/ game
28	10.1	4.1	47.9	18.2	75.9	1.6	0.4	0.6	0.6	0.3	0.5

THE BROWN-JONES FILE
BIRTHDAY FEBRUARY 22, 2001
MAJOR ATHLETIC ADMINISTRATION (MASTER'S)

CAREER HIGHS

Points: 39, 2x, MR: at Western Caro. (1/24/24) Rebounds: 16, vs. Mercer (1/27/24) Assists: 3, vs. Eastern Ky. (12/7/23) Steals: 3, 2x, MR: vs. Long Island (11/4/24) Blocks: 4, 2x, MR: vs. ETSU (3/9/24) Field Goals: 14, vs. The Citadel (1/17/24) Free Throws: 13, at Western Caro. (1/24/24) Three Pointers: 4, 2x, MR: vs. Chattanooga (2/10/24)

SEASON HIGHS

Points: 14, 2x, MR: vs. Lindenwood (12/7/24)
Rebounds: 6, at Memphis (12/28/24)
Assists: 2, vs. Queens (12/21/24)
Steals: 3, vs. Long Island (11/4/24)
Rlocks: 1, 10x, MR: vs. #13 Toyas A&M (1/22/24)

Blocks: 1, 10x, MR: vs. #13 Texas A&M (1/22/25) Field Goals: 6, 2x, MR: vs. Lindenwood (12/7/24) Free Throws: 6, 2x, MR: at Memphis (12/28/24) Three Pointers: 2, vs. #12 Purdue (11/29/24)

SEASON SUPERLATIVES

Double-Figure Points: 3x

Double-Figure Rebounds: --

Double-Doubles: --5+ Rebounds: 1x 5+Assists: --

Led Team in Points: --Led Team in Rebounds: 2x Led Team in Assists: --

						(CAREE	R STATS	1											
				Field G	oals	3-Poir	nt	F-Thro	ws		Rebo	unds							Scor	ing
SEASON	TEAM	GP-GS	MIN/AVG	FG-FGA	FG%	3FG-3FGA	3FG%	FT-FTA	FT%	OFF	DEF	TOT	AVG	PF-FO	Α	то	BLK	STL	PTS	AVG
2020-21	VCU	25-0	212/8.5	20-49	.408	2-11	.182	16-25	.640	18	35	53	2.1	29-0	9	19	6	3	58	2.3
2021-22	VCU	29-2	317/10.9	42-76	.553	3-13	.231	28-43	.651	24	51	75	2.6	41-0	9	19	14	10	115	4.0
2022-23	UNCG	31-2	656/21.2	116-194	.598	7-24	.292	75-98	.765	43	92	135	4.4	81-4	19	39	16	11	314	10.1
2023-24	UNCG	28-28	793/28.3	174-322	.540	25-58	.431	155-197	.787	59	151	210	7.5	73-1	30	48	24	17	528	18.9
2024-25	UM	28-1	282/10.1	34-71	.479	2-11	.182	44-58	.759	17	29	46	1.6	53-1	11	17	15	9	114	4.1
TOTAL F	OR UM	28-1	282/10.1	34-71	.479	2-11	.182	44-58	.759	17	29	46	1.6	53-1	11	17	15	9	114	4.1
тот	AL	141-33	2259/16.0	386-712	.542	39-117	.333	318-421	.755	161	358	519	3.7	277-6	78	142	75	50	1129	8.0





AT - VIRGINIA TECH 2023-24 (JUNIOR), 2022-23 (SOPHOMORE) AND 2021-22 (FRESHMAN): A three-year member of the Hokies, where he played in 102 games and averaged 12.1 points per game ... Dished out 325 assists for an average of 3.2 per contest, while pulling in 3.0 rebounds per game \dots Named to the All-ACC Third Team as a junior ... An All-ACC Academic Team honoree as junior and sophomore ... Played and started in 32 games for Virginia Tech as senior ... Led the Hokies in scoring at 16.4 points per game and ranked eighth in the ACC in conference-game scoring with a clip of 17.3 points per contest ... Reached double-digit scoring 25 times, including eight games with 20-plus ... Team leader in assists with 148, the third-most in the ACC ... Named ACC Player of the Week on January 15 after scoring 32 against No. 21 Clemson and 33 against Miami ... Started all 34 games for Virginia Tech at point guard as sophomore... Finished second on the team in scoring at 15.0 points per game ... Improved his scoring average as a sophomore from a freshman by 9.6 points, second-best in the ACC ... Reached double figures in scoring in the first 18 games of the season, the first player at Virginia Tech to do that since 2012-13 ... Finished second on

the team with 130 assists ... Finished second on the team in made three-pointers with 67 ... Saw action in all 36 games as a freshman ... Scored 13 points in 15 minutes of action in Virginia Tech's win over Notre Dame in the ACC Tournament quarterfinals ... Dropped 19 points and went 10-10 from the free-throw line in the team's first-round matchup with Texas at the NCAA Tournament

HIGH SCHOOL: Ranked the second-best player in the state of Oklahoma and 25th-best point guard nationally by 247Sports ... Ranked the No. 165 recruit in the nation by 247Sports in the 2021 class ... Guided Edmond Memorial to three state tournaments ... A two-time all-state selection ... Named the COAC Offensive player of the Year as a senior after averaging 17.6 points per game.

PERSONAL: Son of Dominic and Bernadette Pedulla ... Has eight siblings: Rita, JJ, Claire, Edmund, Brendan, Mary, Ciaran, and DJ ... Born on October 10, 2002 ... Earning his certificate in sports administration at Ole Miss.

_				
u	r acent		I DV DAME	
•	FANIIN	I Ι. Δ ΙVΙ	E-BY-GAME	
•	1 - 70 1 1 1 1			

				Tota	ı	3-Point	ers	Free th	irows		Rebo	unds	5							
Opponent	Date	GS	MIN	FG-FGA	PCT	3FG-3FGA	PCT	FT-FTA	PCT	OFF	DEF	TOT	AVG	PF	Α	то	BLK	STL	PTS	AVG
LIU	11/04/2024	*	27:14	2-7	.286	1-4	.250	0-0	.000	0	3	3	3.0	2	5	2	0	1	5	5.0
Grambling	11/08/2024	*	34:35	4-12	.333	1-6	.167	3-3	1.000	0	1	1	2.0	0	4	2	0	3	12	8.5
South Alabama	11/12/2024	*	35:39	8-19	.421	7-16	.438	4-4	1.000	0	4	4	2.7	2	2	1	0	4	27	14.7
vs Colorado St.	11/16/2024	*	36:01	4-7	.571	1-2	.500	0-2	.000	0	4	4	3.0	2	2	2	0	2	9	13.3
Oral Roberts	11/21/2024	*	28:12	6-10	.600	3-5	.600	4-4	1.000	2	5	7	3.8	3	3	1	0	5	19	14.4
vs BYU	11/28/2024	*	38:01	3-7	.429	2-3	.667	5-6	.833	1	4	5	4.0	3	3	2	0	2	13	14.2
vs Purdue	11/29/2024	*	25:36	2-6	.333	2-5	.400	0-0	.000	0	4	4	4.0	4	3	1	0	1	6	13.0
at Louisville	12/03/2024	*	27:00	6-11	.545	1-2	.500	3-3	1.000	0	2	2	3.8	2	7	2	0	3	16	13.4
Lindenwood	12/07/2024	*	29:37	5-12	.417	4-7	.571	5-5	1.000	1	5	6	4.0	2	3	0	1	0	19	14.0
vs Southern Miss.	12/14/2024	*	30:57	6-10	.600	6-10	.600	0-0	.000	0	2	2	3.8	1	4	1	2	1	18	14.4
Southern U.	12/17/2024	*	35:51	2-11	.182	1-7	.143	4-4	1.000	1	4	5	3.9	3	7	3	3	4	9	13.9
Queens (NC)	12/21/2024	*	32:39	9-14	.643	1-4	.250	6-7	.857	0	3	3	3.8	1	2	3	0	4	25	14.8
at Memphis	12/28/2024	*	35:17	5-10	.500	1-5	.200	2-4	.500	0	2	2	3.7	3	4	3	0	2	13	14.7
Georgia	01/04/2025	*	25:08	3-10	.300	1-3	.333	0-0	.000	0	1	1	3.5	4	2	1	0	2	7	14.1
at Arkansas	01/08/2025	*	34:58	4-8	.500	3-4	.750	5-7	.714	1	0	1	3.3	4	3	0	0	1	16	14.3
LSU	01/11/2025	*	32:54	3-9	.333	1-7	.143	4-4	1.000	0	2	2	3.3	1	4	2	0	2	11	14.1
at Alabama	01/14/2025	*	30:24	5-15	.333	2-6	.333	0-0	.000	0	5	5	3.4	3	4	1	0	3	12	13.9
at Mississippi St.	01/18/2025	*	39:35	7-18	.389	3-12	.250	1-4	.250	0	4	4	3.4	4	4	3	0	3	18	14.2
Texas A&M	01/22/2025	*	34:14	6-12	.500	4-9	.444	0-0	.000	0	3	3	3.4	3	1	1	0	2	16	14.3
at Missouri	01/25/2025	*	36:42	6-11	.545	2-4	.500	1-2	.500	0	2	2	3.3	2	6	4	0	1	15	14.3
Texas	01/29/2025	*	35:35	7-14	.500	4-7	.571	1-2	.500	0	4	4	3.3	4	5	0	0	1	19	14.5
Auburn	02/01/2025	*	35:09	10-16	.625	3-6	.500	6-8	.750	1	4	5	3.4	4	2	2	0	3	29	15.2
Kentucky	02/04/2025	*	35:04	3-7	.429	0-4	.000	2-2	1.000	0	3	3	3.4	2	8	1	0	0	8	14.9
at LSU	02/08/2025	*	37:01	5-14	.357	4-7	.571	3-3	1.000	2	2	4	3.4	1	3	0	0	0	17	15.0
at South Carolina	02/12/2025	*	36:20	2-11	.182	1-3	.333	2-2	1.000	0	3	3	3.4	3	3	2	0	1	7	14.6
Mississippi St.	02/15/2025	*	32:31	4-14	.286	3-10	.300	2-2	1.000	0	4	4	3.4	4	4	4	0	1	13	14.6
at Vanderbilt	02/22/2025	*	37:07	7-14	.500	3-8	.375	4-4	1.000	2	4	6	3.5	4	4	5	0	1	21	14.8
at Auburn	02/26/2025	*	27:06	3-6	.500	2-3	.667	6-7	.857	0	4	4	3.5	3	4	2	0	1	14	14.8
Oklahoma	03/01/2025	*	32:48	8-16	.500	5-9	.556	5-7	.714	1	4	5	3.6	4	3	3	0	2	26	15.2
Tennessee	03/05/2025	*	35:59	3-11	.273	1-5	.200	0-0	.000	2	2	4	3.6	0	6	2	0	0	7	14.9
at Florida	03/08/2025	*	28:43	7-13	.538	4-6	.667	4-4	1.000	1	2	3	3.6	4	1	2	0	1	22	15.1
Totals		31	1023:57	155-355	.437	77-189	.407	82-100	.820	15	96	111	3.6	82	116	58	6	57	469	15.1

Player Averages

Games Played	Minutes/ game	Points/ game	FG Pct	3FG Pct	FT Pct	Rebounds/ game	Assists/ game	Turnovers/ game	Assist/Turnover ratio	Steals/ game	Blocks/ game
31	33.0	15.1	43.7	40.7	82.0	3.6	3.7	1.9	2.0	1.8	0.2

	THE PEDULLA FILE
BIRTHDAY	OCTOBER 10, 2002
MAJOR	ATHLETIC ADMINISTRATION (MASTER'S

CAREER HIGHS

Points: 33, vs. Miami (1/13/24)

Rebounds: 10, vs. Miami (1/13/24)
Assists: 10, vs. Coppin St. (11/6/23)
Steals: 5, 2x, MR: vs. Oral Roberts (11/21/24)
Blocks: 3, vs. Southern (12/17/24)
Field Goals: 13, vs. Miami (1/13/24)
Free Throws: 14, vs. Florida State (2/13/24)

Three Pointers: 7, vs. South Alabama (11/12/24) SEASON HIGHS

Points: 29, vs. #1 Auburn (2/1/25)
Rebounds: 7, vs. Oral Roberts (11/21/24)
Assists: 8, vs. #14 Kentucky (2/4/25)
Steals: 5, vs. Oral Roberts (11/21/24)
Blocks: 3, vs. Southern (12/17/24)
Field Goals: 10, vs. #1 Auburn (2/1/25)
Free Throws: 6, 3x, MR: at #1 Auburn (2//25)
Three Pointers: 7, vs. South Alabama (11/12/24)

SEASON SUPERLATIVES

Double-Figure Points: 23x
Double-Figure Rebounds: -Double-Doubles: --

5+ Rebounds: 8x 5+Assists: 7x

Led Team in Points: 12x Led Team in Rebounds: 4x Led Team in Assists: 14x

CAREER STATS

	-			Field Go	als	3-Poi	nt	F-Thro	ws		Rebo	unds							Sco	ring
SEASON	TEAM	GP-GS	MIN/AVG	FG-FGA	FG%	3FG-3FGA	3FG%	FT-FTA	FT%	OFF	DEF	TOT	AVG	PF-FO	Α	то	BLK	STL	PTS	AVG
2021-22	VT	36-0	464/12.9	62-145	.428	34-76	.447	36-40	.900	6	36	42	1.2	54-2	47	31	1	21	194	5.4
2022-23	VT	34-34	1212/35.6	179-430	.416	67-195	.344	85-99	.859	14	109	123	3.6	95-4	130	71	6	41	510	15.0
2023-24	VT	32-32	1026/32.1	172-406	.424	53-163	.325	129-161	.801	19	117	136	4.3	71-2	148	104	3	37	526	16.4
2024-25	UM	31-31	1024/33.0	155-355	.437	77-189	.407	82-100	.820	15	96	111	3.6	82-0	116	58	6	57	469	15.1
TOTAL F	OR UM	31-31	1024/33.0	155-355	.437	77-189	.407	82-100	.820	15	96	111	3.6	82-0	116	58	6	57	469	15.1
TOT	ΔL	133-97	3726/28.0	568-1336	.425	231-623	.371	332-400	.830	54	358	412	3.1	302-8	441	264	16	156	1699	12.8



2023-24 (SENIOR*): Named to the 2024 SEC Men's Basketball Community Service Team ... Appeared and started in all 32 games for Ole Miss ... Finished fourth on the team in scoring at 12.9 points per game ... Second on the team in rebounding with an average of 4.9 per game ... Averaged 2.4 assists per game ... Over a six-game stretch from December 16 to Ianuary 10, shot 67.2 percent from the field (45-67) and 56.5 percent from three (13-23), averaging 20.8 points, 4.7 rebounds, 2.0 assists, and 1.8 steals per game ... Set career-highs for points in a game twice during that stretch, first with 27 against Cal before scoring 28 in the Rebels' win over Florida ... On February 24 against South Carolina, surpassed 1,000 points for his collegiate career ... Later passed the 1,000-point mark for his Ole Miss career on March 9 against Texas A&M, becoming the 43rd player in program history to hit the 1K mark.

JUNIOR (2022-23): Appeared in all 33 games for Ole Miss, starting in 31 of them ... Second on the team with 11.1 points per game ... Averaged 5.7 rebounds and 1.7 assists ... Was perfect from three-point range in four games, making two or more in each ... On December 28 against No. 7 Tennessee, became just the eighth player in program history to shoot 100 percent from three in a game with a minimum of four attempts ... Named to the 2023 SEC Men's Basketball Community Service Team.

SOPHOMORE (2021-22): Appeared in all 32 games for the Rebels on the year, making 25 starts while averaging 25.5 minutes per game \dots Averaged

7.7 points and 4.2 rebounds on the year while also tallying 24 assists and 22 steals ... Named to the SEC First-Year Academic Honor Roll.

AT DUKE - FRESHMAN (2020-21): Spent one season at Duke, playing in 22 games ... Averaged 3.5 ppg and 2.5 rpg ... Versus Bellarmine (Dec. 4), became the first freshman in Cameron Indoor Stadium history to go a perfect 4 for 4 from beyond the arc and only the third Duke freshman to do it in any game throughout program history ... Named to the All-ACC Academic Team

HIGH SCHOOL: A five-star power forward, rated as the No. 29 overall in ESPN 100's rankings ... Ranked as the No. 4 power forward in the nation and the No. 1 player from the state of Mississippi in the ESPN 100 ... Named the West Virginia Gatorade Player of the Year as a sophomore, junior and senior, becoming the first player to win the honor three times in the award's history ... Averaged 19.2 points, 8.3 rebounds and 3.0 assists per game as a senior at Huntington Prep ... Was selected to participate in the 2020 Jordan Brand Classic prior to the event's cancellation.

PERSONAL: Son of Pamela Root and James Brakefield ... Has six siblings: Jake, Andrew, Jamal, Daimen, Kristen and Jennifer ... Born December 19, 2000 ... Earned degree from Ole Miss in multi-disciplinary studies with minors in recreation administration, education and criminal justice ... Currently pursuing M.A. in Higher Education and Student Personnel.

FASON GAME-RY-GAME

				<u> </u>				<u> </u>	JAM											
				Tota	al	3-Point	ers	Free th		1 3		ounds								
Opponent	Date	GS	MIN	FG-FGA	PCT	3FG-3FGA	PCT	FT-FTA	PCT	OFF	DEF	TOT	AVG	PF	Α	то	BLK	STL	PTS	AVG
LIU	11/04/2024		22:13	3-7	.429	1-2	.500	5-7	.714	2	5	7	7.0	2	1	1	0	1	12	12.0
Grambling	11/08/2024		26:60	4-12	.333	1-5	.200	2-2	1.000	5	6	11	9.0	3	2	1	2	0	11	11.5
South Alabama	11/12/2024		30:06	5-5	1.000	2-2	1.000	2-4	.500	0	5	5	7.7	2	4	3	0	0	14	12.3
vs Colorado St.	11/16/2024		19:55	2-7	.286	1-2	.500	1-2	.500	0	4	4	6.8	1	2	0	0	0	6	10.8
Oral Roberts	11/21/2024		17:37	5-8	.625	1-2	.500	2-3	.667	0	3	3	6.0	0	5	1	0	1	13	11.2
vs BYU	11/28/2024		21:07	1-7	.143	0-1	.000	2-3	.667	2	4	6	6.0	2	2	1	0	0	4	10.0
vs Purdue	11/29/2024		23:48	7-11	.636	1-5	.200	3-3	1.000	2	3	5	5.9	3	0	0	1	1	18	11.1
at Louisville	12/03/2024		19:04	0-1	.000	0-1	.000	1-2	.500	1	4	5	5.8	3	1	2	1	1	1	9.9
Lindenwood	12/07/2024		22:34	3-5	.600	0-1	.000	1-4	.250	1	4	5	5.7	2	4	1	0	1	7	9.6
vs Southern Miss.	12/14/2024		19:14	3-4	.750	2-3	.667	2-2	1.000	1	3	4	5.5	2	2	2	0	4	10	9.6
Southern U.	12/17/2024		25:06	4-9	.444	0-2	.000	7-9	.778	1	2	3	5.3	0	1	0	0	1	15	10.1
Queens (NC)	12/21/2024		13:54	2-7	.286	0-1	.000	0-0	.000	1	1	2	5.0	0	3	0	1	0	4	9.6
at Memphis	12/28/2024		11:43	1-7	.143	0-2	.000	0-0	.000	2	2	4	4.9	0	0	0	0	0	2	9.0
Georgia	01/04/2025		22:56	5-7	.714	3-3	1.000	2-2	1.000	3	1	4	4.9	2	1	3	1	0	15	9.4
at Arkansas	01/08/2025		22:07	1-4	.250	0-1	.000	1-2	.500	2	4	6	4.9	5	2	0	0	0	3	9.0
LSU	01/11/2025		21:37	5-8	.625	0-1	.000	6-7	.857	1	4	5	4.9	1	2	3	0	2	16	9.4
at Alabama	01/14/2025		20:54	3-7	.429	0-2	.000	7-7	1.000	2	2	4	4.9	3	1	3	0	0	13	9.6
at Mississippi St.	01/18/2025		34:24	7-12	.583	3-5	.600	3-4	.750	3	4	7	5.0	3	2	0	0	1	20	10.2
Texas A&M	01/22/2025		24:10	4-12	.333	1-4	.250	1-1	1.000	3	5	8	5.2	0	2	2	0	1	10	10.2
at Missouri	01/25/2025	*	28:28	5-8	.625	0-0	.000	4-7	.571	0	2	2	5.0	5	1	2	0	1	14	10.4
Texas	01/29/2025		30:33	6-14	.429	0-3	.000	6-7	.857	2	3	5	5.0	1	3	0	1	1	18	10.8
Auburn	02/01/2025		30:07	5-10	.500	1-1	1.000	1-4	.250	3	2	5	5.0	1	1	4	0	1	12	10.8
Kentucky	02/04/2025		22:03	3-7	.429	2-3	.667	2-3	.667	0	2	2	4.9	1	2	0	0	0	10	10.8
at LSU	02/08/2025		24:09	4-6	.667	1-2	.500	2-4	.500	3	5	8	5.0	4	4	1	1	0	11	10.8
at South Carolina	02/12/2025		24:17	4-6	.667	1-2	.500	5-6	.833	0	3	3	4.9	3	3	2	1	1	14	10.9
Mississippi St.	02/15/2025		21:29	3-8	.375	0-1	.000	4-5	.800	1	1	2	4.8	3	1	0	0	2	10	10.9
at Vanderbilt	02/22/2025		25:30	3-6	.500	0-2	.000	2-2	1.000	2	4	6	4.9	3	0	1	0	0	8	10.8
at Auburn	02/26/2025		17:18	4-4	1.000	0-0	.000	5-7	.714	1	1	2	4.8	3	1	1	0	0	13	10.9
Oklahoma	03/01/2025		27:27	5-9	.556	0-4	.000	6-10	.600	0	0	0	4.6	2	3	1	0	1	16	11.0
Tennessee	03/05/2025		23:42	8-9	.889	0-1	.000	3-3	1.000	1	1	2	4.5	3	2	0	0	0	19	11.3
at Florida	03/08/2025		17:28	3-6	.500	0-1	.000	3-3	1.000	0	3	3	4.5	0	0	1	0	1	9	11.2
Totals		1	711:57	118-233	.506	21-65	.323	91-125	.728	45	93	138	4.5	63	58	36	9	22	348	11.2

Player Averages

Games Played	Minutes/ game	Points/ game	FG Pct	3FG Pct	FT Pct	Rebounds/ game	Assists/ game	Turnovers/ game	Assist/Turnover ratio	Steals/ game	Blocks/ game
31	23.0	11.2	50.6	32.3	72.8	4.5	1.9	1.2	1.6	0.7	0.3

THE BRAKEFIELD FILE
BIRTHDAY DEC. 19, 2000
MAJOR M.A. IN HIGHER EDUCATION

CAREER HIGHS

Points: 28, vs. Florida (1/10/24) Rebounds: 13, vs. Mount St. Mary's (12/5/23) Assists: 6, 2x, MR: vs. Mississippi St. (1/30/24) Steals: 4, 2x, MR: vs. Southern Miss (12/14/24) Blocks: 4, 2x, MR: vs. Memphis (12/2/23) Field Goals: 11, 2x, MR: Florida (1/10/24) Free Throws: 10, 2x, MR: at Missouri (3/2/24) Three Pointers: 5, vs. California (12/16/23)

SEASON HIGHS

Points: 20, at #15 Mississippi State (1/18/25) Rebounds: 11, vs. Grambling State (11/8/24) Assists: 5, vs. Oral Roberts (11/21/24) Steals: 4, vs. Southern Miss (12/14/24) Blocks: 2, vs. Grambling State (11/8/24) Field Goals: 8, vs. #4 Tennessee (3/5/25) Free Throws: 7, 2x, MR: at #4 Alabama (1/14/25) Three Pointers: 3, 2x, MR: at #15 Mississippi State (1/18/25)

SEASON SUPERLATIVES

Double-Figure Points: 22x Double-Figure Rebounds: 1x

Double-Doubles: 1x 5+ Rebounds: 15x 5+Assists: 1x

Led Team in Points: 4x Led Team in Rebounds: 6x Led Team in Assists: 3x

CAREER STATS

		-	-	Field Go	als	3-Poi	nt	F-Thro	ws		Rebo	unds							Scor	ring
SEASON	TEAM	GP-GS	MIN/AVG	FG-FGA	FG%	3FG-3FGA	3FG%	FT-FTA	FT%	OFF	DEF	TOT	AVG	PF-FO	Α	TO	BLK	STL	PTS	AVG
2020-21	DU	22-2	273/12.4	31-76	.408	11-35	.314	5-12	.417	15	41	56	2.5	27-0	10	10	9	8	78	3.5
2021-22	UM	32-25	808/25.2	90-191	.471	31-83	.373	35-51	.686	26	108	134	4.2	43-1	24	50	7	22	246	7.7
2022-23	UM	33-31	958/29.0	132-246	.537	34-97	.351	69-94	.734	47	142	189	5.7	51-0	55	51	6	24	367	11.1
2023-24	UM	32-32	941/29.4	135-283	.477	38-105	.362	104-136	.765	47	111	158	4.9	64-1	77	51	15	26	412	12.9
2024-25	UM	31-1	712/23.0	118-233	.506	21-65	.323	91-125	.728	45	93	138	4.5	63-2	58	36	9	22	348	11.2
TOTAL F	OR UM	128-89	3418/26.7	475-953	.498	124-350	.354	299-406	.736	165	454	619	4.8	221-4	214	188	37	94	1373	10.7
TOT	AL	150-91	3692/24.6	506-1029	.492	135-385	.351	304-418	.727	180	495	675	4.5	248-4	224	198	46	102	1451	9.7





2023-24 (JUNIOR): Started in all 32 games for Ole Miss ... Averaged 32.2 minutes per game, the eighth-most in the SEC at the end of the regular season ... Finished third on the team in scoring with an average of 13.8 points per game ... Connected on 72 three pointers, second-most on the team, while shooting 37.3 from beyond the arc ... Led the team with 127 assists, ending the regular season ranked eighth in the SEC in assists per game ... Finished the regular season fourth in the conference with an assist-to-turnover ratio of 2.40, among the top-75 nationally by the season's end ... Made a three-point shot in 28 games, two or more in 21, three or more in 14, and four or more in eight .. Scored a career-best 26 points against Mount St. Mary's on December 5 while dishing out six assists ... Recorded the first double-double of his career with 21 points and 11 assists to help Ole Miss defeat Mississippi State on January 30, tying him for the 10th-most assists in a single game in school history.

AT ST. PETER'S - SOPH. (2022-23) AND FRESH. (2021-22)

Played two seasons at Saint Pater's where he appeared in 62 games, making 14 starts, and averaged 19.9 minutes, 8.9

points, 2.2 rebounds, and 1.9 assists per game ... Finished second on the team in scoring with an average of 12.5 points per game as a sophomore ... Finished first on the team with 46 makes from three in 2022-23 and led the team in free throw percentage after shooting 83.3 percent from the charity stripe ... Helped Saint Peter's defeat Rider in the second round of their conference tournament with 22 points ... Averaged 5.8 points, 1.6 rebounds, and 1.6 assists per contest with a 1.2 assist-to-turnover ratio as a freshman ... Earned a spot on the all-rookie MAAC team.

HIGH SCHOOL

Attended Putnam high school as a senior after spending his previous two years at Cardinal Hayes ... Was MVP of the SLAM Summer Classic Vol. 2.

PERSONAL

Son of Barry Murray and Shentane Franklin ... Born June 9, 2003 ... Has three siblings: Kia, Aaron, and Sterling ... Business major.

,	THE MURRAY FILE
BIRTHDAY	JUNE 9, 2003
MAJOR	MULTI-DISCIPLINARY STUDIES

CAREER HIGHS

Points: 28, vs. BYU (11/28/24)
Rebounds: 8, at Tennessee (1/6/24)
Assists: 11, vs. Mississippi State (1/30/24)
Steals: 4, 3x, MR: at #5 Florida (3/8/25)
Blocks: 2, 3x, MR: vs. Grambling State (11/8/24)
Field Goals: 10, vs. BYU (11/28/24)

Free Throws: 7, Mount St. Mary's (12/5/23) Three Pointers: 6, vs. Southern (12/17/24)

SEASON HIGHS

Points: 28, vs. BYU (11/28/24) Rebounds: 6, at Arkansas (1/8/25) Assists: 10, vs. #14 Kentucky (2/4/25) Steals: 4, 2x, MR: at #5 Florida (3/8/25) Blocks: 2, vs. Grambling State (11/8/24) Field Goals: 10, vs. BYU (11/28/24)

Free Throws: 6, vs. Colorado State (11/16/24) Three Pointers: 6, vs. Southern (12/17/24)

SEASON SUPERLATIVES

Double-Figure Points: 18x Double-Figure Rebounds: --Double-Doubles: 1x

5+ Rebounds: 2x 5+Assists: 12x Led Team in Points: 5x Led Team in Rebounds: --Led Team in Assists: 14x

SEASON GAME-BY-GAME

				Tota	I	3-Point	ers	Free ti	hrows	F	Rebo	unds	5							
Opponent	Date	GS	MIN	FG-FGA	PCT	3FG-3FGA	PCT	FT-FTA	PCT	OFF	DEF	тот	AVG	PF	Α	то	BLK	STL	PTS	AVG
LIU	11/04/2024	*	30:41	7-10	.700	5-8	.625	5-5	1.000	0	3	3	3.0	0	2	2	1	0	24	24.0
Grambling	11/08/2024	*	34:31	3-7	.429	0-3	.000	4-4	1.000	0	2	2	2.5	0	1	0	2	2	10	17.0
South Alabama	11/12/2024	*	32:38	2-11	.182	2-7	.286	0-0	.000	0	2	2	2.3	1	5	0	0	1	6	13.3
vs Colorado St.	11/16/2024	*	32:58	4-6	.667	2-3	.667	6-6	1.000	0	2	2	2.3	1	6	0	0	2	16	14.0
Oral Roberts	11/21/2024	*	21:07	2-6	.333	1-3	.333	0-0	.000	0	0	0	1.8	3	6	0	0	2	5	12.2
vs BYU	11/28/2024	*	39:08	10-14	.714	3-4	.750	5-5	1.000	1	4	5	2.3	1	5	2	0	1	28	14.8
vs Purdue	11/29/2024	*	38:02	3-10	.300	3-6	.500	4-5	.800	0	0	0	2.0	2	9	2	0	2	13	14.6
at Louisville	12/03/2024	*	32:44	4-10	.400	2-5	.400	0-0	.000	0	2	2	2.0	2	2	0	1	0	10	14.0
Lindenwood	12/07/2024	*	31:01	3-6	.500	0-3	.000	0-0	.000	0	4	4	2.2	3	7	3	1	3	6	13.1
vs Southern Miss.	12/14/2024	*	32:15	5-9	.556	4-8	.500	0-0	.000	0	3	3	2.3	1	4	1	0	2	14	13.2
Southern U.	12/17/2024	*	35:42	6-9	.667	6-7	.857	0-0	.000	0	3	3	2.4	2	5	4	0	0	18	13.6
Queens (NC)	12/21/2024	*	30:45	4-12	.333	2-8	.250	0-0	.000	0	3	3	2.4	1	2	1	0	4	10	13.3
at Memphis	12/28/2024	*	29:31	4-12	.333	2-7	.286	2-4	.500	0	3	3	2.5	2	1	2	0	1	12	13.2
Georgia	01/04/2025		22:05	1-7	.143	0-1	.000	1-2	.500	0	0	0	2.3	2	1	1	0	3	3	12.5
at Arkansas	01/08/2025		33:27	2-9	.222	0-4	.000	0-0	.000	0	6	6	2.5	2	6	2	0	2	4	11.9
LSU	01/11/2025		29:45	4-8	.500	2-5	.400	0-0	.000	0	1	1	2.4	1	3	3	1	2	10	11.8
at Alabama	01/14/2025		31:06	4-13	.308	2-4	.500	3-4	.750	0	3	3	2.5	2	5	1	0	1	13	11.9
at Mississippi St.	01/18/2025		36:26	4-11	.364	1-5	.200	1-1	1.000	0	1	1	2.4	1	1	0	0	0	10	11.8
Texas A&M	01/22/2025	*	33:50	4-9	.444	4-7	.571	0-0	.000	0	3	3	2.4	1	6	1	0	2	12	11.8
at Missouri	01/25/2025	*	31:00	3-7	.429	2-5	.400	0-0	.000	0	2	2	2.4	4	1	2	0	1	8	11.6
Texas	01/29/2025	*	29:26	2-5	.400	1-2	.500	0-0	.000	0	1	1	2.3	0	0	1	0	0	5	11.3
Auburn	02/01/2025	*	28:31	0-6	.000	0-3	.000	3-4	.750	0	0	0	2.2	2	4	1	0	1	3	10.9
Kentucky	02/04/2025	*	28:44	5-7	.714	2-4	.500	3-5	.600	0	3	3	2.3	2	10	0	0	0	15	11.1
at LSU	02/08/2025	*	32:44	3-8	.375	1-6	.167	2-3	.667	0	2	2	2.3	4	2	1	1	2	9	11.0
at South Carolina	02/12/2025	*	26:03	2-5	.400	2-2	1.000	0-0	.000	0	2	2	2.2	2	1	1	0	0	6	10.8
Mississippi St.	02/15/2025	*	24:54	5-8	.625	2-2	1.000	2-2	1.000	0	2	2	2.2	2	1	2	0	1	14	10.9
at Vanderbilt	02/22/2025	*	32:41	4-13	.308	2-8	.250	0-0	.000	1	2	3	2.3	2	5	1	0	2	10	10.9
at Auburn	02/26/2025	*	22:57	1-6	.167	0-3	.000	0-0	.000	0	1	1	2.2	0	0	3	0	1	2	10.6
Oklahoma	03/01/2025	*	26:04	2-7	.286	1-4	.250	0-0	.000	0	2	2	2.2	2	2	1	0	0	5	10.4
Tennessee	03/05/2025	*	25:30	4-10	.400	1-3	.333	0-1	.000	0	2	2	2.2	2	2	1	0	0	9	10.3
at Florida	03/08/2025	*	31:12	5-12	.417	0-4	.000	2-2	1.000	0	1	1	2.2	4	4	0	0	4	12	10.4
Totals		26	947:29	112-273	.410	55-144	.382	43-53	.811	2	65	67	2.2	54	109	39	7	42	322	10.4

Player Averages

Games Played	Minutes/ game	Points/ game	FG Pct	3FG Pct	FT Pct	Rebounds/ game	Assists/ game	Turnovers/ game	Assist/Turnover ratio	Steals/ game	Blocks/ game
31	30.6	10.4	41.0	38.2	81.1	2.2	3.5	1.3	2.8	1.4	0.2

CAREER STATS **Field Goals** 3-Point F-Throws Rebounds Scoring SEASON TEAM **GP-GS** MIN/AVG FG-FGA FG% 3FG-3FGA 3FG% FT-FTA FT% OFF DEF TOT AVG PF-FO TO BLK STL PTS AVG Α 2021-22 33-3 514/15.6 74-193 .383 20-61 .328 24-37 .649 41 53 1.6 34-0 53 45 0 15 192 5.8 12 2022-23 SP 29-11 714/24.6 128-342 .374 46-129 .357 60-72 46 362 12.5 .833 25 58 83 2.9 53-0 1 21 66 2023-24 UM 32-32 1031/32.2 155-377 .411 72-193 .373 59-77 .766 13 62 75 2.3 50-1 127 54 13 44 441 13.8 2024-25 112-273 .410 55-144 2 54-0 39 7 42 322 UM 31-26 947/30.6 .382 43-53 .811 65 67 2.2 109 10.4 TOTAL FOR UM 63-58 1979/31.4 267-650 411 127-337 377 102-130 .785 15 127 142 2.3 104-1 236 93 20 763 12.1 **TOTAL** 125-72 3207/25.7 469-1185 .396 193-527 .366 186-239 .778 52 226 278 2.2 191-1 355 184 21 122 1317 10.5



JUNE 23. 2003 MULTI-DISCIPLINARY STUDIES

THE COWHERD FILE

CAREER HIGHS

Points: 4, vs. Sam Houston (11/17/23)

Rebounds: 2, vs. Alabama State (11/6/23)

Assists: 2, 2x, MR: at Tennessee (1/6/24) Steals: 3, vs. Eastern Washington (11/10/23)

Blocks: 1, 4x, MR: vs. Oral Roberts (11/21/24)

Three Pointers: 1, 2x, MR: at Temple (11/22/23)

SEASON HIGHS

Rebounds: 1, 2x, MR: at Louisville (12/3/24)

Assists: 1, 2x, MR: vs. Lindenwood (12/7/24)

Field Goals: 2, vs. Sam Houston (11/17/23)



BIO

2023-24 (REDSHIRT FRESHMAN): Appeared in 10 games for Ole Miss ... Connected on a three-point shot in the season opener against Alabama State on November 6 for his first collegiate points ... Recorded three steals and a pair of assists on November 10 against Eastern Washington ... Scored a season-high four points in six minutes of action against Sam Houston on November 17.

2022-23 (FRESHMAN): Did not see action his freshman year and was redshirted.

HIGH SCHOOL: A four-star shooting quard, rated as the No. 216 overall player in 247Sports' rankings ... Ranked as the No. 29 shooting guard in the nation and No. 24 player from the state of California according to 247Sports ... A former

to his playing at Southern California Academy ... win ... Claimed a tournament title at the 2021 West Region for the 2022 McDonald's All-American

PERSONAL: Son of Stacey and Robert Cowherd ... Born June 23, 2003 ... Multi-disciplinary studies major.

First-Team All-Region selection for Georgia's Region 4-AAAAAAA whilst playing at Grayson High and Denmark High in Georgia ... Second-Team All-State selection for the state of Georgia prior Helped lead Southern California Academy to a 2022 Saint James Invitational Tournament Championship John Wall Holiday Invitational, with SCA winning the tournament's TJ Warren Bracket ... Selected to play in The 24 High School All-Star Game presented by Academy Sports in 2022 ... A nominee for the

Blocks: 1, vs. Oral Roberts (11/21/24)

BIRTHDAY

MAJOR

Free Throws: --

Steals: 1, 2x, MR: at #5 Florida (3/8/25) Field Goals: --

Points: --

Free Throws: --Three Pointers: --

SEASON GAME-BY-GAME

				Tota	al	3-Pointe	ers	Free th	rows		Rebo	unds	5							
Opponent	Date	GS	MIN	FG-FGA	PCT	3FG-3FGA	PCT	FT-FTA	PCT	OFF	DEF	тот	AVG	PF	Α	то	BLK	STL	PTS /	AVG
LIU	11/04/2024		03:54	0-1	.000	0-1	.000	0-0	.000	0	0	0	0.0	1	0	1	0	0	0	0.0
vs Colorado St.	11/16/2024		00:30	0-0	.000	0-0	.000	0-0	.000	0	0	0	0.0	0	0	0	0	0	0	0.0
Oral Roberts	11/21/2024		06:37	0-1	.000	0-1	.000	0-0	.000	1	0	1	0.3	0	1	0	1	1	0	0.0
vs Purdue	11/29/2024		03:41	0-0	.000	0-0	.000	0-0	.000	0	0	0	0.3	1	0	0	0	0	0	0.0
at Louisville	12/03/2024		01:51	0-0	.000	0-0	.000	0-0	.000	0	1	1	0.4	0	0	0	0	0	0	0.0
Lindenwood	12/07/2024		04:32	0-1	.000	0-0	.000	0-0	.000	0	0	0	0.3	1	1	0	0	0	0	0.0
at Mississippi St.	01/18/2025		01:28	0-0	.000	0-0	.000	0-0	.000	0	0	0	0.3	0	0	0	0	0	0	0.0
Mississippi St.	02/15/2025		06:10	0-1	.000	0-1	.000	0-0	.000	0	0	0	0.3	0	0	0	0	0	0	0.0
at Auburn	02/26/2025		05:45	0-0	.000	0-0	.000	0-0	.000	0	0	0	0.2	2	0	0	0	0	0	0.0
at Florida	03/08/2025		07:05	0-0	.000	0-0	.000	0-0	.000	0	0	0	0.2	1	0	0	0	1	0	0.0
Totals		0	41:33	0-4	.000	0-3	.000	0-0	.000	1	1	2	0.2	6	2	1	1	2	0	0.0

N-----

riayei A	iverages										
Games Played	Minutes/ game	Points/ game	FG Pct	3FG Pct	FT Pct	Rebounds/ game	Assists/ game	Turnovers/ game	Assist/Turnover ratio	Steals/ game	Blocks/ game
10	4.2	0.0	0.0	0.0	0.0	0.2	0.2	0.1	2.0	0.2	0.1

SEASON SUPERLATIVES

Double-Figure Points: --Double-Figure Rebounds: --

Double-Doubles: --5+ Rebounds: --5+Assists: --

Led Team in Points: --Led Team in Rebounds: --Led Team in Assists: --

CAREER STATS Field Goals 3-Point F-Throws Rebounds Scoring SEASON TEAM GP-GS MIN/AVG FG-FGA FG% 3FG-3FGA 3FG% FT-FTA FT% OFF DEF TOT AVG PF-FO A TO BLK STL PTS AVG 4-11 2023-24 UM 10-0 90/9.0 .364 2-8 .250 0-0 .000 1 5 0.5 14-0 2 3 5 10 1.0 2024-25 UM 0-4 .000 0-3 .000 .000 1 2 0.2 6-0 2 1 2 0 0.0 10-0 42/4.2 0-0 1 1 **TOTAL** 20-0 131/6.6 4-15 .267 2-11 .182 0-0 .000 2 7 0.4 20-0 4 10 0.5





AT SAM HOUSTON - 2023-24 (JUNIOR): Named to the All-CUSA Second Team ... Only member of the team to start all 33 games for the Bearkats ... Led the team in total points with 444 and finished second in points per game at 13.5 ... Fourth on the team in rebounds with 116, averaging 3.5 per contest ... Third on the roster in assists with 54 ... Scored 20-plus points five times, including a season-best 23 against Middle Tennessee on March 2 ... Dropped three or more three-pointers in nine games.

AT TEXAS SOUTHERN - 2022-23 (SOPHOMORE) AND 2021-22 (FRESHMAN): During two seasons with Texas Southern, played in 50 games while scoring 480 points with 170 rebounds and 70 assists ... Played in 33 games, making 31 starts as sophomore ... Led the Tigers in scoring with 13.5 points per game ... Shot 44.1 percent from the floor ... Averaged 4.4 rebounds per contest ... Saw action in 17 games and was the only freshman to play for Texas Southern.

HIGH SCHOOL: Earned Class AAA All-State honors as a senior ... Helped Collierville reach the semifinals of the TSSAA Class AAA Boys State Tournament ... Averaged 18.2 points and 7.1 rebounds per game during his senior year.

PERSONAL: Son of Niki Barnes ... Has five siblings, Daron, Deawan, Bre, Dason, and Jared ... Born on November 21, 2002 ... Majoring in business at Ole Miss.

				9	EA3	UN GAI	VIE-I	6Y-Մ	AME	:										
				Tot	al	3-Point	ers	Free th	irows		Rebo	unds	5							
Opponent	Date	GS	MIN	FG-FGA	PCT	3FG-3FGA	PCT	FT-FTA	PCT	OFF	DEF	тот	AVG	PF	Α	то	BLK	STL	PTS	AVG
LIU	11/04/2024		17:20	3-4	.750	1-2	.500	0-0	.000	1	1	2	2.0	4	0	2	3	0	7	7.0
Grambling	11/08/2024		18:07	2-5	.400	0-1	.000	0-0	.000	1	2	3	2.5	4	0	0	0	2	4	5.5
South Alabama	11/12/2024	*	33:49	3-10	.300	1-6	.167	0-0	.000	4	4	8	4.3	1	3	0	0	1	7	6.0
vs Colorado St.	11/16/2024		20:34	2-4	.500	1-2	.500	2-2	1.000	0	1	1	3.5	1	1	0	0	0	7	6.3
Oral Roberts	11/21/2024		22:56	4-7	.571	1-3	.333	4-6	.667	4	2	6	4.0	3	4	0	1	1	13	7.6
vs BYU	11/28/2024		18:03	1-4	.250	0-3	.000	0-0	.000	0	0	0	3.3	1	0	2	0	1	2	6.7
vs Purdue	11/29/2024		08:52	0-0	.000	0-0	.000	0-0	.000	1	0	1	3.0	1	0	0	0	1	0	5.7
at Louisville	12/03/2024		18:00	5-8	.625	1-3	.333	0-0	.000	0	1	1	2.8	3	0	0	0	1	11	6.4
Lindenwood	12/07/2024	*	22:12	5-12	.417	1-6	.167	0-0	.000	0	2	2	2.7	1	0	0	0	3	11	6.9
vs Southern Miss.	12/14/2024	*	26:26	4-9	.444	0-3	.000	1-2	.500	3	8	11	3.5	1	3	1	0	0	9	7.1
Southern U.	12/17/2024	*	25:41	2-9	.222	1-5	.200	2-4	.500	2	5	7	3.8	4	0	2	2	2	7	7.1
Queens (NC)	12/21/2024	*	20:00	2-5	.400	0-1	.000	1-2	.500	1	3	4	3.8	0	6	0	0	0	5	6.9
at Memphis	12/28/2024		20:09	1-6	.167	1-4	.250	2-2	1.000	0	1	1	3.6	1	2	0	0	0	5	6.8
Georgia	01/04/2025	*	33:45	2-6	.333	0-2	.000	3-4	.750	1	5	6	3.8	2	2	0	0	1	7	6.8
at Arkansas	01/08/2025	*	18:56	2-3	.667	1-1	1.000	0-0	.000	0	0	0	3.5	1	0	1	0	0	5	6.7
LSU	01/11/2025	*	18:58	1-2	.500	0-0	.000	0-0	.000	0	2	2	3.4	4	0	1	0	2	2	6.4
at Alabama	01/14/2025	*	22:06	0-0	.000	0-0	.000	0-0	.000	0	0	0	3.2	2	0	0	0	3	0	6.0
at Mississippi St.	01/18/2025	*	12:51	1-1	1.000	0-0	.000	0-0	.000	0	1	1	3.1	2	0	0	0	0	2	5.8
Texas A&M	01/22/2025		24:55	1-7	.143	1-5	.200	0-1	.000	1	2	3	3.1	1	3	1	1	1	3	5.6
at Missouri	01/25/2025		13:14	1-2	.500	0-1	.000	1-1	1.000	0	4	4	3.2	1	0	1	0	1	3	5.5
Texas	01/29/2025		20:04	0-3	.000	0-2	.000	6-6	1.000	0	5	5	3.2	3	2	1	0	0	6	5.5
Auburn	02/01/2025		19:35	1-3	.333	0-2	.000	2-2	1.000	0	5	5	3.3	2	0	0	1	1	4	5.5
Kentucky	02/04/2025		19:09	2-4	.500	0-1	.000	2-2	1.000	0	2	2	3.3	1	1	0	0	1	6	5.5
at LSU	02/08/2025		08:44	1-4	.250	0-2	.000	0-0	.000	0	3	3	3.3	3	0	1	0	0	2	5.3
at South Carolina	02/12/2025		24:41	2-4	.500	1-2	.500	0-0	.000	0	3	3	3.2	1	0	0	1	0	5	5.3
Mississippi St.	02/15/2025		22:10	2-5	.400	0-1	.000	3-4	.750	0	4	4	3.3	3	0	1	0	0	7	5.4

CEACON CAME DV CAME

Player Averages

02/22/2025

02/26/2025

03/01/2025

03/05/2025

03/08/2025

09:50 0-2

20:07 2-7 .286

29:22 3-3 1.000

23:38 0-3 .000

14:00

10 628:13 55-149 .369

.000 0-1

0-1

0-0

0-0

11-61

at Vanderbilt

at Auburn

Oklahoma

Tennessee

Totals

Games Played	Minutes/ game	Points/ game	FG Pct	3FG Pct	FT Pct	Rebounds/ game	Assists/ game	Turnovers/ game	Assist/Turnover ratio	Steals/ game	Blocks/ game
31	20.3	5.0	36.9	18.0	72.3	3.2	0.9	0.5	1.8	0.8	0.3

.000 0-0 .000

.000 2-5

.000 1-2

.400

.500

	THE BANRES FILE
BIRTHDAY	NOVEMBER 21, 2002
MAJOR	BUSINESS

CAREER HIGHS

Points: 30, at Samford (11/20/22) Rebounds: 11, vs. Southern Miss (12/14/24) Assists: 8, vs. Jackson St. (1/16/23) Steals: 3, 3x, MR: at #4 Alabama (1/14/25) Blocks: 3, 2x, MR: vs. Long Island (11/4/24) Field Goals: 10, at Samford (11/20/22) Free Throws: 10, at Ark.-Pine Bluff (1/7/23) Three Pointers: 5, vs. Middle Tenn. St. (3/2/24)

SEASON HIGHS

Points: 13, vs. Oral Roberts (11/21/24) **Rebounds:** 11, vs. Southern Miss (12/14/24)

Assists: 6, vs. Queens (12/21/24)

Steals: 3, 2x, MR: at #4 Alabama (1/14/25)

Blocks: 3, vs. Long Island (11/4/24)

Field Goals: 5, 2x, MR: vs. Lindenwood (12/7/24)

Free Throws: 6, vs. Texas (1/29/25)

Three Pointers: 1, 9x, MR: at South Carolina (2/12/25)

SEASON SUPERLATIVES

Double-Figure Points: 3x Double-Figure Rebounds: 1x

Double-Doubles: --5+ Rebounds: 7x 5+Assists: 1x Led Team in Points: --Led Team in Rebounds: 3x

Led Team in Assists: 1x

							CAREE	R STATS	3											
				Field G	oals	3-Poi	nt	F-Thro	ws		Rebo	unds	;						Scor	ing
SEASON	TEAM	GP-GS	MIN/AVG	FG-FGA	FG%	3FG-3FGA	3FG%	FT-FTA	FT%	OFF	DEF	TOT	AVG	PF-FO	Α	то	BLK	STL	PTS	AVG
2021-22	TSU	17-0	149/8.8	15-37	.405	0-7	.000	6-9	.667	10	14	24	1.4	10-0	5	6	1	2	36	2.1
2022-23	TSU	33-32	1063/32.2	156-354	.441	22-80	.275	110-141	.780	46	100	146	4.4	74-1	65	79	6	28	444	13.5
2023-24	SHSU	33-33	1017/30.8	149-354	.421	59-151	.391	87-104	.837	15	101	116	3.5	64-1	54	58	7	22	444	13.5
2024-25	UM	31-10	628/20.3	55-149	.369	11-61	.180	34-47	.723	26	72	98	3.2	56-0	28	16	9	24	155	5.0
TOTAL F	OR UM	31-10	628/20.3	55-149	.369	11-61	.180	34-47	.723	26	72	98	3.2	56-0	28	16	9	24	155	5.0
ТОТ	AL	114-75	2858/25.1	375-894	.419	92-299	.308	237-301	.787	97	287	384	3.4	204-2	152	159	23	76	1079	9.5

2 3.2

4 3.1

.000 0-0 .000 2 1 3 3.1 0 0 0 0 0 0 5.1

.180 34-47 .723 26 72 98 3.2 56 28 16 9 24 155 5.0

0

1

0

6 5.2

1

0 0 0 3.1 3 0 0 0 1





HIGH SCHOOL: Prepped at the prestigious NBA Academy Latin America ... Ranked No. 120 in the nation by On3, and the seventh-best combo guard in the class of 2024 ... Listed as the top player out of Brazil in the class of 2024 by 247Sports ... Represented Brazil on the national stage, playing in U19 games as a 17 year-old.

PERSONAL: Son of Rogerio Klafke and Leticia Bersch Klafke ... Has one sibling, Lauren ... Born on November 11, 2005 ... Father, Rogerio Klafke, played on the Brazilian National Team in the 1996 Olympics, and FIBA World Cup in 1994, 1998, and 2002 ... Studying multidisciplinary studies at Ole Miss.

$\overline{}$		•			•		•			_
æ	EAS	uii	1	шл	л.	гг	W		АΝ	
N		TII.	W	пи	VП	P . P	. 1	пп	ЦΝ	16
T)	7.0	1			M		,,,,,,,,,,,,,,,,,,,,,,,,,,,,,,,,,,,,,,,		-111	16.

				Tot	al	3-Point	ers	Free th	irows	- 1	Rebo	unds	5							
Opponent	Date	GS	MIN	FG-FGA	PCT	3FG-3FGA	PCT	FT-FTA	PCT	OFF	DEF	тот	AVG	PF	Α	то	BLK	STL	PTS	AV
LIU	11/04/2024		09:38	0-1	.000	0-0	.000	2-2	1.000	0	1	1	1.0	1	1	0	1	0	2	2.0
Grambling	11/08/2024		06:08	0-1	.000	0-1	.000	0-0	.000	0	0	0	0.5	1	0	0	0	0	0	1.0
South Alabama	11/12/2024		08:11	0-0	.000	0-0	.000	0-0	.000	0	0	0	0.3	1	2	2	0	1	0	0.
vs Colorado St.	11/16/2024		04:32	0-0	.000	0-0	.000	0-0	.000	0	0	0	0.3	2	0	0	0	0	0	0.!
Oral Roberts	11/21/2024		17:19	1-2	.500	1-2	.500	2-3	.667	1	1	2	0.6	1	1	0	0	0	5	1.
vs BYU	11/28/2024		07:55	0-0	.000	0-0	.000	0-0	.000	0	1	1	0.7	1	0	0	0	1	0	1.
vs Purdue	11/29/2024		15:38	3-4	.750	2-3	.667	0-0	.000	0	2	2	0.9	0	0	0	0	0	8	2.
at Louisville	12/03/2024		18:07	3-3	1.000	2-2	1.000	0-0	.000	1	0	1	0.9	1	0	0	0	1	8	2.
Lindenwood	12/07/2024		18:45	1-1	1.000	1-1	1.000	0-0	.000	0	2	2	1.0	0	1	0	0	0	3	2.
vs Southern Miss.	12/14/2024		18:04	1-3	.333	1-3	.333	0-0	.000	0	2	2	1.1	2	1	0	0	1	3	2.
Southern U.	12/17/2024		15:09	0-0	.000	0-0	.000	0-0	.000	0	1	1	1.1	1	2	0	0	2	0	2.
Queens (NC)	12/21/2024		16:32	1-2	.500	1-2	.500	0-0	.000	1	1	2	1.2	0	0	1	2	0	3	2.
at Memphis	12/28/2024		16:29	2-2	1.000	2-2	1.000	0-0	.000	0	1	1	1.2	1	1	2	2	0	6	2.
Georgia	01/04/2025		06:00	0-0	.000	0-0	.000	0-0	.000	0	0	0	1.1	1	0	0	0	1	0	2.
at Arkansas	01/08/2025		11:05	2-3	.667	1-2	.500	0-0	.000	0	2	2	1.1	0	0	0	0	0	5	2.
LSU	01/11/2025		06:45	0-0	.000	0-0	.000	0-2	.000	1	1	2	1.2	1	2	0	0	2	0	2.
at Alabama	01/14/2025		05:30	0-0	.000	0-0	.000	0-0	.000	0	1	1	1.2	3	0	0	0	1	0	2.
at Mississippi St.	01/18/2025		15:34	1-2	.500	1-2	.500	0-0	.000	0	3	3	1.3	1	1	0	0	0	3	2.
Texas A&M	01/22/2025		05:11	0-1	.000	0-1	.000	0-0	.000	1	1	2	1.3	0	0	1	0	0	0	2.
at Missouri	01/25/2025		13:16	0-2	.000	0-2	.000	0-0	.000	0	0	0	1.3	2	0	0	0	1	0	2.
Texas	01/29/2025		07:45	0-0	.000	0-0	.000	0-0	.000	1	0	1	1.2	0	0	2	0	0	0	2.
Auburn	02/01/2025		03:28	0-0	.000	0-0	.000	0-0	.000	0	0	0	1.2	0	0	1	0	0	0	2.
Kentucky	02/04/2025		03:32	0-1	.000	0-0	.000	0-0	.000	0	0	0	1.1	1	0	0	0	0	0	2.
at LSU	02/08/2025		05:56	0-0	.000	0-0	.000	0-0	.000	0	0	0	1.1	2	0	0	0	0	0	1.
at South Carolina	02/12/2025		02:45	0-0	.000	0-0	.000	0-0	.000	0	0	0	1.0	0	0	0	0	0	0	1.
Mississippi St.	02/15/2025		10:01	0-0	.000	0-0	.000	0-2	.000	0	0	0	1.0	2	1	1	0	0	0	1.
at Vanderbilt	02/22/2025		21:57	0-1	.000	0-0	.000	0-0	.000	0	0	0	1.0	3	1	0	2	2	0	1.
at Auburn	02/26/2025		13:12	0-1	.000	0-0	.000	0-0	.000	0	2	2	1.0	3	0	0	0	0	0	1.
Oklahoma	03/01/2025		07:18	0-0	.000	0-0	.000	0-0	.000	1	2	3	1.1	1	0	0	0	0	0	1.
Tennessee	03/05/2025		04:05	0-0	.000	0-0	.000	0-0	.000	0	0	0	1.0	0	0	0	0	0	0	1.
at Florida	03/08/2025		14:16	0-3	.000	0-1	.000	2-2	1.000	1	0	1	1.0	1	1	1	0	1	2	1.
Totals		0	330:04	15-33	.455	12-24	.500	6-11	.545	8	24	32	1.0	33	15	11	7	14	48	1.

Player Averages

Games Played	Minutes/ game	Points/ game	FG Pct	3FG Pct	FT Pct	Rebounds/ game	Assists/ game	Turnovers/ game	Assist/Turnover ratio	Steals/ game	Blocks/ game
31	10.6	1.5	45.5	50.0	54.5	1.0	0.5	0.4	1.4	0.5	0.2

THE KLAFKE FILE
BIRTHDAY NOVEMBER 11, 2005
MAJOR MULTI-DISCIPLINARY STUDIES

CAREER HIGHS

Points: 8, vs. #12 Purdue (11/29/24)
Rebounds: 3, 2x, MR: vs. Oklahoma (3/1/25)
Assists: 2, 3x, MR: vs. LSU (1/11/25)
Steals: 2, 3x, MR: at Vanderbilt (2/22/25)
Blocks: 2, 3x, MR: at Vanderbilt (2/22/25)
Field Goals: 3, 2x, MR: at Louisville (12/3/24)
Free Throws: 2, 3x, MR: at #5 Florida (3/8/25)
Three Pointers: 2, 3x, MR: at Memphis (12/28/24)

SEASON HIGHS

Points: 8, vs. #12 Purdue (11/29/24) Rebounds: 3, 2x, MR: vs. Oklahoma (3/1/25) Assists: 2, 3x, MR: vs. LSU (1/11/25) Steals: 2, 3x, MR: at Vanderbilt (2/22/25) Blocks: 2, 3x, MR: at Vanderbilt (2/22/25) Field Goals: 3, 2x, MR: at Louisville (12/3/24) Free Throws: 2, 3x, MR: at #5 Florida (3/8/25) Three Pointers: 2, 3x, MR: at Memphis (12/28/24)

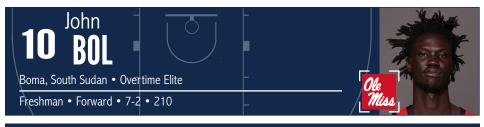
SEASON SUPERLATIVES

Double-Figure Points: -Double-Figure Rebounds: -Double-Doubles: -5+ Rebounds: --

5+Assists: --Led Team in Points: --Led Team in Rebounds: --Led Team in Assists: --

						C	AREE	R STATS												
				Field G	ioals	3-Poir	nt	F-Thr	ows	l	Rebo	unds	5						Sco	ring
SEASON	TEAM	GP-GS	MIN/AVG	FG-FGA	FG%	3FG-3FGA	3FG%	FT-FTA	FT%	OFF	DEF	тот	AVG	PF-FO	Α	то	BLK	STL	PTS	AVG
2024-25	UM	31-0	330/10.6	15-33	.455	12-24	.500	6-11	.545	8	24	32	1.0	33-0	15	11	7	14	48	1.5
TOTA	\L	31-0	330/10.6	15-33	.455	12-24	.500	6-11	.545	8	24	32	1.0	33-0	15	11	7	14	48	1.5





HIGH SCHOOL: Ranked as the second-highest recruit in program history according to 247Sports ... Listed as a consensus four-star recruit by On3, 247Sports, Rivals, and ESPN ... Ranked as high as No. 54 nationally by both On3 and ESPN ... Listed as the top recruit from the state of Georgia by ESPN ... Ranked the eighth-best center in the 2024 class according to ESPN ... Selected to play in the 2024 McDonald's

All-American game, the second Ole Miss signee to earn the prestigious honor in the last four years ... Averaged 10.6 points, 9.9 rebounds, and 1.8 blocks per game as a senior with Overtime Flite

PERSONAL: Born on September 20, 2004 ... Has one sibling, James ... Majoring in entrepreneurship at Ole Miss.

	THE BOL FILE
BIRTHDAY	SEPTEMBER 20, 2004
MAJOR	ENTREPRENEURSHIP

CAREER HIGHS

Points: 4, 3x, MR: at Memphis (12/28/24) **Rebounds:** 4, 2x, MR: at #5 Florida (3/8/25)

Assists: --Steals: --

Blocks: 2, vs. Long Island (11/4/24)

Field Goals: 2, 2x, MR: at Memphis (12/28/24) Free Throws: 2, vs. Southern Miss (12/14/24)

Three Pointers: --

SEASON HIGHS

Points: 4, 3x, MR: at Memphis (12/28/24) **Rebounds**: 4, 2x, MR: at #5 Florida (3/8/25)

Assists: --Steals: --

Blocks: 2, vs. Long Island (11/4/24)

Field Goals: 2, 2x, MR: at Memphis (12/28/24) Free Throws: 2, vs. Southern Miss (12/14/24)

Three Pointers: --

SEASON SUPERLATIVES

Double-Figure Points: -Double-Figure Rebounds: --

Double-Doubles: --5+ Rebounds: --5+Assists: --

Led Team in Points: --Led Team in Rebounds: --Led Team in Assists: --

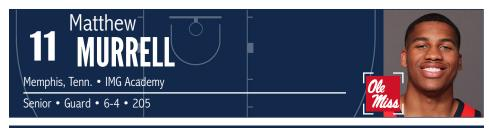
SEASON GAME-BY-GAME

				Tot	al	3-Point	ers	Free th	rows	I	Rebo	unds	5							
Opponent	Date	GS	MIN	FG-FGA	PCT	3FG-3FGA	PCT	FT-FTA	PCT	OFF	DEF	тот	AVG	PF	Α	то	BLK	STL	PTS	AVG
LIU	11/04/2024		07:27	1-1	1.000	0-0	.000	0-0	.000	1	3	4	4.0	1	0	0	2	0	2	2.0
Oral Roberts	11/21/2024		08:13	2-3	.667	0-0	.000	0-0	.000	0	1	1	2.5	1	0	2	1	0	4	3.0
at Louisville	12/03/2024		02:17	0-0	.000	0-0	.000	0-0	.000	0	0	0	1.7	0	0	0	0	0	0	2.0
Lindenwood	12/07/2024		05:23	0-0	.000	0-0	.000	0-0	.000	0	0	0	1.3	1	0	0	0	0	0	1.5
vs Southern Miss.	12/14/2024		06:53	1-3	.333	0-0	.000	2-4	.500	1	0	1	1.2	1	0	1	0	0	4	2.0
Southern U.	12/17/2024		01:10	0-0	.000	0-0	.000	0-0	.000	0	0	0	1.0	0	0	0	0	0	0	1.7
Queens (NC)	12/21/2024		02:52	1-1	1.000	0-0	.000	0-0	.000	0	0	0	0.9	0	0	0	0	0	2	1.7
at Memphis	12/28/2024		09:05	2-3	.667	0-0	.000	0-0	.000	2	0	2	1.0	2	0	0	0	0	4	2.0
Georgia	01/04/2025		02:38	0-0	.000	0-0	.000	0-0	.000	0	0	0	0.9	0	0	0	0	0	0	1.8
at Arkansas	01/08/2025		03:51	0-0	.000	0-0	.000	0-0	.000	0	0	0	0.8	0	0	0	1	0	0	1.6
LSU	01/11/2025		00:42	0-0	.000	0-0	.000	0-0	.000	0	0	0	0.7	0	0	0	0	0	0	1.5
at Alabama	01/14/2025		00:10	0-0	.000	0-0	.000	0-0	.000	0	0	0	0.7	0	0	0	0	0	0	1.3
at Missouri	01/25/2025		03:17	0-0	.000	0-0	.000	0-0	.000	0	1	1	0.7	0	0	0	1	0	0	1.2
at LSU	02/08/2025		00:00	0-0	.000	0-0	.000	0-0	.000	0	0	0	0.6	0	0	0	0	0	0	1.1
Mississippi St.	02/15/2025		01:27	0-0	.000	0-0	.000	0-0	.000	0	1	1	0.7	0	0	0	0	0	0	1.1
at Auburn	02/26/2025		05:01	1-1	1.000	0-0	.000	0-0	.000	1	1	2	0.8	1	0	0	0	0	2	1.1
at Florida	03/08/2025		08:54	0-0	.000	0-0	.000	1-2	.500	2	2	4	0.9	3	0	2	0	0	1	1.1
Totals		0	69:20	8-12	.667	0-0	.000	3-6	.500	7	9	16	0.9	10	0	5	5	0	19	1.1

Player Averages

Games Played	Minutes/ game	Points/ game	FG Pct	3FG Pct	FT Pct	Rebounds/ game	Assists/ game	Turnovers/ game	Assist/Turnover ratio	Steals/ game	Blocks/ game
17	4.1	1.1	66.7	0.0	50.0	0.9	0.0	0.3	0.0	0.0	0.3

						C	AREEF	STATS												
				Field G	ioals	3-Poir	nt	F-Thr	ows	ı	Rebo	unds	5						Sco	ring
SEASON	TEAM	GP-GS	MIN/AVG	FG-FGA	FG%	3FG-3FGA	3FG%	FT-FTA	FT%	OFF	DEF	тот	AVG	PF-F	Α C	то	BLK	STL	PTS	AVG
2024-25	UM	17-0	69/4.1	8-12	.667	0-0	.000	3-6	.500	7	9	16	0.9	10-0	0	5	5	0	19	1.1
TOTA	AL	17-0	69/4.1	8-12	.667	0-0	.000	3-6	.500	7	9	16	0.9	10-0	0	5	5	0	19	1.1



2023-24 (SENIOR*): Named Second Team All-SEC (Coaches) and NABC All-District Second Team ... Started in all 32 games for Ole Miss ... Averaged 32.9 minutes per game, fifth-most in the SEC ... Led the Rebels in scoring with 16.2 points per game, ending the regular season ninth in the SEC ... Led the team with 50 steals, averaging 1.6 per game, ranked seventh in the SEC ... Led the team with 50 steals, averaging 1.6 per game, ranked seventh in the SEC ... Led the team with 50 steals, averaging 1.6 per game, ranked seventh in the SEC and the 10th-most in a single season in school history ... Average of 2.4 three-pointers made per game ranked fifth in the conference ... Finished the regular season 10th in the SEC with a field goal percentage of 46.4 ... Against NC State on November 28, scored his 1,000th career point to become the 42nd player in 0le Miss history to hit that mark ... On December 19 against Troy, collected 10 steals, setting a new program record for most in a single game and tying him for the most ever in the SEC ... Finished the season 16th in program history with 1,444 career points and fifth in made three-point field qoals with 218.

JUNIOR (2022-23): Played in 30 games for the Rebels, making 29 starts ... Averaged a team-best 34.3 minutes per game, which ranked second in the SEC ... Led the team in scoring with an average of 14.4 points per game ... Grabbed 2.9 rebounds and dished out a team-best 2.6 assists per game ... Finished second on the team in steals with 34 ... Hit a team-best 62 three pointers on the season ... Scored in double figures 23 times on the season, hitting 20 points or more in eight contests.

SOPHOMORE (2021-22): Started in 24 of his 31 appearances for the Rebels ... Finished the year averaging 12.1 points per game, 3.0 rebounds per game, 1.7 assists per game and 0.8 steals per game ... Closed out the season with double-digit scoring performances in eight of his last nine games of the season including scoring 20 against Texas A&M and 25 against Kentucky in

back-to-back contests ... Earned the No. 4 spot in the Sportscenter Top 10 (Nov. 30) following his windmill dunk against Rider ... Named to SEC Winter Academic Honor Roll.

FRESHMAN (2020-21): One of four Rebels to play in all 28 games, making three starts . . . Averaged 4.2 ppg and 2.0 rpg . . . In the opening round of the NIT versus Louisiana Tech, tallied nine points to go along with career bests in rebounds (7), assists (3) and blocks (2) . . . Named to the SEC First-Year Academic Honor Roll.

HIGH SCHOOL: Rated as a four-star guard by 247Sports, ESPN and Rivals ... Ranked as the No. 39 player in the country by ESPN and 247Sports' composite rankings ... No. 2 prospect out of Tennessee ... Spent his final season at IMG Academy in Bradenton, Florida ... Played his first three high school seasons at Whitehaven High School in Memphis ... As a junior, averaged 20.1 ppg, 4.0 rpg and 3.2 apg ... First-team all-metro selection ... As a sophomore, averaged 15.4 ppg to guide Whitehaven to the Class AAA Championship game and earned all-region honors ... Averaged 15.2 ppg, 2.0 rpg and 1.2 apg as a member of Team Thad at the AAU level, leading the team to the 2019 Under Armour Association national championship.

PERSONAL: Son of Carl Murrell and Gladys Robinson . . . Has three brothers, Carl Jr., Cameron and Joshua . . . His older brother Carl attended Ole Miss . . . Full name is Matthew Everett Murrell . . . Born December 19, 2001 . . . Earned degree from Ole Miss in public health and health sciences with an emphasis on community health . . . Currently pursuing a master's degree in intercollegiate athletic administration.

SEASON GAME-BY-GAME

				Tota	1	3-Point	ers	Free ti			Rebo									
Opponent	Date	GS	MIN	FG-FGA	PCT	3FG-3FGA	PCT	FT-FTA	PCT	OFF	DEF	тот	AVG	PF	Α	то	BLK	STL	PTS	AVC
LIU	11/04/2024	*	30:14	3-8	.375	1-4	.250	4-4	1.000	1	2	3	3.0	1	3	1	1	2	11	11.
Grambling	11/08/2024	*	33:25	4-11	.364	0-3	.000	0-3	.000	3	1	4	3.5	4	4	1	0	7	8	9.
vs Colorado St.	11/16/2024	*	31:55	3-9	.333	2-3	.667	2-2	1.000	1	2	3	3.3	2	1	1	0	0	10	9.
Oral Roberts	11/21/2024	*	27:45	7-14	.500	2-6	.333	3-4	.750	0	0	0	2.5	2	4	1	0	3	19	12.
vs BYU	11/28/2024	*	35:24	6-11	.545	0-3	.000	6-6	1.000	0	3	3	2.6	2	0	1	0	2	18	13.
vs Purdue	11/29/2024	*	32:43	5-11	.455	4-10	.400	0-0	.000	0	0	0	2.2	3	0	1	0	2	14	13.
at Louisville	12/03/2024	*	26:14	4-7	.571	0-2	.000	0-0	.000	0	5	5	2.6	1	0	0	1	1	8	12.0
Queens (NC)	12/21/2024		22:33	4-8	.500	2-4	.500	0-0	.000	2	4	6	3.0	3	3	0	0	1	10	12.3
at Memphis	12/28/2024	*	29:52	3-11	.273	1-4	.250	0-2	.000	0	2	2	2.9	4	2	0	1	4	7	11.
Georgia	01/04/2025	*	33:48	5-8	.625	0-2	.000	5-6	.833	1	5	6	3.2	1	3	1	0	1	15	12.0
at Arkansas	01/08/2025	*	27:35	3-7	.429	2-5	.400	1-2	.500	0	4	4	3.3	2	0	0	0	1	9	11.
LSU	01/11/2025	*	30:56	3-10	.300	2-6	.333	1-2	.500	1	3	4	3.3	0	6	3	0	1	9	11.
at Alabama	01/14/2025	*	33:55	3-9	.333	2-6	.333	3-4	.750	0	1	1	3.2	1	0	1	0	3	11	11.5
at Mississippi St.	01/18/2025	*	28:43	5-10	.500	2-4	.500	3-4	.750	2	2	4	3.2	2	1	0	0	1	15	11.
Texas A&M	01/22/2025	*	21:33	1-9	.111	1-6	.167	2-2	1.000	0	3	3	3.2	0	4	1	1	3	5	11.3
at Missouri	01/25/2025	*	37:13	5-13	.385	2-5	.400	0-0	.000	2	4	6	3.4	3	2	1	0	3	12	11.
Texas	01/29/2025	*	25:53	1-4	.250	0-2	.000	1-2	.500	1	2	3	3.4	3	4	0	0	2	3	10.8
Auburn	02/01/2025	*	31:03	4-6	.667	2-4	.500	7-9	.778	0	4	4	3.4	1	1	0	0	1	17	11.3
Kentucky	02/04/2025	*	35:30	8-13	.615	6-11	.545	2-2	1.000	1	4	5	3.5	1	3	0	0	1	24	11.
at LSU	02/08/2025	*	35:35	2-7	.286	0-3	.000	6-6	1.000	1	8	9	3.8	1	1	2	1	1	10	11.
at South Carolina	02/12/2025	*	32:08	3-6	.500	1-1	1.000	3-3	1.000	0	2	2	3.7	1	2	0	0	1	10	11.
Mississippi St.	02/15/2025	*	27:40	2-6	.333	0-3	.000	2-2	1.000	1	5	6	3.8	3	3	0	0	2	6	11.
at Vanderbilt	02/22/2025	*	11:36	1-5	.200	0-2	.000	0-0	.000	0	0	0	3.6	1	0	1	0	0	2	11.
at Auburn	02/26/2025	*	30:32	4-6	.667	2-3	.667	2-2	1.000	0	0	0	3.5	0	2	0	0	2	12	11.
Oklahoma	03/01/2025	*	33:53	4-7	.571	0-1	.000	2-2	1.000	0	2	2	3.4	3	2	1	0	1	10	11.
Tennessee	03/05/2025	*	33:08	5-12	.417	1-5	.200	1-1	1.000	0	4	4	3.4	1	1	1	0	1	12	11.
at Florida	03/08/2025	*	25:51	3-6	.500	1-4	.250	0-0	.000	0	5	5	3.5	2	1	0	0	1	7	10.
Totals		26	806:36	101-234	.432	36-112	.321	56-70	.800	17	77	94	3.5	48	53	18	5	48	294	10.

Player Averages

Games Played	Minutes/ game	Points/ game	FG Pct	3FG Pct	FT Pct	Rebounds/ game	Assists/ game	Turnovers/ game	Assist/Turnover ratio	Steals/ game	Blocks/ game
27	29.9	10.9	43.2	32.1	80.0	3.5	2.0	0.7	2.9	1.8	0.2

THE MURRELL FILE
BIRTHDAY DECEMBER 19, 2001
MAJOR ATHLETIC ADMINISTRATION (MASTER'S)

CAREER HIGHS

Points: 31, vs. Mississippi St. (1/08/22) Rebounds: 9, 4x, MR: at LSU (2/8/25) Assists: 7, vs. FAU (11/11/22)

Steals: 10, vs. Troy (12/19/23)

Blocks: 2, 3x, MR: vs. Arkansas (1/24/24) Field Goals: 10, vs. Mississippi St. (1/08/22) Free Throws: 9, 2x, MR: at Auburn (2/22/23) Three Pointers: 8, vs. Texas A&M (2/28/23)

SEASON HIGHS

Points: 24, vs. #14 Kentucky (2/4/25) Rebounds: 9, at LSU (2/8/25)

Assists: 6, vs. LSU (1/11/25)

Steals: 7, vs. Grambling State (11/8/24) Blocks: 1, 5x, MR: at LSU (2/8/25) Field Goals: 8, vs. #14 Kentucky (2/4/25)

Free Throws: 7, vs. #1 Auburn (2/1/25)
Three Pointers: 6, vs. #14 Kentucky (2/4/25)

SEASON SUPERLATIVES

Double-Figure Points: 17x Double-Figure Rebounds: --

Double-Doubles: --5+ Rebounds: 8x 5+Assists: --

Led Team in Points: 3x Led Team in Rebounds: 3x Led Team in Assists: 3x

							CARE	ER STATS	S											
				Field Go	als	3-Poi	nt	F-Thro	ws		Rebo	unds							Sco	ring
SEASON	TEAM	GP-GS	MIN/AVG	FG-FGA	FG%	3FG-3FGA	3FG%	FT-FTA	FT%	OFF	DEF	тот	AVG	PF-FO	Α	то	BLK	STL	PTS	AVG
2020-21	UM	28-3	483/17.2	42-130	.323	19-61	.311	15-27	.556	16	40	56	2.0	29-0	22	39	8	13	118	4.2
2021-22	UM	31-24	917/29.6	123-288	.427	59-153	.386	69-92	.750	14	79	93	3.0	52-0	53	41	4	24	374	12.1
2022-23	UM	30-29	1032/34.4	140-384	.365	62-204	.304	91-108	.843	22	82	104	3.5	56-3	79	58	5	34	433	14.4
2023-24	UM	32-32	1052/32.9	178-384	.464	78-196	.398	85-115	.739	18	98	116	3.6	64-1	76	54	8	50	519	16.2
2024-25	UM	27-26	807/29.9	101-234	.432	36-112	.321	56-70	.800	17	77	94	3.5	48-0	53	18	5	48	294	10.9
TOT	AL	148-114	4291/29.0	584-1420	.411	254-726	.350	316-412	.767	87	376	463	3.1	249-4	283	210	30	169	1738	11.7





AT SETON HALL - 2023-24 (SENIOR*) AND 2022-23 (JUNIOR): In two seasons at Seton Hall, played in 60 games while scoring 774 points with 297 rebounds, 75 assists, 46 steals and 57 blocks ... Named to the 2024 NIT All-Tournament Team after averaging 16.6 points, 6.8 rebounds, and 2.6 blocks per game ... Played in all 37 games for Seton Hall, making 36 starts as senior ... Tied for second on the team in scoring with an average of 15.0 points per game and third on the team in rebounding at 5.9 per contest ... Finished second on the team in blocks with 49, with his average of 1.3 per game ranking fifth in the Big East ... One of just six Big East players since 2010-11 to average 16 or more points, shoot 50 percent or better from the field, and 80 percent or better from the free throw line in conference play \dots Ranked fourth in conference games in the Big East in field goal percentage at 51.5 percent ... Fifth in the Big East in free throw percentage \dots Capped off his incredible run in the NIT with 18 points and three blocks to help Seton Hall claim the title over Indiana State on April 4 ... Saw action in 23 games, making one start as junior ... Averaged 9.6 points and 3.3 rebounds per game while shooting 51.7 percent from the floor.

AT LOUISVILLE - 2021-22 (SOPHOMORE) AND 2020-21 (FRESHMAN): Spent the first two years of his collegiate career at Louisville, playing in 50 games while scoring 370 points and grabbing 154 rebounds ...

Played in 30 games, making 23 starts as sophomore ... Averaged 7.4 points and 3.0 rebounds per game ... Played in 20 games and made 17 starts as a freshman ... Averaged 7.4 points and 3.2 boards per contest ... Finished third on the team in offensive rebounds on the season with 34.

HIGH SCHOOL: Ranked as the No. 3 player in the state of Indiana and the No. 122 recruit in the nation according to On3 ... Ranked the No. 100 recruit in the nation and No. 4 player in Indiana by ESPN ... Averaged 21.5 points, 8.7 rebounds, 2.8 assists, 1.2 blocks, and 1.2 steals per game as a senior ... Helped lead his team to a 22-3 record ... Shot 57.3 percent from the field, 36.3 percent from three, and 80.2 percent from the free throw line ... Scored 1,192 points and grabbed 516 rebounds during his high school career ... Over three seasons, helped lead his high school to a record of 60-14 ... Honored on the 2020 IBCA/Subway Supreme 15 Senior Indiana All-State Team ... A finalist for Indiana's Mr. Basketball award.

PERSONAL: Son of Carlonda and D'Andre Davis ... Has one brother, Tae, who plays basketball at Notre Dame ... Born on August 23, 2001 ... Currently pursuing a master's degree in intercollegiate athletic administration.

_						
n		J-11	\mathbf{n}_{A}	1 - 1	v na	
•	ΕAN	1117	II-MW	III K	V - 15 //	IVIE
D)	7.7	1111	11/21//		Y-GA	IVIL.

						on and	-	ы,												
				Tota	I	3-Point	ers	Free t	hrows		Rebo	unds	;							
Opponent	Date	GS	MIN	FG-FGA	PCT	3FG-3FGA	PCT	FT-FTA	PCT	OFF	DEF	TOT	AVG	PF	Α	то	BLK	STL	PTS	AVC
LIU	11/04/2024	*	23:05	5-9	.556	0-0	.000	1-2	.500	2	3	5	5.0	4	0	2	2	1	11	11.0
Grambling	11/08/2024	*	25:51	4-7	.571	2-3	.667	3-4	.750	0	4	4	4.5	3	1	1	0	0	13	12.0
South Alabama	11/12/2024	*	21:44	1-7	.143	0-3	.000	2-4	.500	4	1	5	4.7	2	0	0	0	0	4	9.3
vs Colorado St.	11/16/2024	*	23:01	4-10	.400	1-4	.250	2-3	.667	3	1	4	4.5	2	1	1	1	2	11	9.8
vs BYU	11/28/2024	*	32:48	4-9	.444	0-1	.000	10-14	.714	1	5	6	4.8	4	1	1	0	3	18	11.4
vs Purdue	11/29/2024	*	31:29	2-11	.182	1-4	.250	4-5	.800	3	3	6	5.0	2	3	0	0	0	9	11.0
at Louisville	12/03/2024	*	22:20	9-12	.750	2-3	.667	0-0	.000	1	3	4	4.9	3	2	0	1	0	20	12.3
Lindenwood	12/07/2024	*	28:59	4-8	.500	0-2	.000	4-6	.667	2	4	6	5.0	1	2	3	3	1	12	12.3
vs Southern Miss.	12/14/2024	*	22:19	2-6	.333	0-0	.000	2-4	.500	4	3	7	5.2	0	2	1	1	0	6	11.6
Southern U.	12/17/2024	*	31:08	6-11	.545	2-4	.500	0-0	.000	0	3	3	5.0	1	1	2	2	3	14	11.8
Queens (NC)	12/21/2024	*	30:30	4-7	.571	1-3	.333	2-3	.667	2	4	6	5.1	4	2	2	2	1	11	11.7
at Memphis	12/28/2024	*	19:34	1-5	.200	0-2	.000	0-0	.000	2	2	4	5.0	3	2	2	1	1	2	10.9
Georgia	01/04/2025	*	30:25	2-4	.500	1-2	.500	4-7	.571	1	3	4	4.9	3	2	5	5	2	9	10.8
at Arkansas	01/08/2025	*	19:37	2-4	.500	0-2	.000	6-8	.750	2	5	7	5.1	3	1	1	0	1	10	10.7
LSU	01/11/2025	*	32:06	3-4	.750	2-2	1.000	2-2	1.000	2	4	6	5.1	3	1	1	0	1	10	10.7
at Alabama	01/14/2025	*	24:43	1-5	.200	0-0	.000	0-0	.000	2	1	3	5.0	5	3	1	1	3	2	10.1
at Mississippi St.	01/18/2025	*	28:34	2-7	.286	1-4	.250	0-0	.000	1	2	3	4.9	5	2	3	1	3	5	9.8
Texas A&M	01/22/2025	*	21:08	2-5	.400	0-1	.000	0-0	.000	0	2	2	4.7	2	1	1	1	0	4	9.5
Texas	01/29/2025	*	32:41	6-11	.545	2-4	.500	3-4	.750	1	6	7	4.8	2	0	0	2	1	17	9.9
Auburn	02/01/2025	*	14:39	2-4	.500	0-1	.000	1-2	.500	1	1	2	4.7	5	0	0	1	0	5	9.7
Kentucky	02/04/2025	*	26:06	7-10	.700	1-2	.500	2-2	1.000	1	2	3	4.6	3	0	0	0	0	17	10.0
at LSU	02/08/2025	*	33:21	8-16	.500	0-2	.000	6-10	.600	4	3	7	4.7	2	0	0	0	1	22	10.5
at South Carolina	02/12/2025	*	17:08	5-9	.556	0-0	.000	2-2	1.000	2	2	4	4.7	4	0	1	0	1	12	10.6
Mississippi St.	02/15/2025	*	25:25	3-8	.375	0-2	.000	0-0	.000	2	1	3	4.6	1	4	2	2	0	6	10.4
at Vanderbilt	02/22/2025	*	25:58	2-7	.286	2-3	.667	3-4	.750	0	3	3	4.6	3	0	1	1	2	9	10.4
at Auburn	02/26/2025	*	28:52	6-11	.545	0-3	.000	0-2	.000	0	4	4	4.5	4	0	1	2	1	12	10.4
Oklahoma	03/01/2025	*	26:54	4-7	.571	1-3	.333	4-4	1.000	0	2	2	4.4	3	2	0	1	1	13	10.5
Tennessee	03/05/2025	*	29:20	5-13	.385	1-4	.250	2-2	1.000	5	5	10	4.6	5	3	1	0	2	13	10.6
at Florida	03/08/2025	*	22:21	2-9	.222	1-1	1.000	0-0	.000	0	1	1	4.5	2	1	1	0	0	5	10.4
Totals		29	752:06	108-236	.458	21-65	.323	65-94	.691	48	83	131	4.5	84	37	34	30	31	302	10.4

Player Averages

Р	layed	Minutes/ game	Points/ game	FG Pct	3FG Pct	FT Pct	Rebounds/ game	Assists/ game	Turnovers/ game	Assist/Turnover ratio	Steals/ game	Blocks/ game
	29	25.9	10.4	45.8	32.3	69.1	4.5	1.3	1.2	1.1	1.1	1.0

THE DAVIS FILE
BIRTHDAY AUGUST 23, 2001
MAJOR ATHLETIC ADMINISTRATION (MASTER'S)

CAREER HIGHS

Points: 28, vs. DePaul (3/9/24) **Rebounds:** 12, at DePaul (1/30/24)

Assists: 4, 5x, MR: vs. #22 Mississippi State (2/15/25) **Steals:** 3, 7x, MR: at #15 Mississippi State (1/18/25)

Blocks: 5, vs. Georgia (1/4/25)

Field Goals: 11, vs. Georgetown (2/7/24) Free Throws: 10, vs. BYU (11/28/24) Three Pointers: 4, 2x, MR: vs. DePaul (3/9/24)

SEASON HIGHS

Points: 22, at LSU (2/8/25)

Rebounds: 10, vs. #4 Tennessee (3/5/25) Assists: 4, vs. #22 Mississippi State (2/15/25) Steals: 3, 4x, MR: at #15 Mississippi State (1/18/25)

Blocks: 5, vs. Georgia (1/4/25) Field Goals: 9, at Louisville (12/3/24) Free Throws: 10, vs. BYU (11/28/24) Three Pointers: 2, 6x, MR: vs. Texas (1/29/25)

SEASON SUPERLATIVES

Double-Figure Points: 17x Double-Figure Rebounds: --

Double-Doubles: --5+ Rebounds: 12x 5+Assists: --

Led Team in Points: 3x Led Team in Rebounds: 8x Led Team in Assists: 1x

CARE	ER STATS
int	F-Throw

				Field Go	als	3-Poi	nt	F-Thro	ws		Rebo	unds							Sco	ring
SEASON	TEAM	GP-GS	MIN/AVG	FG-FGA	FG%	3FG-3FGA	3FG%	FT-FTA	FT%	OFF	DEF	TOT	AVG	PF-FO	Α	то	BLK	STL	PTS	AVG
2020-21	LOU	20-17	576/28.8	50-127	.394	12-48	.250	36-48	.750	34	29	63	3.2	50-1	22	33	6	11	148	7.4
2021-22	LOU	30-23	598/19.9	85-199	.427	11-53	.208	41-55	.745	41	50	91	3.0	62-1	25	41	15	17	222	7.4
2022-23	SHU	23-1	432/18.8	76-147	.517	18-44	.409	50-58	.862	19	58	77	3.3	43-0	15	38	8	12	220	9.6
2023-24	SHU	37-36	1219/33.0	207-421	.492	35-100	.350	105-125	.840	66	154	220	5.9	84-2	60	56	49	34	554	15.0
2024-25	UM	29-29	752/25.9	108-236	.458	21-65	.323	65-94	.691	48	83	131	4.5	84-4	37	34	30	31	302	10.4
TOTAL FO	OR UM	29-29	752/25.9	108-236	.458	21-65	.323	65-94	.691	48	83	131	4.5	84-4	37	34	30	31	302	10.4
TOTA	AL.	139-106	3578/25.7	526-1130	.465	97-310	.313	297-380	.782	208	374	582	4.2	323-8	159	202	108	105	1446	10.4



AT HAMPTON - 2023-24 (SENIOR*): Saw action in 32 games and made 15 starts ... Averaged 15.2 minutes, 7.1 points and 5.3 rebounds per game ... Led the team with 46 blocks and ranked third in the conference with an average of 1.4 per game ... Posted three double-doubles ... Registered a careerhigh seven blocks on February 3 against Howard.

AT SOUTH CAROLINA - 2022-23 (JUNIOR), 2021-22 (SOPHOMORE) AND 2020-21 (FRESHMAN): Spent three seasons with the Gamecocks program, playing in 15 games and scoring 29 points.

HIGH SCHOOL: Ranked a three-star prospect and the No. 4 recruit in South Carolina by 247Sports ... Helped lead his high school to back-to-back state championships ... Averaged 17.5 points and 11.2 rebounds per game during his senior season ... Named the South Carolina Class 4A Player of the Year ... Posted a double-double in the state championship game as a junior.

PERSONAL: Son of James Benson and Rennè Outen-Pinckney ... Has five siblings: Kwali, Michael, Miles, Mali, and La'La.

	ואטווואוט	JANUANI J, ZUUZ
	MAJOR	ATHLETIC ADMINISTRATION (MASTER'
Ole Tolerand		CAREER HIGHS
Miss	Points: 19, at V	/illiam & Mary (3/2/24)
	D - I 1 1 1	-+ C /2/22/24\

Points: 19, at William & Mary (3/2/24) Rebounds: 14, at Campbell (2/22/24) Assists: 3, at Northeastern (2/24/24) Steals: 2, 2x, MR: at Fastern Mich. (12/

Steals: 2, 2x, MR: at Eastern Mich. (12/21/23)

Blocks: 7, vs. Howard (2/3/24)Field Goals: 8, at William & Mary (3/2/24)

Free Throws: 6, 2x, MR: at Northeastern (2/24/24) Three Pointers: 1, 6x, MR: at Hofstra (1/18/24)

SEASON HIGHS

Points: 7, vs. Lindenwood (12/7/24) Rebounds: 4, vs. Lindenwood (12/7/24)

Assists: --

Steals: 1, 2x, MR: vs. Southern (12/17/24) Blocks: 1, 2x, MR: at Memphis (12/28/24) Field Goals: 2, vs. Lindenwood (12/7/24) Free Throws: 2, 2x, MR: vs. Lindenwood (12/7/24) Three Pointers: 1, vs. Lindenwood (12/7/24)

SEASON SUPERLATIVES

Double-Figure Points: -Double-Figure Rebounds: --

Double-Doubles: --5+ Rebounds: --5+Assists: --

Led Team in Points: --Led Team in Rebounds: --Led Team in Assists: --

SEASON GAME-BY-GAME

				Tot	al	3-Point	ers	Free ti	hrows	1	Rebo	und	s							
Opponent	Date	GS	MIN	FG-FGA	PCT	3FG-3FGA	PCT	FT-FTA	PCT	OFF	DEF	TOT	AVG	PF	Α	то	BLK S	STL	PTS	AVG
LIU	11/04/2024		04:22	0-0	.000	0-0	.000	2-2	1.000	0	1	1	1.0	0	0	1	0	1	2	2.0
Grambling	11/08/2024		02:48	0-1	.000	0-0	.000	0-0	.000	0	1	1	1.0	1	0	0	0	0	0	1.0
Oral Roberts	11/21/2024		07:52	1-2	.500	0-0	.000	0-0	.000	1	2	3	1.7	1	0	0	0	0	2	1.3
at Louisville	12/03/2024		01:51	0-0	.000	0-0	.000	0-0	.000	0	0	0	1.3	1	0	1	0	0	0	1.0
Lindenwood	12/07/2024		04:09	2-2	1.000	1-1	1.000	2-2	1.000	1	3	4	1.8	0	0	0	1	0	7	2.2
vs Southern Miss.	12/14/2024		04:22	0-1	.000	0-0	.000	0-2	.000	0	0	0	1.5	2	0	0	0	0	0	1.8
Southern U.	12/17/2024		01:10	0-0	.000	0-0	.000	0-0	.000	0	0	0	1.3	1	0	1	0	1	0	1.6
Queens (NC)	12/21/2024		00:39	0-0	.000	0-0	.000	0-0	.000	0	0	0	1.1	0	0	0	0	0	0	1.4
at Memphis	12/28/2024		01:39	0-0	.000	0-0	.000	0-0	.000	0	0	0	1.0	0	0	0	1	0	0	1.2
Totals		0	28:52	3-6	.500	1-1	1.000	4-6	.667	2	7	9	1.0	6	0	3	2	2	11	1.2

Player Averages

····	arc. ages										
Games Played	Minutes/ game	Points/ game	FG Pct	3FG Pct	FT Pct	Rebounds/ game	Assists/ game	Turnovers/ game	Assist/Turnover ratio	Steals/ game	Blocks/ game
9	3.2	1.2	50.0	100.0	66.7	1.0	0.0	0.3	0.0	0.2	0.2

						C	AREER	STATS												
				Field G	oals	3-Poi	nt	F-Thr	ows		Rebo	unds							Sco	ring
SEASON	TEAM	GP-GS	MIN/AVG	FG-FGA	FG%	3FG-3FGA	3FG%	FT-FTA	FT%	OFF	DEF	TOT	AVG	PF-FO	Α	то	BLK	STL	PTS	AVG
2020-21	SC	3-0	23/7.7	2-7	.286	1-3	.333	1-4	.250	3	3	6	2.0	1-0	2	0	1	0	6	2.0
2021-22	SC	6-0	57/9.6	9-22	.409	0-4	.000	2-6	.333	7	18	25	4.2	10-0	2	8	5	2	20	3.3
2022-23	SC	6-0	18/3.0	1-9	.111	1-5	.200	0-0	.000	0	5	5	0.8	1-0	0	2	1	0	3	0.5
2023-24	Hamp	32-15	486/15.2	86-153	.562	4-8	.500	54-71	.761	61	108	169	5.3	79-1	16	25	46	9	230	7.2
2024-25	UM	9-0	29/3.2	3-6	.500	1-1	1.000	4-6	.667	2	7	9	1.0	6-0	0	3	2	2	11	1.2
TOTAL F	OR UM	9-0	29/3.2	3-6	.500	1-1	1.000	4-6	.667	2	7	9	1.0	6-0	0	3	2	2	11	1.2
TOT	AL	56-15	613/11.0	101-197	.513	7-21	.333	61-87	.701	73	141	214	3.8	97-1	20	38	55	13	270	4.8





HIGH SCHOOL: Averaged 24 points per game at Anderson High School ... Lettered in track and field.

PERSONAL: Son of Robin and Scott Smith ... Has two siblings, Mason and Miranda ... Born on June 28, 2001 ... Majoring in finance.

SEASON GAME-BY-GAME

THE SMITH FILE
BIRTHDAY
JUNE 28, 2001
MAJOR
FINANCE

CAREER HIGHS

Points: -Rebounds: -Assists: -Steals: -Blocks: -Field Goals: -Free Throws: -Three Pointers: --

SEASON HIGHS

Points: -Rebounds: -Assists: -Steals: -Blocks: -Field Goals: -Free Throws: -Three Pointers: --

SEASON SUPERLATIVES

Double-Figure Rebounds: -Double-Doubles: -5+ Rebounds: -5+Assists: -Led Team in Points: -Led Team in Rebounds: -Led Team in Assists: --

Double-Figure Points: --

OLE MISS CAREER STATS





HIGH SCHOOL: Averaged 24 points, 7.5 rebounds, and 2.1 assists as a senior at Midland Christian ... Helped lead his team to a state championship.

PERSONAL: Son of Jon and Leslee Day ... Born on January 18 ... Major is freshman studies.

SEASON GAME-BY-GAME

THE DAY FILE
BIRTHDAY JANUARY 18, 2005
MAJOR FRESHMAN STUDIES

CAREER HIGHS

Points: -Rebounds: -Assists: -Steals: -Blocks: -Field Goals: -Free Throws: -Three Pointers: --

SEASON HIGHS

Points: -Rebounds: -Assists: -Steals: -Blocks: -Field Goals: -Free Throws: -Three Pointers: --

SEASON SUPERLATIVES

Double-Figure Points: -Double-Figure Rebounds: -Double-Doubles: -5+ Rebounds: -5+Assists: -Led Team in Points: -Led Team in Rebounds: --

Led Team in Assists: --

CAREER STATS





2023-24 (JUNIOR): Appeared in six games for the Rebels ... Saw his first collegiate action on December 19 against Troy ... On March 9 against Texas A&M, played six minutes and scored his first career point while adding one assist and a steal.

2022-23 (SOPHOMORE): Did not appear in any games.

PERSONAL: Son of Wayne Brent and Dedra Martin ... Born Sept. 27, 2002 ... Has two siblings: Kristian and Taylor ... Multi-disciplinary studies major.

THE BRENT FILE
BIRTHDAY SEPTEMBER 27, 2002
MAJOR MULTI-DISCIPLINARY STUDIES

CAREER HIGHS

Points: 2, 2x, MR: vs. Lindenwood (12/7/24) **Rebounds:** 1, 3x, MR: vs. Southern Miss (12/14/24)

Assists: 1, vs. Texas A&M (3/9/24) Steals: 1, vs. Texas A&M (3/9/24)

Blocks: --

Field Goals: 1, vs. Long Island (11/4/24) Free Throws: 2, vs. Lindenwood (12/7/24)

Three Pointers: --

SEASON HIGHS

Points: 2, 2x, MR: vs. Lindenwood (12/7/24) **Rebounds:** 1, 3x, MR: vs. Southern Miss (12/14/24)

Assists: --Steals: --Blocks: --

Field Goals: 1, vs. Long Island (11/4/24) Free Throws: 2, vs. Lindenwood (12/7/24)

Three Pointers: --

SEASON SUPERLATIVES

Double-Figure Points: -Double-Figure Rebounds: --

Double-Doubles: --5+ Rebounds: --5+Assists: --Led Team in Points:

Led Team in Points: --Led Team in Rebounds: --Led Team in Assists: --

SEASON GAME-BY-GAME

				Tota	al	3-Point	ers	Free t	hrows	F	Rebo	unds								
Opponent	Date	GS	MIN	FG-FGA	PCT	3FG-3FGA	PCT	FT-FTA	PCT	OFF	DEF	TOT /	٩VG	PF	Α	то	BLK	STL	PTS	AVG
LIU	11/04/2024		02:12	1-2	.500	0-0	.000	0-0	.000	0	0	0	0.0	0	0	0	0	0	2	2.0
Oral Roberts	11/21/2024		02:01	0-1	.000	0-1	.000	0-0	.000	0	1	1	0.5	0	0	0	0	0	0	1.0
Lindenwood	12/07/2024		01:40	0-0	.000	0-0	.000	2-2	1.000	0	1	1	0.7	0	0	0	0	0	2	1.3
vs Southern Miss.	12/14/2024		02:10	0-0	.000	0-0	.000	0-0	.000	0	1	1	8.0	0	0	0	0	0	0	1.0
Southern U.	12/17/2024		01:10	0-1	.000	0-0	.000	0-0	.000	0	0	0	0.6	0	0	0	0	0	0	0.8
Queens (NC)	12/21/2024		00:39	0-0	.000	0-0	.000	0-0	.000	0	0	0	0.5	0	0	0	0	0	0	0.7
LSU	01/11/2025		00:42	0-0	.000	0-0	.000	0-0	.000	0	0	0	0.4	0	0	0	0	0	0	0.6
Totals		0	10:34	1-4	.250	0-1	.000	2-2	1.000	0	3	3	0.4	0	0	0	0	0	4	0.6

Player Averages

Games Played	Minutes/ game	Points/ game	FG Pct	3FG Pct	FT Pct	Rebounds/ game	Assists/ game	Turnovers/ game	Assist/Turnover ratio	Steals/ game	Blocks/ game
7	1.5	0.6	25.0	0.0	100.0	0.4	0.0	0.0	0.0	0.0	0.0

							(CAREE	R STATS												
					Field G	ioals	3-Poi	nt	F-Thr	ows	I	Rebo	und	S						Sco	ring
SE	ASON	TEAM	GP-GS	MIN/AVG	FG-FGA	FG%	3FG-3FGA	3FG%	FT-FTA	FT%	OFF	DEF	тот	AVG	PF-FO	Α	то	BLK	STL	PTS	AVG
20	23-24	UM	6-0	11/1.8	0-2	.000	0-1	.000	1-2	.500	0	0	0	0.0	1-0	1	0	0	1	1	0.2
20	24-25	UM	7-0	11/1.5	1-4	.250	0-1	.000	2-2	1.000	0	3	3	0.4	0-0	0	0	0	0	4	0.6
	TOTA	\L	13-0	22/1.7	1-6	.167	0-2	.000	3-4	.750	0	3	3	0.2	1-0	1	0	0	1	5	0.4



	ILION		

INDIVIDUAL	(OLE MISS)		INDIVIDUAL	(OPPONEN	IT)
Points:	43	Stefan Moody vs. Mississippi St. (03-03-16)	Points:	34	2x, MR: Isaiah Joe, Arkansas (1-11-20)
FG att:	25	Stefan Moody vs. Vanderbilt (02-06-16)	FG att:	24	Bryce Brown, #10 Auburn (1-9-19)
FG made:	13	2x, MR: Breein Tyree vs. Mississippi St. (02-11-20)	FG made:	12	Malik Monk, #8 Kentucky (12-29-16)
3-pt att:	15	Stefan Moody vs. Vanderbilt (02-06-16)	3-pt att:	19	Bryce Brown, #10 Auburn (1-9-19)
3-pt made:	8	2X, MR: Matthew Murrell vs. Texas A&M (2-28-23)	3-pt made:	8	Jaden Shackelford, Alabama (2-9-22)
FT att:	18	3x, MR: D. Shuler vs. No. 16 Auburn (01-28-20)	FT att:	18	Keith Stone, Florida (1-13-18)
FT made:	15	2x, MR: Stefan Moody vs. Mississippi St. (03-03-16)	FT made:	13	Keith Stone, Florida (1-13-18)
Rebounds:	19	Sebastian Saiz vs. UMass (11-14-16)	Rebounds:	16	Mark Smith, Kansas State (1-29-22)
Assists:	11	Jaylen Murray vs. Mississippi State (1-30-24)	Assists:	15	Zakai Zeigler, Tennessee (3-5-25)
Blocks:	9	Jamarion Sharp vs. Florida (1-10-24)	Blocks:	8	Clevon Brown, Vanderbilt (3-3-18)
Steals:	10	Matthew Murrell vs. Troy (12-19-23)	Steals:	5	J.J. Frazier, Georgia (1-9-16)
TEAM (OLE I	MISS)		TEAM (OPPO	NENT)	
Points:	103	vs. Florida (1-10-24)	Points:	103	2x, MR: Alabama (2-28-24)
Few points:	47	vs. Georgia (01-11-17)	Few points:	43	2x, MR: UT Martin (12-22-20)
FG att:	75	vs. Charleston Southern (11-12-21)	FG att:	75	vs. Florida (1-10-24)
FG made:	41	vs. Valparaiso (12-10-22)	FG made:	38	#24 Iowa State (1-26-19)
FG pct:	61.5	vs. Chattanooga (12-16-18)	FG pct:	69.1	#24 Iowa State (1-26-19)
3-pt att:	33	2x, MR: vs. Montana (11-24-16)	3-pt att:	41	South Dakota State (11-28-17)
3-pt made:	14	2x, MR: vs. Middle Tennessee (12-14-19)	3-pt made:	18	South Dakota State (11-28-17)
3-pt pct:	63.6	14-22 vs. Middle Tennessee (12-14-19)	3-pt pct:	63.6	Alabama (2-9-22)
FT att:	46	vs. UMass (11-14-16)	FT att:	37	#18 Memphis (12-4-21)
FT made:	33	vs. UMass (11-14-16)	FT made:	26	2x, MR: #16 Auburn (1-28-20)
FT pct:	100.0	(15-15) vs. #4 Auburn (01-15-22)	FT pct:	93.3	14-15, LSU (2-25-23)
Rebounds:	57	vs. Rider (11-30-21)	Rebounds:	49	2x, MR: Illinois State (12-16-17)
Assists:	26	2x, MR: vs. Oral Roberts (11-21-24)	Assists:	26	#24 Iowa State (1-26-19)
Blocks:	16	vs. Florida (1-10-24)	Blocks:	9	#4 Auburn (1-15-22)
Steals:	16	vs. Troy (12-19-23)	Steals:	14	Southern (12-17-24)

SJB PAVILION FAQ

What is the official name?

The official name as of 2024-25 is the Sandy and John Black Pavilion at Ole Miss, or SJB Pavilion for short.

Does The Pavilion have a nickname like the Tad Pad? $\ensuremath{\mathsf{No}}.$

When did SJB Pavilion open?

January 7, 2016

What was the total cost?

\$96.5 million

Where is media parking?

Media parking is in either the garage or the lot in front of the track and field facility, and will be distributed by men's basketball contact Mike Swartz.

Where is the media entrance?

The media will-call table is located in the southwest corner of The Pavilion. For those parking inside the garage, media will-call is located on the Parking Level 1 of the parking garage (P1 on elevators). The media entrance will open 2 hours prior to tipoff.

Where is the media workroom?

In The Pavilion, the workroom is located in the southwest corner of the floor level through the visiting team tunnel.

Where is the media seating?

Media seating is located in the at the top of section 101 in the southwest corner of The Pavilion.

How do I obtain media credentials for games at the

Media credentials may be requested through the Athletics Communications Office for game credentials. Requests for credentials should be emailed to Mike Swartz (mgswartz@ olemiss.edu) and will be limited to working members of the media.

Where are the scouting seats located?

Scouting seats are available in the media seating area at the top of section 101. Additional seating may be purchased by contacting Mike Swartz in the Athletics Communications office.

What is the postgame interview policy?

Both team locker rooms are CLOSED to the media following the game. Ole Miss head coach Chris Beard will be brought into the media room approximately 10 minutes after the game. Selected players will join Coach Beard. Visiting coach and player interviews will be coordinated through the visiting team's communications contact.

SJB PAVILION QUICK FACTS

Arena Name	SJB Pavilion
Ground Breaking	July 31, 2014
Opening Date	Jan. 7, 2016
Capacity	9,500
Record Crowd	10,630 (1/30/24)
All-Time Record	105-55 (.656)
Current Streak	W2
Longest Win Streak	12 (11/6/23-1/30/24)

THE PAVILION FIRSTS

First Game vs. Alabama (1/7/16)
First Win vs. Alabama (1/7/16)
First Overtime Game vs. USC (1/19/16)
First Point Tomasz Gielo (3FG, 19:11/1H)
First FG Tomasz Gielo (3FG, 19:11/1H)
First 3-PointerTomasz Gielo (19:11/1H)
First Dunk Jimmie Taylor, Alabama (11:00/1H)
First Dunk (OM)Sebastian Saiz (17:09/2H)



MEDIA ROSTER

























































MIKE SWARTZ

Asst. Director of Communications

Special Asst. to the Head Coach







Grad. Manager - Player Development